

A free weekly e-Publication by SHARE INVESTOR.com



- 02 THUMBS UP FOR **REINSTATING SHARES STAMP DUTY CAP – CGS-CIMB** RESEARCH
- 05 leaderboard
- 07 behind the action
- 11 COMPANY SPOTLIGHT
- SHARIAH MOMENTUM 13 **UP STOCKS**
- 15 NON SHARIAH HOT STOCKS
- 17 up trending stocks
- 19 **GROWTH STOCKS**

ISSUE

FRIDAY

07 JANUARY 2022

- **DIVIDEND STOCKS** 20
- 21 LONG COMPANIES
- 22 **INSIDER ACTIVITY**
- 25 investor relations


09 from the observer

- 10 SHARIAH HOT STOCKS
- 18 CAREERS AT
- SHAREINVESTOR
- - 26 REGIONAL MARKETS





The Gardens Mall, Second Floor Lot 236 & 237 xtrafurniture.com







Thumbs up for reinstating **shares** stamp duty cap – CGS-CIMB Research

ccording to CGS-CIMB Research, investors will enjoy lower transaction costs following the Finance Ministry's decision to reinstate the cap on stamp duties for the trading of shares on Bursa Malaysia. This will make the Malaysian stock exchange more competitive regionally. On Dec 30, 2021, the Finance Ministry announced that a stamp duty of 0.15% would be imposed on share contract notes, up to a maximum of RM1,000. Stamp duty amounts exceeding RM1,000 would be remitted and that this remittance would apply to all contract notes from Jan 1, 2022 until Dec 31, 2026. The government had earlier proposed in Budget 2022 for the stamp duty rate to be raised to 0.15% from 0.1%. It also said the RM200 cap on the duty would be abolished, effective Jan 1, 2022. The brokerage estimated that the government's latest decision will cut total transaction costs for Malaysia from 0.32% to 0.2% for US\$1mil (RM4.2mil) trade value, assuming a brokerage rate of 0.15%. This is because the stamp duty costs will decline to RM1,000, as compared to an estimated RM6,300 if the stamp duty is removed. However, this is still higher than the total transaction costs in 2021 of 0.19%, based on its estimates when the stamp duty cap was RM200. Nevertheless, this is positive for stockbrokers and Bursa Malaysia as the higher cap on stamp duty for the next five years will improve Malaysia's competitiveness against MIST (Malaysia, Indonesia, Singapore and Thailand) peers. They estimate total transaction costs for shares to be 0.16% to 0.26%. It pointed out that the FBM KLCI had reacted positively to the reinstatement of the stamp duty cap and window-dressing activities, gaining 23.92 points or 1.55% on the last trading day of 2021. However this positive is partly offset by concerns over Omicron, the return of intraday short selling effective Jan 1, 2022 and flooding risks in Malaysia. The market's excitement seen in the last trading day of 2021, however, did not last long. The FBM KLCI began the new year on a weak footing as the benchmark index dropped by 18.48 points or 1.18% to 1,549.05 points on the first day of trading. Meanwhile, the brokerage was positive on the government's decision to extend the tax exemption on foreign sourced dividends for corporates till Dec 31, 2026.

fund favours companies it believes are best positioned to capitalise on China's changes and growth, including those moving up the value chain through innovation, niche players, companies set to benefit from disruptions as well as those involved in energy transition and high performance computing space. It is also benchmarked against the MSCI China All Shares Index Net for performance comparison. The strategy is managed by Hong Kong-based portfolio manager Wenli Zheng who has over 13 years' experience at the global asset manager and the Chinese market. By extending MAMG's reach beyond the top 100 stocks into a universe of over 5,500 untapped stocks, this unique pivot provides an unconstrained All-China investment approach to pick the best and most valuable upcoming companies; coupled with its ESG fundamentals to ensure business sustainability. With T Rowe Price's knowledge and experience of the China market, he is confident the partnership will reap positive benefits for investors.

Meanwhile according to T Rowe Price's head of distribution for Asia ex-Japan, Elsie Chan, China is a deep market with over 5,500 onshore and offshore-listed companies, offering a huge opportunity set to investors. It remains a fertile hunting ground for investors seeking sustainable businesses and potential excess return opportunities through bottomup fundamental research. Chan is pleased to offer the investment strategy for investors in Malaysia to complement their investment portfolios and pursue the attractive but overlooked opportunities amidst China's economy upgrade.

5.2% growth in 2022 from private consumption woes - SERC

According to The Socio-Economic Research Centre (SERC) executive director Lee Heng Guie, SERC has projected a gross domestic product (GDP) growth of 5.2% for 2022, slightly lower than the government's forecast of 5.5-6.5% growth prediction, attributed to its more modest private consumption estimate. Looking at the private consumption, he expects it to recover but there are also some headwinds, mainly, inflation risk, high cost of living as well as an expectation for households to rebuild their savings and balance sheet. For this year, the private consumption is projected to grow at 5.9% of the GDP, while the official forecast had expected 7.3% of the GDP. Sector wise, some of the forecasts are lower than the official estimates, as the latter was made earlier in September last year during the formulation of Budget 2022. Since then there has been some development, especially with the unexpected pickup in inflation risks, which is something to watch out for as well as the worst ever flood experienced that could temper the activities early this year which would impact the overall GDP. In identifying a number of risks to the country, he noted one of which is a decline in



CORE

Decisions through

Collective Leadership

ShareInvestor Malaysia Sdn. Bhd. (200001023956) (526564-M) (Formerly known as SI Portal.com Sdn. Bhd.)

Unit No. DF2-07-03A. Level 7, Persoft Tower, 6B Persiaran Tropicana, 47410 Petaling Jaya, Selangor Darul Ehsan.

Hotline : 603 7803 1791 Mobile : 011 6343 8939 : 603 7803 1792 Fax

Integrity

in our dealings

with others

Website : www.ShareInvestor.com.my www.ShareInvestorHoldings.com www.Facebook.com/ShareInvestorMalaysia



Maybank Asset Management launches China Equity Fund

According to Maybank Asset Management Group (MAMG) CEO Ahmad Najib Nazlan, MAMG has partnered with global investment firm T Rowe Price to offer its China-focused equity strategy to Malaysian investors via the MAMG China Evolution Equity Fund. The fund feeds into T Rowe Price's China Evolution Equity Strategy, which looks beyond the Chinese mega-caps to seek to identify the future winners, focusing on opportunities outside China's 100 largest companies. The

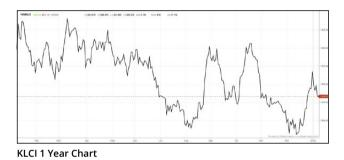


China's growth, one of Malaysia's key trading partners. He calculated a 1% decline in China's GDP could shave Malaysia's GDP growth by 0.3-0.5% via trade channels. Similarly, the country also has to contend with price pressures similar to one faced across the globe. Domestically, labour shortage has to be addressed, effects of inflation to consumers and producers as well as a winding down of domestic relief measures and policy changes' impact to local businesses and industries. The one-off prosperity tax this vear could reduce dividend payments and corporate earnings, as well as a slew of other measures such as rental discounts, utilities rebates, multi-tier levies and higher minimum wage. Hopefully, the government will make sure some of the policy changes would be staggered out and there will be sufficient industry engagement particularly with the multi-tier levy implementation. On the bright side, the Regional Comprehensive Economic Partnership (RCEP) as a key catalyst to the country's performance as the 14-member countries account for 58% of Malaysia's trade. This translates to a wider market for Malaysian exporters and because of the agreement, at least 92% of the tariff line will be reduced over 20 years and some would enjoy an immediate zero tariff, facilitating the exports of goods and services to the international market. For SMEs, because of e-commerce and digitalisation, they can fully leverage this platform to find new markets rather than concentrating on the domestic market. He also cautioned that the free trade agreement could also bring challenge to Malaysian businesses, in terms of competition. It is important to focus on product quality, good delivery and competitive cost so they are able to compete with the international players in the RCEP market whilst at the same time there will be goods coming into Malaysia offering a wide choice at a competitive price. And the SME can source for raw material and inputs they need for their production and participate in the global or regional supply chain. On this matter, the electronic & electric sector is estimated to be the biggest beneficiary as it is an important hub for the sector in the global supply chain. With regard to the overnight policy rate, it is anticipated that Bank Negara Malaysia (BNM) to raise the interest rate in the second half of 2022, though the timing will depend on the growth trajectory and inflation risk. A removal of monetary accommodation is needed to rebuild buffer and hikes in baby steps so as not to hamper the recovery path. A prolonged period of low interest rates can induce financial imbalances by reducing risk aversion of banks and other investors. On the whole, SERC expects BNM to raise the policy rate by 25-50 basis points to 2%-2.25% in the second half of 2022. On a global note, it expects growth to normalise in 2022 amid headwinds, at a moderating pace of 4.5%. It also pointed out that the Omicron variant, ongoing supply disruptions, rising inflation pressures and more hawkish central banks are the headwinds as tighter financial

conditions and capital flows volatility could weigh on global growth. The Omicron will dent confidence and sentiment given the still inequitable vaccinations across the countries in different regions. What comes in the nearterm is to what extent the impact of Omicron variant on global growth. Three vaccine doses hold the key for protection against the new variant. The International Monetary Fund had estimated that a more transmissible Omicron could cost the global economy a further US\$5.3 trillion, in addition to the current projected loss of US\$12.5 trillion.

Eye On The Markets

This week, on Friday (07Jan), the Ringgit opened at 4.2145 against the USD from 4.1705 on Monday (03Jan). Meanwhile, the Ringgit was 3.0963 to the Sing Dollar on Friday (07Jan). On Monday (03Jan), the FBM KLCI opened at 1553.64. As at Friday (7Jan) 10:00am, the FBM KLCI is down 20.01 points for the week at 1533.63. Over in US, the overnight Dow Jones Industrial Average closed down 170.64 points (-0.47%) to 36,236.47 whilst the NASDAQ shed 19.30 points (-0.13%) to 15,080.90.





Learn how to identify Hot Stocks using Technical Analysis (TA) and Fundamental Analysis (FA)

> SIGN UP FOR Inve\$t NOW IT'S FREE!!!



Via email, every Friday.



atroduces its firs

AN GEMS | 10

E Sen Up

Click here

Get market moving news and analyses. Regular columns include **Behind The Action** and **From The Observer**

Leaderboard • Shariah Hot Stocks • Shariah Momentum Up Stocks • Non Shariah Hot Stocks • Up Trending Stocks • Growth Stocks • Dividend Stocks • Long Companies • Insider Activity • Investor Relations • Regional Markets

nvest

of the States

Sign Up for Aveals



PLAY

Purnell Asia Tel.: +65.9817.3378 Email: sales.sg@purnellwatches.com Purnell_Official

www.purnellwatches.com

Change (RM)

-1.600

-0.960

-0.600

-0.540

-0.500

-0.480

-0.380

-0.380

-0.300

-0.280

Leaderboard

\$) WEBPR GUIDE ╘

ShareInvestor WebPro (www.shareinvestor.com/my) mouse over Ranking > select Top Active > all Shariah stocks are denoted with an [S] > mouse over Column Layout > select Edit ustoms > select Name > select Volume > select Last Done

Price > Mouse Over Column Layout > select Custom

- 2. mouse over Ranking > select Top Turnover > all Shariah stocks are denoted with an [S] > mouse over Column Layout > select Edit Customs > select Name > select Last Done Price > select Value Mouse Over Column Layout > select Custorn 3. mouse over Ranking > select Top Gainers (Over 5 Trading Days) > mouse over Column Layout > select Edit Customs > select Name

Price (RM)

Change (RM)

Shariah Top Actives

Shariah Top Turnover

Name

(as at Yesterday

TOPGLOV [S]

SMTRACK [S]

PCHEM [S]

IHH [S]

INARI [S]

PMETAL [S]

ATAIMS [S]

QL [S]

TENAGA [S]

DNEX [S]

Name	Price (RM)	Volume
SMTRACK [S]	0.280	1,803,648
KGROUP [S]	0.015	1,269,353
DNEX [S]	0.845	791,898
PASUKGB [S]	0.025	790,942
BINTAI [S]	0.175	703,597
CUSCAPI [S]	0.365	637,867
ATAIMS [S]	0.645	443,696
KOMARK [S]	0.135	390,699
WIDAD [S]	0.370	327,178
NWP [S]	0.250	323,003

Price (RM)

0.845

2.440

9.040

0.280

8.730

6.760

3.920

5.050

5.700

0.645

Value (RM)

66,429,291

65,289,830

55,922,567

48,464,041

41,424,002 40.349.119

38,704,835

33,027,427

32,836,031

28,796,248

GENETEC 39.000 +35.901 HEIM 21.860 +1.480 AEONCR 14.860 +1.360 SAM 23.700 +1.220 CARLSBG 20.720 +0.900 **HLBANK** 19.100 +0.660 COASTAL 1.840 +0.520 5.050 +0.390 OL KESM 12.560 +0.380 PMBTECH 12.560 +0.380

Top % Gainers as at Vesterday

Top Gainers

Name

5 Trading days as at Yesterday)

Name	Price (RM)	Change (%)
GENETEC	39.000	+1158.47
TRIVE	0.065	+116.67
РНВ	0.010	+100.00
ANCOMLB	0.270	+74.19
MNC	0.025	+66.67
SMTRACK	0.280	+60.00
M&G	0.085	+54.55
MQTECH	0.065	+44.44
PERMAJU	0.065	+44.44
ACME	0.225	+40.62

TENAGA 9.040

> select Last Done Price > select 5 Days Change > select 5 Days % Change > Mouse Over Column Layout > select Custom
 4. mouse over Ranking > select Top Losers (Over 5 Trading Days)
 5. mouse over Ranking > select Top % Gainers (Over 5 Trading Days)
 6. mouse over Ranking > select Top % Losers (Over 5 Trading Days)

Price (RM)

18.900

49.040

132.600

16.680

24.500

16.380

33.140

19.560

9.500

6. mouse over Ranking > select Top % Losers (Over 5 Trading Days)

Top % Losers

www.shareinvestor.com - market data at your fingertips

Top Losers

PETDAG

NESTLE

PETGAS

F&N

PPB

DLADY

VITROX

RAPID

MPI

(over 5 Trading days as at Yesterday)

Name

Name	Price (RM)	Change (%)
SCABLE	0.195	-36.07
DAYA	0.010	-33.33
FINTEC	0.010	-33.33
NEXGRAM	0.010	-33.33
BINTAI	0.175	-18.60
MGRC	1.010	-14.41
IMPIANA	0.065	-13.33
KNUSFOR	0.590	-13.24
EASTLND	0.075	-11.76
KHEESAN	0.120	-11.11

Disclaimer: The information on this page is provided as a service to readers. It does not constitute financial advice and/or any investment recommendations. Past performance is not indicative of future results. We assume no liability for damages resulting from or arising out of the use of such information. It would be best if you did your own research to make your personal investment decisions wisely or consult a licenced investment advisor





suit your technical strategies



Drawing Tools Multiple drawing tools to easily identify chart patterns



Events Indicators

Key events can be pinned onto your charts for a better overview



Compare Tool Conveniently compare multiple stock prices at the same time



No App Needed

Access your charts from any computer or mobile



Easy Zoom Intuitive zooming function on charts

Extraordinary moments happen on ordinary days. Let's set the stage for the extraordinary to happen every day.





XTRA FURNITURE SDN BHD The Gardens Mall, Mid Valley City Lot S-201A & B (2nd flr centre escalator) Lingkaran Syed Putra, 59200 Kuala Lumpur Facebook @XTRAfurniture Instagram @xtrafurnituremsia www.malaysia.bulthaup.com





Pankaj C Kumar

Strength in Numbers & A Worried Fed

Markets

While the latest economic data points were relatively mixed to stronger this week, especially Purchasing Managers' Index (PMI) out of China and ASEAN, the surprise Federal Reserve (Fed) stance on the path towards rates normalization rattled markets. According to the minutes of the Federal Open Market Committee's (FOMC), the Fed is contemplating an earlier and faster rate hike on the back of a stronger US economy and inflationary pressure. In addition, some members opined that the Fed should not only start shrinking its balance sheet earlier but much faster than it did the last time. Bond yields across the curve saw accelerated selling pressure with the 2-year, 10-year, and 30-year benchmark US yields now higher by 13bps, 23bps, and 22bps respectively since the start of the year, while equity markets turned weaker. In other development, while the Omicron variant is causing havoc globally as cases hit a fresh record high of more than 2.5mil daily cases on Wednesday, the emergence of a new variant discovered in France by scientists at the Méditerranée Infection University Hospital Institute (IHU), has raised fresh concerns.

Economy

Out of the US, the Institute for Supply Management (ISM) December Manufacturing PMI dropped to an 11-month low of 58.7 compared with 61.1 in the preceding month and well below the market's forecast of a 60.2 print. Meanwhile, the Final Eurozone Manufacturing PMI for December was spot on at 58.0, while the Final Eurozone Composite PMI stood at 53.3, a shade lower than the previous Flash indicator of 53.4, and much lower than the preceding month's print of 55.4. However, the ASEAN Manufacturing PMI was much stronger, rising to 52.7 in December from 52.3 in November, reinforcing the region's recovery momentum, while the J.P. Morgan Global Manufacturing PMI for December stayed flat at 54.2.

7.1%. This allowed the economy to expand 7.2% for 2021 from the 5.4% contraction in 2020, mainly driven by the lower base effect and growth in the manufacturing sector, which propelled the island-state's exports.

Locally, the December IHS Markit PMI rose to 52.8 from 52.3, suggesting that the sector is now poised for recovery after the economy was fully opened up under Phase 4 of the National Recovery Plan since October last year. In other news, Malaysia's November 2021 loans growth expanded at an accelerated pace of 4.3% y-o-y. In addition, the Malaysian banking sector remains healthy with overall gross and net impaired loans ratios broadly stable at 1.5% and 0.9% respectively.

Another Budget 2022 measure has taken a new twist following the changes made to stamp duty for transactions carried out on Bursa Malaysia and foreign source income last week. This time, the implementation of the proposed excise duty on nicotine vape liquid of RM1.20/ml has now been postponed to a later date. Meanwhile, Malaysia is set to enter the electric vehicle (EV) mania with the setting up of a RM1bil assembly plant by Fieldman EV by utilizing Chinese automaker, Changan Automobile Corporation's technology.

Corporate

TDM Berhad has been served with a RM293.7mil legal suit by the Indonesian government alleging that the company's subsidiary acted illegally with respect to a fire incident in West Kalimantan in 2019. Meanwhile, Malaysia's largest listed company by market capitalization, Malayan Banking, announced that its current President and CEO, Datuk Seri Abdul Farid Alias, has indicated that he is not seeking to renew his contract when it expires on August 1, 2022. In other news, AirAsia Group has announced plans to change the company name to Capital A Bhd. It is only the first week of the year but perhaps one of the largest land deals of the year has been inked as Hap Seng Consolidated entered into an agreement with TTDI KL Metropolis, a subsidiary of Naza TTDI, to acquire 668,213 square feet landbank located in the heart of Mont Kiara. Known as Met 3, Plot 7A, KL Metropolis, Hap Seng is acquiring the land for RM868.8mil or RM1,300psf and will undertake mixed development with a potential Gross Development Value of RM8.7bil.

Equity

Most markets came under selling pressure after the release of the Fed's minutes as markets are concerned of the pace and path towards interest rate hikes and the shrinking of the Fed's balance sheet. World equity markets closed mostly weaker across the globe with losses of between 0.2% to as much as 4.2% on the Nasdaq. Markets that bucked the trend rose by between 0.8% to as much as 3.1% on Mumbai's Stock Exchange's SENSEX Index. Despite late buying interest and window dressing on New Year's Eve, the local bourse closed the week on a relatively weaker note as the benchmark KLCI fell by 10.25 pts to close at 1,533.36 pts on Thursday. For the week ended January 6, local institutions turned net buyers with an inflow of RM221.7mil as both the retail and foreign market participants were net sellers with an outflow of RM212.9mil and RM8.8mil respectively.

Eye on Week Ahead

Later today, the US Good and Services Trade Balance is expected to be out, while the December job report is also due with the market looking at Non-Farm Payroll to rise to 400,000 and the unemployment rate to drop to 4.1% from 4.2% in November. Other important economic data due today is the December preliminary Eurozone headline and core inflation, which the market estimates at 4.7% and 2.5%, which is at a slower pace than the preceding month's print of 4.9% and 2.6% respectively.

Key data next week includes the release of China's December headline inflation and Producer Price Index (PPI) on Wednesday, January 12, followed by the US December headline and core inflation data on the same day. The next day, China will be releasing its external trade data for December.

Out of China, the official manufacturing and non-manufacturing for December came in at 50.3 and 52.7 respectively, with both indicators coming in above forecast. Down south, based on preliminary estimates from the Ministry of Trade and Industry, Singapore posted respectable GDP growth of 5.9% y-o-y in the 4Q of 2021, beating market expectations of a 5.4% growth, but of course much slower than the preceding quarters' expansion of a Locally, later today, Bank Negara Malaysia will be releasing Malaysia's International Reserves as at end of December 2021. Next week, key data are mainly from the Department of Statistics as the November Monthly Manufacturing statistics, the Industrial Production Index (IPI), and the Labour Market report will be released on Monday, January 10. The next day, the performance of the Wholesale and Retail Trade for November is due.

Pankaj is a former CIO and Head of Research, presently focused on economic, market and corporate analyses. The views expressed here are entirely the writer's own.

Wishing All Our Readers, Subscribers, Clients & Partners

Happy, Healthy & Prosperous New Year



SHARE INVESTOR® MALAYSIA



Devanesan Evanson

Chief Executive Officer, Minority Shareholders Watch Group

A dozen risks and opportunities await minority shareholders in 2022

In a nutshell, 2022 will mark the third successive year the world grapples with unsettled COVID-19 complications which first reared its ugly head at the outset of 2020. Domestically, 2021 has continued to witness a large degree of socioeconomic devastation from loss of livelihoods and business shutdowns due to the imposition of total lockdowns. This was done to contain a spike in COVID-19 infection with the national healthcare system occasionally being stretched to its limit amid high fatality rates. As the world is anticipated to remain mired in uncertainties for a third year running, below are some scenarios of what Malaysians can expect in the year ahead:

- Battle against Omicron and other soon-to-be-identified COVID-19 variants to rage on: Nobody knows for sure if the world is gradually moving from a pandemic to endemic stage or if the current vaccination programmes at domestic and global levels can put the global health crisis under control. The latest COVID-19 wave with booster shots no longer an option but swiftly becoming a necessity has dented optimism that global recovery is underway as the world ushers in 2022.
- **Return of lockdowns**: At the time of writing, the Netherlands has led Europe to impose lockdown measures as new cases of the omicron variants are quickly overtaking the previously dominant delta variant. Many European governments have gone further than the US in re-imposing curfews, closures, and travel restrictions. Ireland is shutting pubs at 8pm while Greece, Italy and Spain have re-introduced outdoor mask mandates. In Austria, people without proof of vaccination or COVID-19 recovery can leave home only for essential reasons. Gauging by such unpleasant developments, investors should brace for temporary suspension of production, travel/movement restrictions and supply chain disruption to impact their investee companies or even market momentum. On a positive note, the authorities (including market regulators) would have wised up from previous experiences regarding the most effective measures to manage the pandemic this time around.
- Second guessing GE15: It is anybody's guess as to when Malaysia will stage its next general election although formally the 15th General Election (15GE) must be held in or before July 2023. Judging from the current political scenario, prospect of an early federal election remains high due to ongoing political uncertainties. As in previous elections, the outcome of GE15 will have bearing on the direction of both the stock market as well as individual stocks that are perceived to be 'linked' to politicians who come to power.
- **Financial policy transition**: Malaysia has a policy transition from monetary accommodation and fiscal expansion to austerity and consolidation. This raises the risk of volatility in the stock market in 2022 but this is only likely to happen in 2H 2022 and/or after the GE15. Until then, Kenanga Research expects conditions to be supportive for positive stock market returns as liquidity remains ample, while value has emerged following 2021's steep market decline and regional underperformance. "And for all the anxieties that the recent floods have caused, the implied 4Q 2021 earnings results already suggested that earnings during the final quarter would be the lowest," added the research house.
- **Fiscal constraint**: It will be interesting to see how the 12th Malaysia Plan (12MP) for the 2021-2025 period coupled with expediting the 4th Industrial Revolution (4IR) will spur economic growth while at the same time keeping government finances in check after battling one of the country's biggest economic shock. For 2021, RHB Research forecasts Malaysia's gross domestic product (GDP) growth to be maintained at 5.4% year-on-year while growth for 2022 is projected at 5.5% with risks tilted to the upside. With government debt having hit 64.3% of GDP in 2Q 2021 after rapidly escalating from

a rate of 0.15%. This is a welcome reprieve for the stock market. Meanwhile, the rationale for an increase in windfall profit levy rate for Sabah and Sarawak from 1.5% to 3% is to streamline the levy with Peninsular Malaysia, which has been paying a levy of 3% since 2008. These changes are seen to be less punitive on the stock market compared to capital gains tax.

- Return of IDSS and PDT short selling after 22-month suspension: Intraday short-selling (IDSS) and intraday short-selling by proprietary day traders (PDT short sale) will resume on 1 January 2022 as the Securities Commission Malaysia (SC) and Bursa Malaysia will lift the temporary suspension as scheduled. The two temporary suspensions were scheduled to expire on 31 December 2021 following two extensions from its initial expiry of 28 February and later, on 29 August 2021. The temporary suspension was put in place in March 2020 in view of the global equity rout then.
- **Don't undermine ESG risks**: Against the backdrop of constant change and COVID-19 related challenges, environmental, social and governance (ESG) -related issues are increasingly gaining traction among companies, investors, regulators, government agencies and other stakeholders. This is primarily due to the increased public awareness on pressing issues such as climate change, environmental degradation, and human rights. As ESG-related issues are rapidly becoming new and urgent business risks for companies due to their potential magnitude and impact on both financial and operational performances, minority shareholders should be wary as to how failure to adhere to ESG elements can adversely impact stock price.
- **Tail-end of glove rally**: Almost all research houses concurred that the nearterm outlook for glove makers remains weak due to declining average selling prices (ASPs) and lower sales volume which only pointed to normalising global supply-demand dynamics. Rubbing salt into the wound are other issues such as lower utilisation rates and additional operating costs on stricter standard operating procedures (SOPs) as well as labour shortage. Moreover, it is inevitable that stiff competition posed by China glove makers with their price under-cutting manoeuvres as well as that emanating from new entrants, who rushed into the glove sector during the peak cycle in end-2020, can also hamper price competitiveness.
- **Mixed CPO price prospect**: 2022 will likely be a year of two halves insofar as crude palm oil (CPO) price trend is concerned. Prices in 1Q 2022 will remain lofty before weakening thereafter as the anticipated palm oil output recovery happens in 2H 2022. "Our CPO ASP forecast for 2022 is RM3,200/metric tonne (2021E: RM4,300/MT). We doubt the anticipated palm oil supply recovery in 2022 will compensate for our lower year-on-year ASP forecast," opined Maybank IB Research in its 2022 plantation sector outlook. "But the market has never deemed current CPO price of >RM5,000/MT to be sustainable as evidenced by the KL Plantation Index having lagged CPO price rally. This is partly due to ESG concerns as a few large caps were under investigation by the US CBP (Customs and Border Protection) for alleged weak labour practices."
- Sustainability of retailer-powered market: Year-to-date, 2021 has been very much a retail-driven market with retail investors cumulatively being net buyers of Malaysian equities to the tune of RM12.44 billion as of the week ended 24 December. On the contrary, local institutions and foreign investors were net sellers to the tune of RM9.27 billion and RM3.17 billion respectively. To re-cap, 2020 saw retailers emerging net buyers amounting to RM13.84 billion followed by local institutions at RM10.41 billion while foreign investors were net sellers to the effect of RM24.75 billion. How 2022 will pan out in terms of market participation is still as good as anybody's guess. Concerns

52.5% of GDP in 4Q 2019 – Fitch Solutions Country Risk & Industry Research is toying with the notion that the 70% threshold is not far off.

Side effect from Cukai makmur (windfall tax): The prosperity tax taxes corporate profit above the RM100 million threshold at 33% instead of the headline 24% in the year of assessment 2022 (FY2022). The one-off prosperity tax will enrich the Government's coffer by about RM3.9 billion. There will be an impact on minority shareholders as less will be available for dividends. For PLCs, less will be available as internally generated funds. But on a broader perspective, the tax will benefit the rakyat (citizens) – who are very important stakeholders from a PLC-perspective.

According to CGS-CIMB Research, the Government may raise additional net revenue of RM400 million from the following Budget 2022 changes:

- A 50% rise in stamp duty rate on contract notes for trading of shares on Bursa Malaysia to 0.15% from 0.1%;
- o Abolishment of stamp duty limit of RM200; and
- o Exemption of 6% service tax on brokerage services related to share trading.

However, on 30 December 2021, the Ministry of Finance announced that the stamp duty cap for the trading of shares will be reinstated at RM1,000, with

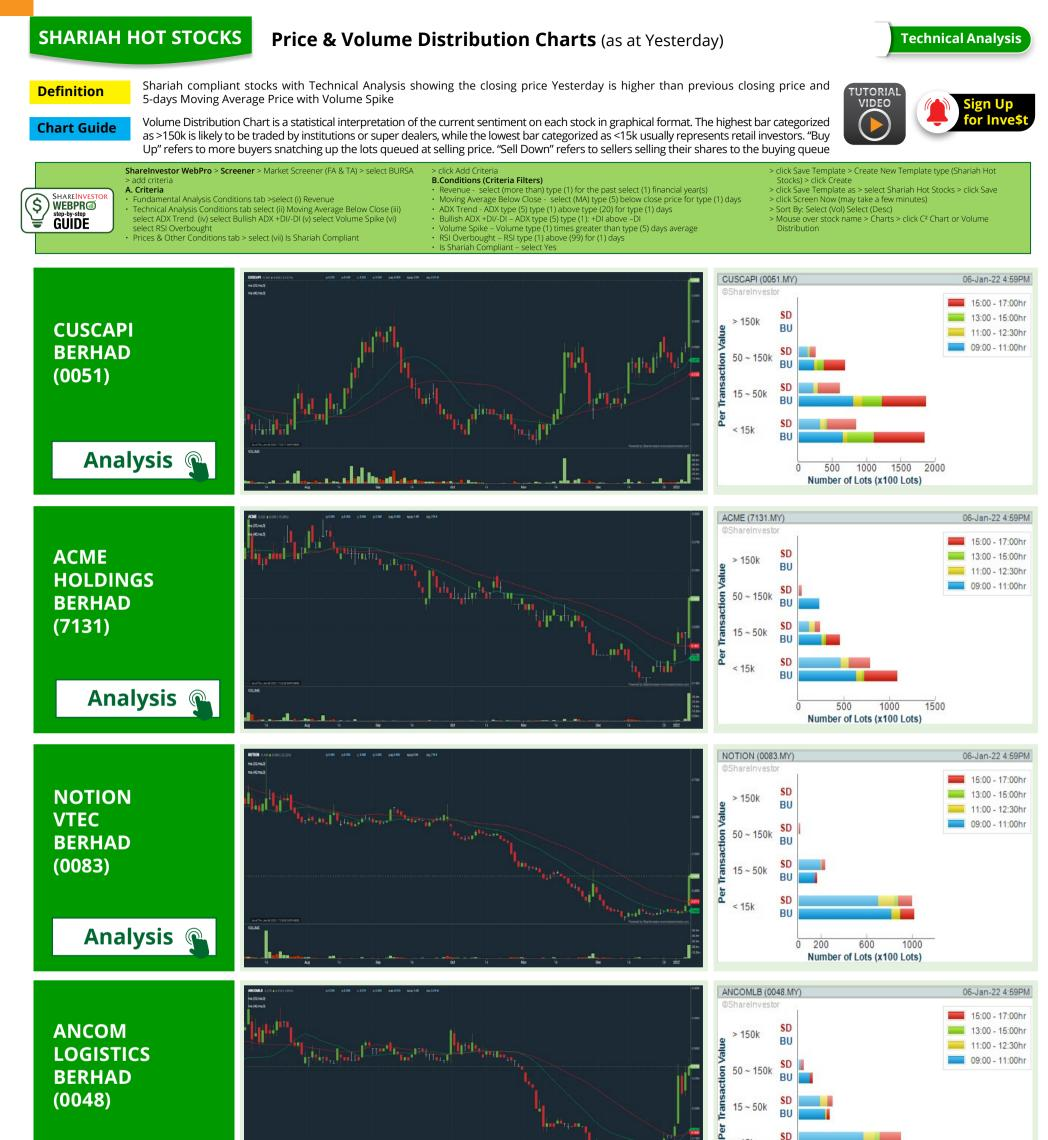
have been raised about the sustainability of retailers' participation given that the high volatility factor might adversely impact their holding power as opposed to foreign funds and local institutions.

Normalisation of interest rate: Malaysian Rating Corp Bhd (MARC) expects Bank Negara Malaysia (BNM) to maintain its overnight policy rate (OPR) at 1.75% before it normalises interest rates after mid-2022. Meanwhile, Fitch Solutions Country Risk & Industry Research expects the central bank to increase its overnight policy rate (OPR) by 2.25% in 2022 to protect the value of the ringgit and maintain its interest rate advantage. Recall how the low interest rate environment (OPR at 1.75%) which has been in place since 7 July 2020 has been instrumental in boosting retail participation in Bursa Malaysia although market observers have expressed concern over the market being liquidity-driven without any fundamentals. Nevertheless, the OPR hike prediction is in tandem with developments in the US economy with the Federal Reserve likely to raise interest rates as early as March 2022 in the face of "alarmingly high inflation". Fed officials expect three interest rate increases in 2022 followed by three more in 2023. A two-notch adjustment is also penciled in for 2024, bringing the main policy rate closer to 2%.

This article appeared in the The Observer, a weekly newsletter published by The Minority Shareholders Watch Group (MSWG) and reproduced here with their permission. Do follow MSWG's Twitter account at @MSWGMalaysia and share your thought on their tweets from time to time.




SHARIAH GEMS | 10









06-Jan-22 4:59PM ICONIC (9113.MY) and the standard of the standa 15:00 - 17:00hr ICONIC SD 13:00 - 15:00hr > 150k BU Value 11:00 - 12:30hr WORLDWIDE 09:00 - 11:00hr SD Transaction 50~150k **BERHAD** BU (9113) SD 15~50k BU Per al products SD < 15k BU Analysis 🔍 200 400 600 800 Number of Lots (x100 Lots)

Disclaimer: The information on this page is provided as a service to readers. It does not constitute financial advice and/or any investment recommendations. Past performance is not indicative of future results. We assume no liability for damages resulting from or arising out of the use of such information. It would be best if you did your own research to make your personal investment decisions wisely or consult a licenced investment advisor.

COMPANY SPOTLIGHT

Definition

Shariah compliant stocks with Technical Analysis showing the closing price as at Yesterday is higher than previous closing price and 5-days Moving Average Price with Volume Spike

Company Background

Established in 1978 as DTS (Malaysia) Sdn Bhd, the company gained recognition as a pioneer provider in Point-of–Sale systems in Malaysia. It was listed on the ACE Market in 2004 and changed its name to Datascan Berhad, as a public company.

Cuscapi Berhad offers business management solutions, information technology security solutions, consulting services and contact centre outsourcing services for businesses across various industries, including retail, hospitality, automotive, telecommunications, financial and public services.

CUSCAPI BERHAD (0051)



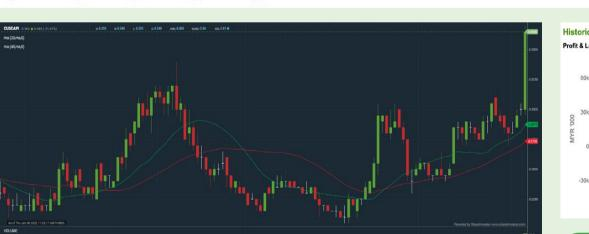
Select Counter: Bursa V CUSCAPI (0051.MY)	View		> Free Trial Bro
CUSCAPI CUSCAPI BHD			Updated at 06 Jan 20
Last (MYR): 0.365 👚	Change: +0.065	High: 0.370	Demokra
	Change (%): +21.67	Low: 0.295	Remarks: -
Open	0.300	Yesterday's Close	0.300
Buy Price	0.365	Sell Price	0.370
Buy Volume ('00)	31,003	Sell Volume ("00)	7,687
Cumulative Volume ('00)	637.867	Cumulative Value	21,259,385.5

Financial Analysis

Factsheet

	Revenue Growth Revenue down sharply in most recent year (> 25%)		Ý	Profit Growth Increasing losses for last 2 years (with last 3 unprofitable years)	
~v@	Piotroski F Score The company has weak financial strength (Piotroski F-Score of 0-2)		0	Current Ratio The company is well-positioned to cover its short-term obligations with its current assets (ratio between 1.5 to 10) for 3 consecutive years	٢
•	Debt to Cashflow The company has negative cash flow from operations in most recent year	\odot	0	Free Cash Flow Negative free cash flow for two years or more	
*	Gross Profit Margin Gross profit margin is improving by more than 10% a year over the past 60 months.	٢		Net Earnings Margin Company is losing money but net profit margin is improving by more than 10% a year over the past 60 months.	:
	Return on Assets (ROA) Negative ROA for 3 consecutive years			Return on Equity (ROE) Negative ROE for 3 consecutive years	







Woh Pro O Dave Eron Trial Pogistration



(worth RM9) Sign Up Now

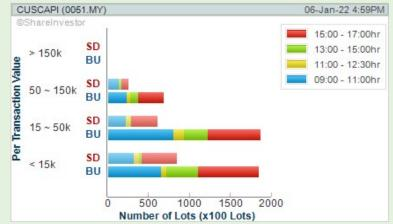


Key Statistics with Total Shareholder Returns

Total Shareholder Return

Period		Dividend Received	Capital Appreciation	Total Shareholder Return	
	5 Days	7	+0.075		+25.86 %
ort Term Return	10 Days		+0.090		+32.73 %
	20 Days		+0.115		+46.00 %
	3 Months	-	+0.150		+69.77 %
Medium Term Return	6 Months	2	+0.135		+58.70 %
	1 Year	2	+0.245		+204.17 %
	2 Years	2	+0.200		+121.21 %
ong Term Return	3 Years		+0.165		+82.50 %
	5 Years	-	+0.235		+180.77 %
Annualised Return	Annualised				+22.93 %

Volume Distribution Chart



SHAREINVESTOR WEBPR

Smiley Grid

Are you struggling to analyse financial information? Do you find financial data overwhelming?

Worry not, introducing our NEW feature, Smiley Grid

Smiley Grid makes the Factsheet fast and easy to understand. It is a shortcut where key financial data have now been interpreted for you, and presented in easy-to-understand, colour coded icons.



With just a glance, you can easily identify strong or weak areas of a particular counter.

We do the analysis so you can make faster decisions.





Sign up for our 8 Days Free Trial and give it a try





A. Criteria

Compliant

SHARIAH GEMS 13

Technical Analysis

SHARIAH MOMENTUM UP STOCKS

Fundamental Analysis Conditions tab: select (i)Revenue Technical Analysis Conditions tab: select (ii) Stochastic Overbrought (iii) select Bullish ADX +DI/-DI (iv) select Average Volume (v) select RSI Overbought Prices & Other Conditions tab: select (vi) Last Done Price (vii) select Is Shariah

Price & Volume Distribution Charts (as at Yesterday)

Definition

SHAREIN

WEBPR

GUIDE

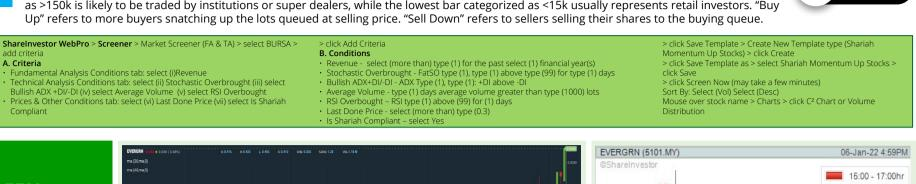
(7943)

\$

Shariah compliant stocks with Technical Analysis showing Bullish Momentum and Price Uptrend. The share price closed at the highest price yesterday. Both the highest and lowest price were higher than the previous day's highest and lowest price.

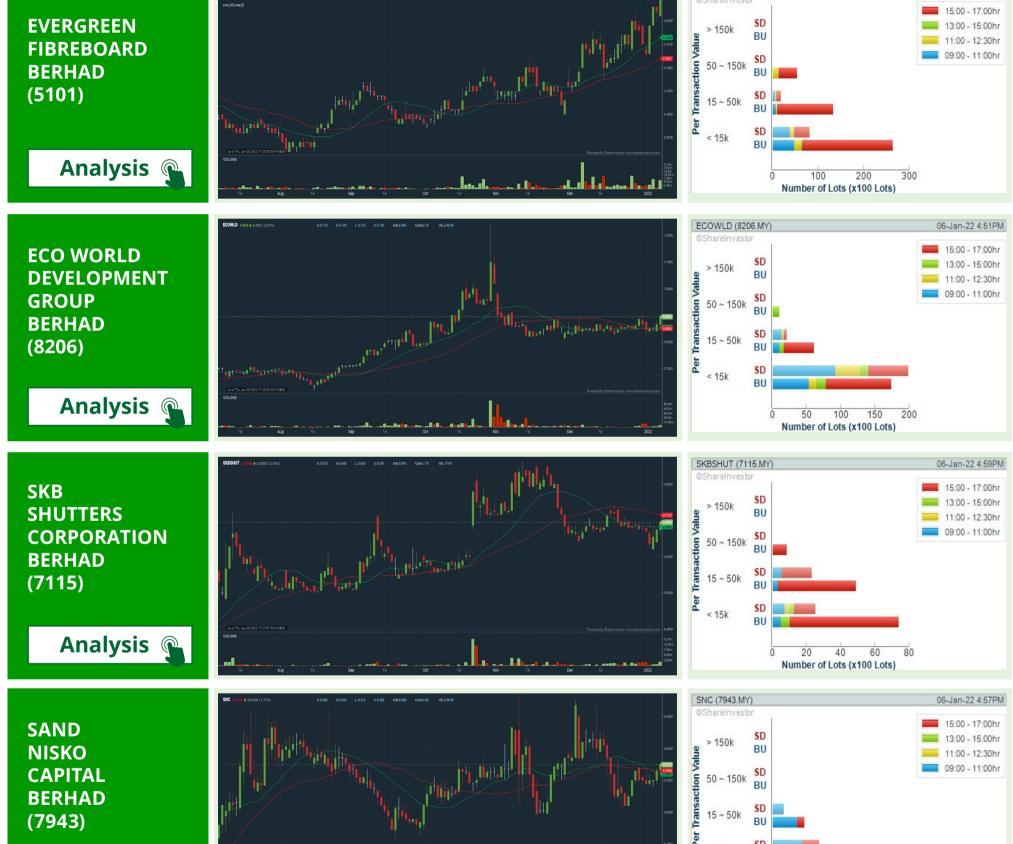
Volume Distribution Chart is a statistical interpretation of the current sentiment on each stock in graphical format. The highest bar categorized **Chart Guide** as >150k is likely to be traded by institutions or super dealers, while the lowest bar categorized as <15k usually represents retail investors. "Buy Up" refers to more buyers snatching up the lots queued at selling price. "Sell Down" refers to sellers selling their shares to the buying queue.





BU

100







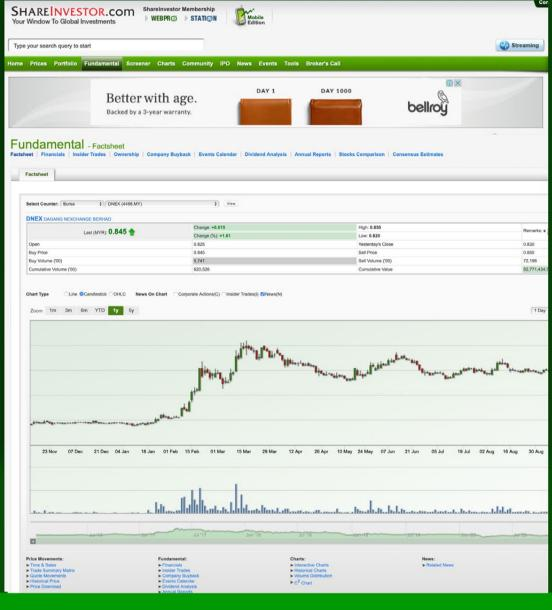
Disclaimer: The information on this page is provided as a service to readers. It does not constitute financial advice and/or any investment recommendations. Past performance is not indicative of future results. We assume no liability for damages resulting from or arising out of the use of such information. It would be best if you did your own research to make your personal investment decisions wisely or consult a licenced investment advisor.

COMPANY ANALYSIS AT YOUR FINGERTIPS

Click the Analysis buttons to access the Factsheets of any company featured on the Hot Stocks, Momentum-Up, Up-Trending, Growth and Dividend Stocks pages.

Invest with knowledge

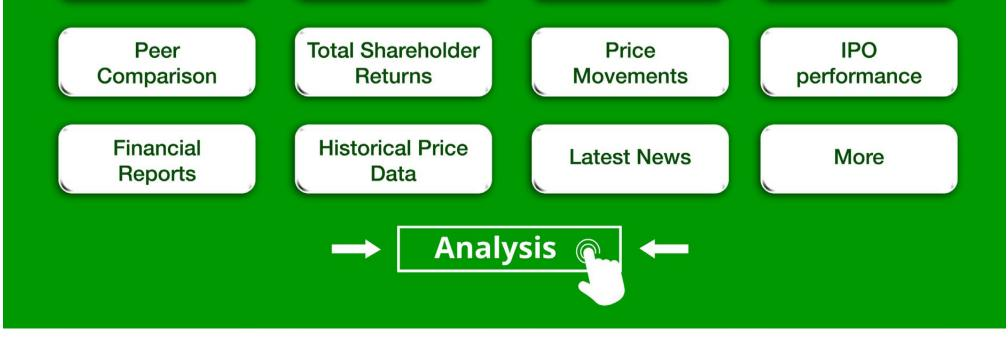




Company Background Candlestick Chart

Current Price

Key Statistics





NON SHARIAH HOT STOCK

Price & Volume Distribution Charts

(Over 5 trading days as at Yesterday)



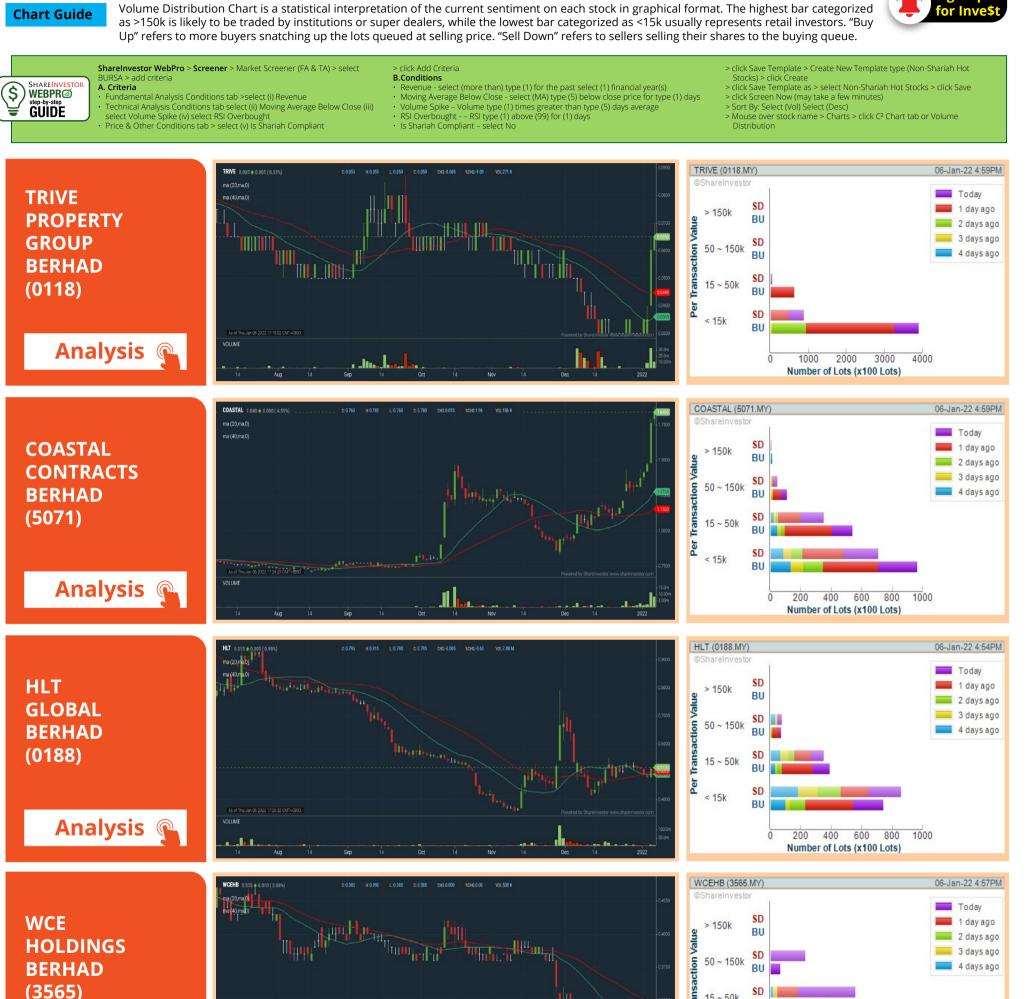


Technical Analysis

Definition

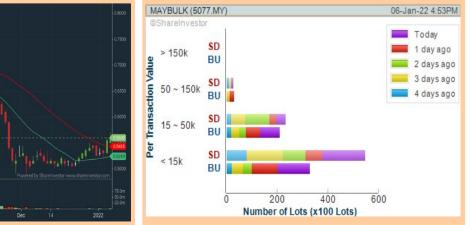
Non-Shariah compliant stocks with Technical Analysis showing the closing price Yesterday is higher than previous closing price and 5-days Moving Average Price with Volume Spike











SD

BU


Tran

e

15~50k

Disclaimer: The information on this page is provided as a service to readers. It does not constitute financial advice and/or any investment recommendations. Past performance is not indicative of future results. We assume no liability for damages resulting from or arising out of the use of such information. It would be best if you did your own research to make your personal investment decisions wisely or consult a licenced investment advisor





BursaStation Professional is a state-of-the-art Stock Market Tracker / Share Market Tracker cum Charting Software (Charting Tool) that places in your hands the power to make better investment decisions.

BursaStation is designed with you, the user, in mind, as a user-friendly yet full of powerful features that will appeal to investors/traders who need instant access to fundamental, technical, and trading data, via the Internet, anywhere, anytime.







VOLUME DISTRIBUTION CHART 17

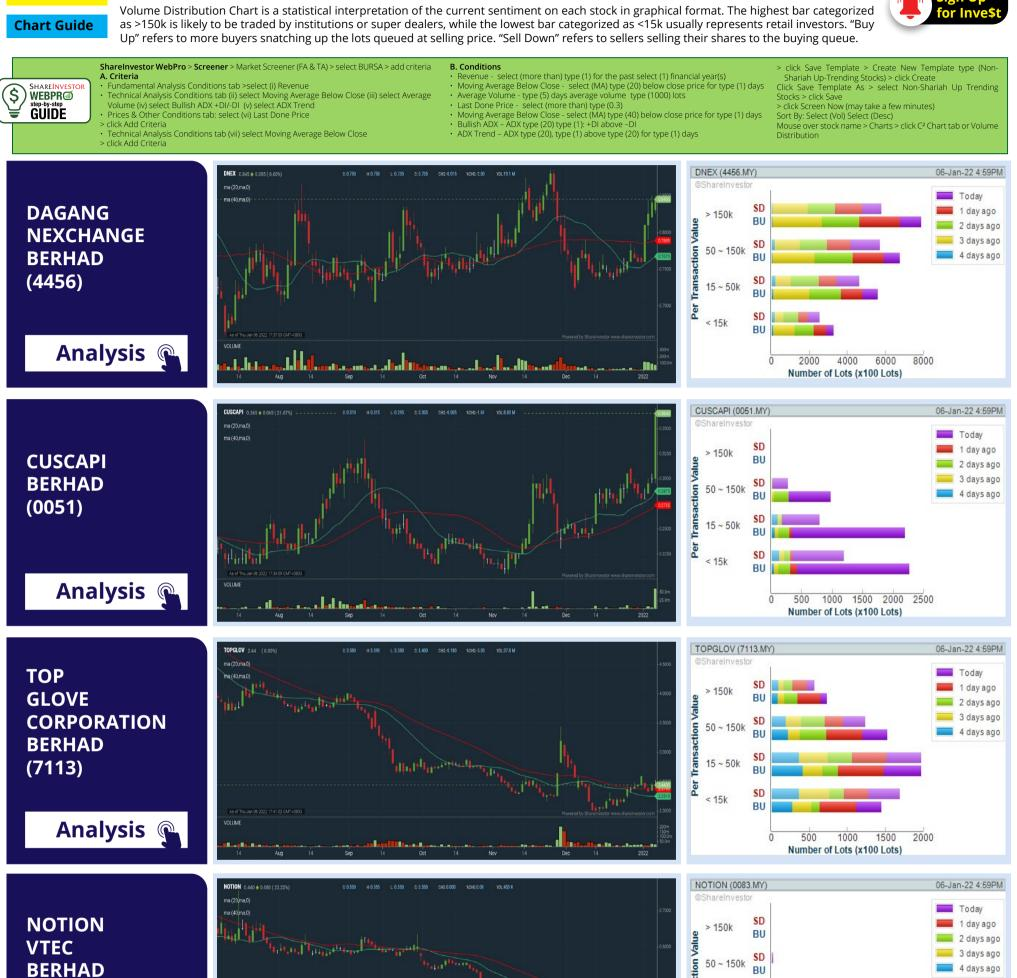
UP TRENDING STOCKS Price & Volume Distribution Charts (Over 5 trading days as at Yesterday)

Technical Analysis

Definition

Stocks with Technical Analysis showing Bullish Momentum and Price Uptrend.







MY E.G. **SERVICES BERHAD** (0138)

(0083)



Trans

e

15~50k

SD

BU

Disclaimer: The information on this page is provided as a service to readers. It does not constitute financial advice and/or any investment recommendations. Past performance is not indicative of future results. We assume no liability for damages resulting from or arising out of the use of such information. It would be best if you did your own research to make your personal investment decisions wisely or consult a licenced investment advisor

ShareInvestor is a technology based company with a focus on Internet media and we have operations in Malaysia, Singapore and Thailand. We are the market leader in providing a combination of market data, analysis and news on various platforms to traders and investors.

> Our websites include www.shareinvestor.com and www.bursastation.com. More information about our products and services can be found at www.shareinvestorholdings.com

We are looking for Developers to join our team, in a challenging, yet fun and fulfilling environment. The successful applicants will leverage on the latest Internet technologies to help create financial applications and platforms for investors, listed companies and financial institutions. Fresh graduates are welcome to apply.

Interested candidates are encouraged to apply with full resume, present and expected salary and a recent photograph. Please send these to **hr.my@shareinvestor.com** for processing. ShareInvestor regrets that only shortlisted candidates shall be notified.

Ruby on Rails Developer

Application Developer (C++/STL)

PHP Developer

Responsibilities:

- Develop quality web-based software modules on schedule with a focus on Ruby and Ruby on Rails applications.
- Explore and utilize the latest web-based technologies.
- Document design specifications, logic concepts and module description.
- Maintain and enhance existing web-based applications.

Requirements:

- · Experience in web-based programming/scripting is essential. Candidate must be able to explain clearly technical aspects of his/her past experiences and projects.
- Passion for programming and desire to learn new languages like Go.
- Good Diploma/Degree in Computer Science/Computer Engineering.
- Able to work well in a team and be able to follow documentation and coding standards.
- Knowledge in any of the following would be an added advantage
- Ruby and Ruby on Rails Framework
- Javascript and jQuery library
- Go
- Perl

Responsibilities:

- Deliver quality software modules on schedule.
- Document design specifications, conceptions, module description.
- Maintain and enhance existing applications.

Requirements:

- Passion for programming and desire to learn.
- Good Diploma/Degree in Computer Science/Computer Engineering.
- Skills in C++ is essential.
- Experience with Visual Studio, networking stack and Golang would be an advantage.
- · Proactive, resourceful and self-motivated with strong analytical skills.
- Good interpersonal, written and communication skills.
- Able to work with little supervision.

Responsibilities:

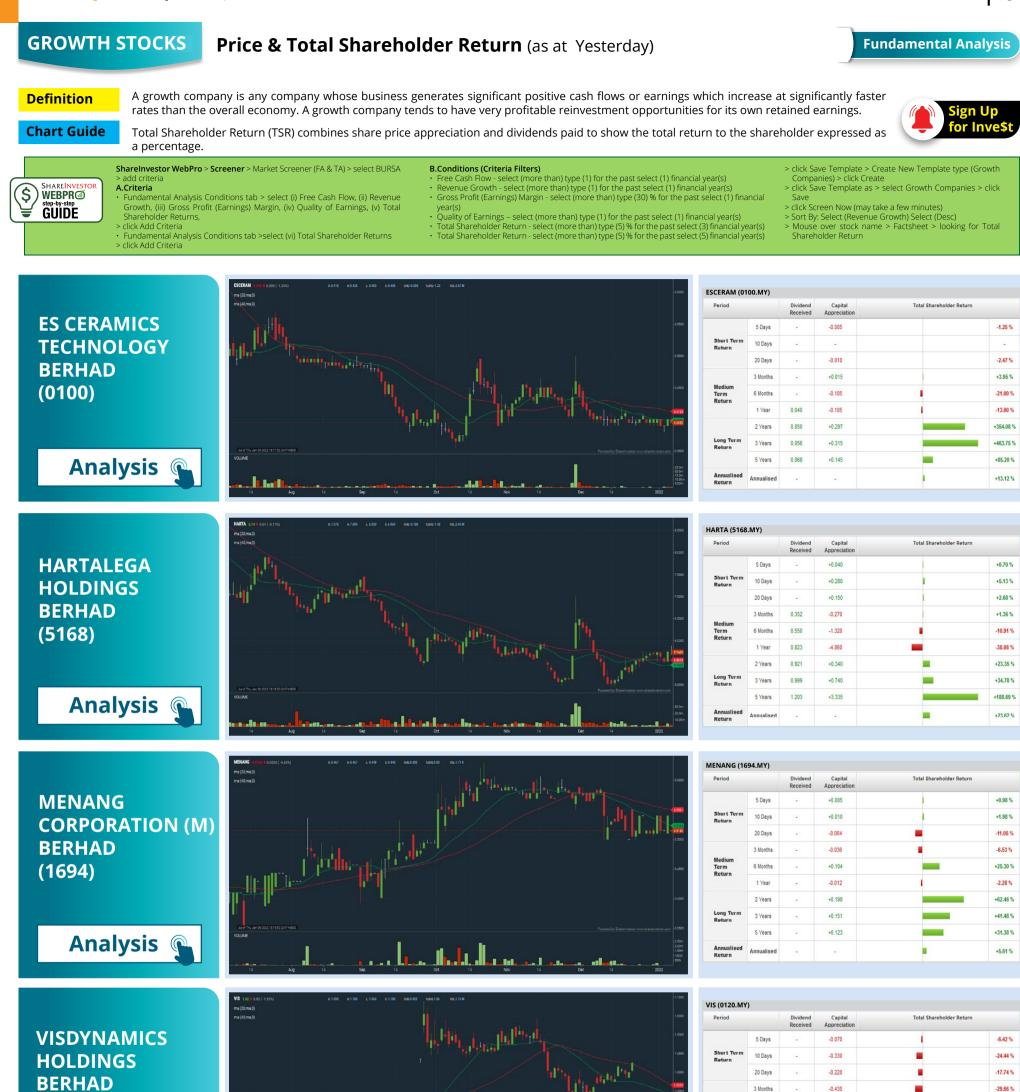
- Develop web applications in PHP
- Work with Front-End Developers for integration with visuals.
- Perform R&D work based on new ideas and concepts for future requirements and enhancement.
- Use JSON and REST API's for integration

- Advise and consult on technical gueries on web development.
- Present ideas and concepts internally and be creative to propose and deliver solutions
- Provide support and maintenance for all related projects.
- Be actively involved in internal discussions, brainstorm-sessions, and other meetings.

Requirements:

- Bachelor's Degree/Diploma in Computer Science; Information Technology or equivalent.
- Minimum 3-5 years of experience working with at least one of the following PHP based frameworks: Symfony, WordPress
- Experience with AWS & Containerisation (Docker, GitLab, Podman) strongly preferred.
- · Proven experience developing custom modules or framework extensions
- Very comfortable integrating with 3rd party APIs
- Strong skills in PHP, MySQL, BootStrap, HTML, CSS, Javascript/Jquery.
- · Excellent communication skills to support healthy relationships with teammates and clients
- Good problem solving capabilities
- Able to showcase PHP projects which the candidate has implemented before.
- Familiar with secure coding practices

GROWTH STOCKS 19







Long Term Return	3 Years	0.030	+0.540		+118.75 %
	5 Years	0.035	+0.693		+222.63 9
Annualised Return	Annualised			1	+26.40 %

-29.66 %

+18.60 %

+20.47 %

+101.94 %

+2.11 %

+10.86 %

+1.57 %

8.04 %

-27.33 %

-38.44 %

+20.19 %

+43./4 %

+69.04 %

+11.07 %

Total Shareholder Return

-0.430

+0.160

+0.165

+0.505

3 Months

6 Months

1 Year

2 Years

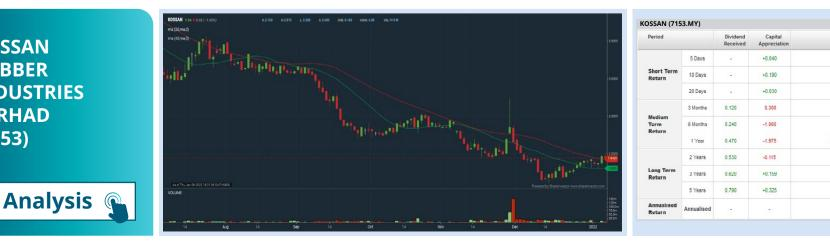
0.010

0.020

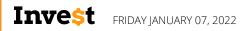
Mediu Term Return

KOSSAN **RUBBER INDUSTRIES BERHAD** (7153)

(0120)



Disclaimer: The information on this page is provided as a service to readers. It does not constitute financial advice and/or any investment recommendations. Past performance is not indicative of future results. We assume no liability for damages resulting from or arising out of the use of such information. I would be best if you did your own research to make your personal investment decisions wisely or consult a licenced investment advisor




DIVIDEND STOCKS 20

DIVIDEND STOCKS Price & Total Shareholder Return (as at Yesterday) **Fundamental Analysis** TUTORIAL VIDEO A dividend company is any company that pays out regular dividends. It is usually a well-established company with a track record of Definition distributing earnings back to shareholders. Total Shareholder Return (TSR) combines share price appreciation and dividends paid to show the total return to the shareholder **Chart Guide** expressed as a percentage. ShareInvestor WebPro > Screener > Market Screener (FA & TA) > select **B.Conditions (Criteria Filters)** click Save Template > Create New Template type (Dividend Companies) > click Create click Save Template as > select Dividend Companies > ect (more than) type (5) % for the past select (1) financial year(s) Historical) - select (more than) type (0.5) times for the past select (1) Dividend Yield - select (more the Dividend Payout (Historical) add criteria A.Criteria Fundamental Analysis Conditions tab > select (i) Dividend Yield, (ii) Dividend) WEBPR financial year(s) click Save \$ > Sort By: Select (Dividend Yield) Select (Desc) > Mouse over stock name > Factsheet > looking for Total Shareholder Return Payout, (iii) Total Debt To Equity, (iv) Total Shareholder Returns > click Add Criteria Total Debt To Equity – select (less than) type (1) for the past select (1) financial year(s) Total Shareholder Return – select (more than) type (5) % for the past select (3) financial ╘ GUIDE year(s) Total Shareholder Return – select (more than) type (5) % for the past select (5) financial Fundamental Analysis Conditions tab >select (v) Total Shareholder Returns > click Add Criteria year(s) TOPGLOV (7113.MY) Capital Total Shareholder Return Period Dividend TOP Received Apprecia 5 Days +0.030 +1.24 % GLOVE 1. Il. 100 Short Term Return +12.48 % 10 Days 0.012 +0.260 CORPORATION +0.49 % 20 Days 0.012 3 Months 0.012 -0.300 -10.51 % BERHAD Term 6 Months 0.066 -1.420 -35.08 % (7113) 11.11 1 Year 0.498 -3.254 -48,40 % +0.921 +116.46 % 2 Years 0.848 at inte Long Tern Return 0.923 +0.858 +112.58 9 3 Years +1.558 5 Years 1.188 +311.34 % Analysis 💁 +32.69 % L. BRAN ESCERAM (0100.MY) Capital ES 5 Days -0.005 -1.25 % **CERAMICS** Short Te Return 10 Days **TECHNOLOGY** 20 Days -0.010 -2.47 % 3 Months +0.015 +3.95 % **BERHAD** Mediur Term Return 6 Months -0.105 -21.00 % (0100)1 Year 0.040 -0.105 -13.00 % the mappe 2 Years +0.297 0.050 +354.08 % Long Tern Return 0.056 +0.315 3 Years +463.75 % 5 Years 0.068 +0.145 +85.20 % Analysis 💁 +13.12 % ZHULIAN (5131.MY) Total Shareholder Return Capital ZHULIAN 5 Days Short Term Return 10 Days +0.020 +1.07 % CORPORATION 20 Days +0.040 +2.16 % **BERHAD** 3 Monthe 0.030 +0.030 +3.23 % 6 Montha 0.060 -0.010 12.63 % (5131) 1 Year +0.353 +34.03 % 0.170 2 Years 0.320 +0.49 +58.65 % Long Te Return 0.420 3 Years +0.695 +93.31 % 0.570 +0.743 5 Years +114.47 % Analysis 👊 +16.49 % TALIWRK (8524.MY) Total Shareholder Return Capital ceived **TALIWORKS** +2.31 % 5 Days +0.020 Short Term Return -0.005 -0.56 % **CORPORATION** 10 Days 20 Days +0.055 +6.63 % BERHAD 3 Months 0.017 +0.060 +9.33 %



(8524)





+6.74 %

+16.69 % +15.62 9

Mediu Term Return

6 Months

1 Year

2 Years

0.033

0.066

0.144

+0.025

+0.070

-0.005

HEXZA CORPORATION **BERHAD** (3298)

Analysis 💁



Period		Dividend Received	Capital Appreciation	Total Shareholder Retu	im
	5 Days	121	+0.010	1	+0.99 %
Short Term Return	10 Days	120	+0.030		+3.03 %
	20 Days	-	-0.010		-0.97 %
	3 Months	0.150	-0.070		+7.34 %
Medium Term Return	6 Months	0.150	+0.010	-	+15.84 9
Return	1 Year	0.150	-0.150		
	2 Years	0.225	+0.338		+82.55 %
Long Term Return	3 Years	0.275	+0.343		+91.29 9
	5 Years	0.325	+0.088		+44.31 9
Annualised Return	Annualised	1.01			+7.61 %

Disclaimer: The information on this page is provided as a service to readers. It does not constitute financial advice and/or any investment recommendations. Past performance is not indicative of future results. We assume no liability for damages resulting from or arising out of the use of such information. It would be best if you did your own research to make your personal investment decisions wisely or consult a licenced investment advisor.

LONG COMPANIES 21

Long Companies

Definition

Top 9 stocks with Technical Analysis plus Pattern Matching by 60 pre-defined indicators by the system showing a higher probability of bullish sentiment on the share price.

SHAREINVESTO

GUIDE

M ALAM MARITIM **RESOURCES BHD (5115.MY)**

ALAM

Price updated	at 06 Jan	2022	16:56
---------------	-----------	------	-------

Price updated at 06 Jan	2022 1	6:56			
0.025	Chan	ge: -0.00	5	Volume: 56,578	
Last: 0.025	Change (%): -1		16.67	Range: 0.025 - 0.035	
TA Scanner Results bas	ed on h	nistorical dat	a up to 06 Ja	n 2022	
Condition		Signal		Explanation	
Bollinger Band: Bullish Long Term Volatility Breakout and Trending		Long	1. Close price above upper bollinger band(33,1). 2. Volume above average volume(50). 3. Average volume(50) is above 300,00		
Bollinger Band: Bullish Lower Bollinger Band Support Bollinger Band: Bullish Short Term Volatility Breakout and Trending Bollinger Band: High Above Upper Bollinger Band		Long	 Low 1 day ago below lower bollinge band(20,2). Close above close 1 day ago. Average volume(5) is above 100,000 		
		Long	band(33,1) 2. Volume	ice above upper bollinger above average volume(10). volume(10) is above 300,000.	
		Neutral	band(20,2)	ove upper bollinger I. volume(5) is above 100,000.	
Chaikin Volatility: Increasing Chaikin Volatility		Neutral	Chaikin Volatility(10,10) has been increasing for 5 days		
DM: Bullish Direction Movement	al	Long	-DI(14) cro	ssed below +DI(14)	

High crossed above the upper Donchian Channel(14,4) Donchian Channels: High Long Above Upper Donchian Channels RSI: Short Term RSI 50 1. RSI(20) crossed above 50 within the Long last 1 day and RSI(20) 1 day ago below 50 for the last 5 days. 2. Volume above Bullish Crossover average volume(125). 3. Average volume(5) is above 100,000.

JHM CONSOLIDATION BHD MĨ (0127.MY)

JHM

Price	updated	at	06 Jan	2022	16:51

Last: 1.820	Change: -0.030	Volume: 17,523		
Last: 1.020	Change (%): -1.62	Range: 1.800 - 1.840		
TA Scanner Results based on historical data up to 06 Jan 2022				

Condition	Signal	Explanation	
Bollinger Band: Bullish Long Term Volatility Breakout and Trending	Long	 Close price above upper bollinger band(33,1). Volume above average volume(50). Average volume(50) is above 300,000. 	
Bollinger Band: Bullish Short Term Volatility Breakout and Trending	Long	 Close price above upper bollinger band(33,1). Volume above average volume(10). Average volume(10) is above 300,000. 	
Bollinger Band: High Above Upper Bollinger Band	Neutral	1. High above upper bollinger band(20,2). 2. Average volume(5) is above 100,000.	
Candlestick: Bullish Engulfing	Long	Bullish: Engulfing	
MA: Short Term Bullish Moving Average Crossover	Long	MA(10) crossed above MA(15) within the last 1 day.	
Volume: 10 Days large value Buy Up trade	Long	1. 150K value Buy Up greater than Sell Down by 20% for 10 days. 2. 50K-100K value Buy Up greater than Sell Down by 20% for 10 days. 3. Average volume(10) is above 1000000	
Volume: 5 Days large value Buy Up trade	Long	1. 150K value Buy Up greater than Sell Down by 20% for 5 days. 2. 50K-100K value Buy Up greater than Sell Down by 20% for 5 days. 3. Average volume(10) is above 1000000	
Williams %R: Bearish Williams %R	Short	1. Williams %R(26) between 0 and -20. 2. Average volume(5) is above 100,000.	

PEGASUS HEIGHTS MĨ BERHAD (4464.MY)

ShareInvestor WebPro > Screener > Predefined TA Screens > select market BURSA > Most Long Signals > click Scan Results or mouse over

PHB

each company

Price updated at 06 Jan 2022 16:58

	Last 0.010	Change: -0.005		05	Volume: 76,566
		Chan	ge (%):	-33.33	Range: 0.010 - 0.015
	TA Scanner Results based on historical data up to 06 Jan 2022				
	Condition		Signal		Explanation
	Bollinger Band: Bullish Term Volatility Breako and Trending		Long	band(33,	price above upper bollinger 1). e above average volume(50).

		3. Average volume(50) is above 300,000.
Bollinger Band: Bullish Short Term Volatility Breakout and Trending	Long	 Close price above upper bollinger band(33,1). Volume above average volume(10). Average volume(10) is above 300,000.
Bollinger Band: High Above Upper Bollinger Band	Neutral	1. High above upper bollinger band(20,2). 2. Average volume(5) is above 100,000.
DM: Bullish Directional Movement	Long	-DI(14) crossed below +DI(14)
Donchian Channels: High Above Upper Donchian Channels	Long	High crossed above the upper Donchian Channel(14,4)
MA: Short Term Bullish Moving Average Crossover	Long	MA(10) crossed above MA(15) within the last 1 day.
Price: New 52 Week Low	Short	1. Stock reach a new 52 week low. 2. Average volume(30) is above 50000.

TRIVE PROPERTY GROUP M BERHAD (0118.MY)

TRIVE					
Price updated at 06 Jan 2022 16:59					
Last: 0.065	Change: +0	.005	Volume: 112,596		
	Change (%):	+8.33	Range: 0.060 - 0.070		
TA Scanner Results based	on historical da	ta up to 06 Jar	2022 ו		
Condition	Signal		Explanation		
Bollinger Band: Bullish Long Term Volatility Breakout and Trending	Long	band(33,1). 2. Volume al	e above upper bollinger bove average volume(50). olume(50) is above 300,000.		
Bollinger Band: Bullish Short Term Volatility Breakout and Trending	Long	band(33,1). 2. Volume al	e above upper bollinger bove average volume(10). olume(10) is above 300,000.		
Bollinger Band: High Abo Upper Bollinger Band	ove Neutral		/e upper bollinger band(20,2). olume(5) is above 100,000.		
CCI: Bearish CCI Overbought And Reversi	Short ng	ago increasi	oove 100 and CCl(26) 1 day ng for the last 3 days. low CCl(26) 1 day ago		
Donchian Channels: High Above Upper Donchian Channels	Long	High crossed Channel(14,	d above the upper Donchian 4)		
MA: Short Term Bullish Moving Average Crossov	Long er	MA(10) cros: last 1 day.	sed above MA(15) within the		
RSI: Short Term RSI 50 Bullish Crossover	Long	1 day and R the last 5 da volume(125)	ossed above 50 within the last SI(20) 1 day ago below 50 for ys. 2. Volume above average). olume(5) is above 100,000.		
Williams %R: Bearish Williams %R	Short		6R(26) between 0 and -20. olume(5) is above 100,000.		

BERJAYA SPORTS TOTO M BHD (1562.MY)

BITOTO

Price updated at 06 Jan 2022 16:52

1 020	Change: -0.030	Volume: 5,428		
Last: 1.920	Change (%): -1.54	Range: 1.900 - 1.980		
TA Scanner Results based on historical data up to 06 Jan 2022				



MNC-PA

Price updated at 06 Jan 2022 09:33

	0.015	Change: -	Volume: -
	Last: 0.015	Change (%): -	Range: 0.015 - 0.015
TA Scanner Results based on historical data up to 06 Jan 2022			

Condition	Signal	Explanation
Bollinger Band: High Above Upper Bollinger Band	Neutral	1. High above upper bollinger band(20,2). 2. Average volume(5) is above 100,000.
DM: Bullish Directional Movement	Long	-DI(14) crossed below +DI(14)
Donchian Channels: High Above Upper Donchian Channels	Long	High crossed above the upper Donchian Channel(14,4)
MA: Short Term Bullish Moving Average Crossover	Long	MA(10) crossed above MA(15) within the last 1 day.
Parabolic SAR: Bearish Parabolic SAR Reversal	Neutral	1. Parabolic SAR 1 day ago above close price 1 day ago for the last 5 days. 2. Parabolic SAR below close price
RSI: Short Term RSI 30 Bullish Crossover	Long	1. RSI(20) crossed above 30 within the last 1 day and RSI(20) 1 day ago below 30 for the last 5 days. 2. Volume above average volume(125). 3. Average volume(5) is above 100,000.
RSI: Short Term RSI 50 Bullish Crossover	Long	1. RSI(20) crossed above 50 within the last 1 day and RSI(20) 1 day ago below 50 for the last 5 days. 2. Volume above average volume(125). 3. Average volume(5) is above 100,000.

M SERSOL BERHAD (0055.MY) ___

SERSOL

Price updated at 06 Jan 2022 16:58

Change: +0.005 Volume: 12,545 Last: **0.445** Change (%): +1.14 Range: 0.435 - 0.445 TA Scanner Results based on historical data up to 06 Jan 2022

Condition	Signal	Explanation	
Bollinger Band: Bullish Long Term Volatility Breakout and Trending	Long	 Close price above upper bollinger band(33,1). Volume above average volume(50). Average volume(50) is above 300,000. 	
Bollinger Band: Bullish Short Term Volatility Breakout and Trending	Long	 Close price above upper bollinger band(33,1). Volume above average volume(10). Average volume(10) is above 300,000. 	
Bollinger Band: High Above Upper Bollinger Band	Neutral	1. High above upper bollinger band(20,2). 2. Average volume(5) is above 100,000.	
CCI: Bearish CCI Overbought And Reversing	Short	1. CCl(26) above 100 and CCl(26) 1 day ago increasing for the last 3 days. 2. CCl(26) below CCl(26) 1 day ago	
MA: Short Term Bullish Moving Average Crossover	Long	MA(10) crossed above MA(15) within the last 1 day.	
Parabolic SAR: Bearish Parabolic SAR Reversal	Neutral	1. Parabolic SAR 1 day ago above close price 1 day ago for the last 5 days. 2. Parabolic SAR below close price	
RSI: Short Term RSI 50 Bullish Crossover	Long	1. RSI(20) crossed above 50 within the last 1 day and RSI(20) 1 day ago below 50 for the last 5 days. 2. Volume above average volume(125). 3. Average volume(5) is above 100,000.	
Volume: Volume Spike	Long	1. Volume is more than 500% above average volume(10). 2. Volume above 200000. 3. Close price above 0.10	
Williams %R: Bearish Williams %R	Short	1. Williams %R(26) between 0 and -20. 2. Average volume(5) is above 100,000.	

JOHAN HOLDINGS BHD M (3441.MY)

JOHAN

Price updated at 06 Jan 2022 16:51

Change: -0.005 Volume: 10,126 Last: 0.085 Range: 0.085 - 0.085 Change (%): -5.56 TA Scanner Results based on historical data up to 06 Jan 2022 Signal



CEKD

Price updated at 06 Jan 2022 16:59

	0 770	Change: -0.025	Volume: 70,047
Las	st: 0.770	Change (%): -3.14	Range: 0.750 - 0.790

TA Scanner Results based on historical data up to 06 Jan 2022

Condition	Signal	Explanation
Candlestick: Bullish Engulfing	Long	Bullish: Engulfing
Donchian Channels: High Above Upper Donchian Channels	Long	High crossed above the upper Donchian Channel(14,4)
MA: Short Term Bullish Moving Average Crossover	Long	MA(10) crossed above MA(15) within the last 1 day.
Volume: 10 Days large value Buy Up trade	Long	1. 150K value Buy Up greater than Sell Down by 20% for 10 days. 2. 50K-100K value Buy Up greater than Sell Down by 20% for 10 days. 3. Average volume(10) is above 1000000
Volume: 5 Days large value Buy Up trade	Long	1. 150K value Buy Up greater than Sell Down by 20% for 5 days. 2. 50K-100K value Buy Up greater than Sell Down by 20% for 5 days. 3. Average volume(10) is above 1000000

Condition	Signal	Explanation
Bollinger Band: Bullish Long Term Volatility Breakout and Trending	Long	 Close price above upper bollinger band(33,1). Volume above average volume(50). Average volume(50) is above 300,000.
Bollinger Band: Bullish Short Term Volatility Breakout and Trending	Long	 Close price above upper bollinger band(33,1). Volume above average volume(10). Average volume(10) is above 300,000.
Bollinger Band: High Above Upper Bollinger Band	Neutral	1. High above upper bollinger band(20,2). 2. Average volume(5) is above 100,000.
DM: Bullish Directional Movement	Long	-DI(14) crossed below +DI(14)
Donchian Channels: High Above Upper Donchian Channels	Long	High crossed above the upper Donchian Channel(14,4)
RSI: Short Term RSI 50 Bullish Crossover	Long	 RSI(20) crossed above 50 within the last 1 day and RSI(20) 1 day ago below 50 for the last 5 days. 2. Volume above average volume(125). Average volume(5) is above 100,000.
Williams %R: Bearish Williams %R	Short	1. Williams %R(26) between 0 and -20. 2. Average volume(5) is above 100,000.

Disclaimer: The information on this page is provided as a service to readers. It does not constitute financial advice and/or any investment recommendations. Past performance is not indicative of future results. We assume no liability for damages resulting from or arising out of the use of such information. It would be best if you did your own research to make your personal investment decisions wisely or consult a licenced investment advisor.

Signal	Explanation
Long	Accumulation distribution increasing for the last 7 days
Long	 Close price above upper bollinger band(33,1). Volume above average volume(50). Average volume(50) is above 300,000.
Long	 Close price above upper bollinger band(33,1). Volume above average volume(10). Average volume(10) is above 300,000.
Neutral	1. High above upper bollinger band(20,2). 2. Average volume(5) is above 100,000.
Short	1. CCI(26) above 100 and CCI(26) 1 day ago increasing for the last 3 days. 2. CCI(26) below CCI(26) 1 day ago
Neutral	Chaikin Volatility(10,10) has been decreasing for 5 days
Long	High crossed above the upper Donchian Channel(14,4)
Neutral	1. Parabolic SAR 1 day ago above close price 1 day ago for the last 5 days. 2. Parabolic SAR below close price
Long	1. RSI(20) crossed above 50 within the last 1 day and RSI(20) 1 day ago below 50 for the last 5 days. 2. Volume above average volume(125). 3. Average volume(5) is above 100,000.
	Long Long Long Neutral Short Short Neutral Long Neutral



INSIDER ACTIVITY 22



Insider Activity

Definition

Insider Activity shows the trades made by substantial shareholders or directors of the company. Purchases by the directors and company share buyback may indicate the share price is undervalued and brings confidence to the price trend of the share price.



			Bought	No. of Shares After		
Effective Change Date	Stock Name	Buyer/ Seller Name [Classification]	/ (Sold) ['000]	Trade		
			Total	Total	% Held	
29 Dec 2021 - 29 Dec 2021	ACME	MR GOH CHOON LYE [SSH]	59,793	59,793	16.268	
29 Dec 2021 - 29 Dec 2021	ACME	WWT WELLNESS SOLUTIONS SDN BHD [SSH]	59,793	59,793	16.268	
23 Dec 2021 - 24 Dec 2021	ADVPKG	MR PETER LING EE KONG [DIR/CEO]	11	2,024	10.591	
23 Dec 2021 - 24 Dec 2021	ADVPKG	MR PETER LING EE KONG [SSH]	11	2,024	10.591	
28 Dec 2021 - 28 Dec 2021	AEON	EMPLOYEES PROVIDENT FUND BOARD [SSH]	155	160,792	11.452	
27 Dec 2021 - 27 Dec 2021	AEON	EMPLOYEES PROVIDENT FUND BOARD [SSH] EMPLOYEES PROVIDENT FUND BOARD [SSH]	-18	160,637 160,655	11.441	
22 Dec 2021 - 22 Dec 2021 24 Dec 2021 - 24 Dec 2021	AIRPORT	EMPLOYEES PROVIDENT FUND BOARD [SSH]	-13	251,571	15.162	
23 Dec 2021 - 23 Dec 2021	AIRPORT	EMPLOYEES PROVIDENT FUND BOARD [SSH]	-317	251,631	15.162	
22 Dec 2021 - 22 Dec 2021	AIRPORT	EMPLOYEES PROVIDENT FUND BOARD [SSH]	-327	251,930	15.184	
24 Dec 2021 - 24 Dec 2021	ALLIANZ	EMPLOYEES PROVIDENT FUND BOARD [SSH]	2	11,283	6.356	
23 Dec 2021 - 23 Dec 2021	ALLIANZ	EMPLOYEES PROVIDENT FUND BOARD [SSH]	2	11,281	6.355	
22 Dec 2021 - 22 Dec 2021	ALLIANZ	EMPLOYEES PROVIDENT FUND BOARD [SSH]	14	11,280	6.355	
24 Dec 2021 - 27 Dec 2021	ANCOM	DATO SIEW KA WEI [DIR/CEO]	-242	55,135	22.27	
24 Dec 2021 - 27 Dec 2021	ANCOM	DATO' SIEW KA WEI [SSH]	-242	55,135	22.27	
22 Dec 2021 - 23 Dec 2021	ANCOM	DATO SIEW KA WEI [DIR/CEO]	28	55,377	22.366	
22 Dec 2021 - 23 Dec 2021	ANCOM	DATO' SIEW KA WEI [SSH]	28	55,377	22.366	
22 Dec 2021 - 23 Dec 2021	ANCOM	DATO SIEW KA WEI [DIR/CEO]	10	15,164	25.362	
22 Dec 2021 - 22 Dec 2021	ANCOM	MR LEE CHEUN WEI [SSH]	815	13,864	5.6	
28 Dec 2021 - 28 Dec 2021	APM	EMPLOYEES PROVIDENT FUND BOARD [SSH]	3	11,017	5.636	
27 Dec 2021 - 27 Dec 2021	APM	EMPLOYEES PROVIDENT FUND BOARD [SSH]	4	11,014	5.634	
27 Dec 2021 - 27 Dec 2021	APOLLO	MR LIANG CHIANG HENG [DIR/CEO]	50	41,578	51.972	
27 Dec 2021 - 27 Dec 2021	APOLLO	MR LIANG CHIANG HENG [SSH]	50	41,578	51.972	
29 Dec 2021 - 29 Dec 2021	ASDION	MILLION SAINT CREDIT SDN BHD [SSH]	-1,500	22,475	9.97	
24 Dec 2021 - 24 Dec 2021	ASDION	MILLION SAINT CREDIT SDN BHD [SSH]	-1,000	23,975	11.27	
23 Dec 2021 - 23 Dec 2021	ASTRO	EMPLOYEES PROVIDENT FUND BOARD ("EPF") [SSH]	790	340,334	6.527	
22 Dec 2021 - 22 Dec 2021	ASTRO	EMPLOYEES PROVIDENT FUND BOARD ("EPF") [SSH]	490	339,545	6.512	
29 Dec 2021 - 29 Dec 2021	ATECH	MR YEE SWEE MENG [DIR/CEO]	-40	10	0.003	
28 Dec 2021 - 28 Dec 2021	ΑΧΙΑΤΑ	EMPLOYEES PROVIDENT FUND BOARD [SSH]	826	1,560,530	17.009	
27 Dec 2021 - 27 Dec 2021	ΑΧΙΑΤΑ	EMPLOYEES PROVIDENT FUND BOARD [SSH]	1,330	1,559,704	17	
28 Dec 2021 - 28 Dec 2021	AXREIT	EMPLOYEES PROVIDENT FUND BOARD [SSH]	127	276,871	19.141	
27 Dec 2021 - 27 Dec 2021	AXREIT	EMPLOYEES PROVIDENT FUND BOARD [SSH]	-32	276,744	19.132	
22 Dec 2021 - 22 Dec 2021	AXREIT	EMPLOYEES PROVIDENT FUND BOARD [SSH]	118	276,775	19.134	
28 Dec 2021 - 28 Dec 2021	AYER	MR LIM KEE CHOON [DIR/CEO]	1,490	17,229	23.018	
28 Dec 2021 - 28 Dec 2021	AYER	MR LIM KEE CHOON [SSH]	1,490	17,229	23.018	
28 Dec 2021 - 28 Dec 2021	AYER	TWIN TREES HOLDINGS SDN BHD [SSH]	920	14,045	18.763	
30 Dec 2021 - 30 Dec 2021	BAHVEST	DATUK LO FUI MING [DIR/CEO]	200	196,871	15.95	
30 Dec 2021 - 30 Dec 2021	BAHVEST	DATUK LO FUI MING [SSH]	200	196,871	15.95	
29 Dec 2021 - 29 Dec 2021	BAHVEST	DATUK LO FUI MING [DIR/CEO]	200	196,671	15.94	
29 Dec 2021 - 29 Dec 2021	BAHVEST	DATUK LO FUI MING [SSH]	200	196,671	15.94	
31 Dec 2021 - 31 Dec 2021	BCB	PUAN SRI DATIN LIM SUI YONG [SSH]	820	238,457	59.671	
31 Dec 2021 - 31 Dec 2021	BCB	TAN SRI DATO' TAN SENG LEONG [DIR/CEO]	820	238,457	59.671	
31 Dec 2021 - 31 Dec 2021	BCB	EVERGREEN RATIO SDN BHD [SSH]	820	238,457	59.671	
31 Dec 2021 - 31 Dec 2021	BCB	TAN SRI DATO' TAN SENG LEONG [SSH]	820	238,457	59.671	
28 Dec 2021 - 28 Dec 2021	BCB	TAN SRI DATO' TAN SENG LEONG [DIR/CEO]	1,300	237,637	59.466	
28 Dec 2021 - 28 Dec 2021	BCB	EVERGREEN RATIO SDN BHD [SSH]	1,300	237,637	59.466	
28 Dec 2021 - 28 Dec 2021	BCB	TAN SRI DATO' TAN SENG LEONG [SSH]	1,300	237,637	59.466	
28 Dec 2021 - 28 Dec 2021	BCB	PUAN SRI DATIN LIM SUI YONG [SSH]	1,300	237,637	59.466	
24 Dec 2021 - 24 Dec 2021	BESHOM	MADAM TAN KENG SONG [SSH]	30	77,914	25.963	
24 Dec 2021 - 24 Dec 2021	BESHOM	MR TAN KENG KANG [SSH]	30	77,151	25.708	
24 Dec 2021 - 24 Dec 2021	BESHOM	MADAM PHAN VAN DENH [SSH]	30	77,151	25.708	
24 Dec 2021 - 24 Dec 2021 24 Dec 2021 - 24 Dec 2021		MR TAN KENG KANG [DIR/CEO]	30	77,151	25.708	
24 Dec 2021 - 24 Dec 2021 24 Dec 2021 - 24 Dec 2021	BESHOM	MR TAN KAI HEE [SSH]	30	77,151	25.708 25.708	
24 Dec 2021 - 24 Dec 2021 24 Dec 2021 - 24 Dec 2021	BESHOM	MR TAN KAI HEE [DIR/CEO] MR TAN KIM SIONG [DIR/CEO]	1	63	0.021	
24 Dec 2021 - 24 Dec 2021 29 Dec 2021 - 29 Dec 2021	BIG	MADAM LEE SHENG FUNG [SSH]	441	13,161	20.733	
29 Dec 2021 - 29 Dec 2021 29 Dec 2021 - 29 Dec 2021	BIG	PRISTINE CORPORATION SDN BHD [SSH]	441	13,161	17.061	
29 Dec 2021 - 29 Dec 2021	BIG	MADAM HOON NIN [SSH]	441	10,830	17.061	
29 Dec 2021 - 29 Dec 2021	BIG	MR ROBERT TI [SSH]	10,580	10,580	16.667	
29 Dec 2021 - 29 Dec 2021	BIG	MADAM HOON NIN [SSH]	-441	10,389	16.365	
27 Dec 2021 - 27 Dec 2021	BIG	MADAM LEE SHENG FUNG [SSH]	-51	12,720	24.045	
27 Dec 2021 - 27 Dec 2021	BIG	BISTARI MENAWAN SDN BHD [SSH]	-437	3,216	6.079	
24 Dec 2021 - 24 Dec 2021	BIG	MADAM HOON NIN [SSH]	-500	10,830	20.473	
23 Dec 2021 - 24 Dec 2021	BIG	BISTARI MENAWAN SDN BHD [SSH]	-148	3,653	6.904	
28 Dec 2021 - 28 Dec 2021	BIMB	EMPLOYEES PROVIDENT FUND BOARD [SSH]	539	264,841	12.758	
27 Dec 2021 - 27 Dec 2021	BIMB	EMPLOYEES PROVIDENT FUND BOARD [SSH]	56	264,302	12.732	
24 Dec 2021 - 24 Dec 2021	BIMB	EMPLOYEES PROVIDENT FUND BOARD [SSH]	-30	264,245	12.729	
23 Dec 2021 - 23 Dec 2021	BIMB	EMPLOYEES PROVIDENT FUND BOARD [SSH]	-909	264,275	12.731	
22 Dec 2021 - 22 Dec 2021	BIMB	EMPLOYEES PROVIDENT FUND BOARD [SSH]	-384	265,184	12.775	
29 Dec 2021 - 29 Dec 2021	BIOHLDG	MR HON TIAN KOK @ WILLIAM [DIR/CEO]	9,021	121,559	10.045	
29 Dec 2021 - 29 Dec 2021	BIOHLDG	MR HON TIAN KOK @ WILLIAM [SSH]	12,421	121,559	10.045	
28 Dec 2021 - 28 Dec 2021	BIOHLDG	MR HON TIAN KOK @ WILLIAM [SSH]	138	109,138	9.129	
28 Dec 2021 - 28 Dec 2021	BIOHLDG	MR HON TIAN KOK @ WILLIAM [DIR/CEO]	138	109,138	9.129	
28 Dec 2021 - 28 Dec 2021	BJASSET	TAN SRI DATO' SERI VINCENT TAN CHEE YIOUN [SSH]	8,750	1,660,017	64.888	
					1	

Notice Period is 26 December 20			Bought	No. of Shares Afte		
Effective Change Date	Stock Name	Buyer/ Seller Name [Classification]	/ (Sold) ['000]	Trade		
			Total	Total	% Held	
29 Dec 2021 - 29 Dec 2021	BJTOTO	TAN SRI DATO' SERI VINCENT TAN CHEE YIOUN [SSH]	85	669,318	49.878	
29 Dec 2021 - 29 Dec 2021	BJTOTO	BERJAYA CORPORATION BERHAD [SSH]	85	653,828	48.724	
29 Dec 2021 - 29 Dec 2021 29 Dec 2021 - 29 Dec 2021	ВЈТОТО ВЈТОТО	BERJAYA GROUP BERHAD [SSH] JUARA SEJATI SDN BHD [SSH]	85	619,962 564,822	46.201 42.091	
29 Dec 2021 - 29 Dec 2021	вјтото	BERJAYA LAND BERHAD [SSH]	85	545,493	40.651	
29 Dec 2021 - 29 Dec 2021	вјтото	TERAS MEWAH SDN BHD [SSH]	85	545,493	40.651	
24 Dec 2021 - 27 Dec 2021	вјтото	TAN SRI DATO' SERI VINCENT TAN CHEE YIOUN [SSH]	40	669,233	49.872	
24 Dec 2021 - 27 Dec 2021	вјтото	BERJAYA CORPORATION BERHAD [SSH]	40	653,743	48.718	
24 Dec 2021 - 27 Dec 2021	вјтото	BERJAYA GROUP BERHAD [SSH]	40	619,877	46.194	
24 Dec 2021 - 27 Dec 2021	ВЈТОТО	JUARA SEJATI SDN BHD [SSH]	40	564,737	42.085	
24 Dec 2021 - 27 Dec 2021	BJTOTO	BERJAYA LAND BERHAD [SSH]	40	545,408	40.645	
24 Dec 2021 - 27 Dec 2021 22 Dec 2021 - 22 Dec 2021	BJTOTO	TERAS MEWAH SDN BHD [SSH] TAN SRI DATO' SERI VINCENT TAN CHEE YIOUN [SSH]	40	545,408 669,193	40.644	
22 Dec 2021 - 22 Dec 2021 22 Dec 2021 - 22 Dec 2021	вјтото вјтото	BERJAYA CORPORATION BERHAD [SSH]	120	653,703	49.869	
22 Dec 2021 - 22 Dec 2021	вјтото	BERJAYA GROUP BERHAD [SSH]	120	619,837	46.191	
22 Dec 2021 - 22 Dec 2021	вјтото	JUARA SEJATI SDN BHD [SSH]	120	564,697	42.082	
22 Dec 2021 - 22 Dec 2021	вјтото	BERJAYA LAND BERHAD [SSH]	120	545,368	40.642	
22 Dec 2021 - 22 Dec 2021	вјтото	TERAS MEWAH SDN BHD [SSH]	120	545,368	40.641	
31 Dec 2021 - 31 Dec 2021	BORNOIL	DATUK JOSEPH LEE YOK MIN @ AMBROSE [DIR/CEO]	100	1,426,447	19.411	
30 Dec 2021 - 30 Dec 2021	BORNOIL	DATUK JOSEPH LEE YOK MIN @ AMBROSE [DIR/CEO]	200	1,426,347	19.41	
28 Dec 2021 - 28 Dec 2021	BORNOIL	DATUK JOSEPH LEE YOK MIN @ AMBROSE [DIR/CEO]	150	1,426,147	19.407	
27 Dec 2021 - 27 Dec 2021	BSLCORP	CITA REALITI SDN. BHD. [SSH]	450	20,338	10.285	
24 Dec 2021 - 24 Dec 2021	BSLCORP	CITA REALITI SDN. BHD. [SSH]	210	19,888	10.057	
22 Dec 2021 - 23 Dec 2021 22 Dec 2021 - 22 Dec 2021	BSLCORP	CITA REALITI SDN. BHD. [SSH] DATO' WIRA NG CHUN HAU [DIR/CEO]	414 400	19,678 67,597	9.951 26.258	
22 Dec 2021 - 22 Dec 2021 22 Dec 2021 - 22 Dec 2021	CAELY	DATO' WIRA NG CHUN HAU [DIR/CEO] DATO' WIRA NG CHUN HAU [SSH]	400	67,597	26.258	
22 Dec 2021 - 23 Dec 2021	CAMRES	MR TAN HONG CHENG [DIR/CEO]	120	24,238	12.66	
22 Dec 2021 - 23 Dec 2021	CAMRES	MR TAN HONG CHENG [SSH]	120	24,238	12.66	
29 Dec 2021 - 29 Dec 2021	CHINTEK	MR GOH WEI LEI [SSH]	500	34,021	37.24	
29 Dec 2021 - 29 Dec 2021	CHINTEK	MR GOH WEI LEI [SSH]	14	34,021	37.24	
29 Dec 2021 - 29 Dec 2021	CHINTEK	MR GOH CHIH YUAN [SSH]	33,507	34,021	37.24	
29 Dec 2021 - 29 Dec 2021	CHINTEK	MR GOH WEI LEI [SSH]	33,507	34,021	37.24	
29 Dec 2021 - 29 Dec 2021	CHINTEK	MR GOH CHIH YUAN [SSH]	14	34,021	37.23	
29 Dec 2021 - 29 Dec 2021	CHINTEK	MR GOH WEI LEI [DIR/CEO]	33,521	34,021	37.24	
29 Dec 2021 - 29 Dec 2021	CHINTEK	MR GOH CHIH YUAN [SSH]	14	34,021	37.24	
29 Dec 2021 - 29 Dec 2021	CHINTEK	MR GOH CHIH YUAN [DIR/CEO]	500	34,021	37.24	
30 Dec 2021 - 30 Dec 2021	CHINWEL	SAMARANG UCITS - SAMARANG ASIAN PROSPERITY ("SAMARANG") [SSH]	57	28,342	9.89	
27 Dec 2021 - 27 Dec 2021	CIMB	EMPLOYEES PROVIDENT FUND BOARD [SSH]	1,322	1,559,084	15.25	
24 Dec 2021 - 24 Dec 2021 23 Dec 2021 - 23 Dec 2021	CIMB	EMPLOYEES PROVIDENT FUND BOARD [SSH] EMPLOYEES PROVIDENT FUND BOARD [SSH]	300 942	1,557,762 1,557,462	15.24 15.24	
22 Dec 2021 - 22 Dec 2021	CIMB	EMPLOYEES PROVIDENT FUND BOARD [SSH]	1,528	1,556,520	15.24	
30 Dec 2021 - 30 Dec 2021	COASTAL	SAMARANG UCITS - SAMARANG ASIAN PROSPERITY [SSH]	250	51,254	9.809	
27 Dec 2021 - 27 Dec 2021	COASTAL	SAMARANG UCITS - SAMARANG ASIAN PROSPERITY [SSH]	450	51,004	9.761	
24 Dec 2021 - 24 Dec 2021	COASTAL	SAMARANG UCITS - SAMARANG ASIAN PROSPERITY [SSH]	360	50,554	9.675	
23 Dec 2021 - 23 Dec 2021	COASTAL	SAMARANG UCITS - SAMARANG ASIAN PROSPERITY [SSH]	100	50,194	9.606	
30 Dec 2021 - 30 Dec 2021	CRG	DATO' SRI CHIANG FONG YEE [DIR/CEO]	52	250,085	31.041	
30 Dec 2021 - 30 Dec 2021	CRG	DATO' SRI CHIANG FONG YEE [SSH]	52	176,445	21.901	
27 Dec 2021 - 28 Dec 2021	CRG	DATO' SRI CHIANG FONG YEE [DIR/CEO]	54	250,033	31.034	
27 Dec 2021 - 28 Dec 2021	CRG	DATO' SRI CHIANG FONG YEE [SSH]	54	176,393	21.894	
24 Dec 2021 - 24 Dec 2021	CRG	DATO' SRI CHIANG FONG YEE [DIR/CEO]	1	249,979	31.028	
24 Dec 2021 - 24 Dec 2021 30 Dec 2021 - 30 Dec 2021	CRG DBHD	DATO' SRI CHIANG FONG YEE [SSH] JOHOR CORPORATION [SSH]	1	176,340 262,640	21.888 82.493	
30 Dec 2021 - 30 Dec 2021 30 Dec 2021 - 30 Dec 2021	DBHD	JUNOR CORPORATION [SSH] JLAND GROUP SDN, BHD, (FORMERLY KNOWN AS ABSOLUTE AMBIENT SDN,	1,143	218,676	68.684	
	000	BHD.) [SSH]	.,,+5	2.0,070	0.004	
29 Dec 2021 - 29 Dec 2021	DBHD	JOHOR CORPORATION [SSH]	2	261,497	82.134	
29 Dec 2021 - 29 Dec 2021	DBHD	JLAND GROUP SDN. BHD. (FORMERLY KNOWN AS ABSOLUTE AMBIENT SDN. BHD.) [SSH]	2	217,533	68.325	
28 Dec 2021 - 28 Dec 2021	DBHD	JOHOR CORPORATION [SSH]	60	261,495	82.133	
28 Dec 2021 - 28 Dec 2021	DBHD	JLAND GROUP SDN. BHD. (FORMERLY KNOWN AS ABSOLUTE AMBIENT SDN.	60	217,531	68.325	
27 Dec 2024 - 27 D - 2024	DBHD	BHD.) [SSH]	0.044	261.425	03.444	
27 Dec 2021 - 27 Dec 2021	DBHD	JOHOR CORPORATION [SSH]	0.044	261,435	82.114	
27 Dec 2021 - 27 Dec 2021	DBHD	JLAND GROUP SDN. BHD. (FORMERLY KNOWN AS ABSOLUTE AMBIENT SDN. BHD.) [SSH]	44	217,470	68.306	
24 Dec 2021 - 24 Dec 2021	DESTINI	DATO ROZABIL @ ROZAMUJIB BIN ABDUL RAHMAN [DIR/CEO]	120	318,561	19.149	
24 Dec 2021 - 24 Dec 2021	DESTINI	DATO' ROZABIL @ ROZAMUJIB BIN ABDUL RAHMAN [SSH]	120	318,561	19.149	
27 Dec 2021 - 27 Dec 2021	DGSB	MR LIAU KIM KEONG [SSH]	500	37,421	5.018	
30 Dec 2021 - 30 Dec 2021	DIALOG	KUMPULAN WANG PERSARAAN (DIPERBADANKAN) [SSH]	77	531,720	9.43	
28 Dec 2021 - 28 Dec 2021	DIALOG	EMPLOYEES PROVIDENT FUND BOARD [SSH]	1,000	739,436	13.1	
27 Dec 2021 - 27 Dec 2021	DIALOG	EMPLOYEES PROVIDENT FUND BOARD [SSH]	1,000	738,436	13.09	
24 Dec 2021 - 24 Dec 2021	DIALOG	EMPLOYEES PROVIDENT FUND BOARD [SSH]	246	737,436	13.07	
23 Dec 2021 - 23 Dec 2021	DIALOG	EMPLOYEES PROVIDENT FUND BOARD [SSH]	2,000	737,190	13.06	
22 Dec 2021 - 22 Dec 2021 24 Dec 2021 - 27 Dec 2021	DIALOG	EMPLOYEES PROVIDENT FUND BOARD [SSH] AT SYSTEMATIZATION BERHAD [SSH]	1,402 734	735,190 85,716	13.03 22.812	
23 Dec 2021 - 27 Dec 2021 23 Dec 2021 - 23 Dec 2021	DNONCE	AT SYSTEMATIZATION BERHAD [SSH]	436	85,716	22.812	
22 Dec 2021 - 22 Dec 2021	DNONCE	AT SYSTEMATIZATION BERHAD [SSH]	75	84,546	22.617	
22 Dec 2021 - 22 Dec 2021 28 Dec 2021 - 29 Dec 2021	DOLMITE	MR LEW CHOONG KEONG [DIR/CEO]	61	641	0.108	
			-			
20 Dec 2021 - 22 Dec 2021	DOLMITE	MR BALDESH SINGH A/L DALBARA SINGH [SSH]	-2,347	45,368	7.679	

TAN SRI DATO' SERI VINCENT TAN CHEE YIOUN (DIR/CEO)

28 Dec 2021 - 28 Dec 2021 BJCORP

8,750

2,206,839 42.677

Disclaimer: The Information in Insider Activity is extracted from <u>www.shareinvestor.com/fundamental/insider_trades</u>. The information on this page is provided as a service to readers. It does not constitute financial advice and/or any investment recommendations. We assume no liability for damages resulting from or arising out of the use of such information. Whilst every effort is made to ensure accuracy, the information presented is not the official record of shareholder filings. Readers are advised to read the original filings on the Bursa Malaysia website at www.bursamalaysia.com



-140

-94

-164

-177

200

466

741

804

-232

111

35,166

35,166

150,696

70

291

201

488

2,000

-15

380

380

34

32

-5

59,612

77,372

77,512

77,606

77,770

934,826

934,626

1,681,708

1,680,967

35,145

35,377

190,000

190,000

150,696

546,854

546,784

546,493

546,292

545,804

137,351

137,351

15,256 15,222

59,612

119,555

283

9.28 9.275

9.291

9.303

9.322

11.945

11.942

14.158

14.151

8.991 9.05

25.216

25.216

16.667

12.25

12.25

12.24

12.24

12.23 0.143

61.633

61.633

25.257

25.2 6.433

39.192

ffective Change Date	Stock Name	Buyer/ Seller Name [Classification]	Bought / (Sold) ['000]	No. of Sha Trade	
			Total	Total	% Held
Dec 2021 - 28 Dec 2021	DRBHCOM	EMPLOYEES PROVIDENT FUND BOARD [SSH]	1,000	205,679	10.639
Dec 2021 - 27 Dec 2021	DRBHCOM	EMPLOYEES PROVIDENT FUND BOARD [SSH]	110	204,679	10.587
Dec 2021 - 24 Dec 2021	DRBHCOM DRBHCOM	EMPLOYEES PROVIDENT FUND BOARD [SSH] EMPLOYEES PROVIDENT FUND BOARD [SSH]	27 39	204,569 204,542	10.582 10.58
Dec 2021 - 23 Dec 2021 Dec 2021 - 22 Dec 2021	DRBHCOM	EMPLOYEES PROVIDENT FUND BOARD [SSH]	12	204,542	10.58
Dec 2021 - 30 Dec 2021	DSONIC	ENCIK SAFIAN BIN MOHD YUNUS [SSH]	171,731	295,731	10.306
Dec 2021 - 30 Dec 2021	DSONIC	ENCIK SAFIAN BIN MOHD YUNUS [DIR/CEO]	171,731	295,731	10.306
Dec 2021 - 30 Dec 2021	DSONIC	DATO' HAJI RAZALI BIN MOHD YUSOF [SSH]	171,731	209,325	7.296
Dec 2021 - 28 Dec 2021	DSONIC	URUSHARTA JAMAAH SDN. BHD. [SSH]	1,000	250,076	8.715
) Dec 2021 - 30 Dec 2021	DSONIC	DATO' HAJI RAZALI BIN MOHD YUSOF [SSH]	-31,000	381,057	13.281
7 Dec 2021 - 27 Dec 2021	DSONIC	URUSHARTA JAMAAH SDN. BHD. [SSH]	991	249,076	8.681
7 Dec 2021 - 29 Dec 2021	DSONIC	DATO' HAJI RAZALI BIN MOHD YUSOF [SSH]	-9,803	412,057	14.36
3 Dec 2021 - 23 Dec 2021	DSONIC	URUSHARTA JAMAAH SDN. BHD. [SSH]	53	248,085	8.644
0 Dec 2021 - 30 Dec 2021	E&O	DATO' SERI THAM KA HON [SSH]	-128,498	141,368	9.74
7 Dec 2021 - 27 Dec 2021	ECOFIRS	DATO' TIONG KWING HEE [SSH]	-1,600	119,853	10.298
Dec 2021 - 27 Dec 2021	ECOFIRS	DATO' TIONG KWING HEE [DIR/CEO]	-1,600	119,853	10.298
Dec 2021 - 24 Dec 2021	ECOFIRS		-107	121,453	10.435
Dec 2021 - 24 Dec 2021	ECOFIRS ECONBHD	DATO' TIONG KWING HEE [DIR/CEO] EMPLOYEES PROVIDENT FUND BOARD [SSH]	90	121,453 129,384	10.435 9.128
Dec 2021 - 24 Dec 2021	ECONBHD	EMPLOYEES PROVIDENT FUND BOARD [SSH]	92	129,294	9.128
Dec 2021 - 24 Dec 2021 Dec 2021 - 23 Dec 2021	ECONBHD	EMPLOYEES PROVIDENT FUND BOARD [SSH]	1,696	129,294	9.121
Dec 2021 - 23 Dec 2021 Dec 2021 - 28 Dec 2021	ECONDED	DATO' LEONG KOK WAH [SSH]	-200	1,197,074	40.656
Dec 2021 - 28 Dec 2021	ECOWLD	DATO LEONG KOK WAH [35H] DATO' LEONG KOK WAH [DIR/CEO]	-200	1,197,074	40.656
Dec 2021 - 28 Dec 2021	ECOWLD	ECO WORLD DEVELOPMENT HOLDINGS SDN. BHD. [SSH]	-200	227,155	7.715
Dec 2021 - 28 Dec 2021	ECOWLD	TAN SRI ABDUL RASHID BIN ABDUL MANAF [DIR/CEO]	-200	227,155	7.715
Dec 2021 - 28 Dec 2021	ECOWLD	TAN SRI ABDUL RASHID BIN ABDUL MANAF [SSH]	-200	227,155	7.715
Dec 2021 - 30 Dec 2021	EFRAME	MADAM LIM SAW NEE [SSH]	-5,000	91,142	28.044
Dec 2021 - 30 Dec 2021	EFRAME	MADAM LIM SAW NEE [DIR/CEO]	-5,000	91,142	28.044
Dec 2021 - 27 Dec 2021	ELKDESA	ZHONGXIN RESOURCES SDN BHD [SSH]	800	108,400	36.426
' Dec 2021 - 27 Dec 2021	ENGKAH	MR EWE ENG KAH [DIR/CEO]	5	53,570	45.36
Dec 2021 - 27 Dec 2021	ENGKAH	MADAM NEOH LAY HWA [SSH]	5	53,570	45.36
Dec 2021 - 27 Dec 2021	ENGKAH	MR EWE ENG KAH [SSH]	5	53,570	45.36
Dec 2021 - 23 Dec 2021	ENGKAH	MR EWE ENG KAH [SSH]	9	53,565	45.35
Dec 2021 - 23 Dec 2021	ENGKAH	MR EWE ENG KAH [DIR/CEO]	9	53,565	45.35
Dec 2021 - 23 Dec 2021	ENGKAH	MADAM NEOH LAY HWA [SSH]	9	53,565	45.35
Dec 2021 - 02 Dec 2021	ENGTEX-WB	DATIN YAP SENG KUAN [SSH]	211	35,300	32.359
Dec 2021 - 02 Dec 2021	ENGTEX-WB	DATO' NG HOOK [SSH]	211	35,300	32.359
Dec 2021 - 02 Dec 2021	ENGTEX-WB	DATO' NG HOOK [DIR/CEO]	211	35,300	32.359
Dec 2021 - 02 Dec 2021	ENGTEX-WB	DATIN YAP SENG KUAN [DIR/CEO]	211	35,300	32.359
Dec 2021 - 01 Dec 2021	ENGTEX-WB	DATO' NG HOOK [DIR/CEO]	43	35,089	32.166
Dec 2021 - 01 Dec 2021 Dec 2021 - 01 Dec 2021	ENGTEX-WB	DATIN YAP SENG KUAN [DIR/CEO]	43	35,089	32.166
Dec 2021 - 01 Dec 2021 Dec 2021 - 01 Dec 2021	ENGTEX-WB ENGTEX-WB	DATIN YAP SENG KUAN [SSH]	43	35,089 35,089	32.166 32.166
Nov 2021 - 26 Nov 2021	ENGTEX-WB	DATO' NG HOOK [SSH] DATIN YAP SENG KUAN [DIR/CEO]	280	35,089	32.100
Nov 2021 - 26 Nov 2021	ENGTEX-WB	DATIN YAP SENG KUAN [SIN/CEO]	280	35,046	32.126
Nov 2021 - 26 Nov 2021	ENGTEX-WB	DATO' NG HOOK [DIR/CEO]	280	35,046	32.126
Nov 2021 - 26 Nov 2021	ENGTEX-WB	DATO' NG HOOK [SSH]	280	35,046	32.126
Dec 2021 - 30 Dec 2021	EURO	DATO' SRI LIM TECK BOON [SSH]	-42,000	524,374	65.392
Dec 2021 - 30 Dec 2021	EURO	DATO' SERI LIM TECK BOON [DIR/CEO]	-42,000	524,374	65.392
Dec 2021 - 27 Dec 2021	F&N	EMPLOYEES PROVIDENT FUND BOARD [SSH]	2	46,838	12.77
Dec 2021 - 23 Dec 2021	FAVCO	MR MAC NGAN BOON @ MAC YIN BOON [DIR/CEO]	73	147,697	66.351
Dec 2021 - 23 Dec 2021	FAVCO	MR MAC NGAN BOON @ MAC YIN BOON [SSH]	73	147,697	66.351
Dec 2021 - 23 Dec 2021	FAVCO	MUHIBBAH ENGINEERING (M) BHD [SSH]	73	133,833	60.123
Dec 2021 - 27 Dec 2021	FBBHD	MR NG KIAN BOON [SSH]	700	188,047	87.059
Dec 2021 - 27 Dec 2021	FBBHD	MR NG KIAN BOON [DIR/CEO]	700	188,047	87.059
Dec 2021 - 29 Dec 2021	FGV	FEDERAL LAND DEVELOPMENT AUTHORITY (FELDA) [SSH]	90	2,910,525	79.781
Dec 2021 - 24 Dec 2021	FGV	FEDERAL LAND DEVELOPMENT AUTHORITY (FELDA) [SSH]	267	2,910,435	79.778
Dec 2021 - 27 Dec 2021	FIAMMA	MR NGO WEE BIN [SSH]	-1,307	81,693	16.545
Dec 2021 - 24 Dec 2021	FITTERS	CITA REALITI SDN BHD [SSH]	23,000	34,750	7.43
Dec 2021 - 27 Dec 2021 Dec 2021 - 28 Dec 2021	FOCUS GBGAQRS	MITSUBISHI UFJ FINANCIAL GROUP INC [SSH] EMPLOYEES PROVIDENT FUND BOARD [SSH]	355,806	355,806 42,693	5.584 7.866
Dec 2021 - 28 Dec 2021 Dec 2021 - 27 Dec 2021	GBGAQRS	DATO' KAMISAH BINTI JOHAN [DIR/CEO]	66	42,693 51,731	9.531
Dec 2021 - 27 Dec 2021 Dec 2021 - 27 Dec 2021	GBGAQRS	DATO KAMISAH BINTI JOHAN (DIRCEO)	66	51,731	9.531
Dec 2021 - 23 Dec 2021	GBGAQRS	EMPLOYEES PROVIDENT FUND BOARD [SSH]	212	42,661	7.859
Dec 2021 - 24 Dec 2021	GBGAQRS	DATO' KAMISAH BINTI JOHAN (DIR/CEO)	150	51,665	9.519
Dec 2021 - 24 Dec 2021	GBGAQRS	DATO' KAMISAH BINTI JOHAN [SHI	150	51,665	9.519
Dec 2021 - 23 Dec 2021	GBGAQRS	EMPLOYEES PROVIDENT FUND BOARD [SSH]	212	42,661	7.859
Dec 2021 - 23 Dec 2021	GBGAQRS	DATO' KAMISAH BINTI JOHAN [SSH]	300	51,515	9.491
Dec 2021 - 23 Dec 2021	GBGAQRS	DATO' KAMISAH BINTI JOHAN [DIR/CEO]	300	51,515	9.491
Dec 2021 - 22 Dec 2021	GBGAQRS	EMPLOYEES PROVIDENT FUND BOARD [SSH]	132	42,449	7.821
Dec 2021 - 23 Dec 2021	GCAP	MR LEE YEE LONG [SSH]	60	28,520	8.893
Dec 2021 - 29 Dec 2021	GFM	ENCIK ZAINAL BIN AMIR [DIR/CEO]	373	226,701	41.19
Dec 2021 - 29 Dec 2021	GFM	ENCIK ZAINAL BIN AMIR [SSH]	373	226,701	41.19
Dec 2021 - 28 Dec 2021	GFM	ENCIK ZAINAL BIN AMIR [DIR/CEO]	156	226,328	41.122
Dec 2021 - 28 Dec 2021	GFM	ENCIK ZAINAL BIN AMIR [SSH]	156	226,328	41.122
Dec 2021 - 30 Dec 2021	GPHAROS	DR MOHD ZAKI BIN HAMZAH [DIR/CEO]	100	100	0.071
Dec 2021 - 31 Dec 2021	GTRONIC	MR NG KWENG CHONG [DIR/CEO]	8	39,070	5.83
Dec 2021 - 29 Dec 2021	GTRONIC	MR NG KWENG CHONG [DIR/CEO]	12	39,062	5.83
Dec 2021 - 29 Dec 2021	HANDAL	ENCIK MALLEK RIZAL BIN MOHSIN [SSH]	-294	14,741	6.39
	HANDAL	DATO' MOHSIN ABDUL HALIM [SSH]	-294	14,741	6.39
	TRANUAL				
Dec 2021 - 29 Dec 2021	HANDAL	ENCIK MALLEK RIZAL BIN MOHSIN [DIR/CEO]	-294	14,741	6.39
8 Dec 2021 - 29 Dec 2021 8 Dec 2021 - 29 Dec 2021		ENCIK MALLEK RIZAL BIN MOHSIN [DIR/CEO] MR LOW QUEK KIONG [SSH]	-294 1,000	14,741 116,663	6.39 57.5
Dec 2021 - 29 Dec 2021 Dec 2021 - 29 Dec 2021 Dec 2021 - 28 Dec 2021	HANDAL				
Dec 2021 - 29 Dec 2021 Dec 2021 - 29 Dec 2021 Dec 2021 - 28 Dec 2021 Dec 2021 - 28 Dec 2021	HANDAL HARNLEN	MR LOW QUEK KIONG [SSH] MR LOW QUEK KIONG [DIR/CEO] EMPLOYEES PROVIDENT FUND BOARD [SSH]	1,000 1,000 284	116,663	57.5
Dec 2021 - 29 Dec 2021 Dec 2021 - 29 Dec 2021 Dec 2021 - 28 Dec 2021 Dec 2021 - 28 Dec 2021 Dec 2021 - 28 Dec 2021 Dec 2021 - 27 Dec 2021	HANDAL HARNLEN HARNLEN HARTA HARTA	MR LOW QUEK KIONG [SSH] MR LOW QUEK KIONG [DIR/CEO] EMPLOYEES PROVIDENT FUND BOARD [SSH] EMPLOYEES PROVIDENT FUND BOARD [SSH]	1,000 1,000 284 252	116,663 116,663 267,469 267,186	57.5 57.5 7.803 7.795
8 Dec 2021 - 29 Dec 2021 8 Dec 2021 - 29 Dec 2021 8 Dec 2021 - 28 Dec 2021 8 Dec 2021 - 28 Dec 2021 8 Dec 2021 - 28 Dec 2021 7 Dec 2021 - 27 Dec 2021 8 Dec 2021 - 23 Dec 2021	HANDAL HARNLEN HARNLEN HARTA	MR LOW QUEK KIONG [SSH] MR LOW QUEK KIONG [DIR/CEO] EMPLOYEES PROVIDENT FUND BOARD [SSH]	1,000 1,000 284	116,663 116,663 267,469	57.5 57.5 7.803

Effective Change Date		- 01 January 2022	Bought	Newson	
	Stock Name	Buyer/ Seller Name [Classification]	Bought / (Sold) ['000]	No. of Sha Trade	
, e			Total	Total	% He
24 Dec 2021 - 24 Dec 2021	IGBB	MISS TAN MEI SIAN [DIR/CEO]	9	913	0.101
24 Dec 2021 - 24 Dec 2021	IGBB	MR DAUD MAH BIN ABDULLAH @ MAH SIEW WHYE [DIR/CEO]	1	136	0.015
28 Dec 2021 - 28 Dec 2021	IGBCR	DATO' SERI ROBERT TAN CHUNG MENG [DIR/CEO]	6,278	1,475,932	63.943
28 Dec 2021 - 28 Dec 2021	IGBCR	DATO' SERI ROBERT TAN CHUNG MENG [SSH]	6,278	1,475,932	63.943
28 Dec 2021 - 28 Dec 2021	IGBCR	MISS PAULINE TAN SUAT MING [SSH]	7,078	1,474,829	63.895
28 Dec 2021 - 28 Dec 2021	IGBCR	MR TONY TAN CHOON KEAT [SSH] TAN KIM YEOW SDN BHD [SSH]	6,278	1,470,602	63.712
28 Dec 2021 - 28 Dec 2021 28 Dec 2021 - 28 Dec 2021	IGBCR IGBCR		6,278	1,470,602 1,402,866	63.713
28 Dec 2021 - 28 Dec 2021	IGBCR	WAH SEONG (MALAYA) TRADING CO. SDN BHD [SSH] MISS TAN LEI CHENG [DIR/CEO]	3,139 880	21,267	0.921
28 Dec 2021 - 28 Dec 2021	IGBCR	MR TAN BOON LEE [DIR/CEO]	961	14,464	0.627
28 Dec 2021 - 28 Dec 2021	IGBCR	MISS TAN MEI SIAN [DIR/CEO]	80	1,291	0.056
27 Dec 2021 - 28 Dec 2021	IGBCR	TAN CHIN NAM SDN BHD ("TCNSB") [SSH]	6,278	1,619,635	70.169
28 Dec 2021 - 28 Dec 2021	IGBREIT	EMPLOYEES PROVIDENT FUND BOARD ("EPF BOARD") [SSH]	501	384,438	10.763
28 Dec 2021 - 28 Dec 2021	ІНН	EMPLOYEES PROVIDENT FUND BOARD [SSH]	2,200	797,462	9.065
27 Dec 2021 - 27 Dec 2021	інн	EMPLOYEES PROVIDENT FUND BOARD [SSH]	800	795,262	9.04
24 Dec 2021 - 24 Dec 2021	інн	EMPLOYEES PROVIDENT FUND BOARD [SSH]	-896	794,462	9.031
23 Dec 2021 - 23 Dec 2021	ІНН	EMPLOYEES PROVIDENT FUND BOARD [SSH]	2,656	795,358	9.042
22 Dec 2021 - 22 Dec 2021	інн	EMPLOYEES PROVIDENT FUND BOARD [SSH]	-1,089	792,702	9.011
30 Dec 2021 - 30 Dec 2021	INARI	KUMPULAN WANG PERSARAAN (DIPERBADANKAN) [SSH]	-52	322,700	8.716
28 Dec 2021 - 28 Dec 2021	INARI	EMPLOYEES PROVIDENT FUND BOARD [SSH]	250	196,953	5.32
27 Dec 2021 - 27 Dec 2021	INARI	EMPLOYEES PROVIDENT FUND BOARD [SSH]	883	196,702	5.313
24 Dec 2021 - 24 Dec 2021	INARI	EMPLOYEES PROVIDENT FUND BOARD [SSH]	576	195,819	5.289
23 Dec 2021 - 23 Dec 2021	INARI	EMPLOYEES PROVIDENT FUND BOARD [SSH]	-308	195,243	5.274
24 Dec 2021 - 24 Dec 2021	INARI	KUMPULAN WANG PERSARAAN (DIPERBADANKAN) [SSH]	110	322,753	8.717
22 Dec 2021 - 22 Dec 2021	INARI	EMPLOYEES PROVIDENT FUND BOARD [SSH]	864	195,551	5.282
24 Dec 2021 - 24 Dec 2021	INIX	MR ZHANG YANG [DIR/CEO]	320	33,685	6.563
24 Dec 2021 - 24 Dec 2021	INIX	DATO' ZHANG LI [SSH]	320	33,685	6.563
4 Dec 2021 - 24 Dec 2021	INIX	DATO' ZHANG LI [DIR/CEO]	320	33,685	6.563
4 Dec 2021 - 24 Dec 2021	INIX	MR ZHANG YANG [SSH]	320	33,685	6.563
8 Dec 2021 - 28 Dec 2021	IOIPG	EMPLOYEES PROVIDENT FUND BOARD [SSH]	-230	439,472	7.981
7 Dec 2021 - 27 Dec 2021	IOIPG	EMPLOYEES PROVIDENT FUND BOARD [SSH]	-42	439,702	7.986
4 Dec 2021 - 24 Dec 2021	IOIPG	EMPLOYEES PROVIDENT FUND BOARD [SSH]	-90	439,744	7.986
3 Dec 2021 - 23 Dec 2021	IOIPG	EMPLOYEES PROVIDENT FUND BOARD [SSH]	-206	439,834	7.988
2 Dec 2021 - 22 Dec 2021	IOIPG	EMPLOYEES PROVIDENT FUND BOARD [SSH]	-69	440,039	7.992
9 Dec 2021 - 29 Dec 2021	JADI	XOX BHD [SSH]	4,154	241,280	22.41
9 Dec 2021 - 29 Dec 2021	JADI	XOX (HONG KONG) LIMITED [SSH]	4,154	241,280	22.41
8 Dec 2021 - 28 Dec 2021	JADI	XOX (HONG KONG) LIMITED [SSH]	1,968	237,126	22.03
28 Dec 2021 - 28 Dec 2021	JADI	XOX BHD [SSH]	1,968	237,126	22.03
29 Dec 2021 - 29 Dec 2021	КАВ	MR CHOONG GAIK SENG [DIR/CEO]	-20,000	23,319	1.312
23 Dec 2021 - 23 Dec 2021	KGB	MR SOO YUIT WENG [DIR/CEO]	-60	1,224	0.19
27 Dec 2021 - 27 Dec 2021	KHEESAN	DATO' MOHAMAD RAZALI BIN MOHAMAD RAHIM [SSH]	22,880	22,880	16.667
23 Dec 2021 - 23 Dec 2021 23 Dec 2021 - 23 Dec 2021	KLCC	EMPLOYEES PROVIDENT FUND BOARD [SSH]	0.8	179,564	9.946
23 Dec 2021 - 23 Dec 2021 22 Dec 2021 - 22 Dec 2021	KLCC	EMPLOYEES PROVIDENT FUND BOARD [SSH]	0.8	179,564	9.946 9.946
22 Dec 2021 - 22 Dec 2021	KLCC	EMPLOYEES PROVIDENT FUND BOARD [SSH]	11	179,563	9.946
21 Dec 2021 - 21 Dec 2021	KLCC	EMPLOYEES PROVIDENT FUND BOARD [55H]	4	179,552	9.946
21 Dec 2021 - 21 Dec 2021	KLCC	EMPLOYEES PROVIDENT FUND BOARD [SSH]	4	179,552	9.946
27 Dec 2021 - 27 Dec 2021	KLK	EMPLOYEES PROVIDENT FUND BOARD [SSH]	-112	155,156	14.394
24 Dec 2021 - 24 Dec 2021	KLK	EMPLOYEES PROVIDENT FUND BOARD [SSH]	-355	155,268	14.405
22 Dec 2021 - 22 Dec 2021	KNM	MR TAN KOON PING [DIR/CEO]	-9,250	3,250	0.088
29 Dec 2021 - 29 Dec 2021	KOMARK	KEY ALLIANCE GROUP BERHAD [SSH]	494	99,219	17.18
28 Dec 2021 - 28 Dec 2021	KOMARK	KEY ALLIANCE GROUP BERHAD [SSH]			17.1
			2.011	98.725	
27 Dec 2021 - 27 Dec 2021	KOMARK	KEY ALLIANCE GROUP BERHAD [SSH]	2,011 828	98,725 96,714	16.75
	KOMARK KOSSAN				
7 Dec 2021 - 28 Dec 2021		KEY ALLIANCE GROUP BERHAD [SSH]	828	96,714	16.75 8.35
7 Dec 2021 - 28 Dec 2021 8 Dec 2021 - 28 Dec 2021	KOSSAN	KEY ALLIANCE GROUP BERHAD [SSH] EMPLOYEES PROVIDENT FUND BOARD [SSH]	828 1,284	96,714 213,067	16.75
7 Dec 2021 - 28 Dec 2021 8 Dec 2021 - 28 Dec 2021 8 Dec 2021 - 28 Dec 2021	KOSSAN KOSSAN	KEY ALLIANCE GROUP BERHAD [SSH] EMPLOYEES PROVIDENT FUND BOARD [SSH] MR LIM LENG BUNG [DIR/CEO]	828 1,284 119	96,714 213,067 1,201,454	16.75 8.35 47.08
 27 Dec 2021 - 27 Dec 2021 27 Dec 2021 - 28 Dec 2021 28 Dec 2021 - 28 Dec 2021 28 Dec 2021 - 28 Dec 2021 23 Dec 2021 - 23 Dec 2021 26 Dec 2021 - 21 Dec 2021 	KOSSAN KOSSAN KOSSAN	KEY ALLIANCE GROUP BERHAD [SSH] EMPLOYEES PROVIDENT FUND BOARD [SSH] MR LIM LENG BUNG [DIR/CEO] MR LIM LENG BUNG [SSH]	828 1,284 119 119 119	96,714 213,067 1,201,454 1,201,454	16.75 8.35 47.08 47.08
7 Dec 2021 - 28 Dec 2021 18 Dec 2021 - 28 Dec 2021 18 Dec 2021 - 28 Dec 2021 13 Dec 2021 - 23 Dec 2021 6 Dec 2021 - 21 Dec 2021	KOSSAN KOSSAN KOSSAN KOSSAN	KEY ALLIANCE GROUP BERHAD [SSH] EMPLOYEES PROVIDENT FUND BOARD [SSH] MR LIM LENG BUNG [DIR/CEO] MR LIM LENG BUNG [SSH] EMPLOYEES PROVIDENT FUND BOARD [SSH]	828 1,284 119 119 448	96,714 213,067 1,201,454 1,201,454 211,783	16.75 8.35 47.08 47.08 8.3
7 Dec 2021 - 28 Dec 2021 8 Dec 2021 - 28 Dec 2021 8 Dec 2021 - 28 Dec 2021 3 Dec 2021 - 28 Dec 2021 6 Dec 2021 - 21 Dec 2021 4 Dec 2021 - 24 Dec 2021	KOSSAN KOSSAN KOSSAN KOSSAN KOSSAN	KEY ALLIANCE GROUP BERHAD [SSH] EMPLOYEES PROVIDENT FUND BOARD [SSH] MR LIM LENG BUNG [DIR/CEO] MR LIM LENG BUNG [SSH] EMPLOYEES PROVIDENT FUND BOARD [SSH] EMPLOYEES PROVIDENT FUND BOARD [SSH]	828 1,284 119 119 448 576	96,714 213,067 1,201,454 1,201,454 211,783 211,335	16.75 8.35 47.08 47.08 8.3 8.3 8.282
7 Dec 2021 - 28 Dec 2021 8 Dec 2021 - 28 Dec 2021 8 Dec 2021 - 28 Dec 2021 3 Dec 2021 - 28 Dec 2021 6 Dec 2021 - 21 Dec 2021 4 Dec 2021 - 24 Dec 2021 9 Dec 2021 - 29 Dec 2021	KOSSAN KOSSAN KOSSAN KOSSAN KOSSAN KPSCB	KEY ALLIANCE GROUP BERHAD [SSH] EMPLOYEES PROVIDENT FUND BOARD [SSH] MR LIM LENG BUNG [DIR/CEO] MR LIM LENG BUNG [SSH] EMPLOYEES PROVIDENT FUND BOARD [SSH] EMPLOYEES PROVIDENT FUND BOARD [SSH] MR KOH POH SENG [SSH]	828 1,284 119 119 448 576 20	96,714 213,067 1,201,454 1,201,454 211,783 211,335 67,850	16.75. 8.35 47.08. 47.08. 8.3 47.08. 47.08. 6.22 6.627
7 Dec 2021 - 28 Dec 2021 8 Dec 2021 - 28 Dec 2021 8 Dec 2021 - 28 Dec 2021 3 Dec 2021 - 23 Dec 2021 6 Dec 2021 - 21 Dec 2021 4 Dec 2021 - 24 Dec 2021 9 Dec 2021 - 29 Dec 2021 8 Dec 2021 - 28 Dec 2021	KOSSAN KOSSAN KOSSAN KOSSAN KOSSAN KPSCB KSSC	KEY ALLIANCE GROUP BERHAD [SSH] EMPLOYEES PROVIDENT FUND BOARD [SSH] MR LIM LENG BUNG [DIR/CEO] MR LIM LENG BUNG [SSH] EMPLOYEES PROVIDENT FUND BOARD [SSH] EMPLOYEES PROVIDENT FUND BOARD [SSH] MR KOH POH SENG [SSH] DR LIM PANG KIAM [SSH]	828 1,284 119 119 448 576 20 1,000	96,714 213,067 1,201,454 1,201,454 211,783 211,335 67,850 7,634	 16.75. 8.35 47.08. 47.08. 8.3 8.3 8.282 45.89. 6.627 5.759
7 Dec 2021 - 28 Dec 2021 8 Dec 2021 - 28 Dec 2021 8 Dec 2021 - 28 Dec 2021 3 Dec 2021 - 23 Dec 2021 6 Dec 2021 - 21 Dec 2021 4 Dec 2021 - 24 Dec 2021 9 Dec 2021 - 29 Dec 2021 8 Dec 2021 - 28 Dec 2021 7 Dec 2021 - 27 Dec 2021	KOSSAN KOSSAN KOSSAN KOSSAN KOSSAN KPSCB KSSC KSSC	KEY ALLIANCE GROUP BERHAD [SSH] EMPLOYEES PROVIDENT FUND BOARD [SSH] MR LIM LENG BUNG [DIR/CEO] MR LIM LENG BUNG [SSH] EMPLOYEES PROVIDENT FUND BOARD [SSH] EMPLOYEES PROVIDENT FUND BOARD [SSH] MR KOH POH SENG [SSH] DR LIM PANG KIAM [SSH] DR LIM PANG KIAM [SSH]	828 1,284 119 119 448 576 20 1,000 100	96,714 213,067 1,201,454 1,201,454 211,783 211,335 67,850 7,634 6,634	16.75. 8.35 47.08. 47.08. 8.3 8.3 6.627 5.759 5.672
7 Dec 2021 - 28 Dec 2021 8 Dec 2021 - 28 Dec 2021 8 Dec 2021 - 28 Dec 2021 3 Dec 2021 - 28 Dec 2021 6 Dec 2021 - 21 Dec 2021 4 Dec 2021 - 24 Dec 2021 9 Dec 2021 - 29 Dec 2021 8 Dec 2021 - 28 Dec 2021 7 Dec 2021 - 27 Dec 2021 4 Dec 2021 - 24 Dec 2021	KOSSAN KOSSAN KOSSAN KOSSAN KOSSAN KPSCB KSSC KSSC KSSC	KEY ALLIANCE GROUP BERHAD [SSH] EMPLOYEES PROVIDENT FUND BOARD [SSH] MR LIM LENG BUNG [DIR/CEO] MR LIM LENG BUNG [SSH] EMPLOYEES PROVIDENT FUND BOARD [SSH] EMPLOYEES PROVIDENT FUND BOARD [SSH] MR KOH POH SENG [SSH] DR LIM PANG KIAM (SSH] DR LIM PANG KIAM (SSH] DR LIM PANG KIAM (SSH]	828 1,284 119 119 448 576 20 1,000 100 166	96,714 213,067 1,201,454 1,201,454 211,783 211,335 67,850 7,634 6,634 6,534	16.75. 8.35 47.08. 8.3 8.3 8.3 6.627 5.759 5.672 16.95
7 Dec 2021 - 28 Dec 2021 8 Dec 2021 - 28 Dec 2021 8 Dec 2021 - 28 Dec 2021 3 Dec 2021 - 28 Dec 2021 6 Dec 2021 - 21 Dec 2021 4 Dec 2021 - 24 Dec 2021 9 Dec 2021 - 29 Dec 2021 7 Dec 2021 - 28 Dec 2021 4 Dec 2021 - 24 Dec 2021 4 Dec 2021 - 24 Dec 2021	KOSSAN KOSSAN KOSSAN KOSSAN KOSSAN KPSCB KSSC KSSC KSSC	KEY ALLIANCE GROUP BERHAD [SSH] EMPLOYEES PROVIDENT FUND BOARD [SSH] MR LIM LENG BUNG [DIR/CEO] MR LIM LENG BUNG [SSH] EMPLOYEES PROVIDENT FUND BOARD [SSH] EMPLOYEES PROVIDENT FUND BOARD [SSH] MR KOH POH SENG [SSH] DR LIM PANG KIAM [SSH] DR LIM PANG KIAM [SSH] DR LIM PANG KIAM [SSH] MR KOH SENG LEE [SSH]	828 1,284 119 119 448 576 20 1,000 100 166 30	96,714 213,067 1,201,454 1,201,454 211,783 211,335 67,850 7,634 6,634 6,634 19,532	16.75. 8.35 47.08. 47.08. 8.3 47.08. 5.759 5.672 16.95.
7 Dec 2021 - 28 Dec 2021 8 Dec 2021 - 28 Dec 2021 8 Dec 2021 - 28 Dec 2021 3 Dec 2021 - 28 Dec 2021 6 Dec 2021 - 21 Dec 2021 4 Dec 2021 - 24 Dec 2021 9 Dec 2021 - 29 Dec 2021 7 Dec 2021 - 28 Dec 2021 4 Dec 2021 - 27 Dec 2021 4 Dec 2021 - 24 Dec 2021 9 Dec 2021 - 29 Dec 2021	KOSSAN KOSSAN KOSSAN KOSSAN KOSSAN KSSC KSSC KSSC KSSC KSSC	KEY ALLIANCE GROUP BERHAD [SSH] EMPLOYEES PROVIDENT FUND BOARD [SSH] MR LIM LENG BUNG [DIR/CEO] MR LIM LENG BUNG [SSH] EMPLOYEES PROVIDENT FUND BOARD [SSH] EMPLOYEES PROVIDENT FUND BOARD [SSH] MR KOH POH SENG [SSH] DR LIM PANG KIAM [SSH] DR LIM PANG KIAM [SSH] DR LIM PANG KIAM [SSH] MR KOH SENG LEE [SSH] MR KOH SENG LEE [DIR/CEO]	828 1,284 119 119 448 576 20 1,000 100 166 30 30	96,714 213,067 1,201,454 211,783 211,335 67,850 7,634 6,634 6,534 19,532 19,532	16.75. 8.35 47.08. 47.08. 8.3 47.08. 5.759 5.672 16.95.
7 Dec 2021 - 28 Dec 2021 8 Dec 2021 - 28 Dec 2021 8 Dec 2021 - 28 Dec 2021 3 Dec 2021 - 23 Dec 2021 6 Dec 2021 - 21 Dec 2021 9 Dec 2021 - 29 Dec 2021 9 Dec 2021 - 29 Dec 2021 4 Dec 2021 - 27 Dec 2021 4 Dec 2021 - 24 Dec 2021 9 Dec 2021 - 24 Dec 2021 9 Dec 2021 - 29 Dec 2021 9 Dec 2021 - 29 Dec 2021	KOSSAN KOSSAN KOSSAN KOSSAN KOSSAN KSSC KSSC KSSC KSSC KSSC KTB	KEY ALLIANCE GROUP BERHAD [SSH] EMPLOYEES PROVIDENT FUND BOARD [SSH] MR LIM LENG BUNG [DIR/CEO] MR LIM LENG BUNG [SSH] EMPLOYEES PROVIDENT FUND BOARD [SSH] EMPLOYEES PROVIDENT FUND BOARD [SSH] MR KOH POH SENG [SSH] DR LIM PANG KIAM [SSH] DR LIM PANG KIAM [SSH] DR LIM PANG KIAM [SSH] MR KOH SENG LEE [SSH] MR KOH SENG LEE [DIR/CEO] DOH PROPERTIES SDN BHD [SSH]	828 1,284 119 119 448 576 20 1,000 166 30 30 67,000	96,714 213,067 1,201,454 1,201,454 211,783 211,335 67,850 7,634 6,634 6,534 19,532 19,532 67,000	16.75. 8.35 47.08. 47.08. 8.3 8.3 8.3 6.627 5.759 5.672 16.95. 16.95. 14.26
7 Dec 2021 - 28 Dec 2021 8 Dec 2021 - 28 Dec 2021 8 Dec 2021 - 28 Dec 2021 3 Dec 2021 - 23 Dec 2021 6 Dec 2021 - 21 Dec 2021 9 Dec 2021 - 29 Dec 2021 8 Dec 2021 - 29 Dec 2021 7 Dec 2021 - 27 Dec 2021 4 Dec 2021 - 24 Dec 2021 4 Dec 2021 - 24 Dec 2021 9 Dec 2021 - 24 Dec 2021 9 Dec 2021 - 29 Dec 2021	KOSSAN KOSSAN KOSSAN KOSSAN KOSSAN KPSCB KSSC KSSC KSSC KSSC KSSC KSSC KSSC K	KEY ALLIANCE GROUP BERHAD [SSH] EMPLOYEES PROVIDENT FUND BOARD [SSH] MR LIM LENG BUNG [DIR/CEO] MR LIM LENG BUNG [SSH] EMPLOYEES PROVIDENT FUND BOARD [SSH] DR LIM PANG KIAM [SSH] DR LIM PANG KIAM [SSH] DR LIM PANG KIAM [SSH] MR KOH SENG LEE [SSH] MR KOH SENG LEE [DIR/CEO] DOH PROPERTIES SDN BHD [SSH] UBS GROUP AG [SSH] UBS AG LONDON [SSH] UBS AG [SSH]	828 1,284 119 119 448 576 20 1,000 166 30 30 9,000 9,000 9,000	96,714 213,067 1,201,454 211,783 211,335 67,850 7,634 6,634 19,532 19,532 19,532 67,000 100,672 100,672	16.75 8.35 47.08 47.08 8.3 9.5 9.5 9.5 9.5 9.5 9.5 9.5 9.5 9.5 9.5 9.5 9.5 9.5 9.5 9.5
7 Dec 2021 - 28 Dec 2021 8 Dec 2021 - 28 Dec 2021 8 Dec 2021 - 28 Dec 2021 3 Dec 2021 - 23 Dec 2021 6 Dec 2021 - 21 Dec 2021 9 Dec 2021 - 29 Dec 2021 8 Dec 2021 - 28 Dec 2021 7 Dec 2021 - 27 Dec 2021 9 Dec 2021 - 24 Dec 2021 9 Dec 2021 - 24 Dec 2021 9 Dec 2021 - 24 Dec 2021 9 Dec 2021 - 29 Dec 2021	KOSSAN KOSSAN KOSSAN KOSSAN KPSCB KSSC KSSC KSSC KSSC KSSC KSSC KSSC LAMBO LAMBO LAMBO	KEY ALLIANCE GROUP BERHAD [SSH] EMPLOYEES PROVIDENT FUND BOARD [SSH] MR LIM LENG BUNG [DIR/CEO] MR LIM LENG BUNG [SSH] EMPLOYEES PROVIDENT FUND BOARD [SSH] EMPLOYEES PROVIDENT FUND BOARD [SSH] EMPLOYEES PROVIDENT FUND BOARD [SSH] DR LIM PANG KIAM (SSH] MR KOH SENG LEE [DIR/CEO] DOH PROPERTIES SDN BHD [SSH] UBS GROUP AG [SSH] UBS AG LONDON [SSH] UBS AG [SSH] MITSUBISHI UFJ FINANCIAL GROUP INC [SSH]	828 1,284 119 119 448 576 20 1,000 166 30 67,000 9,000 9,000 9,000 5,902	96,714 213,067 1,201,454 211,783 211,335 67,850 7,634 6,634 6,534 19,532 67,000 100,672 100,672 100,672 91,113	16.75 8.35 47.08 8.3 8.5759 5.672 16.95 5.672 16.95 14.26 6.89 6.89 6.89 6.24
7 Dec 2021 - 28 Dec 2021 8 Dec 2021 - 28 Dec 2021 8 Dec 2021 - 28 Dec 2021 3 Dec 2021 - 23 Dec 2021 6 Dec 2021 - 21 Dec 2021 9 Dec 2021 - 24 Dec 2021 9 Dec 2021 - 29 Dec 2021 7 Dec 2021 - 27 Dec 2021 9 Dec 2021 - 27 Dec 2021 9 Dec 2021 - 24 Dec 2021 9 Dec 2021 - 24 Dec 2021 9 Dec 2021 - 29 Dec 2021	KOSSAN KOSSAN KOSSAN KOSSAN KPSCB KSSC KSSC KSSC KSSC KSSC KTB LAMBO LAMBO LAMBO	KEY ALLIANCE GROUP BERHAD [SSH] EMPLOYEES PROVIDENT FUND BOARD [SSH] MR LIM LENG BUNG [DIR/CEO] MR LIM LENG BUNG [SSH] EMPLOYEES PROVIDENT FUND BOARD [SSH] EMPLOYEES PROVIDENT FUND BOARD [SSH] EMPLOYEES PROVIDENT FUND BOARD [SSH] DR LIM PANG KIAM (SSH] DR KOH SENG LEE [DIR/CEO] DOH PROPERTIES SDN BHD [SSH] UBS GROUP AG [SSH] UBS AG LONDON [SSH] UBS AG [SSH] MITSUBISHI UFJ FINANCIAL GROUP INC [SSH]	828 1,284 119 119 448 576 20 1,000 166 30 67,000 9,000 9,000 5,902 85,211	96,714 213,067 1,201,454 211,783 211,335 67,850 7,634 6,634 6,634 19,532 67,000 100,672 100,672 100,672 100,672 91,113 85,211	16.75 8.35 47.08 8.37 47.08 8.3 8.3 8.3 8.32 47.08 8.3 8.33 8.33 8.34 8.3 8.3 8.3 8.3 6.627 5.759 5.672 16.955 16.955 16.95 14.26 6.89 6.89 6.24 5.83
7 Dec 2021 - 28 Dec 2021 8 Dec 2021 - 28 Dec 2021 8 Dec 2021 - 28 Dec 2021 3 Dec 2021 - 23 Dec 2021 6 Dec 2021 - 21 Dec 2021 9 Dec 2021 - 24 Dec 2021 9 Dec 2021 - 28 Dec 2021 7 Dec 2021 - 27 Dec 2021 4 Dec 2021 - 24 Dec 2021 9 Dec 2021 - 24 Dec 2021 9 Dec 2021 - 29 Dec 2021 8 Dec 2021 - 29 Dec 2021 8 Dec 2021 - 29 Dec 2021	KOSSAN KOSSAN KOSSAN KOSSAN KSSC KSSC KSSC KSSC KSSC KTB LAMBO LAMBO LAMBO LAMBO LAMBO	KEY ALLIANCE GROUP BERHAD [SSH] EMPLOYEES PROVIDENT FUND BOARD [SSH] MR LIM LENG BUNG [DIR/CEO] MR LIM LENG BUNG [SSH] EMPLOYEES PROVIDENT FUND BOARD [SSH] EMPLOYEES PROVIDENT FUND BOARD [SSH] EMPLOYEES PROVIDENT FUND BOARD [SSH] DR LIM PANG KIAM [SSH] DR SH SENG LEE [DIR/CEO] DOH PROPERTIES SDN BHD [SSH] UBS AG LONDON [SSH] UBS AG LONDON [SSH] UBS AG ISH] MITSUBISHI UFJ FINANCIAL GROUP INC [SSH] MITSUBISHI UFJ FINANCIAL GROUP INC [SSH]	828 1,284 119 119 20 20 100 166 30 9,000 9,000 9,000 5,902 85,211 -3,000	96,714 213,067 1,201,454 1,201,454 211,783 211,335 67,850 7,634 6,634 6,634 19,532 19,532 19,532 19,532 10,672 100,672 100,672 91,113 85,211 298,244	16.75 8.35 47.08 8.37 47.08 8.3 8.3 8.32 47.08 8.3 8.33 8.32 47.08 6.627 5.759 16.955 16.95 16.95 16.95 16.95 16.95 6.89 6.89 6.89 6.24 5.83 40.28
7 Dec 2021 - 28 Dec 2021 8 Dec 2021 - 28 Dec 2021 8 Dec 2021 - 28 Dec 2021 9 Dec 2021 - 28 Dec 2021 9 Dec 2021 - 21 Dec 2021 4 Dec 2021 - 24 Dec 2021 9 Dec 2021 - 29 Dec 2021 9 Dec 2021 - 28 Dec 2021 9 Dec 2021 - 24 Dec 2021 9 Dec 2021 - 29 Dec 2021 9 Dec 2021 - 28 Dec 2021 9 Dec 2021 - 29 Dec 2021 9 Dec 2021 - 28 Dec 2021 9 Dec 2021 - 28 Dec 2021 9 Dec 2021 - 28 Dec 2021 9 Dec 2021 - 29 Dec 2021 9 Dec 2021 - 29 Dec 2021	KOSSAN KOSSAN KOSSAN KOSSAN KOSSAN KSSC KSSC KSSC KSSC KSSC KTB LAMBO LAMBO LAMBO LAMBO LAMBO LAMBO	KEY ALLIANCE GROUP BERHAD [SSH] EMPLOYEES PROVIDENT FUND BOARD [SSH] MR LIM LENG BUNG [DIR/CEO] MR LIM LENG BUNG [DIR/CEO] MR LIM LENG BUNG [SSH] EMPLOYEES PROVIDENT FUND BOARD [SSH] EMPLOYEES PROVIDENT FUND BOARD [SSH] DR LIM PANG KIAM [SSH] UBS AG LEE [DIR/CEO] DOH PROPERTIES SDN BHD [SSH] UBS AG LONDON [SSH] UBS AG LONDON [SSH] UBS AG LONDON [SSH] UBS AG [SSH] MITSUBISHI UFJ FINANCIAL GROUP INC [SSH] MITSUBISHI UFJ FINANCIAL GROUP INC [SSH] DATO' YAP HOONG CHAI [DIR/CEO]	828 1,284 119 119 20 1,000 100 166 30 67,000 9,000 9,000 5,902 85,211 -3,000 -3,000	96,714 213,067 1,201,454 1,201,454 211,783 211,335 67,850 7,634 6,534 19,532 19,532 19,532 67,000 100,672 100,672 91,113 85,211 298,244 270,938	16.75 8.35 47.08 8.31 47.08 8.32 45.89 6.627 5.759 5.672 16.95 16.95 16.96 6.89 6.89 6.24 5.83 40.28 3.659
7 Dec 2021 - 28 Dec 2021 8 Dec 2021 - 28 Dec 2021 8 Dec 2021 - 28 Dec 2021 9 Dec 2021 - 23 Dec 2021 6 Dec 2021 - 21 Dec 2021 9 Dec 2021 - 24 Dec 2021 9 Dec 2021 - 29 Dec 2021 7 Dec 2021 - 28 Dec 2021 9 Dec 2021 - 27 Dec 2021 9 Dec 2021 - 29 Dec 2021	KOSSAN KOSSAN KOSSAN KOSSAN KOSSAN KSSC KSSC KSSC KSSC KSSC KTB LAMBO LAMBO LAMBO LAMBO LAMBO LAMBO LAMBO	KEY ALLIANCE GROUP BERHAD [SSH] EMPLOYEES PROVIDENT FUND BOARD [SSH] MR LIM LENG BUNG [DIR/CEO] MR LIM LENG BUNG [DIR/CEO] MR LIM LENG BUNG [SSH] EMPLOYEES PROVIDENT FUND BOARD [SSH] EMPLOYEES PROVIDENT FUND BOARD [SSH] EMPLOYEES PROVIDENT FUND BOARD [SSH] DR LIM PANG SENG [SSH] DR LIM PANG KIAM [SSH] DR LIM PANG KIAM [SSH] DR LIM PANG KIAM [SSH] DR JIM PANG KIAM [SSH] UBS AGOUP AG [SSH] UBS GROUP AG [SSH] UBS AG LONDON [SSH] UBS AG LONDON [SSH] UBS AG [SSH] MITSUBISHI UFJ FINANCIAL GROUP INC [SSH] MITSUBISHI UFJ FINANCIAL GROUP INC [SSH] DATO' YAP HOONG CHAI [DIR/CEO] DATO' YAP HOONG CHAI [SSH]	828 1,284 119 119 448 576 20 1,000 166 30 67,000 9,000 9,000 5,902 85,211 -3,000 -3,000	96,714 213,067 1,201,454 211,783 211,335 67,850 7,634 6,634 6,634 19,532 19,532 67,000 100,672 100,672 100,672 91,113 85,211 298,244 270,938 181,554	16.75 8.35 47.08 8.31 47.08 8.32 45.89 6.627 5.759 5.672 16.95 14.26 6.89 6.89 6.24 5.83 40.28 3.659 2.452
7 Dec 2021 - 28 Dec 2021 8 Dec 2021 - 28 Dec 2021 8 Dec 2021 - 28 Dec 2021 9 Dec 2021 - 23 Dec 2021 6 Dec 2021 - 21 Dec 2021 9 Dec 2021 - 29 Dec 2021 9 Dec 2021 - 29 Dec 2021 7 Dec 2021 - 27 Dec 2021 9 Dec 2021 - 29 Dec 2021	KOSSAN KOSSAN KOSSAN KOSSAN KSSC KSSC KSSC KSSC KSSC KSSC KTB LAMBO LAMBO LAMBO LAMBO LAMBO LAMBO LAMBO LAMBO LAMBO	KEY ALLIANCE GROUP BERHAD [SSH] EMPLOYEES PROVIDENT FUND BOARD [SSH] MR LIM LENG BUNG [DIR/CEO] MR LIM LENG BUNG [SSH] EMPLOYEES PROVIDENT FUND BOARD [SSH] EMPLOYEES PROVIDENT FUND BOARD [SSH] EMPLOYEES PROVIDENT FUND BOARD [SSH] DR LIM PANG KIAM [SSH] UBS AGNUP AG [SSH] UBS GROUP AG [SSH] UBS GROUP AG [SSH] UBS AG LONDON [SSH] UBS AG LONDON [SSH] UBS AG [SSH] DATO' YAP HOONG CHAI [DIR/CEO] DATO' YAP HOONG CHAI [SSH] INNOFARM SDN. BHD. [SSH] EMPLOYEES PROVIDENT FUND BOARD [SSH]	828 1,284 119 119 448 576 20 1,000 166 30 67,000 9,000 9,000 5,902 85,211 -3,000 -3,000 -3,000 13,000 12	96,714 213,067 1,201,454 211,783 211,335 67,850 7,634 6,634 6,634 19,532 19,532 67,000 100,672 100,672 91,113 85,211 298,244 270,938 181,554 29,171	16.75 8.35 47.08 8.3 47.08 8.3 8.282 45.89 6.627 5.759 5.672 16.95 16.95 16.629 6.624 5.633 40.288 6.544
7 Dec 2021 - 28 Dec 2021 8 Dec 2021 - 28 Dec 2021 8 Dec 2021 - 28 Dec 2021 9 Dec 2021 - 23 Dec 2021 6 Dec 2021 - 23 Dec 2021 9 Dec 2021 - 29 Dec 2021 9 Dec 2021 - 29 Dec 2021 7 Dec 2021 - 29 Dec 2021 9 Dec 2021 - 27 Dec 2021 9 Dec 2021 - 29 Dec 2021	KOSSAN KOSSAN KOSSAN KOSSAN KSSC KSSC KSSC KSSC KSSC KSSC KSSC KSS	KEY ALLIANCE GROUP BERHAD [SSH] EMPLOYEES PROVIDENT FUND BOARD [SSH] MR LIM LENG BUNG [DIR/CEO] MR LIM LENG BUNG [SSH] EMPLOYEES PROVIDENT FUND BOARD [SSH] EMPLOYEES PROVIDENT FUND BOARD [SSH] EMPLOYEES PROVIDENT FUND BOARD [SSH] DR LIM PANG KIAM [SSH] UBS GROUP AG [SSH] UBS GROUP AG [SSH] UBS GROUP AG [SSH] UBS GROUP AG [SSH] UBS AG LONDON [SSH] UBS AG [SSH] MITSUBISHI UF] FINANCIAL GROUP INC [SSH] MITSUBISHI UF] FINANCIAL GROUP INC [SSH] DATO' YAP HOONG CHAI [DIR/CEO] DATO YAP HOONG CHAI [SSH] INNOFARM SDN. BHD. [SSH] EMPLOYEES PROVIDENT FUND BOARD [SSH] DATO' YAP HOONG CHAI [SSH] INNOFARM SDN. BHD. [SSH] EMPLOYEES PROVIDENT FUND BOARD [SSH]	828 1,284 119 119 448 576 20 1,000 166 30 67,000 9,000 9,000 5,902 85,211 -3,000 -3,000 12 -19	96,714 213,067 1,201,454 1,201,454 211,783 211,335 67,850 7,634 6,534 19,532 19,532 67,000 100,672 100,672 91,113 85,211 298,244 270,938 181,554 291,711 110,536	16.75 8.35 47.08 8.3 47.08 8.3 8.282 45.89 6.627 5.759 5.672 16.955 16.95 16.96 6.89 6.624 5.83 40.28 36.59 24.52 5.474 7.7.23
7 Dec 2021 - 28 Dec 2021 8 Dec 2021 - 28 Dec 2021 8 Dec 2021 - 28 Dec 2021 9 Dec 2021 - 23 Dec 2021 6 Dec 2021 - 23 Dec 2021 9 Dec 2021 - 29 Dec 2021 9 Dec 2021 - 29 Dec 2021 7 Dec 2021 - 29 Dec 2021 9 Dec 2021 - 27 Dec 2021 9 Dec 2021 - 24 Dec 2021 9 Dec 2021 - 29 Dec 2021	KOSSAN KOSSAN KOSSAN KOSSAN KPSCB KSSC KSSC KSSC KSSC KSSC KTB LAMBO LAMBO LAMBO LAMBO LAMBO LAMBO LAMBO LAMBO LAMBO LAMBO LAMBO LAMBO LAMBO LAMBO LAMBO LAMBO LAMBO	KEY ALLIANCE GROUP BERHAD [SSH] EMPLOYEES PROVIDENT FUND BOARD [SSH] MR LIM LENG BUNG [DIR/CEO] MR LIM LENG BUNG [SSH] EMPLOYEES PROVIDENT FUND BOARD [SSH] EMPLOYEES PROVIDENT FUND BOARD [SSH] EMPLOYEES PROVIDENT FUND BOARD [SSH] DR LIM PANG KIAM (SSH) DR LIM PANG KIAM [SSH] DR LIM PANG KIAM [SSH] DR LIM PANG KIAM [SSH] MR KOH SENG LEE [DIR/CEO] DOH PROPERTIES SDN BHD [SSH] UBS GROUP AG [SSH] UBS AG LONDON [SSH] UBS AG LONDON [SSH] UBS AG [SSH] MITSUBISHI UF] FINANCIAL GROUP INC [SSH] DATO'YAP HOONG CHAI [DIR/CEO] DATO'YAP HOONG CHAI [SSH] INNOFARM SDN. BHD. [SSH] EMPLOYEES PROVIDENT FUND BOARD [SSH] DATUK TAN KOK (SSH]	828 1,284 119 119 448 576 20 1,000 166 30 67,000 9,000 9,000 5,902 85,211 -3,000 -3,000 12 -19	96,714 213,067 1,201,454 211,783 211,335 67,850 7,634 19,532 19,532 67,000 100,672 100,672 91,113 298,244 2270,938 181,554 29,171 110,536 110,536	16.75 8.35 47.08 8.3 47.08 8.3 8.202 45.89 6.627 16.95 16.95 16.95 16.96 6.89 </td
7 Dec 2021 - 28 Dec 2021 18 Dec 2021 - 28 Dec 2021 18 Dec 2021 - 28 Dec 2021 19 Dec 2021 - 23 Dec 2021 19 Dec 2021 - 21 Dec 2021 19 Dec 2021 - 29 Dec 2021 19 Dec 2021 - 29 Dec 2021 19 Dec 2021 - 29 Dec 2021 18 Dec 2021 - 29 Dec 2021 19 Dec 2021 - 27 Dec 2021 14 Dec 2021 - 24 Dec 2021 15 Dec 2021 - 27 Dec 2021 19 Dec 2021 - 29 Dec 2021 19 Dec 2021 - 28 Dec 2021 10 Dec 2021 - 28 Dec 2021 <	KOSSAN KOSSAN KOSSAN KOSSAN KPSCB KSSC KSSC KSSC KSSC KSSC KSSC KTB LAMBO LAMBO LAMBO LAMBO LAMBO LAMBO LAMBO LAMBO LITRAK LITKM LITKM	KEY ALLIANCE GROUP BERHAD [SSH] EMPLOYEES PROVIDENT FUND BOARD [SSH] MR LIM LENG BUNG [DIR/CEO] MR LIM LENG BUNG [SSH] EMPLOYEES PROVIDENT FUND BOARD [SSH] DR LIM PANG KIAM [SSH] MR KOH SENG LEE [DIR/CEO] DOH PROPERTIES SDN BHD [SSH] UBS GROUP AG [SSH] UBS AG LONDON [SSH] UBS AG LONDON [SSH] UBS AG [SSH] MITSUBISHI UF] FINANCIAL GROUP INC [SSH] DATO'YAP HOONG CHAI [DIR/CEO] DATO'YAP HOONG CHAI [DIR/CEO] DATO'YAP HOONG CHAI [SSH] EMPLOYEES PROVIDENT FUND BOARD [SSH] DATUK TAN KOK (SSH] DATUK TAN KOK (SSH] DATUK TAN KOK (SSH]	828 1,284 119 119 448 576 20 1,000 166 30 67,000 9,000 9,000 9,000 5,002 85,211 -3,000 -3,000 12 -19 -19	96,714 213,067 1,201,454 211,783 211,335 67,850 7,634 19,532 19,532 67,000 100,672 100,672 100,672 91,113 85,211 298,244 270,938 29,171 110,536 110,536 10,567	16.75 8.35 47.08 8.3 47.08 8.3 8.282 45.89 6.627 5.672 16.95 5.672 16.95 14.26 6.89 6.24 5.83 40.28 3.659 2.452 5.474 77.23 77.23
7 Dec 2021 - 28 Dec 2021 18 Dec 2021 - 28 Dec 2021 18 Dec 2021 - 23 Dec 2021 19 Dec 2021 - 23 Dec 2021 19 Dec 2021 - 24 Dec 2021 19 Dec 2021 - 29 Dec 2021 19 Dec 2021 - 27 Dec 2021 19 Dec 2021 - 24 Dec 2021 19 Dec 2021 - 29 Dec 2021 18 Dec 2021 - 28 Dec 2021 19 Dec 2021 - 28 Dec 2021 18 Dec 2021 - 28 Dec 2021 19 Dec 2021 - 28 Dec 2021 19 Dec 2021 - 28 Dec 2021 14 Dec 2021 - 28 Dec 2021	KOSSAN KOSSAN KOSSAN KOSSAN KPSCB KSSC KSSC KSSC KSSC KSSC KSSC KSSC K	KEY ALLIANCE GROUP BERHAD [SSH] EMPLOYEES PROVIDENT FUND BOARD [SSH] MR LIM LENG BUNG [DIR/CEO] MR LIM LENG BUNG [SSH] EMPLOYEES PROVIDENT FUND BOARD [SSH] DR LIM PANG KIAM [SSH] DR GROUP AG [SSH] UBS GROUP AG [SSH] UBS AG LONDON [SSH] UBS AG LONDON [SSH] UBS AG IONDON [SSH] UBS AG IONDON [SSH] DATO' YAP HOONG CHAI [CDI/CEO] DATO' YAP HOONG CHAI [SSH] EMPLOYEES PROVIDENT FUND BOARD [SSH] DATO' YAP HOONG CHAI [SSH] DATUK TAN KOK [SSH] DATUK TAN KOK [SSH] DATUK TAN KOK [SSH]	828 1,284 119 119 448 576 20 100 166 30 67,000 9,000 9,000 9,000 9,000 9,000 9,000 35,902 85,211 -3,000 -3,000 12 -19 -19 -19 -19 -19 -19	96,714 213,067 1,201,454 1,201,454 211,783 27,850 27,850 27,850 27,634 6,634 19,532 19,532 19,532 19,532 100,672 100,672 100,672 91,113 28,241 279,938 181,554 29,171 110,536 110,536 107,677	16.75 8.35 47.08 47.08 8.32 8.28 6.627 5.759 6.627 16.95 16.95 16.95 16.95 14.26 6.89 6.89 6.89 6.89 6.89 6.89 6.89 6.8
7 Dec 2021 - 28 Dec 2021 8 Dec 2021 - 28 Dec 2021 9 Dec 2021 - 28 Dec 2021 9 Dec 2021 - 23 Dec 2021 9 Dec 2021 - 21 Dec 2021 9 Dec 2021 - 21 Dec 2021 9 Dec 2021 - 29 Dec 2021 9 Dec 2021 - 28 Dec 2021 4 Dec 2021 - 28 Dec 2021 9 Dec 2021 - 28 De	KOSSAN KOSSAN KOSSAN KOSSAN KSSC KSSC KSSC KSSC KSSC KSSC KSSC KTB LAMBO	KEY ALLIANCE GROUP BERHAD [SSH] EMPLOYEES PROVIDENT FUND BOARD [SSH] MR LIM LENG BUNG [DIR/CEO] MR LIM LENG BUNG [DIR/CEO] MR LIM LENG BUNG [SSH] EMPLOYEES PROVIDENT FUND BOARD [SSH] EMPLOYEES PROVIDENT FUND BOARD [SSH] EMPLOYEES PROVIDENT FUND BOARD [SSH] DR LIM PANG KIAM [SSH] DB SAG SCH [E [SSH] MIR KOH SENG LEE [DIR/CEO] DOH PROPERTIES SDN BHD [SSH] UBS AG LONDON [SSH] UBS AG SCH [SSH] MITSUBISHI UF] FINANCIAL GROUP INC [SSH] MITSUBISHI UF] FINANCIAL GROUP INC [SSH] DATO' YAP HOONG CHAI [SSH] DATO' YAP HOONG CHAI [SSH] DATO' YAP HOONG CHAI [SSH] DATUK TAN KOK [SSH] DATUK TAN KOK [SSH] DATUK TAN KOK [SSH] DATUK TAN KOK [SSH] DATIN LIM HOOI TIN [DIR/CEO	828 1,284 119 119 448 576 20 1,000 100 166 30 9,000 9,000 9,000 9,000 9,000 9,000 13,000 -3,000 -3,000 -3,000 12 -19 -19 -19 -19 -19 -19 -19 -19 -19	96,714 213,067 1,201,454 1,201,454 211,783 211,335 67,850 7,634 6,534 19,532 19,532 19,532 19,532 100,672 91,113 85,211 298,244 270,938 181,554 29,171 110,536 107,677 107,677 10,677	16.75 8.35 47.08 47.08 47.08 8.33 8.282 5.759 6.627 16.95 6.89 6.89 6.89 6.89 24.52 5.474 77.23 77.23 77.23 71.23 3.142
7 Dec 2021 - 28 Dec 2021 8 Dec 2021 - 28 Dec 2021 8 Dec 2021 - 28 Dec 2021 9 Dec 2021 - 21 Dec 2021 4 Dec 2021 - 21 Dec 2021 9 Dec 2021 - 29 Dec 2021 9 Dec 2021 - 28 Dec 2021 9 Dec 2021 - 28 Dec 2021 9 Dec 2021 - 28 Dec 2021 4 Dec 2021 - 28 Dec 2021 9 Dec 2021 - 28 De	KOSSAN KOSSAN KOSSAN KOSSAN KSSC KSSC KSSC KSSC KSSC KSSC KTB LAMBO LAMB	KEY ALLIANCE GROUP BERHAD [SSH] EMPLOYEES PROVIDENT FUND BOARD [SSH] MR LIM LENG BUNG [DIR/CEO] MR LIM LENG BUNG [DIR/CEO] MR LIM LENG BUNG [SSH] EMPLOYEES PROVIDENT FUND BOARD [SSH] EMPLOYEES PROVIDENT FUND BOARD [SSH] EMPLOYEES PROVIDENT FUND BOARD [SSH] DR LIM PANG KIAM [SSH] UBS AG LONDON [SSH] UBS AG LONDON [SSH] UBS AG LONDON [SSH] UBS AG SI LUF] FINANCIAL GROUP INC [SSH] MITSUBISHI UF] FINANCIAL GROUP INC [SSH] DATO' YAP HOONG CHAI [DIR/CEO] DATO' YAP HOONG CHAI [SSH] INNOFARM SDN. BHD, [SSH] EMPLOYEES PROVIDENT FUND BOARD [SSH] DATUK TAN KOK [SSH] DATUK TAN KOK [SSH] DATUK TAN KOK [SSH] DATIN LIM HOOI	828 1,284 119 119 448 576 20 1,000 106 30 67,000 9,000 9,000 5,902 85,211 -3,000 -3,000 112 -19 -19 -19 -19 -19 88	96,714 213,067 1,201,454 1,201,454 211,783 211,385 67,850 6,534 6,534 19,532 19,532 19,532 67,000 100,672 100,672 91,113 85,211 298,244 270,938 181,554 29,171 110,536 110,536 107,677 107,677 107,677	16.75 8.35 47.08 47.08 47.08 8.3 8.33 8.282 45.89 6.627 5.759 5.672 16.95 14.26 6.89 6.624 5.83 36.59 24.523 5.474 77.23 75.23 3.142 14.400
7 Dec 2021 - 28 Dec 2021 8 Dec 2021 - 28 Dec 2021 9 Dec 2021 - 28 Dec 2021 9 Dec 2021 - 23 Dec 2021 9 Dec 2021 - 21 Dec 2021 9 Dec 2021 - 24 Dec 2021 9 Dec 2021 - 29 Dec 2021 9 Dec 2021 - 28 Dec 2021 9 Dec 2021 - 29 Dec 2021 9 Dec 2021 - 28 Dec 2021 9 Dec 2021 - 28 Dec 2021 4 Dec 2021 - 28 Dec 2021 9 Dec 2021 - 28 De	KOSSAN KOSSAN KOSSAN KOSSAN KSSC KSSC KSSC KSSC KSSC KSSC KSSC KTB LAMBO LAMBO LAMBO LAMBO LAMBO LAMBO LAMBO LAMBO LAMBO LAMBO LAMBO LAMBO LAMBO LAMBO LAMBO LATHONG LAYHONG LAYHONG LITRAK LTKM LTKM LTKM LTKM	KEY ALLIANCE GROUP BERHAD [SSH] EMPLOYEES PROVIDENT FUND BOARD [SSH] MR LIM LENG BUNG [DIR/CEO] MR LIM LENG BUNG [DIR/CEO] MR LIM LENG BUNG [SSH] EMPLOYEES PROVIDENT FUND BOARD [SSH] EMPLOYEES PROVIDENT FUND BOARD [SSH] EMPLOYEES PROVIDENT FUND BOARD [SSH] DR LIM PANG KIAM [SSH] UBS AGI SENG LEE [DIR/CEO] DOH PROPERTIES SDN BHD [SSH] UBS GROUP AG [SSH] UBS AG LONDON [SSH] UBS AG [SSH] MITSUBISHI UF] FINANCIAL GROUP INC [SSH] MITSUBISHI UF] FINANCIAL GROUP INC [SSH] DATO' YAP HOONG CHAI [SCH] DATO' YAP HOONG CHAI [SSH] DATOY YAP HOONG CHAI [SSH] DATOV YAP HOONG CHAI [SSH] DATOY KAN KOK (DIR/CEO] DATUK TAN KOK (DIR/CEO] DATUK TAN KOK (DIR/CEO] DATIN LIM HOOI TIN [SSH] MISS TAN CHEE HUEY [DIR/CEO] DATIN LIM HOOI TIN [SSH] UM YIN CHOW [SSH]	828 1,284 119 119 448 576 20 1,000 166 30 67,000 9,000 9,000 9,000 5,902 85,211 -3,000 -3,000 12 -19 -19 -19 -19 -19 -19 100	96,714 213,067 1,201,454 211,783 211,335 67,850 7,634 6,634 19,532 19,532 67,000 100,672 100,672 100,672 100,672 101,672 101,536 111,536 110,536 110,536 110,577 4,496 66,921 16,833	16.75 8.35 47.08 8.3 8.282 45.89 6.627 5.759 5.672 5.672 16.95 14.26 6.89 6.89 6.89 6.89 6.89 6.89 6.84 40.28 5.83 40.28 5.454 77.23 75.23 75.23 75.23 75.23
7 Dec 2021 - 28 Dec 2021 8 Dec 2021 - 28 Dec 2021 8 Dec 2021 - 28 Dec 2021 9 Dec 2021 - 23 Dec 2021 9 Dec 2021 - 21 Dec 2021 9 Dec 2021 - 29 Dec 2021 9 Dec 2021 - 28 Dec 2021 9 Dec 2021 - 28 Dec 2021 9 Dec 2021 - 28 Dec 2021 4 Dec 2021 - 28 Dec 2021 9 Dec 2021 - 28 Dec 2021	KOSSAN KOSSAN KOSSAN KOSSAN KSSC KSSC KSSC KSSC KSSC KSSC KSSC KTB LAMBO LAMBO LAMBO LAMBO LAMBO LAMBO LAMBO LAMBO LAMBO LAMBO LAMBO LAMBO LAMBO LAMBO LAMBO LAMBO LAMBO LAMBO LAMBO LATHONG LATHONG LATHONG LATHONG LITRAK LTKM LTKM LTKM LTKM	KEY ALLIANCE GROUP BERHAD [SSH] EMPLOYEES PROVIDENT FUND BOARD [SSH] MR LIM LENG BUNG [DIR/CEO] MR LIM LENG BUNG [DIR/CEO] MR LIM LENG BUNG [SSH] EMPLOYEES PROVIDENT FUND BOARD [SSH] EMPLOYEES PROVIDENT FUND BOARD [SSH] EMPLOYEES PROVIDENT FUND BOARD [SSH] DR LIM PANG KIAM [SSH] UBS AGI COLON [SSH] UBS GROUP AG [SSH] UBS GROUP AG [SSH] UBS AG LONDON [SSH] UBS AG LONDON [SSH] UBS AG LONDON [SSH] UBS AG [SSH] MITSUBISHI UF] FINANCIAL GROUP INC [SSH] MITSUBISHI UF] FINANCIAL GROUP INC [SSH] DATO 'YAP HOONG CHAI [SSH] DATO 'YAP HOONG CHAI [SSH] DATO 'YAP HOONG CHAI [SSH] DATO YAP HOONG CHAI [SSH] DATUK TAN KOK (DIR/CEO] DATIN LIM HOOI TIN [SSH] MISS TAN CHEE HUEY [DIR/CEO] DATIN LIM HOOI TIN [SSH] LIM YIN CHOW [SSH] LIM YIN CHOW [SSH] LIM YIN CHOW [SSH]	828 1,284 119 119 448 576 20 1,000 166 30 67,000 9,000 9,000 9,000 9,000 9,000 9,000 9,000 9,000 9,000 9,000 9,000 9,000 1,000 5,902 85,211 -3,000 12 -19 -19 -19 -19 -19 -19 100 25,000	96,714 213,067 1,201,454 1,201,454 211,783 211,335 67,850 7,634 6,634 19,532 19,532 67,000 100,672 100,672 100,672 100,672 100,672 100,672 100,672 101,536 110,536 110,536 110,536 110,536 110,536 110,536 110,536 110,7677 4,496 66,921 66,833 401,001	16.75 8.35 47.08 8.3 8.36 8.36 8.36 8.36 8.36 9.5759 5.672 5.672 5.672 5.672 5.672 6.89 6.89 6.89 6.89 6.89 6.89 6.89 5.83 40.28 5.454 7.23 7.23 7.723 7.723 3.142 14.40 8.30 7.523 3.142 8.37 7.523 7.535 7.535 7.535 7.535 7.535 7.535 7.535 7.535 7.535 7.535 7.535 7
7 Dec 2021 - 28 Dec 2021 8 Dec 2021 - 28 Dec 2021 8 Dec 2021 - 28 Dec 2021 9 Dec 2021 - 23 Dec 2021 9 Dec 2021 - 24 Dec 2021 9 Dec 2021 - 29 Dec 2021 9 Dec 2021 - 29 Dec 2021 9 Dec 2021 - 29 Dec 2021 9 Dec 2021 - 27 Dec 2021 9 Dec 2021 - 29 Dec 2021 9 Dec 2021 - 28 Dec 2021 9 Dec 2021 - 28 Dec 2021 4 Dec 2021 - 28 Dec 2021 4 Dec 2021 - 28 Dec 2021 4 Dec 2021 - 28 Dec 2021 9 Dec 2021 - 28 Dec 2021	KOSSAN KOSSAN KOSSAN KOSSAN KSSC KSSC KSSC KSSC KSSC KSSC KSSC KTB LAMBO	KEY ALLIANCE GROUP BERHAD [SSH] EMPLOYEES PROVIDENT FUND BOARD [SSH] MR LIM LENG BUNG [DIR/CEO] MR LIM LENG BUNG [SSH] EMPLOYEES PROVIDENT FUND BOARD [SSH] DR LIM PANG KIAM [SSH] MR KOH SENG LEE [DIR/CEO] DOH PROPERTIES SDN BHD [SSH] UBS GROUP AG [SSH] UBS GROUP AG [SSH] UBS AG LONDON [SSH] UBS AG LONDON [SSH] UBS AG SISH] MITSUBISHI UFJ FINANCIAL GROUP INC [SSH] MITSUBISHI UFJ FINANCIAL GROUP INC [SSH] DATO' YAP HOONG CHAI [DIR/CEO] DATO' YAP HOONG CHAI [SSH] EMPLOYEES PROVIDENT FUND BOARD [SSH] DATOY YAP HOONG CHAI [SSH] DATUK TAN KOK (DIR/CEO] DATUK TAN KOK (DIR/CEO] DATUK TAN KOK (DIR/CEO] DATIN LIM HOOI TIN [DIR/CEO] DATIN LIM HOOI TIN [SSH] MISS TAN CHEE HUEY [DIR/CEO] LIM YIN CHOW [SSH] LIM YIN CHOW [SSH]	828 1,284 119 119 119 119 100 100 166 30 67,000 9,000 9,000 9,000 5,902 85,211 -3,000 12 -19 -19 -19 -19 100 25,000	96,714 213,067 1,201,454 211,783 211,335 67,850 7,634 6,634 19,532 19,532 19,532 67,000 100,672 100,672 100,672 91,113 298,244 270,938 181,554 291,711 110,536 110,536 110,536 110,537 107,677 107	16.75 8.35 47.08 8.3 8.282 45.89 6.627 5.759 6.89 6.89 6.89 6.89 6.89 6.89 6.89 6.8
7 Dec 2021 - 28 Dec 2021 8 Dec 2021 - 28 Dec 2021 9 Dec 2021 - 28 Dec 2021 9 Dec 2021 - 23 Dec 2021 9 Dec 2021 - 21 Dec 2021 9 Dec 2021 - 21 Dec 2021 9 Dec 2021 - 29 Dec 2021 9 Dec 2021 - 28 Dec 2021 4 Dec 2021 - 28 Dec 2021 9 Dec 2021 - 28 De	KOSSAN KOSSAN KOSSAN KOSSAN KSSC KSSC KSSC KSSC KSSC KSSC KSSC KTB LAMBO LAMBO LAMBO LAMBO LAMBO LAMBO LAMBO LAMBO LAMBO LAMBO LAMBO LAMBO LAMBO LAMBO LAMBO LAMBO LAMBO LAMBO LAMBO LATHONG LATHONG LATHONG LATHONG LITRAK LTKM LTKM LTKM LTKM	KEY ALLIANCE GROUP BERHAD [SSH] EMPLOYEES PROVIDENT FUND BOARD [SSH] MR LIM LENG BUNG [DIR/CEO] MR LIM LENG BUNG [DIR/CEO] MR LIM LENG BUNG [SSH] EMPLOYEES PROVIDENT FUND BOARD [SSH] EMPLOYEES PROVIDENT FUND BOARD [SSH] EMPLOYEES PROVIDENT FUND BOARD [SSH] DR LIM PANG KIAM [SSH] UBS AGI COLON [SSH] UBS GROUP AG [SSH] UBS GROUP AG [SSH] UBS AG LONDON [SSH] UBS AG LONDON [SSH] UBS AG LONDON [SSH] UBS AG [SSH] MITSUBISHI UF] FINANCIAL GROUP INC [SSH] MITSUBISHI UF] FINANCIAL GROUP INC [SSH] DATO 'YAP HOONG CHAI [SSH] DATO 'YAP HOONG CHAI [SSH] DATO 'YAP HOONG CHAI [SSH] DATO YAP HOONG CHAI [SSH] DATUK TAN KOK (DIR/CEO] DATIN LIM HOOI TIN [SSH] MISS TAN CHEE HUEY [DIR/CEO] DATIN LIM HOOI TIN [SSH] LIM YIN CHOW [SSH] LIM YIN CHOW [SSH] LIM YIN CHOW [SSH]	828 1,284 119 119 448 576 20 1,000 166 30 67,000 9,000 9,000 9,000 9,000 9,000 9,000 9,000 9,000 9,000 9,000 9,000 9,000 1,000 5,902 85,211 -3,000 12 -19 -19 -19 -19 -19 -19 -19 100 25,000	96,714 213,067 1,201,454 1,201,454 211,783 211,335 67,850 7,634 6,634 19,532 19,532 67,000 100,672 100,672 100,672 100,672 100,672 100,672 100,672 101,536 110,536 110,536 110,536 110,536 110,536 110,536 110,536 110,7677 4,496 66,921 66,833 401,001	16.75 8.35 47.08 8.3 8.5759 5.672 16.95 5.672 16.95 14.26 6.89 6.89 6.89 6.24

23 Dec 2021 - 23 Dec 2021	HARTA	EMPLOYEES PROVIDENT FUND BOARD [SSH]	-20	266,933	7.788		28 Dec 2021 - 28 Dec 2021	MATRIX	EMPLOYEES PROVIDENT FUND BOARD [SSH]
22 Dec 2021 - 22 Dec 2021	HEVEA	MR YOONG TEIN SENG @ YONG KIAN SENG [DIR/CEO]	100	196,878	34.792		27 Dec 2021 - 27 Dec 2021	MATRIX	EMPLOYEES PROVIDENT FUND BOARD [SSH]
22 Dec 2021 - 22 Dec 2021	HEVEA	MR YOONG TEIN SENG @ YONG KIAN SENG [SSH]	100	196,878	34.792		24 Dec 2021 - 24 Dec 2021	MATRIX	EMPLOYEES PROVIDENT FUND BOARD [SSH]
22 Dec 2021 - 22 Dec 2021	HEVEA	MR YOONG HAU CHUN [DIR/CEO]	100	187,425	33.122		23 Dec 2021 - 23 Dec 2021	MATRIX	EMPLOYEES PROVIDENT FUND BOARD [SSH]
22 Dec 2021 - 22 Dec 2021	HEVEA	MR YOONG HAU CHUN [SSH]	100	187,425	33.122		22 Dec 2021 - 22 Dec 2021	MATRIX	EMPLOYEES PROVIDENT FUND BOARD [SSH]
22 Dec 2021 - 22 Dec 2021	HEVEA	MISS YOONG LI YEN [DIR/CEO]	100	186,098	32.888		28 Dec 2021 - 28 Dec 2021	MAXIS	EMPLOYEES PROVIDENT FUND BOARD ('EPF BOARD') [SSH]
22 Dec 2021 - 22 Dec 2021	HEVEA	MISS YOONG LI YEN [SSH]	100	186,098	32.888		27 Dec 2021 - 27 Dec 2021	MAXIS	EMPLOYEES PROVIDENT FUND BOARD ('EPF BOARD') [SSH]
28 Dec 2021 - 28 Dec 2021	HLBANK	EMPLOYEES PROVIDENT FUND BOARD [SSH]	300	202,556	9.707		28 Dec 2021 - 28 Dec 2021	MAYBANK	EMPLOYEES PROVIDENT FUND BOARD [SSH]
27 Dec 2021 - 27 Dec 2021	HLBANK	EMPLOYEES PROVIDENT FUND BOARD [SSH]	819	202,256	9.693		27 Dec 2021 - 27 Dec 2021	MAYBANK	EMPLOYEES PROVIDENT FUND BOARD [SSH]
24 Dec 2021 - 24 Dec 2021	HLBANK	EMPLOYEES PROVIDENT FUND BOARD [SSH]	500	201,437	9.654		23 Dec 2021 - 23 Dec 2021	MBMR	EMPLOYEES PROVIDENT FUND BOARD [SSH]
23 Dec 2021 - 23 Dec 2021	HLBANK	EMPLOYEES PROVIDENT FUND BOARD [SSH]	20	200,937	9.63		22 Dec 2021 - 22 Dec 2021	MBMR	EMPLOYEES PROVIDENT FUND BOARD [SSH]
22 Dec 2021 - 22 Dec 2021	HLBANK	EMPLOYEES PROVIDENT FUND BOARD [SSH]	150	200,917	9.629	Ī	16 Dec 2021 - 27 Dec 2021	MERIDIAN	PERMAJU INDUSTRIES BERHAD [SSH]
27 Dec 2021 - 27 Dec 2021	HLT	SUNTEL INTERNATIONAL CO. LTD. [SSH]	-500	81,908	11.579		16 Dec 2021 - 27 Dec 2021	MERIDIAN	ICONWORLD RESOURCES SDN. BHD. [SSH]
27 Dec 2021 - 28 Dec 2021	HSL	DATO YU CHEE HOE [DIR/CEO]	104,269	455,007	82.801		28 Dec 2021 - 28 Dec 2021	MERIDIAN	MR LIM KON LIAN [SSH]
27 Dec 2021 - 28 Dec 2021	HSL	DATO YU CHEE HOE [SSH]	104,269	455,007	82.801		27 Dec 2021 - 27 Dec 2021	MISC	EMPLOYEES PROVIDENT FUND BOARD [SSH]
27 Dec 2021 - 28 Dec 2021	HSL	MADAM TANG SING NGIIK [SSH]	104,269	433,168	78.827		24 Dec 2021 - 24 Dec 2021	MISC	EMPLOYEES PROVIDENT FUND BOARD [SSH]
27 Dec 2021 - 28 Dec 2021	HSL	HOCK SENG LEE ENTERPRISE SDN BHD [SSH]	104,269	425,536	77.438		23 Dec 2021 - 23 Dec 2021	MISC	EMPLOYEES PROVIDENT FUND BOARD [SSH]
24 Dec 2021 - 24 Dec 2021	IGBB	TAN CHIN NAM SDN BHD [SSH]	4,502	439,094	48.577		22 Dec 2021 - 22 Dec 2021	MISC	EMPLOYEES PROVIDENT FUND BOARD [SSH]
24 Dec 2021 - 24 Dec 2021	IGBB	DATO' SERI ROBERT TAN CHUNG MENG [SSH]	2,789	271,647	30.052	Ī	21 Dec 2021 - 21 Dec 2021	MISC	EMPLOYEES PROVIDENT FUND BOARD [SSH]
24 Dec 2021 - 24 Dec 2021	IGBB	DATO' SERI ROBERT TAN CHUNG MENG [DIR/CEO]	2,789	271,647	30.052		28 Dec 2021 - 29 Dec 2021	MPI	MR MANUEL ZARAUZA BRANDULAS [DIR/CEO]
24 Dec 2021 - 24 Dec 2021	IGBB	MISS PAULINE TAN SUAT MING [SSH]	2,735	266,718	29.507		27 Dec 2021 - 27 Dec 2021	MPSOL	MR CHIN WING WAH [DIR/CEO]
24 Dec 2021 - 24 Dec 2021	IGBB	TAN KIM YEOW SDN. BHD. [SSH]	2,731	266,359	29.467		27 Dec 2021 - 27 Dec 2021	MPSOL	MR CHIN WING WAH [SSH]
24 Dec 2021 - 24 Dec 2021	IGBB	MR TONY TAN CHOON KEAT [SSH]	2,731	266,359	29.467		29 Dec 2021 - 29 Dec 2021	MSNIAGA	SHAPADU CAPITAL SDN. BHD. [SSH]
24 Dec 2021 - 24 Dec 2021	IGBB	WAH SEONG (MALAYA) TRADING CO. SDN BHD [SSH]	2,789	177,329	19.618		27 Dec 2021 - 28 Dec 2021	MSNIAGA	SHAPADU CAPITAL SDN. BHD. [SSH]
24 Dec 2021 - 24 Dec 2021	IGBB	MR TAN BOON LEE [DIR/CEO]	266	25,987	2.875	Ī	27 Dec 2021 - 27 Dec 2021	MTOUCHE	MITSUBISHI UFJ FINANCIAL GROUP INC [SSH]
24 Dec 2021 - 24 Dec 2021	IGBB	MISS TAN LEI CHENG [DIR/CEO]	176	17,183	1.901		22 Dec 2021 - 22 Dec 2021	MUDA	MISS LIM YEN WEE [DIR/CEO]

Disclaimer: The Information in Insider Activity is extracted from www.shareinvestor.com/fundamental/insider trades. The information on this page is provided as a service to readers. It does not constitute financial advice and/or any investment recommendations. We assume no liability for damages resulting from or arising out of the use of such information. Whilst every effort is made to ensure accuracy, the information presented is not the official record of shareholder filings. Readers are advised to read the original filings on the Bursa Malaysia website at www.bursamalaysia.com

ffective Change Date	Stock Name	Buyer/ Seller Name [Classification]	Bought / (Sold) ['000]	No. of Sha Trade		Effective Change Date
			Total	Total	% Held	
2 Dec 2021 - 22 Dec 2021 4 Dec 2021 - 24 Dec 2021	MUDA MYEG	MISS LIM YEN WEE [SSH] KUMPULAN WANG PERSARAAN (DIPERBADANKAN) [SSH]	-5 200	119,555 507,691	39.192 6.864	27 Dec 2021 - 27 Dec 202 24 Dec 2021 - 24 Dec 202
7 Dec 2021 - 27 Dec 2021	NESTLE	EMPLOYEES PROVIDENT FUND BOARD [SSH]	-2	22,364	9.537	23 Dec 2021 - 23 Dec 202
4 Dec 2021 - 24 Dec 2021	NESTLE	EMPLOYEES PROVIDENT FUND BOARD [SSH]	2	22,366	9.538	22 Dec 2021 - 22 Dec 202
3 Dec 2021 - 23 Dec 2021 2 Dec 2021 - 22 Dec 2021	NESTLE	EMPLOYEES PROVIDENT FUND BOARD [SSH] EMPLOYEES PROVIDENT FUND BOARD [SSH]	-0.6 0.5	22,364 22,365	9.537 9.537	27 Dec 2021 - 27 Dec 202 24 Dec 2021 - 24 Dec 202
Dec 2021 - 21 Dec 2021	NESTLE	EMPLOYEES PROVIDENT FUND BOARD [SSH]	20	22,364	9.537	23 Dec 2021 - 23 Dec 202
0 Dec 2021 - 20 Dec 2021 3 Dec 2021 - 29 Dec 2021	NESTLE	EMPLOYEES PROVIDENT FUND BOARD [SSH] OZURA FIRSTLOGIX SDN BHD [SSH]	1 -2,433	22,344 430,304	9.528 9.952	22 Dec 2021 - 24 Dec 202 22 Dec 2021 - 24 Dec 202
3 Dec 2021 - 27 Dec 2021	NEXGRAM	OZURA FIRSTLOGIX SDN BHD [SSH]	-10,197	441,737	10.007	22 Dec 2021 - 24 Dec 202
Dec 2021 - 27 Dec 2021 Dec 2021 - 27 Dec 2021	NPC NPC	DATO' LOO PANG KEE [DIR/CEO] DATO' LOO PANG KEE [SSH]	1,561 1,561	53,802 53,802	46.039 46.039	22 Dec 2021 - 24 Dec 202 22 Dec 2021 - 24 Dec 202
Dec 2021 - 27 Dec 2021	NPC	MADAM WONG SIEW YING [DIR/CEO]	-1,561	5,082	4.347	22 Dec 2021 - 24 Dec 202
Dec 2021 - 27 Dec 2021	NPC	MADAM WONG SIEW YING [SSH]	-1,561	5,082	4.347	22 Dec 2021 - 24 Dec 202
Dec 2021 - 29 Dec 2021 Dec 2021 - 29 Dec 2021	NSOP NSOP	MR GOH CHIH YUAN [SSH] MR GOH WEI LEI [SSH]	38,701 400	39,101 39,101	55.7 55.7	22 Dec 2021 - 22 Dec 202 21 Dec 2021 - 21 Dec 202
Dec 2021 - 29 Dec 2021	NSOP	MR GOH CHIH YUAN [SSH]	400	39,101	55.7	21 Dec 2021 - 21 Dec 202
Dec 2021 - 29 Dec 2021	NSOP NSOP	MR GOH WEI LEI [SSH] MR GOH WEI LEI [DIR/CEO]	38,701 39,101	39,101 39,101	55.7 55.7	28 Dec 2021 - 28 Dec 202 28 Dec 2021 - 28 Dec 202
Dec 2021 - 29 Dec 2021	NSOP	MR GOH CHIH YUAN [DIR/CEO]	39,101	39,101	55.7	27 Dec 2021 - 27 Dec 202
Dec 2021 - 30 Dec 2021 Dec 2021 - 29 Dec 2021	NWP NYLEX	DATO' TAN LIK HOUE [SSH] DATO' SIEW KA WEI [SSH]	26,611 65	26,611 100,711	5.055 56.174	27 Dec 2021 - 27 Dec 202 24 Dec 2021 - 24 Dec 202
Dec 2021 - 29 Dec 2021	NYLEX	DATO' SIEW KA WEI [DIR/CEO]	65	100,711	56.174	24 Dec 2021 - 24 Dec 202
Dec 2021 - 30 Dec 2021 Dec 2021 - 30 Dec 2021	OFI	DATUK SERI SON CHEN CHUAN (SSH)	10	107,732	44.888	23 Dec 2021 - 23 Dec 202
Dec 2021 - 30 Dec 2021 Dec 2021 - 28 Dec 2021	OFI	DATUK SERI SON CHEN CHUAN [DIR/CEO] DATO' MAH SIEW KWOK [SSH]	10 1,000	107,732 99,435	44.888 18.637	23 Dec 2021 - 23 Dec 202 22 Dec 2021 - 22 Dec 202
Dec 2021 - 30 Dec 2021	OPTIMAX	TAN SRI DATO' DR TAN BOON HOCK [SSH]	20,319	38,330	56.784	22 Dec 2021 - 22 Dec 202
) Dec 2021 - 30 Dec 2021) Dec 2021 - 30 Dec 2021	OPTIMAX OPTIMAX	TAN SRI DATO' DR TAN BOON HOCK [DIR/CEO] PUAN SRI DATIN LIM SHO HOO [SSH]	20,319 22,031	38,330 38,330	56.784 56.785	21 Dec 2021 - 21 Dec 202 21 Dec 2021 - 21 Dec 202
Dec 2021 - 30 Dec 2021	OSKVI	TAN SRI DATIN LIM SHO HOU [35H] TAN SRI ONG LEONG HUAT @ WONG JOO HWA [SSH]	59	128,269	65.295	06 Sep 2021 - 06 Sep 202
Dec 2021 - 30 Dec 2021	OSKVI	OSK EQUITY HOLDINGS SDN. BHD. [SSH]	59	127,806	65.059	06 Sep 2021 - 06 Sep 202
Dec 2021 - 27 Dec 2021 Dec 2021 - 27 Dec 2021	OSKVI OSKVI	TAN SRI ONG LEONG HUAT @ WONG JOO HWA [SSH] OSK EQUITY HOLDINGS SDN. BHD. [SSH]	205 205	128,210 127,747	65.265 65.029	24 Dec 2021 - 24 Dec 202 24 Dec 2021 - 24 Dec 202
Dec 2021 - 28 Dec 2021	PADINI	EMPLOYEES PROVIDENT FUND BOARD [SSH]	500	37,485	5.698	28 Dec 2021 - 28 Dec 202
2 Dec 2021 - 27 Dec 2021 2 Dec 2021 - 22 Dec 2021	PADINI PADINI	EMPLOYEES PROVIDENT FUND BOARD [SSH] EMPLOYEES PROVIDENT FUND BOARD [SSH]	300 31	36,985 36,685	5.622 5.576	27 Dec 2021 - 27 Dec 202 24 Dec 2021 - 24 Dec 202
Dec 2021 - 28 Dec 2021	PANAMY	EMPLOYEES PROVIDENT FUND BOARD [SSH]	-0.4	8,141	13.402	23 Dec 2021 - 23 Dec 202
Dec 2021 - 28 Dec 2021	PARLO PASUKGB	MR TAN KAY YEN [DIR/CEO] MR LIM PAK HONG [SSH]	9,600 231,478	14,584 231,478	3.34 16.667	22 Dec 2021 - 22 Dec 202 23 Dec 2021 - 23 Dec 202
Dec 2021 - 27 Dec 2021	PASURGB	EMPLOYEES PROVIDENT FUND BOARD [SSH]	168	301,019	9.869	23 Dec 2021 - 23 Dec 202 29 Dec 2021 - 29 Dec 202
7 Dec 2021 - 27 Dec 2021	PAVREIT	EMPLOYEES PROVIDENT FUND BOARD [SSH]	248	300,851	9.864	28 Dec 2021 - 28 Dec 202
3 Dec 2021 - 28 Dec 2021 7 Dec 2021 - 27 Dec 2021	PBBANK PBBANK	EMPLOYEES PROVIDENT FUND BOARD [SSH] EMPLOYEES PROVIDENT FUND BOARD [SSH]	1,977 3,416	2,971,768 2,969,791	15.31 15.3	27 Dec 2021 - 27 Dec 202 24 Dec 2021 - 24 Dec 202
Dec 2021 - 24 Dec 2021	PBBANK	EMPLOYEES PROVIDENT FUND BOARD [SSH]	1,000	2,966,375	15.28	23 Dec 2021 - 23 Dec 202
Dec 2021 - 23 Dec 2021	PBBANK	EMPLOYEES PROVIDENT FUND BOARD [SSH] EMPLOYEES PROVIDENT FUND BOARD [SSH]	3,000 4,143	2,965,375 2,962,375	15.28 15.26	22 Dec 2021 - 22 Dec 202 28 Dec 2021 - 28 Dec 202
Dec 2021 - 27 Dec 2021	PCHEM	EMPLOYEES PROVIDENT FUND BOARD ("EPF BOARD") [SSH]	4,960	532,266	6.653	27 Dec 2021 - 27 Dec 202
Dec 2021 - 24 Dec 2021	PCHEM	EMPLOYEES PROVIDENT FUND BOARD ("EPF BOARD") [SSH]	3,500	527,306	6.591	28 Dec 2021 - 28 Dec 202
Dec 2021 - 23 Dec 2021 Dec 2021 - 22 Dec 2021	PCHEM PCHEM	EMPLOYEES PROVIDENT FUND BOARD ("EPF BOARD") [SSH] AMANAHRAYA TRUSTEES BERHAD - AMANAH SAHAM BUMIPUTERA ("ASB") [SSH]	3,169 -3,728	523,806 401,435	6.548 5.018	24 Dec 2021 - 24 Dec 202 23 Dec 2021 - 23 Dec 202
2 Dec 2021 - 22 Dec 2021	PCHEM	EMPLOYEES PROVIDENT FUND BOARD ("EPF BOARD") [SSH]	2,938	520,637	6.508	24 Dec 2021 - 24 Dec 202
Dec 2021 - 21 Dec 2021	PCHEM	EMPLOYEES PROVIDENT FUND BOARD ("EPF BOARD") [SSH] EMPLOYEES PROVIDENT FUND BOARD [SSH]	514 -72	517,699 41,113	6.471 5.772	22 Dec 2021 - 22 Dec 202 28 Dec 2021 - 28 Dec 202
Dec 2021 - 27 Dec 2021	PENTA	EMPLOYEES PROVIDENT FUND BOARD [SSH]	-234	41,184	5.782	27 Dec 2021 - 27 Dec 202
Dec 2021 - 24 Dec 2021	PENTA PENTA	EMPLOYEES PROVIDENT FUND BOARD [SSH]	-186 -348	41,418 41,604	5.815 5.841	24 Dec 2021 - 24 Dec 202 23 Dec 2021 - 23 Dec 202
2 Dec 2021 - 22 Dec 2021	PENTA	EMPLOYEES PROVIDENT FUND BOARD [SSH]	-254	41,952	5.889	22 Dec 2021 - 22 Dec 202
Dec 2021 - 28 Dec 2021	PERDANA	DATUK LING SUK KIONG [SSH]	2,000	1,414,390	63.808	31 Dec 2021 - 31 Dec 202
Dec 2021 - 28 Dec 2021 Dec 2021 - 28 Dec 2021	PERDANA	MR JOE LING SIEW LOUNG @ LIN SHOU LONG [SSH] DATIN WONG SIEW HONG [SSH]	2,000	1,414,390 1,414,390	63.808 63.807	30 Dec 2021 - 30 Dec 202 30 Dec 2021 - 30 Dec 202
Dec 2021 - 28 Dec 2021	PETDAG	EMPLOYEES PROVIDENT FUND BOARD ("EPF BOARD") [SSH]	200	113,247	11.399	29 Dec 2021 - 29 Dec 202
Dec 2021 - 27 Dec 2021	PETDAG	EMPLOYEES PROVIDENT FUND BOARD ("EPF BOARD") [SSH] EMPLOYEES PROVIDENT FUND BOARD ("EPF BOARD") [SSH]	85 7	113,047 112,962	11.379 11.371	29 Dec 2021 - 29 Dec 202 28 Dec 2021 - 28 Dec 202
Dec 2021 - 23 Dec 2021	PETDAG	EMPLOYEES PROVIDENT FUND BOARD ("EPF BOARD") [SSH]	146	112,955	11.37	28 Dec 2021 - 28 Dec 202
Dec 2021 - 28 Dec 2021	PETGAS	EMPLOYEES PROVIDENT FUND BOARD [SSH]	1,203	272,026	13.747	27 Dec 2021 - 27 Dec 202
Dec 2021 - 27 Dec 2021 Dec 2021 - 28 Dec 2021	PETGAS PETGAS	EMPLOYEES PROVIDENT FUND BOARD [SSH] KUMPULAN WANG PERSARAAN (DIPERBADANKAN) [SSH]	947 -100	270,822 207,714	13.687 10.497	27 Dec 2021 - 27 Dec 202 24 Dec 2021 - 24 Dec 202
l Dec 2021 - 24 Dec 2021	PETGAS	EMPLOYEES PROVIDENT FUND BOARD [SSH]	500	269,875	13.639	30 Dec 2021 - 30 Dec 202
Dec 2021 - 23 Dec 2021	PETGAS	EMPLOYEES PROVIDENT FUND BOARD [SSH] EMPLOYEES PROVIDENT FUND BOARD [SSH]	300 745	269,375 269,075	13.614 13.598	30 Dec 2021 - 30 Dec 202 30 Dec 2021 - 30 Dec 202
) Dec 2021 - 29 Dec 2021	PMETAL	TAN SRI DATO' KOON POH KEONG [DIR/CEO]	-1,158,114	3,122,963	38.668	30 Dec 2021 - 30 Dec 202
Dec 2021 - 29 Dec 2021 Dec 2021 - 29 Dec 2021	PMETAL PMETAL	PUAN SRI DATIN KHOO EE PHENG [SSH] TAN SRI DATO' KOON POH KEONG [SSH]	-1,926,097 -1,158,114	3,122,963 3,122,963	38.668 38.668	30 Dec 2021 - 30 Dec 202 30 Dec 2021 - 30 Dec 202
3 Dec 2021 - 29 Dec 2021	POHKONG	MADAM LIM MEE HWA [SSH]	1,000	24,875	6.062	28 Dec 2021 - 30 Dec 202
Dec 2021 - 28 Dec 2021	POHKONG	MR YEO SENG CHONG [SSH]	1,000	24,875	6.062	23 Dec 2021 - 23 Dec 202
		YEOMAN CAPITAL MANAGEMENT PTE LTD [SSH]	1,000 -0.1	20,625 179,256	5.026 12.601	28 Dec 2021 - 28 Dec 202 28 Dec 2021 - 28 Dec 202
	POHKONG PPB	EMPLOYEES PROVIDENT FUND BOARD [SSH]				30 Dec 2021 - 30 Dec 202
Dec 2021 - 24 Dec 2021 Dec 2021 - 23 Dec 2021	PPB PPB	EMPLOYEES PROVIDENT FUND BOARD [SSH]	-109	179,256	12.601	
Dec 2021 - 24 Dec 2021 Dec 2021 - 23 Dec 2021 Dec 2021 - 22 Dec 2021	PPB PPB PPB	EMPLOYEES PROVIDENT FUND BOARD [SSH] EMPLOYEES PROVIDENT FUND BOARD [SSH]	-56	179,365	12.608	23 Dec 2021 - 23 Dec 202 22 Dec 2021 - 22 Dec 202
Dec 2021 - 24 Dec 2021 Dec 2021 - 23 Dec 2021 Dec 2021 - 22 Dec 2021 Dec 2021 - 27 Dec 2021	PPB PPB	EMPLOYEES PROVIDENT FUND BOARD [SSH]				23 Dec 2021 - 23 Dec 202 22 Dec 2021 - 22 Dec 202 29 Dec 2021 - 30 Dec 202
E Dec 2021 - 24 Dec 2021 E Dec 2021 - 23 Dec 2021 E Dec 2021 - 22 Dec 2021 Dec 2021 - 27 Dec 2021 Dec 2021 - 27 Dec 2021 Dec 2021 - 27 Dec 2021 Dec 2021 - 22 Dec 2021	PPB PPB PRESTAR PRESTAR PUC	EMPLOYEES PROVIDENT FUND BOARD [SSH] EMPLOYEES PROVIDENT FUND BOARD [SSH] DATO'TOH YEW PENG [DIR/CEO] DATO'TOH YEW PENG [SSH] ENCIK WAN HAZREEK PUTRA HUSSAIN YUSUF [DIR/CEO]	-56 20 20 3,300	179,365 132,926 132,606 55,824	12.608 38.752 38.659 3.907	22 Dec 2021 - 22 Dec 202 29 Dec 2021 - 30 Dec 202 29 Dec 2021 - 30 Dec 202
Dec 2021 - 24 Dec 2021 Dec 2021 - 23 Dec 2021 Dec 2021 - 22 Dec 2021 Dec 2021 - 27 Dec 2021 Dec 2021 - 27 Dec 2021 Dec 2021 - 22 Dec 2021 Dec 2021 - 28 Dec 2021	PPB PPB PRESTAR PRESTAR	EMPLOYEES PROVIDENT FUND BOARD [SSH] EMPLOYEES PROVIDENT FUND BOARD [SSH] DATO' TOH YEW PENG [DIR/CEO] DATO' TOH YEW PENG [SSH]	-56 20 20	179,365 132,926 132,606	12.608 38.752 38.659	22 Dec 2021 - 22 Dec 202 29 Dec 2021 - 30 Dec 202
Dec 2021 - 24 Dec 2021 Dec 2021 - 23 Dec 2021 Dec 2021 - 22 Dec 2021 Dec 2021 - 27 Dec 2021 Dec 2021 - 27 Dec 2021 Dec 2021 - 27 Dec 2021 Dec 2021 - 28 Dec 2021 Dec 2021 - 28 Dec 2021 Dec 2021 - 27 Dec 2021	PPB PPB PPB PRESTAR PRESTAR PUC PWORTH RHBBANK RHBBANK	EMPLOYEES PROVIDENT FUND BOARD (SSH) EMPLOYEES PROVIDENT FUND BOARD (SSH) DATO' TOH YEW PENG (DIR/CEO) DATO' TOH YEW PENG (SSH) ENCIK WAN HAZREEK PUTRA HUSSAIN YUSUF (DIR/CEO) EXEMPT AN FOR KENANGA INVESTORS BERHAD (SSH) EMPLOYEES PROVIDENT FUND BOARD (SSH) EMPLOYEES PROVIDENT FUND BOARD (SSH)	-56 20 20 3,300 40,949 354 28	179,365 132,926 132,606 55,824 40,949 1,759,600 1,759,246	12.608 38.752 38.659 3.907 7.58 42.472 42.464	22 Dec 2021 - 22 Dec 202 29 Dec 2021 - 30 Dec 202 29 Dec 2021 - 30 Dec 202 27 Dec 2021 - 30 Dec 202 27 Dec 2021 - 28 Dec 202 28 Dec 2021 - 28 Dec 202
Dec 2021 - 24 Dec 2021 Dec 2021 - 23 Dec 2021 Dec 2021 - 22 Dec 2021 Dec 2021 - 27 Dec 2021 Dec 2021 - 27 Dec 2021 Dec 2021 - 28 Dec 2021 Dec 2021 - 28 Dec 2021 Dec 2021 - 28 Dec 2021 Dec 2021 - 27 Dec 2021 Dec 2021 - 27 Dec 2021 Dec 2021 - 27 Dec 2021	PPB PPB PRESTAR PRESTAR PUC PWORTH RHBBANK	EMPLOYEES PROVIDENT FUND BOARD (SSH) EMPLOYEES PROVIDENT FUND BOARD (SSH) DATO'TOH YEW PENG (DIR/CEO) DATO'TOH YEW PENG (SSH) ENCIK WAN HAZREEK PUTRA HUSSAIN YUSUF (DIR/CEO) EXEMPT AN FOR KENANGA INVESTORS BERHAD (SSH) EMPLOYEES PROVIDENT FUND BOARD (SSH)	-56 20 20 3,300 40,949 354	179,365 132,926 132,606 55,824 40,949 1,759,600	12.608 38.752 38.659 3.907 7.58 42.472	22 Dec 2021 - 22 Dec 202 29 Dec 2021 - 30 Dec 202 29 Dec 2021 - 30 Dec 202 27 Dec 2021 - 30 Dec 202 27 Dec 2021 - 28 Dec 202 27 Dec 2021 - 28 Dec 202
Dec 2021 - 24 Dec 2021 Dec 2021 - 23 Dec 2021 Dec 2021 - 22 Dec 2021 Dec 2021 - 27 Dec 2021 Dec 2021 - 27 Dec 2021 Dec 2021 - 28 Dec 2021 Dec 2021 - 28 Dec 2021 Dec 2021 - 27 Dec 2021 Dec 2021 - 27 Dec 2021 Dec 2021 - 27 Dec 2021 Dec 2021 - 20 Dec 2021 Dec 2021 - 30 Dec 2021	PPB PPB PRESTAR PRESTAR PUC PWORTH RHBBANK RHBBANK RHBBANK	EMPLOYEES PROVIDENT FUND BOARD (SSH) EMPLOYEES PROVIDENT FUND BOARD (SSH) DATO' TOH YEW PENG (DIR/CEO) DATO' TOH YEW PENG (SSH) ENCIK WAN HAZREEK PUTRA HUSSAIN YUSUF (DIR/CEO) EXEMPT AN FOR KENANGA INVESTORS BERHAD (SSH) EMPLOYEES PROVIDENT FUND BOARD (SSH) EMPLOYEES PROVIDENT FUND BOARD (SSH) EMPLOYEES PROVIDENT FUND BOARD (SSH)	-56 20 20 3,300 40,949 354 28	179,365 132,926 132,606 55,824 40,949 1,759,600 1,759,246 1,759,218	12.608 38.752 38.659 3.907 7.58 42.472 42.464 42.463	22 Dec 2021 - 22 Dec 202 29 Dec 2021 - 30 Dec 202 29 Dec 2021 - 30 Dec 202 27 Dec 2021 - 30 Dec 202 27 Dec 2021 - 28 Dec 202 28 Dec 2021 - 28 Dec 202 27 Dec 2021 - 27 Dec 202
Dec 2021 - 24 Dec 2021 Dec 2021 - 23 Dec 2021 Dec 2021 - 22 Dec 2021 Dec 2021 - 27 Dec 2021 Dec 2021 - 27 Dec 2021 Dec 2021 - 28 Dec 2021 Dec 2021 - 28 Dec 2021 Dec 2021 - 27 Dec 2021 Dec 2021 - 27 Dec 2021 Dec 2021 - 28 Dec 2021	PPB PPB PRESTAR PRESTAR PUC PWORTH RHBBANK RHBBANK RHBBANK SEACERA SEM SEM	EMPLOYEES PROVIDENT FUND BOARD (SSH) EMPLOYEES PROVIDENT FUND BOARD (SSH) DATO' TOH YEW PENG (DIR/CEO) DATO' TOH YEW PENG (SSH) ENCIK WAN HAZREEK PUTRA HUSSAIN YUSUF (DIR/CEO) EXEMPT AN FOR KENANGA INVESTORS BERHAD (SSH) EMPLOYEES PROVIDENT FUND BOARD (SSH) EMPLOYEES PROVIDENT FUND BOARD (SSH) EMPLOYEES PROVIDENT FUND BOARD (SSH) EMPLOYEES PROVIDENT FUND BOARD (SSH) MR NICHOLAS WONG YEW KHID (DIR/CEO) TAN SRI DATO' SERI VINCENT TAN CHEE YIOUN (SSH) TAN SRI DATO' SERI VINCENT TAN CHEE YIOUN (SSH)	-56 20 20 3,300 40,949 354 28 300 52 52 15	179,365 132,926 132,606 55,824 40,949 1,759,600 1,759,246 1,759,218 20,000 500,578 500,526	12.608 38.752 38.659 3.907 7.58 42.472 42.464 42.463 3.215 44.444 44.439	22 Dec 2021 - 22 Dec 202 29 Dec 2021 - 30 Dec 202 29 Dec 2021 - 30 Dec 202 27 Dec 2021 - 30 Dec 202 27 Dec 2021 - 28 Dec 202 28 Dec 2021 - 28 Dec 202 28 Dec 2021 - 27 Dec 202 28 Dec 2021 - 24 Dec 202 24 Dec 2021 - 27 Dec 202
Dec 2021 - 24 Dec 2021 Dec 2021 - 23 Dec 2021 Dec 2021 - 22 Dec 2021 Dec 2021 - 27 Dec 2021 Dec 2021 - 27 Dec 2021 Dec 2021 - 28 Dec 2021 Dec 2021 - 28 Dec 2021 Dec 2021 - 27 Dec 2021 Dec 2021 - 20 Dec 2021 Dec 2021 - 20 Dec 2021 Dec 2021 - 28 Dec 2021 Dec 2021 - 27 Dec 2021 Dec 2021 - 27 Dec 2021 Dec 2021 - 27 Dec 2021	PPB PPB PRESTAR PRESTAR PRESTAR PUC PWORTH RHBBANK RHBBANK SEACERA SEM	EMPLOYEES PROVIDENT FUND BOARD (SSH) EMPLOYEES PROVIDENT FUND BOARD (SSH) DATO' TOH YEW PENG (DIR/CEO) DATO' TOH YEW PENG (SSH) ENCIK WAN HAZREEK PUTRA HUSSAIN YUSUF (DIR/CEO) EXEMPT AN FOR KENANGA INVESTORS BERHAD (SSH) EMPLOYEES PROVIDENT FUND BOARD (SSH) EMPLOYEES PROVIDENT FUND BOARD (SSH) EMPLOYEES PROVIDENT FUND BOARD (SSH) MR NICHOLAS WONG YEW KHID (DIR/CEO) TAN SRI DATO' SERI VINCENT TAN CHEE YIOUN (SSH)	-56 20 20 3,300 40,949 354 28 300 52	179,365 132,926 132,606 55,824 40,949 1,759,600 1,759,246 1,759,218 20,000 500,578	12.608 38.752 38.659 3.907 7.58 42.472 42.464 42.463 3.215 44.444	22 Dec 2021 - 22 Dec 202 29 Dec 2021 - 30 Dec 202 29 Dec 2021 - 30 Dec 202 27 Dec 2021 - 30 Dec 202 27 Dec 2021 - 28 Dec 202 28 Dec 2021 - 28 Dec 202 28 Dec 2021 - 27 Dec 202 28 Dec 2021 - 28 Dec 202 24 Dec 2021 - 24 Dec 202
Dec 2021 - 24 Dec 2021 Dec 2021 - 23 Dec 2021 Dec 2021 - 22 Dec 2021 Dec 2021 - 27 Dec 2021 Dec 2021 - 27 Dec 2021 Dec 2021 - 28 Dec 2021 Dec 2021 - 28 Dec 2021 Dec 2021 - 27 Dec 2021 Dec 2021 - 27 Dec 2021 Dec 2021 - 22 Dec 2021 Dec 2021 - 23 Dec 2021 Dec 2021 - 24 Dec 2021 Dec 2021 - 27 Dec 2021 Dec 2021 - 27 Dec 2021 Dec 2021 - 24 Dec 2021	PPB PPB PPB PRESTAR PRESTAR PUC PWORTH RHBBANK RHBBANK RHBBANK SEACERA SEM SEM SIME SIME SIME	EMPLOYEES PROVIDENT FUND BOARD [SSH] EMPLOYEES PROVIDENT FUND BOARD [SSH] DATO' TOH YEW PENG [DIR/CEO] DATO' TOH YEW PENG [SSH] ENCIK WAN HAZREER PUTRA HUSSAIN YUSUF [DIR/CEO] EXEMPT AN FOR KENANGA INVESTORS BERHAD [SSH] EMPLOYEES PROVIDENT FUND BOARD [SSH] EMPLOYEES PROVIDENT FUND BOARD [SSH] EMPLOYEES PROVIDENT FUND BOARD [SSH] MR NICHOLAS WONG YEW KHID [DIR/CEO] TAN SRI DATO' SERI VINCENT TAN CHEE YIOUN [SSH] TAN SRI DATO' SERI VINCENT TAN CHEE YIOUN [SSH] EMPLOYEES PROVIDENT FUND BOARD [SSH]	-56 20 20 3,300 40,949 354 28 300 52 15 1,587 1,000 1,454	179,365 132,926 132,606 55,824 40,949 1,759,600 1,759,246 1,759,218 20,000 500,578 500,526 607,368 605,782 604,782	12.608 38.752 38.659 3.907 7.58 42.472 42.464 42.463 3.215 44.444 44.439 8.919 8.895 8.881	22 Dec 2021 - 22 Dec 202 29 Dec 2021 - 30 Dec 202 29 Dec 2021 - 30 Dec 202 27 Dec 2021 - 30 Dec 202 27 Dec 2021 - 28 Dec 202 28 Dec 2021 - 28 Dec 202 28 Dec 2021 - 27 Dec 202 28 Dec 2021 - 24 Dec 202 24 Dec 2021 - 27 Dec 202 23 Dec 2021 - 23 Dec 202 24 Dec 2021 - 24 Dec 202 24 Dec 2021 - 24 Dec 202 24 Dec 2021 - 24 Dec 202
Dec 2021 - 24 Dec 2021 Dec 2021 - 23 Dec 2021 Dec 2021 - 22 Dec 2021 Dec 2021 - 27 Dec 2021 Dec 2021 - 27 Dec 2021 Dec 2021 - 28 Dec 2021 Dec 2021 - 28 Dec 2021 Dec 2021 - 28 Dec 2021 Dec 2021 - 27 Dec 2021 Dec 2021 - 27 Dec 2021 Dec 2021 - 28 Dec 2021 Dec 2021 - 27 Dec 2021 Dec 2021 - 27 Dec 2021 Dec 2021 - 27 Dec 2021 Dec 2021 - 23 Dec 2021	PPB PPB PPB PRESTAR PRESTAR PUC PWORTH RHBBANK RHBBANK RHBBANK SEACERA SEM SEM SIME SIME	EMPLOYEES PROVIDENT FUND BOARD [SSH] EMPLOYEES PROVIDENT FUND BOARD [SSH] DATO' TOH YEW PENG [DIR/CEO] DATO' TOH YEW PENG [SSH] ENCIK WAN HAZREEK PUTRA HUSSAIN YUSUF [DIR/CEO] EXEMPT AN FOR KENANGA INVESTORS BERHAD [SSH] EMPLOYEES PROVIDENT FUND BOARD [SSH] EMPLOYEES PROVIDENT FUND BOARD [SSH] EMPLOYEES PROVIDENT FUND BOARD [SSH] MR NICHOLAS WONG YEW KHID [DIR/CEO] TAN SRI DATO' SERI VINCENT TAN CHEE YIOUN [SSH] TAN SRI DATO' SERI VINCENT TAN CHEE YIOUN [SSH] EMPLOYEES PROVIDENT FUND BOARD [SSH] EMPLOYEES PROVIDENT FUND BOARD [SSH]	-56 20 3,300 40,949 354 28 300 52 15 1,587 1,000	179,365 132,926 132,606 55,824 40,949 1,759,600 1,759,246 1,759,218 20,000 500,578 500,526 607,368 605,782	12.608 38.752 38.659 3.907 7.58 42.472 42.464 42.463 3.215 44.444 44.439 8.919 8.895	22 Dec 2021 - 22 Dec 202 29 Dec 2021 - 30 Dec 202 29 Dec 2021 - 30 Dec 202 27 Dec 2021 - 30 Dec 202 27 Dec 2021 - 28 Dec 202 28 Dec 2021 - 28 Dec 202 28 Dec 2021 - 27 Dec 202 24 Dec 2021 - 24 Dec 202 23 Dec 2021 - 23 Dec 202 24 Dec 2021 - 24 Dec 202 22 Dec 2021 - 22 Dec 202 23 Dec 2021 - 29 Dec 202
Dec 2021 - 24 Dec 2021 Dec 2021 - 23 Dec 2021 Dec 2021 - 27 Dec 2021 Dec 2021 - 27 Dec 2021 Dec 2021 - 27 Dec 2021 Dec 2021 - 28 Dec 2021 Dec 2021 - 28 Dec 2021 Dec 2021 - 28 Dec 2021 Dec 2021 - 20 Dec 2021 Dec 2021 - 20 Dec 2021 Dec 2021 - 28 Dec 2021	PPB PPB PPB PRESTAR PRESTAR PUC PWORTH RHBBANK RHBBANK RHBBANK SEACERA SEM SIME SIME SIME SIME SIME SIME SIMEPUT SIMEPOP	EMPLOYEES PROVIDENT FUND BOARD [SSH] EMPLOYEES PROVIDENT FUND BOARD [SSH] DATO' TOH YEW PENG [DIR/CEO] DATO' TOH YEW PENG [SSH] ENCIK WAN HAZREEK PUTRA HUSSAIN YUSUF [DIR/CEO] EXEMPT AN FOR KENANGA INVESTORS BERHAD [SSH] EMPLOYEES PROVIDENT FUND BOARD [SSH] EMPLOYEES PROVIDENT FUND BOARD [SSH] EMPLOYEES PROVIDENT FUND BOARD [SSH] MR NICHOLAS WONG YEW KHID [DIR/CEO] TAN SRI DATO' SERI VINCENT TAN CHEE YIOUN [SSH] EMPLOYEES PROVIDENT FUND BOARD [SSH]	-56 20 3,300 40,949 354 28 300 52 15 1,587 1,587 1,000 1,454 6,000 -61 -3	179,365 132,926 132,606 55,824 40,949 1,759,600 1,759,218 20,000 500,578 500,526 607,368 605,782 604,782 603,327 1,111,472 617,193	12.608 38.752 38.659 3.907 7.58 42.472 42.464 42.463 3.215 44.444 8.919 8.895 8.881 8.895 16.072 9.076	22 Dec 2021 - 22 Dec 202 29 Dec 2021 - 30 Dec 202 29 Dec 2021 - 30 Dec 202 27 Dec 2021 - 30 Dec 202 27 Dec 2021 - 28 Dec 202 28 Dec 2021 - 28 Dec 202 28 Dec 2021 - 27 Dec 202 28 Dec 2021 - 24 Dec 202 24 Dec 2021 - 27 Dec 202 23 Dec 2021 - 23 Dec 202 24 Dec 2021 - 24 Dec 202 24 Dec 2021 - 24 Dec 202 24 Dec 2021 - 24 Dec 202
Dec 2021 - 24 Dec 2021 Dec 2021 - 23 Dec 2021 Dec 2021 - 27 Dec 2021 Dec 2021 - 27 Dec 2021 Dec 2021 - 27 Dec 2021 Dec 2021 - 28 Dec 2021 Dec 2021 - 28 Dec 2021 Dec 2021 - 27 Dec 2021 Dec 2021 - 27 Dec 2021 Dec 2021 - 28 Dec 2021 Dec 2021 - 27 Dec 2021 Dec 2021 - 27 Dec 2021 Dec 2021 - 28 Dec 2021 Dec 2021 - 27 Dec 2021 Dec 2021 - 27 Dec 2021	PPB PPB PPB PRESTAR PRESTAR PUC PWORTH RHBBANK RHBBANK RHBBANK SEACERA SEM SIME SIME SIME SIME SIME SIME SIME	EMPLOYEES PROVIDENT FUND BOARD [SSH] EMPLOYEES PROVIDENT FUND BOARD [SSH] DATO' TOH YEW PENG [DIR/CEO] DATO' TOH YEW PENG [SSH] ENCIK WAN HAZREEK PUTRA HUSSAIN YUSUF [DIR/CEO] EXEMPT AN FOR KENANGA INVESTORS BERHAD [SSH] EMPLOYEES PROVIDENT FUND BOARD [SSH] EMPLOYEES PROVIDENT FUND BOARD [SSH] EMPLOYEES PROVIDENT FUND BOARD [SSH] MR NICHOLAS WONG YEW KHID [DIR/CEO] TAN SRI DATO' SERI VINCENT TAN CHEE YIOUN [SSH] EMPLOYEES PROVIDENT FUND BOARD [SSH] EMPLOYEES PROVIDENT FUN	-56 20 20 3,300 40,949 354 28 300 52 15 1,587 1,587 1,000 1,454 6,000 -61 -3 60,675	179,365 132,926 132,606 55,824 40,949 1,759,600 1,759,246 1,759,218 20,000 500,578 500,528 607,368 605,782 605,782 605,782 603,327 1,111,472 617,193 60,675	12.608 38.752 38.659 3.907 7.58 42.472 42.464 42.463 3.215 44.444 44.439 8.895 8.891 8.895 8.881 8.859 16.072 9.076 8.621	22 Dec 2021 - 22 Dec 202 29 Dec 2021 - 30 Dec 202 29 Dec 2021 - 30 Dec 202 27 Dec 2021 - 30 Dec 202 27 Dec 2021 - 28 Dec 202 28 Dec 2021 - 28 Dec 202 28 Dec 2021 - 27 Dec 202 24 Dec 2021 - 24 Dec 202 23 Dec 2021 - 23 Dec 202 24 Dec 2021 - 24 Dec 202 22 Dec 2021 - 29 Dec 202 29 Dec 2021 - 29 Dec 202 28 Dec 2021 - 28 Dec 202 29 Dec 2021 - 28 Dec 202 28 Dec 2021 - 28 Dec 202
Dec 2021 - 24 Dec 2021 Dec 2021 - 23 Dec 2021 Dec 2021 - 27 Dec 2021 Dec 2021 - 27 Dec 2021 Dec 2021 - 27 Dec 2021 Dec 2021 - 28 Dec 2021 Dec 2021 - 28 Dec 2021 Dec 2021 - 27 Dec 2021 Dec 2021 - 20 Dec 2021 Dec 2021 - 20 Dec 2021 Dec 2021 - 28 Dec 2021 Dec 2021 - 24 Dec 2021 Dec 2021 - 23 Dec 2021 Dec 2021 - 22 Dec 2021	PPB PPB PPB PRESTAR PRESTAR PUC PWORTH RHBBANK RHBBANK RHBBANK SEACERA SEM SIME SIME SIME SIME SIME SIME SIMEPUT SIMEPOP	EMPLOYEES PROVIDENT FUND BOARD [SSH] EMPLOYEES PROVIDENT FUND BOARD [SSH] DATO' TOH YEW PENG [DIR/CEO] DATO' TOH YEW PENG [SSH] ENCIK WAN HAZREEK PUTRA HUSSAIN YUSUF [DIR/CEO] EXEMPT AN FOR KENANGA INVESTORS BERHAD [SSH] EMPLOYEES PROVIDENT FUND BOARD [SSH] EMPLOYEES PROVIDENT FUND BOARD [SSH] EMPLOYEES PROVIDENT FUND BOARD [SSH] MR NICHOLAS WONG YEW KHID [DIR/CEO] TAN SRI DATO' SERI VINCENT TAN CHEE YIOUN [SSH] EMPLOYEES PROVIDENT FUND BOARD [SSH]	-56 20 3,300 40,949 354 28 300 52 15 1,587 1,587 1,000 1,454 6,000 -61 -3	179,365 132,926 132,606 55,824 40,949 1,759,600 1,759,218 20,000 500,578 500,526 607,368 605,782 604,782 603,327 1,111,472 617,193	12.608 38.752 38.659 3.907 7.58 42.472 42.464 42.463 3.215 44.444 8.919 8.895 8.881 8.895 16.072 9.076	22 Dec 2021 - 22 Dec 202 29 Dec 2021 - 30 Dec 202 27 Dec 2021 - 30 Dec 202 27 Dec 2021 - 30 Dec 202 28 Dec 2021 - 28 Dec 202 24 Dec 2021 - 27 Dec 202 23 Dec 2021 - 23 Dec 202 24 Dec 2021 - 24 Dec 202 29 Dec 2021 - 29 Dec 202 29 Dec 2021 - 29 Dec 202 27 Dec 2021 - 29 Dec 202 27 Dec 2021 - 29 Dec 202 29 Dec 2021 - 20 Dec 202 27 Dec 2021 - 27 Dec 202
Dec 2021 - 24 Dec 2021 Dec 2021 - 23 Dec 2021 Dec 2021 - 27 Dec 2021 Dec 2021 - 27 Dec 2021 Dec 2021 - 27 Dec 2021 Dec 2021 - 28 Dec 2021 Dec 2021 - 28 Dec 2021 Dec 2021 - 20 Dec 2021 Dec 2021 - 20 Dec 2021 Dec 2021 - 20 Dec 2021 Dec 2021 - 24 Dec 2021 Dec 2021 - 22 Dec 2021 Dec 2021 - 27 Dec 2021	PPB PPB PPB PRESTAR PRESTAR PUC PWORTH RHBBANK RHBBANK RHBBANK SEACERA SEM SIME SIME SIME SIME SIME SIME SIME	EMPLOYEES PROVIDENT FUND BOARD (SSH) EMPLOYEES PROVIDENT FUND BOARD (SSH) DATO' TOH YEW PENG (DIR/CEO) DATO' TOH YEW PENG (SSH) ENCIK WAN HAZREEK PUTRA HUSSAIN YUSUF (DIR/CEO) EXEMPT AN FOR KENANGA INVESTORS BERHAD (SSH) EMPLOYEES PROVIDENT FUND BOARD (SSH) EMPLOYEES PROVIDENT FUND BOARD (SSH) EMPLOYEES PROVIDENT FUND BOARD (SSH) EMPLOYEES PROVIDENT FUND BOARD (SSH) TAN SRI DATO' SERI VINCENT TAN CHEE YIOUN (SSH) TAN SRI DATO' SERI VINCENT TAN CHEE YIOUN (SSH) EMPLOYEES PROVIDENT FUND BOARD (SSH)	-56 20 20 3,300 40,949 354 28 300 52 52 15 1,587 1,587 1,587 1,587 1,587 4,500 -61 -3 60,675 28,500 501 20	179,365 132,926 132,606 55,824 40,949 1,759,600 1,759,246 1,759,218 20,000 500,578 500,526 607,368 605,782 604,782 604,782 604,782 604,782 617,193 60,675 28,500 229,271 228,770	12.608 38.752 38.659 3.907 7.58 42.472 42.464 42.463 3.215 44.444 44.439 8.819 8.895 16.072 9.076 8.621 5.051 5.636 5.624	22 Dec 2021 - 22 Dec 202 29 Dec 2021 - 30 Dec 202 29 Dec 2021 - 30 Dec 202 27 Dec 2021 - 30 Dec 202 27 Dec 2021 - 28 Dec 202 28 Dec 2021 - 28 Dec 202 28 Dec 2021 - 28 Dec 202 24 Dec 2021 - 27 Dec 202 23 Dec 2021 - 23 Dec 202 24 Dec 2021 - 23 Dec 202 24 Dec 2021 - 24 Dec 202 29 Dec 2021 - 29 Dec 202 29 Dec 2021 - 29 Dec 202 27 Dec 2021 - 29 Dec 202 29 Dec 2021 - 29 Dec 202 27 Dec 2021 - 27 Dec 202 29 Dec 2021 - 27 Dec 202 29 Dec 2021 - 27 Dec 202 27 Dec 2021 - 27 Dec 202 27 Dec 2021 - 27 Dec 202
Dec 2021 - 24 Dec 2021 Dec 2021 - 23 Dec 2021 Dec 2021 - 27 Dec 2021 Dec 2021 - 27 Dec 2021 Dec 2021 - 27 Dec 2021 Dec 2021 - 28 Dec 2021 Dec 2021 - 28 Dec 2021 Dec 2021 - 28 Dec 2021 Dec 2021 - 27 Dec 2021 Dec 2021 - 27 Dec 2021 Dec 2021 - 28 Dec 2021 Dec 2021 - 29 Dec 2021 Dec 2021 - 29 Dec 2021 Dec 2021 - 27 Dec 2021 Dec 20	PPB PPB PPB PRESTAR PRESTAR PUC PWORTH RHBBANK RHBBANK RHBBANK SEACERA SEM SEM SIME SIME SIME SIME SIME SIME S	EMPLOYEES PROVIDENT FUND BOARD (SSH) EMPLOYEES PROVIDENT FUND BOARD (SSH) DATO' TOH YEW PENG (DIR/CEO) DATO' TOH YEW PENG (SSH) ENCIK WAN HAZREEK PUTRA HUSSAIN YUSUF (DIR/CEO) EXEMPT AN FOR KENANGA INVESTORS BERHAD (SSH) EMPLOYEES PROVIDENT FUND BOARD (SSH) EMPLOYEES PROVIDENT FUND BOARD (SSH) EMPLOYEES PROVIDENT FUND BOARD (SSH) EMPLOYEES PROVIDENT FUND BOARD (SSH) TAN SRI DATO' SERI VINCENT TAN CHEE YIOUN (SSH) EMPLOYEES PROVIDENT FUND BOARD (SSH) EMPLOYEES PROVIDENT FU	-56 20 20 3,300 40,949 354 28 300 52 15 1,587 1,587 1,587 1,000 -61 1,454 6,000 -61 -3 60,675 28,500 501	179,365 132,926 132,606 55,824 40,949 1,759,600 1,759,246 1,759,218 20,000 500,578 500,528 607,368 605,782 603,327 1,111,472 617,193 60,675 28,500 229,271	12.608 38.752 38.659 3.907 7.58 42.472 42.464 42.463 3.215 44.444 44.439 8.819 8.895 8.881 8.881 8.889 16.072 9.076 8.621 5.051 5.636	22 Dec 2021 - 22 Dec 202 29 Dec 2021 - 30 Dec 202 29 Dec 2021 - 30 Dec 202 27 Dec 2021 - 28 Dec 202 27 Dec 2021 - 28 Dec 202 28 Dec 2021 - 28 Dec 202 28 Dec 2021 - 28 Dec 202 24 Dec 2021 - 24 Dec 202 23 Dec 2021 - 24 Dec 202 24 Dec 2021 - 24 Dec 202 24 Dec 2021 - 29 Dec 202 29 Dec 2021 - 29 Dec 202 29 Dec 2021 - 28 Dec 202 27 Dec 2021 - 28 Dec 202 29 Dec 2021 - 28 Dec 202 27 Dec 2021 - 28 Dec 202 27 Dec 2021 - 27 Dec 202 28 Dec 2021 - 28 Dec 202 27 Dec 2021 - 27 Dec 202 27 Dec 2021 - 27 Dec 202 28 Dec 2021 - 28 Dec 202 27 Dec 2021 - 27 Dec 202 28 Dec 2021 - 28 Dec 202 27 Dec 2021 - 27 Dec 202 28 Dec 2021 - 28 Dec 202 27 Dec 2021 - 27 Dec 202 28 Dec 2021 - 28 Dec 202 27 Dec 2021 - 27 Dec 202 28 Dec 2021 - 27 Dec 202 28 Dec 2021 - 24 Dec 202 27 Dec 2021 - 27 Dec 202 27 Dec 2021 - 27 Dec 202 27 Dec 2021 - 27 Dec 202 28 Dec 2021 - 24 Dec 202
ab Dec 2021 - 24 Dec 2021 bb Dec 2021 - 23 Dec 2021 c 2021 - 27 Dec 2021 c Dec 2021 - 27 Dec 2021 c Dec 2021 - 27 Dec 2021 c Dec 2021 - 28 Dec 2021 c Dec 2021 - 28 Dec 2021 c Dec 2021 - 28 Dec 2021 c Dec 2021 - 27 Dec 2021 c Dec 2021 - 28 Dec 2021 c Dec 2021 - 27 Dec 2021 d Dec 2021 - 28 Dec 2021 c Dec 2021 - 27 Dec 2021 d Dec 2021 - 28 Dec 2021 c Dec 2021 - 27 Dec 2021 d Dec 2021 - 27 Dec 2021 c Dec 2021 - 28 Dec 2021 c Dec 2021 - 27 Dec 2021 c Dec 2021 - 28 Dec 2021 c Dec 2021 - 27 Dec 2021 c Dec 2021 -	PPB PPB PPB PRESTAR PCC PWORTH RHBBANK RHBBANK SEACERA SEM SIME SIME SIME SIME SIME SIME SIME	EMPLOYEES PROVIDENT FUND BOARD [SSH] EMPLOYEES PROVIDENT FUND BOARD [SSH] DATO' TOH YEW PENG [DIR/CEO] DATO' TOH YEW PENG [SSH] ENCIK WAN HAZREEK PUTRA HUSSAIN YUSUF [DIR/CEO] EXEMPT AN FOR KENANGA INVESTORS BERHAD [SSH] EMPLOYEES PROVIDENT FUND BOARD [SSH] EMPLOYEES PROVIDENT FUND BOARD [SSH] EMPLOYEES PROVIDENT FUND BOARD [SSH] MR NICHOLAS WONG YEW KHID [DIR/CEO] TAN SRI DATO' SERI VINCENT TAN CHEE YIOUN [SSH] TAN SRI DATO' SERI VINCENT TAN CHEE YIOUN [SSH] EMPLOYEES PROVIDENT FUND BOARD [SSH]	-56 20 3,300 40,949 354 28 300 52 1,587 1,587 1,587 1,587 1,000 -61 -3 60,675 28,500 501 20 55 155 155	179,365 132,926 132,606 55,824 40,949 1,759,600 1,759,248 20,000 500,578 500,578 500,578 607,368 605,782 604,782 604,782 603,327 1,111,472 617,193 60,675 28,500 228,270 228,750 228,750 228,555	12.608 38.752 38.659 3.907 7.58 42.472 42.464 42.463 3.215 44.444 44.439 8.919 8.895 8.881 8.895 16.072 9.076 8.621 5.051 5.636 5.623 5.623	22 Dec 2021 - 22 Dec 202 29 Dec 2021 - 30 Dec 202 29 Dec 2021 - 30 Dec 202 27 Dec 2021 - 28 Dec 202 27 Dec 2021 - 28 Dec 202 28 Dec 2021 - 28 Dec 202 28 Dec 2021 - 28 Dec 202 24 Dec 2021 - 24 Dec 202 23 Dec 2021 - 24 Dec 202 23 Dec 2021 - 24 Dec 202 24 Dec 2021 - 24 Dec 202 29 Dec 2021 - 28 Dec 202 29 Dec 2021 - 28 Dec 202 27 Dec 2021 - 28 Dec 202 27 Dec 2021 - 28 Dec 202 28 Dec 2021 - 28 Dec 202 27 Dec 2021 - 28 Dec 202 27 Dec 2021 - 27 Dec 202 28 Dec 2021 - 27 Dec 202 27 Dec 2021 - 27 Dec 202 27 Dec 2021 - 27 Dec 202 28 Dec 2021 - 28 Dec 202 27 Dec 2021 - 27 Dec 202 28 Dec 2021 - 27 Dec 202 27 Dec 2021 - 27 Dec 202 28 Dec 2021 - 27 Dec 202 29 Dec 2021 - 27 Dec 202 20 Dec 2021 - 27 Dec 202 Dec 2
A Dec 2021 - 24 Dec 2021 B Dec 2021 - 23 Dec 2021 C Dec 2021 - 27 Dec 2021 T Dec 2021 - 27 Dec 2021 T Dec 2021 - 27 Dec 2021 T Dec 2021 - 27 Dec 2021 D Dec 2021 - 28 Dec 2021 B Dec 2021 - 28 Dec 2021 D Dec 2021 - 27 Dec 2021 D Dec 2021 - 27 Dec 2021 D Dec 2021 - 27 Dec 2021 D Dec 2021 - 28 Dec 2021 D Dec 2021 - 29 Dec 2021 D Dec 2021 - 20 Dec 2021 D Dec 2021 - 20 Dec 2021 D Dec 2021 - 20 Dec 2021 D Dec 2021 - 27 Dec 2021 D Dec 2021	PPB PPB PPB PRESTAR PUC PWORTH RHBBANK RHBBANK SEACERA SEM SEM SIME SIME SIME SIME SIME SIME S	EMPLOYEES PROVIDENT FUND BOARD [SSH] EMPLOYEES PROVIDENT FUND BOARD [SSH] DATO' TOH YEW PENG [DIR/CEO] DATO' TOH YEW PENG [SSH] ENCIK WAN HAZREEK PUTRA HUSSAIN YUSUF [DIR/CEO] EXEMPT AN FOR KENANGA INVESTORS BERHAD [SSH] EMPLOYEES PROVIDENT FUND BOARD [S	-56 20 20 3,300 40,949 354 28 300 52 15 52 15 52 15 1,587 1,000 -61 -3 60,675 28,500 501 20 501 20 501 20 55 443 40 37	179,365 132,926 132,606 55,824 40,949 1,759,600 1,759,248 20,000 500,578 500,578 500,578 605,782 604,782 604,782 604,782 603,327 1,111,472 617,193 60,675 228,500 228,770 228,750 228,750 228,555 228,151 148,096	12.608 38.752 38.659 3.907 7.58 42.472 42.464 42.463 3.215 44.444 44.439 8.895 8.895 8.881 8.895 16.072 9.076 8.621 5.051 5.654 5.652 5.652 5.652 5.652 5.652 5.652 5.652	22 Dec 2021 - 22 Dec 202 29 Dec 2021 - 30 Dec 202 29 Dec 2021 - 30 Dec 202 27 Dec 2021 - 28 Dec 202 27 Dec 2021 - 28 Dec 202 28 Dec 2021 - 28 Dec 202 28 Dec 2021 - 28 Dec 202 24 Dec 2021 - 24 Dec 202 23 Dec 2021 - 24 Dec 202 24 Dec 2021 - 24 Dec 202 24 Dec 2021 - 29 Dec 202 29 Dec 2021 - 29 Dec 202 29 Dec 2021 - 28 Dec 202 27 Dec 2021 - 28 Dec 202 29 Dec 2021 - 28 Dec 202 27 Dec 2021 - 28 Dec 202 27 Dec 2021 - 27 Dec 202 28 Dec 2021 - 28 Dec 202 27 Dec 2021 - 27 Dec 202 27 Dec 2021 - 27 Dec 202 28 Dec 2021 - 28 Dec 202 27 Dec 2021 - 27 Dec 202 28 Dec 2021 - 28 Dec 202 27 Dec 2021 - 27 Dec 202 28 Dec 2021 - 28 Dec 202 27 Dec 2021 - 27 Dec 202 28 Dec 2021 - 28 Dec 202 27 Dec 2021 - 27 Dec 202 28 Dec 2021 - 27 Dec 202 28 Dec 2021 - 24 Dec 202 27 Dec 2021 - 27 Dec 202 27 Dec 2021 - 27 Dec 202 27 Dec 2021 - 27 Dec 202 28 Dec 2021 - 24 Dec 202
4 Dec 2021 - 24 Dec 2021 3 Dec 2021 - 23 Dec 2021 2 Dec 2021 - 27 Dec 2021 7 Dec 2021 - 27 Dec 2021 7 Dec 2021 - 27 Dec 2021 7 Dec 2021 - 28 Dec 2021 8 Dec 2021 - 28 Dec 2021 9 Dec 2021 - 28 Dec 2021 9 Dec 2021 - 22 Dec 2021 9 Dec 2021 - 22 Dec 2021 9 Dec 2021 - 22 Dec 2021 9 Dec 2021 - 20 Dec 2021 9 Dec 2021 - 20 Dec 2021 9 Dec 2021 - 28 Dec 2021 9 Dec 2021 - 29 Dec 2021 9 Dec 2021 - 24 Dec 2021 9 Dec 2021	PPB PPB PPB PRESTAR PCC PWORTH RHBBANK RHBBANK SEACERA SEM SIME SIME SIME SIME SIME SIME SIME	EMPLOYEES PROVIDENT FUND BOARD [SSH] EMPLOYEES PROVIDENT FUND BOARD [SSH] DATO' TOH YEW PENG [DIR/CEO] DATO' TOH YEW PENG [SSH] ENCIK WAN HAZREEK PUTRA HUSSAIN YUSUF [DIR/CEO] EXEMPT AN FOR KENANGA INVESTORS BERHAD [SSH] EMPLOYEES PROVIDENT FUND BOARD [SSH] EMPLOYEES PROVIDENT FUND BOARD [SSH] EMPLOYEES PROVIDENT FUND BOARD [SSH] MR NICHOLAS WONG YEW KHID [DIR/CEO] TAN SRI DATO' SERI VINCENT TAN CHEE YIOUN [SSH] TAN SRI DATO' SERI VINCENT TAN CHEE YIOUN [SSH] EMPLOYEES PROVIDENT FUND BOARD [SSH]	-56 20 3,300 40,949 354 28 300 52 1,587 1,587 1,587 1,587 1,000 -61 -3 60,675 28,500 501 20 55 155 155	179,365 132,926 132,606 55,824 40,949 1,759,600 1,759,248 20,000 500,578 500,578 500,578 607,368 605,782 604,782 604,782 603,327 1,111,472 617,193 60,675 28,500 228,270 228,750 228,750 228,555	12.608 38.752 38.659 3.907 7.58 42.472 42.464 42.463 3.215 44.444 44.439 8.919 8.895 8.881 8.895 16.072 9.076 8.621 5.051 5.636 5.623 5.623	22 Dec 2021 - 22 Dec 202 29 Dec 2021 - 30 Dec 202 27 Dec 2021 - 30 Dec 202 27 Dec 2021 - 28 Dec 202 28 Dec 2021 - 28 Dec 202 28 Dec 2021 - 28 Dec 202 28 Dec 2021 - 28 Dec 202 24 Dec 2021 - 24 Dec 202 23 Dec 2021 - 24 Dec 202 24 Dec 2021 - 24 Dec 202 24 Dec 2021 - 24 Dec 202 25 Dec 2021 - 29 Dec 202 26 Dec 2021 - 29 Dec 202 27 Dec 2021 - 29 Dec 202 27 Dec 2021 - 29 Dec 202 27 Dec 2021 - 27 Dec 202 24 Dec 2021 - 27 Dec 202 25 Dec 2021 - 27 Dec 202 26 Dec 2021 - 27 Dec 202 27 Dec 2021 - 27 Dec 202 28 Dec 2021 - 27 Dec 202 29 Dec 2021 - 27 Dec 202 20 Dec 2021 - 27 Dec 202 20 Dec 2021 - 27 Dec 202 22 Dec 2021 - 27 Dec 202 23 Dec 2021 - 27 Dec 202 23 Dec 2021 - 27 Dec 202 23 Dec 2021 - 27 Dec 202 24 Dec 2021 - 27 Dec 202 27 Dec 2021 - 27 Dec 202 28 Dec 2021 - 28 Dec 202 29 Dec 2021 - 27 Dec 202 20 Dec 2021 - 27 D
8 Dec 2021 - 28 Dec 2021 4 Dec 2021 - 24 Dec 2021 3 Dec 2021 - 23 Dec 2021 7 Dec 2021 - 27 Dec 2021 7 Dec 2021 - 27 Dec 2021 7 Dec 2021 - 27 Dec 2021 8 Dec 2021 - 28 Dec 2021 9 Dec 2021 - 28 Dec 2021 9 Dec 2021 - 28 Dec 2021 10 Dec 2021 - 29 Dec 2021 10 Dec 2021 - 27 Dec 2021 10 Dec 2021 - 20 Dec 2021 - 20 Dec 2021 10 Dec 2021 - 20 Dec 2021 - 20 Dec 2021 10 Dec 2021 - 20 Dec 2021 - 20 Dec 2021 10 Dec 2021 - 20 Dec 2021 - 20 Dec 2021 10 Dec 2021 - 20 Dec 2021 - 20 Dec 2021 10 Dec 2021 - 20 Dec 2021 - 20 Dec 2021 10 Dec 2021 - 20 Dec 2021 - 20 Dec 2021 10 Dec 2021 - 20 Dec 2021 - 20 Dec 2021 10 Dec 2021 - 20 Dec 2021 - 20 Dec 2021 10 Dec 2021 - 20 Dec 2021 - 20 Dec 2021 10 Dec 2021 - 20 Dec 2021 - 20 Dec 2021 10 Dec 2021 - 20 Dec 2021 - 20 Dec 2021 - 20 Dec 2021 10 Dec 2021 - 20 Dec 2021 -	PPB PPB PPB PRESTAR PUC PWORTH RHBBANK RHBBANK SEACERA SEM SEM SIME SIME SIME SIME SIME SIME S	EMPLOYEES PROVIDENT FUND BOARD [SSH] EMPLOYEES PROVIDENT FUND BOARD [SSH] DATO'TOH YEW PENG [DIR/CEO] DATO'TOH YEW PENG [SSH] ENCIK WAN HAZREEK PUTRA HUSSAIN YUSUF [DIR/CEO] EXEMPT AN FOR KENANGA INVESTORS BERHAD [SSH] EMPLOYEES PROVIDENT FUND BOARD	-56 20 20 3,300 40,949 354 28 300 52 15 52 15 1,587 1,000 1,454 6,000 -61 -3 60,675 28,500 501 20 155 20 155 20 155 20 352 20 352	179,365 132,926 132,606 55,824 40,949 1,759,600 1,759,218 20,000 500,578 607,368 605,782 604,782 604,782 603,327 1,111,472 617,193 60,675 228,500 229,271 228,750 228,750 228,555 228,151 148,096	12.608 38.752 38.659 3.907 7.58 42.472 42.463 3.215 44.444 44.439 8.919 8.895 8.895 16.072 9.076 8.621 5.051 5.636 5.624 5.623 5.624 5.623 18.968 18.968	22 Dec 2021 - 22 Dec 202 29 Dec 2021 - 30 Dec 202 27 Dec 2021 - 30 Dec 202 27 Dec 2021 - 28 Dec 202 28 Dec 2021 - 28 Dec 202 28 Dec 2021 - 28 Dec 202 28 Dec 2021 - 28 Dec 202 24 Dec 2021 - 24 Dec 202 24 Dec 2021 - 24 Dec 202 24 Dec 2021 - 24 Dec 202 29 Dec 2021 - 29 Dec 202 29 Dec 2021 - 29 Dec 202 27 Dec 2021 - 27 Dec 202 28 Dec 2021 - 27 Dec 202 29 Dec 2021 - 27 Dec 202 27 Dec 2021 - 27 Dec 202 28 Dec 2021 - 27 Dec 202 27 Dec 2021 - 27 Dec 202 28 Dec 2021 - 27 Dec 202 27 Dec 2021 - 27 Dec 202 27 Dec 2021 - 27 Dec 202 23 Dec 2021 - 28 Dec 202 24 Dec 2021 - 28 Dec 202 23 Dec 2021 - 28 Dec 202 24 Dec 2021 - 28 Dec 202 23 Dec 2021 - 28 Dec 202 24 Dec 2021 - 28 Dec 202 24 Dec 2021 - 28 Dec 202 24 Dec 2021 - 28 Dec 202 25 Dec 2021 - 28 Dec 202 26 Dec 2021 - 28 Dec 202 27 Dec 2021 - 28 Dec 202 28 Dec 2021 - 28 D

lotice Period is 26 De	Rought				
ffective Change Date	Stock Name	Buyer/ Seller Name [Classification]	Bought / (Sold) ['000]	No. of Sha Trade	
7 Dec 2021 - 27 Dec 2021	SUNREIT	EMPLOYEES PROVIDENT FUND BOARD [SSH]	Total	Total 530,734	% Helc
4 Dec 2021 - 27 Dec 2021 4 Dec 2021 - 24 Dec 2021	SUNREIT	EMPLOYEES PROVIDENT FUND BOARD [55H]	23	530,334	15.49
3 Dec 2021 - 23 Dec 2021 2 Dec 2021 - 22 Dec 2021	SUNREIT	EMPLOYEES PROVIDENT FUND BOARD [SSH] EMPLOYEES PROVIDENT FUND BOARD [SSH]	146 248	530,311 530,165	15.48 15.48
7 Dec 2021 - 27 Dec 2021	SUNWAY	EMPLOYEES PROVIDENT FUND BOARD [SSH]	807	421,042	8.61
4 Dec 2021 - 24 Dec 2021 3 Dec 2021 - 23 Dec 2021	SUNWAY SUNWAY	EMPLOYEES PROVIDENT FUND BOARD [SSH] EMPLOYEES PROVIDENT FUND BOARD [SSH]	139 9	420,210 420,071	8.59 8.59
2 Dec 2021 - 24 Dec 2021	SUNWAY	TAN SRI DATO' SERI DR JEFFREY CHEAH FOOK LING AO [SSH]	10,000	3,099,209	63.39
2 Dec 2021 - 24 Dec 2021	SUNWAY SUNWAY	PUAN SRI DATIN SERI (DR) SUSAN CHEAH SEOK CHENG [SSH]	10,000	3,099,209	63.39 63.39
2 Dec 2021 - 24 Dec 2021 2 Dec 2021 - 24 Dec 2021	SUNWAY	TAN SRI DATO' SERI DR JEFFREY CHEAH FOOK LING AO [DIR/CEO] MADAM SARENA CHEAH YEAN TIH [SSH]	10,000	3,099,209 3,095,017	63.31
2 Dec 2021 - 24 Dec 2021	SUNWAY	MADAM SARENA CHEAH YEAN TIH [DIR/CEO]	10,000	3,095,017	63.31
2 Dec 2021 - 24 Dec 2021 2 Dec 2021 - 24 Dec 2021	SUNWAY	MR EVAN CHEAH YEAN SHIN [SSH] MR ADRIAN CHEAH YEAN SUN [SSH]	10,000	3,093,961 3,089,766	63.29 63.2
2 Dec 2021 - 22 Dec 2021	SUNWAY	EMPLOYEES PROVIDENT FUND BOARD [SSH]	24	420,061	8.59
1 Dec 2021 - 21 Dec 2021 1 Dec 2021 - 21 Dec 2021	SWIFT	KUMPULAN WANG PERSARAAN (DIPERBADANKAN) [SSH] BLUEFIN BIDCO LTD. [SSH]	-18,500 -18,500	81,183 69,277	9.124 7.786
8 Dec 2021 - 28 Dec 2021	TAANN	DATO WONG KUO HEA [DIR/CEO]	25	154,929	35.173
8 Dec 2021 - 28 Dec 2021 7 Dec 2021 - 27 Dec 2021	TAANN TAANN	DATO WONG KUO HEA [SSH] DATO WONG KUO HEA [DIR/CEO]	25 18	149,819 154,904	34.013 35.168
7 Dec 2021 - 27 Dec 2021	TAANN	DATO WONG KUO HEA [SSH]	18	149,794	34.008
4 Dec 2021 - 24 Dec 2021 4 Dec 2021 - 24 Dec 2021	TAANN TAANN	DATO WONG KUO HEA [DIR/CEO] DATO WONG KUO HEA [SSH]	14 14	154,886 149,776	35.164 34.004
3 Dec 2021 - 23 Dec 2021	TAANN	DATO WONG KUO HEA [DIR/CEO]	13	154,872	35.16
3 Dec 2021 - 23 Dec 2021	TAANN	DATO WONG KUO HEA [SSH]	13	149,762	34
2 Dec 2021 - 22 Dec 2021 2 Dec 2021 - 22 Dec 2021	TAANN TAANN	DATO WONG KUO HEA [DIR/CEO] DATO WONG KUO HEA [SSH]	17 17	154,859 149,749	35.157 33.997
1 Dec 2021 - 21 Dec 2021	TAANN	DATO WONG KUO HEA [DIR/CEO]	47	154,842	35.153
1 Dec 2021 - 21 Dec 2021 6 Sep 2021 - 06 Sep 2021	TAANN TAANN	DATO WONG KUO HEA [SSH] DATO WONG KUO HEA [DIR/CEO]	47 201	149,732 154,795	33.993 35.143
6 Sep 2021 - 06 Sep 2021	TAANN	DATO WONG KUO HEA [SSH]	201	149,685	33.983
4 Dec 2021 - 24 Dec 2021 4 Dec 2021 - 24 Dec 2021	TAANN TAANN	DATO WONG KUO HEA [DIR/CEO] DATO WONG KUO HEA [SSH]	14 14	154,886 149,776	35.164 34.004
4 Dec 2021 - 24 Dec 2021 8 Dec 2021 - 28 Dec 2021	TAANN	EMPLOYEES PROVIDENT FUND BOARD [SSH]	14 179	149,776 90,496	34.004 10.83
7 Dec 2021 - 27 Dec 2021	TAKAFUL	EMPLOYEES PROVIDENT FUND BOARD [SSH]	-76	90,209	10.795
4 Dec 2021 - 24 Dec 2021 3 Dec 2021 - 23 Dec 2021	TAKAFUL TAKAFUL	EMPLOYEES PROVIDENT FUND BOARD [SSH] EMPLOYEES PROVIDENT FUND BOARD [SSH]	-500 -500	90,286 90,786	10.804 10.864
2 Dec 2021 - 22 Dec 2021	TAKAFUL	EMPLOYEES PROVIDENT FUND BOARD [SSH]	592	91,286	10.924
3 Dec 2021 - 23 Dec 2021 9 Dec 2021 - 29 Dec 2021	TALIWRK TAMBUN	LEMBAGA TABUNG HAJI [SSH] MR TEH KIAK SENG [DIR/CEO]	-102 79	159,698 203,467	7.922 46.66
8 Dec 2021 - 28 Dec 2021	TIMECOM	EMPLOYEES PROVIDENT FUND BOARD [SSH]	75	214,058	11.725
7 Dec 2021 - 27 Dec 2021	TIMECOM	EMPLOYEES PROVIDENT FUND BOARD [SSH]	-105	213,983	11.721
4 Dec 2021 - 24 Dec 2021 3 Dec 2021 - 23 Dec 2021	TIMECOM	EMPLOYEES PROVIDENT FUND BOARD [SSH] EMPLOYEES PROVIDENT FUND BOARD [SSH]	366 450	214,088 213,722	11.727 11.707
2 Dec 2021 - 22 Dec 2021	TIMECOM	EMPLOYEES PROVIDENT FUND BOARD [SSH]	1,000	213,272	11.682
8 Dec 2021 - 28 Dec 2021 7 Dec 2021 - 27 Dec 2021	тм	EMPLOYEE PROVIDENT FUND BOARD (EPF BOARD) [SSH] EMPLOYEE PROVIDENT FUND BOARD (EPF BOARD) [SSH]	1,289 619	705,767 704,478	18.702 18.668
3 Dec 2021 - 27 Dec 2021	тм	KUMPULAN WANG PERSARAAN (DIPERBADANKAN) [SSH]	39	385,069	10.204
4 Dec 2021 - 24 Dec 2021	тм	EMPLOYEE PROVIDENT FUND BOARD (EPF BOARD) [SSH]	92	703,859	18.652
3 Dec 2021 - 23 Dec 2021 4 Dec 2021 - 24 Dec 2021	TM TM	EMPLOYEE PROVIDENT FUND BOARD (EPF BOARD) [SSH] KUMPULAN WANG PERSARAAN (DIPERBADANKAN) [SSH]	24 -167	703,767 385,029	18.649 10.203
2 Dec 2021 - 22 Dec 2021	тм	EMPLOYEE PROVIDENT FUND BOARD (EPF BOARD) [SSH]	1,362	703,743	18.649
8 Dec 2021 - 28 Dec 2021 7 Dec 2021 - 27 Dec 2021	TOPGLOV	EMPLOYEES PROVIDENT FUND BOARD [SSH] EMPLOYEES PROVIDENT FUND BOARD [SSH]	220 6,594	494,128 493,908	6.171 6.168
4 Dec 2021 - 24 Dec 2021	TOPGLOV	EMPLOYEES PROVIDENT FUND BOARD [SSH]	2,500	487,315	6.086
3 Dec 2021 - 23 Dec 2021	TOPGLOV	EMPLOYEES PROVIDENT FUND BOARD [SSH]	541	484,815	6.055
2 Dec 2021 - 22 Dec 2021 1 Dec 2021 - 31 Dec 2021	TOPGLOV	EMPLOYEES PROVIDENT FUND BOARD [SSH] TAN AIK PEN [DIR/CEO]	500 500	484,274 249,149	6.048 18.052
0 Dec 2021 - 30 Dec 2021	тѕн	TAN AIK PEN [SSH]	500	248,649	18.016
0 Dec 2021 - 30 Dec 2021 9 Dec 2021 - 29 Dec 2021	тѕн тѕн	TAN AIK PEN [DIR/CEO] TAN AIK PEN [SSH]	500 500	248,649 248,149	18.016 17.98
9 Dec 2021 - 29 Dec 2021	тзн	TAN AIK PEN [DIR/CEO]	500	248,149	17.98
3 Dec 2021 - 28 Dec 2021	TSH	TAN AIK PEN [SSH]	450	247,649	17.943
3 Dec 2021 - 28 Dec 2021 7 Dec 2021 - 27 Dec 2021	TSH TSH	TAN AIK PEN [DIR/CEO] TAN AIK PEN [SSH]	450 450	247,649 247,199	17.943 17.911
7 Dec 2021 - 27 Dec 2021	тѕн	TAN AIK PEN [DIR/CEO]	450	247,199	17.911
Dec 2021 - 24 Dec 2021	TSH TWL	TAN AIK PEN [SSH] DATIN SEK CHIAN NEE [DIR/CEO]	450 195	246,749 412,353	17.878 16.044
) Dec 2021 - 30 Dec 2021	TWL	DATIN SEK CHIAN NEE [SSH]	195	412,353	16.044
) Dec 2021 - 30 Dec 2021	TWL	MISS TAN LEE CHIN [SSH]	195	412,353	16.044
) Dec 2021 - 30 Dec 2021) Dec 2021 - 30 Dec 2021	TWL TWL	MISS TAN LEE CHIN [DIR/CEO] DATO' TAN WEI LIAN [SSH]	195 195	412,353 412,353	16.044 16.044
) Dec 2021 - 30 Dec 2021	TWL	DATO' TAN WEI LIAN [DIR/CEO]	195	412,353	16.044
8 Dec 2021 - 30 Dec 2021 8 Dec 2021 - 23 Dec 2021	UMCCA UMW	MR TEE CHENG HUA [DIR/CEO] EMPLOYEES PROVIDENT FUND BOARD [SSH]	50 -64	41,707 146,878	19.882 12.572
3 Dec 2021 - 28 Dec 2021	UOADEV	EMPLOYEES PROVIDENT FUND BOARD ("EPF BOARD") [SSH]	41	244,931	10.528
3 Dec 2021 - 28 Dec 2021) Dec 2021 - 30 Dec 2021	UPA UTDPLT	MR CHUA NGEUN SEONG [DIR/CEO] DATO' JEREMY DEREK CAMPBELL DIAMOND [DIR/CEO]	10 1	1,079 755	1.398 0.182
3 Dec 2021 - 30 Dec 2021 3 Dec 2021 - 23 Dec 2021	UTDPLT	EMPLOYEES PROVIDENT FUND BOARD [SSH]	-92	755 50,782	12.243
2 Dec 2021 - 22 Dec 2021	UTDPLT	EMPLOYEES PROVIDENT FUND BOARD [SSH]	-19	50,874	12.265
9 Dec 2021 - 30 Dec 2021 9 Dec 2021 - 30 Dec 2021	WIDAD	TAN SRI MUHAMMAD IKMAL OPAT BIN ABDULLAH [SSH] WIDAD BUSINESS GROUP SDN. BHD. [SSH]	-7,377 -18,377	1,451,610 1,286,694	52.738 46.747
7 Dec 2021 - 28 Dec 2021	WIDAD	TAN SRI MUHAMMAD IKMAL OPAT BIN ABDULLAH [SSH]	-42,250	1,458,987	53.006
7 Dec 2021 - 28 Dec 2021 8 Dec 2021 - 28 Dec 2021	WIDAD WPRTS	WIDAD BUSINESS GROUP SDN. BHD. [SSH] EMPLOYEES PROVIDENT FUND BOARD [SSH]	-30,850 2,717	1,305,071 229,180	47.414 6.721
7 Dec 2021 - 27 Dec 2021	WPRTS	EMPLOYEES PROVIDENT FORD BOARD [SSH] EMPLOYEES PROVIDENT FUND BOARD [SSH]	3,064	229,180	6.641
8 Dec 2021 - 28 Dec 2021	WPRTS	KUMPULAN WANG PERSARAAN (DIPERBADANKAN) [SSH]	8	208,278	6.108
Dec 2021 - 24 Dec 2021 Dec 2021 - 27 Dec 2021	WPRTS WPRTS	EMPLOYEES PROVIDENT FUND BOARD [SSH] KUMPULAN WANG PERSARAAN (DIPERBADANKAN) [SSH]	466 32	223,398 208,270	6.551 6.108
B Dec 2021 - 23 Dec 2021	WPRTS	EMPLOYEES PROVIDENT FUND BOARD [SSH]	485	222,932	6.538
Dec 2021 - 24 Dec 2021	WPRTS WPRTS	KUMPULAN WANG PERSARAAN (DIPERBADANKAN) [SSH] EMPLOYEES PROVIDENT FUND BOARD [SSH]	138 1,330	208,238 222,447	6.107 6.523
9 Dec 2021 - 29 Dec 2021	WZSATU	KDYMM YDP AGONG AL-SULTAN ABDULLAH RI'AYATUDDIN AL-MUSTAFA BILLAH	53,620	100,019	9.798
3 Dec 2021 - 28 Dec 2021	WZSATU-WB	SHAH [SSH] DATO' SRI TENGKU UZIR BIN TENGKU DATO' UBAIDILLAH [DIR/CEO]	-240	4,705	7.356
7 Dec 2021 - 27 Dec 2021	WZSATU-WB	DATO' SRI TENGKU UZIR BIN TENGKU DATO' UBAIDILLAH [DIR/CEO]	-426	4,945	7.731
4 Dec 2021 - 24 Dec 2021 7 Dec 2021 - 27 Dec 2021	WZSATU-WB XOXNET	DATO' SRI TENGKU UZIR BIN TENGKU DATO' UBAIDILLAH [DIR/CEO]	-750 80,000	5,371 80,000	8.397 7.044
7 Dec 2021 - 27 Dec 2021 3 Dec 2021 - 28 Dec 2021	YINSON	MR LIM PAK HONG [SSH] EMPLOYEES PROVIDENT FUND BOARD [SSH]	80,000 604	80,000	7.044
7 Dec 2021 - 27 Dec 2021	YINSON	EMPLOYEES PROVIDENT FUND BOARD [SSH]	246	164,515	15.447
4 Dec 2021 - 24 Dec 2021 3 Dec 2021 - 23 Dec 2021	YINSON YINSON	EMPLOYEES PROVIDENT FUND BOARD [SSH] EMPLOYEES PROVIDENT FUND BOARD [SSH]	94 0.7	164,270 164,175	15.425 15.416
2 Dec 2021 - 23 Dec 2021 2 Dec 2021 - 22 Dec 2021	YINSON	DATO' YEOH SOO MIN [DIR/CEO]	50	164,175 58,647	0.535
8 Dec 2021 - 28 Dec 2021	YTLPOWR	EMPLOYEES PROVIDENT FUND BOARD [SSH]	-80	453,288	5.595
7 Dec 2021 - 27 Dec 2021 4 Dec 2021 - 24 Dec 2021	YTLPOWR YTLPOWR	EMPLOYEES PROVIDENT FUND BOARD [SSH] EMPLOYEES PROVIDENT FUND BOARD [SSH]	-458 -130	453,368 453,825	5.596 5.601
B Dec 2021 - 23 Dec 2021	YTLPOWR	EMPLOYEES PROVIDENT FUND BOARD [SSH]	-1,000	453,955	5.603
2 Dec 2021 - 22 Dec 2021	YTLPOWR	EMPLOYEES PROVIDENT FUND BOARD [SSH]	-424	454,955	5.615
a ta ana dala di an a ana	design and shares	It does not constitute financial advice and/or any investment rec			

Disclaimer: The Information in Insider Activity is extracted from www.shareinvestor.com/fundamental/insider trades is provided as a service to readers. It does not constitute financial advice and/or any investment recommendations. We assume no liability for damages resulting from or arising out of the use of such information. Whilst every effort is made to ensure accuracy, the information presented is not the official record of shareholder filings. Readers are advised to read the original filings on the Bursa Malaysia website at www.bursamalaysia.com





AirAsia Group Berhad

AirAsia Group Berhad **(AIRASIA)** wishes to announce for public information that as at 31 December 2021, 23.254% of the issued and

paid-up share capital of AAGB of 3,898,052,879 ordinary shares were held by foreigners. The percentage of ownership of shares in the Company by foreigners has not exceeded the limit of 45% of the Company's total issued and paid-up share capital ("Prescribed Limit"). Pursuant to the Securities Industry (Central Depositories) (Foreign Ownership) Regulations 1996, shares held by foreigners which are within the Prescribed Limit shall be entitled to all rights and entitlements attached to the shares.





Ekovest Berhad

The Board of Directors of Ekovest Berhad **(EKOVEST)** is pleased to announce that the Company, has on 3 January 2022, successfully issued RM150.0 million in nominal value of Sukuk Murabahah with a tenure of one and a half (1.5) years to seven (7) years ("First Tranche") under the Sukuk Murabahah Programme.

The Sukuk Murabahah Programme has a tenure of up to twenty (20) years from the first issuance date. The tenure of each Sukuk Murabahah to be issued under the Sukuk Murabahah Programme shall be between one (1) year and up to twenty (20) years, provided always that the relevant Sukuk Murabahah matures on or prior to the expiry of the Sukuk Murabahah Programme.



Maxis Berhad

Maxis Berhad **(MAXIS)** wishes to announce that Maxis Broadband Sdn Bhd has today issued three new series of the Sukuk Murabahah amounting to RM1.1 billion in nominal value pursuant to the Unrated Sukuk Murabahah Programme, as detailed below:

Issuer	Maxis Broadband Sdn Bhd						
Series Number	Eleventh	Twelfth	Thirteenth				
Issue Size	RM150.0 million	RM600.0 million	RM350.0 million				
(in nominal value at							
par)							
Maturity Date	4 January 2027	3 January 2029	3 January 2030				
This announcemer	nt is dated 3 Janu	ary 2022.					



HSS Engineers Berhad

HSS Engineers Berhad **(HSSEB)** wishes to announce that on 3 January 2022, SMHB Sdn Bhd, an associate of HSS Engineers Berhad, has accepted a Letter of Appointment from GPQ Sdn Bhd –

LGB Engineering Sdn Bhd Joint Venture appointing SMHB Sdn Bhd to provide engineering consultancy services for a project by Jabatan Kerja Raya Malaysia for "Menaiktaraf Jambatan Merentasi Sg Marang di Laluan FT003 Jalan Kuala Terengganu – Kuantan, Marang, Terengganu.

TechnoDex

BERHAD

Technodex Berhad

On behalf of the Board of Technodex Berhad **(TDEX)**, M&A Securities is pleased to announce that the Company has fixed the issue price of the Placement Shares at RM0.1028 per Placement Share to be issued pursuant to the Private Placement. The aforementioned issue price of RM0.1028 per Placement Share represents a discount of approximately 9.98% or RM0.0114 to the five (5)-day volume weighted average market price of Technodex Berhad Shares from 27 December 2021 to 31 December 2021 of approximately RM0.1142.







20th Jan 2022 CORAZA INTEGRATED TECHNOLOGY BERHAD (ACE MARKET)

25th Jan 2022 SENHENG NEW RETAIL BERHAD (MAIN MARKET)

Disclaimer: The information in the Investor Relations page is extracted from individual companies' announcements in www. bursamalaysia.com. The information on this page is provided as a service to readers. We assume no liability for damages resulting from or arising out of the use of such information. Whilst every effort is made to ensure accuracy, the information presented has been simplified for your reading pleasure. Readers are advised to read the original and complete fillings on the Bursa Malaysia website at https://www.bursamalaysia.com/market.information/ announcements/company.announcement

REGIONAL MARKETS 26

Over 5 trading days



ShareInvestor WebPro (www.shareinvestor.com/my)
Price > Stock Prices
Select Market: NASDAQ / NYSE / IDX / SET / HKEX / SGX (One bourse at a time)
select Stocks Tab
A select Boolsing Tap Calorer or Tap Looper (Over E Tapling Dava)



select Ranking Top Gainers or Top Losers (Over 5 Trading Days) Mouse over Column Layout > select Edit Customs > select Name > select Last Done Price > select 5 Days Change > select 52 Weeks High > select 52 Weeks Low > Mouse Over Column Layout > select Custom

NASDAQ (USD)

Top Gainers								
Name	Last Done	Change Over 5 Days	52 Weeks High	52 Weeks Low				
FIRST CITIZENS BANCSHARES INC NRTH	870.270	+59.250	947.710	567.700				
SVB FINANCIAL GROUP	733.290	+53.840	763.220	376.400				
SIGNATURE BANK	362.460	+42.760	342.030	134.130				
BOOKING HOLDINGS INC	2,429.970	+34.050	2,687.290	1,860.730				
DIAMONDBACK ENERGY INC	123.650	+16.340	119.700	49.560				

Top Losers				
Name	Last Done	Change Over 5 Days	52 Weeks High	52 Weeks Low
MERCADOLIBRE INC	1,156.780	-199.680	2,020.000	1,018.730
ALPHABET INC (GOOG.NQ)	2,751.020	-142.570	3,037.000	1,699.000
ALPHABET INC (GOOGL.NQ)	2,754.950	-142.090	3,019.330	1,696.101
MONGODB INC	429.680	-102.670	590.000	238.010
BIO-TECHNE CORP	426.540	-90.800	543.850	311.030

NYSE (USD)

Top Gainers Change Over 5 Days 52 Weeks 52 Weeks Name Last Done Low High +20453.000 BERKSHIRE HATHAWAY INC 474,181.030 341,119.000 473,153.000 GRAHAM HOLDINGS CO 640.390 +49.390 685.000 527.610 DEERE & CO 376.360 +34.330 400.340 274.650 PNC FINANCIAL SERVICES GROUP +19.570 218.840 220.570 141.600 M & T BANK CORP 171.930 +18.750 168.270 128.460

Top Losers				
Name	Last Done	Change Over 5 Days	52 Weeks High	52 Weeks Low
SHOPIFY INC	1,168.930	-229.310	1,762.918	1,005.140
NVR INC	5,690.840	-215.190	5,982.445	3,885.000
HUBSPOT INC	525.410	-137.840	866.000	347.780
CHIPOTLE MEXICAN GRILL	1,620.970	-126.250	1,958.545	1,256.265
METTLER-TOLEDO INTERNATIONAL INC	1,602.850	-99.680	1,714.750	1,033.400

IDX (Rupiah)

Top Gainers

Name	Last Done Over 5 Days H		52 Weeks High	52 Weeks Low	
DCI INDONESIA TBK.	48,675.000	+4700.000	4,780.000	525.000	
ALLO BANK INDONESIA TBK.	9,750.000	+2675.000	10,050.000	148.764	
BANK JAGO TBK.	18,550.000	+2550.000	19,050.000	3,458.300	
UNGGUL INDAH CAHAYA TBK.	14,150.000	+1550.000	14,600.000	4,010.000	
DIAN SWASTATIKA SENTOSA TBK	49,950.000	+950.000	22,500.000	12,775.000	

Top Losers				
Name	Last Done	Change Over 5 Days	52 Weeks High	52 Weeks Low
INDO KORDSA TBK.	11,300.000	-1,025.000	13,750.000	4,550.000
INDOCEMENT TUNGGAL PRAKARSA TBK.	11,150.000	-950.000	15,975.000	8,800.000
BERKAH BETON SADAYA TBK.	4,960.000	-915.000	6,200.000	135.000
INDOINTERNET TBK.	22,500.000	-900.000	47,000.000	8,850.000
MULTISTRADA ARAH SARANA TBK.	5,000.000	-875.000	7,300.000	960.000

SET (Thai Baht)

Top Gainers				
Name	Last Done	Change Over 5 Days	52 Weeks High	52 Weeks Low
MTI	131.000	+20.500	135.000	82.000
KYE	372.000	+17.000	460.000	350.000
ТІРН	87.500	+10.500	90.000	31.750
ВКІ	277.000	+9.000	308.000	263.000
INSURE	44.750	+7.750	48.000	22.000

Top Losers				
Name	Last Done	Change Over 5 Days	52 Weeks High	52 Weeks Low
DELTA	394.000	-18.000	804.000	286.000
ABFTH	1,285.000	-18.000	1,372.000	960.400
ADVANC	221.000	-9.000	232.000	164.000
ВН	133.500	-7.500	158.000	116.500
HANA	82.500	-6.000	96.250	45.000

HKEX (HKD)

Top Gainers								
Name	Last Done	Change Over 5 Days	52 Weeks High	52 Weeks Low				
SHANGHAI BIO-HEART BIOLOGICAL TECHN	37.450	+12.850	39.050	18.320				
ALIBABA GROUP HOLDING LTD	121.000	+11.100	270.000	109.200				
BAIDU INC	142.000	+8.500	256.600	132.000				
AUTOHOME INC	61.950	+7.700	199.600	53.100				
TRIP COM GROUP LTD	197.500	+6.700	326.000	171.000				

Top Losers				
Name	Last Done	Change Over 5 Days	52 Weeks High	52 Weeks Low
ZAI LAB LIMITED	417.000	-89.000	1,509.000	412.400

ASYMCHEM LABORATORIES (TIANJIN) CO	271.200	-48.400	388.000	265.600
BILIBILI INC	286.800	-46.000	1,052.000	279.000
CANSINO BIOLOGICS INC	150.700	-27.000	450.000	135.400
BEIGENE LTD	132.500	-23.300	278.600	130.300

SGX (SGD)

Top Gainers			Top Losers						
Name	Last Done	Change Over 5 Days	52 Weeks High	52 Weeks Low	Name	Last Done	Change Over 5 Days	52 Weeks High	52 Weeks Low
JMH USD	57.760	+2.180	68.880	49.130	PRUDENTIAL USD	17.300	-3.200	20.600	15.000
DBS	33.820	+1.160	33.850	24.810	IFAST	8.170	-0.280	10.100	3.410
UOB	27.700	+0.700	28.170	22.790	AEM SGD	5.020	-0.230	5.370	3.280
AZEUS	8.000	+0.400	10.060	1.410	SHANGRI-LA HKD	6.280	-0.220	8.990	6.070
OCBC BANK	11.680	+0.300	12.770	10.170	NANOFILM	3.600	-0.210	6.670	3.580

Disclaimer: The information on this page is provided as a service to readers. It does not constitute financial advice and/or any investment recommendations. Past performance is not indicative of future results. We assume no liability for damages resulting from or arising out of the use of such information. It would be best if you did your own research to make your personal investment decisions wisely or consult a licenced investment advisor.