A Weekly e-Publication by SHAREINVESTOR.com

ISSUE FRIDAY 20 JANUARY 2023





PROMOTION PERIOD: 20 January 2023 - 19 February 2023

Get ahead of the game with ShareInvestor!

up to RM240 off*

Make informed investment decisions with our comprehensive financial tools and data driven analysis.







A Weekly e-Publication by SHAREINVESTOR.com

ISSUE FRIDAY 20 JANUARY 2023





CONTENTS

05 SHARIAH HOT STOCKS

06 **COMPANY SPOTLIGHT**

SHARIAH MOMENTUM UP **STOCKS**

NON SHARIAH HOT STOCKS

UP TRENDING STOCKS

VALUE STOCKS

GROWTH STOCKS

DIVIDEND STOCKS

18 **BROKERS' CALL**

LONG COMPANIES

SPECIAL FEATURE -21 **Investing in 2023 Resolutions From Investment Educators**

MARKET SENTIMENTS 31

REGIONAL MARKETS

FROM THE OBSERVER

41 INSIDER ACTIVITY

45 INVESTOR RELATIONS

48 CAREERS AT **SHAREINVESTOR**

> **ISSUE** 20 JANUARY 2023



Invest with Knowledge

INVESTOR PLATFORMS

General Manager

Darren Chong

darren.chong@shareinvestor.com

MARKET DATA SERVICES

(marketdata.my@shareinvestor.com)

Account Manager

Heidee Ahmad

heidee.ahmad@shareinvestor.com

Admin

Watie Nordin

watie.nordin@shareinvestor.com

Community Growth

Tan Yong Sheng

yongsheng.tan@shareinvestor.com

PROCESS AUTOMATION & DATA ANALYTICS

Data Analyst

Nickson Aw

Market Data & Media Coordinator

Silas Emmanuel Joseph

ADS & EVENTS SPONSORSHIP SALES

Manager

Sharon Lee

sharon.lee@shareinvestor.com

Senior Marketing Executive

Daniel Wong

daniel.wong@shareinvestor.com

CORPORATE

Managing Director (Malaysia) & Publisher **Edward Stanislaus**

edward@shareinvestor.com

INVESTOR RELATIONS

Director

Elizabeth Tan

elizabeth.tan@shareinvestor.com

Manager

Letticia Wong

letticia.wong@shareinvestor.com

MARKETING COMMUNICATIONS

Marcomm Manager

Danny Ng

danny.ng@shareinvestor.com

Marcomm Executive

Farah Azwani

farah.azwani@shareinvestor.com

CREATIVE & DESIGN

Manager Andric See Asst. Manager Ivy Yap Sr. Graphic Designer Anthony Lau **Web Developers**

Nurul Atiqah Aiman Jasmin Izwan Rusli

Amir Yusoff

IT APPS

Project Manager Sr. Software Engineers Mohd. Qasem Harris Mulyadi Mark Leona Lucky Phan **Systems Team Lead**

Sr. Systems Admin Law Kee Chai Lau Teck Wei **Software Engineers** Lian Kok Keong

> Gary Ooi Katrina Delrosario

Technical Architect

FINANCE, ADMIN & HR

Manager Shireen Goh Sr. Accounts Executive Jessie Ho **Accounts Assistant** Ng Jin Yng

SHAREINVESTOR HOLDINGS **BOARD OF DIRECTORS**

Chairman Patrick Daniel | Christopher Lee **Group CEO** Lim Dau Hee **Group COO Group CFO** Teo Siew May **Group MD** I Shanison Lin



GIVE A MAN A FISH AND YOU FEED HIM FOR A DAY; TEACH A MAN TO FISH AND YOU FEED HIM FOR A LIFETIME



ShareInvestor Malavsia Sdn. Bhd.

(200001023956) (526564-M)

Unit No. DF2-07-03A. Level 7, Persoft Tower, 6B Persiaran Tropicana, 47410 Petaling Jaya, Selangor Darul Ehsan.

Hotline: 603 7803 1791 Mobile : 011 6343 8939

Website: www.ShareInvestor.com.my

www.ShareInvestorHoldings.com

www.Facebook.com/ShareInvestorMalaysia

ADVERTISEMENT ENQUIRY

PURNELL

ESCAPEI SAPPHIRE

Purnell Asia

Tel.: +65.9817.3378

Email: sales.sg@purnellwatches.com

Purnell_Official

www.purnellwatches.com





www.shareinvestor.com - market data at your fingertips



ShareInvestor WebPro (www.shareinvestor.com/my) Prices > Stock Prices > Bursa > click Stocks tab

- 1. mouse over Ranking > select Top Active > all Shariah stocks are denoted with an [S] > mouse over Column Layout > select Edit Customs > select Name > select Volume > select Last Done Price > Mouse Over Column Layout > select Custom
- 2. mouse over Ranking > select Top Turnover > all Shariah stocks are denoted with an [S] > mouse over Column Layout > select Edit Customs > select Name > select Last Done Price > select Value > Mouse Over Column Layout > select Custom
- 3. mouse over Ranking > select Top Gainers (Over 5 Trading Days) > mouse over Column Layout > select Edit Customs > select Name > select Last Done Price > select 5 Days Change > select 5 Days % Change > Mouse Over Column Layout > select Custom
- 4. mouse over Ranking > select Top Losers (Over 5 Trading
- 5. mouse over Ranking > select Top % Gainers (Over 5 Trading Days)
- 6. mouse over Ranking > select Top % Losers (Over 5 Trading Days)

Shariah Top Actives (as at Yesterday)

Name	Price (RM)	Volume
VELESTO [S]	0.205	1,569,093.000
ZENTECH [S]	0.040	701,109.000
YEWLEE [S]	0.465	374,681.000
TOPGLOV [S]	0.895	372,071.000
DNEX [S]	0.605	348,605.000
VINVEST [S]	0.195	309,251.000
NATGATE [S]	1.170	291,067.000
ICON [S]	0.105	290,472.000
SAPNRG [S]	0.045	271,611.000
MYEG [S]	0.905	260,763.000

Shariah Top Turnover (as at Yesterday)

Name	Price (RM)	Value (RM)
PCHEM [S]	8.500	36,190,361
NATGATE [S]	1.170	33,941,079
TOPGLOV [S]	0.895	33,613,345
TTVHB [S]	1.200	31,109,001
VELESTO [S]	0.205	30,542,228
PMETAL [S]	5.290	29,857,745
IHH [S]	5.990	24,388,431
MYEG [S]	0.905	23,674,716
TENAGA [S]	9.500	23,356,449
KLK [S]	21.300	21,135,398

Top Gainers (over 5 Trading days as at Yesterday)

<u> </u>	Trading days do d	, ,
Name	Price (RM)	Change (RM)
HEXTECH	23.660	+1.460
PETDAG	22.880	+0.760
MPI	33.100	+0.720
HEIM	26.340	+0.540
AJI	14.180	+0.380
MSC	2.120	+0.350
BAT	11.900	+0.320
TEXCHEM	2.210	+0.320
APOLLO	4.180	+0.310
PMETAL	5.290	+0.300

Top % Gainers (over 5 Trading days as at Yesterday)

Name	Price (RM)	Change (%)
SERBADK	0.020	+100.00
ZENTECH	0.040	+60.00
EWEIN	0.540	+56.52
COMPUGT	0.015	+50.00
REVENUE	0.655	+40.86
JERASIA	0.035	+40.00
IDBTECH	0.125	+38.89
MLAB	0.020	+33.33
PASUKGB	0.020	+33.33
EFRAME	1.040	+29.19

Top Losers (over 5 Trading days as at Yesterday)

Name	Price (RM)	Change (RM)
NESTLE	135.100	-2.200
KLK	21.300	-0.700
SAM	4.680	-0.310
BKAWAN	22.500	-0.300
AEONCR	12.740	-0.180
TAANN	3.500	-0.170
HLIND	8.990	-0.160
CARLSBG	23.220	-0.140
KSSC	1.510	-0.140
ARTRONIQ	0.735	-0.130

Top % Losers (over 5 Trading days as at Yesterday)

100 0 = 00010 (0.0.0	maanig aays as s	,
Name	Price (RM)	Change (%)
REDIDEA	0.030	-80.00
EDUSPEC	0.010	-50.00
DOLPHIN	0.010	-33.33
втм	0.055	-21.43
AEM	0.020	-20.00
XOX	0.020	-20.00
KHEESAN	0.110	-18.52
GIIB	0.095	-17.39
CME	0.025	-16.67
BINACOM	0.260	-16.13

Disclaimer: The information on this page is provided as a service to readers. It does not constitute financial advice and/or any investment recommendations. Past performance is not indicative of future



Price & Volume Distribution Charts (as at Yesterday)

Technical Analysis

DEFINITION: Shariah compliant stocks with Technical Analysis showing 5-days & 10-days Moving Average Price below Yesterday's Close over past 3 days and with Volume Spike.

CHART GUIDE: Volume Distribution Chart is a statistical interpretation of the current sentiment on each stock in graphical format. The highest bar categorized as >150k is likely to be traded by institutions or super dealers, while the lowest bar categorized as <15k usually represents retail investors. "Buy Up" refers to more buyers snatching up the lots queued at selling price. "Sell Down" refers to sellers selling their shares to the buying queue





ShareInvestor WebPro > Screener > Market Screener (FA &

TA)>select BURSA>add criteria

- Technical Analysis Conditions tab select (i) Moving Average Below Close (ii) Volume Spike
- Fundamental Analysis Conditions tab >select (iii) Revenue
 Prices & Other Conditions tab > select (iv) Is Shariah Compliant Technical Analysis Conditions tab select (v) Moving Average
- Technical Analysis Conditions tab select (vii) Moving Average

B. Conditions (Criteria Filters)

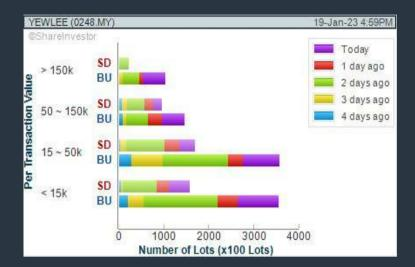
- 1. Moving Average Below Close select (MA) type (5) below close price for type (3) days
- 2. Volume Spike Volume type (1) greater than type (5) days average
- 3. Revenue ("000) select (more than) type (1) for the past select (1)
- 4. Is Shariah Compliant select Yes
- 5. Moving Average Below Close select (MA) type (10) below close price for type (3) days
- Last Done Price select (more than) type (0.3)
- 7. Moving Average Below Close select (EMA) type (5) below close price for type (3) days
- > click Save Template > Create New Template type (Shariah Hot Stocks) > click Create
- > click Save Template as > select Shariah Hot Stocks >
- > Sort By: Select (Vol) Select (Desc)
- > Mouse over stock name > Charts > click C2 Charts or Volume Distribution

Analysis

YEW LEE PACIFIC GROUP BERHAD (0248)

C² Chart

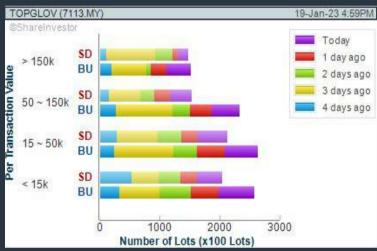




TOP GLOVE CORPORATION BERHAD (7113) C² Chart

Analysis





RESINTECH BERHAD (7232)

C² Chart





Disclaimer: The information on this page is provided as a service to readers. It does not constitute financial advice and/or any investment recommendations. Past performance is not indicative of future

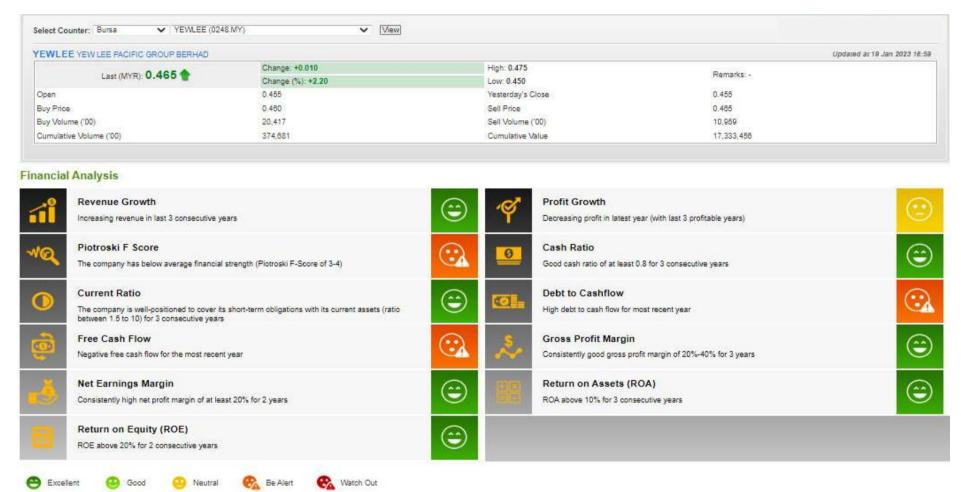


Analysis

COMPANY BACKGROUND

Yew Lee Pacific Group Berhad is involved in manufactures industrial brushes and the trading of industrial hardware and machinery parts. The company's industrial brushes segment caters to various industries, while its trading segment provides industrial hardware and machinery parts sourced from local and foreign suppliers such as Japan, China and Germany.



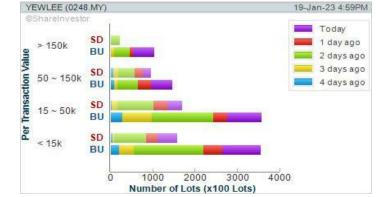






Key Statistics with Total Shareholder Returns





Disclaimer: The information on this page is provided as a service to readers. It does not constitute financial advice and/or any investment recommendations. Past performance is not indicative of future results. We assume no liability for damages resulting from or arising out of the use of such information. It would be best if you did your own research to make your personal investment decisions wisely or consult a licenced investment advisor.



Invest

Price & Volume Distribution Charts (as at Yesterday)

Technical Analysis

DEFINITION: Shariah compliant stocks with Technical Analysis showing Bullish Momentum and Price Uptrend. The share price closed at the highest price yesterday. The typical price was higher than the previous day's typical price.

CHART GUIDE: Volume Distribution Chart is a statistical interpretation of the current sentiment on each stock in graphical format. The highest bar categorized as >150k is likely to be traded by institutions or super dealers, while the lowest bar categorized as <15k usually represents retail investors. "Buy Up" refers to more buyers snatching up the lots queued at selling price. "Sell Down" refers to sellers selling their shares to the buying queue.

SHAREINVESTOR **WEBPR** step-by-step GUIDE ShareInvestor WebPro > Screener > Market Screener (FA &

TA)>select BURSA>add criteria A. Criteria

- Fundamental Analysis Conditions tab >select (i) Revenue
- Technical Analysis Conditions tab select (ii) Average Volume Prices & Other Conditions tab > select (iii) Last Done Price
- Prices & Other Conditions tab > select (iii) Is Shariah Compliant
- Technical Analysis Conditions tab select (v) RSI Overbought
- Technical Analysis Conditions tab select (vi) Moving Average
- · Technical Analysis Conditions tab select (vii) CCI Overbought
- **B. Conditions (Criteria Filters)**
- 1. Revenue ("000) select (more than) type (1) for the past select (1) financial year(s)
- 2. Average Volume type (1) days average volume greater than type
- 3. Last Done Price select (more than) type (0.3)
- 4. Is Shariah Compliant select Yes 5. RSI Overbought select RSI 1 above 99 for 1 days
- 6. Moving Average Below Close select (MA) type (10) below close
- 7. CCI Overbought select CCI (2) above (0) for (1) days
- > click Save Template > Create New Template type
- (Shariah Momentum Up Stocks) > click Create click Save Template as > select Shariah Momentum Up Stocks > click Save
- > click Screen Now (may take a few minutes)

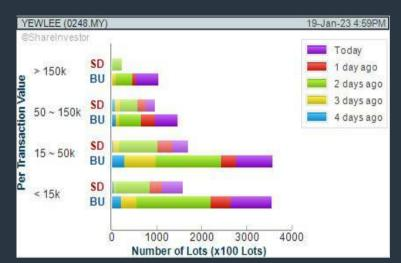
Sort By: Select (Vol) Select (Desc)

or Volume Distribution

YEW LEE PACIFIC GROUP BERHAD (0248)

Analysis



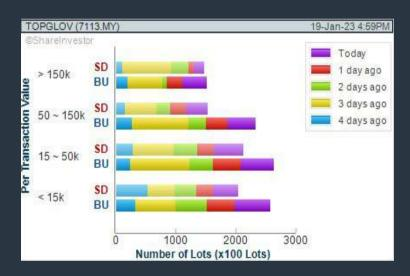


TOP GLOVE CORPORATION BERHAD (7113)





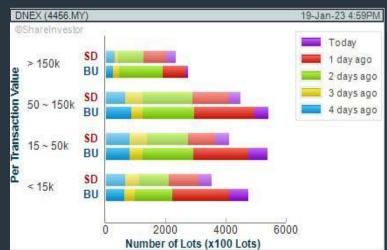




DAGANG NEXCHANGE BERHAD (4456)







Disclaimer: The information on this page is provided as a service to readers. It does not constitute financial advice and/or any investment recommendations. Past performance is not indicative of future





8 Markets Data

▶ Get access to data from Bursa, NYSE, Nasdaq, HKEX, SGX, IDX, SET & ASX

Portfolio Management

- Profit & Loss Summary
- Stock Alert
- News & Events filtering
- Customizable column layout

Fundamental Analysis \circ

Financial Analysis Statement

- Profit & Loss
- Balance Sheet
- Cash Flow Statement
- More than 20 Financial Ratios
- Dividend Analysis

Technical Charting

▶ C² chart (Customisable & Comprehensive)

Brokers' Call

Intrinsic Value Calculator

FactSheet

- Key Stock Information
- Ownership
- Consensus Estimates
- Annual Report
- Historical Price
- Insider Trades

Introducing Smiley Grid

Financial Analysis Revenue Growth Decreasing revenue in last 3 years ncreasing profit in latest year (with last 2 profitable year Piotroski F Score The company has above average financial strength (Piotroski F-Score of 6-7) **Gross Profit Margin** Free Cash Flow Consistently good gross profit margin of 20%-40% for 3 years Negative free cash flow for two years or more 0 Net Earnings Margin Net profit margin is decreasing by 5% a year over the past 60 months. Net Earnings Margin High net profit margin of at least 20% for most recent year

- Smiley Grid makes the Factsheet fast and easy to understand.
- It is a shortcut where key financial data have now been interpreted for you, and presented in easy-to-understand, colour coded icons











Click here to start your 9 days FREE trial (Valued at RM10)





Price & Volume Distribution Charts (as at Yesterday)

Technical Analysis

DEFINITION: Stocks with Technical Analysis showing 5-days & 10-days Moving Average Price below Close over past 1 days and with Volume Spike

CHART GUIDE: Volume Distribution Chart is a statistical interpretation of the current sentiment on each stock in graphical format. The highest bar categorized as >150k is likely to be traded by institutions or super dealers, while the lowest bar categorized as <15k usually represents retail investors. "Buy Up" refers to more buyers snatching up the lots queued at selling price. "Sell Down" refers to sellers selling their shares to the buying queue.



ShareInvestor WebPro > Screener > Market Screener (FA & TA) > select BURSA > add criteria

- > click Add Criteria
- Technical Analysis Conditions tab select (i) Moving Average Below Close (ii) Volume Spike
- · Fundamental Ánalysis Conditions tab >select (iii) Revenue · Prices & Other Conditions tab > select (iv) Is Shariah Compliant
- Technical Analysis Conditions tab select (v) Moving Average Relow Close
- · Prices & Other Conditions tab > select (vi) Last Done Price
- Technical Analysis Conditions tab select (vii) Moving Average

B. Conditions (Criteria Filters)

- . Moving Average Below Close select (MA) type (5) below close price for type (3) days
- 2. Volume Spike Volume type (1) greater than type (5) days average
- 3. Revenue ("000) select (more than) type (1) for the past select (1) financial year(s)
- 4. Is Shariah Compliant select NO
- 5. Moving Average Below Close select (MA) type (10) below close
- 6. Last Done Price select (more than) type (0.3)
 7. Moving Average Below Close select (EMA) type (5) below close
- > click Save Template > Create New Template type (Non-Shariah Hot Stocks) > click Create
- click Save Template as > select Non-Shariah Hot Stocks > click Save
- Sort By: Select (Vol) Select (Desc) Mouse over stock name > Charts > click C2 Charts tab

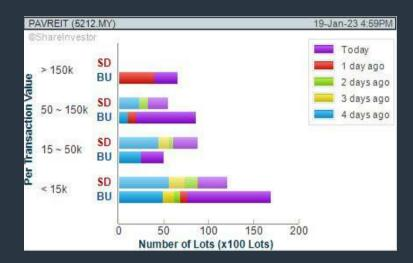
or Volume Distribution

PAVILION REAL ESTATE INV TRUST (5212)

C² Chart



Analysis

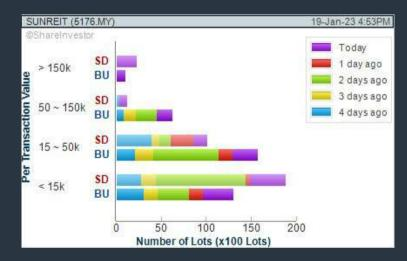


SUNWAY REAL ESTATE INVT TRUST (5176)

C² Chart

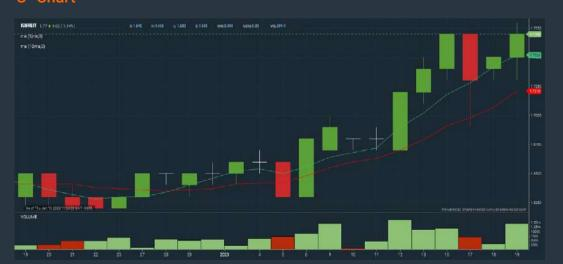




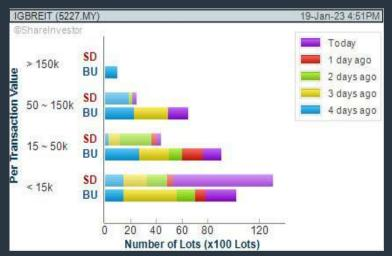


IGB REAL ESTATE INV TRUST (5227)

C² Chart







Disclaimer: The information on this page is provided as a service to readers. It does not constitute financial advice and/or any investment recommendations. Past performance is not indicative of future

MAKE BETTER TRADING STRATEGIES

SHAREINVESTOR

STATION



8 Markets Data

▶ Get access to data from Bursa, NYSE, Nasdag, HKEX, SGX, IDX, SET & ASX

Intraday Data

- Market Depth
- ▶ Trade Summary Matrix & Chart
- Times & Sales
- Intraday Market Ticker

Market Screener

- ▶ 96 criteria ranging from FA, TA, Consensus Estimate
- Real-time Data

Dynamic Chart

- ▶ Candlestick Pattern Recognition
- ▶ 111 Indicators

0

- ▶ 39 Drawing Tools
- ▶ Performance Comparison Chart

Power Frame

Combining few Dynamic Charts together with intraday information in one frame

Technical Analysis

0

Fundamental Analysis

0 Financial Analysis Statement

- Profit & Loss
- Balance Sheet
- Cash Flow Statement
- More than 20 Financial Ratios
- Dividend Analysis

Start your 18 days FREE trial now (Valued at RM82)



FactSheet

- Key Stock Information
- Ownership
- Consensus Estimates
- Annual Report
- Historical Price
- Insider Trades





Price & Volume Distribution Charts (Over 5 trading days as at Yesterday)

Technical Analysis

DEFINITION: Stocks with Technical Analysis showing Bullish Momentum and Price Uptrend

CHART GUIDE: Volume Distribution Chart is a statistical interpretation of the current sentiment on each stock in graphical format. The highest bar categorized as >150k is likely to be traded by institutions or super dealers, while the lowest bar categorized as <15k usually represents retail investors. "Buy Up" refers to more buyers snatching up the lots queued at selling price. "Sell Down" refers to sellers selling their shares to the buying queue.

SHAREINVESTOR **WEBPR** step-by-step

ShareInvestor WebPro > Screener > Market Screener (FA & TA) > select BURSA > add criteria

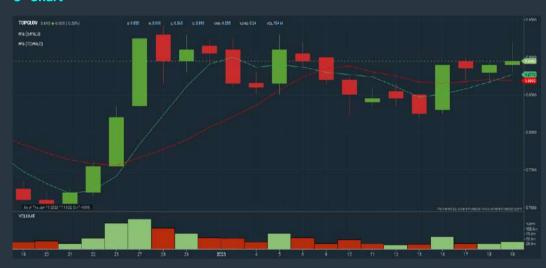
- > click Add Criteria
- Fundamental Analysis Conditions tab >select (i) Revenue
- · Technical Analysis Conditions tab select (ii) Moving Average
- Technical Analysis Conditions tab select (iii) Average Volume
- Prices & Other Conditions tab > select (iv) Last Done Price · Technical Analysis Conditions tab select (v) Moving Average
- Technical Analysis Conditions tab select (v) Moving Average

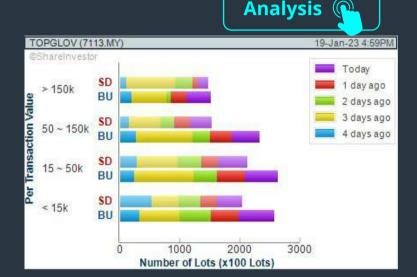
B. Conditions

- 1. Revenue select (more than) type (1) for the past select (1) financial
- 2. Moving Average Below Close select (MA) type (20) below close price for type (1) days
- 3. Average Volume type (5) days average volume type (10000) lots
- 4. Last Done Price select (more than) type (0.3) 5. Moving Average Below Close - select (MA) type (10) below close
- 6. Moving Average Bullish Crossover select (MA) type (5) crossed above select (MA) type (10)
- > click Save Template > Create New Template type (Non-Shariah Up-Trending Stocks) > click Create Click Save Template As > select Non-Shariah Up Trending
- > click Screen Now (may take a few minutes)
- Sort By: Select (Vol) Select (Desc) Mouse over stock name > Charts > click C2 Charts tab

TOP GLOVE CORPORATION BERHAD (7113)

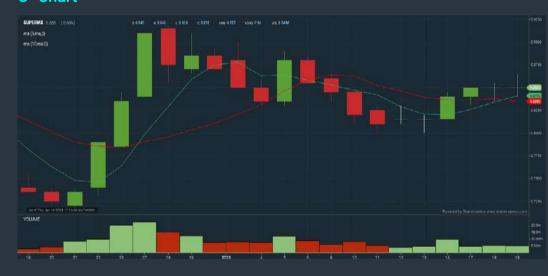
C² Chart



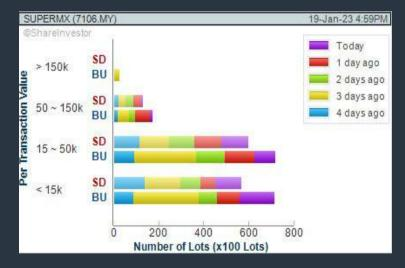


SUPERMAX CORPORATION BERHAD (7106)

C² Chart





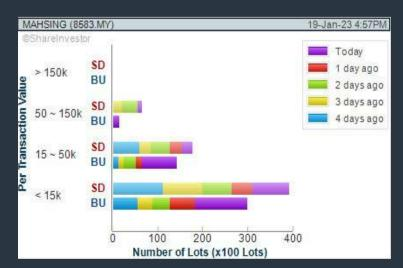


MAH SING GROUP BERHAD (8583)

C² Chart







Disclaimer: The information on this page is provided as a service to readers. It does not constitute financial advice and/or any investment recommendations. Past performance is not indicative of future









Get it at only RM 1888 with XTRA CNY ANG POW OFFER

(from RM2899 with angpow worth RM1011)

Usher in 2023 with HAPPINESS!

Terms and Conditions

- while stocks last
- self collection from XTRA showroom to claim this "angpow", rm1011 off rrp of rm2899





Price & Total Shareholder Return (as at Yesterday)

Fundamental Analysis

DEFINITION: Share price of a company trading at a lower price as compared to its fundamentals (FA) such as financial performance and dividend, allowing it to be attractive to value investors.

CHART GUIDE: Total Shareholder Return (TSR) combines share price appreciation and dividend distributions paid to show the total return to the shareholder expressed as a percentage.



ShareInvestor WebPro > Screener > Market Screener (FA & TA) > select BURSA > add criteria

- > click Add Criteria
- Fundamental Analysis Conditions tab (i) Price Earnings Ratio
- · Fundamental Analysis Conditions tab >select (ii) CAGR of Net Earn-
- Fundamental Analysis Conditions tab >select (iii) Net Debt To Equity • Fundamental Analysis Conditions tab >select (iv) Return On Equity

B. Conditions

- 1. Price Earnings Ratio select (less than) type (15) times now 2. CAGR of Net Earnings - select (more than) type (10) % for the
- past type (3) financial year(s) 3. Net Debt To Equity – select (less than) type (1) for the past
- select (1) financial year(s)
- 4. Return On Equity (ROE) select (more than) type (10) % for the past select (1) financial year(s)
- > click Save Template > Create New Template type (Value Stock) > click Create
- > click Save Template as > select Value Companies > click Save
- > click Screen Now (may take a few minutes)
- > Mouse over stock name > Factsheet > looking for
- Total Shareholder Return

ANCOM NYLEX BERHAD (4758)

C² Chart



Analysis (

Period		Dividend Received	Capital Appreciation	Total Shareholder Retu	rn
	5 Days	100	+0.020	l.	+1.72 %
Short Term Return	10 Days	560	+0.070	I,	+6.31 %
	20 Days	290	+0.150	I .	+14.56 %
3 Months Medium Term 6 Montha Return 1 Year	3 Months		+0.205		+21.03 %
	6 Months	(a)	+0.300		+34.09 %
	1 Year	140	+0.083	I.	+7.57 %
	2 Years	34.5	+0.820		+227.76
Long Term Return	3 Vears		+0.967	5	+453.99
	5 Years	185	+1.011	-	+598.22
Annualised Return	Annualised	(8)	i.e		+47.50 %

DUFU TECHNOLOGY CORP. BERHAD (7233)

C² Chart





		W. C. C. C.	0		2000
Period		Dividend Received	Capital Appreciation	Total Shareholder Re	tum
	5 Days	-	+0,210	1	+11.86 3
Short Term Return	10 Days	4	+0.260		+15.12 9
	20 Days	92	+0.130)	+7,03 %
	3 Months	12	-0.520	1	-20.80 %
Medium Term Return	6 Months	0.025	-0.850		-29.15 %
	1 Year	0.075	-1.420		-39.56 %
	2 Years	0.113	-1.940	=	-46.61 9
Long Term Return	3 Years	0.173	-0.055	1	+5.80 %
	5 Years	0.263	+1.573		+451.11
Annualised Return	Annualised	æ	æ		+40.68 9

ENEST GROUP BERHAD (03025)

C² Chart





Period		Dividend Received	Capital Appreciation	Total Shareholder Return	
	5 Days	-			
Short Term Return	10 Days	82	9		620
20 Days	20 Days				
Medium	3 Months	ia.	+0.010		+7.14 9
	6 Months		+0.010	B	+7.14 9
rectar ii	1 Year		+0.010		+7.14 %
Long Term	2 Years	100.0	+0.020		+16.15
Return	3 Years	0.001	+0.020		+16.15
Annualised Return	Annualised	85		2	+5.12



Monitoring

- →Portfolio
- **Stock Alerts**
- →Price Spread Calculator

Scan. Chart. Analyse.

Charts

- **→Intraday Charts**
- **→Interactive Charts**
- **→**Historical Charts
- **Solume** Distribution Charts



Be The Intelligent Investor

Fundamentals

- **→** Factsheets
- **→** Financials
- Insider Trades



Market Data

- **→**Equities
- **→**Derivatives



Price Movements

- **→**Streaming Prices
- **™**Time & Sales
- **→**Trade Summary Matrix
- **→Quote Movements**
- →5 Levels Market Depth
- → Historical Price Download

Brought to you as a collaborative effort by ShareInvestor and Bursa Malaysia, **BursaStation Professional** is designed with you, the user, in mind, as a user-friendly yet full of powerful features that will appeal to investors/traders who need instant access to fundamental, technical, and trading data, anytime, anywhere. **BursaStation Professional** is a state-of-the-art Stock Market Tracker with Charting Software that places in your hands the power to make better investment decisions.

CLICK HERE TO START YOUR 14-DAYS FREE TRIAL



Price & Total Shareholder Return (as at Yesterday)

Fundamental Analysis

DEFINITION: Company revenue is growing and making good quality of earnings with positive Free Cash Flow.

CHART GUIDE: Total Shareholder Return (TSR) combines share price appreciation and distributions paid to show the total return to the shareholder expressed as a percentage.



ShareInvestor WebPro > Screener > Market Screener (FA & TA) > select BURSA > add criteria

- A.Criteria
- 1.Fundamental Analysis Conditions tab >select (i) Free Cash Flow, (ii) Revenue Growth, (iii) Gross Profit (Earnings) Margin, (iv) Quality of Earnings, (v) Total Shareholder Returns,
- > click Add Criteria
- 2. Fundamental Analysis Conditions tab > select (vi) Total Shareholder Returns
- > click Add Criteria

B.Conditions (Criteria Filters)

- 1.Free Cash Flow select (more than) type (1) for the past select (1) financial year(s)
- 2. Revenue Growth select (more than) type (1) for the past select (1) financial year(s)
- 3. Gross Profit (Earnings) Margin select (more than) type (30) % for the past select (1) financial year(s)
- 4.Quality of Earnings select (more than) type (1) for the past select
- (1) financial year(s) 5.Total Shareholder Return - select (more than) type (5) % for the
- past select (3) financial year(s) 6.Total Shareholder Return – select (more than) type (5) % for the past select (5) financial year(s)
- > click Save Template > Create New Template type (Growth Companies) > click Create
- > click Save Template as > select Growth Companies > click Save
- > click Screen Now (may take a few minutes)
- > Sort By: Select (Revenue Growth) Select (Desc)
- > Mouse over stock name > Factsheet > looking for **Total Shareholder Return**

DAGANG NEXCHANGE BERHAD (4456)



Analysis

DNEX (4456.MY)						
Period		Dividend Capital Received Appreciation		Tota	Total Shareholder Return	
	5 Days		+0.045		i e	+8.04%
Short Term Return	10 Days	19	+0.095		•	+18.63 %
	20 Days	19	+0.095			+18.63 %
	3 Nonths	8	-0.120			-16.55 %
Medium Term Return	6 Nonths		-0.145			-19,33 %
	1 Year	0.005	-0.305			-32.86 %
	2 Years	0.006	+0.380			+171.56 %
Long Term Return	3 Years	0.006	+0.335			+126.30 %
	5 Years	0.011	+0.095			*20.78 %
Annualised Return	Annualised	a	62		ľ	+3.85 %

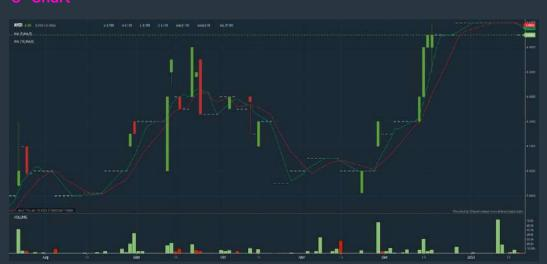
HIBISCUS PETROLEUM BERHAD (5199)



Analysis	

Period		Dividend Capital Received Appreciation		Total Shareholder Return	
	5 Days	9	+0.020	1	+1.86
Short Term Return	10 Days	Si .	+0.020	i.	+1.85
	20 Days	0.010	+0.020		+2.78
Medium Term Return	3 Wonths	0.010	+0.220		+26.14
	6 Months	0.010	+0.275		+34,55
	1 Year	0.020	+0.225		+28.00
	2 Years	0.035	+0.515		+94.02
Long Term Return	3 Years	0.035	+0.110	-	+14.65
	5 Years	0.035	+0.050		+8.10
Annualised Return	Annualised	12		1	+1.57

AYER HOLDINGS BERHAD (2305)





YER (2305.MY)					
Period		Dividend Received	Capital Appreciation	Total Shareholder Retu	ırn
	5 Days	2	-0.050		-0.76 %
Short Term Return	10 Days	-	-0.050		-0.76 %
	20 Days		*		3*3
	3 Months	ē	+0.350	•	+5,65 %
Medium Term Return	6 Nonths	2	+0.650	-	+11.02 %
Keturn	1 Year	0.100	+1.100		+22.62 %
	2 Years	0.141	+1.050		+21.65 %
Long Term Roturn	3 Years	0.186	+2.100		+51.37 %
	5 Years	0.236	+0.190	•	+7.48 %
Annualised Return	Annualised	ı	5	1	+1.45 %

Disclaimer: The information on this page is provided as a service to readers. It does not constitute financial advice and/or any investment recommendations. Past performance is not indicative of future



Price & Total Shareholder Return (as at Yesterday)

Fundamental Analysis

DEFINITION: Company is paying out dividend with low or moderate leverage.

CHART GUIDE: Total Shareholder Return (TSR) combines share price appreciation and distributions paid to show the total return to the shareholder expressed as a percentage.





ShareInvestor WebPro > Screener > Market Screener (FA & TA) > select BURSA > add criteria

A. Criteria

- > click Add Criteria
- Fundamental Analysis Conditions tab >select (i) Dividend Yield Fundamental Analysis Conditions tab >select (ii) Dividend Payout
- (Historical) Fundamental Analysis Conditions tab >select (iii) Total Debt To
- Fundamental Analysis Conditions tab >select (iv) Total Shareholder Returns Fundamental Analysis Conditions tab >select (v) Total Share-
- holder Returns
- Fundamental Analysis Conditions tab / >select (vi) CAGR of Dividend Per Share
- Fundamental Analysis Conditions tab >select (vii) CAGR of Dividend Per Share

B. Conditions (Criteria Filters)

- 1. Dividend Yield select (more than) type (1) % for the past select (1)
- 2. Dividend Payout (Historical) select (between) type (0.5) to type (1) times for the past select (1) financial year(s)
- 3. Total Debt to Equity select (less than) type (1) for the past select
- 4. Total Shareholder Return - select (more than) type (5) % for the past select (3) financial year(s)
- 5. Total Shareholder Return - select (more than) type (5) % for the past select (5) financial year(s)
- (30) % for the past select (5) financial year(s) 7. CAGR of Dividend Per Share – select (more than) type (1) % for the past select (5) financial year(s)
- > click Save Template > Create New Template type (Dividend Companies) > click Create
- > click Save Template as > select Dividend Companies >
- > click Screen Now (may take a few minutes)
- > Sort By: Select (Dividend Yield) Select (Desc)
- > Mouse over stock name > Factsheet > looking for Total Shareholder Return

Analysis

JAYCORP BERHAD (7152)

C² Chart



AYCORP (71	52.MY)				
Period		Dividend Received	Capital Appreciation	Total Shareholder Ret	urn
	5 Days	-	82		-
Short Term Return	10 Days	141	+0.010	ı	+1.41 9
	20 Days	w.	+0.015	ľ	+2.13 1
	3 Months	0.040	+0.020	•	+8.57
Medium Term Return	6 Months	0.040	+0.065	-	+16.03
(CESSEE)	1 Year	0.060	-0.025	•	+4.70
	2 Years	0.165	-0.120		+5.36 9
Long Term Return	3 Years	0.265	+0.195		+87.62
	5 Years	0.415	+0:080		+77.34
Annualised Return	Annualised	140			+12.14

UNITED PLANTATIONS BERHAD (2089)

C² Chart





Period		Dividend Capital Received Appreciation		Total Shareholder Return	
	5 Days	5	+0.080	l,	+0.52 %
Short Term Return	10 Days	s.	+0.220	i.	+1.44 %
	20 Days	14	+0.260	ı	+1.71 %
	3 Nonths	0.400	+1.380	-	+12.62
Medium Term	6 Months	0.400	+1.480	_	+13.43
Return	1 Year	1.250	+1.649		+20.96
	2 Years	2.200	+1.833		+29.55
Long Term Return	3 Years	3.450	+3.523		+58.32
	5 Years	6.350	+3.328		+79,64
Annualised Return	Annualised	13	8		+12.43

UCHI TECHNOLOGIES BERHAD (7100)

C² Chart





JCHITEC (710	00.MY)				
Period		Dividend Received	Capital Appreciation	Total Shareholder Re	turn
	5 Days	14	-0.110		-3.37 %
Short Term Return	10 Days	24	-0.110	•	-3.37 %
	20 Days	0.120	-0.230		-3.25 %
	3 Months	0.120	-0.110	1	+0.31 %
Medium Term Return	6 Nonths	0.120	+0.130	_	+8.28 %
Return	1 Year	0.230	+0.240		+16.15 %
	2 Years	0.415	+0.410		+30.11 %
Long Term Return	3 Years	0.575	+0.520		+41.63 %
	5 Years	0.870	+0.417		+47.09 %
Annualised Return	Annualised	28		_	+8.02 %

Disclaimer: The information on this page is provided as a service to readers. It does not constitute financial advice and/or any investment recommendations. Past performance is not indicative of future

BROKERS' CALL



Week: 13 January 2022 – 19 January 2	023	More Br	okers' Call
AMINVESTMENT BANK See More	Call	Target Price	Release Date
Top Glove Corporation Berhad (7113)	SELL	RM0.60	16 Jan 2023
Suria Capital Holdings Berhad (6521)	HOLD	RM1.15	17- Jan 2023
YTL Hospitality REIT (5109)	BUY	RM1.10	18 Jan 2023
APEX See More	Call	Target Price	Release Date
Aurelius Technologies Berhad (5302)	BUY	RM2.45	16 Jan 2023
Gadang Holdings Berhad (9261)	HOLD	RM0.34	19 Jan 2023
BIMB SECURITIES SDN BHD See More	Call	Target Price	Release Date
Maxis Berhad (6012)	HOLD	RM3.95	15 Jan 2023
Dagang Nexchange Berhad (4456)	BUY	RM0.77	18 Jan 2023
CGS CIMB See More	Call	Target Price	Release Date
Tenaga Nasional Berhad (5347)	ADD	RM13.60	13 Jan 2023
Infomina Berhad (0265)	ADD	RM1.70	17 Jan 2023
KENANGA See More	Call	Target Price	Release Date
HPP Holdings Berhad (0228)	OUTPERFORM	RM0.53	17 Jan 2023
Dialog Group Berhad (7277)	OUTPERFORM	RM3.10	18 Jan 2023
Ancom Nylex Berhad (4758)	OUTPERFORM	RM1.80	19 Jan 2023
MALACCA SECURITIES SDN BHD See More	Call	Target Price	Release Date
OM Holdings Limited (5298)	BUY	RM2.86	17 Jan 2023
MIDF See More	Call	Target Price	Release Date
Suria Capital Holdings Berhad (6521)	BUY	RM1.24	17 Jan 2023
Ranhill Utilities Berhad (5272)	BUY	RM0.67	18 Jan 2023
Mah Sing Group Berhad (8583)	BUY	RM0.75	19 Jan 2023
UOB KAYHIAN See More	Call	Target Price	Release Date
HSS Engineers Berhad (0185)	BUY	RM0.57	17 Jan 2023
TT Vision Holdings Berhad (0272)	BUY	RM1.08	18 Jan 2023

FRIDAY JAN 20 2023



DEFINITION: Top 9 stocks with Technical Analysis plus Pattern Matching by 60 pre-defined indicators by the system showing a higher probability of bullish sentiment on the share price.



ShareInvestor WebPro > Screener > Predefined TA Screens > select market BURSA > Most Long Signals > click Scan Results or mouse over each company



ECA INTEGRATED SOLUTION BERHAD (0267.MY)

ECA

Price updated at 19 Jan 2023 16:59

Last: 0.980	Change: +0.080	Volume: 572,134
Last: 0.960	Change (%): +8.89	Range: 0.890 - 1.020

TA Scanner Results based on historical data up to 19 Jan 2023

Condition	Signal	Explanation
Bollinger Band: Bullish Short Term Volatility Breakout and Trending	Long	1. Close price above upper bollinger band(33,1). 2. Volume above average volume(10). 3. Average volume(10) is above 300,000.
Bollinger Band: High Above Upper Bollinger Band	Neutral	 High above upper bollinger band(14,2). Average volume(5) is above 100,000.
CCI: Bearish CCI Overbought And Reversing	Short	1. CCI(26) above 100 and CCI(26) 1 day ago increasing for the last 3 days. 2. CCI(26) below CCI(26) 1 day ago
Candlestick: Bullish Engulfing	Long	Bullish: Engulfing
Chaikin Volatility: Increasing Chaikin Volatility	Neutral	Chaikin Volatility(10,10) has been increasing for 5 days
Donchian Channels: High Above Upper Donchian Channels	Long	High crossed above the upper Donchian Channel(14,4)
MA: Short Term Bullish Moving Average Crossover	Long	MA(10) crossed above MA(15) within the last 1 day.
Parabolic SAR: Bearish Parabolic SAR Reversal	Neutral	 Parabolic SAR 1 day ago above close price 1 day ago for the last 5 days. Parabolic SAR below close price
Volume: 10 Days large value Buy Up trade	Long	 1. 150K value Buy Up greater than Sell Down by 20% for 10 days. 2. 50K-100K value Buy Up greater than Sell Down by 20% for 10 days. 3. Average volume(10) is above 1000000
Volume: 5 Days large value Buy Up trade	Long	 1. 150K value Buy Up greater than Sell Down by 20% for 5 days. 2. 50K-100K value Buy Up greater than Sell Down by 20% for 5 days. 3. Average volume(10) is above 1000000
Williams %R: Bearish Williams %R	Short	1. Williams %R(26) between 0 and -20. 2. Average volume(5) is above 100,000.



UZMA BERHAD (7250.MY)

UZMA

Price updated at 19 Jan 2023 16:53

Last: 0.580	Change: -0.005	Volume: 27,895
Last: 0.360	Change (%): -0.85	Range: 0.560 - 0.580

TA Scanner Results based on historical data up to 19 Jan 2023

Condition	Signal	Explanation
Bollinger Band: Bullish Long Term Volatility Breakout and Trending	Long	 Close price above upper bollinger band(33,1). Volume above average volume(50). Average volume(50) is above 300,000.
Bollinger Band: Bullish Short Term Volatility Breakout and Trending	Long	 Close price above upper bollinger band(33,1). Volume above average volume(10). Average volume(10) is above 300,000.
Bollinger Band: High Above Upper Bollinger Band	Neutral	 High above upper bollinger band(14,2). Average volume(5) is above 100,000.
Candlestick: Bullish Engulfing	Long	Bullish: Engulfing
Donchian Channels: High Above Upper Donchian Channels	Long	High crossed above the upper Donchian Channel(14,4)
MACD: Bullish MACD Crossover	Long	1. MACD(12,26) diff line crossed above the MACD(12,26) signal line. 2. MACD Histogram(12,26) is above 0.
Price: New 52 Week High	Long	 Stock reach a new 52 week high. Average volume(30) is above 50000.
Williams %R: Bearish Williams %R	Short	 Williams %R(26) between 0 and -20. Average volume(5) is above 100,000.

Mi

TEXCHEM RESOURCES BERHAD (8702.MY)

TEXCHEM

Price updated at 19 Jan 2023 16:57

Last: 2.210	Change: +0.030	Volume: 15,366
Last: Z.ZIU	Change (%): +1.38	Range: 2.160 - 2.340

TA Scanner Results based on historical data up to 19 Jan 2023

Condition	Signal	Explanation
MA: Bullish Price Crossover	Long	 Close price crossed above MA(40) within the last 1 day. Previous day close price is below the MA(10) for the last 5 days
MACD: Bullish MACD Crossover	Long	1. MACD(12,26) diff line crossed above the MACD(12,26) signal line. 2. MACD Histogram(12,26) is above 0.
Parabolic SAR: Bearish Parabolic SAR Reversal	Neutral	 Parabolic SAR 1 day ago above close price 1 day ago for the last 5 days. Parabolic SAR below close price
RSI: Short Term RSI 50 Bullish Crossover	Long	1. RSI(20) crossed above 50 within the last 1 day and RSI(20) 1 day ago below 50 for the last 5 days. 2. Volume above average volume(125). 3. Average volume(5) is above 100,000.
Stochastic: Fast Stochastic Buy Signal	Long	 Fast Stochastic(15,5) %K crossed above 20. Fast Stochastic(15,5) %K 1 day ago was below 20 for the last 5 days. Average volume(30) is above 50000
Volume: Consecutive Days Of Increasing Average Volume	Long	 Average Volume(20) has been increasing over the last 2 weeks. Average volume(20) is above 100000

PELIKAN INT.CORPORATION BHD (5231.MY)

PELIKAN

Price updated at 19 Jan 2023 16:59

Change: +0.0 1	Change: +0.015	Volume: 119,951
Last: 0.455	Change (%): +3.41	Range: 0.430 - 0.465

TA Scanner Results based on historical data up to 19 Jan 2023

Condition	Signal	Explanation
Bollinger Band: Bullish Long Term Volatility Breakout and Trending	Long	 Close price above upper bollinger band(33,1). Volume above average volume(50). Average volume(50) is above 300,000.
Bollinger Band: Bullish Short Term Volatility Breakout and Trending	Long	 Close price above upper bollinger band(33,1). Volume above average volume(10). Average volume(10) is above 300,000.
Bollinger Band: High Above Upper Bollinger Band	Neutral	1. High above upper bollinger band(14,2). 2. Average volume(5) is above 100,000.
Price: New 52 Week High	Long	 Stock reach a new 52 week high. Average volume(30) is above 50000.
Volume: 10 Days large value Buy Up trade	Long	1. 150K value Buy Up greater than Sell Down by 20% for 10 days. 2. 50K-100K value Buy Up greater than Sell Down by 20% for 10 days. 3. Average volume(10) is above 1000000
Volume: 5 Days large value Buy Up trade	Long	1. 150K value Buy Up greater than Sell Down by 20% for 5 days. 2. 50K-100K value Buy Up greater than Sell Down by 20% for 5 days. 3. Average volume(10) is above 1000000
Volume: Volume Spike	Long	 Volume is more than 500% above average volume(10). Volume above 200000. Close price above 0.10

Disclaimer:

The information on this page is provided as a service to readers. It does not constitute financial advice and/or any investment recommendations. Past performance is not indicative of future results. We assume no liability for damages resulting from or arising out of the use of such information. It would be best if you did your own research to make your personal investment decisions wisely or consult a licenced investment advisor.





SASBADI HOLDINGS BERHAD (5252.MY)

SASBADI

Price updated at 19 Jan 2023 16:51

Last: 0.125	Change: -	Volume: 844
Last: 0.123	Change (%): -	Range: 0.120 - 0.125

TA Scanner Results based on historical data up to 19 Jan 2023

Condition	Condition Circuit Funtamentary		
	Signal	Explanation	
Bollinger Band: Bullish Long Term Volatility Breakout and Trending	Long	 Close price above upper bollinger band(33,1). Volume above average volume(50). Average volume(50) is above 300,000. 	
Bollinger Band: Bullish Lower Bollinger Band Support	Long	 Low 1 day ago below lower bollinger band(20,2). Close above close 1 day ago. Average volume(5) is above 100,000. 	
Bollinger Band: Bullish Short Term Volatility Breakout and Trending	Long	 Close price above upper bollinger band(33,1). Volume above average volume(10). Average volume(10) is above 300,000. 	
Bollinger Band: High Above Upper Bollinger Band	Neutral	 High above upper bollinger band(14,2). Average volume(5) is above 100,000. 	
Donchian Channels: High Above Upper Donchian Channels	Long	High crossed above the upper Donchian Channel(14,4)	
MACD: Bullish MACD Crossover	Long	1. MACD(12,26) diff line crossed above the MACD(12,26) signal line. 2. MACD Histogram(12,26) is above 0.	
Parabolic SAR: Bearish Parabolic SAR Reversal	Neutral	 Parabolic SAR 1 day ago above close price 1 day ago for the last 5 days. Parabolic SAR below close price 	

MALAYAN CEMENT BERHAD (3794.MY)

MCEMENT

Price updated at 19 Jan 2023 16:57

Last: 2.240	Change: +0.100	Volume: 15,579
Last: 2.240	Change (%): +4.67	Range: 2.120 - 2.240

TA Scanner Results based on historical data up to 19 Jan 2023

Condition	Signal	Explanation
Chaikin Volatility: Increasing Chaikin Volatility	Neutral	Chaikin Volatility(10,10) has been increasing for 5 days
DM: Bullish Directional Movement	Long	-DI(14) crossed below +DI(14)
MA: Bullish Price Crossover	Long	Close price crossed above MA(40) within the last 1 day. Previous day close price is below the MA(10) for the last 5 days
Parabolic SAR: Bearish Parabolic SAR Reversal	Neutral	Parabolic SAR 1 day ago above close price 1 day ago for the last 5 days. Parabolic SAR below close price
RSI: Short Term RSI 50 Bullish Crossover	Long	1. RSI(20) crossed above 50 within the last 1 day and RSI(20) 1 day ago below 50 for the last 5 days. 2. Volume above average volume(125). 3. Average volume(5) is above 100,000.
Stochastic: Fast Stochastic Buy Signal	Long	1. Fast Stochastic(15,5) %K crossed above 20. 2. Fast Stochastic(15,5) %K 1 day ago was below 20 for the last 5 days. 3. Average volume(30) is above 50000

Disclaimer: The information on this page is provided as a service to readers. It does not constitute financial advice and/or any investment recommendations. Past performance is not indicative of future results. We assume no liability for damages resulting from or arising out of the use of such information. It would be best if you did your own research to make your personal investment decisions wisely or consult a licenced investment advisor.

BANK ISLAM MALAYSIA BERHAD (5258.MY)

BIMB

Price updated at 19 Jan 2023 16:55

2 500	Change: -	Volume: 4,938
Last: 2.500	Change (%): -	Range: 2.490 - 2.510

TA Scanner Results based on historical data up to 19 Jan 2023

Condition	Signal	Explanation
Candlestick: Bullish Hammer	Long	Bullish: Hammer
Chaikin Volatility: Decreasing Chaikin Volatility	Neutral	Chaikin Volatility(10,10) has been decreasing for 5 days
Volume: 10 Days large value Buy Up trade	Long	1. 150K value Buy Up greater than Sell Down by 20% for 10 days. 2. 50K-100K value Buy Up greater than Sell Down by 20% for 10 days. 3. Average volume(10) is above 1000000
Volume: 5 Days large value Buy Up trade	Long	1. 150K value Buy Up greater than Sell Down by 20% for 5 days. 2. 50K-100K value Buy Up greater than Sell Down by 20% for 5 days. 3. Average volume(10) is above 1000000
Williams %R: Bullish Williams %R	Long	1. Williams %R(26) between -80 and -100. 2. Average volume(5) is above 100,000.



VINVEST CAPITAL HOLDINGS BERHAD (0069.MY)

VINVEST

Price updated at 19 Jan 2023 16:55

0 105	Change: -0.005	Volume: 309,251
Last: 0.195	Change (%): -2.50	Range: 0.190 - 0.200

TA Scanner Results based on historical data up to 19 Jan 2023

Condition	Signal	Explanation
Bollinger Band: Bullish Long Term Volatility Breakout and Trending	Long	 Close price above upper bollinger band(33,1). Volume above average volume(50). Average volume(50) is above 300,000.
Bollinger Band: Bullish Short Term Volatility Breakout and Trending	Long	 Close price above upper bollinger band(33,1). Volume above average volume(10). Average volume(10) is above 300,000.
Candlestick: Bullish Harami	Long	Bullish: Harami
Volume: Consecutive Days Of Increasing Average Volume	Long	1. Average Volume(20) has been increasing over the last 2 weeks. 2. Average volume(20) is above 100000



DSR TAIKO BERHAD

DSR

Price updated at 19 Jan 2023 08:57

0.010	Change: -	Volume: -
Last: 0.910	Change (%): -	Range: 0.910 - 0.910

TA Scanner Results based on historical data up to 19 Jan 2023

Condition	Signal	Explanation
Donchian Channels: High Above Upper Donchian Channels	Long	High crossed above the upper Donchian Channel(14,4)
MA: Medium Term Bullish Moving Average Crossover	Long	MA(25) crossed above MA(50) within the last 1 day.
MA: Short Term Bullish Moving Average Crossover	Long	MA(10) crossed above MA(15) within the last 1 day.



o it's a new year and everyone is busy penning down their resolutions and aspirations. Interestingly, a common theme is making M-O-N-E-Y!!!

According to the Statista Global Consumer Survey, 39% of people said their New Year's resolutions for 2023 were "to save more money." Apparently, this was the fourth most common resolution behind exercising more, eating healthier and losing weight. Knowledge-base researcher and services provider, MoneyPenny's survey of 1,000 workers in the US, found making more money was the number one priority.

For those of you who are resolute on making your money work for you in 2023, it's a good thing we have some knowledgeable and experienced investment mentors in Malaysia. Inve\$t caught up with ten of these renowned investment educators to speak of their goals and to take a peek into their perspectives of the local retail investors, a segment growing in importance and influence each day.

HAT ARE YOUR ASPIRATIONS TOWARDS THE **DEMOGRAPHICS OF STUDENTS ATTENDING YOUR PROGRAMMES IN 2023?**

The common theme from the educators were hopes that more women and the next-gen would join the investing foray. Generally, they just hoped the investing population would rise further in 2023.

Mohd Faisal bin Sinnamitin (Master Trainer and Portfolio manager) of Mamu Trading Solution noted that the pandemic-led lockdowns have dramatically changed the learning landscape. With virtual classes emerging as a learning option, he was pleased to notice the rise in women homemakers entering the investment arena to supplement their income, with a notable rise as well among working women investing for the medium to long term. He also noticed that more retirees were turning to investing on Bursa Malaysia to complement their EPF savings. From a racial breakdown, Faisal said more Malays and Indians were showing interest in equity with a rising awareness among Malays of the Zakat Saham contribution.

KC Lau from KC Lau.com hoped for more income earners' involvement in investing and for them to be more empowered of their finances, while JT Low from S8 Pte Ltd hoped to see more investment objectives transcend personal gains towards generational wealth.

Datuk Haji Mohd Asri Ahmad from Asri Ahmad Academy hoped to educate more youngsters about stock investment, and to empower them with the knowledge to identify scam campaigns. Nadjmin

bin Md. Wahi from CGS-CIMB Securities Sdn Bhd too sees the importance of this group he categorises as those aged 35 and below, as they are the future and teaching them will 'shape their perspectives in time to come, when their investments intensify.

My aspiration is to further increase the involvement of women in stock investment. 55

> Nadjmin bin Md. Wahi, Remisier CGS-CIMB Securities Sdn Bhd



According to Nadjmin, the low involvement of women in the stock market was a loss, because women have the characteristics of a good and distinctive stock investor compared to men.

While the racial demographics did not matter to him, he acknowledged that the equity holdings and the distribution of national wealth still did not reflect the Malays and Bumiputera as the majority group.

Muhamad Firdaus bin Majid of Althea Quant Sdn Bhd hoped to attract a range of students to his programmes, including women, young adults, and retirees and to see a diverse racial distribution among the students.

"Having a diverse student body helps to create a more inclusive and welcoming learning environment for all. Our goal is for our training programs to be accessible and welcoming to people from all walks of life, and for our student body to reflect the diverse and vibrant community that we serve," he said.

HAT ARE YOUR PEEVES AND PRAISES WHEN IT **COMES TO YOUR STUDENTS?**

"Many of my students are trying to change their lives through stock investing. They pursue the knowledge relentlessly and think positive. These people have my utmost admiration," shared Nadjmin.

Dato' Dr Nazri Khan (DDNK) from Vega Hermosa also expressed his admiration for students who were focused on learning the investment strategies to improve their lives. Kelvin Yap from Round & Surge echoed this sentiment, expressing his admiration for the pro-active students who were not afraid to ask questions and were persistent on learning from failed or successful trades.

"This shows that we are on the right track to meet our objectives," Kelvin added.

The students who are disciplined and are quick to abide by the rules of investing won the awe of both Fred Tam, Founder and Investment Trainer at F1 Academy of Technical Analysis and KC Lau of KCLau.com.

An investor's biggest mistakes are often when investments are made for personal gains like greed or falling for pyramid schemes.

JT Low. Founder & Director of StockAid Pro



On the flipside, the investment educators were unanimous on their disapproval of students who were reckless in their investing regime and more focused on making a quick buck.

Datuk Haji Asri Ahmad concurred, adding that it is difficult advising students who lacked the patience and 'acted like a gambler in the stock market' despite having learned the fundamentals of investment goals, risk-return and strategies.

It is the right time to hold cash and invest only when the right opportunity appears. Traders should trade with calculated risk. ""

Datuk Haji Asri Ahmad, Founder, Asri Ahmad Academy



HAT IS THE INVESTING STRATEGY IN 2023, AS **RISING INFLATION, RISING INTEREST RATES** AND A WEAK CURRENCY AFFECT LOCAL **COMPANIES?**

Kelvin thinks there will still be potential stocks to profit from, as businesses will find their way to maintain competitiveness, while the "Hot-Money" will need to keep their funds rolling for profits in the market. However, he warned that the funds in the financial market will be less than it was in 2020, due to central banks reducing money supply with higher interest rate and lower

Long term investors should focus on companies that are institutional funds friendly and have the intention to increase their stock's valuation for business expansion. **JJ**

Kelvin Yap, Founder, Round & Surge





quantitative easing. Therefore, the institutional funds will be more selective on their investments based on the sector.

Dato' Dr Nazri Khan sees 2023 as a year to look out for the eventual economic recovery and more importantly, for the market to bounce

back.



Maintain defensive stance, manage risks, be aware and look out for future tailwinds.

> Dato' Dr Nazri Khan, Stock Investment Mentor - Vega Hermosa

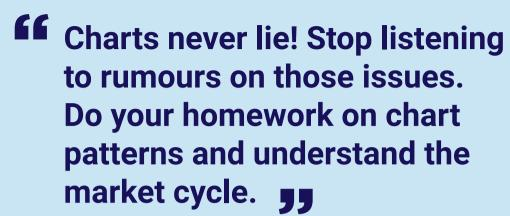
Nor Akmar Abdullah from CGS-CIMB Securities is upbeat on the investing prospects and profit potential.

66 All bad news has already been priced in.

Nor Akmar binti Abdullah, Remisier & FBR - CGS-CIMB Securities Sdn Bhd



Meanwhile Nadjmin too is upbeat on the investing prospects in 2023. He reminds that any time is a good time for stock investment. "When the market is weak, stock investors have the opportunity to find discounts. When the market is strong, stock traders have the opportunity to find profit," he said, adding that the country's fundamentals are strong, therefore any fall in the market will be temporary.



Mohd Faisal bin Sinnamitin, Master trainer and Portfolio manager - Mamu Trading Solution



Meanwhile, Fred thinks that the economic indicators point to trading in liquid assets like stocks as a better investment decision as opposed to buying illiquid assets like properties. He pointed out that F1 Academy's TAD system has been adept at picking winning stocks.

JT Low suggested a 3-step approach to reap in the returns for 2023 and beyond. #1: Seek visible, growing and sustainable dividends. #2: Seek value amongst well-managed businesses, and #3: Implement dollar cost or value averaging.

KC Lau opined that investors should think longer term and seek out good companies with good service/products and a resilient management team. Firdaus, on the other hand, advised investors to look for investments with lower volatility and a good return on investment in order to protect against the risks associated with rising inflation, rising interest rates, and weak currency. He said that they should watch out for geopolitical tensions and inflationary pressures. By monitoring these trends, they can make more informed decisions and protect their investments. Firdaus shared

an additional tip - to take advantage of the tax incentives and investment subsidies dished out by the government to help local companies cope with the current market conditions.

Investors need to diversify their portfolios across different asset classes and geographical regions to help reduce risk and maximise returns. **""**

Muhamad Firdaus bin Majid, Founder and Chief Operating Officer - Althea Quant Sdn Bhd



OU HAVE ACHIEVED YOUR INVESTMENT GOALS AND MADE SOME HANDSOME GAINS. HOW **WOULD YOU SPEND IT?**

A definitive stressed by these educators is that whether it is the bulls or the bears that rule the market, money is always there to be made. Here's how they would spend their spoils:

"A G-wagon!" declared Nor Akmar with a smile, while Fred was set on packing his suitcase for travels.

Low was quick to say he fully intends to compound it, but not before he splurges on a good meal or two. Similarly, Kelvin sees the duality of investment and personal fulfilment.

"I'd set aside a portion of gains to diversify into foreign markets in growing stocks and adding more funds to our short term trading capital. The rest will be set aside for charity purposes and of course a vacation with the family," he said.

Lau saw himself investing his spoils back into the business to elevate his offerings, while Nadjmin said philanthropy topped his priorities. Faisal broke it down to contributions to Zakat Saham, sedekah or charity, personal savings and not forgetting splurging on the family, but he was quick to add that indulging in a luxury branded item was definitely not on his list!

Firdaus told Inve\$t that he'd use some of his gains to invest for the security of his future, while the rest would go towards treating himself and his family to some well-deserved experiences and luxuries. He'd also like to give back to the community and support causes that are important to him.

For DDNK, it was family-first, while Asri saw himself giving back to the society in various ways.



My goal is to stay healthy and to make more money.

Fred Tam, Founder - F1 Academy of Technical **Analysis**

THEIR PERSONAL **GOALS FOR 2023**

We all have our personal goals, aspirations that ground us yet inspire us to reach for the stars. Here's what drives our favourite investment educators:

"To help our clients make good profits and earn 6 figures every month. Also, there's room for expansion in discretionary and IVT that I hope to achieve within 5 years." Nor Akmar Abdullah, CGS-CIMB Securities.

"My goal for 2023 is to start my own stock investing class and expand my presence in social media. I want to develop myself professionally and build collaborations to better cultivate the public's

"I wish to embark my daughter on her own path of investing. She will be 3 in 2023!" JT Low, S8 Pte Ltd

I would love to make a positive impact to another 100,000 families in terms of their money management. 55



KC Lau, Financial author, educator and trainer - KC Lau.com

"To continue to grow and learn in my career, while also maintaining a healthy work-life balance. Personally, I hope to continue to work on my own personal development, focusing on things like physical fitness,

interest in stock investment." Nadjmin bin Md. Wahi, CGS-CIMB Securities.

"Personally, I would like to expand my knowledge of financial markets, especially the global markets. I wish to expose Bursa Malaysia to more people and help them understand and appreciate the value of investing. No doubt, savings are good, but investing offers better opportunities for wealth creation." Mohd Faisal bin Sinnamitin, Mamu **Trading Solution.**

mental health, and personal growth. Professionally, I hope to continue to advance in my career, taking on new challenges and responsibilities, and expanding my skills and expertise." Muhamad Firdaus bin Majid, Althea Quant Sdn. Bhd.

"My hope for the new upcoming year has always been the same for the past few years - that is to be a better Muslim." DDNK, Vega Hermosa.

"I hope to train more youngsters especially university students about financial management and stock investment." Kelvin Yap, Round & Surge.

BNM MAINTAINS OVERNIGHT POLICY RATE AT 2.75PC

At its meeting on Thursday January 19, the Monetary Policy Committee (MPC) of Bank Negara Malaysia decided to maintain the Overnight Policy Rate (OPR) at 2.75 percent. The global economy continues to be weighed down by elevated cost pressures, higher interest rates, and COVID-19-related disruptions in China. These factors more than offset the support from positive labour market conditions, and the full reopening of economies and international borders. Headline inflation moderated slightly from high levels in recent months. However, core inflation remains above historical averages. Central banks are expected to continue raising interest rates, albeit at a slower pace, to manage inflationary pressures. This will continue to pose headwinds to the global growth outlook. On the other hand, growth in China is expected to improve once the current COVID-19 wave subsides. The growth outlook remains subject to downside risks, including an escalation of geopolitical tensions, weaker-than-expected growth outturns in major economies, and a sharp tightening in financial market conditions.

Economic growth for 2022 expected to exceed earlier projected range

For Malaysia, the latest data indicated continued economic expansion in the final quarter of last year on account of resilient domestic demand. As a result, growth for 2022 is expected to exceed the earlier projected range of 6.5% - 7.0%. Coming off a strong performance in 2022, growth in 2023 is expected to moderate amid a slower global economy. Growth will remain supported by domestic demand. Household spending will be underpinned by sustained improvements in employment and income prospects. Tourist arrivals have continued to rise, further lifting the tourism-related sectors. The realisation of multiyear infrastructure projects will support investment activity. Downside

risks to the domestic economy continue to stem from a weaker-thanexpected global growth, higher risk aversion in global financial markets amid more aggressive monetary policy tightening in major economies, further escalation of geopolitical conflicts, and re-emergence of significant supply chain disruptions.

Headline and core inflation expected to moderate in 2023

Headline inflation has averaged 3.4% for the period January-November 2022. As projected, headline inflation peaked in 3Q 2022, while underlying inflation, as measured by core inflation, has averaged 2.9% up to November 2022. Over the course of 2023, headline and core inflation are expected to moderate but remain at elevated levels amid lingering demand and cost pressures. Existing price controls and fuel subsidies, and the remaining spare capacity in the economy, will continue to partly contain the extent of upward pressures to inflation. The balance of risk to the inflation outlook is tilted to the upside and remains highly subject to any changes to domestic policy on subsidies and price controls, as well as global commodity price developments.

At current OPR level, the stance remains accommodative & supportive

The decision allows the MPC to assess the impact of the cumulative past OPR adjustments, given the lag effects of monetary policy on the economy. At the current OPR level, the stance of monetary policy remains accommodative and supportive of economic growth. Further normalisation to the degree of monetary policy accommodation would be informed by the evolving conditions and their implications to the domestic inflation and growth outlook. The MPC will continue to calibrate the monetary policy settings that balance the risks to domestic inflation and sustainable growth.

STABILISING PERIOD IN THE YEAR OF THE RABBIT - HSBC: PROJECTED 4% GDP GROWTH STILL A ROBUST RATE

According to HSBC's Global Research Economics team, the year of the Rabbit would be a stabilising period that could see Malaysia's gross domestic product (GDP) growth moderate from the expected 8.4% for 2022 to 4% in 2023, although the latter figure may still be considered a "robust" expansion rate. The team said at the HSBC 2023 Asian Outlook conference on Monday (16Jan) Malaysia has been a clear regional outperformer in a turbulent 2022, experiencing a GDP year-on-year (y-o-y) growth of 14.2% for the first nine months of last year, making it Asean's top performer for the second consecutive quarter in the third quarter of 2022 (3Q22).

Malaysia benefitting from its well-diversified mix of **exports**

Despite a cooling trade cycle, Malaysia's external engine remained surprisingly resilient in the second half of 2022, benefitting from its welldiversified mix of exports. While some commodity prices cooled, they have stayed at an elevated level, boosting the country's energy exports. Meanwhile, Malaysia's electronics exports have defied the global trend, pushing its trade surplus to a historic high. Malaysia's booming domestic demand has been the main growth driver, reflecting a continued reopening tailwind. Underpinned by an ongoing improvement in its labour market, retail sales have seen speedy recovery, with consumption of goods and most services exceeding pre-pandemic levels, except for some tourism-related sectors.

China's reopening will benefit Malaysia and neighbouring economies

According to the co-head of Asian economics research Frederic Neumann, he predicted that Bank Negara would have to raise interest rates in the second quarter of 2023 – most likely to 3.5% – to keep a lid on lingering upward price pressures spilling over from last year due to the country's extraordinary economic resilience. He added Malaysia would remain one of the key beneficiaries of the supply chain "rejigging" that is occurring across Asia. He expects high amounts of foreign direct investments continuing to pour into the country that would lead to further expansions in its export capacity. China's reopening will benefit Malaysia's economy, just as it will for other neighbouring economies. This is because China is a major export partner for Malaysia, which means the commodity angle would be positive. More importantly, Chinese companies are also investing in the country, particularly in the manufacturing sector, adding that bilateral travel would also benefit the tourism sector.

2023 Inflation trajectory will depend on new 2023 Budget

The team also pointed out that while the local inflation rate has remained largely under control, in fact the lowest in Asean thanks to generous governmental subsidies, it has nonetheless accelerated. In particular, core inflation recently overshot 4% y-o-y, reflecting booming local demand. A large part of the inflation trajectory in 2023 will depend on the new Budget (2023). All in all, the team believes that core inflation will likely remain sticky and high in the near term and, as such, has recently upgraded the average core inflation to 3% for both 2022 and 2023.

FBM KLCI expected to hit 1,570 points by end 2023

Meanwhile, HSBC head of equity strategy for Asia-Pacific, Herald van der Linde, is expecting the FBM KLCI to hit 1,570 points by the year-end, representing a slight upside to its current standing. He said the rationale for the forecast is the local bourse's "stable" characteristic. When markets are down, investors want to be in Malaysia because it does not recede as much as the other countries. Conversely, if markets

go into a recovery mode, as we are expecting in 2023, Malaysia is not expected to catch up as much either. It is steadier than many other bourses in the region.

Strong rebound expected in China from 2Q23

On a separate note, the team is bullish about China, projecting it to stretch its GDP growth to 5.8% next year from the 5% forecast for this year. Chief economist for Greater China Liu Jing expects a strong rebound in the Middle Kingdom from 2Q23, the same quarter she believes the country will fully re-emerge from the lockdown effects. Consumption, which has been a laggard so far, is expected to come back to record a growth level of approximately 8% in 2023. When China emerges from pandemic, the impact of housing market policy support will also materialise, giving way to what should be a modest rebound in the housing sector this year.

Van der Linde said the environment for Asian equities in 2023 would be constructive and the team remains overweight on China and India, expecting them to be the fastest growing markets this year. Being selective on Asean and Thailand remains the favourite market.

Commenting on how the team sees the US Federal Reserve behaving this year - which has been and will continue to be the other major factor influencing market movement aside from the reopening of China - he sees the Fed to be holding on to its rate of around 5%, before pivoting by the middle of 2024.

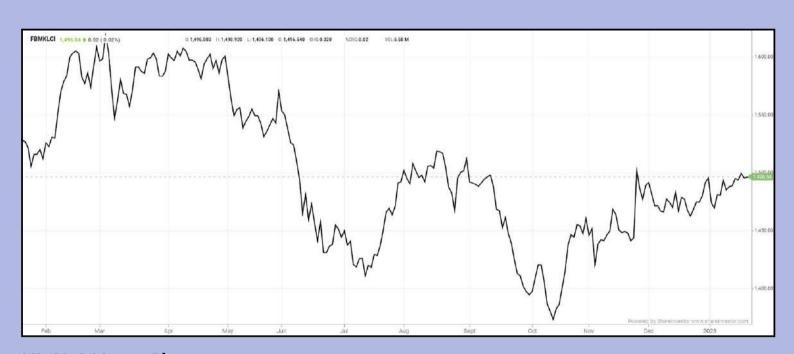
CLOSURE OF BURSA MALAYSIA IN CONJUNCTION WITH LUNAR NEW YEAR 2023

Bursa Malaysia and all its subsidiaries will be closed on Monday, 23 January 2023 and Tuesday, 24 January 2023 in conjunction with Lunar New Year 2023. The Exchange and its subsidiaries will resume operations on Wednesday, 25 January 2023.

Note From Publisher: In view of the extended Lunar New Year holidays and shortened trading week, Inve\$t will take a break next Friday January 27th. The next issue of Inve\$t will be on Friday February 3rd.

EYE ON THE MARKETS

This week, on Friday (20Jan), the Ringgit opened at 4.3005 against the USD from 4.3330 on Monday (16Jan). Meanwhile, the Ringgit was 3.2538 to the Sing Dollar on Friday (20Jan). On Monday (16Jan), the FBM KLCI opened at 1494.81. As at Friday (20Jan) 10:00am, the FBM KLCI is up 1.9 points for the week at 1496.71. Over in US, the overnight Dow Jones Industrial Average closed down 252.40 points (-0.76%) to 33,044.56 whilst the NASDAQ shed 104.74 points (-0.96%) to 10,852.27.



KLCI 1 Year Chart





Over 5 trading days



- ShareInvestor WebPro (www.shareinvestor.com/my)
- Price > Stock Prices
 Select Market: NASDAQ / NYSE / IDX / SET / HKEX / SGX (One bourse at a time)
 select Stocks Tab

4. select Ranking Top Gainers or Top Losers (Over 5 Trading Days)
5. Mouse over Column Layout > select Edit Customs > select Name > select Last Done Price > select 5 Days Change > select 52 Weeks High > select 52 Weeks Low > Mouse Over Column Layout > select Custom

NASDAQ (USD)

Top Gainers					
Name	Last Done	Change Over 5 Days	52 Weeks High	52 Weeks Low	
MERCADOLIBRE INC	1,072.740	+48.430	1,275.820	600.685	
ATRION CORP	658.200	+25.980	783.800	534.990	
BOOKING HOLDINGS INC	2,315.400	+14.060	2,715.660	1,616.850	
NATIONAL INSTRUMENTS CORP	53.770	+13.600	54.690	29.810	
HESKA CORP	86.030	+12.560	154.845	57.832	

Top Losers					
Name	Last Done	Change Over 5 Days	52 Weeks High	52 Weeks Low	
CREDIT ACCEPTANCE CORPORATION	381.430	-37.040	648.950	358.000	
ASML HOLDING NV EURO.09 NY REGISTRY SHS 2012	630.250	-29.440	738.880	363.150	
FIRST CITIZENS BANCSHARES INC NRTH	790.230	-29.300	914.715	598.010	
SHOCKWAVE MEDICAL INC	175.410	-24.850	320.540	113.360	
SOLAREDGE TECHNOLOGIES INC	286.720	-22.740	375.900	190.150	

NYSE (USD)

lop Gainers						
Name	Last Done	Change Over 5 Days	52 Weeks High	52 Weeks Low		
FAIR ISAAC CORP	623.860	+18.280	640.500	340.480		
RESMED INC	229.300	+15.300	262.380	189.400		
SERVICENOW INC	428.430	+15.170	621.410	337.000		
ALPHA METALLURGICAL RESOURCES INC	168.720	+12.000	186.980	55.980		
DOMINOS PIZZA INC	348.850	+11.230	474.920	299.410		

Top Losers					
Name	Last Done	Change Over 5 Days	52 Weeks High	52 Weeks Low	
BERKSHIRE HATHAWAY INC	461,949.990	-19,071.010	544,389.260	393,012.250	
NORTHROP GRUMMAN CORP	442.310	-45.670	556.270	364.620	
AUTOZONE INC	2,327.540	-41.340	2,610.050	1,703.320	
MARKEL CORP	1,371.730	-30.260	1,519.245	1,064.090	
GRAHAM HOLDINGS CO	605.130	-27.980	664.370	525.580	

IDX (Rupiah)

Top damers					
Name	Last Done	Change Over 5 Days	52 Weeks High	52 Weeks Low	
INDO TAMBANGRAYA MEGAH TBK	36,850.000	+1975.000	45,650.000	20,375.000	
UNITED TRACTORS	26,250.000	+1300.000	36,200.000	22,100.000	
BANK MANDIRI (PERSERO) TBK	9,750.000	+550.000	11,000.000	7,025.000	
TRANSCOAL PACIFIC TBK	8,025.000	+550.000	11,800.000	6,725.000	
RODA VIVATEX	12,900.000	+525.000	17,000.000	6,700.000	

lop Losers					
Name	Last Done	Change Over 5 Days	52 Weeks High	52 Weeks Low	
METROPOLITAN KENTJ	37,075.000	-1,025.000	46,200.000	16,950.000	
INDOSTERLING TECHNOMEDIA TBK	2,090.000	-880.000	9,400.000	2,090.000	
MIDI UTAMA INDONES	3,060.000	-620.000	4,890.000	1,910.000	
PIONEERINDO GOURMET INTERNATIONAL	2,690.000	-620.000	7,750.000	2,690.000	
MASKAPAI REASURANSI INDONESIA TBK	4,980.000	-570.000	6,500.000	2,870.000	

SET (Thai Baht)

Top Gainers				
Name	Last Done	Change Over 5 Days	52 Weeks High	52 Weeks Low
FE	220.000	+50.000	246.000	158.500
BKI	293.000	+9.000	295.000	263.000
KWC	252.000	+7.000	320.000	233.000
MOSHI	45.000	+5.250	45.000	31.250
NSI	213.000	+3.000	214.000	84.000

iop Losers				
Name	Last Done	Change Over 5 Days	52 Weeks High	52 Weeks Low
DELTA	862.000	-10.000	990.000	287.000
OHTL	464.000	-6.000	610.000	316.000
NEW	83.000	-6.000	123.000	46.000
ВН	211.000	-5.000	241.000	135.000
PTECH	18.900	-3.800	30.750	16.300

HKEX (HKD)

Top damers					
Name	Last Done	Change Over 5 Days	52 Weeks High	52 Weeks Low	
NOAH HOLDINGS PRIVATE WEALTH AND AS	288.000	+20.400	307.800	200.800	
CHINA TOURISM GROUP DUTY FREE CORP	251.200	+19.200	255.200	120.000	
TENCENT HOLDINGS LIMITED	382.800	+18.800	462.478	188.213	
STAR CM HOLDINGS LIMITED	68.300	+17.800	73.350	32.550	
ASYMCHEM LABORATORIES (TIANJIN) CO	131.800	+15.700	213.857	80.350	

Top Losers					
Name	Last Done	Change Over 5 Days	52 Weeks High	52 Weeks Low	
YUM CHINA HOLDINGS INC	450.600	-18.200	473.000	281.000	
JD.COM INC	231.800	-15.600	308.200	138.900	
MEITUAN	160.200	-12.800	242.400	103.500	
HONG KONG EXCHANGES & CLEARING	361.400	-8.800	483.600	208.200	
BAIDU INC	125.100	-7.500	165.600	73.700	

SGX (SGD)

Top Gainers				
Name	Last Done	Change Over 5 Days	52 Weeks High	52 Weeks Low
JMH USD	51.890	+1.920	62.100	42.600
JARDINE C&C	28.590	+1.030	36.850	20.120
CITYDEV	8.070	+0.360	8.579	6.607
VENTURE	18.050	+0.230	18.650	15.710
DIGILIFE TECH	1.400	+0.210	2.110	1.100

Top Losers				
Name	Last Done	Change Over 5 Days	52 Weeks High	52 Weeks Low
IFAST	5.090	-0.750	7.480	3.540
UOB	29.210	-0.710	33.330	25.910
NIO INC. USD OV	10.830	-0.550	25.350	9.000
KHONG GUAN	1.260	-0.240	1.560	1.200
HAW PAR	9.350	-0.160	12.280	8.980

Disclaimer: The information on this page is provided as a service to readers. It does not constitute financial advice and/or any investment recommendations. Past performance is not indicative of future results. We assume no liability for damages resulting from or arising out of the use of such information. It would be best if you did your own research to make your personal investment decisions wisely or consult a licenced investment advisor.

RESTRATEGISE BUSINESS MODELS AMID ELEVATED ESG CONCERNS



Devanesan Evanson

Chief Executive Officer, Minority **Shareholders Watch** Group

ith news that local companies are failing to comply with the environmental, social and governance (ESG) requirements which have been on the radar in recent years, it is easy to discern that Malaysian companies have not upped their game in incorporating ESG issues into their business. However, it would be unfair for us to paint all companies with the same brush. We have seen many instances of companies changing course to better adapt themselves in an evolving business climate that revolves around the ESG agenda.

For instance, in a recently concluded AGM, an East Malaysia diversified conglomerate told shareholders that it is reviewing its exploration and mining activities due to elevated concerns

towards ESG. The Company embarked on the gold mining business in 2015, before the ESG topic gained investors' attention. The Company said it is looking to work with parties who are capable of extracting gold in a more sustainable and environmentally friendly manner rather than the widely-used but highly controversial cyanide leaching method. In addition, it does not rule out the possibility of exiting the mining business entirely. Cyanide is commonly used in the carbon-in-leach process to extract gold from ore. However, the chemical compound is highly toxic, causing potential hazards to the environment, ecosystems, and people, as we have seen in the case of the Bukit Koman, Pahang gold mining issue back in the late 2000s and early 2010s. Should the Company decide to pull out from the gold mining business, this would be a costly venture for the Company and its shareholders as millions of ringgits have been raised and spent on this venture over the years. On top of that, there is a risk that the Company may be required to impair and write off the carrying amount of exploration expenditure recognised as part of its assets in the balance sheet.

In another instance, Bursa Malaysia-listed Perak Transit Berhad recently walked away from a joint venture (JV) that undertakes limestone and silica sand mining activities in Perak. Perak Transit is tasked to carry out project management services for the mining sites under a JV agreement with its JV partner Gemas Perunding Sdn Bhd. Perak Transit in an announcement to Bursa Malaysia dated 7 December 2022 said the JV agreement was terminated due to concerns about the environmental impact caused by the limestone and silica sand mining operations. It hopes the cessation of the mining management operations (a non-core business) would improve its ESG and corporate governance standards and reduce its overall carbon footprint.



CONCLUSION

The mining industry is often considered a "villain" in the context of environmental sustainability, notwithstanding their contribution to providing the necessary raw materials for economic activities. Hence, it is not surprising to see companies re-strategise their business models due to anticipated or actual intense pressure from key stakeholders, including regulatory authorities, investors and lenders. This has prompted them to rapidly integrate sustainable practices into their decision-making processes.

With that, businesses have no choice but to seek new avenues for future earnings growth, pressed by the ESG agenda, which puts a strain on the operations of high carbon footprint activities. As it is, it is up to leaders to walk the talk. By setting the tone at the top and acknowledging the importance of ESG and sustainability to businesses, management and boards can better address ESG issues as a strategic imperative for long-term performance. Shareholders' activism also plays a critical role in advocating ESG causes, with investors doing their part by scrutinising companies' commitments and efforts to emission reduction, net zero emission, and decarbonisation.

Lastly, we are also seeing the emergence of detailed reporting standards, frameworks and recommendations that put resourceintensive companies, e.g., mining, minerals, utilities, and oil companies, under tremendous pressure to keep tabs and report on their emissions and carbon footprint in detail. After all, it takes collective effort to foster corporate cultures that take sustainability matters seriously.

Lim Cian Yai

Manager, Corporate Monitoring

INSIDER ACTIVITY

FRIDAY JAN 20, 2023 Invest

DEFINITION: Insider Activity shows the trades made by substantial shareholders or directors of the company. Purchases by the directors and company share buyback may indicate the share price is undervalued and brings confidence to the price trend of the share price.



ShareInvestor WebPro > Fundamental > Insider Trades > click Search tab > Select Bursa > click Stock name > scroll up and leave at <Select Counter> Type Date Range for Announcement Date > click Search

Notice Period is 08 January – 14 January 2023									
Effective Change Date	Stock Name	Buyer/ Seller Name [Classification]	Bought / (Sold) ['000]	No. of S After Tra	de ['000]				
			Total	Total	% Held				
05 Jan 2023 - 06 Jan 2023	3A	MR TEO KWEE HOCK [SSH]	350	45,038	9.21				
04 Jan 2023 - 04 Jan 2023	ABMB	EMPLOYEES PROVIDENT FUND BOARD [SSH]	-120	162,319	10.485				
03 Oct 2022 - 03 Oct 2022	ADVPKG	MR PETER LING EE KONG [SSH]	0.2	2,066	10.389				
03 Oct 2022 - 03 Oct 2022	ADVPKG	MR PETER LING EE KONG [DIR/CEO]	0.2	2,066	10.389				
10 Jan 2023 - 10 Jan 2023	AEON	EMPLOYEES PROVIDENT FUND BOARD [SSH]	248	154,342	10.993				
				-					
09 Jan 2023 - 09 Jan 2023	AEON	EMPLOYEES PROVIDENT FUND BOARD [SSH]	-150	154,095	10.975				
06 Jan 2023 - 06 Jan 2023	AEON	EMPLOYEES PROVIDENT FUND BOARD [SSH]	-21	154,245	10.986				
05 Jan 2023 - 05 Jan 2023	AEON	EMPLOYEES PROVIDENT FUND BOARD [SSH]	-40	154,266	10.988				
10 Jan 2023 - 10 Jan 2023	AIRPORT	EMPLOYEES PROVIDENT FUND BOARD [SSH]	160	260,313	15.689				
11 Jan 2023 - 11 Jan 2023	AIRPORT	KUMPULAN WANG PERSARAAN (DIPERBADANKAN) [SSH]	50	103,758	6.253				
09 Jan 2023 - 09 Jan 2023	AIRPORT	EMPLOYEES PROVIDENT FUND BOARD [SSH]	-257	260,154	15.68				
10 Jan 2023 - 10 Jan 2023	AIRPORT	KUMPULAN WANG PERSARAAN (DIPERBADANKAN) [SSH]	90	103,708	6.25				
09 Jan 2023 - 09 Jan 2023	AIRPORT	KUMPULAN WANG PERSARAAN (DIPERBADANKAN) [SSH]	175	103,618	6.245				
		, , , , , ,		-					
05 Jan 2023 - 05 Jan 2023	AIRPORT	EMPLOYEES PROVIDENT FUND BOARD [SSH]	283	260,410	15.695				
04 Jan 2023 - 04 Jan 2023	AIRPORT	EMPLOYEES PROVIDENT FUND BOARD [SSH]	250	260,127	15.678				
11 Jan 2023 - 11 Jan 2023	AMBANK	ANZ GROUP HOLDINGS LIMITED [SSH]	716,841	716,841	21.661				
11 Jan 2023 - 11 Jan 2023	AMBANK	ANZ BH PTY LTD [SSH]	716,841	716,841	21.661				
04 Jan 2023 - 04 Jan 2023	AMBANK	EMPLOYEES PROVIDENT FUND BOARD [SSH]	-1,826	312,044	9.429				
11 Jan 2023 - 11 Jan 2023	ANCOMNY	DATO' SIEW KA WEI [DIR/CEO]	36	23,816	19.86				
10 Jan 2023 - 12 Jan 2023	ANCOMNY	DATO' SIEW KA WEI [DIR/CEO]	-5,906	204,240	22.486				
10 Jan 2023 - 12 Jan 2023	ANCOMNY	DATO' SIEW KA WEI [SIH]	-5,906	204,240	22.486				
10 Jan 2023 - 11 Jan 2023	ANCOMNY	MR SIEW KA KHEONG [DIR/CEO]	-5,000	50,169	5.523				
10 Jan 2023 - 11 Jan 2023	ANCOMNY	MR SIEW KA KHEONG [SSH]	-5,000	50,169	5.523				
09 Jan 2023 - 11 Jan 2023	ANCOMNY	SIEW NIM CHEE & SONS SDN. BHD. [SSH]	-5,000	48,150	5.301				
09 Jan 2023 - 09 Jan 2023	ANCOMNY	DATO' SIEW KA WEI [DIR/CEO]	7,984	23,780	19.83				
05 Jan 2023 - 09 Jan 2023	ANCOMNY	DATO' SIEW KA WEI [SSH]	86	210,146	23.153				
05 Jan 2023 - 09 Jan 2023	ANCOMNY	DATO' SIEW KA WEI [DIR/CEO]	86	210,146	23.153				
05 Jan 2023 - 09 Jan 2023	ANCOMNY	MR SIEW KA KHEONG [SSH]	7,984	55,169	6.078				
05 Jan 2023 - 09 Jan 2023	ANCOMNY	MR SIEW KA KHEONG [DIR/CEO]	7,984	55,169	6.078				
10 Jan 2023 - 10 Jan 2023	ASIAFLE	DATO' LIM SOON HUAT [SSH]	111	91,385	46.909				
10 Jan 2023 - 10 Jan 2023	ASIAFLE	DATO' LIM SOON HUAT [DIR/CEO]	111	91,385	46.909				
06 Jan 2023 - 09 Jan 2023	ASIAFLE	DATO' LIM SOON HUAT [DIR/CEO]	68	91,274	46.852				
06 Jan 2023 - 09 Jan 2023	ASIAFLE	DATO' LIM SOON HUAT [SSH]	68	91,274	46.852				
10 Jan 2023 - 10 Jan 2023	ASTRO	EMPLOYEES PROVIDENT FUND BOARD ("EPF") [SSH]	-8,500	264,876	5.08				
09 Jan 2023 - 09 Jan 2023	ASTRO	EMPLOYEES PROVIDENT FUND BOARD ("EPF") [SSH]	-9,000	273,376	5.243				
06 Jan 2023 - 06 Jan 2023	ASTRO	EMPLOYEES PROVIDENT FUND BOARD ("EPF") [SSH]	-3,823	282,376	5.415				
05 Jan 2023 - 05 Jan 2023	ASTRO	EMPLOYEES PROVIDENT FUND BOARD ("EPF") [SSH]	-8,090	286,199	5.489				
04 Jan 2023 - 04 Jan 2023	ASTRO	EMPLOYEES PROVIDENT FUND BOARD ("EPF") [SSH]	-9,000	294,289	5.644				
10 Jan 2023 - 10 Jan 2023	AXREIT	EMPLOYEES PROVIDENT FUND BOARD [SSH]	750	296,154	17.01				
09 Jan 2023 - 09 Jan 2023	AXREIT	EMPLOYEES PROVIDENT FUND BOARD [SSH]	-228	295,404	16.967				
06 Jan 2023 - 06 Jan 2023	AXREIT	EMPLOYEES PROVIDENT FUND BOARD [SSH]	-132	295,632	16.98				
04 Jan 2023 - 04 Jan 2023	AXREIT	EMPLOYEES PROVIDENT FUND BOARD [SSH]	-8	295,764	16.988				
10 Jan 2023 - 10 Jan 2023	BAUTO	EMPLOYEES PROVIDENT FUND BOARD [SSH]	-1,864	181,262	15.568				
10 Jan 2023 - 10 Jan 2023	BAUTO	PRUDENTIAL PLC [SSH]	381	59,593	5.118				
		EMPLOYEES PROVIDENT FUND BOARD [SSH]							
09 Jan 2023 - 09 Jan 2023	BAUTO		-606	183,126	15.728				
09 Jan 2023 - 11 Jan 2023	BAUTO	DATO' AMER HAMZAH BIN AHMAD [SSH]	310	174,712	15.004				
09 Jan 2023 - 11 Jan 2023	BAUTO	DATO' SRI YEOH CHOON SAN [SSH]	310	174,303	14.968				
09 Jan 2023 - 11 Jan 2023	BAUTO	DATO' SRI YEOH CHOON SAN [DIR/CEO]	310	174,303	14.968				
09 Jan 2023 - 11 Jan 2023	BAUTO	DATO' LEE KOK CHUAN [DIR/CEO]	310	173,946	14.938				
09 Jan 2023 - 11 Jan 2023	BAUTO	DATO' LEE KOK CHUAN [SSH]	310	173,946	14.938				
09 Jan 2023 - 11 Jan 2023	BAUTO	DYNAMIC MILESTONE SDN BHD [SSH]	310	170,268	14.622				
06 Jan 2023 - 06 Jan 2023	BAUTO	EMPLOYEES PROVIDENT FUND BOARD [SSH]	-958	183,732	15.78				
06 Jan 2023 - 06 Jan 2023	BAUTO	KUMPULAN WANG PERSARAAN (DIPERBADANKAN) [SSH]	-188	58,559	5.029				
05 Jan 2023 - 06 Jan 2023	BAUTO	DATO' AMER HAMZAH BIN AHMAD [SSH]	160	174,402	14.979				
05 Jan 2023 - 06 Jan 2023	BAUTO	DATO' SRI YEOH CHOON SAN [DIR/CEO]	160	173,993	14.944				
05 Jan 2023 - 06 Jan 2023	BAUTO	DATO' SRI YEOH CHOON SAN [SSH]	160	173,993	14.944				
05 Jan 2023 - 06 Jan 2023	BAUTO	DATO' LEE KOK CHUAN [DIR/CEO]	160	173,636	14.913				
05 Jan 2023 - 06 Jan 2023	BAUTO	DATO' LEE KOK CHUAN [SSH]	160	173,636	14.913				
05 Jan 2023 - 06 Jan 2023	BAUTO	DYNAMIC MILESTONE SDN BHD [SSH]	160	169,958	14.597				
09 Jan 2023 - 10 Jan 2023	BESHOM	MR TAN KENG KANG [SSH]	177	77,449	25.808				
09 Jan 2023 - 10 Jan 2023	BESHOM	MR TAN KENG KANG [DIR/CEO]	177	77,449	25.808				
09 Jan 2023 - 10 Jan 2023	BESHOM	MADAM PHAN VAN DENH [SSH]	177	77,449	25.808				
09 Jan 2023 - 10 Jan 2023	BESHOM	TAN KAI HEE FAMILY HOLDINGS SDN BHD [SSH]	177	63,426	21.134				
04 Jan 2023 - 04 Jan 2023	ВІМВ	EMPLOYEES PROVIDENT FUND BOARD [SSH]	-120	319,208	14.811				
11 Jan 2023 - 11 Jan 2023	BJCORP	TAN SRI DATO' SERI VINCENT TAN CHEE YIOUN [SSH]	-80,000	1,219,261	21.837				
11 Jan 2023 - 11 Jan 2023	BJCORP	LIM LENG BUNG [SSH]	80,000	400,000	7.164				
10 Jan 2023 - 12 Jan 2023	BJCORP	TAN SRI DATO' SERI VINCENT TAN CHEE YIOUN [DIR/CEO]	-81,000	1,242,830	22.259				
09 Jan 2023 - 09 Jan 2023	BJCORP	MISS CHRYSEIS TAN SHEIK LING [DIR/CEO]	40,000	80,486	1.442				
06 Jan 2023 - 09 Jan 2023	BJCORP	TAN SRI DATO' SERI VINCENT TAN CHEE YIOUN [DIR/CEO]	-115,950	1,323,830	23.71				

Notice Period is 08 Janu	ary – 14 Janı	uary 2023			
Effective Change Date	Stock Name	Buyer/ Seller Name [Classification]	Bought / (Sold) ['000]	No. of S After Tra	
			Total	Total	% Held
06 Jan 2023 - 09 Jan 2023	BJCORP	TAN SRI DATO' SERI VINCENT TAN CHEE YIOUN [SSH]	-115,000	1,299,261	23.27
10 Jan 2023 - 10 Jan 2023	BJFOOD	TAN SRI DATO' SERI VINCENT TAN CHEE YIOUN [SSH]	-17,000	972,016	55.408
05 Jan 2023 - 06 Jan 2023	BJFOOD	TAN SRI DATO' SERI VINCENT TAN CHEE YIOUN [SSH]	-20,400	989,016	56.377
05 Jan 2023 - 05 Jan 2023	BJFOOD	BERJAYA CORPORATION BERHAD [SSH]	-14,600	941,958	53.695
05 Jan 2023 - 05 Jan 2023	BJFOOD	BERJAYA GROUP BERHAD [SSH]	-14,600	941,958	53.695
05 Jan 2023 - 05 Jan 2023	BJFOOD	JUARA SEJATI SDN BHD [SSH]	-14,600	200,155	11.409
06 Jan 2023 - 06 Jan 2023	BJLAND	TAN SRI DATO' SERI VINCENT TAN CHEE YIOUN [SSH]	50	4,286,140	87.108
06 Jan 2023 - 06 Jan 2023 06 Jan 2023 - 06 Jan 2023	BONIA	MR CHIANG SANG SEM [DIR/CEO]	5	145,234	72.257 66.016
10 Jan 2023 - 10 Jan 2023	BORNOIL	MR CHIANG SANG SEM [SSH] DATUK JOSEPH LEE YOK MIN @ AMBROSE [DIR/CEO]	2,000	1,562,217	16.144
10 Jan 2023 - 10 Jan 2023	CAREPLS	MADAM YEW YEE PENG [DIR/CEO]	-3,504	53,524	9.347
10 Jan 2023 - 11 Jan 2023	CAREPLS	MADAM YEW YEE PENG [SIN/CEO]	-3,504	53,524	9.347
10 Jan 2023 - 11 Jan 2023	CAREPLS	THINKING CAP SDN. BHD. [SSH]	-3,504	53,024	9.26
10 Jan 2023 - 11 Jan 2023	CAREPLS	MR YEW TZE LEONG [SSH]	-3,504	53,024	9.26
10 Jan 2023 - 11 Jan 2023	CAREPLS	MADAM YEW MEI SZE [SSH]	-3,504	53,024	9.26
10 Jan 2023 - 11 Jan 2023	CCK-WA	TAN SRI DATUK TIONG SU KUOK [DIR/CEO]	-69	132,690	42.076
11 Jan 2023 - 11 Jan 2023	CFM	TAN SRI DATUK SERI (DR) MAZLAN BIN LAZIM [DIR/CEO]	-50	83	0.032
11 Jan 2023 - 11 Jan 2023	CFM	DATO' SRI DR PANG CHOW HUAT [SSH]	1,910	138,096	52.911
06 Jan 2023 - 06 Jan 2023	CGB	MR LEE CHEE VUI [DIR/CEO]	-1,075	10,503	7.381
06 Jan 2023 - 06 Jan 2023	CGB	MR LEE CHEE VUI [SSH]	-1,075	10,503	7.381
06 Jan 2023 - 06 Jan 2023	CGB	MR SOO YU CHAI [SSH]	-1,075	9,453	6.643
06 Jan 2023 - 06 Jan 2023	CGB	RYRT HOLDINGS SDN. BHD. [SSH]	-1,075	9,453	6.643
09 Jan 2023 - 12 Jan 2023	CHINHIN	DATUK SERI CHIAU BENG TEIK JP [SSH]	3,543	989,642	55.93
09 Jan 2023 - 12 Jan 2023	CHINHIN	DATUK SERI CHIAU BENG TEIK JP [DIR/CEO]	3,543	989,642	55.93
11 Jan 2023 - 11 Jan 2023	CHOOBEE	MADAM LIM MEE HWA [SSH]	54	11,641	5.936
11 Jan 2023 - 11 Jan 2023	CHOOBEE	MR YEO SENG CHONG [SSH]	54	11,641	5.936
11 Jan 2023 - 11 Jan 2023	CHOOBEE	YEOMAN CAPITAL MANAGEMENT PTE LTD [SSH]	54	10,404	5.306
11 Jan 2023 - 11 Jan 2023	CHOOBEE	YEOMAN 3-RIGHTS VALUE ASIA FUND VCC [SSH]	54	10,178	5.191
12 Jan 2023 - 12 Jan 2023	CIMB	KUMPULAN WANG PERSARAAN (DIPERBADANKAN) [SSH]	-1,000	708,874	6.66
10 Jan 2023 - 10 Jan 2023	CIMB	EMPLOYEES PROVIDENT FUND BOARD [SSH]	119	1,356,570	12.72
11 Jan 2023 - 11 Jan 2023	CIMB	KUMPULAN WANG PERSARAAN (DIPERBADANKAN) [SSH]	-1,000	709,874	6.66
10 Jan 2023 - 10 Jan 2023	CIMB	KUMPULAN WANG PERSARAAN (DIPERBADANKAN) [SSH]	-500	710,874	6.67
09 Jan 2023 - 09 Jan 2023	CIMB	EMPLOYEES PROVIDENT FUND BOARD [SSH]	-1,172	1,356,451	12.72
06 Jan 2023 - 06 Jan 2023	CIMB	EMPLOYEES PROVIDENT FUND BOARD [SSH]	-2,884	1,357,623	12.73
06 Jan 2023 - 06 Jan 2023	CIMB	KUMPULAN WANG PERSARAAN (DIPERBADANKAN) [SSH]	1,087	711,374	1.04
05 Jan 2023 - 05 Jan 2023	CIMB	EMPLOYEES PROVIDENT FUND BOARD [SSH]	-7,382	1,360,507	12.76
04 Jan 2023 - 04 Jan 2023	CIMB	EMPLOYEES PROVIDENT FUND BOARD [SSH]	-5,518	1,367,889	12.83
06 Jan 2023 - 06 Jan 2023	CITAGLB	MR CHEN KHAI VOON [SSH]	-10,000	101,388	5.355
06 Jan 2023 - 06 Jan 2023	COMCORP	JT CONGLOMERATE SDN BHD [SSH]	1	216,058	56.486
06 Jan 2023 - 06 Jan 2023	COMCORP	DATUK TAN KAK SENG [SSH]	1	216,058	56.486
10 Jan 2023 - 12 Jan 2023	CRG	DATO' SRI CHIANG FONG YEE [DIR/CEO]	734	278,382	34.554
10 Jan 2023 - 12 Jan 2023	CRG	DATO' SRI CHIANG FONG YEE [SSH]	734	254,212	31.554
10 Jan 2023 - 10 Jan 2023	CTOS	EMPLOYEES PROVIDENT FUND BOARD [SSH]	705	163,721	7.088
09 Jan 2023 - 09 Jan 2023	CTOS	EMPLOYEES PROVIDENT FUND BOARD [SSH]	430	163,017	7.057
06 Jan 2023 - 06 Jan 2023	CTOS	EMPLOYEES PROVIDENT FUND BOARD [SSH]	-503	162,587	7.038
05 Jan 2023 - 05 Jan 2023	CTOS	EMPLOYEES PROVIDENT FUND BOARD [SSH]	505	163,090	7.06
04 Jan 2023 - 04 Jan 2023	CTOS	EMPLOYEES PROVIDENT FUND BOARD [SSH]	206	162,586	7.038
10 Jan 2023 - 10 Jan 2023	CYL	MR CHEN YAT LEE [SSH]	-40	34,562	34.562
10 Jan 2023 - 10 Jan 2023	CYL	MR CHEN YAT LEE [DIR/CEO]	-40	34,562	34.562
09 Jan 2023 - 09 Jan 2023	CYL	MR CHEN YAT LEE [DIR/CEO]	-200	34,602	34.602
09 Jan 2023 - 09 Jan 2023	CYL	MR CHEN YAT LEE [SSH]	-200	34,602	34.602
12 Jan 2023 - 12 Jan 2023	CYPARK	MR CHUNG CHEE YANG [SSH]	200	75,900	9.915
11 Jan 2023 - 11 Jan 2023	CYPARK	MR CHUNG CHEE YANG [SSH]	500	75,700	9.889
10 Jan 2023 - 10 Jan 2023	CYPARK	MR CHUNG CHEE YANG [SSH]	200	75,200	9.824
09 Jan 2023 - 09 Jan 2023	DIALOG	EMPLOYEES PROVIDENT FUND BOARD [SSH]	643	817,587	14.49
10 Jan 2023 - 10 Jan 2023	DIALOG	KUMPULAN WANG PERSARAAN (DIPERBADANKAN) [SSH]	2,000	548,779	9.72
09 Jan 2023 - 09 Jan 2023	DIALOG	KUMPULAN WANG PERSARAAN (DIPERBADANKAN) [SSH]	298	546,779	9.69
06 Jan 2023 - 06 Jan 2023	DIGI	EMPLOYEES PROVIDENT FUND BOARD [SSH]	15	1,166,497	9.943
04 Jan 2023 - 04 Jan 2023	DPHARMA	EMPLOYEES PROVIDENT FUND BOARD [SSH]	-1.025	95,558	10.035
10 Jan 2023 - 10 Jan 2023	DSONIC	MR CHEW BEN BEN [SSH]	-1,025	166,477	5.877
06 Jan 2023 - 06 Jan 2023	DSS	ENCIK MOHAMAD ISMAIL BIN ABU BAKAR [DIR/CEO]	-510	305	0.064
04 Jan 2023 - 04 Jan 2023	ECONBHD	EMPLOYEES PROVIDENT FUND BOARD [SSH]	-510	122,024	8.608
06 Jan 2023 - 09 Jan 2023	EG	DATO' TERENCE TEA YEOK KIAN [SSH]	-2,079	34,708	8.48
06 Jan 2023 - 09 Jan 2023	EG	JUBILEE INDUSTRIES HOLDINGS LTD. [SSH]	-1,279	34,508	8.431
06 Jan 2023 - 09 Jan 2023	EG	ACCRELIST LIMITED [SSH]	-1,279	34,508	8.431
11 Jan 2023 - 12 Jan 2023	ELKDESA	MR TEOH HOCK (HALL® TEW HOCK CHALLSSH)	170	125,500	41.391
11 Jan 2023 - 12 Jan 2023	ELKDESA	MR TEOH HOCK CHAI @ TEW HOCK CHAI [SSH]	170	125,500	41.391
06 Jan 2023 - 09 Jan 2023	ELKDESA	TEOH SENG KAR [DIR/CEO]	201	1,970	0.65
09 Jan 2023 - 10 Jan 2023	EMETALL	MR TAN KIAN CHUAN [SSH]	-7,500	25,505	9.222

Disclaimer: The Information in Insider Activity is extracted from www.shareinvestor.com/fundamental/insider-trades. The information on this page is provided as a service to readers. It does not constitute financial advice and/or any investment recommendations. We assume no liability for damages resulting from or arising out of the use of such information. Whilst every effort is made to ensure accuracy, the information presented is not the official record of shareholder fillings. Readers are advised to read the original filings on the Burea Malaysia washelded to the original state of the sta







StromWatch Asia Tele:+65.9817.3378 Email: ll.stromasia@gmail.com WWW.STROMWATCH.SWISS

Notice Period is 08 Janua	ary – 14 lan	uary 2023				Notice Period is 08 Janu	iar <u>v – 14 lan</u>	uary 2023			
Effective Change Date	Stock Name	Buyer/ Seller Name [Classification]	Bought / (Sold) ['000]	No. of S After Tra	de ['000]	Effective Change Date	Stock Name	Buyer/ Seller Name [Classification]	Bought /(Sold) ['000]	No. of S After Trac	de ['000]
09 Jan 2023 - 10 Jan 2023	EMETALL	ENVY VENTURE SDN. BHD. [SSH]	-7,500	Total 19,071	% Held 6.896	10 Jan 2023 - 10 Jan 2023	INARI	EMPLOYEES PROVIDENT FUND BOARD [SSH]	Total 3,108	Total 397,947	% Held 10.661
04 Jan 2023 - 05 Jan 2023	EMETALL	MR TAN KIAN CHUAN [SSH]	-5,000	33,005	11.934	09 Jan 2023 - 09 Jan 2023	INARI	EMPLOYEES PROVIDENT FUND BOARD [SSH]	500	394,839	10.578
10 Jan 2023 - 10 Jan 2023	F&N	EMPLOYEES PROVIDENT FUND BOARD [SSH]	20	48,830	13.313	10 Jan 2023 - 10 Jan 2023	INARI	KUMPULAN WANG PERSARAAN (DIPERBADANKAN) [SSH]	-441	351,168	9.407
09 Jan 2023 - 09 Jan 2023 05 Jan 2023 - 05 Jan 2023	F&N F&N	EMPLOYEES PROVIDENT FUND BOARD [SSH] EMPLOYEES PROVIDENT FUND BOARD [SSH]	19	48,810 48,771	13.308	06 Jan 2023 - 06 Jan 2023 04 Jan 2023 - 04 Jan 2023	INARI	EMPLOYEES PROVIDENT FUND BOARD [SSH] EMPLOYEES PROVIDENT FUND BOARD [SSH]	872 3,242	394,339 393,467	10.564
04 Jan 2023 - 04 Jan 2023	F&N	EMPLOYEES PROVIDENT FUND BOARD [SSH]	30	48,771	13.297	10 Jan 2023 - 10 Jan 2023	INNATURE	PRUDENTIAL PLC [SSH]	200	41,476	5.876
12 Jan 2023 - 12 Jan 2023	FAVCO	ENCIK MAZLAN BIN ABDUL HAMID [DIR/CEO]	-50	2,786	1.193	10 Jan 2023 - 10 Jan 2023	INNATURE	EASTSPRING INVESTMENTS BERHAD [SSH]	200	35,297	5
09 Jan 2023 - 09 Jan 2023	FLBHD	MR LIN HAO WEN [SSH]	-3,600	27,002	12.435	05 Jan 2023 - 05 Jan 2023	IOICORP	EMPLOYEES PROVIDENT FUND BOARD [SSH]	57	653,406	10.525
09 Jan 2023 - 09 Jan 2023	FLBHD	MR LIN HAO WEN [DIR/CEO]	-3,600	27,002	12.435	09 Jan 2023 - 09 Jan 2023	IOIPG	EMPLOYEES PROVIDENT FUND BOARD [SSH]	424	442,172	8.031
05 Jan 2023 - 05 Jan 2023	FLBHD	MR WONG YOKE NYEN [DIR/CEO] KUMPULAN WANG PERSARAAN (DIPERBADANKAN) [KWAP]	-305	1,905	0.877	06 Jan 2023 - 06 Jan 2023	IOIPG	EMPLOYEES PROVIDENT FUND BOARD [SSH]	168 622	441,747 441,579	8.023 8.02
12 Jan 2023 - 12 Jan 2023	GAMUDA	[SSH]	-305	147,913	5.65	05 Jan 2023 - 05 Jan 2023 06 Jan 2023 - 09 Jan 2023	JHM	EMPLOYEES PROVIDENT FUND BOARD [SSH] DATO' SERI TAN KING SENG [DIR/CEO]	50	192,180	31.713
11 Jan 2023 - 11 Jan 2023	GAMUDA	KUMPULAN WANG PERSARAAN (DIPERBADANKAN) [KWAP] [SSH]	-1,210	148,219	5.66	06 Jan 2023 - 09 Jan 2023	JHM	DATO' SERI TAN KING SENG [SSH]	50	192,180	31.713
09 Jan 2023 - 09 Jan 2023	GAMUDA	EMPLOYEES PROVIDENT FUND BOARD (EPF BOARD) [SSH]	100	404,162	15.44	11 Jan 2023 - 11 Jan 2023	JSB	MR ABDULLAH FAROFF BIN HUSAIN [SSH]	1,055	18,804	5.323
10 Jan 2023 - 10 Jan 2023	GAMUDA	DATO' IR HA TIING TAI [DIR/CEO]	1,642	30,984	1.183	10 Jan 2023 - 10 Jan 2023	JSB	MR ABDULLAH FAROFF BIN HUSAIN [SSH]	365	17,749	5.025
09 Jan 2023 - 09 Jan 2023	GAMUDA	KUMPULAN WANG PERSARAAN (DIPERBADANKAN) [KWAP] [SSH]	-100	149,429	5.71	10 Jan 2023 - 10 Jan 2023 10 Jan 2023 - 10 Jan 2023	KAWAN	MR GAN THIAM HOCK [DIR/CEO] MR GAN THIAM HOCK [SSH]	-304	25,473 25,473	7.042
04 Jan 2023 - 04 Jan 2023	GAMUDA	EMPLOYEES PROVIDENT FUND BOARD (EPF BOARD) [SSH]	540	404,062	15.45	04 Jan 2023 - 04 Jan 2023	KERJAYA	EMPLOYEES PROVIDENT FUND BOARD [SSH]	-118	89,152	7.07
10 Jan 2023 - 10 Jan 2023	GASMSIA	LEMBAGA TABUNG HAJI [SSH]	-40	91,094	7.095	10 Jan 2023 - 10 Jan 2023	ККВ	MR KHO POK TONG [SSH]	10	113,166	39.194
09 Jan 2023 - 09 Jan 2023	GASMSIA	LEMBAGA TABUNG HAJI [SSH]	-150 256	91,134	7.098	10 Jan 2023 - 10 Jan 2023	ККВ	MR KHO POK TONG [DIR/CEO]	10	113,166	39.194
09 Jan 2023 - 09 Jan 2023 09 Jan 2023 - 09 Jan 2023	GIIB	MR CHEN KHAI VOON [SSH] MR YEE VOON HON [SSH]	35,470	137,008 126,641	20.091	10 Jan 2023 - 11 Jan 2023	KOSSAN	TAN SRI DATO' LIM KUANG SIA [SSH]	3,655	1,254,670	49.171
09 Jan 2023 - 09 Jan 2023	GIIB	MR WONG WENG YEW [DIR/CEO]	-35,470	580	0.098	10 Jan 2023 - 11 Jan 2023 10 Jan 2023 - 11 Jan 2023	KOSSAN	TAN SRI DATO' LIM KUANG SIA [DIR/CEO] MR LIM KUANG YONG [SSH]	3,655 3,655	1,254,670 1,247,560	48.893
12 Jan 2023 - 12 Jan 2023	HARBOUR	SAMARANG UCITS - SAMARANG ASIAN PROSPERITY [SSH]	128	25,180	6.318	10 Jan 2023 - 11 Jan 2023	KOSSAN	MR LIM KUANG WANG [SSH]	3,655	1,246,473	48.85
11 Jan 2023 - 11 Jan 2023	HARBOUR	SAMARANG UCITS - SAMARANG ASIAN PROSPERITY [SSH]	4	25,052	6.285	10 Jan 2023 - 11 Jan 2023	KOSSAN	MR LIM LENG BUNG [SSH]	3,655	1,246,277	48.843
10 Jan 2023 - 10 Jan 2023 09 Jan 2023 - 09 Jan 2023	HARBOUR HARBOUR	SAMARANG UCITS - SAMARANG ASIAN PROSPERITY [SSH] SAMARANG UCITS - SAMARANG ASIAN PROSPERITY [SSH]	91	25,048 24,997	6.284	10 Jan 2023 - 11 Jan 2023	KOSSAN	KOSSAN HOLDINGS (M) SDN BHD [SSH]	3,655	1,244,473	48.772
06 Jan 2023 - 06 Jan 2023	HARBOUR	SAMARANG UCITS - SAMARANG ASIAN PROSPERITY [SSH] SAMARANG UCITS - SAMARANG ASIAN PROSPERITY [SSH]	137	24,997	6.272	09 Jan 2023 - 09 Jan 2023 05 Jan 2023 - 05 Jan 2023	KPSCB KPSCB	MR KOH POH SENG [SSH] MR KOH POH SENG [SSH]	2	68,183 68,182	46.124 46.122
09 Jan 2023 - 09 Jan 2023	HARNLEN	MR LOW QUEK KIONG [SSH]	-188,861	324,580	60.846	10 Jan 2023 - 10 Jan 2023	KYM	DATO LIM KHENG YEW [SSH]	500	52,300	34.455
09 Jan 2023 - 09 Jan 2023	HARNLEN	MR LOW QUEK KIONG [DIR/CEO]	-188,861	324,580	60.846	10 Jan 2023 - 10 Jan 2023	КҮМ	MR LIM TZE THEAN [DIR/CEO]	500	24,150	15.91
09 Jan 2023 - 09 Jan 2023	HARNLEN	PUAN SRI DATIN CHAN PUI LEORN [SSH]	-195,733	320,783	60.134	10 Jan 2023 - 10 Jan 2023	KYM	MR LIM TZE THEAN [SSH]	500	24,150	15.91
09 Jan 2023 - 09 Jan 2023 09 Jan 2023 - 09 Jan 2023	HARNLEN	PUAN SRI DATIN CHAN PUI LEORN [DIR/CEO] MR LOW KOK YONG [SSH]	-195,733 -195,733	320,783 320,751	60.134	10 Jan 2023 - 10 Jan 2023	KYM	WEST RIVER CAPITAL SDN BHD [SSH]	500	13,000	8.564
09 Jan 2023 - 09 Jan 2023	HARNLEN	MR LOW KOK YONG [DIR/CEO]	-195,733	320,751	60.128	09 Jan 2023 - 09 Jan 2023	L&PBHD	MR ONG KAH HONG [DIR/CEO]	-90	27,820	4.968
09 Jan 2023 - 09 Jan 2023	HARNLEN	MR LOW KOK YAOW [SSH]	-195,733	319,756	59.942	09 Jan 2023 - 09 Jan 2023	L&PBHD	MISS PHOON YEE MIN [DIR/CEO]	-150	100	0.018
09 Jan 2023 - 09 Jan 2023	HARNLEN	MR LOW KOK YAOW [DIR/CEO]	-195,733	319,756	59.942	13 Jan 2023 - 13 Jan 2023	LBS	LBS BINA GROUP BERHAD [SSH]	50	17,871	1.139
09 Jan 2023 - 09 Jan 2023	HARNLEN	MR LOW KWEK LEE [SSH]	-188,861	308,199	57.776	09 Jan 2023 - 09 Jan 2023 09 Jan 2023 - 09 Jan 2023	LEESK	DATO' LEE KONG SIM [SSH] DATO' LEE KONG SIM [DIR/CEO]	4,000	101,859	63.105 63.105
09 Jan 2023 - 09 Jan 2023 09 Jan 2023 - 09 Jan 2023	HARNLEN	MR LOW KWEK LEE [DIR/CEO] MR LOW KUECK SHIN [DIR/CEO]	-18,886 -188,861	308,199	57.776 57.751	09 Jan 2023 - 09 Jan 2023	LEESK	MR LEE AH BAH @ LEE SWEE KIAT [SSH]	4,000	92,979	57.604
09 Jan 2023 - 09 Jan 2023	HARNLEN	MR LOW KUECK SHIN [SSH]	-188,861	307,939	57.727	09 Jan 2023 - 09 Jan 2023	LEESK	MR LEE AH BAH @ LEE SWEE KIAT [DIR/CEO]	4,000	92,979	57.604
09 Jan 2023 - 09 Jan 2023	HARNLEN	MR LOW KUEK KONG [DIR/CEO]	-188,861	307,939	57.727	09 Jan 2023 - 09 Jan 2023	LEESK	MR LEE KONG YAM [SSH]	4,000	91,498	56.687
09 Jan 2023 - 09 Jan 2023	HARNLEN	MR LOW KUEK KONG [SSH]	-188,861	307,939	57.727	09 Jan 2023 - 09 Jan 2023	LEESK	MR LEE KONG YAM [DIR/CEO]	4,000	91,498	56.687
09 Jan 2023 - 09 Jan 2023	HARNLEN	TAN SRI DATO' LOW NAM HUI (DECEASED) [SSH]	-163,446	306,899	57.532	09 Jan 2023 - 09 Jan 2023 09 Jan 2023 - 09 Jan 2023	LEESK	LEE SWEE KIAT & SONS SDN BHD [SSH] MADAM TAN KUIN LUAN [SSH]	4,000	89,979 89,979	55.745 55.745
10 Jan 2023 - 10 Jan 2023	HARN- LEN-WB	MR LOW KOK YONG [SSH]	-7,943	13,468	15.052	09 Jan 2023 - 09 Jan 2023	LEESK	MADAM TAN KUIN LUAN [DIR/CEO]	4,000	89,979	55.745
10 Jan 2023 - 10 Jan 2023	HARN- LEN-WB	MR LOW KOK YONG [DIR/CEO]	-7,943	13,468	15.052	09 Jan 2023 - 09 Jan 2023	MAGNI	MR TAN POAY SENG [DIR/CEO]	70	112,288	25.91
10 Jan 2023 - 10 Jan 2023	HARN-	MR LOW KOK YAOW [SSH]	-7,943	12,907	14.424	06 Jan 2023 - 06 Jan 2023	MAGNI	MR TAN POAY SENG [DIR/CEO]	30	112,218	25.89
10 Jan 2023 - 10 Jan 2023	HARN-	PUAN SRI DATIN CHAN PUI LEORN [DIR/CEO]	-7,943	12,907	14.424	03 Jan 2023 - 04 Jan 2023 11 Jan 2023 - 11 Jan 2023	MATANG	MR ANG KIAN YOU [SSH] AMANAHRAYA TRUSTEES BERHAD - AMANAH SAHAM	2,157 -2,000	196,997 3,918,870	8.245 32.511
10 Jan 2023 - 10 Jan 2023	LEN-WB	POAN SKI DATIN CHAN FOI LEOKN [DIR/CEO]	-7,943	12,907	14.424	11 Jan 2023 - 11 Jan 2023	MATBAIN	BUMIPUTERA [SSH]	-2,000	3,918,870	32.511
10 Jan 2023 - 10 Jan 2023	HARN- LEN-WB	LOW KOK YAOW [DIR/CEO]	-7,943	12,907	14.424	10 Jan 2023 - 10 Jan 2023	MAYBANK	EMPLOYEES PROVIDENT FUND BOARD [SSH]	5,622	1,592,488	13.211
10 Jan 2023 - 10 Jan 2023	HARN-	PUAN SRI DATIN CHAN PUI LEORN [SSH]	-7,943	12,907	14.424	10 Jan 2023 - 10 Jan 2023	MAYBANK	AMANAHRAYA TRUSTEES BERHAD - AMANAH SAHAM BUMIPUTERA [SSH]	-4,000	3,920,870	32.527
10 Jan 2023 - 10 Jan 2023	HARN-	MR LOW QUEK KIONG [SSH]	-5,370	8,726	9.752	09 Jan 2023 - 09 Jan 2023	MAYBANK	AMANAHRAYA TRUSTEES BERHAD - AMANAH SAHAM BUMIPUTERA [SSH]	-4,324	3,924,870	32.56
	LEN-WB					09 Jan 2023 - 09 Jan 2023	MAYBANK	EMPLOYEES PROVIDENT FUND BOARD [SSH]	3,440	1,586,866	13.165
10 Jan 2023 - 10 Jan 2023	HARN- LEN-WB	MR LOW QUEK KIONG [DIR/CEO]	-5,370	8,726	9.752	05 Jan 2023 - 05 Jan 2023	MAYBANK	EMPLOYEES PROVIDENT FUND BOARD [SSH]	160	1,583,427	13.136
10 Jan 2023 - 10 Jan 2023	HARN- LEN-WB	MR LOW KUECK SHIN [SSH]	-2,934	4,768	5.328	04 Jan 2023 - 04 Jan 2023	MAYBANK	EMPLOYEES PROVIDENT FUND BOARD [SSH]	3,000	1,583,267	13.135
10 Jan 2023 - 10 Jan 2023	HARN-	MR LOW KWEK LEE [DIR/CEO]	-2,934	4,768	5.328	13 Jan 2023 - 13 Jan 2023 13 Jan 2023 - 13 Jan 2023	MAYBULK MAYBULK	DATO' GOH CHENG HUAT [SSH] DATO' GOH CHENG HUAT [DIR/CEO]	100,000	260,000 260,000	26
10.1000010.10000	LEN-WB	AND A DAMANGE A SET TOOL OF	0.004	1740	5.000	13 Jan 2023 - 13 Jan 2023	MAYBULK	DATO' CHIN YOKE KAN [SSH]	-100,000	60,000	6
10 Jan 2023 - 10 Jan 2023	HARN- LEN-WB	MR LOW KWEK LEE [SSH]	-2,934	4,768	5.328	13 Jan 2023 - 13 Jan 2023	MAYBULK	DATO' CHIN YOKE KAN [DIR/CEO]	-100,000	60,000	6
10 Jan 2023 - 10 Jan 2023	HARN- LEN-WB	MR LOW KUEK KONG [DIR/CEO]	-2,934	4,768	5.328	13 Jan 2023 - 13 Jan 2023	MAYBULK	DATO' CHIN YOKE CHOON [DIR/CEO]	-100,000	60,000	6
10 Jan 2023 - 10 Jan 2023	HARN-	MR LOW KUEK KONG [SSH]	-2,934	4,768	5.328	13 Jan 2023 - 13 Jan 2023	MAYBULK	TUNAS CAPITAL SDN BHD [SSH]	-100,000	60,000	6
10 Jan 2023 - 10 Jan 2023	LEN-WB HARN-	MR LOW KUECK SHIN [DIR/CEO]	-2,934	4,768	5.328	13 Jan 2023 - 13 Jan 2023 10 Jan 2023 - 10 Jan 2023	MAYBULK MBMR	DATO' CHIN YOKE CHOON [SSH] EMPLOYEES PROVIDENT FUND BOARD [SSH]	-100,000 -235	60,000 38,026	9.728
10 Jan 2023 - 10 Jan 2023	LEN-WB	THE CONTROLLER SHIN [DIR/OEO]		4,700	0.328	09 Jan 2023 - 09 Jan 2023	MBMR	EMPLOYEES PROVIDENT FUND BOARD [SSH]	-10	38,261	9.788
11 Jan 2023 - 12 Jan 2023	HEXTAR	DATO: ONG CHOO MENG [SSH]	5,197	886,165	68.922	06 Jan 2023 - 06 Jan 2023	MBMR	EMPLOYEES PROVIDENT FUND BOARD [SSH]	-155	38,271	9.791
11 Jan 2023 - 12 Jan 2023 11 Jan 2023 - 12 Jan 2023	HEXTAR HEXTAR	DATO' ONG SOON HO [DIR/CEO] DATO' ONG SOON HO [SSH]	5,197 5,197	886,165 886,165	68.922 68.922	05 Jan 2023 - 05 Jan 2023	MBMR	EMPLOYEES PROVIDENT FUND BOARD [SSH]	-52	38,426	9.83
11 Jan 2023 - 12 Jan 2023	HEXTAR	HEXTAR HOLDINGS SDN. BHD. [SSH]	5,197	803,834	62.519	05 Jan 2023 - 05 Jan 2023 10 Jan 2023 - 10 Jan 2023	MICROLN	TAN SRI DATUK SERI (DR) MAZLAN BIN LAZIM [DIR/CEO] EMPLOYEES PROVIDENT FUND BOARD [SSH]	1,200	3,200 581,870	0.299
06 Jan 2023 - 10 Jan 2023	HEXTAR	DATO' ONG SOON HO [SSH]	7,379	880,968	68.518	05 Jan 2023 - 05 Jan 2023	MISC	EMPLOYEES PROVIDENT FUND BOARD [SSH] EMPLOYEES PROVIDENT FUND BOARD [SSH]	597	581,870	13.035
06 Jan 2023 - 10 Jan 2023	HEXTAR	DATO' ONG SOON HO [DIR/CEO]	7,379	880,968	68.518	09 Jan 2023 - 09 Jan 2023	MNHLDG	DATO' TOH ENG KEAT [DIR/CEO]	200	117,552	28.759
06 Jan 2023 - 10 Jan 2023	HEXTAR	DATO' ONG CHOO MENG [SSH]	7,379	880,968	68.517	09 Jan 2023 - 09 Jan 2023	MNHLDG	DATO' TOH ENG KEAT [SSH]	200	117,552	28.759
06 Jan 2023 - 10 Jan 2023 10 Jan 2023 - 10 Jan 2023	HEXTAR	HEXTAR HOLDINGS SDN. BHD. [SSH] EMPLOYEES PROVIDENT FUND BOARD [SSH]	7,379 1,000	798,636 201,845	62.114 9.673	09 Jan 2023 - 09 Jan 2023	MNHLDG	MR DANG SIGNG DIANG [SSH]	40	52,166	12.762
09 Jan 2023 - 09 Jan 2023	HLBANK	EMPLOYEES PROVIDENT FUND BOARD [SSH]	-418	200,845	9.625	09 Jan 2023 - 09 Jan 2023 10 Jan 2023 - 10 Jan 2023	MNHLDG	MR DANG SIONG DIANG [DIR/CEO] MR ANG KIM CHENG @ ANG TENG KOK [DIR/CEO]	-5	52,166 17,819	12.762 31.584
06 Jan 2023 - 06 Jan 2023	HLBANK	EMPLOYEES PROVIDENT FUND BOARD [SSH]	-550	201,262	9.645	10 Jan 2023 - 10 Jan 2023	MUH	MR ANG KIM CHENG @ ANG TENG KOK [DIR/CEU] MR ANG KIM CHENG @ ANG TENG KOK [SSH]	-5 -5	17,819	31.584
05 Jan 2023 - 05 Jan 2023	HLBANK	EMPLOYEES PROVIDENT FUND BOARD [SSH]	-2,072	201,812	9.672	10 Jan 2023 - 10 Jan 2023	MUH	MADAM CHEONG CHIEW YOON [SSH]	-5	17,794	31.538
04 Jan 2023 - 04 Jan 2023 09 Jan 2023 - 09 Jan 2023	HLBANK	EMPLOYEES PROVIDENT FUND BOARD [SSH] KUMPULAN WANG PERSARAAN (DIPERBADANKAN) [SSH]	-1,000 250	203,883	9.771 7.372	10 Jan 2023 - 10 Jan 2023	MUH	MR ANG HWEI CHYN [DIR/CEO]	-5	16,252	28.805
10 Jan 2023 - 09 Jan 2023 10 Jan 2023 - 10 Jan 2023	IHH	EMPLOYEES PROVIDENT FUND BOARD [SSH]	-13	897,912	10.197	10 Jan 2023 - 10 Jan 2023	MUH	INTERASIA BLUECHIP SDN BHD [SSH]	-5	16,252	28.805
09 Jan 2023 - 09 Jan 2023	IHH	EMPLOYEES PROVIDENT FUND BOARD [SSH]	-3,000	897,925	10.197	10 Jan 2023 - 10 Jan 2023 10 Jan 2023 - 10 Jan 2023	MUH	MISS ANG AI WAY [DIR/CEO] MR ANG HWEI CHYN [SSH]	-5 -5	16,252 16,252	28.805
06 Jan 2023 - 06 Jan 2023	ІНН	EMPLOYEES PROVIDENT FUND BOARD [SSH]	-531	900,925	10.231	10 Jan 2023 - 10 Jan 2023	MUH	MISS ANG AI WAY [SSH]	-5	16,252	28.805
04 Jan 2023 - 04 Jan 2023	IHH	EMPLOYEES PROVIDENT FUND BOARD [SSH]	111	901,456	10.237	10 Jan 2023 - 10 Jan 2023	MYEG	EMPLOYEES PROVIDENT FUND BOARD [SSH]	1,820	509,901	6.855
12 Jan 2023 - 12 Jan 2023 12 Jan 2023 - 12 Jan 2023	IMPIANA	DATO' SERI ISMAIL @ FAROUK BIN ABDULLAH [SSH] DATO' SERI ISMAIL @ FAROUK BIN ABDULLAH [DIR/CEO]	-750 -750	124,862 124,862	43.225 43.225	09 Jan 2023 - 09 Jan 2023	MYEG	EMPLOYEES PROVIDENT FUND BOARD [SSH]	1,633	508,081	6.831
12 Jan 2023 - 12 Jan 2023	IMPIANA	IMPIANA SDN BHD [SSH]	-750	66,113	22.887	04 Jan 2023 - 04 Jan 2023 11 Jan 2023 - 11 Jan 2023	MYEG NATGATE	EMPLOYEES PROVIDENT FUND BOARD [SSH] MR 00I ENG LEONG [DIR/CEO]	-31,939	506,448 1,348,056	6.809
11 Jan 2023 - 11 Jan 2023	IMPIANA	DATO' SERI ISMAIL @ FAROUK BIN ABDULLAH [SSH]	-1,000	125,612	43.485	11 Jan 2023 - 11 Jan 2023 11 Jan 2023 - 11 Jan 2023	NATGATE	MISS TAN AH GEOK [SSH]	-31,939	1,348,056	65
11 Jan 2023 - 11 Jan 2023	IMPIANA	DATO' SERI ISMAIL @ FAROUK BIN ABDULLAH [DIR/CEO]	-1,000	125,612	43.485	11 Jan 2023 - 11 Jan 2023	NATGATE	MR OOI ENG LEONG [SSH]	-31,939	1,348,056	65
11 Jan 2023 - 11 Jan 2023	IMPIANA	IMPIANA SDN BHD [SSH]	-1,000	66,863	23.147	11 Jan 2023 - 11 Jan 2023	NATGATE	MR LEE KIM SAN [DIR/CEO]	15,790	15,790	0.761
09 Jan 2023 - 09 Jan 2023 09 Jan 2023 - 09 Jan 2023	IMPIANA	DATO' SERI ISMAIL @ FAROUK BIN ABDULLAH [DIR/CEO] DATO' SERI ISMAIL @ FAROUK BIN ABDULLAH [SSH]	-500 -500	126,612 126,612	43.831 43.831	11 Jan 2023 - 12 Jan 2023	NATGATE	DATO: SERI WONG SIEW HAI [DIR/CEO]	6,394	6,394	0.309
09 Jan 2023 - 09 Jan 2023	IMPIANA	IMPIANA SDN BHD [SSH]	-500	67,863	23.493	11 Jan 2023 - 11 Jan 2023 11 Jan 2023 - 11 Jan 2023	NATGATE	DATO' SERI LEE KAH CHOON [DIR/CEO] DATO' FAIZA BINTI ZULKIFLI [DIR/CEO]	4,000 1,300	1,300	0.193
12 Jan 2023 - 12 Jan 2023	INARI	KUMPULAN WANG PERSARAAN (DIPERBADANKAN) [SSH]	-1,877	349,291	9.358						

ChembersPolicyAprentationPolicyMonth100	Notice Period is 08 Janu	ary – 14 Janı	uary 2023			
1000 Dec 2010 Journal of 1000 J	Effective Change Date		Buyer/ Seller Name [Classification]	/ (Sold) ['000]	After Tra	de ['000]
1989 000 000 000 000 000 000 000 000 000	11 Jan 2023 - 12 Jan 2023	NATGATE	MISS III SIEW I FE [DIR/CFO]			
2003年2000日 20032						
の			•			
20mm 2007 19.0mm 2007 19.						
1000-100-100-100-100 1000-100-100-100-100 1000-100-100-100-100 1000-100-100-100-100-100-100-100-100-10	06 Jan 2023 - 06 Jan 2023	NESTLE	EMPLOYEES PROVIDENT FUND BOARD [SSH]	-9	20,525	8.753
1967 1967 1967 1967 1967 1967 1967 1968 1969	05 Jan 2023 - 05 Jan 2023	NESTLE	EMPLOYEES PROVIDENT FUND BOARD [SSH]	-6	20,534	8.757
1967 1967	04 Jan 2023 - 04 Jan 2023	NESTLE	EMPLOYEES PROVIDENT FUND BOARD [SSH]	3	20,540	8.759
1000 100 100 100 100 100 100 100 100 10	11 Jan 2023 - 11 Jan 2023	NGGB	DATO' LIM THIAM HUAT [DIR/CEO]	2,800	111,196	14.033
	11 Jan 2023 - 11 Jan 2023	NGGB	DATO' LIM THIAM HUAT [SSH]	2,800	111,196	14.033
	11 Jan 2023 - 11 Jan 2023	NGGB	MISS LIM KAH YEN [DIR/CEO]	2,800	97,200	12.265
1.00 1.00	11 Jan 2023 - 11 Jan 2023	NGGB	MISS LIM KAH YEN [SSH]	2,800	97,200	12.265
1.0 m. 1922 1 m. 1 m. 2000			MISS LIM KAH YEE [SSH]		78,203	
30.3mm 200.3mm 200				-		
3.0 また 2000 19 20 20 20 20 20 20 20 20 20 20 20 20 20						
19.3 日						
9.3m 2023-09 Jan 2023						
19 m 1002 100 m 1002 m 1002 m 1002 m 1003					,	
19.0 19.00					, ,	
60. Jan 2023-100 Jan 2023 NOBIE DATIC LAM PRIMAM HALET [SIRP] 5.200 198,131 12.44 P. 100 Jan 2023-20 Jan 2023 NOBIES DATIC LAM PRIMAM HALET [DIRECTIO] 5.200 191,201 12.46 P. 13 Jan 2023-11 Jan 2022 NOPE METAK WYK CHAMA [DIRECTIO] 4.000 1,000 0.001 0.001 12 Jan 2023-11 Jan 2022 OK BERCHYSER PROVIDENT FAND BOARD [SIRP] 1,000 1,000 0.001 0.001 13 Jan 2023-11 Jan 2022 OK BERCHYSER PROVIDENT FAND BOARD [SIRP] 1,000 1,000 0.001					-	
05.00 (0.00) (
12 12 13 13 13 13 13 13		NGGB				13.647
12 10 10 10 10 10 10 10	09 Jan 2023 - 09 Jan 2023	NIHSIN	ENCIK SOFIYAN BIN YAHYA [DIR/CEO]	500	17,029	3.242
10 10 10 10 10 10 10 10	13 Jan 2023 - 13 Jan 2023	NWP	MR TAN WYE CHUAN [DIR/CEO]	4,000	5,000	0.881
12 12 13 13 13 13 13 13	12 Jan 2023 - 12 Jan 2023	NWP	MR TAN WYE CHUAN [DIR/CEO]	1,000	1,000	0.176
12 Jan 2023-11 Jan 2023	10 Jan 2023 - 10 Jan 2023	оск	EMPLOYEES PROVIDENT FUND BOARD [SSH]	387	59,811	5.672
11 11 12 12 13 13 13 13	04 Jan 2023 - 04 Jan 2023	оск	EMPLOYEES PROVIDENT FUND BOARD [SSH]	182	59,424	5.635
11 11 12 12 13 13 13 13						
Column 2002-109 Jan 2002-109 2014						
Column 2022 - 10 Jun 2023 OSK OSK DEN DEN SERIOR SERIOR Column						
10.1 10.2 10.2 10.3						
10 Jan 2023 - 11 Jan 2023						
15 15 15 15 15 15 15 15						
10.1 10.2						
11 Jun 2023 - 11 Jun 2023					-	
6. Jun 2023 - 0.6 Jun 2023 PADINI RUMPULAN WANG PERSARAAN (DIPERBADANKAN) [SSH] -133 -44,96 -6,764 -10 Jun 2023 - 10 Jun 2023 PBBANK EMPLOYEES PROVIDENT FUND BOARD [SSH] -3,000 -2,826,936 -14,56 -2,829,936 -14,56 -2,829,936 -14,56 -2,829,936 -14,56 -2,829,936 -14,56 -2,829,936 -14,56 -2,829,936 -14,56 -2,836,133 -14,61 -15,56 -2,829,936 -14,56 -2,836,133 -14,61 -15,56 -2,836,133 -2,837,133 -14,61 -15,56 -2,836,133 -14,61 -15,56 -2,836,133 -2,837,133 -14,61 -15,56 -2,836,133 -2,83						
10 Jun 2023 - 10 Jun 2023 PBBANK EMPLOYEES PROVIDENT FUND BOARD [SSH] -3,000 2,826,936 14,58 16,59 10,500 2,829,336 14,58 16,500 12,502 - 10,500 12,502 - 10,500 12,502 - 10,500 14,58 14,58 16,500 14,58 16,500 14,500	09 Jan 2023 - 09 Jan 2023	PA	DATO' WANG SZE YAO @ WANG MING WAY [DIR/CEO]	-300	20,805	1.393
09 Jan 2023 - 09 Jan 2023 PBBANK EMPLOYEES PROVIDENT FUND BOARD [SSH] -5.196 2.829,936 14.58 06 Jan 2023 - 06 Jan 2023 PBBANK EMPLOYEES PROVIDENT FUND BOARD [SSH] -1.0376 2.835,133 14.61 05 Jan 2023 - 05 Jan 2023 PBBANK EMPLOYEES PROVIDENT FUND BOARD [SSH] -1.030 2.835,509 14.61 05 Jan 2023 - 04 Jan 2023 PBBANK EMPLOYEES PROVIDENT FUND BOARD [SSH] -1.008 2.835,509 14.61 04 Jan 2023 - 04 Jan 2023 PBBANK EMPLOYEES PROVIDENT FUND BOARD [SSH] -3.000 2.835,517 14.62 05 Jan 2023 - 04 Jan 2023 PCHEM EMPLOYEES PROVIDENT FUND BOARD [CEP BOARD] [SSH] -3.000 742,079 9.276 06 Jan 2023 - 09 Jan 2023 PCHEM EMPLOYEES PROVIDENT FUND BOARD (FEP BOARD] [SSH] -3.000 742,079 9.276 06 Jan 2023 - 09 Jan 2023 PCHEM EMPLOYEES PROVIDENT FUND BOARD (FEP BOARD] [SSH] -4.676 736,082 9.201 04 Jan 2023 - 09 Jan 2023 PCHEM EMPLOYEES PROVIDENT FUND BOARD (FEP BOARD) [SSH] -4.676 736,082 9.201 04 Jan 2023 - 04 Jan 2023 PCHEM EMPLOYEES PROVIDENT FUND BOARD (FEP BOARD) [SSH] -5.017 731,406 9.143 05 Jan 2023 - 04 Jan 2023 PCHEM EMPLOYEES PROVIDENT FUND BOARD (FEP BOARD) [SSH] -5.017 731,406 9.143 05 Jan 2023 - 04 Jan 2023 PENTA EMPLOYEES PROVIDENT FUND BOARD [SSH] -7.19 5.821 7.848 06 Jan 2023 - 05 Jan 2023 PENTA EMPLOYEES PROVIDENT FUND BOARD [SSH] -178 5.6540 7.949 05 Jan 2023 - 05 Jan 2023 PENTA EMPLOYEES PROVIDENT FUND BOARD [SSH] -178 5.6540 7.949 05 Jan 2023 - 05 Jan 2023 PENTA EMPLOYEES PROVIDENT FUND BOARD [SSH] -178 5.6540 7.949 05 Jan 2023 - 10 Jan 2023 PESONA KOMBINASIEMAS KIN BIOLIS FUND BOARD [SSH] -178 5.6718 7.848 06 Jan 2023 - 10 Jan 2023 PESONA KOMBINASIEMAS KIN BIOLIS FUND BOARD [SSH] -178 1.962,23 1.946 11 Jan 2023 - 11 Jan 2023 PESONA KOMBINASIEMAS KIN BIOLIS FUND BOARD [SSH] -178 1.962,23 1.946 12 Jan 2023 - 10 Jan 2023 POHKONG KIN BELOK KINOR [SIN] -178 1.962,23 1.9	06 Jan 2023 - 06 Jan 2023	PADINI	KUMPULAN WANG PERSARAAN (DIPERBADANKAN) [SSH]	-133	44,496	6.764
Dec Dec	10 Jan 2023 - 10 Jan 2023	PBBANK	EMPLOYEES PROVIDENT FUND BOARD [SSH]	-3,000	2,826,936	14.56
65 Jan 2023 - 05 Jan 2023 PBBANK EMPLOYEES PROVIDENT FUND BOARD [SSH] -1,008 2,836,500 14.61 04 Jan 2023 - 04 Jan 2023 PBBANK EMPLOYEES PROVIDENT FUND BOARD (SSH] -3,000 2,837,517 14.62 10 Jan 2023 - 10 Jan 2023 PCHEM EMPLOYEES PROVIDENT FUND BOARD (EPF BOARD) (SSH] 3,774 74,8584 9,23 09 Jan 2023 - 06 Jan 2023 PCHEM EMPLOYEES PROVIDENT FUND BOARD (EPF BOARD) (SSH] 3,000 72,079 9,276 05 Jan 2023 - 06 Jan 2023 PCHEM EMPLOYEES PROVIDENT FUND BOARD (EPF BOARD) (SSH) 4,676 736,082 9,201 04 Jan 2023 - 06 Jan 2023 PCHEM EMPLOYEES PROVIDENT FUND BOARD (EPF BOARD) (SSH) 4,676 736,082 9,201 04 Jan 2023 - 07 Jan 2023 PCHEM EMPLOYEES PROVIDENT FUND BOARD (EPF BOARD) (SSH) 5,017 731,406 9,143 10 Jan 2023 - 10 Jan 2023 PENTA EMPLOYEES PROVIDENT FUND BOARD (SSH) 5,179 5,5821 7,84 09 Jan 2023 - 07 Jan 2023 PENTA EMPLOYEES PROVIDENT FUND BOARD (SSH) 1,178 56,540 7,94 05 Jan 2023 - 07 Jan 2023 PENTA EMPLO	09 Jan 2023 - 09 Jan 2023	PBBANK	EMPLOYEES PROVIDENT FUND BOARD [SSH]	-5,196	2,829,936	14.58
0.1 0.1 0.2	06 Jan 2023 - 06 Jan 2023	PBBANK	EMPLOYEES PROVIDENT FUND BOARD [SSH]	-1,376	2,835,133	14.61
10 Jan 2023 - 10 Jan 2023 PCHEM	05 Jan 2023 - 05 Jan 2023	PBBANK	EMPLOYEES PROVIDENT FUND BOARD [SSH]	-1,008	2,836,509	14.61
Polyman Dolyman Doly	04 Jan 2023 - 04 Jan 2023	PBBANK	EMPLOYEES PROVIDENT FUND BOARD [SSH]	-3,000	2,837,517	14.62
66 Jan 2023 - 06 Jan 2023 PCHEM EMPLOYEES PROVIDENT FUND BOARD ("EPF BOARD") [SSH] 2,998 739,079 9.238 05 Jan 2023 - 05 Jan 2023 PCHEM EMPLOYEES PROVIDENT FUND BOARD ("EPF BOARD") [SSH] 4,676 736,082 9.201 04 Jan 2023 - 04 Jan 2023 PCHEM EMPLOYEES PROVIDENT FUND BOARD ("EPF BOARD") [SSH] 5,017 731,406 9.143 10 Jan 2023 - 10 Jan 2023 PENN-MIS MR CHEW CHUON GHEE [DIR/CEO] 168 2,170 3,347 10 Jan 2023 - 10 Jan 2023 PENTA EMPLOYEES PROVIDENT FUND BOARD [SSH] -53 55,768 7.84 09 Jan 2023 - 09 Jan 2023 PENTA EMPLOYEES PROVIDENT FUND BOARD [SSH] -179 55,821 7.848 05 Jan 2023 - 05 Jan 2023 PENTA EMPLOYEES PROVIDENT FUND BOARD [SSH] 81 56,740 7.949 15 Jan 2023 - 10 Jan 2023 PESONA MR WIE HOCK KIONG [SIN] 81 56,718 7.974 11 Jan 2023 - 11 Jan 2023 PESONA MR WIE HOCK KIONG [SSH] 38 288,739 41,546 13 Jan 2023 - 10 Jan 2023 PETGAS KUMPULAN WAND PERSARAAN (DIPERBADANKAN) -19						
05 Jan 2023 - 05 Jan 2023 PCHEM EMPLOYEES PROVIDENT FUND BOARD ("EPF BOARD") [SSH] 4,676 736,082 9.201 04 Jan 2023 - 04 Jan 2023 PCHEM EMPLOYEES PROVIDENT FUND BOARD ("EPF BOARD") [SSH] 5,017 731,406 9.143 22 Nov 2022 - 22 Nov 2022 PENTA EMPLOYEES PROVIDENT FUND BOARD [SSH] 168 2,170 3,347 10 Jan 2023 - 10 Jan 2023 PENTA EMPLOYEES PROVIDENT FUND BOARD [SSH] -719 55,821 7.84 09 Jan 2023 - 09 Jan 2023 PENTA EMPLOYEES PROVIDENT FUND BOARD [SSH] -719 55,821 7.84 06 Jan 2023 - 05 Jan 2023 PENTA EMPLOYEES PROVIDENT FUND BOARD [SSH] -178 56,540 7.94 11 Jan 2023 - 10 Jan 2023 PENTA EMPLOYEES PROVIDENT FUND BOARD [SSH] 81 56,718 7.974 11 Jan 2023 - 10 Jan 2023 PESONA KOMBINASI EMAS SON BHD [SSH] 38 288,739 41.546 11 Jan 2023 - 11 Jan 2023 PESONA MR WIE HOCK KIONG [SSH] 38 288,739 41.546 6 Jan 2023 - 06 Jan 2023 PETGAS KUMPULAN WANG PERSARAAN [DIPKRED] 38 288,739<						
PCHEM EMPLOYEES PROVIDENT FUND BOARD ("EPF BOARD") [SSH] 5,017 731,406 9,143						
22 Nov 2022 - 22 Nov 2022 PEN-SONI-WB MR CHEW CHUON GHEE [DIR/CEO] 168 2,170 3,347						
10 Jan 2023 - 10 Jan 2023 PENTA EMPLOYEES PROVIDENT FUND BOARD [SSH] .53 55,768 7.84				-		
Penta EMPLOYEES PROVIDENT FUND BOARD [SSH] .719 .728 .7	22 NOV 2022 - 22 NOV 2022		THE VICTOR OFFICE [DIR/GEO]	100	2,170	0.047
06 Jan 2023 - 06 Jan 2023 PENTA EMPLOYEES PROVIDENT FUND BOARD [SSH] -178 56,540 7,949 05 Jan 2023 - 05 Jan 2023 PENTA EMPLOYEES PROVIDENT FUND BOARD [SSH] 81 56,718 7,974 11 Jan 2023 - 11 Jan 2023 PESONA KOMBINASI EMAS SDN BHD [SSH] 38 288,739 41,546 11 Jan 2023 - 11 Jan 2023 PESONA MR WIE HOCK KIONG [DIR/CEO] 38 288,739 41,546 11 Jan 2023 - 11 Jan 2023 PESONA MR WIE HOCK KIONG [SSH] 38 288,739 41,546 16 Jan 2023 - 10 Jan 2023 PESONA MR WIE HOCK KIONG [SSH] 38 288,739 41,546 16 Jan 2023 - 10 Jan 2023 PEGAS KUMPULAN WANG PERSARAN (DIPERBADANKAN) -19 198,723 10,043 12 Jan 2023 - 12 Jan 2023 PICORP ENCIK ZAID BIN ABDULLAH [DIR/CEO] -3,500 355,296 54,213 12 Jan 2023 - 10 Jan 2023 POHKONG DATO CHOON YOKE YING [SSH] -35.00 354,819 54,14 23 Dec 2021 - 09 Jan 2023 POHKONG MR CHOON YEE BIN [DIR/CEO] -100 255,450 62,25	10 Jan 2023 - 10 Jan 2023	PENTA	EMPLOYEES PROVIDENT FUND BOARD [SSH]	-53	55,768	7.84
05 Jan 2023 - 05 Jan 2023 PENTA EMPLOYEES PROVIDENT FUND BOARD [SSH] 81 56,718 7,974 11 Jan 2023 - 11 Jan 2023 PESONA KOMBINASI EMAS SDN BHD [SSH] 38 288,739 41,546 11 Jan 2023 - 11 Jan 2023 PESONA MR WIE HOCK KIONG [DIR/CEO] 38 288,739 41,546 11 Jan 2023 - 11 Jan 2023 PESONA MR WIE HOCK KIONG [SSH] 38 288,739 41,546 10 Jan 2023 - 10 Jan 2023 PETGAS KUMPULAN WANG PERSARAAN (DIPERBADANKAN) -19 198,723 10,043 12 Jan 2023 - 12 Jan 2023 PICORP ENCIK ZAID BIN ABDULLAH [DIR/CEO] -3,500 355,296 54,213 12 Jan 2023 - 12 Jan 2023 PICORP ENCIK ZAID BIN ABDULLAH [SSH] -3,500 354,819 54,14 23 Dec 2021 - 09 Jan 2023 POHKONG DATO CHOON YOKE YING [SSH] -250 255,574 62,28 23 Dec 2021 - 09 Jan 2023 POHKONG MR CHOON YEE BIN [DIR/CEO] -100 255,450 62,25 23 Dec 2021 - 09 Jan 2023 POHKONG MCHOON YEE BIN [SSH] -200 255,450 62,25					-	
11 Jan 2023 - 11 Jan 2023 PESONA KOMBINASI EMAS SDN BHD [SSH] 38 288,739 41.546 11 Jan 2023 - 11 Jan 2023 PESONA MR WIE HOCK KIONG [DIR/CEO] 38 288,739 41.546 11 Jan 2023 - 11 Jan 2023 PESONA MR WIE HOCK KIONG [DIR/CEO] 38 288,739 41.546 11 Jan 2023 - 10 Jan 2023 PESONA MR WIE HOCK KIONG [SSH] 38 288,739 41.546 10 Jan 2023 - 10 Jan 2023 PETGAS KUMPULAN WANG PERSARAAN (DIPERBADANKAN) -19 198,723 10.043 12 Jan 2023 - 12 Jan 2023 PICORP ENCIK ZAID BIN ABDULLAH [DIR/CEO] -3,500 355,296 54.213 12 Jan 2023 - 12 Jan 2023 PICORP ENCIK ZAID BIN ABDULLAH [SSH] -3,500 354,819 54.14 23 Dec 2021 - 09 Jan 2023 POHKONG DATO CHOON YOKE YING [SSH] -250 255,574 62.28 23 Dec 2021 - 09 Jan 2023 POHKONG MR CHOON YEE BIN [DIR/CEO] -100 255,450 62.25 23 Dec 2021 - 09 Jan 2023 POHKONG MR CHOON YEE BIN [SSH] -200 255,450 62.25 23 Dec 2021 - 09 Jan 2023 POHKONG MADAM CHOON NEE SIEW [DIR/CEO] -100 255,413 62.24 23 Dec 2021 - 09 Jan 2023 POHKONG MADAM CHOON NEE SIEW [DIR/CEO] -100 255,413 62.24 23 Dec 2021 - 09 Jan 2023 POHKONG MADAM CHOON NEE SIEW [SSH] -150 255,413 62.24 23 Dec 2021 - 09 Jan 2023 POHKONG ENCIK MOHD ANNUAR CHOON BIN ABDULLAH [SSH] -250 255,307 62.22 23 Dec 2021 - 09 Jan 2023 POHKONG MADAM CHOON WAN JOO [SSH] -100 255,279 62.21 23 Dec 2021 - 09 Jan 2023 POHKONG MADAM CHOON VEE FOOK [SSH] -250 255,779 62.18 21 Jaug 2020 - 09 Jan 2023 POHKONG MADAM CHOON CHING YIH [SSH] -250 255,779 62.18 21 Jaug 2020 - 27 May 2021 POHKONG DATO CHOON YEE SEIONG [DIR/CEO] -0.4 252,122 61.44 21 Jaug 2020 - 27 May 2021 POHKONG DATO CHOON YEE SEIONG [SSH] -0.4 252,122 61.44 10 Jan 2023 - 10 Jan 2023 POHKONG DATO CHOON YEE SEIONG [SSH] -174 141,666 9,917 141,066 9,916 141,069 9,916 141,069 9,916 141,069 9,916 141,069 9,916 141,069 9,916 141,069 9,916 141,069 9,916 141,069 9,						
11 Jan 2023 - 11 Jan 2023 PESONA MR WIE HOCK KIONG [DIR/CEO] 38 288,739 41.546 11 Jan 2023 - 11 Jan 2023 PESONA MR WIE HOCK KIONG [SSH] 38 288,739 41.546 10 Jan 2023 - 06 Jan 2023 PETGAS KUMPJULAN WANG PERSARAAN (DIPERBADANKAN) -19 198,723 10.043 12 Jan 2023 - 12 Jan 2023 PICORP ENCIK ZAID BIN ABDULLAH [DIR/CEO] -3,500 355,296 54.213 12 Jan 2023 - 12 Jan 2023 PICORP ENCIK ZAID BIN ABDULLAH [SSH] -3,500 354,819 54.14 23 Dec 2021 - 09 Jan 2023 POHKONG DATO CHOON YOKE YING [SSH] -250 255,574 62.28 23 Dec 2021 - 09 Jan 2023 POHKONG MR CHOON YEE BIN [DIR/CEO] -100 255,450 62.25 23 Dec 2021 - 09 Jan 2023 POHKONG MR CHOON YEE BIN [DIR/CEO] -100 255,450 62.25 23 Dec 2021 - 09 Jan 2023 POHKONG MR CHOON YEE BIN [SSH] -200 255,450 62.25 23 Dec 2021 - 09 Jan 2023 POHKONG MADAM CHOON NEE SIEW [DIR/CEO] -100 255,413 62.24 23 Dec 2021 - 09 Jan 2023 POHKONG MADAM CHOON NEE SIEW [DIR/CEO] -100 255,413 62.24 23 Dec 2021 - 09 Jan 2023 POHKONG MADAM CHOON NEE SIEW [SSH] -150 255,413 62.24 23 Dec 2021 - 09 Jan 2023 POHKONG ENCIK MOHD ANNUAR CHOON BIN ABDULLAH [SSH] -250 255,307 62.22 23 Dec 2021 - 09 Jan 2023 POHKONG MADAM CHOON WAN JOO [SSH] -100 255,279 62.21 23 Dec 2021 - 09 Jan 2023 POHKONG MADAM CHOON YEE FOOK [SSH] -250 255,179 62.18 24 Laug 2020 - 09 Jan 2023 POHKONG DATO CHOON YEE SEIONG [DIR/CEO] -16 256,561 62.53 21 Aug 2020 - 09 Jan 2023 POHKONG DATO CHOON YEE SEIONG [SSH] -60 256,561 62.53 21 Aug 2020 - 27 May 2021 POHKONG DATIN HON WEE FONG [DIR/CEO] -0.4 252,122 61.44 21 Aug 2020 - 27 May 2021 POHKONG DATIN HON WEE FONG [SSH] -0.4 252,122 61.44 21 Aug 2020 - 27 May 2021 POHKONG DATIN HON WEE FONG [SSH] -74 141,666 9,917 10 Jan 2023 - 10 Jan 2023 PPB EMPLOYEES PROVIDENT FUND BOARD [SSH] -74 141,666 9,916 10 Jan 2023 - 06 Jan 202						
11 Jan 2023 - 11 Jan 2023 PESONA MR WIE HOCK KIONG [SSH] 38 288,739 41.546						
Dec 2021 - 09 Jan 2023 POHKONG						
CKWAP*) [SSH]						
12 Jan 2023 - 12 Jan 2023 PICORP ENCIK ZAID BIN ABDULLAH [SSH] -3,500 354,819 54.14 23 Dec 2021 - 09 Jan 2023 POHKONG DATO CHOON YOKE YING [SSH] -250 255,574 62.28 23 Dec 2021 - 09 Jan 2023 POHKONG MR CHOON YEE BIN [DIR/CEO] -100 255,450 62.25 23 Dec 2021 - 09 Jan 2023 POHKONG MR CHOON YEE BIN [SSH] -200 255,450 62.25 23 Dec 2021 - 09 Jan 2023 POHKONG MADAM CHOON NEE SIEW [DIR/CEO] -100 255,413 62.24 23 Dec 2021 - 09 Jan 2023 POHKONG MADAM CHOON NEE SIEW [SSH] -150 255,413 62.24 23 Dec 2021 - 09 Jan 2023 POHKONG MADAM CHOON NEE SIEW [SSH] -150 255,413 62.24 23 Dec 2021 - 09 Jan 2023 POHKONG ENCIK MOHD ANNUAR CHOON BIN ABDULLAH [SSH] -250 255,307 62.22 23 Dec 2021 - 09 Jan 2023 POHKONG MADAM CHOON WAN JOO [SSH] -100 255,279 62.21 23 Dec 2021 - 09 Jan 2023 POHKONG MR CHOON YEE FOOK [SSH] -250 255,279 62.21 23 Dec 2021 - 09 Jan 2023 POHKONG MADAM CHOON CHING YIH [SSH] -250 255,179 62.18 21 Aug 2020 - 09 Jan 2023 POHKONG DATO CHOON YEE SEIONG [DIR/CEO] 16 256,561 62.53 21 Aug 2020 - 09 Jan 2023 POHKONG DATO CHOON YEE SEIONG [SSH] 16 256,561 62.53 21 Aug 2020 - 27 May 2021 POHKONG DATO CHOON YEE SEIONG [SSH] 16 256,561 62.53 21 Aug 2020 - 27 May 2021 POHKONG DATO CHOON YEE FONG [DIR/CEO] -0.4 252,122 61.44 10 Jan 2023 - 10 Jan 2023 POH EMPLOYEES PROVIDENT FUND BOARD [SSH] 17 141,086 9.917 10 Jan 2023 - 10 Jan 2023 POB EMPLOYEES PROVIDENT FUND BOARD [SSH] -399 141,069 9.916 10 Jan 2023 - 06 Jan 2023 POB EMPLOYEES PROVIDENT FUND BOARD [SSH] -174 141,468 9.944	2020 30 0011 2020					. 5.040
23 Dec 2021 - 09 Jan 2023 POHKONG DATO CHOON YOKE YING [SSH] -250 255,574 62.28 23 Dec 2021 - 09 Jan 2023 POHKONG MR CHOON YEE BIN [DIR/CEO] -100 255,450 62.25 23 Dec 2021 - 09 Jan 2023 POHKONG MR CHOON YEE BIN [SSH] -200 255,450 62.25 23 Dec 2021 - 09 Jan 2023 POHKONG MADAM CHOON NEE SIEW [DIR/CEO] -100 255,413 62.24 23 Dec 2021 - 09 Jan 2023 POHKONG MADAM CHOON NEE SIEW [SSH] -150 255,413 62.24 23 Dec 2021 - 09 Jan 2023 POHKONG ENCIK MOHD ANNUAR CHOON BIN ABDULLAH [SSH] -250 255,307 62.22 23 Dec 2021 - 09 Jan 2023 POHKONG MADAM CHOON WAN JOO [SSH] -100 255,279 62.21 23 Dec 2021 - 09 Jan 2023 POHKONG MR CHOON YEE FOOK [SSH] -250 255,279 62.21 23 Dec 2021 - 09 Jan 2023 POHKONG MADAM CHOON CHING YIH [SSH] -250 255,179 62.18 21 Aug 2020 - 09 Jan 2023 POHKONG DATO CHOON YEE SEIONG [DIR/CEO] 16 256,561 62.53 <	12 Jan 2023 - 12 Jan 2023	PICORP	ENCIK ZAID BIN ABDULLAH [DIR/CEO]		355,296	
23 Dec 2021 - 09 Jan 2023 POHKONG MR CHOON YEE BIN [DIR/CEO] -100 255,450 62.25 23 Dec 2021 - 09 Jan 2023 POHKONG MR CHOON YEE BIN [SSH] -200 255,450 62.25 23 Dec 2021 - 09 Jan 2023 POHKONG MADAM CHOON NEE SIEW [DIR/CEO] -100 255,413 62.24 23 Dec 2021 - 09 Jan 2023 POHKONG MADAM CHOON NEE SIEW [SSH] -150 255,413 62.24 23 Dec 2021 - 09 Jan 2023 POHKONG ENCIK MOHD ANNUAR CHOON BIN ABDULLAH [SSH] -250 255,307 62.22 23 Dec 2021 - 09 Jan 2023 POHKONG MADAM CHOON WAN JOO [SSH] -100 255,279 62.21 23 Dec 2021 - 09 Jan 2023 POHKONG MR CHOON YEE FOOK [SSH] -250 255,279 62.21 23 Dec 2021 - 09 Jan 2023 POHKONG MADAM CHOON CHING YIH [SSH] -250 255,179 62.18 21 Aug 2020 - 09 Jan 2023 POHKONG DATO CHOON YEE SEIONG [DIR/CEO] 16 256,561 62.53 21 Aug 2020 - 09 Jan 2023 POHKONG DATO CHOON YEE SEIONG [SSH] 16 256,561 62.53 <t< td=""><td></td><td></td><td></td><td></td><td></td><td></td></t<>						
23 Dec 2021 - 09 Jan 2023 POHKONG MR CHOON YEE BIN [SSH] -200 255,450 62.25 23 Dec 2021 - 09 Jan 2023 POHKONG MADAM CHOON NEE SIEW [DIR/CEO] -100 255,413 62.24 23 Dec 2021 - 09 Jan 2023 POHKONG MADAM CHOON NEE SIEW [SSH] -150 255,413 62.24 23 Dec 2021 - 09 Jan 2023 POHKONG ENCIK MOHD ANNUAR CHOON BIN ABDULLAH [SSH] -250 255,307 62.22 23 Dec 2021 - 09 Jan 2023 POHKONG MADAM CHOON WAN JOO [SSH] -100 255,279 62.21 23 Dec 2021 - 09 Jan 2023 POHKONG MR CHOON YEE FOOK [SSH] -250 255,279 62.21 23 Dec 2021 - 09 Jan 2023 POHKONG MADAM CHOON CHING YIH [SSH] -250 255,179 62.18 21 Aug 2020 - 09 Jan 2023 POHKONG DATO CHOON YEE SEIONG [DIR/CEO] 16 256,561 62.53 21 Aug 2020 - 09 Jan 2023 POHKONG DATO CHOON YEE SEIONG [SSH] 16 256,561 62.53 21 Aug 2020 - 27 May 2021 POHKONG DATIN HON WEE FONG [DIR/CEO] -0.4 252,122 61.44 21 Aug 2020 - 27 May 2021 POHKONG DATIN HON WEE FONG [SSH] -0.4			<u> </u>			
23 Dec 2021 - 09 Jan 2023 POHKONG MADAM CHOON NEE SIEW [DIR/CEO] -100 255,413 62.24 23 Dec 2021 - 09 Jan 2023 POHKONG MADAM CHOON NEE SIEW [SSH] -150 255,413 62.24 23 Dec 2021 - 09 Jan 2023 POHKONG ENCIK MOHD ANNUAR CHOON BIN ABDULLAH [SSH] -250 255,307 62.22 23 Dec 2021 - 09 Jan 2023 POHKONG MADAM CHOON WAN JOO [SSH] -100 255,279 62.21 23 Dec 2021 - 09 Jan 2023 POHKONG MR CHOON YEE FOOK [SSH] -250 255,279 62.21 23 Dec 2021 - 09 Jan 2023 POHKONG MR CHOON YEE FOOK [SSH] -250 255,279 62.21 23 Dec 2021 - 09 Jan 2023 POHKONG MADAM CHOON CHING YIH [SSH] -250 255,179 62.18 21 Aug 2020 - 09 Jan 2023 POHKONG DATO CHOON YEE SEIONG [DIR/CEO] 16 256,561 62.53 21 Aug 2020 - 09 Jan 2023 POHKONG DATO CHOON YEE SEIONG [SSH] 16 256,561 62.53 21 Aug 2020 - 27 May 2021 POHKONG DATIN HON WEE FONG [DIR/CEO] -0.4 252,122 61.44 21 Aug 2020 - 27 May 2021 POHKONG DATIN HON WEE FONG [SSH] -0.4 252,122 61.44 10 Jan 2023 - 10 Jan 2023 PPB EMPLOYEES PROVIDENT FUND BOARD [SSH] 17 141,086 9.917 09 Jan 2023 - 09 Jan 2023 PPB EMPLOYEES PROVIDENT FUND BOARD [SSH] -399 141,069 9.916 06 Jan 2023 - 06 Jan 2023 PPB EMPLOYEES PROVIDENT FUND BOARD [SSH] -174 141,468 9.944						
23 Dec 2021 - 09 Jan 2023 POHKONG MADAM CHOON NEE SIEW [SSH] -150 255,413 62.24 23 Dec 2021 - 09 Jan 2023 POHKONG ENCIK MOHD ANNUAR CHOON BIN ABDULLAH [SSH] -250 255,307 62.22 23 Dec 2021 - 09 Jan 2023 POHKONG MADAM CHOON WAN JOO [SSH] -100 255,279 62.21 23 Dec 2021 - 09 Jan 2023 POHKONG MR CHOON YEE FOOK [SSH] -250 255,279 62.21 23 Dec 2021 - 09 Jan 2023 POHKONG MADAM CHOON CHING YIH [SSH] -250 255,179 62.18 21 Aug 2020 - 09 Jan 2023 POHKONG DATO CHOON YEE SEIONG [DIR/CEO] 16 256,561 62.53 21 Aug 2020 - 09 Jan 2023 POHKONG DATO CHOON YEE SEIONG [SSH] 16 256,561 62.53 21 Aug 2020 - 27 May 2021 POHKONG DATIN HON WEE FONG [DIR/CEO] -0.4 252,122 61.44 21 Aug 2020 - 27 May 2021 POHKONG DATIN HON WEE FONG [SSH] -0.4 252,122 61.44 10 Jan 2023 - 10 Jan 2023 PPB EMPLOYEES PROVIDENT FUND BOARD [SSH] 17 141,086 9.917 09 Jan 2023 - 09 Jan 2023 PPB EMPLOYEES PROVIDENT FUND BOARD [SSH] -399 141,069 9.916 06 Jan 2023 - 06 Jan 2023 PPB EMPLOYEES PROVIDENT FUND BOARD [SSH] -174 141,468 9.944						
23 Dec 2021 - 09 Jan 2023 POHKONG ENCIK MOHD ANNUAR CHOON BIN ABDULLAH [SSH] -250 255,307 62.22 23 Dec 2021 - 09 Jan 2023 POHKONG MADAM CHOON WAN JOO [SSH] -100 255,279 62.21 23 Dec 2021 - 09 Jan 2023 POHKONG MR CHOON YEE FOOK [SSH] -250 255,279 62.21 23 Dec 2021 - 09 Jan 2023 POHKONG MADAM CHOON CHING YIH [SSH] -250 255,179 62.18 21 Aug 2020 - 09 Jan 2023 POHKONG DATO CHOON YEE SEIONG [DIR/CEO] 16 256,561 62.53 21 Aug 2020 - 09 Jan 2023 POHKONG DATO CHOON YEE SEIONG [SSH] 16 256,561 62.53 21 Aug 2020 - 27 May 2021 POHKONG DATIN HON WEE FONG [DIR/CEO] -0.4 252,122 61.44 21 Aug 2020 - 27 May 2021 POHKONG DATIN HON WEE FONG [SSH] -0.4 252,122 61.44 10 Jan 2023 - 10 Jan 2023 PPB EMPLOYEES PROVIDENT FUND BOARD [SSH] 17 141,086 9.917 09 Jan 2023 - 09 Jan 2023 PPB EMPLOYEES PROVIDENT FUND BOARD [SSH] -399 141,069 9.916 06 Jan 2023 - 0.6 Jan 2023 PPB EMPLOYEES PROVIDENT FUND BOARD [SSH] -174 141,468 9.944						
23 Dec 2021 - 09 Jan 2023 POHKONG MADAM CHOON WAN JOO [SSH] -100 255,279 62.21 23 Dec 2021 - 09 Jan 2023 POHKONG MR CHOON YEE FOOK [SSH] -250 255,279 62.21 23 Dec 2021 - 09 Jan 2023 POHKONG MADAM CHOON CHING YIH [SSH] -250 255,179 62.18 21 Aug 2020 - 09 Jan 2023 POHKONG DATO CHOON YEE SEIONG [DIR/CEO] 16 256,561 62.53 21 Aug 2020 - 09 Jan 2023 POHKONG DATO CHOON YEE SEIONG [SSH] 16 256,561 62.53 21 Aug 2020 - 27 May 2021 POHKONG DATIN HON WEE FONG [DIR/CEO] -0.4 252,122 61.44 21 Aug 2020 - 27 May 2021 POHKONG DATIN HON WEE FONG [SSH] -0.4 252,122 61.44 21 Aug 2020 - 27 May 2021 POHKONG DATIN HON WEE FONG [SSH] -0.4 252,122 61.44 10 Jan 2023 - 10 Jan 2023 PPB EMPLOYEES PROVIDENT FUND BOARD [SSH] 17 141,086 9.917 09 Jan 2023 - 09 Jan 2023 PPB EMPLOYEES PROVIDENT FUND BOARD [SSH] -399 141,069 9.916 06 Jan 2023 - 06 Jan 2023 PPB EMPLOYEES PROVIDENT FUND BOARD [SSH] -174 </td <td>25 Dec 2021 - 09 Jan 2023</td> <td></td> <td></td> <td></td> <td></td> <td></td>	25 Dec 2021 - 09 Jan 2023					
23 Dec 2021 - 09 Jan 2023 POHKONG MR CHOON YEE FOOK [SSH] -250 255,279 62.21 23 Dec 2021 - 09 Jan 2023 POHKONG MADAM CHOON CHING YIH [SSH] -250 255,179 62.18 21 Aug 2020 - 09 Jan 2023 POHKONG DATO CHOON YEE SEIONG [DIR/CEO] 16 256,561 62.53 21 Aug 2020 - 09 Jan 2023 POHKONG DATO CHOON YEE SEIONG [SSH] 16 256,561 62.53 21 Aug 2020 - 27 May 2021 POHKONG DATIN HON WEE FONG [DIR/CEO] -0.4 252,122 61.44 21 Aug 2020 - 27 May 2021 POHKONG DATIN HON WEE FONG [SSH] -0.4 252,122 61.44 21 Aug 2020 - 27 May 2021 POHKONG DATIN HON WEE FONG [SSH] -0.4 252,122 61.44 21 Aug 2020 - 27 May 2021 POHKONG DATIN HON WEE FONG [SSH] -0.4 252,122 61.44 10 Jan 2023 - 10 Jan 2023 PPB EMPLOYEES PROVIDENT FUND BOARD [SSH] 17 141,069 9.917 09 Jan 2023 - 09 Jan 2023 PPB EMPLOYEES PROVIDENT FUND BOARD [SSH] -174 141,468 9.944		UNIONG				
23 Dec 2021 - 09 Jan 2023 POHKONG MADAM CHOON CHING YIH [SSH] -250 255,179 62.18 21 Aug 2020 - 09 Jan 2023 POHKONG DATO CHOON YEE SEIONG [DIR/CEO] 16 256,561 62.53 21 Aug 2020 - 09 Jan 2023 POHKONG DATO CHOON YEE SEIONG [SSH] 16 256,561 62.53 21 Aug 2020 - 27 May 2021 POHKONG DATIN HON WEE FONG [DIR/CEO] -0.4 252,122 61.44 21 Aug 2020 - 27 May 2021 POHKONG DATIN HON WEE FONG [SSH] -0.4 252,122 61.44 10 Jan 2023 - 10 Jan 2023 PPB EMPLOYEES PROVIDENT FUND BOARD [SSH] 17 141,086 9.917 09 Jan 2023 - 09 Jan 2023 PPB EMPLOYEES PROVIDENT FUND BOARD [SSH] -399 141,069 9.916 06 Jan 2023 - 06 Jan 2023 PPB EMPLOYEES PROVIDENT FUND BOARD [SSH] -174 141,468 9.944	23 Dec 2021 - 09 Jan 2023	POHKONO		100	200,219	UZ.Z1
21 Aug 2020 - 09 Jan 2023 POHKONG DATO CHOON YEE SEIONG [DIR/CEO] 16 256,561 62.53 21 Aug 2020 - 09 Jan 2023 POHKONG DATO CHOON YEE SEIONG [SSH] 16 256,561 62.53 21 Aug 2020 - 27 May 2021 POHKONG DATIN HON WEE FONG [DIR/CEO] -0.4 252,122 61.44 21 Aug 2020 - 27 May 2021 POHKONG DATIN HON WEE FONG [SSH] -0.4 252,122 61.44 10 Jan 2023 - 10 Jan 2023 PPB EMPLOYEES PROVIDENT FUND BOARD [SSH] 17 141,086 9.917 09 Jan 2023 - 09 Jan 2023 PPB EMPLOYEES PROVIDENT FUND BOARD [SSH] -399 141,069 9.916 06 Jan 2023 - 06 Jan 2023 PPB EMPLOYEES PROVIDENT FUND BOARD [SSH] -174 141,468 9.944	23 Dec 2021 - 09 Jan 2023 23 Dec 2021 - 09 Jan 2023			-250	255 279	62 21
21 Aug 2020 - 09 Jan 2023 POHKONG DATO CHOON YEE SEIONG [SSH] 16 256,561 62.53 21 Aug 2020 - 27 May 2021 POHKONG DATIN HON WEE FONG [DIR/CEO] -0.4 252,122 61.44 21 Aug 2020 - 27 May 2021 POHKONG DATIN HON WEE FONG [SSH] -0.4 252,122 61.44 10 Jan 2023 - 10 Jan 2023 PPB EMPLOYEES PROVIDENT FUND BOARD [SSH] 17 141,086 9.917 09 Jan 2023 - 09 Jan 2023 PPB EMPLOYEES PROVIDENT FUND BOARD [SSH] -399 141,069 9.916 06 Jan 2023 - 06 Jan 2023 PPB EMPLOYEES PROVIDENT FUND BOARD [SSH] -174 141,468 9.944	23 Dec 2021 - 09 Jan 2023 23 Dec 2021 - 09 Jan 2023 23 Dec 2021 - 09 Jan 2023	POHKONG	MR CHOON YEE FOOK [SSH]			
21 Aug 2020 - 27 May 2021 POHKONG DATIN HON WEE FONG [DIR/CEO] -0.4 252,122 61.44 21 Aug 2020 - 27 May 2021 POHKONG DATIN HON WEE FONG [SSH] -0.4 252,122 61.44 10 Jan 2023 - 10 Jan 2023 PPB EMPLOYEES PROVIDENT FUND BOARD [SSH] 17 141,086 9.917 09 Jan 2023 - 09 Jan 2023 PPB EMPLOYEES PROVIDENT FUND BOARD [SSH] -399 141,069 9.916 06 Jan 2023 - 06 Jan 2023 PPB EMPLOYEES PROVIDENT FUND BOARD [SSH] -174 141,468 9.944	23 Dec 2021 - 09 Jan 2023 23 Dec 2021 - 09 Jan 2023 23 Dec 2021 - 09 Jan 2023 23 Dec 2021 - 09 Jan 2023	POHKONG POHKONG	MR CHOON YEE FOOK [SSH] MADAM CHOON CHING YIH [SSH]	-250	255,179	62.18
21 Aug 2020 - 27 May 2021 POHKONG DATIN HON WEE FONG [SSH] -0.4 252,122 61.44 10 Jan 2023 - 10 Jan 2023 PPB EMPLOYEES PROVIDENT FUND BOARD [SSH] 17 141,086 9.917 09 Jan 2023 - 09 Jan 2023 PPB EMPLOYEES PROVIDENT FUND BOARD [SSH] -399 141,069 9.916 06 Jan 2023 - 06 Jan 2023 PPB EMPLOYEES PROVIDENT FUND BOARD [SSH] -174 141,468 9.944	23 Dec 2021 - 09 Jan 2023 23 Dec 2021 - 09 Jan 2023 23 Dec 2021 - 09 Jan 2023 23 Dec 2021 - 09 Jan 2023 21 Aug 2020 - 09 Jan 2023	POHKONG POHKONG	MR CHOON YEE FOOK [SSH] MADAM CHOON CHING YIH [SSH] DATO CHOON YEE SEIONG [DIR/CEO]	-250 16	255,179 256,561	62.18 62.53
10 Jan 2023 - 10 Jan 2023 PPB EMPLOYEES PROVIDENT FUND BOARD [SSH] 17 141,086 9.917 09 Jan 2023 - 09 Jan 2023 PPB EMPLOYEES PROVIDENT FUND BOARD [SSH] -399 141,069 9.916 06 Jan 2023 - 06 Jan 2023 PPB EMPLOYEES PROVIDENT FUND BOARD [SSH] -174 141,468 9.944	23 Dec 2021 - 09 Jan 2023 23 Dec 2021 - 09 Jan 2023 23 Dec 2021 - 09 Jan 2023 23 Dec 2021 - 09 Jan 2023 21 Aug 2020 - 09 Jan 2023 21 Aug 2020 - 09 Jan 2023	POHKONG POHKONG POHKONG	MR CHOON YEE FOOK [SSH] MADAM CHOON CHING YIH [SSH] DATO CHOON YEE SEIONG [DIR/CEO] DATO CHOON YEE SEIONG [SSH]	-250 16 16	255,179 256,561 256,561	62.18 62.53 62.53
09 Jan 2023 - 09 Jan 2023 PPB EMPLOYEES PROVIDENT FUND BOARD [SSH] -399 141,069 9.916 06 Jan 2023 - 06 Jan 2023 PPB EMPLOYEES PROVIDENT FUND BOARD [SSH] -174 141,468 9.944	23 Dec 2021 - 09 Jan 2023 21 Aug 2020 - 09 Jan 2023 21 Aug 2020 - 09 Jan 2023 21 Aug 2020 - 27 May 2021	POHKONG POHKONG POHKONG POHKONG	MR CHOON YEE FOOK [SSH] MADAM CHOON CHING YIH [SSH] DATO CHOON YEE SEIONG [DIR/CEO] DATO CHOON YEE SEIONG [SSH] DATIN HON WEE FONG [DIR/CEO]	-250 16 16 -0.4	255,179 256,561 256,561 252,122	62.18 62.53 62.53 61.44
06 Jan 2023 - 06 Jan 2023 PPB EMPLOYEES PROVIDENT FUND BOARD [SSH] -174 141,468 9.944	23 Dec 2021 - 09 Jan 2023 21 Aug 2020 - 09 Jan 2023 21 Aug 2020 - 09 Jan 2023 21 Aug 2020 - 27 May 2021 21 Aug 2020 - 27 May 2021	POHKONG POHKONG POHKONG POHKONG POHKONG	MR CHOON YEE FOOK [SSH] MADAM CHOON CHING YIH [SSH] DATO CHOON YEE SEIONG [DIR/CEO] DATO CHOON YEE SEIONG [SSH] DATIN HON WEE FONG [DIR/CEO] DATIN HON WEE FONG [SSH]	-250 16 16 -0.4 -0.4	255,179 256,561 256,561 252,122 252,122	62.18 62.53 62.53 61.44 61.44
	23 Dec 2021 - 09 Jan 2023 21 Aug 2020 - 09 Jan 2023 21 Aug 2020 - 09 Jan 2023 21 Aug 2020 - 27 May 2021 21 Aug 2020 - 27 May 2021 10 Jan 2023 - 10 Jan 2023	POHKONG POHKONG POHKONG POHKONG POHKONG POHKONG POHKONG	MR CHOON YEE FOOK [SSH] MADAM CHOON CHING YIH [SSH] DATO CHOON YEE SEIONG [DIR/CEO] DATO CHOON YEE SEIONG [SSH] DATIN HON WEE FONG [DIR/CEO] DATIN HON WEE FONG [SSH] EMPLOYEES PROVIDENT FUND BOARD [SSH]	-250 16 16 -0.4 -0.4	255,179 256,561 256,561 252,122 252,122 141,086	62.18 62.53 62.53 61.44 61.44 9.917
	23 Dec 2021 - 09 Jan 2023 21 Aug 2020 - 09 Jan 2023 21 Aug 2020 - 09 Jan 2023 21 Aug 2020 - 27 May 2021 21 Aug 2020 - 27 May 2021 10 Jan 2023 - 10 Jan 2023 09 Jan 2023 - 09 Jan 2023	POHKONG POHKONG POHKONG POHKONG POHKONG POHKONG POHRONG PPB	MR CHOON YEE FOOK [SSH] MADAM CHOON CHING YIH [SSH] DATO CHOON YEE SEIONG [DIR/CEO] DATO CHOON YEE SEIONG [SSH] DATIN HON WEE FONG [DIR/CEO] DATIN HON WEE FONG [SSH] EMPLOYEES PROVIDENT FUND BOARD [SSH] EMPLOYEES PROVIDENT FUND BOARD [SSH]	-250 16 16 -0.4 -0.4 17 -399	255,179 256,561 256,561 252,122 252,122 141,086 141,069	62.18 62.53 62.53 61.44 61.44 9.917 9.916

Notice Period is 08 January - 14 January 2023								
Effective Change Date	Stock	Buyer/ Seller Name [Classification]	Bought / (Sold) ['000]	No. of Shares After Trade ['000]				
	Name	July 100 J	Total	Total	% Held			
04 Jan 2023 - 04 Jan 2023	PPB	EMPLOYEES PROVIDENT FUND BOARD [SSH]	-42	141,724	9.962			
06 Jan 2023 - 06 Jan 2023	PWF	MISS 00I KI WEI [DIR/CEO]	157	863	0.43			
06 Jan 2023 - 06 Jan 2023	PWF	MISS OOI KI WEI [DIR/CEO]	-117	706	0.35			
09 Jan 2023 - 09 Jan 2023	REVENUE	MR NG SHIH CHIOW [DIR/CEO]	-1,200	22,074	14.106			
06 Jan 2023 - 06 Jan 2023	REVENUE	DATUK NG CHEE SIONG [DIR/CEO]	-3,000	40,169	8.331			
06 Jan 2023 - 06 Jan 2023	REVENUE	DATUK NG CHEE SIONG [SSH]	-3,000	40,169	8.331			
06 Jan 2023 - 06 Jan 2023	REVENUE	MR LAI WEI KEAT [DIR/CEO]	1,200	2,100	0.436			
06 Jan 2023 - 06 Jan 2023	REVENUE	MR 00I GUAN H0E [DIR/CE0]	1,200	1,200	0.249			
05 Dec 2022 - 05 Dec 2022	RGB	DATO' SERI MAHINDER SINGH DULKU [DIR/CEO]	-500	824	0.053			
01 Dec 2022 - 01 Dec 2022	RGB	DATO' SERI MAHINDER SINGH DULKU [DIR/CEO]	-50	1,324	0.086			
10 Jan 2023 - 10 Jan 2023	RHBBANK	EMPLOYEES PROVIDENT FUND BOARD [SSH]	-106	1,734,679	40.841			
06 Jan 2023 - 06 Jan 2023 09 Jan 2023 - 09 Jan 2023	RHBBANK	EMPLOYEES PROVIDENT FUND BOARD [SSH] KUMPULAN WANG PERSARAAN (DIPERBADANKAN) [SSH]	83	239,642	40.844 5.642			
05 Jan 2023 - 05 Jan 2023	RHBBANK	EMPLOYEES PROVIDENT FUND BOARD [SSH]	-2,774	1,734,703	40.842			
04 Jan 2023 - 04 Jan 2023	RHBBANK	EMPLOYEES PROVIDENT FUND BOARD [SSH]	-3,000	1,737,477	40.907			
11 Jan 2023 - 11 Jan 2023	RKI	SAMARANG UCITS - SAMARANG ASIAN PROSPERITY [SSH]	10	14,143	7.281			
09 Jan 2023 - 09 Jan 2023	RKI	SAMARANG UCITS - SAMARANG ASIAN PROSPERITY [SSH]	8	14,133	7.275			
06 Jan 2023 - 06 Jan 2023	RKI	SAMARANG UCITS - SAMARANG ASIAN PROSPERITY [SSH]	2	14,124	7.271			
06 Jan 2023 - 06 Jan 2023	RKI	MR LIN CHIN-HUNG [SSH]	2	13,493	6.946			
06 Jan 2023 - 06 Jan 2023	RKI	MR LIN CHIN-HUNG [DIR/CEO]	2	13,493	6.946			
12 Jan 2023 - 12 Jan 2023	RL	DATO' WAN HASSAN BIN MOHD JAMIL [SSH]	-416	84,943	29.246			
12 Jan 2023 - 12 Jan 2023	RL	DATO' WAN HASSAN BIN MOHD JAMIL [DIR/CEO]	-416	84,943	29.246			
06 Jan 2023 - 06 Jan 2023	SAPIND	MR KOH KOK HOOI [SSH]	21	6,045	8.306			
05 Jan 2023 - 05 Jan 2023	SAPIND	MR KOH KOK HOOI [SSH]	5	6,024	8.277			
10 Jan 2023 - 10 Jan 2023	SBCCORP	DATUK SIA TEONG HENG [SSH]	4,750	84,384	32.699			
10 Jan 2023 - 10 Jan 2023	SBCCORP	DATUK SIA TEONG HENG [DIR/CEO]	4,750	84,384	32.699			
12 Jan 2023 - 12 Jan 2023	SEEHUP	MR LEE HEAN HUAT [DIR/CEO]	-180	12,943	16.283			
12 Jan 2023 - 12 Jan 2023	SEEHUP	MR LEE HEAN HUAT [SSH]	-180	10,718	13.484			
10 Jan 2023 - 10 Jan 2023	SEEHUP	MR LEE HEAN HUAT [SSH]	580	10,898	13.71			
06 Jan 2023 - 06 Jan 2023	SEM	TAN SRI DATO' SERI VINCENT TAN CHEE YIOUN [SSH]	28	463,842	41.786			
11 Jan 2023 - 11 Jan 2023	SERNKOU	MR LOW PENG SIAN @ CHUA PENG SIAN [DIR/CEO]	4,270	298,521	31.426			
11 Jan 2023 - 11 Jan 2023	SERNKOU	MR LOW PENG SIAN @ CHUA PENG SIAN [SSH]	4,270	298,521	31.426			
10 Jan 2023 - 10 Jan 2023	SHANG	ABRDN HOLDINGS LIMITED (FORMERLY KNOWN AS ABER- DEEN ASSET MANAGEMENT PLC) [SSH]	-22	32,133	7.303			
10 Jan 2023 - 10 Jan 2023	SHANG	ABRDN PLC [SSH]	-22	32,133	7.303			
10 Jan 2023 - 10 Jan 2023	SHANG	ABRDN ASIA LIMITED [SSH]	-22	25,645	5.828			
09 Jan 2023 - 09 Jan 2023	SHANG	ABRDN PLC [SSH]	-28	32,155	7.308			
09 Jan 2023 - 09 Jan 2023	SHANG	ABRDN HOLDINGS LIMITED (FORMERLY KNOWN AS ABER- DEEN ASSET MANAGEMENT PLC) [SSH]	-28	32,155	7.308			
09 Jan 2023 - 09 Jan 2023	SHANG	ABRDN ASIA LIMITED [SSH]	-28	25,667	5.833			
06 Jan 2023 - 06 Jan 2023	SHANG	ABRON HOLDINGS LIMITED (FORMERLY KNOWN AS ABER-	-7	32,183	7.314			
	0.11.110	DEEN ASSET MANAGEMENT PLC) [SSH]	<i>'</i>	02,100	7.011			
06 Jan 2023 - 06 Jan 2023	SHANG	ABRDN PLC [SSH]	-7	32,183	7.314			
06 Jan 2023 - 06 Jan 2023	SHANG	ABRDN ASIA LIMITED [SSH]	-7	25,695	5.84			
09 Jan 2023 - 09 Jan 2023	SIAB	DATO DR CHANG LIK SEAN [SSH]	300	55,584	11.352			
12 Jan 2023 - 12 Jan 2023	SIME	KUMPULAN WANG PERSARAAN (DIPERBADANKAN) [SSH]	178	538,410	7.9			
11 Jan 2023 - 11 Jan 2023	SIME	AMANAHRAYA TRUSTEES BERHAD - AMANAH SAHAM BUMIPUTERA [SSH]	-1,518	2,658,688	39.009			
11 Jan 2023 - 11 Jan 2023	SIME	KUMPULAN WANG PERSARAAN (DIPERBADANKAN) [SSH]	121	538,231	7.897			
10 Jan 2023 - 10 Jan 2023	SIME	AMANAHRAYA TRUSTEES BERHAD - AMANAH SAHAM	-8,482	2,660,205	39.031			
00 Jan 2022 00 Jan 2022	CIME	BUMIPUTERA [SSH]	500	792.097	11 400			
09 Jan 2023 - 09 Jan 2023	SIME	EMPLOYEES PROVIDENT FUND BOARD [SSH]	598	782,987	11.488			
10 Jan 2023 - 10 Jan 2023 06 Jan 2023 - 06 Jan 2023	SIME	KUMPULAN WANG PERSARAAN (DIPERBADANKAN) [SSH] EMPLOYEES PROVIDENT FUND BOARD [SSH]	989 2,423	538,110 782,389	7.895			
09 Jan 2023 - 09 Jan 2023	SIME	KUMPULAN WANG PERSARAAN (DIPERBADANKAN) [SSH]	36	537,121	7.881			
05 Jan 2023 - 05 Jan 2023	SIME	EMPLOYEES PROVIDENT FUND BOARD [SSH]	767	779,966	11.444			
06 Jan 2023 - 06 Jan 2023	SIME	KUMPULAN WANG PERSARAAN (DIPERBADANKAN) [SSH]	488	537,085	7.88			
05 Jan 2023 - 05 Jan 2023	SIME	KUMPULAN WANG PERSARAAN (DIPERBADANKAN) [SSH]	47	536,597	7.873			
04 Jan 2023 - 04 Jan 2023	SIME	EMPLOYEES PROVIDENT FUND BOARD [SSH]	925	779,199	11.432			
10 Jan 2023 - 10 Jan 2023	SIMEPLT	EMPLOYEES PROVIDENT FUND BOARD [SSH]	376	973,809	14.081			
05 Jan 2023 - 05 Jan 2023	SIMEPLT	EMPLOYEES PROVIDENT FUND BOARD [SSH]	74	973,434	14.076			
06 Jan 2023 - 06 Jan 2023	SIMEPLT	KUMPULAN WANG PERSARAAN (DIPERBADANKAN) [SSH]	-63	463,150	6.697			
04 Jan 2023 - 04 Jan 2023	SIMEPLT	EMPLOYEES PROVIDENT FUND BOARD [SSH]	54	973,360	14.075			
05 Jan 2023 - 05 Jan 2023	SIMEPROP	EMPLOYEES PROVIDENT FUND BOARD [SSH]	-2,142	623,486	9.168			
10 Jan 2023 - 10 Jan 2023	SKPRES	EMPLOYEES PROVIDENT FUND BOARD [SSH]	854	86,116	5.512			
09 Jan 2023 - 11 Jan 2023	SMTRACK	MISS GAN WEN TING @ GAN MOOU HEANG [SSH]	-30,086	139,200	11.898			
05 Jan 2023 - 06 Jan 2023	SMTRACK	MISS GAN WEN TING @ GAN MOOU HEANG [SSH]	-10,422	169,287	14.47			
09 Jan 2023 - 11 Jan 2023	SPRITZER	DATO' LIM A HENG @ LIM KOK CHEONG [DIR/CEO]	90	106,625	50.093			
09 Jan 2023 - 11 Jan 2023	SPRITZER	DATIN CHUA SHOK TIM @ CHUA SIOK HOON [SSH]	90	106,625	50.094			
09 Jan 2023 - 11 Jan 2023	SPRITZER	DATO' LIM A HENG @ LIM KOK CHEONG DPMP JSM JP [SSH]	90	106,625	50.093			
09 Jan 2023 - 11 Jan 2023	SPRITZER	DATO' LIM KOK BOON [DIR/CEO]	-925	13,404	6.297			
09 Jan 2023 - 11 Jan 2023	SPRITZER	DATIN LAI YIN LENG [SSH]	1,388	13,404	6.298			
09 Jan 2023 - 11 Jan 2023	SPRITZER	DATO' LIM KOK BOON [SSH]	-925	13,404	6.297			
09 Jan 2023 - 09 Jan 2023	SPRITZER	DATO' LIM KOK BOON [DIR/CEO]	-463	12,479	5.863			
09 Jan 2023 - 09 Jan 2023	SPRITZER	DATO' LIM KOK BOON [SSH]	-463	12,479	5.863			
09 Jan 2023 - 09 Jan 2023	SPRITZER	MR LIM SENG LEE [DIR/CEO]	116	5,605	2.634			
09 Jan 2023 - 09 Jan 2023	SPRITZER	MR LIM SENG LEE [DIR/CEO]	-463	5,489	2.579			
12 Jan 2023 - 12 Jan 2023 09 Jan 2023 - 09 Jan 2023	SRIDGE	DATO' KHOO YIK CHOU [DIR/CFO]	-10,000 -10,000	20,896	10.564			
13 Jan 2023 - 13 Jan 2023	STELLA	DATO' KHOO YIK CHOU [DIR/CEO] DATUK LAU BENG WEI [DIR/CEO]	8,113	20,896	34.509			
06 Jan 2023 - 06 Jan 2023	SUCCESS	FIL LIMITED [SSH]	-0.1	13,508	5.891			
30 Juli 2023 - 00 Juli 2023	JUDUEJJ	. IL EMITTED [OOIT]	0.1	10,000	0.031			

Notice Period is 08 January – 14 January 2023								
Effective Change Date	Stock Name	Buyer/ Seller Name [Classification]	Bought / (Sold) ['000]	No. of S After Trac				
	1441		Total	Total	% Held			
06 Jan 2023 - 06 Jan 2023	SUCCESS	FIL FINANCIAL SERVICES HOLDINGS LIMITED [SSH]	-0.1	13,508	5.891			
06 Jan 2023 - 06 Jan 2023	SUCCESS	483A BAY STREET HOLDINGS MANAGEMENT LIMITED [SSH]	-0.1	13,508	5.891			
06 Jan 2023 - 06 Jan 2023	SUCCESS	BLUEJAY LUX 1 S.À R.L. [SSH]	-0.1	13,508	5.891			
06 Jan 2023 - 06 Jan 2023	SUCCESS	483A BAY STREET HOLDINGS MANAGEMENT LLC [SSH]	-0.1	13,508	5.891			
06 Jan 2023 - 06 Jan 2023	SUCCESS	ABIGAIL P. JOHNSON [SSH]	-0.1	13,508	5.891			
06 Jan 2023 - 06 Jan 2023	SUCCESS	FIDELITY INVESTMENTS CANADA ULC [SSH]	-0.1	13,508	5.891			
06 Jan 2023 - 06 Jan 2023	SUCCESS	483A BAY STREET HOLDINGS MANAGEMENT LLC [SSH]	-0.1	13,508	5.891			
06 Jan 2023 - 06 Jan 2023	SUCCESS	ABIGAIL P. JOHNSON [SSH]	-0.1	13,508	5.891			
06 Jan 2023 - 06 Jan 2023	SUCCESS	FIDELITY INVESTMENTS CANADA ULC [SSH]	-0.1	13,508	5.891			
10 Jan 2023 - 10 Jan 2023	SUNWAY	EMPLOYEES PROVIDENT FUND BOARD [SSH]	705	410,016	8.39			
09 Jan 2023 - 09 Jan 2023	SUNWAY	EMPLOYEES PROVIDENT FUND BOARD [SSH]	905	409,311	8.37			
09 Jan 2023 - 09 Jan 2023	SWS- CAP-WB	TAN SRI DATO' SERI TAN KING TAI @ TAN KHOON HAI [DIR/CEO]	-3,412	6,113	6.705			
13 Jan 2023 - 13 Jan 2023	SYMLIFE	XOX BHD. [SSH]	98,091	98,091	13.7			
13 Jan 2023 - 13 Jan 2023	SYMLIFE	XOX (HONG KONG) LIMITED [SSH]	98,091	98,091	13.7			
05 Jan 2023 - 06 Jan 2023	TAFI	DATO' SRI ONG CHEE KEAN [DIR/CEO]	-428	500	0.132			
11 Jan 2023 - 11 Jan 2023	TANCO	DATO' SRI ANDREW TAN JUN SUAN [DIR/CEO]	-6,000	979,459	54.957			
11 Jan 2023 - 11 Jan 2023	TANCO	DATO' SRI ANDREW TAN JUN SUAN [SSH]	-6,000	979,459	54.957			
11 Jan 2023 - 11 Jan 2023	TELADAN	MR TEO LAY LEE [SSH]	500	89,978	11.133			
11 Jan 2023 - 11 Jan 2023	TELADAN	MR TEO LAY LEE [DIR/CEO]	500	89,978	11.133			
11 Jan 2023 - 11 Jan 2023	TEL- ADAN-WA	MR TEO LAY LEE [DIR/CEO]	500	26,343	11.037			
11 Jan 2023 - 11 Jan 2023	TEL- ADAN-WA	MR TEO LAY LEE [SSH]	500	26,343	11.037			
12 Jan 2023 - 12 Jan 2023	TENAGA	KUMPULAN WANG PERSARAAN (DIPERBADANKAN) [SSH]	508	422,273	7.34			
09 Jan 2023 - 09 Jan 2023	TENAGA	KUMPULAN WANG PERSARAAN (DIPERBADANKAN) [SSH]	50	421,765	7.33			
12 Jan 2023 - 12 Jan 2023	TIMECOM	KUMPULAN WANG PERSARAAN (DIPERBADANKAN) ("KWAP") [SSH]	-184	106,602	5.804			
11 Jan 2023 - 11 Jan 2023	TIMECOM	KUMPULAN WANG PERSARAAN (DIPERBADANKAN) ("KWAP") [SSH]	-233	106,786	5.814			
10 Jan 2023 - 10 Jan 2023	TIMECOM	KUMPULAN WANG PERSARAAN (DIPERBADANKAN) ("KWAP") [SSH]	-600	107,019	5.827			
06 Jan 2023 - 06 Jan 2023	TIMECOM	KUMPULAN WANG PERSARAAN (DIPERBADANKAN) ("KWAP") [SSH]	-15	107,619	5.86			
10 Jan 2023 - 10 Jan 2023	TM	EMPLOYEE PROVIDENT FUND BOARD (EPF BOARD) [SSH]	-410	609,256	15.945			
10 Jan 2023 - 10 Jan 2023	TM	KUMPULAN WANG PERSARAAN (DIPERBADANKAN) [SSH]	1,000	410,036	10.731			
06 Jan 2023 - 06 Jan 2023	TM	EMPLOYEE PROVIDENT FUND BOARD (EPF BOARD) [SSH]	-13	609,667	15.956			
05 Jan 2023 - 05 Jan 2023	TM	EMPLOYEE PROVIDENT FUND BOARD (EPF BOARD) [SSH]	2,866	609,680	15.956			
11 Jan 2023 - 11 Jan 2023	TSH	TAN AIK PEN [SSH]	500	340,799	24.692			
11 Jan 2023 - 11 Jan 2023	TSH	TAN AIK PEN [DIR/CEO]	500	340,799	24.692			
10 Jan 2023 - 10 Jan 2023	TSH	TAN AIK PEN [SSH]	500	340,299	24.656			
10 Jan 2023 - 10 Jan 2023	TSH	TAN AIK PEN [DIR/CEO]	500	340,299	24.656			
09 Jan 2023 - 09 Jan 2023	TSH	TAN AIK PEN [SSH]	500	339,799	24.62			
09 Jan 2023 - 09 Jan 2023	TSH	TAN AIK PEN [DIR/CEO]	500	339,799	24.62			
06 Jan 2023 - 06 Jan 2023	TSH	TAN AIK PEN [SSH]	500	339,299	24.584			
09 Jan 2023 - 11 Jan 2023	TWL	MISS TAN LEE CHIN [SSH]	4,400	1,225,120	30.757			
09 Jan 2023 - 11 Jan 2023	TWL	TWL CAPITAL BERHAD [SSH]	4,400	1,225,120	30.756			
09 Jan 2023 - 11 Jan 2023	TWL	DATIN SEK CHIAN NEE [SSH]	4,400	1,225,120	30.757			
09 Jan 2023 - 11 Jan 2023	TWL	DATO' TAN WEI LIAN [SSH]	4,400	1,225,120	30.756			
09 Jan 2023 - 11 Jan 2023	TWL	DATO' TAN WEI LIAN [DIR/CEO]	4,400	1,225,120	30.756			
09 Jan 2023 - 11 Jan 2023	TWL	MISS TAN LEE CHIN [DIR/CEO]	4,400	1,225,120	30.757			
09 Jan 2023 - 11 Jan 2023	TWL	DATIN SEK CHIAN NEE [DIR/CEO]	4,400	1,225,120	30.757			
05 Jan 2023 - 06 Jan 2023	TWL	TWL CAPITAL BERHAD [SSH]	8,455	1,220,720	30.646			
05 Jan 2023 - 06 Jan 2023	TWL	MISS TAN LEE CHIN [DIR/CEO]	8,455	1,220,720	30.646			
05 Jan 2023 - 06 Jan 2023	TWL	DATO' TAN WEI LIAN [DIR/CEO]	8,455	1,220,720	30.646			
05 Jan 2023 - 06 Jan 2023	TWL	DATIN SEK CHIAN NEE [SSH]	8,455	1,220,720	30.646			
05 Jan 2023 - 06 Jan 2023	TWL	DATO' TAN WEI LIAN [SSH]	8,455	1,220,720	30.646			
05 Jan 2023 - 06 Jan 2023	TWL	DATIN SEK CHIAN NEE [DIR/CEO]	8,455	1,220,720	30.646			

Notice Period is 08 January – 14 January 2023								
Effective Change Date	Stock Name	Buyer/ Seller Name [Classification]	Bought / (Sold) ['000]	No. of Shares After Trade ['000]				
			Total	Total	% Held			
05 Jan 2023 - 06 Jan 2023	TWL	MISS TAN LEE CHIN [SSH]	8,455	1,220,720	30.646			
12 Jan 2023 - 12 Jan 2023	UMCCA	DATO' SRI TEE LIP SIN [DIR/CEO]	28	49,765	23.724			
12 Jan 2023 - 12 Jan 2023	UMCCA	MR TEE CHENG HUA [DIR/CEO]	28	43,972	20.963			
12 Jan 2023 - 12 Jan 2023	UMCCA	PROSPER CAPITAL HOLDINGS SDN BHD [SSH]	28	25,310	12.066			
09 Jan 2023 - 09 Jan 2023	UMCCA	DATO' SRI TEE LIP SIN [DIR/CEO]	5	49,737	23.711			
09 Jan 2023 - 09 Jan 2023	UMCCA	MR TEE CHENG HUA [DIR/CEO]	5	43,945	20.95			
09 Jan 2023 - 09 Jan 2023	UMCCA	PROSPER CAPITAL HOLDINGS SDN. BHD. [SSH]	5	25,282	12.052			
10 Jan 2023 - 10 Jan 2023	UMW	EMPLOYEES PROVIDENT FUND BOARD [SSH]	-556	131,452	11.252			
11 Jan 2023 - 11 Jan 2023	UMW	KUMPULAN WANG PERSARAAN (DIPERBADANKAN) (KWAP) [SSH]	999	107,559	9.207			
09 Jan 2023 - 09 Jan 2023	UMW	EMPLOYEES PROVIDENT FUND BOARD [SSH]	-280	132,007	11.299			
10 Jan 2023 - 10 Jan 2023	UMW	KUMPULAN WANG PERSARAAN (DIPERBADANKAN) (KWAP) [SSH]	107	106,560	9.121			
06 Jan 2023 - 06 Jan 2023	UMW	EMPLOYEES PROVIDENT FUND BOARD [SSH]	-235	132,284	11.323			
09 Jan 2023 - 09 Jan 2023	UMW	KUMPULAN WANG PERSARAAN (DIPERBADANKAN) (KWAP) [SSH]	230	106,453	9.112			
05 Jan 2023 - 05 Jan 2023	UMW	EMPLOYEES PROVIDENT FUND BOARD [SSH]	-206	132,516	11.343			
06 Jan 2023 - 06 Jan 2023	UMW	KUMPULAN WANG PERSARAAN (DIPERBADANKAN) (KWAP) [SSH]	113	106,223	9.092			
04 Jan 2023 - 04 Jan 2023	UMW	EMPLOYEES PROVIDENT FUND BOARD [SSH]	-280	132,723	11.36			
11 Jan 2023 - 11 Jan 2023	UTDPLT	MR LOH HANG PAI @ LOW HENG FONG [DIR/CEO]	-10	170	0.041			
11 Jan 2023 - 11 Jan 2023	UTDPLT	MR JORGEN BALLE [DIR/CEO]	4	4	0.001			
09 Jan 2023 - 09 Jan 2023	uwc	EMPLOYEES PROVIDENT FUND BOARD [SSH]	100	74,767	6.789			
06 Jan 2023 - 06 Jan 2023	uwc	EMPLOYEES PROVIDENT FUND BOARD [SSH]	69	74,667	6.78			
06 Dec 2022 - 06 Dec 2022	VERSATL	MR LOH TECK WAH [DIR/CEO]	55	7,817	2.791			
10 Jan 2023 - 10 Jan 2023	VS	EMPLOYEES PROVIDENT FUND BOARD [SSH]	1,301	214,791	5.585			
11 Jan 2023 - 11 Jan 2023	VS	KUMPULAN WANG PERSARAAAN [SSH]	337	338,936	8.812			
10 Jan 2023 - 10 Jan 2023	vs	KUMPULAN WANG PERSARAAAN [SSH]	1,192	338,598	8.803			
06 Jan 2023 - 06 Jan 2023	VS	EMPLOYEES PROVIDENT FUND BOARD [SSH]	1,492	213,490	5.551			
09 Jan 2023 - 09 Jan 2023	VS	KUMPULAN WANG PERSARAAAN [SSH]	471	337,407	8.772			
05 Jan 2023 - 05 Jan 2023	vs	EMPLOYEES PROVIDENT FUND BOARD [SSH]	3,000	211,998	5.512			
11 Jan 2023 - 11 Jan 2023	WIDAD	WIDAD BUSINESS GROUP SDN. BHD. [SSH]	-3,502	1,235,392	43.979			
10 Jan 2023 - 11 Jan 2023	WIDAD	TAN SRI MUHAMMAD IKMAL OPAT BIN ABDULLAH [SSH]	307	1,406,419	50.067			
06 Jan 2023 - 06 Jan 2023	WIDAD	TAN SRI MUHAMMAD IKMAL OPAT BIN ABDULLAH [SSH]	-3,574	1,406,112	50.056			
06 Jan 2023 - 06 Jan 2023	WIDAD	WIDAD BUSINESS GROUP SDN. BHD. [SSH]	3,502	1,238,894	44.103			
12 Jan 2023 - 12 Jan 2023	WPRTS	KUMPULAN WANG PERSARAAN (DIPERBADANKAN) [SSH]	-1,000	233,708	6.854			
10 Jan 2023 - 10 Jan 2023	WPRTS	EMPLOYEES PROVIDENT FUND BOARD [SSH]	130	298,151	8.743			
09 Jan 2023 - 09 Jan 2023	WPRTS	EMPLOYEES PROVIDENT FUND BOARD [SSH]	1,017	298,021	8.74			
10 Jan 2023 - 10 Jan 2023	WPRTS	KUMPULAN WANG PERSARAAN (DIPERBADANKAN) [SSH]	-500	234,708	6.883			
09 Jan 2023 - 09 Jan 2023	WPRTS	KUMPULAN WANG PERSARAAN (DIPERBADANKAN) [SSH]	-500	235,208	6.898			
06 Jan 2023 - 06 Jan 2023	WPRTS	KUMPULAN WANG PERSARAAN (DIPERBADANKAN) [SSH]	-105	235,708	6.913			
09 Jan 2023 - 11 Jan 2023	WTHORSE	MR LIAO SHEN YAO [SSH]	100	11,407	5.173			
09 Jan 2023 - 11 Jan 2023	WTHORSE	MR LIAO SHEN YAO [DIR/CEO]	100	11,407	5.173			
09 Jan 2023 - 09 Jan 2023	YINSON	EMPLOYEES PROVIDENT FUND BOARD [SSH]	14	505,646	17.463			
10 Jan 2023 - 10 Jan 2023	YINSON	MR LIM HAN WENG [DIR/CEO]	662	98,779	27.302			
09 Jan 2023 - 09 Jan 2023	YINSON	MR LIM HAN WENG [DIR/CEO]	438	98,117	27.119			
05 Jan 2023 - 05 Jan 2023	YINSON	EMPLOYEES PROVIDENT FUND BOARD [SSH]	446	505,633	17.462			
06 Jan 2023 - 06 Jan 2023	YINSON	MR LIM HAN WENG [DIR/CEO]	517	97,679	26.998			
04 Jan 2023 - 04 Jan 2023	YINSON	EMPLOYEES PROVIDENT FUND BOARD [SSH]	209	505,186	17.447			
10 Jan 2023 - 10 Jan 2023	YTL	EMPLOYEES PROVIDENT FUND BOARD [SSH]	-407	618,913	5.645			
09 Jan 2023 - 09 Jan 2023	YTL	EMPLOYEES PROVIDENT FUND BOARD [SSH]	-2,269	619,319	5.649			
06 Jan 2023 - 06 Jan 2023	YTL	EMPLOYEES PROVIDENT FUND BOARD [SSH]	-5,214	621,589	5.669			
05 Jan 2023 - 05 Jan 2023	YTL	EMPLOYEES PROVIDENT FUND BOARD [SSH]	-3,783	626,803	5.717			
04 Jan 2023 - 04 Jan 2023	YTL	EMPLOYEES PROVIDENT FUND BOARD [SSH]	-2,307	630,586	5.751			

Disclaimer: The Information in Insider Activity is extracted from www.shareinvestor.com/fundamental/insider_trades. The information on this page is provided as a service to readers. It does not constitute financial advice and/or any investment recommendations. We assume no liability for damages resulting from or arising out of the use of such information. Whilst every effort is made to ensure accuracy, the information presented is not the official record of shareholder fillings. Readers are advised to read the original fillings on the Bursa Malaysia website at www.bursamalaysia.com





Bintai Kinden Corporation Berhad (BINTAI) is

redesignating Mr. Ku Chong Hong to Group Managing **Director from Executive** Director effective 18 January 2023. Bintai puts ex-Grant Thornton auditor



to helm business. Mr. Ku was appointed to the Board of Directors as an Executive Director on 24 February 2022. He joined Bintai Kinden as Group Accountant in June 2019 and was subsequently redesignated Head of Finance and Accounts on 17 September 2019 and then Chief Financial Officer on 12 October 2020. He is a member of the Executive Management Committee of the Company. Besides Bintai Kinden, he is also an Executive Director at Sarawak Consolidated Industries Berhad and an Independent Non-Executive Director of Malaysian Genomics Resources Berhad.

Mr. Ku worked for several audit firms before joining Grant Thornton Malaysia as an audit senior manager in 2017. He has over eight years as an auditor with exposure to audit and assurance as well as business advisory in a broad spectrum of industries such as property development, construction, manufacturing, trading, poultry, agriculture, aquaculture, service provider, trading of software and real estate. He is also a member of the Malaysian Institute of Accountants. The Company will continue to focus on their core business in mechanical & electrical engineering segment and endeavour to secure more opportunities and recurring projects in Malaysia which are able to contribute positively to the future earnings of the Group.



We refer to the announcement dated 7 December 2022 in relation to the Company's proposed subscription of a total of 4,285,714 new ordinary shares representing 30% equity interest in ERS Energy, for a total cash

consideration of RM200 million.

The Board of Directors of Gamuda Berhad (GAMUDA) wishes to inform that the Company's first tranche of Subscription Shares at RM80 million has been completed on 16 January 2023. Consequently, with the completion of the first tranche share subscription and allotment, ERS Energy has become an associate company of Gamuda Berhad. The balance of RM120 million will be determined at a later stage based on ERS Energy's funding requirement.



HSS Engineers Berhad (HSSEB) wishes to

announce that on 16th January

2023, HSS Integrated Sdn. Bhd., an associate of HEB received a Letter of Instruction from Yellowwood Properties Sdn. Bhd. to provide project management services to Yellowwood Properties Sdn Bhd for a new build data centre campus and its electrical substation to be located at Sedenak Tech Park, Johor Darul Takzim, Malaysia. The Letter of Instruction was



issued pursuant to a Framework Agreement for Consultancy Services executed between Yellowwood Properties Sdn Bhd and HSS Integrated Sdn Bhd.



Kejuruteraan Asastera Berhad (KAB) announced that its wholly owned subsidiary KAB Energy Holdings Sdn. Bhd. signed a Sale and Purchase of Shares Agreement with Future NRG Sdn. Bhd. to acquire the entire equity of the latter's subsidiary Future Biomass Gasification Sdn. Bhd. and its biogas power plant asset for a total consideration of RM15 million. The latest agreement follows from an earlier signing of the term sheet on the proposed acquisition of the entire equity of FBG announced on 9 November 2022 and the completion of due diligence processes. FBG owns a biogas power plant in Kuala Ketil, Kedah, with an installed capacity of 2.4 megawatts. The plant captures greenhouse gases released from palm oil effluents and converts the gas into electricity using highly efficient biogas engine generators. The electricity generated by the biogas power plant is supplied to the national grid, and subsequently to nearby towns and villages under a Feed-In Tariff programme. By acquiring FBG, KAB will also recognise revenue from FBG's existing Renewable Energy Power Purchase Agreement with Tenaga Nasional Berhad. The REPPA commenced in 2018 and is effective for 16 years until 2034.

Upcoming Po									
NAME OF COMPANY	OFFER OPENING	PERIOD CLOSING	ISSUE PRICE (Per Ordinary Share)	LISTING SOUGHT	DATE OF LISTING				
VECTI AND DEDUAD	27 Dec 2022	16 Jan 2023	RM0.33	ACE	31 Jan 2023				
VESTLAND BERHAD	27 Dec 2022	10 Jan 2023	KIVIU.33	MARKET	3 i Jaii 2023				

ShareInvestor is a technology based company with a focus on Internet media and we have operations in Malaysia, Singapore and Thailand.

We are the market leader in providing a combination of market data, analysis and news on various platforms to traders and investors.

Our websites include <u>www.shareinvestor.com</u> and <u>www.bursastation.com</u>. More information about our products and services can be found at www.shareinvestorholdings.com

We're looking for Drupal Developers who will be in charge of front-end development and backend/module development. This role requires expertise in PHP, HTML, CSS, JS, and an eye for design aesthetics. The candidates should be familiar and have a passion working with content management systems.

Interested candidates are encouraged to apply with full resume, present and expected salary and a recent photograph. Please send these to hr.my@shareinvestor.com for processing. ShareInvestor regrets that only shortlisted candidates shall be notified.

Drupal Developers (2 vacancies)

Job Responsibilities:

- Active participation in all UI / UX decisions
- Contribute actively to the continuous development and maintenance of development projects
- Enhance Drupal development quality
- Provide solutions to issues and suggestions for improvements.
- Designing and implementing new features to the system
- Ensuring optimal performance

Required Skills:

- At least 3 years of Drupal Theming and Front-End Development experience
- Proficient in PHP, HTML5/XHTML, CSS, Javascript, jQuery, AJAX, XML, Json
- Good Diploma/Degree in Computer Science/Computer Engineering.
- Experience working with Drupal's main modules, such as CTools, Views, Rules, Webform, and so on
- Ability to create custom Drupal modules
- Strong troubleshooting skills to fix bugs

Benefits:

- Career & growth opportunities
- Interesting projects
- Medical Insurance
- Incentives

Ruby on Rails Developer (1 vacancy)

Job Responsibilities:

- Develop quality web-based software modules on schedule with a focus on Ruby and Ruby on Rails applications.
- Explore and utilize the latest web-based technologies.
- Document design specifications, logic concepts and module description.
- Maintain and enhance existing web-based applications.

Required Skills:

- Experience in web-based programming/scripting is essential. Candidate must be able to explain clearly technical aspects of his/her past experiences and projects.
- Passion for programming and desire to learn new languages like Go.
- Good Diploma/Degree in Computer Science/Computer Engineering.
- · Able to work well in a team and be able to follow documentation and coding standards.
- Knowledge in any of the following would be an added advantage
 - Ruby and Ruby on Rails Framework
 - Javascript and jQuery library
 - Go
 - Perl

Application Developer (C++/STL) (1 vacancy)

Job Responsibilities

- Deliver quality software modules on schedule.
- Document design specifications, conceptions, module description.
- Maintain and enhance existing applications.

Required Skills:

- Passion for programming and desire to learn.
- Good Diploma/Degree in Computer Science/Computer Engineering.
- Skills in C++ is essential.
- Experience with Visual Studio, networking stack and Golang would be an advantage.
- Proactive, resourceful and self-motivated with strong analytical skills.
- Good interpersonal, written and communication skills.
- Able to work with little supervision.

Junior **Market** Data Support **Specialist** As a Junior Market Data Support Specialist, you will be involved in reviewing, analysing and collecting accurate and timely financial information on listed companies for our market data information services.

Job Responsibilities

- Collect, compute and analyse relevant financial data of listed companies, organise and present them on the company portal, in timely manner, for the consumption by our subscribers and our corporate clients
- Capture corporate events / actions and translate them to adjustments of impacted financial data
- Research, evaluate, propose new solutions or recommendations for adhoc project requirements that are related to the financial data or the financial fundamentals of listed companies
- Provide support to users' queries related to financial information displayed on our platforms
- Perform any other duties assigned from time to time, including rare occasions of working during weekends

Required Skills

- Minimum academic qualification: Diploma in any finance-related discipline
- Knowledge of basic accounting and financial terms is required
- Flair for data precision / accuracy / quality / thoroughness plus strict adherence to structured data process and timeline is a must
- Proficient in Microsoft Excel
- Team player with pleasant personality
- Proficient in English, oral and written.

Fresh graduates are welcome to apply.