



A free weekly e-Publication by SHAREINVESTOR.com

FREE WEBINAR

SHOW ME THE MONEY

MARKET OUTLOOK 2H 2021

RECOVERY

SPECIAL OFFER

Registration Bonus Get 2 Months EXTRA

When you subscribe to ShareInvestor Station, ShareInvestor WebPro or BursaStation (Get 14 months when you subscribe to any 12 months package) Applicable to all new, returning and existing subscribers

** This Special Offer is only valid till 4 July 2021 **

The global economy is expected to recover now that mass vaccinations are being rolled out. This Show-Me-The-Money Market Outlook webinar will focus on the opportunities in 2H 2O21 for investors. Join us for this free event by registering below:

- Market Overview and Behind The Action Sectors to Look Out For Pankaj C. Kumar
- Riding The Wave Of Opportunites in 2H 2021 Kong Seh Siang CGS- CIMB Securities
- Technical Market Outlook with the TAD System Fred Tam & Afnan Firdaus F1 Academy

Followed by Fireside Chat moderated by Pankaj with Q&A session. Be prepared with your questions for the panelists.



Kong Seh Siang Head, Retail Research Malaysia CGS-CIMB Securities Sdn Bhd



Pankaj C Kumar Columnist, Corporate & Economic Analyst



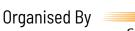
Fred Tam F1 Academy

Afnan Firdaus Founder & CEO Senior Technical Analyst

JOIN THIS EVENT AND RECEIVE A SPECIAL LIMITED TIME OFFER

REGISTER HERE

3 JULY 2021 (Saturday) 9.30 a.m. - 12.30 p.m.







Presented By **BURSASTATION**

Sponsored By



Invest

A free weekly e-Publication by SHAREINVESTOR.com





- O2 SC WIDENS CATEGORIES OF SOPHISTICATED INVESTORS
- 04 LEADERBOARD
- 06 BEHIND THE ACTION
- 08 FROM THE OBSERVER
- 09 CAREERS AT SHAREINVESTOR

- 1 SHARIAH HOT STOCKS
- 11 SHARIAH MOMENTUM UP STOCKS
- 12 HOT STOCKS
- 13 UP TRENDING STOCKS
- 14 GROWTH STOCKS
- 15 DIVIDEND STOCKS

- 16 LONG COMPANIES
- 17 BRANDFINANCE SPECIAL REPORT ON MARKETING RESTRICTIONS
- 25 INSIDER ACTIVITY
- 29 INVESTOR RELATIONS
- 30 REGIONAL MARKETS

AUREO
GALLERY
JUNIONARIBANK

GOLD ART

your alternative investment asset

PLAY

Explore Your Options ->



Invest with Knowledge

Corporate

Managing Director (Malaysia) | Edward Stanislaus & Publisher edward@shareinvestor.com

Sales & Marketing

| Elizabeth Tan Director

elizabeth.tan@shareinvestor.com

Online IR Manager

| Letticia Wong letticia.wong@shareinvestor.com

Advertising & Sponsorship Sales

Manager | Sharon Lee

Market Data Analytics: (marketdata.my@shareinvestor.com)

Account Manager

| Heidee Ahmad heidee.ahmad@shareinvestor.com

Assistant Manager

| Foo Yong Jui yongjui.foo@shareinvestor.com

sharon.lee@shareinvestor.com

Coordinator | Watie Nordin

Market Data Analytics & Editorial

Data Analyst Market Data & | Evelyn Yong

| Silas Emmanuel Joseph Media Coordinator silas.joseph@shareinvestor.com

Marketing Communications

Marcomm Manager

| Danny Ng

Creative & Design

Manager | Andric See Asst. Manager | Ivy Yap Web Developer | Nurul Atiqah | Aiman Jasmin

| Izwan Rusli | Hamed Bohloul

IT Apps

Project Manager | Amir Yusoff | Mohd. Qasem Sr. Software Engineer Software Engineer | Lian Kok Keong

Finance, Admin & HR

Manager | Shireen Goh **Accounts Executive** | Jessie Ho

Shareinvestor Holdings

Chairman | Patrick Daniel | Christopher Lee **Group CEO** | Lim Dau Hee **Group COO Group CFO** | Teo Siew May



GIVE A MAN A FISH AND YOU FEED HIM FOR A DAY; TEACH A MAN TO FISH AND YOU FEED HIM FOR A LIFETIME

SI Portal.com Sdn Bhd (200001023956) (526564-M)

Unit No. DF2-07-03A. Level 7, Persoft Tower, 6B Persiaran Tropicana, 47410 Petaling Jaya, Selangor Darul Ehsan.

Hotline : 603 7803 1791 Mobile : 011 6343 8939 : 603 7803 1792

Website: www.ShareInvestor.com.my

www.ShareInvestorHoldings.com www.Facebook.com/ShareInvestorMalaysia

ADVERTISEMENT ENQUIRY

SC widens categories of sophisticated investors

ccording to the Securities Commission Malaysia (SC), it has widened the categories of sophisticated investors to allow more investors to expand their investment options while issuers can now tap into a larger pool of sophisticated investors. These were among the several amendments to the Capital Markets and Services Act 2007 (CMSA), which came into force on Thursday July 1, 2021. The amendments, effected through changes made to Schedules 6 and 7 of the CMSA, have widened the categories of sophisticated investors. Sophisticated investors will now include among others, individuals with investments of RM1mil in capital market products, either on their own or through joint accounts with their spouse; CEOs and directors of licensed or registered persons under the CMSA; and corporations that manage funds of their companies with assets of more than RM10mil. For the full list of qualifying criteria of sophisticated investors, please click https://www. sc.com.my/api/documentms/download. ashx?id=72b64b5c-313b-44dc-9841-**36e0d50906ac**. In addition, the amendments to Schedules 6 and 7 will enable Bursa Malaysia to undertake the registration of ACE Market prospectuses effective Jan 1, 2022. Upon the transfer of the registration function, which is currently assumed by the SC, Bursa will become the one-stop centre for all approvals in relation to ACE Market listing. Also Schedule 5 of the CMSA, which sets out the type of corporate proposals that do not require the SC's approval, has been amended to include the following:

- A) Initial exchange offering of digital assets through a recognised market operator; and
- B) An initial public offering (IPO) or crosslisting of the shares of a public company or listed corporation on a stock exchange outside Malaysia.

For more information on the amendments, click https://www.sc.com.my/regulation/ acts/capital-markets-and-servicesact-2007

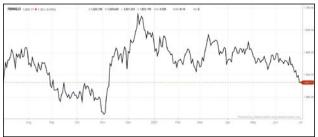
Hong Leong Bank views renewable energy sector in positive light

According to Hong Leong Bank Bhd (HLB) business corporate banking managing director Yow Kuan Tuck, the bank has approved up to RM1.3 billion in renewable energy (RE) financing for solar, biomass, biogas and small hydropower projects through its climate-positive financing programme introduced in 2018. The bank has identified RE as a commercially viable industry with significant growth potential and introduced the HLB SME Solar Financing Programme in February this year, a green energy financing facility specially developed for Malaysian SMEs looking to install small-scale solar photovoltaic systems. It aims to encourage more businesses to look at sustainability as an investment which can bring long-term competitive advantages and as a gateway to build business resilience against future disruptions, cushion against future rise in energy costs as well as meeting the rising demand of conscious consumerism for sustainable businesses. On top of providing tailored financing specific to RE projects, the bank has expanded its RE team of specialists to further grow this promising portfolio. The RE specialists work closely with customers and provide value-added services, including advisory in guiding new energy players on warranties and guarantees coverage for equipment as well as helping clients evaluate the feasibility and generation capacity of their projects. Sustainability as a mindset and culture is a necessity in every business and industry, including financial institutions. The links between a financial institution and climate change or low carbon footprint may not be as intuitive at first glance but where and how we invest, loan or channel money impacts the way businesses are run and how well the economy performs in the long run. As a bank, it has a responsibility in steering the sustainability transition and mindset amongst SME and corporate customers. It is done with the provision of working together in finding opportunities and solutions to balance profit, people and the planet, as well as enable households, businesses and the economy to become more resilient to climate change impacts.

Note From Publisher: In this issue, please turn to Pages 17 to 24 for the BrandFinance special report on Marketing Restrictions. It talks about the regulations placed upon legal products relating to expression of brand identity and promotion to customers and its impact on brands' valuation. Read the views of marketing experts from global brands. View the full Brand Finance **Marketing Restrictions 2021 report here**


Eye On The Markets

This week, on Thursday (1July), the Ringgit was 4.1570 against the USD from 4.1430 on Monday (28Jun). Meanwhile, the Ringgit was 3.0882 to the Sing Dollar on Thursday (TJuly). On Monday (28Jun), the FBM KLCI opened at 1557.46. As at Friday (2July) 10:00am, the FBM KLCI is down 24.75 points for the week at 1532.71. Over in US, the overnight Dow Jones Industrial Average closed up 131.02 points (+0.38%) to 34,633.53 whilst the NASDAQ added 18.4 points (+0.13%) to 14,522.40.



KLCI 1 Year Chart





Phillip Futures Bringing Global Markets Closer to You

1 Jul - 30 Sept 2021

To the Moon with CME Micro E-mini

Trade US Indices & Precious Metals

at just



*USD2 refers to commission rate. T&C apply.





Brought to You by Phillip Futures Sdn Bhd (362533-U)

For more information, please visit https://bit.ly/to-the-moon-promo

Kota Damansara 03-92122820 phillipfutures@poems.com.my

Malacca 06-2250018 pfmk@poems.com.my Johor Bahru 07-5572188 pfjb@poems.com.my

Penang 04-2020038 pfpg@poems.com.my **Kuching** 082-247633 pfkc@poems.com.my

Sibu 084-377933 pfsibu@poems.com.my



Phillip Futures Sdn Bhd



Phillip Futures



Phillip Futures Sdn Bhd



phillipfuturesmalaysia

Risk Disclaimer: This advertisement is for general information only and does not constitute a recommendation, offer or solicitation to buy or sell any investment product. It does not have regard to your specific investment objectives, financial situation or particular needs. Investments are subject to investment risks. The risk of loss in Futures trading can be substantial and you could lose in excess of your initial funds. You may wish to seek advice from a registered representative, pursuant to a separate engagement, and to read the governing Terms and Conditions and the Risk Disclosure Statement carefully before making a decision whether or not to invest in such products. The Securities Commission Malaysia has not reviewed this marketing/promotional material and takes no responsibilities for the contents of this marketing/promotional material and expressly disclaims all liability, however arising from this marketing/promotional material.





Leaderboard

www.shareinvestor.com - market data at your fingertips



ShareInvestor WebPro (www.shareinvestor.com/my)

mouse over Ranking > select Top Active > all Shariah stocks are denoted with an [S] > mouse over Column Layout > select Edit Customs > select Name > select Volume > select Last Done Price > Mouse Over Column Layout > select Custom

- mouse over Ranking > select Top Turnover > all Shariah stocks are denoted with an [S] > mouse over Column Layout > select Edit Customs > select Name > select Last Done Price > select Value > Mouse Over Column Layout > select Custom
 mouse over Ranking > select Top Gainers (Over 5 Trading Days) > mouse over Column Layout > select Edit Customs > select Name

> select Last Done Price > select 5 Days Change > select 5 Days % Change > Mouse Over Column Layout > select Custom

4. mouse over Ranking > select Top Losers (Over 5 Trading Days)

5. mouse over Ranking > select Top % Gainers (Over 5 Trading Days)

- 6. mouse over Ranking > select Top % Losers (Over 5 Trading Days)

Shariah Top Actives

Name	Price (RM)	Volume
SERBADK [S]	0.380	17,446,453
KPOWER [S]	0.905	3,508,083
SCIB [S]	0.750	3,357,230
SEDANIA [S]	0.805	1,520,607
PASUKGB [S]	0.230	1,277,300
SAUDEE [S]	0.230	1,270,006
PUC [S]	0.160	962,060
VIVOCOM [S]	0.515	888,025
AT [S]	0.075	816,381
DNEX [S]	0.720	809,868

Shariah Top Turnover

Name	Price (RM)	Value (RM)
SERBADK [S]	0.380	664,397,366
KPOWER [S]	0.905	311,718,459
SCIB [S]	0.750	235,474,321
SEDANIA [S]	0.805	126,276,166
EDARAN [S]	0.850	72,841,561
TOPGLOV [S]	4.070	67,624,331
EURO [S]	0.950	58,655,644
DNEX [S]	0.720	57,903,519
VIVOCOM [S]	0.515	48,803,780
SUPERMX [S]	3.310	43,235,274

Top Gainers

(over 5 Trading days as at Yesterday)

MPI 39.46 +0.540 CHEETAH 1.96 +0.420 KESM 10.96 +0.260 SAB 4.05 +0.250 GENP 7.33 +0.240 HIGHTEC 2.36 +0.210 TAFI 1.13 +0.205 DUFU 4.58 +0.190	(0.00.0	, ,	
MPI 39.46 +0.540 CHEETAH 1.96 +0.420 KESM 10.96 +0.260 SAB 4.05 +0.250 GENP 7.33 +0.240 HIGHTEC 2.36 +0.210 TAFI 1.13 +0.205 DUFU 4.58 +0.190	Name	Price (RM)	Change (RM)
CHEETAH 1.96 +0.420 KESM 10.96 +0.260 SAB 4.05 +0.250 GENP 7.33 +0.240 HIGHTEC 2.36 +0.210 TAFI 1.13 +0.205 DUFU 4.58 +0.190	GENETEC	10.02	+3.330
KESM 10.96 +0.260 SAB 4.05 +0.250 GENP 7.33 +0.240 HIGHTEC 2.36 +0.210 TAFI 1.13 +0.205 DUFU 4.58 +0.190	MPI	39.46	+0.540
SAB 4.05 +0.250 GENP 7.33 +0.240 HIGHTEC 2.36 +0.210 TAFI 1.13 +0.205 DUFU 4.58 +0.190	СНЕЕТАН	1.96	+0.420
GENP 7.33 +0.240 HIGHTEC 2.36 +0.210 TAFI 1.13 +0.205 DUFU 4.58 +0.190	KESM	10.96	+0.260
HIGHTEC 2.36 +0.210 TAFI 1.13 +0.205 DUFU 4.58 +0.190	SAB	4.05	+0.250
TAFI 1.13 +0.205 DUFU 4.58 +0.190	GENP	7.33	+0.240
DUFU 4.58 +0.190	HIGHTEC	2.36	+0.210
	TAFI	1.13	+0.205
APOLLO 3.92 +0.170	DUFU	4.58	+0.190
	APOLLO	3.92	+0.170

Top % Gainers

Name	Price (RM)	Change (%)
GENETEC	10.020	+49.78
SAUDEE	0.230	+43.75
СНЕЕТАН	1.960	+27.27
TAFI	1.130	+22.16
EAH	0.030	+20.00
TALAMT	0.030	+20.00
SEDANIA	0.805	+19.26
EURO	0.950	+13.77
PERTAMA	0.545	+13.54
PELIKAN	0.345	+13.11

Top Losers

(over 5 Trading days as at Yesterday)

Name	Price (RM)	Change (RM)
омн	2.900	-1.130
HEIM	23.260	-1.080
ССВ	2.440	-0.580
HARTA	7.140	-0.530
CGB	1.580	-0.440
KLK	20.300	-0.440
VIS	0.865	-0.405
PETDAG	18.540	-0.400
AEONCR	11.820	-0.380
HENGYUAN	4.850	-0.300

Top % Losers

5 Trading days as at Yesterday)

(Over 3 Trading days as at re	esterday)	
Name	Price (RM)	Change (%)
JOHAN	0.110	-37.85
LAMBO	0.010	-33.33
VIS	0.865	-31.89
SERBADK	0.380	-28.97
ОМН	2.900	-28.04
SANICHI	0.040	-27.27
COMPUGT	0.015	-25.00
CGB	1.580	-21.78
ITRONIC	0.205	-21.15
VIVOCOM	0.515	-20.77

Disclaimer: The information on this page is provided as a service to readers. It does not constitute financial advice and/or any investment recommendations. Past performance is not indicative of future results. We assume no liability for damages resulting from or arising out of the use of such information. It would be best if you did your own research to make your personal investment decisions wisely or consult a licenced investment advisor.





C² Chart is WebPro's new feature-packed technical analysis tool for the modern stock investor





Over 100 Indicators

Select your preferred indicators to best suit your technical strategies



Drawing Tools

Multiple drawing tools to easily identify chart patterns



Events Indicators

Key events can be pinned onto your charts for a better overview



Compare Tool

Conveniently compare multiple stock prices at the same time



Historical Data

Extract price data from over 30 years



Over 10 Chart Styles

Various charts to suit your preferred style



No App Needed

Access your charts from any computer or mobile



Easy Zoom

Intuitive zooming function on charts





BursaStation Professional is a state-of-the-art Stock Market Tracker / Share Market Tracker cum Charting Software (Charting Tool) that places in your hands the power to make better investment decisions.

BursaStation is designed with you, the user, in mind, as a user-friendly yet full of powerful features that will appeal to investors/traders who need instant access to fundamental, technical, and trading data, via the Internet, anywhere, anytime.

CLICK HERE for 14-Days FREE TRIAL

Other Key Features





Intraday Charts



Portfolio Management



World Indices



Bursa news



Financial; Results



Stock Alerts



Dynamic Data Exchange



Pankaj C Kumar

Big on Confidence

Markets

The S&P500 and Nasdaq hit a fresh record high this week as the US Consumer Confidence headline number surged to a prepandemic high of 127.3, which is the highest since February last year and well ahead of the market forecast of 119.0. Malaysia meanwhile introduced its seventh stimulus package since the Covid-19 crisis emerged last year with some RM150bil in total value and RM10bil in direct fiscal injection. With that, Malaysia has to-date announced some RM530bil in total packages with some RM83bil in direct fiscal spending. Among the key incentives is a 6-month moratorium on loan repayment for individuals and small and medium enterprises (SMEs). In addition, 12.6mil Employees Provident Fund (EPF) members are now allowed to withdraw up to RM5,000 with a fixed withdrawal amount of up to RM1,000 per month over a period of five months, depending on the amount of money in their EPF savings. As the government has now introduced the National Recovery Plan (NRP) with four distinct phases, the government is also looking to revise the current 6.0-7.5% GDP estimate downwards, but this will only be done by mid-August and in conjunction with the release of the 2Q GDP data.

Meanwhile, the World Competitiveness Yearbook 2021 has now placed Malaysia as the 25th most competitive among 64 nations that were ranked. This is an improvement from the 27th spot Malaysia held in 2020.

Economy

In Purchasing Managers' Index (PMI) indicators released this week, the Eurozone Final Manufacturing PMI for June came in at 63.4, a record high for the fourth consecutive month. Out of China, the official manufacturing PMI for June 2021 came in at 50.9 from 51.0 in May, while the non-manufacturing gauge fell to 53.5 from 55.2, largely due to virus outbreaks in some parts of the country. The ASEAN manufacturing PMI too was poor, dipping below the 50.0 mark to 49.0 for June from 51.8 in the preceding month. Within the region, Vietnam was first to be out of the block with a preliminary 2Q GDP growth of 6.61% y-o-y, a pace that shows the economy is gaining momentum despite the higher revised reading of 4.65%.

Domestically, the pace of growth in the headline inflation eased marginally in May

with a reading of 4.4% y-o-y increase against the preceding month's 4.7% jump. The transport segment, which is mainly due to the significant jump in petrol pump prices, remains the key reason for this sustained increase as the sub-sector alone saw a 26% y-o-y rise. Core inflation inched up marginally at 0.8% y-o-y against a 0.7% increase in the preceding month. The May 2021 Producer Price Index (PPI) for local production jumped 11.9% y-o-y, which was faster than the preceding month's jump of 10.6%.

Malaysia also reported a sterling set of external trade data as May 2021 exports surged 47.3% to RM92.3bil while imports rose 50.3% to RM78.6bil, allowing trade surplus for the month to expand by 32.3% to RM13.7bil. Year-to-date, Malaysia's exports are higher by 31.1% y-o-y to RM480.1bil while imports jumped by 20.1% to RM387.3bil, leaving a trade surplus of RM92.8bil, which is a 122.2% increase from last year's total of RM43.7bil for the same first five months period. Bank Negara released two key data this week. First was the banking sector statistics which showed the May 2021 loans growth grew at 3.9% y-o-y while Gross Impaired Loan (GIL) remained stable at 1.59%. On international reserve position, BNM's statistics showed total reserves of US\$110.94bil and with US\$7.47bil net short position in forwards and futures.

On the tourism front, the Department of Statistics data showed that domestic tourism spending plunged 60.8% to RM40.4bil in 2020 from RM103.2bil in 2019, mainly due to the impact of the pandemic and restrictive travels imposed.

Corporate

Khazanah Nasional announced the appointment of Malayan Banking Berhad's Chief Financial Officer, Dato' Amirul Feisal Wan Zahir, as the new Managing Director with effect from July 16, 2021. Dato' Amirul takes over from Datuk Shahril Ridzuan.

At an Extraordinary General Meeting (EGM) held, in a rare move, shareholders of KNM Group rejected a proposed private placement exercise involving the issuance of up to 987.5mil shares. Earlier, few resolutions with respect to re-election/retention of four directors too were not put to vote as they were withdrawn. Meanwhile, CTOS Digital Berhad launched its Initial Public Offering (IPO) with an

offer for sale of 900mil shares by its existing shareholders, and a public issue of 200mil new shares at an offer price of RM1.10 per share. Raising some RM1.21bil in total gross proceeds, the company is valued at RM2.42bil based on its offer price.

Equity


Global equity markets closed mix to higher the past week with markets that closed firmer experiencing gains of between 0.1% and 1.9% while markets that fell were lower by between 0.1% and 1.4%.

For the week, local retailers again emerged as sole net buyers with an inflow of RM501mil, as both local institutions and foreigners turned net sellers with outflows of RM32mil and RM469mil respectively. With that, for the month and year-to-date, retail net buying interest stood at RM1.69bil and RM8.18bil respectively. Local institutions and foreigners remained net sellers with a total outflow of RM0.52bil and RM1.17bil for June 2021 and RM3.98bil and RM4.2bil year-to-date respectively.

Eye On Week Ahead

This week, the June US unemployment figures, non-farm payrolls, and data on average hourly wages will be released. The market is looking at the unemployment rate of 5.6% with non-farm payrolls coming in at 711,000. The US will also be releasing the May 2021 trade deficit figure, which is expected to come in at US\$71.4bil, higher than the preceding month's reading of US\$68.9bil. Next week, two key data will be in focus. The first is the June 2021 Services ISM reading, which will be released on Tuesday and expected at 64.0 while the FOMC meeting minutes, out on Wednesday, will be closely scrutinized for its wordings on the way forward as far as Fed's move to taper off its bond purchase program as well as FOMC members views on rate increases in the future.

Locally, two key events will unfold as well. First is the BNM's international reserves position as at end of June 2021, which will be released on Wednesday, July 7, and the Monetary Policy Committee's decision on interest rates the following day. The market is expecting the current Overnight Policy Rate to be maintained at 1.75%.







Devanesan Evanson

Chief Executive Officer, Minority Shareholders Watch Group

Minority Shareholders Can Contribute to a Better AGM Experience

Recently, we have written about Malayan Banking Berhad's (Maybank) mammoth 6-hour AGM. Long AGMs are not a good experience for minority shareholders who attend the meeting, and neither is it a good experience for the company. In Maybank's case, approximately 1,200 pre-AGM questions and live comments/queries were received during its recent AGM. Having said that, many were repetitive questions that had already been addressed during the CEO's presentation or during the early part of the Q&A session. But in the spirit of addressing every single question posed by shareholders, the Board read and responded to all questions received on the Group's performance, business and strategy during the meeting. Consequently, shareholders ended up attending a sixhour-long AGM. In this case, a shorter AGM would have resulted in a more efficient and economical use of resources for all parties concerned. In this context, we believe that minority shareholders can contribute to a better AGM experience. No minority shareholder wants to spend more time than necessary when attending AGMs - virtual or physical.

Posting questions before the AGM

It would be good if we could send in our questions prior to the meeting rather than during the virtual or physical meetings. Still, this does not take away our inherent right to ask questions during the meeting. If we send our questions before the meeting, the company can better prepare and provide more meaningful well-researched answers to our questions. Furthermore, similar questions can be addressed together and answered together, thus saving AGM time.

Attending the AGM from the start

Sometimes, shareholders pose questions that

have already been answered earlier during the meeting. This happens when they join the meeting halfway, or they are unable to follow the proceedings throughout the Q&A session. It will not be fair to other attendees if the company were to keep answering these repetitive questions repeatedly. Perhaps, we should make it a point to be punctual for AGMs and follow the proceedings continuously to avoid asking repetitive questions. Some companies have made it clear that they will not be repeating the responses for questions that have already been answered during the AGM. Nevertheless, they assure shareholders that all the common questions will be published on the corporate website along with the answers.

It is a Listing Requirement that the Key Matters Discussed at the AGM should be disclosed on the corporate website as soon as possible after the conclusion of the AGM. Soon, pursuant to the Malaysian Code on Corporate Governance 2021, it will be a recommended practice for PLCs to circulate the minutes of meeting to shareholders not later than 30 business days after the conclusion of the meeting.

Read the Administrative Notes

Most of the PLCs have Administrative Notes issued along with their Notice of the Meeting. Information related to the meeting such as registration procedures, Q&A procedures and voting procedures will normally be found in the Administrative Notes. Shareholders are encouraged to read these notes before attending the meeting. This will greatly reduce the number of queries on the registration procedures, Q&A procedures and voting procedures.

No time limit for Q&A

PLCs have asked Minority Shareholders Watch Group (MSWG) whether a reasonable

time limit can be imposed for the Q&A session during an AGM. MSWG has been resolute in its stance that all relevant questions should be answered regardless of the time taken. Notwithstanding this, there will be some irrelevant, meaningless, off-tangent, administrative and repetitive questions at a meeting; it is for the Chairman to manage such questions.

Post-mortem analysis

Companies that feel that their AGMs are unduly long should conduct a post-mortem analysis of their AGMs. By resolute introspection and analysis, they will realize that there are opportunities to improve the AGM experience.

Personal data protection issues when publishing the minutes of meeting

A couple of PLCs have published and uploaded their minutes on the corporate website along with some sensitive personal shareholderdetails e.g., name, Mykad number, email addresses, handphone number, number of shares held etc. While transparency is well and good, there is regulation on personal data protection (the Personal Data Protection Act 2010) which seeks to protect the privacy of personal details and to prevent the abuse and misuse of data. Companies should not rely on the fact that they have a waiver from the shareholders as justification to include such sensitive personal data in their minutes and hope that they are protected. Companies are reminded to be mindful of the need to preserve the confidentiality of shareholders' sensitive personal details.

There are unscrupulous people out there who will not hesitate to abuse and misuse such information.

This article appeared in the The Observer, a weekly newsletter published by The Minority Shareholders Watch Group (MSWG) and reproduced here with their permission. Do follow MSWG's Twitter account at @MSWGMalaysia and share your thought on their tweets from time to time.



ShareInvestor is a technology based company with a focus on Internet media and we have operations in Malaysia, Singapore and Thailand. We are the market leader in providing a combination of market data, analysis and news on various platforms to traders and investors.

Our websites include <u>www.shareinvestor.com</u> and <u>www.bursastation.com</u>. More information about our products and services can be found at <u>www.shareinvestorholdings.com</u>

We are looking for Developers to join our team, in a challenging, yet fun and fulfilling environment. The successful applicants will leverage on the latest Internet technologies to help create financial applications and platforms for investors, listed companies and financial institutions. Fresh graduates are welcome to apply.

Interested candidates are encouraged to apply with full resume, present and expected salary and a recent photograph. Please send these to hr.my@shareinvestor.com for processing. ShareInvestor regrets that only shortlisted candidates shall be notified.

Ruby on Rails Developer

Application Developer (C++/STL)

PHP Developer

Responsibilities:

- Develop quality web-based software modules on schedule with a focus on Ruby and Ruby on Rails applications.
- Explore and utilize the latest web-based technologies.
- Document design specifications, logic concepts and module description.
- Maintain and enhance existing web-based applications.

Requirements:

- Experience in web-based programming/scripting is essential. Candidate must be able to explain clearly technical aspects of his/her past experiences and projects.
- Passion for programming and desire to learn new languages like Go.
- Good Diploma/Degree in Computer Science/Computer Engineering.
- Able to work well in a team and be able to follow documentation and coding standards.
- · Knowledge in any of the following would be an added advantage
 - Ruby and Ruby on Rails Framework
 - Javascript and jQuery library
 - Go
 - Perl

Responsibilities:

- Deliver quality software modules on schedule.
- Document design specifications, conceptions, module description.
- · Maintain and enhance existing applications.

Requirements:

- Passion for programming and desire to learn.
- · Good Diploma/Degree in Computer Science/Computer Engineering.
- Skills in C++ is essential.
- Experience with Visual Studio, networking stack and Golang would be an advantage.
- · Proactive, resourceful and self-motivated with strong analytical skills.
- Good interpersonal, written and communication skills.
- Able to work with little supervision.

Responsibilities:

- Develop web applications in PHP
- Work with Front-End Developers for integration with visuals.
- Perform R&D work based on new ideas and concepts for future requirements and enhancement.
- Use JSON and REST API's for integration
- Advise and consult on technical queries on web development.
- · Present ideas and concepts internally and be creative to propose and deliver solutions
- Provide support and maintenance for all related projects.
- Be actively involved in internal discussions, brainstorm-sessions, and other meetings.

Requirements:

- Bachelor's Degree/Diploma in Computer Science; Information Technology or equivalent.
- Minimum 3-5 years of experience working with at least one of the following PHP based frameworks: Drupal, Symfony, WordPress
- Experience with Drupal, AWS & Containerisation (Docker, GitLab, Podman) strongly preferred.
- Proven experience developing custom modules or framework extensions
- Very comfortable integrating with 3rd party APIs
- Strong skills in PHP, MySQL, BootStrap, HTML, CSS, Javascript/Jquery.
- Excellent communication skills to support healthy relationships with teammates and clients
- Good problem solving capabilities
- Able to showcase PHP projects which the candidate has implemented before.
- Familiar with secure coding practices

SHARIAH HOT STOCKS

Price & Volume Distribution Charts (As at Yesterday)



Definition

Shariah compliant stocks with Technical Analysis showing the closing price Yesterday is higher than previous closing price and 5-days Moving Average Price with Volume Spike



Volume Distribution Chart is a statistical interpretation of the current sentiment on each stock in graphical format. The highest bar categorized as >150k is likely to be traded by institutions or super dealers, while the lowest bar categorized as <15k usually represents retail investors. "Buy Up" refers to more buyers snatching up the lots queued at selling price. "Sell Down" refers to sellers selling their shares to the buying queue





ShareInvestor WebPro > Screener > Market Screener (FA & TA) > select BURSA

- ndamental Analysis Conditions tab >select (i) Revenue
- Technical Analysis Conditions tab select (ii) Moving Average Below Close (iii) select ADX Trend (iv) select Bullish ADX +DI/-DI (v) select Volume Spike (vi)
- select RSI Overbought
 Prices & Other Conditions tab > select (vii) Is Shariah Compliant
- B.Conditions (Criteria Filters)
- B.Conditions (Criteria Filters)

 Revenue select (more than) type (1) for the past select (1) financial year(s)

 Moving Average Below Close select (MA) type (5) below close price for type (1) days

 ADX Trend ADX type (5) type (1) above type (20) for type (1) days

 Bullish ADX +DI/-DI ADX type (5) type (1): +DI above -DI

 Volume Spike Volume type (1) times greater than type (5) days average

 RSI Overbought RSI type (1) above (99) for (1) days

- Is Shariah Compliant select Yes

- > click Save Template > Create New Template type (Shariah Hot
- > click Screen Now (may take a few minutes) > Sort By: Select (Vol) Select (Desc)
- > Mouse over stock name > Charts > click Interactive Charts or

KPOWER BERHAD (7130)Analysis @ 2.800





SARAWAK CONSOLIDATED INDUSTRIES BERHAD (9237)





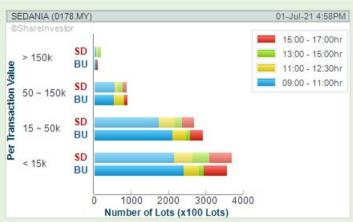




SEDANIA INNOVATOR BERHAD (0178)





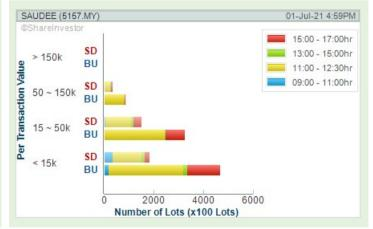




SAUDEE GROUP (5157)

Analysis @



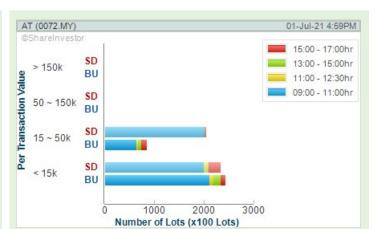




AT SYSTEMATIZATION







SHARIAH MOMENTUM UP STOCKS

Price & Volume Distribution Charts (As at Yesterday)

Technical Analysis

Definition

Shariah compliant stocks with Technical Analysis showing Bullish Momentum and Price Uptrend. The share price closed at the highest price yesterday. Both the highest and lowest price were higher than the previous day's highest and lowest price.

Chart Guide

Volume Distribution Chart is a statistical interpretation of the current sentiment on each stock in graphical format. The highest bar categorized as >150k is likely to be traded by institutions or super dealers, while the lowest bar categorized as <15k usually represents retail investors. "Buy Up" refers to more buyers snatching up the lots queued at selling price. "Sell Down" refers to sellers selling their shares to the buying queue.





ShareInvestor WebPro > Screener > Market Screener (FA & TA) > select BURSA >

- Numbers (ii) Select (ii) Sevenue

 Technical Analysis Conditions tab: select (ii) Stochastic Overbrought (iii) select
 Bullish ADX +DI/-DI (iv) select Average Volume (v) select RSI Overbought
 Prices & Other Conditions tab: select (vi) Last Done Price (vii) select Is Shariah

- B. Conditions
- Revenue select (more than) type (1) for the past select (1) financial year(s) Stochastic Overbrought FatSO type (1), type (1) above type (99) for type (1) days Bullish ADX+DI/-DI ADX Type (1), type (1): +DI above -DI Average Volume type (1) days average volume greater than type (1000) lots RSI Overbought RSI type (1) above (99) for (1) days

- Last Done Price select (more than) type (0.3)

- > click Save Template > Create New Template type (Shariah Momentum Up Stocks) > click Create
- > click Save Template as > select Shariah Momentum Up Stocks >
- click Save > click Screen Now (may take a few minutes)
- Sort By: Select (Vol) Select (Desc)
 Mouse over stock name > Charts > click Interactive Charts tab or

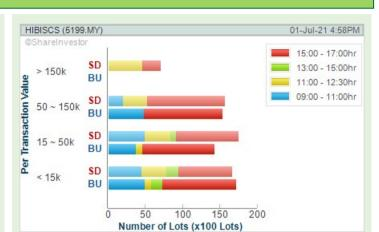
Volume Distribution



HIBISCUS PETROLEUM BERHAD (5199)





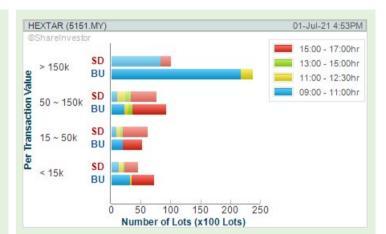




HEXTAR GLOBAL BERHAD (5151)





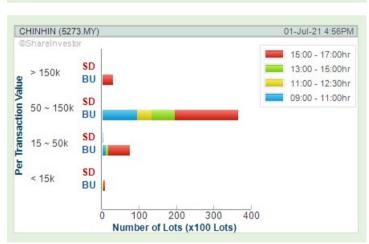




CHIN HIN GROUP BERHAD (5273)

Analysis @



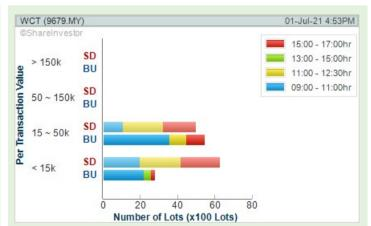




WCT HOLDINGS **BERHAD** (9679)

Analysis



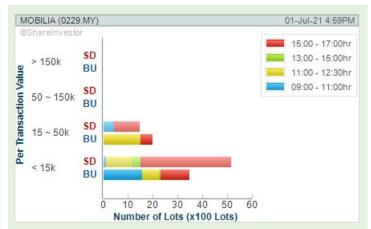




MOBILIA HOLDINGS (0229)

Analysis





HOT STOCKS

Price & Volume Distribution Charts (Over 5 trading days As at Yesterday)

Technical Analysis

Definition

Non-Shariah compliant stocks with Technical Analysis showing the closing price Yesterday is higher than previous closing price and 5-days Moving Average Price with Volume Spike



Chart Guide

Volume Distribution Chart is a statistical interpretation of the current sentiment on each stock in graphical format. The highest bar categorized as >150k is likely to be traded by institutions or super dealers, while the lowest bar categorized as <15k usually represents retail investors. "Buy Up" refers to more buyers snatching up the lots queued at selling price. "Sell Down" refers to sellers selling their shares to the buying queue.



ShareInvestor WebPro > Screener > Market Screener (FA & TA) > select

- Technical Analysis Conditions tab select (ii) Moving Average Below Close (iii) select Volume Spike (iv) select RSI Overbought Price & Other Conditions tab > select (v) Is Shariah Compliant
- **B.Conditions**
- Revenue select (more than) type (1) for the past select (1) financial year(s)

 Moving Average Below Close select (MA) type (5) below close price for type (1) days

 Volume Spike Volume type (1) times greater than type (5) days average

 RSI Overbought - RSI type (1) above (99) for (1) days

 Is Shariah Compliant select No

- > click Save Template > Create New Template type (Non-Shariah Hot

- Stocks) > click Create

 > click Save Template as > select Non-Shariah Hot Stocks > click Save

 > click Screen Now (may take a few minutes)

 > Sort By: Select (Vol) Select (Desc)

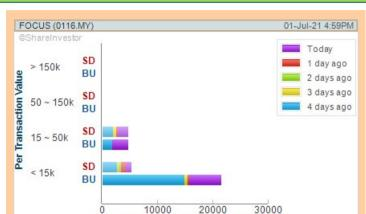
 Mouse over stock name > Charts > click Interactive Charts tab or Volume



FOCUS DYNAMICS GROUP BERHAD (0116)

Analysis @





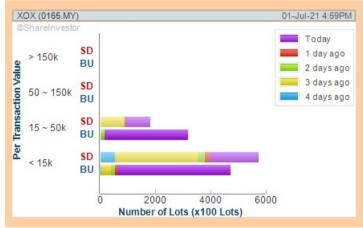
Number of Lots (x100 Lots)



XOX **BERHAD** (0165)

Analysis (L.



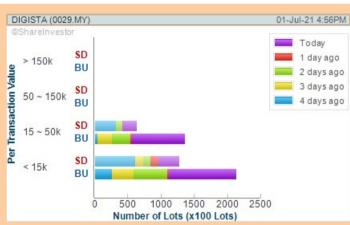




DIGISTAR CORPORATION **BERHAD** (0029)

Analysis 🙉







JOE HOLDING (7096)

Analysis @

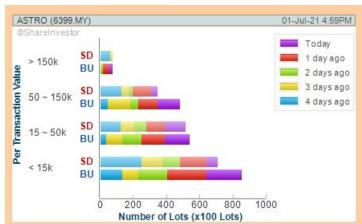




ASTRO MALAYSIA HOLDINGS BERHAD (6399)

Analysis





UP TRENDING STOCKS

Price & Volume Distribution Charts (Over 5 trading days As at Yesterday)

Technical Analysis

Definition

Stocks with Technical Analysis showing Bullish Momentum and Price Uptrend.



Chart Guide

Volume Distribution Chart is a statistical interpretation of the current sentiment on each stock in graphical format. The highest bar categorized as >150k is likely to be traded by institutions or super dealers, while the lowest bar categorized as <15k usually represents retail investors. "Buy Up" refers to more buyers snatching up the lots queued at selling price. "Sell Down" refers to sellers selling their shares to the buying queue.



- ndamental Analysis Conditions tab >select (i) Revenue Technical Analysis Conditions tab (ii) select Moving Average Below Close (iii) select Average Volume (iv) select Bullish ADX +DI/-DI (v) select ADX Trend Prices & Other Conditions tab: select (vi) Last Done Price

Analysis @

- Technical Analysis Conditions tab (vii) select Moving Average Below Close
- > click Add Criteria

- B. Conditions

 Revenue select (more than) type (1) for the past select (1) financial year(s)

 Moving Average Below Close select (MA) type (20) below close price for type (1) days

 Average Volume type (5) days average volume type (1000) lots

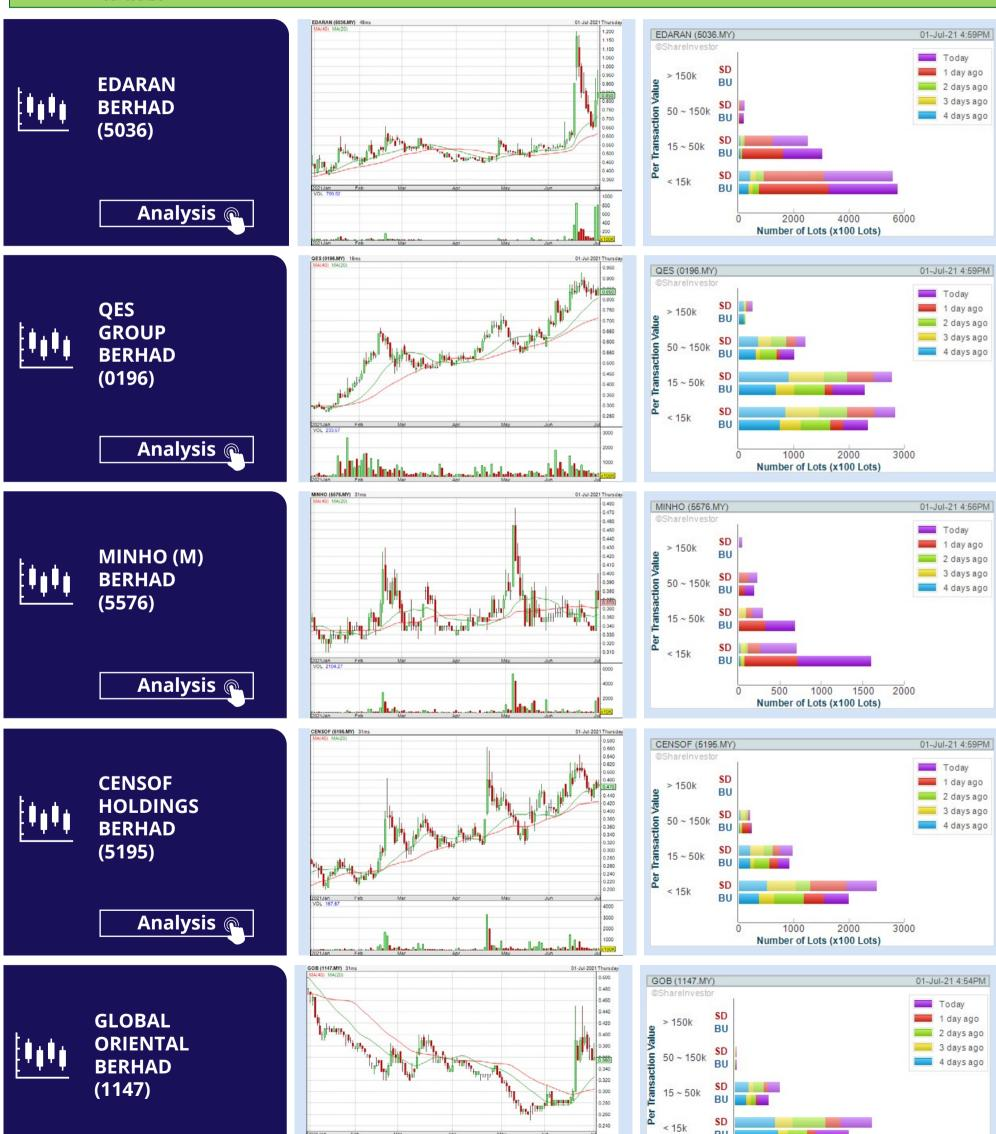
 Last Done Price select (more than) type (0.3)

 Moving Average Below Close select (MA) type (40) below close price for type (1) days

 Bullish ADX ADX type (20) type (1): +DI above -DI

 ADX Trend ADX type (20), type (1) above type (20) for type (1) days

- > click Save Template > Create New Template type (Non-Shariah Up-Trending Stocks) > click Create
 Click Save Template As > select Non-Shariah Up Trending
 Stocks > click Save
- Stocks > click Save > click Screen Now (may take a few minutes) Sort By: Select (Vol) Select (Desc) Mouse over stock name > Charts > click Interactive Charts tab or Volume Distribution



BU

1000 1500 2000 2500

Number of Lots (x100 Lots)

GROWTH STOCKS

Price & Total Shareholder Return (As at Yesterday)

Fundamental Analysis

Definition

A growth company is any company whose business generates significant positive cash flows or earnings which increase at significantly faster rates than the overall economy. A growth company tends to have very profitable reinvestment opportunities for its own retained earnings.



Chart Guide

Total Shareholder Return (TSR) combines share price appreciation and dividends paid to show the total return to the shareholder expressed as a percentage.



ShareInvestor WebPro > Screener > Market Screener (FA & TA) > select BURSA

- Fundamental Analysis Conditions tab > select (i) Free Cash Flow, (ii) Revenue Growth, (iii) Gross Profit (Earnings) Margin, (iv) Quality of Earnings, (v) Total Shareholder Returns,
- ental Analysis Conditions tab >select (vi) Total Shareholder Returns

- Free Cash Flow select (more than) type (1) for the past select (1) financial year(s) Revenue Growth select (more than) type (1) for the past select (1) financial year(s) Gross Profit (Earnings) Margin select (more than) type (30) % for the past select (1) financial
- year(s)
 Quality of Earnings select (more than) type (1) for the past select (1) financial year(s)
 Total Shareholder Return select (more than) type (5) % for the past select (3) financial year(s)
 Total Shareholder Return select (more than) type (5) % for the past select (5) financial year(s)
- > click Save Template > Create New Template type (Growth Companies) > click Create > click Save Template as > select Growth Companies > click

- Save
 Save
 Save
 Sort By: Select (Revenue Growth) Select (Desc)
 Mouse over stock name > Factsheet > looking for Total Shareholder Return



LAGENDA PROPERTIES BERHAD (7179)









HARTALEGA HOLDINGS BERHAD (5168)

Analysis



Period		Dividend Received	Capital Appreciation	Total Shareholder Re	eturn
	5 Days	*	-0.960	1	-10.75 %
Short Term Return	10 Days	- 1	-1.190		-14.29 %
	20 Days	- 21	-1.780	-	-19.96 %
	3 Months	0.177	-1.790	•	-18.06 %
Medium Term Return	6 Months	0.274	-5.060	_	-39.23 %
Keturn	1 Year	0.333	-7.640	_	-49.44 %
	2 Years	0.409	+1.930	_	+44.89 %
Long Term Return	3 Years	0.494	+1.160		+27.66 %
	5 Years	0.694	+4.905		+250.51 %
Annualised Return	Annualised		×	_	+28.51 %



TOP GLOVE CORPORATION BERHAD (7113)

Analysis @



Period		Dividend Capital Received Appreciation		Total Shareholder Return	
	5 Days	(4)	-0.380		-8.64 %
Short Term Return	10 Days	0.180	-0.537	1	-7.75 9
	20 Days	0.180	-0.972	1	-16.71
	3 Months	0.180	-0.399	1	-4.90 %
Medium Term	6 Months	0.432	-1.980		-25.59
Return	1 Year	0.682	-1.578		-15.86
	2 Years	0.822	+2.455		+202.91
Long Term Return	3 Years	0.907	+2.063	_	+147.98
	5 Years	1.207	+3.309		+593.43
Annualised Return	Annualised	- 10		•	+47.30



SUPERMAX CORPORATION BERHAD (7106)

Analysis @



Period		Dividend Received	Capital Appreciation	Total Shareholder Return	
	5 Days	¥	-0.130		-3.78 %
Short Term Return	10 Days		-0.390	ı	-10.54 %
	20 Days	w	-0.790		-19.27 %
	3 Months	0.130	-0.398	1	-7.18 %
Medium Term Return	6 Months	0.168	-2.507		-40.21 %
Keturn	1 Year	0.168	-0.819	1	-15.77 %
	2 Years	0.168	+2.507		+333.13 %
Long Term Return	3 Years	0.203	+2.235		+226.79 7
	5 Years	0.318	+2.785		+591.05 %
Annualised Return	Annualised	14		_	+47.20 %





NO (6262.M	Y)				
Period		Dividend Received	Capital Appreciation	Total Shareholder R	eturn
	5 Days	0.020	-0.090	-	-6.80 %
Short Term Return	10 Days	0.020	-0.090		-6.80 %
	20 Days	0.020	-0.100	-	-7.69 %
	3 Months	0.020	-0.110	-	-8.57 %
Medium Term Return	6 Months	0.060	-0.220	_	-13.79 %
Return	1 Year	0.105	+0.225		+46.15 %
	2 Years	0.115	+0.240		+50.71 %
Long Term Return	3 Years	0.115	+0.190		+40.67 %
	5 Years	0.185	+0.300		+75.78 %
Annualised Return	Annualised	- 1		_	+11.94 %

DIVIDEND STOCKS

Price & Total Shareholder Return (As at Yesterday)

Fundamental Analysis

Definition

A dividend company is any company that pays out regular dividends. It is usually a well-established company with a track record of distributing earnings back to shareholders.

Chart Guide

Total Shareholder Return (TSR) combines share price appreciation and dividends paid to show the total return to the shareholder expressed as a percentage.







ShareInvestor WebPro > Screener > Market Screener (FA & TA) > select

- Fundamental Analysis Conditions tab > select (i) Dividend Yield, (ii) Dividend Payout, (iii) Total Debt To Equity, (iv) Total Shareholder Returns > click Add Criteria
- · Fundamental Analysis Conditions tab >select (v) Total Shareholder Returns
- Dividend Yield select (more than) type (5) % for the past select (1) financial year(s)
 Dividend Payout (Historical) select (more than) type (0.5) times for the past select (1)
- Total Debt To Equity select (less than) type (1) for the past select (1) financial year(s)
 Total Shareholder Return select (more than) type (5) % for the past select (3) financial
- year(s)
 Total Shareholder Return select (more than) type (5) % for the past select (5) financial
- > click Save Template > Create New Template type (Dividend Companies) > click Create > click Save Template as > select Dividend Companies >

- click Save > click Screen Now (may take a few minutes) > Sort By: Select (Dividend Yield) Select (Desc) > Mouse over stock name > Factsheet > looking for Total Shareholder Return



Analysis 🙉



Period		Dividend Capital Received Appreciation		Total Shareholder Return	
	5 Days		+0.040	1	+3.92 %
Short Term Return	10 Days		-0.010		-0.93 %
	20 Days	w.	+0.140	_	+15.22 %
Medium Term 6 Mod Return	3 Months	*	+0.195	_	+22.54 %
	6 Months	0.010	+0.240	_	+30.49 %
	1 Year	0.010	+0.540		+105.77 9
	2 Years	0.020	+0.430		+71.43 %
Long Term Return	3 Years	0.030	+0.350		+53.52 %
	5 Years	0.065	+0.140	_	+22.28 %
Annualised Return	Annualised		×	1	+4.11 %



ZHULIAN CORPORATION BERHAD (5131)

Analysis



Period		Dividend Received	Capital Appreciation	Total Shareholder Re	turn
	5 Days		-0.030	1	-1.57 %
Short Term Return	10 Days				
	20 Days	×	+0.020		+1.08 %
	3 Months	0.030	-0.020		+0.53 %
Medium Term Return	6 Months	0.110	+0.324		+27.89 9
Keturn	1 Year	0.170	+0.722		+77.03 9
	2 Years	0.300	+0.525		+60.89
Long Term Return	3 Years	0.400	+0.573		+74.45
	5 Years	0.540	+0.585		+86.87 %
Annualised Return	Annualised			_	+13.32 9



TALIWORKS CORPORATION **BERHAD** (8524)

Analysis @



Period		Dividend Received	Capital Appreciation	Total Shareholder Ret	um
	5 Days	v	-0.006		-0.59 %
Short Term Return	10 Days	-	-0.050		-5.62 %
	20 Days	0.017	-0.020		-0.35 %
Medium Term Return	3 Months	0.017	+0.010		+3.25 %
	6 Months	0.033			+3.93 %
Keturn	1 Year	0.066	-0.010		+6.59 %
	2 Years	0.135	-0.065		+7.73 %
Long Term Return	3 Years	0.179	+0.204		+60.22 3
	5 Years	0.319	-0.018		+35.08 %
Annualised Return	Annualised		-	•	+6.20 %



INNOPRISE PLANTATIONS (6262)

Analysis @



Period		Dividend Received	Capital Appreciation	Total Shareholder Re	eturn
	5 Days	0.020	-0.090		-6.80 %
Short Term Return	10 Days	0.020	-0.090	•	-6.80 %
	20 Days	0.020	-0.100	-	-7.69 %
Medium Term Return	3 Months	0.020	-0.110	-	-8.57 %
	6 Months	0.060	-0.220	_	-13.79 1
	1 Year	0.105	+0.225		+46.15
	2 Years	0.115	+0.240		+50.71
Long Term Return	3 Years	0.115	+0.190		+40.67
	5 Years	0.185	+0.300		+75.78 1
Annualised Return	Annualised			_	+11.94 1



SARAWAK PLANTATION BERHAD (5135)

Analysis



VKPLNT (513	35.MY)				
Period		Dividend Received	Capital Appreciation	Total Shareholder Re	turn
	5 Days	v	-0.080		-3.56 %
Short Term Return	10 Days	14	-0.140	-	-6.06 %
	20 Days	0.050	-0.290	_	-9.76 %
Medium Term Return	3 Months	0.050	-0.130		-3.48 %
	6 Months	0.050	-0.000	1	-1.33 %
Keturn	1 Year	0.150	+0.590		+46.84 %
	2 Years	0.200	+0.540		+45.40 %
Long Term Return	3 Years	0.200	+0.570		+48.12 %
	5 Years	0.250	+0.220		+24.10 %
Annualised Return	Annualised			-	+4.41 %

Long Companies



company > Charts > click Interactive Charts for Price & Volume Distribution

Definition

Top 9 stocks with Technical Analysis plus Pattern Matching by 60 pre-defined indicators by the system showing a higher probability of bullish sentiment on the share price.



MINHO (M) BERHAD (5576)

MINHO

Price updated at 01 Jul 2021 16:56

Last: 0.370	Change: -0.010	Volume: 210,427
Last: 0.370	Change (%): -2.63	Range: 0.360 - 0.400

TA Scanner Results based on historical data up to 01 Jul 2021

Condition	Signal	Explanation
Bollinger Band: Bullish Long Term Volatility Breakout and Trending	Long	Close price above upper bollinger band(33,1). Volume above average volume(50). Average volume(50) is above 300,000.
Bollinger Band: Bullish Lower Bollinger Band Support	Long	Low 1 day ago below lower bollinger band(20,2). Close above close 1 day ago. Average volume(5) is above 100,000.
Bollinger Band: Bullish Short Term Volatility Breakout and Trending	Long	Close price above upper bollinger band(33,1). Volume above average volume(10). Average volume(10) is above 300,000.
Bollinger Band: High Above Upper Bollinger Band	Neutral	High above upper bollinger band(20,2). Average volume(5) is above 100,000.
Candlestick: Bullish Engulfing	Long	Bullish: Engulfing
Donchian Channels: High Above Upper Donchian Channels	Long	High crossed above the upper Donchian Channel(14,4)
MA: Bullish Price Crossover	Long	Close price crossed above MA(40) within the last 1 day. Previous day close price is below the MA(10) for the last 5 days
MACD: Bullish MACD Crossover	Long	1. MACD(12,26) diff line crossed above the MACD(12,26) signal line. 2. MACD Histogram(12,26) is above 0.
Parabolic SAR: Bearish Parabolic SAR Reversal	Neutral	Parabolic SAR 1 day ago above close price 1 day ago for the last 5 days. Parabolic SAR below close price
RSI: Short Term RSI 50 Bullish Crossover	Long	RSI(20) crossed above 50 within the last 1 day and RSI(20) 1 day ago below 50 for the last 5 days. Volume above average volume(125). Average volume(5) is above 100,000.
Volume: Volume Spike	Long	1. Volume is more than 500% above average volume(10). 2. Volume above 200000. 3. Close price above 0.10
Williams %R: Bearish Williams %R	Short	1. Williams %R(26) between 0 and -20.



GENETEC TECHNOLOGY BERHAD (0104)

GENETEC

Price updated at 01 Jul 2021 16:59

Last: 10.020	Change: +1.520	Volume: 31,710
Last: 10.020	Change (%): +17.88	Range: 8.450 - 10.600

TA Scanner Results based on historical data up to 01 Jul 2021

Condition	Signal	Explanation
Bollinger Band: Bearish Upper Bollinger Band Resistance	Short	High 1 day ago above upper bollinger band(20,2). Close below close 1 day ago. Average volume(5) is above 100,000.
Bollinger Band: High Above Upper Bollinger Band	Neutral	High above upper bollinger band(20,2). Average volume(5) is above 100,000.
MACD: Overbought	Short	MACD Histogram(12,26,9) reached a new 6 month high. MACD Histogram(12,26,9) has been above 0 for the last 3 weeks.
Price: New 52 Week High	Long	1. Stock reach a new 52 week high. 2. Average volume(30) is above 50000.
Volume: 10 Days large value Buy Up trade	Long	1. 150K value Buy Up greater than Sell Down by 20% for 10 days. 2. 50K-100K value Buy Up greater than Sell Down by 20% for 10 days. 3. Average volume(10) is above 1000000
Volume: 5 Days large value Buy Up trade	Long	1. 150K value Buy Up greater than Sell Down by 20% for 5 days. 2. 50K-100K value Buy Up greater than Sell Down by 20% for 5 days. 3. Average volume(10) is above 1000000
Volume: Consecutive Days Of Increasing Average Volume	Long	Average Volume(20) has been increasing over the last 2 weeks. Average volume(20) is above 100000
Williams %R: Bearish Williams %R	Short	1. Williams %R(26) between 0 and -20. 2. Average volume(5) is above 100,000.

Disclaimer: The information on this page is provided as a service to readers. It does not constitute financial advice and/or any investment recommendations. Past performance is not indicative of future results. We assume no liability for damages resulting from or arising out of the use of such information. It would be best if you did your own research to make your personal investment decisions wisely or consult a licenced investment advisor.

SEDANIA INNOVATOR **BERHAD (0178)**

SEDANIA

Price updated at 01 Jul 2021 16:59

. 0.905	Change: +0.080	Volume: 1,520,607
Last: 0.805	Change (%): +11.03	Range: 0.730 - 0.885

TA Scanner Results based on historical data up to 01 Jul 2021

Condition	Signal	Explanation	
Bollinger Band: Bullish Lower Bollinger Band Support	Long	Low 1 day ago below lower bollinger band(20,2). Close above close 1 day ago. Average volume(5) is above 100,000.	
Candlestick: Bullish Engulfing	Long	Bullish: Engulfing	
Stochastic: Fast Stochastic Buy Signal	Long	1. Fast Stochastic(15,5) %K crossed above 20. 2. Fast Stochastic(15,5) %K 1 day ago was below 20 for the last 5 days. 3. Average volume(30) is above 50000	
Volume: Volume Spike	Long	Volume is more than 500% above average volume(10). Volume above 200000. Close price above 0.10	
Williams %R: Bullish Williams %R	Long	1. Williams %R(26) between -80 and -100. 2. Average volume(5) is above 100,000.	



JIANKUN INTERNATIONAL **BERHAD (8923)**

JIANKUN

Price updated at 01 Jul 2021 16:50

Last: 0.300	Change: +0.005	Volume: 44,193
Last: 0.300	Change (%): +1.69	Range: 0.290 - 0.305

TA Scanner Results based on historical data up to 01 Jul 2021

Condition	Signal	Explanation
Candlestick: Indecision Doji	Neutral	Indecision: Doji
Price: New 52 Week Low	Short	1. Stock reach a new 52 week low. 2. Average volume(30) is above 50000.
Volume: 10 Days large value Buy Up trade	Long	1. 150K value Buy Up greater than Sell Down by 20% for 10 days. 2. 50K-100K value Buy Up greater than Sell Down by 20% for 10 days. 3. Average volume(10) is above 1000000
Volume: 5 Days large value Buy Up trade	Long	1. 150K value Buy Up greater than Sell Down by 20% for 5 days. 2. 50K-100K value Buy Up greater than Sell Down by 20% for 5 days. 3. Average volume(10) is above 1000000
Volume: Consecutive Days Of Increasing Average Volume	Long	1. Average Volume(20) has been increasing over the last 2 weeks. 2. Average volume(20) is above 100000
Williams %R: Bullish Williams %R	Long	1. Williams %R(26) between -80 and -100. 2. Average volume(5) is above 100,000.



OCR GROUP BERHAD (7071)

OCR

Price updated at 01 Jul 2021 16:59

Last: 0.195	Change: -0.015	Volume: 348,368	
Last: U. 195	Change (%): -7.14	Range: 0.195 - 0.230	

TA Scanner Results based on historical data up to 01 Jul 2021

Condition	Signal	Explanation
Bollinger Band: Bullish Lower Bollinger Band Support	Long	Low 1 day ago below lower bollinger band(20,2). Close above close 1 day ago. Average volume(5) is above 100,000.
Bollinger Band: High Above Upper Bollinger Band	Neutral	High above upper bollinger band(20,2). Average volume(5) is above 100,000.
Chaikin Volatility: Increasing Chaikin Volatility	Neutral	Chaikin Volatility(10,10) has been increasing for 5 days
DM: Bullish Directional Movement	Long	-DI(14) crossed below +DI(14)
Donchian Channels: High Above Upper Donchian Channels	Long	High crossed above the upper Donchian Channel(14,4)
MACD: Bullish MACD Crossover	Long	1. MACD(12,26) diff line crossed above the MACD(12,26) signal line. 2. MACD Histogram(12,26) is above 0.
Volume: Volume Spike	Long	Volume is more than 500% above average volume(10). Volume above 200000. Close price above 0.10



CHIN HIN GROUP PROPERTY BERHAD (7187)

CHGP

Price updated at 01 Jul 2021 16:41

Last: 0.805	Change: +0.005	Volume: 47,666		
Last: 0.803	Change (%): +0.63	Range: 0.795 - 0.810		

TA Scanner Results based on historical data up to 01 Jul 2021

Condition	Signal	Explanation		
Bollinger Band: Low Below Lower Bollinger Band	Neutral	1. Low below lower bollinger band(20,2). 2. Average volume(5) is above 100,000.		
Candlestick: Bullish Hammer	Long	Bullish: Hammer		
Chaikin Volatility: Increasing Chaikin Volatility	Neutral	Chaikin Volatility(10,10) has been increasing for 5 days		
Volume: 10 Days large value Buy Up trade	Long	1. 150K value Buy Up greater than Sell Down by 20% for 10 days. 2. 50K-100K value Buy Up greater than Sell Down by 20% for 10 days. 3. Average volume(10) is above 1000000		
Volume: 5 Days large value Buy Up trade	Long	1. 150K value Buy Up greater than Sell Down by 20% for 5 days. 2. 50K-100K value Buy Up greater than Sell Down by 20% for 5 days. 3. Average volume(10) is above 1000000		
Williams %R: Bullish Williams %R	Long	1. Williams %R(26) between -80 and -100. 2. Average volume(5) is above 100,000.		



OPTIMAX HOLDINGS BERHAD (0222)

OPTIMAX

Price updated at 01 Jul 2021 16:57

Last: 1.430	Change: +0.040	Volume: 3,210		
Last: 1.430	Change (%): +2.88	Range: 1.400 - 1.430		

TA Scanner Results based on historical data up to 01 Jul 2021

Condition	Signal	Explanation
Bollinger Band: Bullish Lower Bollinger Band Support	Long	Low 1 day ago below lower bollinger band(20,2). Close above close 1 day ago. Average volume(5) is above 100,000.
Bollinger Band: Low Below Lower Bollinger Band	Neutral	1. Low below lower bollinger band(20,2). 2. Average volume(5) is above 100,000.
CCI: Bullish CCI Oversold And Reversing	Long	1. CCI(26) below -100 and CCI(26) 1 day ago decreasing for the last 3 days. 2. CCI(26) above CCI(26) 1 day ago
Candlestick: Bullish Harami	Long	Bullish: Harami
Williams %R: Bullish Williams %R	Long	1. Williams %R(26) between -80 and -100. 2. Average volume(5) is above 100,000.



CLASSIC SCENIC BERHAD (7202)

CSCENIC

Price updated at 01 Jul 2021 16:50

Last: 1.550	Change: -0.040	Volume: 756
Last: 1.330	Change (%): -2.52	Range: 1.510 - 1.580

A Scanner Results based on historical data up to 01 Jul 2021						
Condition	Signal	Explanation				
Accumulation Distribution: Bullish Accumulation Distribution	Long	Accumulation distribution increasing for the last 7 days				
Bollinger Band: Bullish Lower Bollinger Band Support	Long	Low 1 day ago below lower bollinger band(20,2). Close above close 1 day ago. Average volume(5) is above 100,000.				
Bollinger Band: Low Below Lower Bollinger Band	Neutral	1. Low below lower bollinger band(20,2). 2. Average volume(5) is above 100,000.				
MA: Medium Term Bullish Moving Average Crossover	Long	MA(25) crossed above MA(50) within the last 1 day.				
MACD: Bullish MACD Crossover	Long	MACD(12,26) diff line crossed above the MACD(12,26) signal line. MACD Histogram(12,26) is above 0.				
Williams %R: Bearish Williams %R	Short	1. Williams %R(26) between 0 and -20. 2. Average volume(5) is above 100,000.				



KUMPULAN JETSON **BERHAD (9083)**

IETSON

Price updated at 01 Jul 2021 16:59

0 240	Change: -0.005	Volume: 584,839			
Last: 0.340	Change (%): -1.45	Range: 0.330 - 0.385			
TA Constant Date the board on historical date was to 04 to 12024					

TA Scanner Results based on historical data up to 01 Jul 2021

Condition	Signal	Explanation
DM: Bullish Directional Movement	Long	-DI(14) crossed below +DI(14)
Stochastic: Fast Stochastic Buy Signal	Long	1. Fast Stochastic(15,5) %K crossed above 20. 2. Fast Stochastic(15,5) %K 1 day ago was below 20 for the last 5 days. 3. Average volume(30) is above 50000
Volume: 10 Days large value Buy Up trade	Long	1. 150K value Buy Up greater than Sell Down by 20% for 10 days. 2. 50K-100K value Buy Up greater than Sell Down by 20% for 10 days. 3. Average volume(10) is above 1000000
Williams %R: Bullish Williams %R	Long	1. Williams %R(26) between -80 and -100. 2. Average volume(5) is above 100,000.

Marketing Restrictions: An Impact Analysis.

What are marketing restrictions?

Marketing restrictions are any regulations placed upon legal products relating to expression of brand identity and promotion to customers. Marketing restrictions can range from introduction of rules around advertising, imposition of targeted taxation, requirement of health warnings, to interference in visual branding, all the way to plain packaging.

Aside from tobacco – where stringent restrictions have been rolled out in many markets globally - food and drink brands operating in segments that are deemed unhealthy are at high risk of being impacted by marketing restrictions: alcohol, HFFS foods (sugary drinks, confectionery, savoury snacks), and fast-food restaurants. The gambling sector is subject to various marketing restrictions too, and increasingly, there has been debate about extending marketing restrictions to other brand categories, including autos and airlines, which are considered bad for the environment.

One of the most extreme marketing restrictions is plain packaging. Often referred to as a 'branding ban', where legislators require producers to remove all branded features from packaging, except for the brand name in a standardized font, with all surfaces in a pre-determined colour.

In 2012, Australia became the first country in the world to implement plain packaging for tobacco products. Since then, Israel, Saudi Arabia, Canada, Thailand, New Zealand, and the UK, as well as several EU countries, have followed suit.

The controversy and debate surrounding plain packaging are rife. Supporters claim that by removing visual cues, plain packaging deters consumers from making poor product choices, leading to better health outcomes.

Opponents argue that plain packaging has not reduced smoking rates and that the removal of branding has led to commoditization, with incumbent brands losing market share to cheaper alternatives. This, they say, means it has not led to better health outcomes.

Furthermore, they claim it has fuelled an increase in illegal trade, and boosted profits for criminals. In Australia, for example, reports have suggested that illicitly sold tobacco represents 14% of the total tobacco market, costing the Australian economy up to AUS\$2 billion a year.

A collaborative study conducted in 2020 by Glasgow Caledonian University and the University of Stirling found that while plain packaging increased warning recognition and decreased product and consumer-based ratings for alcohol, bigger labels with combined text and image warnings were more successful in changing consumer behaviours. Despite these findings however, warning labels in general lacked effectiveness, with only 7% of participants reporting a change in behaviour after reading alcohol warnings on packaging.




Despite the ongoing disagreement, it appears as though plain packaging in the tobacco sector may have set legislators on a slippery slope that could see more products subject to similar measures. Alcohol, confectionery, savoury snacks, and sugary drinks can all lead to adverse health effects, and their prevalence and promotion are coming increasingly under intense scrutiny. For example, in June 2019, a UK think tank known as the Institute for Public Policy Research called for an extension of plain packaging to all confectionery, crisps, and sugary drinks to put them on a 'level playing field with fruit and vegetables'. According to Action on Sugar's 'Children's Plain Packaging' report, half of all food and drinks brands that use cartoon animations on their packaging are considered HFSS.

In the past, food and drink producers distanced themselves from tobacco on the basis that if consumed in moderation, their products were not harmful. But obesity, and particularly

childhood obesity, is commonplace and rates are continuing to rise exponentially, primarily in the Western World.

Governments globally have started the crackdown on HFSS products through the combination of marketing restrictions and the introduction of sugar taxes. Denmark has had a tax on sugary drinks since the 1930s. Since then, Ireland, France, South Africa, Philippines, Hungary, Norway, Chile, the UK, Mexico, Brunei, Thailand, Saudi Arabia, the UAE, and two cities in the US: Berkeley and Philadelphia, have followed in the Danes' footsteps. Most recently, Malaysia, where the obesity epidemic swallows 19% of the national health budget, has introduced the tax.

The introduction of sugar taxes has led to some companies reducing the overall sugar levels in their products. In the UK, for example, where the government introduced a sugar tax in 2018, AG Barr, which owns the Scottish drink Irn-Bru, stopped producing the original full-sugar version. However,





there is no evidence to prove that sugar taxes have reduced obesity levels in the countries implementing them.

Why debate marketing restrictions?

Marketing restrictions are not costless. They can be harmful not only to brands but also to supply chain businesses and consumers. It is essential then, to raise awareness about the breadth and scale of the threat so that brand owners can act in time to defend their interests and ensure that the public debate is balanced.

All responsible brand owners agree that authorities should stamp out false and misleading claims by producers, but ramping up marketing restrictions, without consideration of the benefits of brands and marketing, is a mistake. Brands drive innovation and are a mark of quality which helps consumers make informed choices. Brands support important social causes and help bring about change. Brands are the backbone of the global economy, especially in times of crisis.

Brands create an identity and offer consumers something that is seen to be more premium, meaning they are prepared to pay more for it, which will generate more income, thereby improving bottom and top lines, producing better jobs and driving economic growth. When you look at it from the perspective of the entire economy, that can be a very good thing.

Brian Crean

Former Senior VP Global Marketing, Diageo

Marketing restrictions damage businesses, mostly by driving a greater commoditization of products, reducing brand value, and causing loss of market share from incumbent brands to cheaper alternatives. Additionally, marketing restrictions negatively impact supply chain

business, such as in advertising, packaging, marketing, communications, and the media.

These regulations can take on many forms, from limitations on how products are advertised – such as the broadcast time of commercials or use of outdoor spaces – to increased taxation and bans on certain visual aspects, like requiring brands to include warning labels on products to highlight their health and environmental impact.

Some controls go further, especially constraints on packaging design and branding. Apart from causing damage to brand owners and associated industries, such restrictions undermine consumer's rights to make informed choices for themselves and their families.

Extreme marketing restrictions also enable illegal trade, which inflicts further damage upon industries by destroying brands, and damaging consumer trust by paradoxically removing the quality control offered by brands, and boosting the profits available to unscrupulous criminals.

Read the rest of our report to learn about the potential financial impact of marketing restrictions on brands and to dive deeper into consumer and industry attitudes to brands and marketing.

Brand management is the simultaneous governance of commercial and equity objectives. If you don't have equity, you won't be able to demand a price premium and businesses will lose out on building a strong reputation, which in turn helps to attract talent and navigate times of crises. So, branding is not just about sales, it's the simultaneous management of commercial growth and equity.

Damian Devaney

Former Marketing Director, The Coca-Cola Company Ireland



Brand Value Impact Analysis.

In 2017 and 2019, Brand Finance analysed the potential effects of a global adoption of plain packaging on alcohol, confectionery, savoury snacks, and sugary drinks products, with the findings presented in the two iterations of the Plain Packaging reports.

This year, Brand Finance has gone one step further and analysed the impact to both brand contribution and enterprise value across alcohol, confectionery, savoury snacks, and sugary drinks brands in the absence of certain branding elements as a result of wider marketing restrictions - looking beyond packaging restrictions only and adding the impact of limited communication with consumers instead of advertising.

The introduction of marketing restrictions has serious potential to significantly impact some of the world's most recognisable brands. Nine major brand owners: AB InBev, The Coca-Cola Company, Diageo, Heineken, Mondelez International, Nestlé, PepsiCo, Pernod Ricard, and Treasury Wine Estates face potential losses of US\$267 billion in brand contribution in total (Fig. 1).

The introduction of plain packaging and the limitations on advertising damages a brand's ability to differentiate itself from others in the market. We have calculated with these restrictions and bans in place, the value that brand contributes to the overall business of these nine companies would fall from US\$553 billion to US\$286 billion, seeing overall enterprise value decline from US\$1394 billion to US\$1127 billion. On average, the companies in question could each lose nearly a quarter of their enterprise value and over 50% of the value that brands contribute to the business - known as brand contribution.

To put this into context, this loss, from just a handful of companies, is equivalent to the GDP of a whole economy the size of Finland. This should raise concerns not only for brand owners, but also for governments, policy makers, marketers, and campaigners.

Losses to soft drink giants

Given the importance of brand in the soft drink industry, the impact of imposing plain packaging or limiting advertising will cause severe damage.

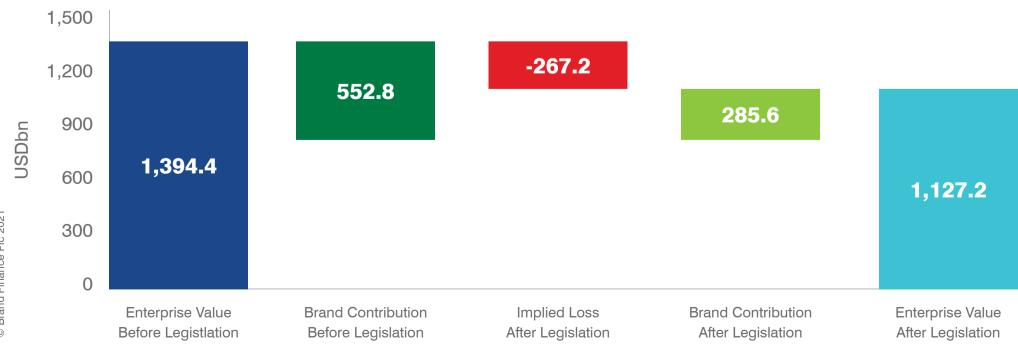
PepsiCo would lose the most in absolute terms among all companies studied, with a potential loss of nearly US\$62 billion. PepsiCo's flagship brand Pepsi stands to suffer the most within its portfolio, with a US\$23 billion loss at stake. However, bitter rival. The Coca-Cola Company's flagship brand. Coca-Cola, stands to lose US\$43 billion in absolute terms considerably higher than Pepsi. The Coca-Cola Company also has a slightly higher revenue exposure to marketing restrictions and plain packaging, with 92.3% of its revenue exposed, compared to PepsiCo's which stands at 91.8%.

Top alcohol companies face 100% revenue exposure

Alcoholic drinks giants, AB InBev, Heineken, Diageo, Pernod Ricard, and Treasury Wine Estates could face 100% revenue exposure should plain packaging and limited advertising be imposed on their sector on a global scale, due to the fact that their portfolios consist entirely of products that would be affected by the legislation. This highlights an undeniable risk for the industry.

In relative terms, Treasury Wine Estate's enterprise value would suffer the most compared to all companies analysed, with the potential to lose a significant 38.9%. The trend continues with Pernod Ricard potentially losing 27.4%, Diageo losing 26.9%, Heineken losing 21.0%

Implied Loss for Analysed Brands



Brand Finance Plc 2021

and AB InBev losing 18.1%. At the same time, AB InBev would lose the most in absolute terms among alcohol corporations studied, with nearly US\$40 billion of value at stake. Diageo is set to lose 71.6% of the added value that its brands contribute to the business – more than any other company in the sample.

Food sector not safe either

Despite the food-owning companies in our analysis being less susceptible to the damage caused by limited advertising and plain packaging than those owning just drinks brands, they are still likely to suffer considerable losses.

Food giants, Nestlé and Mondelez International, both operate a similar business model, with a variety of food, drink, and other products in their portfolios. Despite operating similarly, these companies face different potential losses, with Mondelez International more severely under threat out of the two, with 81.5% of its revenue exposed, due to its product categories being largely focused on chocolate, confectionary, and savoury snacks, and therefore having a higher exposure to marketing restrictions. Mondelez has several brands with significant value at risk: Cadbury (US\$3 billion), Oreo (US\$2 billion), and Milka (US\$1 billion). In absolute terms, however, due to its larger size, Nestlé has over US\$38 billion at stake, compared to US\$13 billion for Mondelez.



Figure 2: 9 Portfoflios Breakdown - Affected Brands and Exposure Based on **Enterprise Value (EV)**

Parent	Alcohol	Sugary Drinks	Savoury Snacks	Confectionary	Enterprise Value Exposure	Implied Contribution Loss (USDm)	Contribution Loss as % of EV	Contribution Loss %
AB InBev	99.6%	0.4%	0.0%	0.0%	100.0%	-39,537	-18.1%	-50.8%
The Coca-Cola Company	0.0%	92.3%	0.0%	0.0%	92.3%	-57,460	-22.7%	-59.1%
Diageo	100.0%	0.0%	0.0%	0.0%	100.0%	-24,947	-26.9%	-71.6%
Heineken	100.0%	0.0%	0.0%	0.0%	100.0%	-15,230	-21.0%	-42.2%
Mondelēz International	0.0%	0.0%	7.2%	74.3%	81.5%	-13,029	-12.7%	-40.9%
Nestlé	0.0%	10.6%	0.9%	27.9%	39.4%	-38,271	-10.3%	-29.2%
PepsiCo	0.0%	66.8%	23.4%	1.6%	91.8%	-61,693	-27.6%	-52.0%
Pernod Ricard	100.0%	0.0%	0.0%	0.0%	100.0%	-14,797	-27.4%	-68.5%
Treasury Wine Estates	100.0%	0.0%	0.0%	0.0%	100.0%	-2,234	-38.9%	-63.1%



EXPOSURE 100.0%

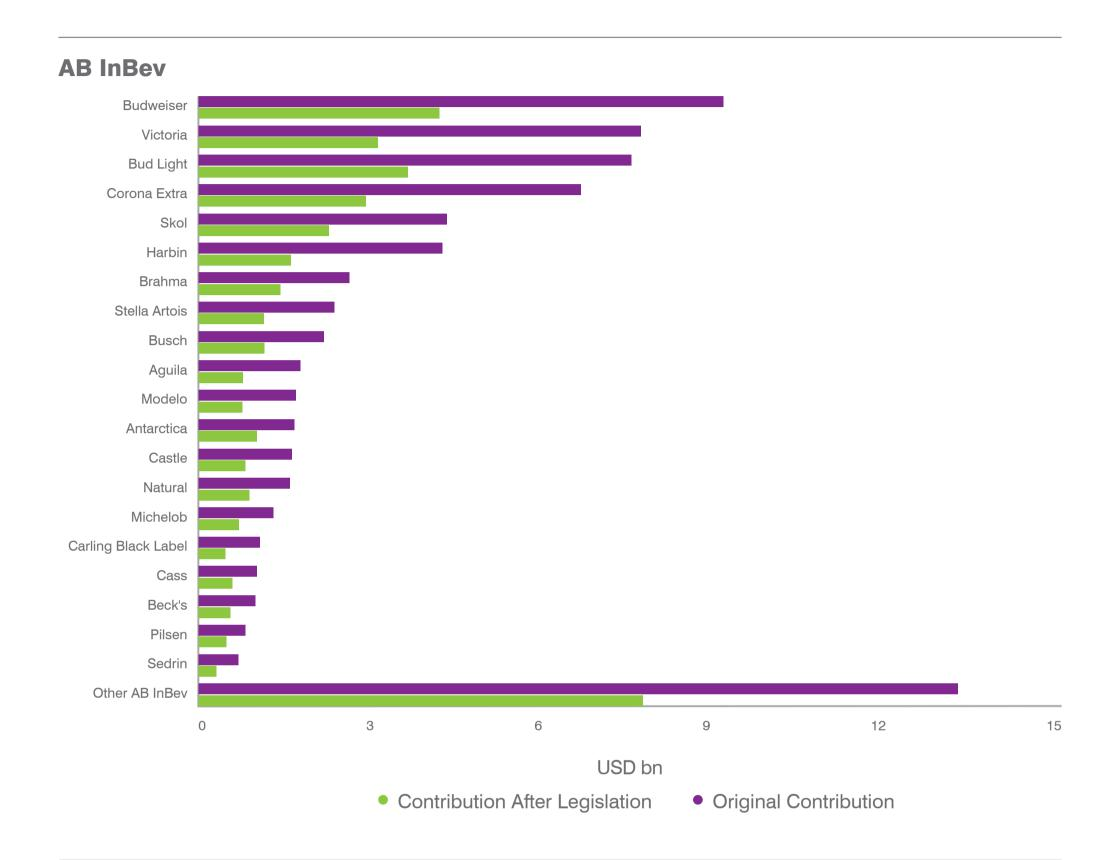
IMPLIED LOSS -\$39,537m

LOSS AS PROPORTION OF ENTERPRISE VALUE

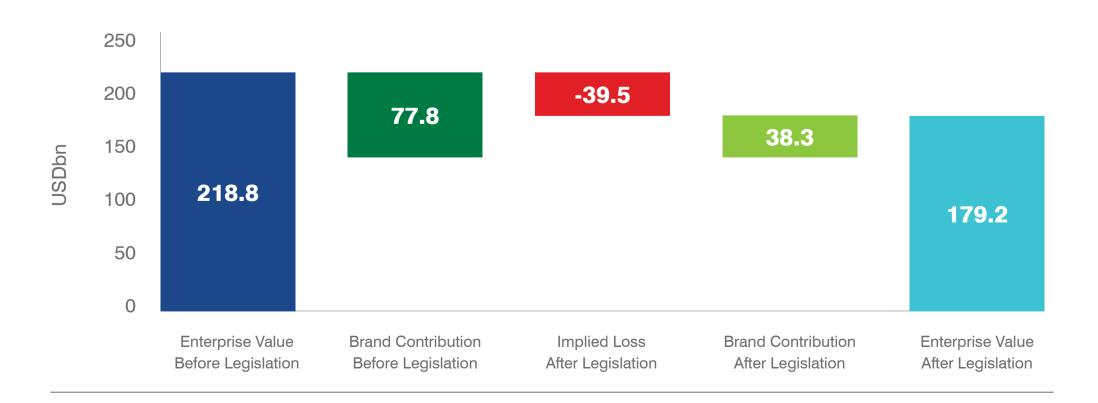
-18.1%

LOSS AS PROPORTION OF BRAND CONTRIBUTION

-50.8%









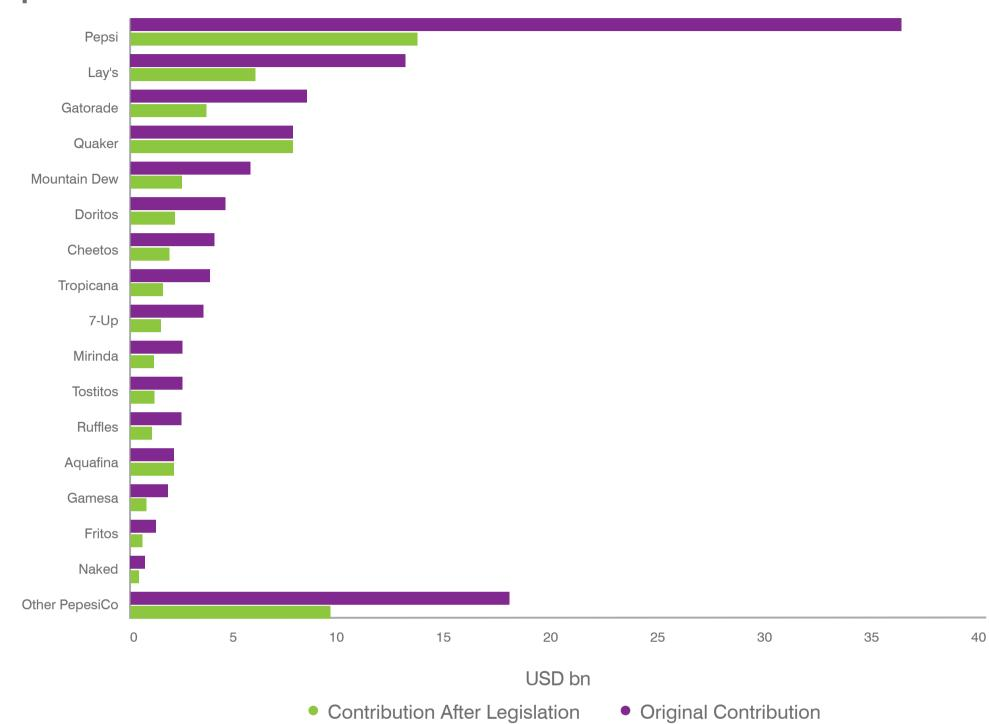
EXPOSURE 91.8%

IMPLIED LOSS -\$61,693m

LOSS AS PROPORTION **OF ENTERPRISE VALUE** -27.6%

LOSS AS PROPORTION OF BRAND CONTRIBUTION -52.0%





Total Value Loss for PepsiCo





Brand Finance

"Regulatory bodies are certainly going after things they consider vices like cigarettes, and probably cigars and alcohol in the future. It's destructive to the reputation of a business because counterfeits are very easily available in the market due to key identifiers being missing. I think as marketeers, we just have to be more creative in getting our messages across in a more practical way."



Roger Wang



Brand Finance*

"Branding lifts products from being mere commodities, and consumers happily invest in brands that return greater satisfaction. Brands also allow entrepreneurs to break into new markets and set themselves apart from the competition."



Etienne Sanz de Acedo



Brand Finance 💮 **Marketing Restrictions 2021**

"All brands act as a guarantee of quality. To live up to that guarantee, you need capital and the right people, so the creation and maintenance of brands leads to investment and jobs. If you are looking at the big picture of the economy right now, that is no small implication."



Jane Reeve



Brand Finance 💮

"Marketers should definitely be doing more to highlight the importance and relevance of branding to consumers, but at the same time, we need to do it with regulators too. Regulators need to understand why a brand is important beyond just the fact that it makes the packaging look more attractive; that there is actual tangible purpose behind it because it creates trust and recognition among consumers when they see genuine, regulated products on the shelves."



Shiyan Jayaweera

Head of Marketing Lion Brewerv



"The regulation around environmental concerns and labour practices are certainly well-intended. In execution, however, the side effects of these externalities bring restrictions on everyone and not only on offenders. Crude interventions, regardless of their intent, thus don't fulfil the full potential of the maladies they are seeking to address."



Doug Place

Chief Marketing Officer, Nando's - Africa, Middle East, South Asia

"In relation to marketing and the alcohol sector, responsible alcohol producers have adopted stringent marketing codes and have been working with regulators over several years to implement rigorous standards on advertising, ensuring that ads do not reach, target or appeal to minors."



Adeep Gupta



"Every business started because an individual had a purpose to change the world.... Brands and businesses have always had purpose, if they didn't they would exist - ultimately consumers buy 'why' a brand exists."

Nomad Foods

Steve Axe



"The contribution of brands to a dynamic, competitive, and healthy economy has always been vital, and the events of the past year have shown this to be more valid than ever. Brands drive innovation and ensure the public get the best possible products and services, at the best possible price.'

Stephen Woodford



Brand Finance 💮

"Brands provide a valuable service to consumers. There is a basic reason that most consumers prefer the reassurance of branded products because they can understand the promise at its most simple level. It has to deliver, or it isn't a brand."



Frazer Thompson



Brand Finance 💮 **Marketing Restrictions 2021**

"Poor marketing ultimately exploits, misleads, and destroys brands. In that sense, regulation is not to be feared but embraced and developed. In a volatile, uncertain, complex and ambiguous world, it may be that regulation creates certainty and provides something that brands, regulators and consumers can craft together."



Lesley C. Wilson

Master 2020-21, The Worshipful Company of Marketors



Insider Activity



Definition

Insider Activity shows the trades made by substantial shareholders or directors of the company. Purchases by the directors and company share buyback may indicate the share price is undervalued and brings confidence to the price trend of the share price.



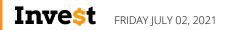
ShareInvestor WebPro > Fundamental > Insider Trades > click Search tab > Select Bursa > **click Stock name** > scroll up and leave at <Select Counter> Type Date Range for Announcement Date > click Search

	une 2021 - 26 J		Bought / (Sold)	No. of Sha	roc Ac		
ffective Change Date	Stock Name	Stock Name Buyer/ Seller Name [Classification]					
			['000] Total	Total	% He		
11 Jun 2021 - 23 Jun 2021	3A	MR TEO KWEE HOCK [SSH]	936	50,997	10.40		
8 Jun 2021 - 18 Jun 2021	3A	MR TEO KWEE HOCK [SSH]	1,639	50,062	10.21		
4 Jun 2021 - 24 Jun 2021	ADVPKG	MAH SIEW SENG [DIR/CEO]	398	836	4.373		
4 Jun 2021 - 24 Jun 2021	ADVPKG	NG CHOO TIM [DIR/CEO]	-398	250	1.31		
11 Jun 2021 - 21 Jun 2021	AEM	MR CHOU SING HOAN [SSH]					
2 Jun 2021 - 22 Jun 2021	AEM	MISS SEAH YEE TENG [SSH]	41,433	52,433	7.27		
2 Jun 2021 - 22 Jun 2021	AEON	EMPLOYEES PROVIDENT FUND BOARD [SSH]	130	157,117	11.1		
3 Jun 2021 - 23 Jun 2021	AEON	ENCIK SHAFIE BIN SHAMSUDDIN [DIR/CEO]	100	1,000	0.07		
1 Jun 2021 - 21 Jun 2021	AEON	EMPLOYEES PROVIDENT FUND BOARD [SSH]	-23	156,986	11.1		
8 Jun 2021 - 18 Jun 2021	AEON	EMPLOYEES PROVIDENT FUND BOARD [SSH]	-1,000	157,009	11.1		
7 Jun 2021 - 17 Jun 2021	AEON	EMPLOYEES PROVIDENT FUND BOARD [SSH]	-650	158,009	11.2		
6 Jun 2021 - 16 Jun 2021	AEONGR	EMPLOYEES PROVIDENT FUND BOARD [SSH]	-50	158,660	11.3		
3 Jun 2021 - 23 Jun 2021	AEONCR	STANDARD LIFE ABERDEEN PLC (REFER TO REMARKS) [SSH]	-3	15,601	6.11		
3 Jun 2021 - 23 Jun 2021	AEONCR	ABERDEEN ASSET MANAGEMENT PLC [SSH]	-3	15,601	6.11		
8 Jun 2021 - 18 Jun 2021	AEONCR	STANDARD LIFE ABERDEEN PLC (REFER TO REMARKS) [SSH]	-67	15,603	6.11		
3 Jun 2021 - 18 Jun 2021	AEONCR	ABERDEEN ASSET MANAGEMENT PLC [SSH] STANDARD LIFE ABERDEEN PLC (REFER TO REMARKS) [SSH]	-67	15,603	6.11		
7 Jun 2021 - 17 Jun 2021	AEONCR		-23	15,670	6.13		
7 Jun 2021 - 17 Jun 2021	AEONCR	ABERDEEN ASSET MANAGEMENT PLC [SSH]	-23	15,670	6.13		
4 Jun 2021 - 24 Jun 2021	AIRPORT	KUMPULAN WANG PERSARAAN (DIPERBADANKAN) [SSH]	207	93,153	5.6		
Jun 2021 - 21 Jun 2021	AIRPORT	EMPLOYEES PROVIDENT FUND BOARD [SSH]	265	246,424	14.8		
3 Jun 2021 - 18 Jun 2021	AIRPORT	EMPLOYEES PROVIDENT FUND BOARD [SSH]	450	246,159	14.8		
I Jun 2021 - 21 Jun 2021	AIRPORT	KUMPULAN WANG PERSARAAN (DIPERBADANKAN) [SSH]	28	92,945	5.60		
7 Jun 2021 - 17 Jun 2021	AIRPORT	EMPLOYEES PROVIDENT FUND BOARD [SSH]	100	245,709	14.8		
3 Jun 2021 - 18 Jun 2021	AIRPORT	KUMPULAN WANG PERSARAAN (DIPERBADANKAN) [SSH]	338	92,917	5.6		
5 Jun 2021 - 16 Jun 2021	AIRPORT	EMPLOYEES PROVIDENT FUND BOARD [SSH]	133	245,609	14.8		
2 Jun 2021 - 22 Jun 2021	ALAQAR	EMPLOYEES PROVIDENT FUND BOARD [SSH]	25	81,498			
1 Jun 2021 - 21 Jun 2021	ALAQAR	EMPLOYEES PROVIDENT FUND BOARD [SSH]	21	81,473			
8 Jun 2021 - 18 Jun 2021	ALAQAR	EMPLOYEES PROVIDENT FUND BOARD [SSH]	3	81,452			
5 Jun 2021 - 16 Jun 2021	ALAQAR	EMPLOYEES PROVIDENT FUND BOARD [SSH]	2	81,449			
2 Jun 2021 - 22 Jun 2021	ALLIANZ	EMPLOYEES PROVIDENT FUND BOARD [SSH]	1	10,490	5.9		
l Jun 2021 - 21 Jun 2021	AMBANK	EMPLOYEES PROVIDENT FUND BOARD [SSH]	-155	322,367	9.74		
7 Jun 2021 - 17 Jun 2021	AMBANK	EMPLOYEES PROVIDENT FUND BOARD [SSH]	50	322,522	9.75		
8 Jun 2021 - 18 Jun 2021	AMTEL	GAINFACTOR SDN. BHD. [SSH]	-380				
3 Jun 2021 - 23 Jun 2021	AMTEL-WA	GAINFACTOR SDN BHD [SSH]	-62				
7 Jun 2021 - 18 Jun 2021	AMTEL-WA	GAINFACTOR SDN. BHD. [SSH]	-150	2,493	5.1		
4 Jun 2021 - 24 Jun 2021	ANCOM	CHAN THYE SENG [DIR/CEO]	-15	10,854	18.1		
2 Jun 2021 - 22 Jun 2021	ANCOM	DATO' SIEW KA WEI [SSH]	20	52,845	21.6		
2 Jun 2021 - 22 Jun 2021	ANCOM	DATO SIEW KA WEI [DIR/CEO]	20	52,845	21.6		
7 Jun 2021 - 17 Jun 2021	ANCOM	DATO SIEW KA WEI [DIR/CEO]	5	52,825	21.6		
7 Jun 2021 - 17 Jun 2021	ANCOM	DATO' SIEW KA WEI [SSH]	5	52,825	21.6		
2 Jun 2021 - 22 Jun 2021	APM	DATO TAN HENG CHEW [DIR/CEO]	12	103,593	52.9		
2 Jun 2021 - 22 Jun 2021	APM	DATO TAN HENG CHEW [SSH]	12	99,990	51.		
3 Jun 2021 - 23 Jun 2021	ASIAPLY	MR LIM TECK SENG [DIR/CEO]	200	400	0.04		
2 Jun 2021 - 22 Jun 2021	ASIAPLY	MR LIM TECK SENG [DIR/CEO]	200	200	0.02		
2 Jun 2021 - 22 Jun 2021	ASTRO	EMPLOYEES PROVIDENT FUND BOARD ("EPF") [SSH]	-2,000	392,304	7.52		
1 Jun 2021 - 21 Jun 2021	ASTRO	EMPLOYEES PROVIDENT FUND BOARD ("EPF") [SSH]	-300	394,304	7.56		
8 Jun 2021 - 18 Jun 2021	ASTRO	EMPLOYEES PROVIDENT FUND BOARD ("EPF") [SSH]	-120	394,604	7.56		
7 Jun 2021 - 17 Jun 2021	ASTRO	EMPLOYEES PROVIDENT FUND BOARD ("EPF") [SSH]	-945	394,724	7.5		
5 Jun 2021 - 16 Jun 2021	ASTRO	EMPLOYEES PROVIDENT FUND BOARD ("EPF") [SSH]	-109	395,669	7.58		
2 Jun 2021 - 22 Jun 2021	AXIATA	EMPLOYEES PROVIDENT FUND BOARD [SSH]	-340	1,571,672	17.		
1 Jun 2021 - 21 Jun 2021	AXIATA	EMPLOYEES PROVIDENT FUND BOARD [SSH]	-0.1	1,572,012	17.		
3 Jun 2021 - 18 Jun 2021	AXIATA	EMPLOYEES PROVIDENT FUND BOARD [SSH]	-1,350	1,572,012	17.		
7 Jun 2021 - 17 Jun 2021	AXIATA	EMPLOYEES PROVIDENT FUND BOARD [SSH]	-339	1,573,362	17.		
5 Jun 2021 - 16 Jun 2021	AXIATA	EMPLOYEES PROVIDENT FUND BOARD [SSH]	-2,895	1,573,701	17.		
4 Jun 2021 - 24 Jun 2021	AXREIT	KUMPULAN WANG PERSARAAN (DIPERBADANKAN) [SSH]	-200	174,663	12.0		
2 Jun 2021 - 22 Jun 2021	AXREIT	KUMPULAN WANG PERSARAAN (DIPERBADANKAN) [SSH]	-12	174,863	12.0		
1 Jun 2021 - 21 Jun 2021	AXREIT	KUMPULAN WANG PERSARAAN (DIPERBADANKAN) [SSH]	-180	174,876	12.0		
7 Jun 2021 - 17 Jun 2021	AXREIT	EMPLOYEES PROVIDENT FUND BOARD [SSH]	98	216,818	14.		
8 Jun 2021 - 18 Jun 2021	AXREIT	KUMPULAN WANG PERSARAAN (DIPERBADANKAN) [SSH]	-46	175,056	12.		
2 Jun 2021 - 22 Jun 2021	BAUTO	EMPLOYEES PROVIDENT FUND BOARD [SSH]	-1,603	242,045	20.		
I Jun 2021 - 21 Jun 2021	BAUTO	DATO' AMER HAMZAH BIN AHMAD [SSH]	100	169,638	14.0		
1 Jun 2021 - 21 Jun 2021	BAUTO	DATO' SRI YEOH CHOON SAN [SSH]	100	168,683	14.		
I Jun 2021 - 21 Jun 2021	BAUTO	DATO' SRI YEOH CHOON SAN [DIR/CEO]	100	168,683	14.5		
I Jun 2021 - 21 Jun 2021	BAUTO	DATO' LEE KOK CHUAN [DIR/CEO]	100	167,146	14.		
1 Jun 2021 - 21 Jun 2021	BAUTO	DATO' LEE KOK CHUAN [SSH]	100	167,146	14.3		
1 Jun 2021 - 21 Jun 2021	BAUTO	DYNAMIC MILESTONE SDN BHD [SSH]	100	165,194	14		
					-		
3 Jun 2021 - 18 Jun 2021	BAUTO	EMPLOYEES PROVIDENT FUND BOARD (SSH)	300	243,647	20.9		
7 Jun 2021 - 17 Jun 2021	BAUTO	EMPLOYEES PROVIDENT FUND BOARD (SSH)	100	243,347	20.9		
1 Jun 2021 - 21 Jun 2021	BIMB	EMPLOYEES PROVIDENT FUND BOARD [SSH]	-121	278,293	13.4		
8 Jun 2021 - 18 Jun 2021	BIMB	EMPLOYEES PROVIDENT FUND BOARD [SSH]	-924	278,414	13.4		
7 Jun 2021 - 17 Jun 2021	BIMB	EMPLOYEES PROVIDENT FUND BOARD [SSH]	-1,000	279,338	13.4		
8 Jun 2021 - 18 Jun 2021	BINACOM	MR NA BOON AIK [DIR/CEO]		73,437	25.		
3 Jun 2021 - 18 Jun 2021	BINACOM	MR NA BOON AIK [SSH]		73,437	25.		

Notice Period is (20 Ju	ne 2021 - 26 I	une 2021)				
Notice Period is (20 Ju	116 2021 - 20)	416 2021)	Bought	No. of Shares After		
Effective Change Date	Stock Name	Buyer/ Seller Name [Classification]	/ (Sold) ['000]	Trade ['000]		
			Total	Total	% Held	
17 Jun 2021 - 18 Jun 2021	BJCORP-LD	TAN SRI DATO' SERI VINCENT TAN CHEE YIOUN [DIR/CEO]	-353	256,999	48.634	
22 Jun 2021 - 22 Jun 2021	BJFOOD BJFOOD	BERJAYA CORPORATION BERHAD [SSH] BERJAYA GROUP BERHAD [SSH]	-2,000	189,850 189,850	53.372 53.372	
22 Jun 2021 - 22 Jun 2021 22 Jun 2021 - 22 Jun 2021	BJFOOD	JUARA SEJATI SDN BHD [SSH]	-2,000	42,630	11.985	
21 Jun 2021 - 23 Jun 2021	BJFOOD	TAN SRI DATO' SERI VINCENT TAN CHEE YIOUN [SSH]	-1,850	235,212	66.124	
21 Jun 2021 - 23 Jun 2021	BJFOOD	SYDNEY LAWRANCE QUAYS [DIR/CEO]	-42	560	0.157	
21 Jun 2021 - 21 Jun 2021	BJFOOD	DATO' MUSTAPHA BIN ABD HAMID [DIR/CEO]	40	161	0.045	
18 Jun 2021 - 18 Jun 2021	BJFOOD	TAN SRI DATO' SERI VINCENT TAN CHEE YIOUN [SSH]	50	237,062	66.654	
18 Jun 2021 - 18 Jun 2021 18 Jun 2021 - 18 Jun 2021	BJLAND BJLAND	TAN SRI DATO' SERI VINCENT TAN CHEE YIOUN [SSH]		4,247,012 3,868,922	78.629	
18 Jun 2021 - 18 Jun 2021	BJLAND	BERJAYA CORPORATION BERHAD [SSH] BERJAYA GROUP BERHAD [SSH]	-26,780	3,868,922	71.018	
18 Jun 2021 - 18 Jun 2021	BJLAND	JUARA SEJATI SDN BHD [SSH]	-26,780	1,670,861	33.957	
23 Jun 2021 - 24 Jun 2021	BONIA	MR CHIANG SANG SEM [DIR/CEO]	238	143,672	71.48	
23 Jun 2021 - 24 Jun 2021	BONIA	MR CHIANG SANG SEM [SSH]	238	130,690	65.021	
23 Jun 2021 - 23 Jun 2021	BSLCORP	DATO' SRI DR PANG CHOW HUAT [SSH]	32,438	32,438	33.567	
23 Jun 2021 - 23 Jun 2021	BSLCORP	MR HO JIEN SHIUNG [SSH]	17,542	17,542	18.153	
23 Jun 2021 - 23 Jun 2021	BSLCORP	MR NGIAM TONG KWAN [DIR/CEO]	-55,917	617	0.638	
23 Jun 2021 - 23 Jun 2021	BSLCORP	MR NGIAM TEE WEE [DIR/CEO]	-1,785	500	0.517	
23 Jun 2021 - 23 Jun 2021 23 Jun 2021 - 23 Jun 2021	BSLCORP	ESTEEM ROLE SDN BHD [SSH] MR NGIAM TONG KWAN [SSH]	-49,980 -52,036			
23 Jun 2021 - 23 Jun 2021 23 Jun 2021 - 23 Jun 2021	BSLCORP	MR NYEAM TONG ENG @ NGIAM TONG YANG [SSH]	-52,036			
23 Jun 2021 - 23 Jun 2021	BSLCORP	MR TEH ENG HOCK [SSH]	-50,249			
24 Jun 2021 - 24 Jun 2021	BSTEAD	KUMPULAN WANG PERSARAAN (DIPERBADANKAN) [SSH]	-117	160,122	7.9	
23 Jun 2021 - 23 Jun 2021	BSTEAD	KUMPULAN WANG PERSARAAN (DIPERBADANKAN) [SSH]	-2,000	160,239	7.905	
22 Jun 2021 - 22 Jun 2021	BURSA	EMPLOYEES PROVIDENT FUND BOARD [SSH]	111	57,350	7.086	
21 Jun 2021 - 21 Jun 2021	BURSA	EMPLOYEES PROVIDENT FUND BOARD [SSH]	100	57,240	7.073	
18 Jun 2021 - 18 Jun 2021	BURSA	EMPLOYEES PROVIDENT FUND BOARD [SSH]	190	57,140	7.06	
17 Jun 2021 - 17 Jun 2021	BURSA	EMPLOYEES PROVIDENT FUND BOARD [SSH]	300	56,949	7.037	
16 Jun 2021 - 16 Jun 2021	BURSA	EMPLOYEES PROVIDENT FUND BOARD [SSH]	300	56,649	7	
24 Jun 2021 - 24 Jun 2021	CGB	MR CHEW HIAN TAT [SSH]	2,050	27,315	30.016	
24 Jun 2021 - 24 Jun 2021 22 Jun 2021 - 22 Jun 2021	CGB	MR TAN YEANG TZE (TOBBY) [DIR/CEO] MR CHEW HIAN TAT [SSH]	1,000	4,175 25,265	4.588 27.763	
24 Jun 2021 - 24 Jun 2021	СННВ	TAN SRI LEE KIM TIONG @ LEE KIM YEW [SSH]	20	178,974	65.425	
24 Jun 2021 - 24 Jun 2021	СННВ	TAN SRI LEE KIM TIONG @ LEE KIM YEW [DIR/CEO]	20	178,974	65.425	
23 Jun 2021 - 23 Jun 2021	СННВ	TAN SRI LEE KIM TIONG @ LEE KIM YEW [DIR/CEO]	20	178,954	65.418	
23 Jun 2021 - 23 Jun 2021	СННВ	TAN SRI LEE KIM TIONG @ LEE KIM YEW [SSH]	20	178,954	65.418	
22 Jun 2021 - 22 Jun 2021	СННВ	TAN SRI LEE KIM TIONG @ LEE KIM YEW [DIR/CEO]	5	178,934	65.41	
22 Jun 2021 - 22 Jun 2021	СННВ	TAN SRI LEE KIM TIONG @ LEE KIM YEW [SSH]	5	178,934	65.41	
21 Jun 2021 - 21 Jun 2021	СННВ	TAN SRI LEE KIM TIONG @ LEE KIM YEW [DIR/CEO]	80	178,929	65.408	
21 Jun 2021 - 21 Jun 2021 18 Jun 2021 - 18 Jun 2021	СННВ	TAN SRI LEE KIM TIONG @ LEE KIM YEW [SSH] TAN SRI LEE KIM TIONG @ LEE KIM YEW [SSH]	76	178,929 178,849	65.408 65.379	
18 Jun 2021 - 18 Jun 2021	СННВ	TAN SRI LEE KIM TIONG @ LEE KIM YEW [DIR/CEO]	76	178,849	65.379	
22 Jun 2021 - 25 Jun 2021	CHINHIN	DATUK SERI CHIAU BENG TEIK JP [DIR/CEO]	-6,212	482,455	57.834	
22 Jun 2021 - 25 Jun 2021	CHINHIN	DATUK SERI CHIAU BENG TEIK JP [SSH]	-6,212	482,455	57.834	
22 Jun 2021 - 22 Jun 2021	CIMB	EMPLOYEES PROVIDENT FUND BOARD [SSH]	-1,906	1,565,583	15.63	
21 Jun 2021 - 21 Jun 2021	CIMB	EMPLOYEES PROVIDENT FUND BOARD [SSH]	752	1,567,489	15.65	
18 Jun 2021 - 18 Jun 2021	CIMB	EMPLOYEES PROVIDENT FUND BOARD [SSH]	-7,000	1,566,737	15.65	
09 Mar 2021 - 24 Jun 2021	CIMB	KUMPULAN WANG PERSARAAN (DIPERBADANKAN) [SSH]	-900	669,438	6.68	
17 Jun 2021 - 17 Jun 2021	CIMB	EMPLOYEES PROVIDENT FUND BOARD [SSH]	-4,000	1,573,737	15.72	
16 Jun 2021 - 16 Jun 2021 16 Jun 2021 - 16 Jun 2021	CIMB	EMPLOYEES PROVIDENT FUND BOARD [SSH] KUMPULAN WANG PERSARAAN (DIPERBADANKAN) [SSH]	-5,000 -1,000	1,577,737 670,438	15.76 6.69	
15 Jun 2021 - 15 Jun 2021	CIMB	EMPLOYEES PROVIDENT FUND BOARD [SSH]	-13,608	1,582,737	15.8	
14 Jun 2021 - 14 Jun 2021	CIMB	EMPLOYEES PROVIDENT FUND BOARD [SSH]	-4,000	1,596,345	15.94	
22 Jun 2021 - 22 Jun 2021	CMMT	EMPLOYEES PROVIDENT FUND BOARD [SSH]	12	285,734	13.538	
18 Jun 2021 - 18 Jun 2021	СММТ	EMPLOYEES PROVIDENT FUND BOARD [SSH]	5	285,722	13.538	
16 Jun 2021 - 16 Jun 2021	CMMT	EMPLOYEES PROVIDENT FUND BOARD [SSH]	266	285,717	13.538	
17 Jun 2021 - 17 Jun 2021	CMSB	EMPLOYEES PROVIDENT FUND BOARD [SSH]	-127	99,153		
17 Jun 2021 - 17 Jun 2021	CMSB	LEMBAGA TABUNG HAJI [SSH]	-25	84,125		
16 Jun 2021 - 16 Jun 2021	CMSB	EMPLOYEES PROVIDENT FUND BOARD [SSH]	-476	99,280		
23 Jun 2021 - 23 Jun 2021	CVIEW	PUAN SADIAH BINTI SULEIMAN [SSH]	-135	18,103	18.103 8.07	
23 Jun 2021 - 23 Jun 2021 23 Jun 2021 - 23 Jun 2021	CVIEW	NEOASAS TEKNIK SDN. BHD. [SSH] ENCIK MUNAWIR BIN KHADRI [SSH]	-135 -135	8,070 8,070	8.07	
21 Jun 2021 - 21 Jun 2021	CVIEW	PUAN SADIAH BINTI SULEIMAN [SSH]	-130	18,238	18.238	
21 Jun 2021 - 21 Jun 2021	CVIEW	ENCIK MUNAWIR BIN KHADRI [SSH]	-130	8,205	8.205	
21 Jun 2021 - 21 Jun 2021	CVIEW	NEOASAS TEKNIK SDN. BHD. [SSH]	-130	8,205	8.205	
15 Jun 2021 - 17 Jun 2021	CVIEW	PUAN SADIAH BINTI SULEIMAN [SSH]	-165	18,368	18.368	
23 Jun 2021 - 23 Jun 2021	D&O	DR LIM THIAN SOO [SSH]	-56	62,981	5.333	
18 Jun 2021 - 21 Jun 2021	D&O	MR CHEAM DAU PENG [DIR/CEO]	700	8,989	0.762	
	DESTINI	DATO' ROZABIL @ ROZAMUJIB BIN ABDUL RAHMAN [SSH]	200	315,227	20.666	
23 Jun 2021 - 23 Jun 2021	DESTINI	DATO' ROZABIL @ ROZAMUJIB BIN ABDUL RAHMAN [DIR/CEO]	200	315,227	20.666	
23 Jun 2021 - 23 Jun 2021		DATO POZABIL @ POZAMLIJIP DINI ADDLIL DALIMAN (DIDICEO)	200	315.027	20.652	
23 Jun 2021 - 23 Jun 2021 18 Jun 2021 - 18 Jun 2021	DESTINI	DATO' ROZABIL @ ROZAMUJIB BIN ABDUL RAHMAN [DIR/CEO]	200	315,027 315.027	20.653	
23 Jun 2021 - 23 Jun 2021		DATO' ROZABIL @ ROZAMUJIB BIN ABDUL RAHMAN [DIR/CEO] DATO' ROZABIL @ ROZAMUJIB BIN ABDUL RAHMAN [SSH] EMPLOYEES PROVIDENT FUND BOARD [SSH]	200 200 1,041	315,027 315,027 643,025	20.653 20.653 11.4	

Disclaimer: The Information in Insider Activity is extracted from www.shareinvestor.com/fundamental/insider trades. The information on this page is provided as a service to readers. It does not constitute financial advice and/or any investment recommendations. We assume no liability for damages resulting from or arising out of the use of such information. Whilst every effort is made to ensure accuracy, the information presented is not the official record of shareholder filings. Readers are advised to read the original filings on the Bursa Malaysia website or way bursand record.





ffective Change Date	Stock Name	Buyer/ Seller Name [Classification]	Bought / (Sold) ['000] Total	No. of Sha Trade Total	
8 Jun 2021 - 18 Jun 2021	DIALOG	EMPLOYEES PROVIDENT FUND BOARD [SSH]	2,000	639,984	11.34
7 Jun 2021 - 17 Jun 2021	DIALOG	EMPLOYEES PROVIDENT FUND BOARD [SSH]	2,000	637,984	11.31
6 Jun 2021 - 16 Jun 2021 2 Jun 2021 - 22 Jun 2021	DIALOG	EMPLOYEES PROVIDENT FUND BOARD [SSH] EMPLOYEES PROVIDENT FUND BOARD [SSH]	-62	635,984 1,166,870	11.27
1 Jun 2021 - 21 Jun 2021	DIGI	EMPLOYEES PROVIDENT FUND BOARD [SSH]	1,062	1,166,932	15.00
8 Jun 2021 - 18 Jun 2021	DIGI	EMPLOYEES PROVIDENT FUND BOARD [SSH]	734	1,165,870	14.99
6 Jun 2021 - 16 Jun 2021	DIGI	EMPLOYEES PROVIDENT FUND BOARD [SSH]	837	1,165,135	14.98
1 Jun 2021 - 21 Jun 2021 1 Jun 2021 - 21 Jun 2021	DNEX	FOXCONN SINGAPORE PTE. LTD. [SSH] HON HAI PRECISION INDUSTRY CO. LTD. [SSH]			
1 Jun 2021 - 21 Jun 2021	DNEX	FOXCONN (FAR EAST) LIMITED [SSH]			
2 Jun 2021 - 22 Jun 2021	DPHARMA	PERMODALAN NASIONAL BERHAD [SSH]	2,807	336,424	47.63
2 Jun 2021 - 22 Jun 2021	DPHARMA	YAYASAN PELABURAN BUMIPUTRA [SSH]	2,807	336,424	47.63
2 Jun 2021 - 22 Jun 2021 2 Jun 2021 - 22 Jun 2021	DPHARMA DPHARMA	PERMODALAN NASIONAL BERHAD [SSH] YAYASAN PELABURAN BUMIPUTRA [SSH]	193	333,617 333,617	47.23
1 Jun 2021 - 21 Jun 2021	DPHARMA	EMPLOYEES PROVIDENT FUND BOARD [SSH]	-24	61,609	8.722
8 Jun 2021 - 18 Jun 2021	DPHARMA	EMPLOYEES PROVIDENT FUND BOARD [SSH]	-1,260	61,634	8.726
8 Jun 2021 - 18 Jun 2021	DPHARMA	PERMODALAN NASIONAL BERHAD [SSH]	2,636	333,424	47.20
8 Jun 2021 - 18 Jun 2021 7 Jun 2021 - 17 Jun 2021	DPHARMA DPHARMA	YAYASAN PELABURAN BUMIPUTRA [SSH] EMPLOYEES PROVIDENT FUND BOARD [SSH]	2,636	333,424 62,894	47.20 8.904
7 Jun 2021 - 17 Jun 2021	DPHARMA	PERMODALAN NASIONAL BERHAD [SSH]	441	330,788	46.83
7 Jun 2021 - 17 Jun 2021	DPHARMA	YAYASAN PELABURAN BUMIPUTRA [SSH]	441	330,788	46.83
Jun 2021 - 16 Jun 2021	DPHARMA	EMPLOYEES PROVIDENT FUND BOARD [SSH]	-180	62,917	8.908
3 Jun 2021 - 23 Jun 2021	DPIH	MR FONG YOO KAW @ FONG YEE KOW [DIR/CEO]	500	800	9.576
2 Jun 2021 - 22 Jun 2021 1 Jun 2021 - 21 Jun 2021	DRBHCOM	EMPLOYEES PROVIDENT FUND BOARD [SSH] EMPLOYEES PROVIDENT FUND BOARD [SSH]	500	185,136 184,636	9.551
Jun 2021 - 18 Jun 2021	DRBHCOM	EMPLOYEES PROVIDENT FUND BOARD [SSH]	158	184,586	9.548
Jun 2021 - 21 Jun 2021	DSONIC	URUSHARTA JAMAAH SDN. BHD. [SSH]	800	238,096	8.253
Jun 2021 - 22 Jun 2021	DUFU	WONG SER YIAN [SSH]	-5	26,806	5.141
Jun 2021 - 18 Jun 2021 Jun 2021 - 23 Jun 2021	DUFU	WONG SER YIAN [SSH] DATUK DATO' ABDUL HAK BIN MD. AMIN [SSH]	-10 -1,400	26,811	5.142
Jun 2021 - 22 Jun 2021	EG	DATO: KANG PANG KIANG [DIR/CEO]	800	35,339	9.77
Jun 2021 - 22 Jun 2021	EG	DATO' KANG PANG KIANG [SSH]	800	35,339	9.77
Jun 2021 - 18 Jun 2021	EMETALL	DATO' GOH CHENG HUAT [SSH]	60	108,733	53.37
Jun 2021 - 18 Jun 2021 Jun 2021 - 18 Jun 2021	EMETALL	DATIN TAN PAK SAY [SSH] DATO' GOH CHENG HUAT [DIR/CEO]	60	108,733	53.37
Jun 2021 - 18 Jun 2021 Jun 2021 - 24 Jun 2021	ENGTEX	DATIO GOH CHENG HUAT [DIR/CEO] DATIN YAP SENG KUAN [SSH]	300	108,733	26.19
Jun 2021 - 24 Jun 2021	ENGTEX	DATO' NG HOOK [SSH]	300	114,316	26.19
Jun 2021 - 24 Jun 2021	ENGTEX	DATIN YAP SENG KUAN [DIR/CEO]	300	114,316	26.11
Jun 2021 - 24 Jun 2021 Jun 2021 - 21 Jun 2021	ENGTEX	DATO' NG HOOK [DIR/CEO] DATO' NG HOOK [SSH]	300 200	114,316 114,016	26.19
Jun 2021 - 21 Jun 2021	ENGTEX	DATO NG HOOK [DIR/CEO]	200	114,016	26.13
Jun 2021 - 21 Jun 2021	ENGTEX	DATIN YAP SENG KUAN [SSH]	200	114,016	26.13
Jun 2021 - 21 Jun 2021	ENGTEX	DATIN YAP SENG KUAN [DIR/CEO]	200	114,016	26.13
Jun 2021 - 18 Jun 2021	ENGTEX	DATO'NG HOOK [SSH]	968	113,816	26.08
Jun 2021 - 18 Jun 2021 Jun 2021 - 18 Jun 2021	ENGTEX	DATO' NG HOOK [DIR/CEO] DATIN YAP SENG KUAN [SSH]	968	113,816 113,816	26.08
Jun 2021 - 18 Jun 2021	ENGTEX	DATIN YAP SENG KUAN [DIR/CEO]	968	113,816	26.08
Jun 2021 - 23 Jun 2021	ESCERAM	MR WONG FOOK LIN [SSH]	1,586	70,014	13.87
Jun 2021 - 23 Jun 2021	ESCERAM	MR WONG FOOK LIN [DIR/CEO]	1,586	70,014	13.87
Jun 2021 - 17 Jun 2021 Jun 2021 - 17 Jun 2021	ESCERAM ESCERAM	MR WONG FOOK LIN [SSH] MR WONG FOOK LIN [DIR/CEO]	2,700	68,428 68,428	13.56
Jun 2021 - 22 Jun 2021	F&N	EMPLOYEES PROVIDENT FUND BOARD [SSH]	9	46,621	12.71
Jun 2021 - 21 Jun 2021	F&N	EMPLOYEES PROVIDENT FUND BOARD [SSH]	117	46,613	12.70
Jun 2021 - 18 Jun 2021	F&N	EMPLOYEES PROVIDENT FUND BOARD [SSH]	36	46,496	12.67
2 Jun 2021 - 24 Jun 2021 3 Jun 2021 - 18 Jun 2021	FAJAR	TAN SRI DATUK TA KIN YAN [SSH] TAN SRI DATUK TA KIN YAN [SSH]	206	39,461	10.64
3 Jun 2021 - 18 Jun 2021	FAJAR FARLIM	FARLIM HOLDING SDN. BHD. [SSH]	-210	39,255 70,203	45.87
1 Jun 2021 - 22 Jun 2021	FARLIM	FARLIM HOLDING SDN. BHD. [SSH]	-642	70,413	46.01
7 Jun 2021 - 18 Jun 2021	FARLIM	FARLIM HOLDING SDN. BHD. [SSH]	-245	71,055	46.43
Jun 2021 - 23 Jun 2021	FGV	FEDERAL LAND DEVELOPMENT AUTHORITY (FELDA) [SSH]	2,480	2,854,446	78.24
Jun 2021 - 18 Jun 2021 Jun 2021 - 17 Jun 2021	FREIGHT	FEDERAL LAND DEVELOPMENT AUTHORITY (FELDA) [SSH] MR CHEW CHONG KEAT [SSH]	354 67,463	2,851,966 134,925	78.17
Jun 2021 - 17 Jun 2021	FREIGHT	MR CHEW CHONG KEAT [DIR/CEO]	67,463	134,925	24.16
Jun 2021 - 17 Jun 2021	FREIGHT	SINGAPORE ENTERPRISES PRIVATE LIMITED [SSH]	55,989	111,977	20.05
Jun 2021 - 17 Jun 2021	FREIGHT	MR KHUA KIAN KEONG [DIR/CEO]	55,989	111,977	20.05
Jun 2021 - 17 Jun 2021	FREIGHT	MR KHUA KIAN KEONG [SSH]	55,989	111,977	20.05
Jun 2021 - 17 Jun 2021 Jun 2021 - 17 Jun 2021	FREIGHT	MR YANG HENG LAM [SSH] MR YANG HENG LAM [DIR/CEO]	52,225 52,225	104,450	18.70
Jun 2021 - 17 Jun 2021	FREIGHT	MADAM GAN SIEW YONG [DIR/CEO]	12,423	24,846	4.449
Jun 2021 - 17 Jun 2021	FREIGHT	MR ONG LOOI CHAI [DIR/CEO]	4,718	9,435	1.69
Jun 2021 - 18 Jun 2021	GAMUDA	KUMPULAN WANG PERSARAAN (DIPERBADANKAN) [KWAP] [SSH]	200	206,548	8.22
Jun 2021 - 18 Jun 2021 Jun 2021 - 17 Jun 2021	GBGAQRS GBGAQRS	EMPLOYEES PROVIDENT FUND BOARD [SSH] EMPLOYEES PROVIDENT FUND BOARD [SSH]	479 98	38,038 37,559	6.919
Jun 2021 - 17 Jun 2021 Jun 2021 - 22 Jun 2021	GBGAQRS	MADAM KOW POH GEK [DIR/CEO]	-200	100	0.016
Jun 2021 - 24 Jun 2021	GDEX	MR TEONG TECK LEAN [DIR/CEO]	2,000	367,700	52.23
Jun 2021 - 23 Jun 2021	GENETEC	MR TEH KIM SENG [DIR/CEO]	-100		
Jun 2021 - 22 Jun 2021	GENETEC	MR CHEN KHAI VOON [SSH]	1,030	8,882	17.66
Jun 2021 - 21 Jun 2021 Jun 2021 - 22 Jun 2021	GENP	EMPLOYEES PROVIDENT FUND BOARD [SSH] OOI BOON PIN [DIR/CEO]	-54 -1,022	124,132	13.83
Jun 2021 - 21 Jun 2021	GLOTEC	YONG NAM YUN [DIR/CEO]	-1,482		
Jun 2021 - 21 Jun 2021	GLOTEC	KONG KOK KEONG [DIR/CEO]	-6,716		
Jun 2021 - 25 Jun 2021	GTRONIC	GENERAL PRODUCE AGENCY SDN. BERHAD [SSH]	8	52,967	
Jun 2021 - 25 Jun 2021 Jun 2021 - 25 Jun 2021	GTRONIC	MR NG KWENG CHONG [DIR/CEO] MR NG KWENG CHONG [SSH]	8	38,742 35,847	5.78
Jun 2021 - 25 Jun 2021 Jun 2021 - 23 Jun 2021	GTRONIC	MR NG KWENG CHONG [SSH] GENERAL PRODUCE AGENCY SDN. BERHAD [SSH]	12	35,847 52,959	
Jun 2021 - 23 Jun 2021	GTRONIC	MR NG KWENG CHONG [DIR/CEO]	12	38,734	5.78
Jun 2021 - 23 Jun 2021	GTRONIC	MR NG KWENG CHONG [SSH]	12	35,839	
Jun 2021 - 24 Jun 2021	HANDAL	MR SUNILDEEP SINGH DHALIWAL [DIR/CEO]	55	69,698	30.34
Jun 2021 - 24 Jun 2021	HANDAL	MR SUNILDEEP SINGH DHALIWAL [SSH] MR KIJAN KAM PENG [SSH]	55	69,698 1,268,371	30.34
Jun 2021 - 24 Jun 2021 Jun 2021 - 22 Jun 2021	HARTA HARTA	MR KUAN KAM PENG [SSH] EMPLOYEES PROVIDENT FUND BOARD [SSH]	-3,685	1,268,371 271,155	7.911
Jun 2021 - 21 Jun 2021	HARTA	EMPLOYEES PROVIDENT FUND BOARD [SSH]	545	274,840	8.018
Jun 2021 - 18 Jun 2021	HARTA	EMPLOYEES PROVIDENT FUND BOARD [SSH]	-4,671	274,295	8.003
Jun 2021 - 17 Jun 2021	HARTA	EMPLOYEES PROVIDENT FUND BOARD [SSH]	1,152	278,966	8.139
Jun 2021 - 16 Jun 2021	HARTA	EMPLOYEES PROVIDENT FUND BOARD [SSH]	1,722	277,814	8.105
Jun 2021 - 23 Jun 2021 Jun 2021 - 23 Jun 2021	нск	HIICHIIKOK EQUITIES SDN BHD [SSH] TAN SRI HII CHII KOK [DIR/CEO]	-40,000 -40,000	225,175	51.28
Jun 2021 - 23 Jun 2021	HCK	TAN SRI HII CHII KOK [BINCEO]	-40,000	225,175	51.28
Jun 2021 - 24 Jun 2021	HEXTAR	MADAM LEE CHOOI KENG [DIR/CEO]	162	1,271	0.155
Jun 2021 - 21 Jun 2021	HEXTAR	DATO' ONG CHOO MENG [SSH]	18,346	563,343	68.64
Jun 2021 - 21 Jun 2021	HEXTAR	DATO' ONG CHOO MENG [DIR/CEO]	18,346	563,343	68.64
Jun 2021 - 21 Jun 2021	HEXTAR	HEXTAR HOLDINGS SDN. BHD. [SSH]	18,346	511,104	62.27
Jun 2021 - 21 Jun 2021	HEXTAR HEXTAR	DATO' ONG SOON HO [DIR/CEO] DATO' ONG SOON HO [SSH]	18,346 18,346	511,104	62.27
Jun 2021 - 21 Jun 2021			.,		_
Jun 2021 - 21 Jun 2021 Jun 2021 - 24 Jun 2021	HHGROUP	MR GOH BOON LEONG [SSH]	1,000	18,069	13.02
		MR GOH BOON LEONG [SSH] MR LIM ENG YAT [SSH]	1,000 50	18,069 9,757	7.034

Effective Change Date	Stock Name	Buyer/ Seller Name [Classification]	Bought / (Sold)	No. of Sha Trade	
Effective Change Date	Stock Name	Buyer/ Seller Name [Classification]	['000] Total	Total	% Held
18 Jun 2021 - 18 Jun 2021	HIAPTEK	TAN SRI DATO' LAW TIEN SENG [DIR/CEO]	20,000	402,648	26.914
16 Jun 2021 - 16 Jun 2021 16 Jun 2021 - 16 Jun 2021	HIAPTEK	TS LAW INVESTMENTS LIMITED [SSH] TAN SRI DATO' LAW TIEN SENG [DIR/CEO]	40,000	382,648 382,648	25.923 25.923
22 Jun 2021 - 22 Jun 2021	HLBANK	EMPLOYEES PROVIDENT FUND BOARD [SSH]	-164	212,771	10.197
21 Jun 2021 - 21 Jun 2021 18 Jun 2021 - 18 Jun 2021	HLBANK HLBANK	EMPLOYEES PROVIDENT FUND BOARD [SSH] EMPLOYEES PROVIDENT FUND BOARD [SSH]	-305	212,935	10.205
17 Jun 2021 - 17 Jun 2021	HLBANK	EMPLOYEES PROVIDENT FUND BOARD [53/1] EMPLOYEES PROVIDENT FUND BOARD [55/1]	-260	213,203	10.218
16 Jun 2021 - 16 Jun 2021	HLBANK	EMPLOYEES PROVIDENT FUND BOARD [SSH]	-410	213,462	10.23
18 Jun 2021 - 18 Jun 2021 18 Jun 2021 - 18 Jun 2021	IBHD	TAN SRI LIM KIM HONG [SSH] TAN SRI LIM KIM HONG [DIR/CEO]	172	764,022 764,022	67.251 67.251
18 Jun 2021 - 18 Jun 2021	IBHD	SUMUR VENTURES SDN BHD [SSH]	172	731,339	64.375
18 Jun 2021 - 18 Jun 2021 18 Jun 2021 - 18 Jun 2021	IBHD-PA	SUMURWANG SDN BHD [SSH] TAN SRI LIM KIM HONG [DIR/CEO]	172 220	645,749 590,162	56.841 81.827
18 Jun 2021 - 18 Jun 2021	IBHD-PA	TAN SRI LIM KIM HONG [SSH]	220	590,162	81.827
18 Jun 2021 - 18 Jun 2021 18 Jun 2021 - 18 Jun 2021	IBHD-PA IBHD-PA	SUMUR VENTURES SDN BHD [SSH] SUMURWANG SDN BHD [SSH]	220	569,912 501,584	79.02 69.545
01 Jun 2021 - 01 Jun 2021	ICON	DATO' SRI HADIAN BIN HASHIM [DIR/CEO]	1,000	74,500	2.756
23 Jun 2021 - 23 Jun 2021 22 Jun 2021 - 22 Jun 2021	IGBB	MISS TAN LEI CHENG [DIR/CEO] EMPLOYEES PROVIDENT FUND BOARD ("EPF BOARD") [SSH]	42 15	254 372,344	0.642 10.44
18 Jun 2021 - 18 Jun 2021	IGBREIT	EMPLOYEES PROVIDENT FUND BOARD ("EPF BOARD") [SSH]	248	372,329	10.439
17 Jun 2021 - 17 Jun 2021 16 Jun 2021 - 16 Jun 2021	IGBREIT	EMPLOYEES PROVIDENT FUND BOARD ("EPF BOARD") [SSH] EMPLOYEES PROVIDENT FUND BOARD ("EPF BOARD") [SSH]	25	372,082 372,057	10.432
22 Jun 2021 - 22 Jun 2021	IHH	EMPLOYEES PROVIDENT FUND BOARD (EFF BOARD)[33F1]	-511	845,042	9.626
21 Jun 2021 - 21 Jun 2021	IHH	EMPLOYEES PROVIDENT FUND BOARD [SSH]	-1,102	845,553	9.631
8 Jun 2021 - 18 Jun 2021 7 Jun 2021 - 17 Jun 2021	IHH	EMPLOYEES PROVIDENT FUND BOARD [SSH] EMPLOYEES PROVIDENT FUND BOARD [SSH]	-3,400 -353	846,655 850,055	9.644
6 Jun 2021 - 16 Jun 2021	IHH	EMPLOYEES PROVIDENT FUND BOARD [SSH]	-4,697	850,408	9.687
24 Jun 2021 - 24 Jun 2021 17 Jun 2021 - 17 Jun 2021	IJM	KUMPULAN WANG PERSARAAN (DIPERBADANKAN) [SSH] URUSHARTA JAMAAH SDN BHD [SSH]	270 284	333,422 221,644	9.233 6.136
8 Jun 2021 - 18 Jun 2021	IJM	KUMPULAN WANG PERSARAAN (DIPERBADANKAN) [SSH]	-300	333,152	9.223
8 Jun 2021 - 18 Jun 2021	IJM IJM	TAN SRI DATO' TAN BOON SENG @ KRISHNAN [DIR/CEO]	200	7,915	0.219
6 Jun 2021 - 16 Jun 2021 6 Jun 2021 - 16 Jun 2021	IJM	EMPLOYEES PROVIDENT FUND BOARD [SSH] URUSHARTA JAMAAH SDN BHD [SSH]	-1,708	599,631 221,360	6.128
4 Jun 2021 - 14 Jun 2021	IJM	URUSHARTA JAMAAH SDN BHD [SSH]	-127	223,067	6.176
24 Jun 2021 - 24 Jun 2021 24 Jun 2021 - 24 Jun 2021	IMPIANA	DATO' SERI ISMAIL @ FAROUK BIN ABDULLAH [DIR/CEO] DATO' SERI ISMAIL @ FAROUK BIN ABDULLAH [SSH]	50,183	609,211	50.091
24 Jun 2021 - 24 Jun 2021	INARI	KUMPULAN WANG PERSARAAN (DIPERBADANKAN) [SSH]	1,246	338,904	10.127
22 Jun 2021 - 22 Jun 2021 23 Jun 2021 - 23 Jun 2021	INARI	EMPLOYEES PROVIDENT FUND BOARD [SSH] KUMPULAN WANG PERSARAAN (DIPERBADANKAN) [SSH]	-2,071 690	285,279 337,658	8.525 10.09
21 Jun 2021 - 21 Jun 2021	INARI	EMPLOYEES PROVIDENT FUND BOARD [SSH]	-2,828	287,351	8.587
8 Jun 2021 - 18 Jun 2021 17 Jun 2021 - 17 Jun 2021	INARI	EMPLOYEES PROVIDENT FUND BOARD [SSH] EMPLOYEES PROVIDENT FUND BOARD [SSH]	-2,279 -1,375	290,179 292,458	8.671 8.741
8 Jun 2021 - 18 Jun 2021	INARI	KUMPULAN WANG PERSARAAN (DIPERBADANKAN) [SSH]	-985	336,968	10.071
16 Jun 2021 - 16 Jun 2021 21 Jun 2021 - 22 Jun 2021	INARI	EMPLOYEES PROVIDENT FUND BOARD [SSH] MR WONG KICHIN [SSH]	-1,892 -2,000	293,833 8,050	8.782 7.935
21 Jun 2021 - 22 Jun 2021	IPMUDA	MENTARI MAKSIMA SDN BHD [SSH]	-2,000	8,050	7.935
21 Jun 2021 - 21 Jun 2021	IPMUDA	ENCIK JEEFRI BIN MUHAMAD YUSUP [DIR/CEO]	200	3,200	3.154
7 Jun 2021 - 17 Jun 2021 7 Jun 2021 - 17 Jun 2021	IPMUDA IPMUDA	MENTARI MAKSIMA SDN BHD [SSH] MR WONG KICHIN [SSH]	-700 -700	10,050	9.906
14 Jun 2021 - 16 Jun 2021	IPMUDA	MR WONG KICHIN [SSH]	-1,300	10,750	10.596
18 Jun 2021 - 18 Jun 2021 18 Jun 2021 - 18 Jun 2021	IRIS	DR POH SOON SIM [SSH] DR POH SOON SIM [DIR/CEO]	1,000	387,590 387,590	12.779 12.779
23 Jun 2021 - 23 Jun 2021	ITRONIC	BLUEMOUNT INVESTMENT FUND SPC [SSH]	50,000	50,000	16.665
24 Jun 2021 - 24 Jun 2021 24 Jun 2021 - 24 Jun 2021	JCY JCY	DATO' TAN SHIH LENG [DIR/CEO] DATO' TAN SHIH LENG [DIR/CEO]	500	4,733 4,233	0.224
22 Jun 2021 - 24 Jun 2021	КАВ	KINGTON TONG KUM LOONG [SSH]	319	163,021	9.636
17 Jun 2021 - 17 Jun 2021 16 Jun 2021 - 16 Jun 2021	KERJAYA	EMPLOYEES PROVIDENT FUND BOARD [SSH] EMPLOYEES PROVIDENT FUND BOARD [SSH]	123 66	84,822 84,699	6.855
23 Jun 2021 - 23 Jun 2021	KGB	STANDARD LIFE ABERDEEN PLC [SSH]	-325	18,453	5.74
23 Jun 2021 - 23 Jun 2021	KGB	ABERDEEN ASSET MANAGEMENT PLC [SSH]	-325	18,453	5.74
23 Jun 2021 - 23 Jun 2021 22 Jun 2021 - 22 Jun 2021	KGB KGB	ABERDEEN STANDARD INVESTMENTS (MALAYSIA) SDN. BHD. [SSH] ABERDEEN ASSET MANAGEMENT PLC [SSH]	-311	17,607	5.476
22 Jun 2021 - 22 Jun 2021	KGB	STANDARD LIFE ABERDEEN PLC [SSH]	-240	18,777	5.84
22 Jun 2021 - 22 Jun 2021 21 Jun 2021 - 21 Jun 2021	KGB	ABERDEEN STANDARD INVESTMENTS (MALAYSIA) SDN. BHD. [SSH] STANDARD LIFE ABERDEEN PLC [SSH]	-227	17,918 19,018	5.573
21 Jun 2021 - 21 Jun 2021	KGB	ABERDEEN ASSET MANAGEMENT PLC [SSH]	-324	19,018	5.915
21 Jun 2021 - 21 Jun 2021 22 Jun 2021 - 22 Jun 2021	KLCC	ABERDEEN STANDARD INVESTMENTS (MALAYSIA) SDN. BHD. [SSH] EMPLOYEES PROVIDENT FUND BOARD [SSH]	-303	18,144 176,520	9.778
22 Jun 2021 - 22 Jun 2021	KLCC	EMPLOYEES PROVIDENT FUND BOARD [SSH]	1	176,520	9.778
21 Jun 2021 - 21 Jun 2021 21 Jun 2021 - 21 Jun 2021	KLCC	EMPLOYEES PROVIDENT FUND BOARD [SSH] EMPLOYEES PROVIDENT FUND BOARD [SSH]	3	176,519 176,519	9.778 9.778
7 Jun 2021 - 17 Jun 2021	KLCC	EMPLOYEES PROVIDENT FUND BOARD [SSH]	36	176,516	9.777
7 Jun 2021 - 17 Jun 2021 6 Jun 2021 - 16 Jun 2021	KLCC	EMPLOYEES PROVIDENT FUND BOARD [SSH] EMPLOYEES PROVIDENT FUND BOARD [SSH]	36	176,516 176,480	9.777
6 Jun 2021 - 16 Jun 2021 6 Jun 2021 - 16 Jun 2021	KLCC	EMPLOYEES PROVIDENT FUND BOARD [SSH] EMPLOYEES PROVIDENT FUND BOARD [SSH]	4	176,480	9.776
21 Jun 2021 - 21 Jun 2021	KLK	EMPLOYEES PROVIDENT FUND BOARD [SSH]	595 197	164,180 163,585	15.222
8 Jun 2021 - 18 Jun 2021 6 Jun 2021 - 18 Jun 2021	KLK	EMPLOYEES PROVIDENT FUND BOARD [SSH] MADAM GAN SIEW LIAT [SSH]	10,000	328,520	9.98
6 Jun 2021 - 18 Jun 2021	KNM	MADAM GAN SIEW LIAT [DIR/CEO]	10,000	328,520	9.98
6 Jun 2021 - 17 Jun 2021 8 Jun 2021 - 18 Jun 2021	KNM	IR LEE SWEE ENG [SSH] EMPLOYEES PROVIDENT FUND BOARD [SSH]	-130	279,476 224,406	8.422 8.795
6 Jun 2021 - 17 Jun 2021	KOSSAN	EMPLOYEES PROVIDENT FUND BOARD [SSH]	-1,460	224,536	8.8
7 Jun 2021 - 17 Jun 2021 6 Jun 2021 - 16 Jun 2021	KPJ KPJ	EMPLOYEES PROVIDENT FUND BOARD [SSH] EMPLOYEES PROVIDENT FUND BOARD [SSH]	340 154	613,779 613,439	
22 Jun 2021 - 22 Jun 2021	KPOWER	ENCIK MUSTAKIM BIN MAT NUN [DIR/CEO]	-12,851	2,482	1.647
22 Jun 2021 - 22 Jun 2021	KPOWER KPOWER	CIK SARAH AZREEN BINTI ABDUL SAMAT [DIR/CEO]	-12,851 -1.227	1,227	0.814
21 Jun 2021 - 21 Jun 2021 21 Jun 2021 - 21 Jun 2021	KPOWER KPOWER	ENCIK MUSTAKIM BIN MAT NUN [DIR/CEO] CIK SARAH AZREEN BINTI ABDUL SAMAT [DIR/CEO]	-1,227 -1,227	15,333 14,077	9.337
8 Jun 2021 - 18 Jun 2021	KPOWER	DATO' DR IR. TS. MOHD ABDUL KARIM BIN ABDULLAH [DIR/CEO]	-3,333	407.517	0.5
1 Jun 2021 - 23 Jun 2021 11 Jun 2021 - 23 Jun 2021	KSENG	DATO' HO CHENG CHONG @ HO KIAN HOCK [SSH] DATO' HO CHENG CHONG @ HO KIAN HOCK [DIR/CEO]	263 263	127,615 127,615	35.517 35.517
21 Jun 2021 - 23 Jun 2021	KSENG	MR HO KIM SWEE @ HO KIAN GUAN [SSH]	263	127,111	35.377
21 Jun 2021 - 23 Jun 2021 21 Jun 2021 - 23 Jun 2021	KSENG	MR HO KIM SWEE @ HO KIAN GUAN [DIR/CEO] HO YEOW KOON & SONS PTE LTD [SSH]	263 263	127,111 79,903	35.377 22.239
21 Jun 2021 - 23 Jun 2021 18 Jun 2021 - 18 Jun 2021	KSENG	DATO' HO CHENG CHONG @ HO KIAN HOCK [SSH]	40	127,352	35.444
18 Jun 2021 - 18 Jun 2021	KSENG	DATO' HO CHENG CHONG @ HO KIAN HOCK [DIR/CEO]	40	127,352	35.444
8 Jun 2021 - 18 Jun 2021 8 Jun 2021 - 18 Jun 2021	KSENG	MR HO KIM SWEE @ HO KIAN GUAN [SSH] MR HO KIM SWEE @ HO KIAN GUAN [DIR/CEO]	40	126,848 126,848	35.304 35.304
8 Jun 2021 - 18 Jun 2021	KSENG	HO YEOW KOON & SONS PTE LTD [SSH]	40	79,640	22.165
7 Jun 2021 - 22 Jun 2021	KSSC	TSEN KET SHUNG @ KON SHUNG [DIR/CEO]	-364	6	0.000
7 Jun 2021 - 17 Jun 2021 22 Jun 2021 - 22 Jun 2021	LAYHONG	DATO' YAP HOONG CHAI [DIR/CEO] EXEMPT AN FOR KENANGA INVESTORS BERHAD [SSH]	-1,397 40,000	50,000	0.002 11.587
21 Jun 2021 - 21 Jun 2021	LYC	TEE CHEE CHIANG [SSH]		23,262	5.391
21 Jun 2021 - 21 Jun 2021 21 Jun 2021 - 21 Jun 2021	LYC	LIM YIN CHOW [SSH] LYC CAPITAL SDN BHD [SSH]		66,338 55,432	15.373 12.846
1 Jun 2021 - 21 Jun 2021 1 Jun 2021 - 21 Jun 2021	LYC	GUNUNG RESOURCES SDN BHD [SSH]		22,005	5.099
21 Jun 2021 - 21 Jun 2021	LYC	G CAPITAL BERHAD (FORMERLY KNOWN AS GUNUNG CAPITAL BERHAD) [SSH]	22,005	22,005	5.099
21 Jun 2021 - 21 Jun 2021	LYC	G CAPITAL BERHAD (FORMERLY KNOWN AS GUNUNG CAPITAL BERHAD) [SSH]	22,005	22,005	5.099

 21 Jun 2021 - 21 Jun 2021
 LYC
 G CAPITAL BERHAD (FORMERLY KNOWN AS GUNUNG CAPITAL BERHAD) [SSH]
 22,005
 22,005
 5.099



Notice Period is (20 Ju	ıne 2021 - 26 J	une 2021)			
Effective Change Date	Stock Name	Buyer/ Seller Name [Classification]	Bought / (Sold) ['000]	No. of Sha Trade	
24 Jun 2021 - 24 Jun 2021	МЗТЕСН	MR CHEW SHIN YONG MARK [DIR/CEO]	Total -30,982	Total 38,325	% Held 4.497
24 Jun 2021 - 24 Jun 2021 24 Jun 2021 - 24 Jun 2021	M3TECH	MR CHEW SHIN YONG MARK [DIR/CEO] MR CHEW SHIN YONG MARK [SSH]	-30,982	36,323	4.497
22 Jun 2021 - 22 Jun 2021 22 Jun 2021 - 22 Jun 2021	M3TECH M3TECH	MR CHEW SHIN YONG MARK [DIR/CEO] MR CHEW SHIN YONG MARK [SSH]	-20,000 -20,000	69,307 69,307	8.132 8.132
16 Jun 2021 - 16 Jun 2021	МЗТЕСН	MR CHEW SHIN YONG MARK [DIR/CEO]	80,982	89,307	10.479
16 Jun 2021 - 16 Jun 2021 21 Jun 2021 - 21 Jun 2021	M3TECH MATRIX	MR CHEW SHIN YONG MARK [SSH] EMPLOYEES PROVIDENT FUND BOARD [SSH]	80,982 -159	89,307 82,444	10.479 9.883
22 Jun 2021 - 22 Jun 2021	MAYBANK	EMPLOYEES PROVIDENT FUND BOARD [SSH]	2,647	1,618,401	14.179
18 Jun 2021 - 18 Jun 2021 18 Jun 2021 - 18 Jun 2021	MAYBANK MAYBANK	EMPLOYEES PROVIDENT FUND BOARD [SSH] AMANAHRAYA TRUSTEES BERHAD - AMANAH SAHAM BUMIPUTERA [SSH]	1,238 -2,000	1,615,754 3,967,156	14.156 34.757
17 Jun 2021 - 17 Jun 2021	MAYBANK	EMPLOYEES PROVIDENT FUND BOARD [SSH]	1,777	1,614,516	14.145
17 Jun 2021 - 17 Jun 2021 16 Jun 2021 - 16 Jun 2021	MAYBANK MAYBANK	AMANAHRAYA TRUSTEES BERHAD - AMANAH SAHAM BUMIPUTERA [SSH] EMPLOYEES PROVIDENT FUND BOARD [SSH]	-2,571 2,433	3,969,156 1,612,739	34.774 14.129
23 Jun 2021 - 23 Jun 2021	MBL	JINGSHI HOLDINGS (M) SDN BHD [SSH]	198	13,871	6.65
25 Jun 2021 - 25 Jun 2021 18 Jun 2021 - 18 Jun 2021	MEGASUN MEGASUN	MR WONG KIM PAU [SSH] DATO' SRI LIANG CHEE FONG [DIR/CEO]	6,750 3,600	57,070 3,600	10.587 15.158
18 Jun 2021 - 18 Jun 2021 21 Jun 2021 - 22 Jun 2021	MEGASUN MFLOUR	DATO' YOW MOOI SIN [DIR/CEO] TUN ARSHAD BIN AYUB [DIR/CEO]	2,400	2,400 12,946	10.105 11.796
21 Jun 2021 - 21 Jun 2021	MFLOUR	TUN ARSHAD BIN AYUB [DIR/CEO]	-2	3,402	2.49
18 Jun 2021 - 18 Jun 2021 18 Jun 2021 - 18 Jun 2021	MFLOUR MFLOUR	TUN ARSHAD BIN AYUB [DIR/CEO] TUN ARSHAD BIN AYUB [DIR/CEO]	-214	12,917 3,404	11.766 2.49
17 Jun 2021 - 17 Jun 2021	MGRC	PIXELVEST SDN BHD [SSH]	-100	6,019	5.079
22 Jun 2021 - 23 Jun 2021 22 Jun 2021 - 23 Jun 2021	MICROLN	OMESTI BERHAD [SSH] OMESTI HOLDINGS BERHAD [SSH]	152 152	129,382 129,382	53.621 53.621
24 Jun 2021 - 25 Jun 2021	MINETEC	MR CHOY SEN @ CHIN KIM SANG [DIR/CEO]	1,000	212,153	18.206
24 Jun 2021 - 25 Jun 2021 18 Jun 2021 - 18 Jun 2021	MINETEC	MR CHOY SEN @ CHIN KIM SANG [SSH] EMPLOYEES PROVIDENT FUND BOARD [SSH]	1,000 -65	212,153 500,273	18.206 11.21
17 Jun 2021 - 17 Jun 2021	MISC	EMPLOYEES PROVIDENT FUND BOARD [SSH]	207	500,338	11.21
16 Jun 2021 - 16 Jun 2021 21 Jun 2021 - 21 Jun 2021	MISC MMAG	EMPLOYEES PROVIDENT FUND BOARD [SSH] DATO' TEOH HAI HIN [SSH]	-69 -99,000	500,131	11.2
21 Jun 2021 - 21 Jun 2021	MMAG	HONG SENG FRONTIER SDN. BHD. (FORMERLY KNOWN AS "HS FRONTIER SDN. BHD.") [SSH]	-99,000		
18 Jun 2021 - 18 Jun 2021	MMAG	HONG SENG FRONTIER SDN. BHD. (FORMERLY KNOWN AS "HS FRONTIER SDN.	-45,000	155,000	13.641
18 Jun 2021 - 18 Jun 2021	MMAG	BHD.") [SSH] DATO' TEOH HAI HIN [SSH]	-45,000	155,000	13.641
23 Jun 2021 - 23 Jun 2021	MNRB	PERMODALAN NASIONAL BERHAD [SSH]	-12	94,191	12.028
23 Jun 2021 - 23 Jun 2021 22 Jun 2021 - 22 Jun 2021	MNRB	YAYASAN PELABURAN BUMIPUTRA [SSH] PERMODALAN NASIONAL BERHAD [SSH]	-12 -270	94,191	12.028 12.03
22 Jun 2021 - 22 Jun 2021	MNRB	YAYASAN PELABURAN BUMIPUTRA [SSH]	-270 -26	94,204 94,474	12.03
18 Jun 2021 - 18 Jun 2021 18 Jun 2021 - 18 Jun 2021	MNRB	PERMODALAN NASIONAL BERHAD [SSH] YAYASAN PELABURAN BUMIPUTRA [SSH]	-26	94,474	12.064
17 Jun 2021 - 17 Jun 2021 17 Jun 2021 - 17 Jun 2021	MNRB	PERMODALAN NASIONAL BERHAD [SSH] YAYASAN PELABURAN BUMIPUTRA [SSH]	-277 -277	94,500 94,500	12.068 12.068
22 Jun 2021 - 23 Jun 2021	MPAY	DATO' DR MOHD AMINUDDIN BIN MOHD ROUSE [DIR/CEO]	-2//	400	0.05
22 Jun 2021 - 22 Jun 2021	MPAY	DATO' MOHAMAD KAMARUDIN BIN HASSAN [DIR/CEO] MR CHEONG CHEE YUN [DIR/CEO]	300	300	0.038
21 Jun 2021 - 21 Jun 2021 16 Jun 2021 - 16 Jun 2021	MPAY	DATO' DR MOHD AMINUDDIN BIN MOHD ROUSE [DIR/CEO]	-100 200	400	0.052
21 Jun 2021 - 22 Jun 2021	MSNIAGA	SHAPADU CAPITAL SDN. BHD. [SSH]	34	14,236	23.57
17 Jun 2021 - 17 Jun 2021 21 Jun 2021 - 21 Jun 2021	MSNIAGA MUDA	SHAPADU CAPITAL SDN. BHD. [SSH] DATUK WIRA LIM CHIUN CHEONG [DIR/CEO]	20	14,201 127,956	23.511 41.946
21 Jun 2021 - 21 Jun 2021	MUDA	DATUK WIRA LIM CHIUN CHEONG [SSH]	20	127,956	41.946
21 Jun 2021 - 21 Jun 2021 21 Jun 2021 - 21 Jun 2021	MUDA	TAN SRI LIM GUAN TEIK [DIR/CEO] PUAN SRI TEOW SOOK INN @ TEO AH KIANG [SSH]	20	127,956 127,956	41.946
21 Jun 2021 - 21 Jun 2021	MUDA	TAN SRI LIM GUAN TEIK [SSH]	20	127,956	41.946
21 Jun 2021 - 21 Jun 2021 21 Jun 2021 - 21 Jun 2021	MUDA	DATO' LIM SOON HUAT [SSH] DATIN KHOO SAW SIM [SSH]	20	69,057 65,300	22.638
21 Jun 2021 - 21 Jun 2021	MUDA MUDA	ASIA FILE CORPORATION BHD [SSH]	20	65,300	21.406
21 Jun 2021 - 21 Jun 2021 16 Jun 2021 - 16 Jun 2021	MUDA	PRESTIGE ELEGANCE (M) SDN BHD [SSH] DATO' LIM SOON HUAT [SSH]	25	65,300 69,037	21.406
16 Jun 2021 - 16 Jun 2021	MUDA	PRESTIGE ELEGANCE (M) SDN BHD [SSH]	25	65,280	21.4
16 Jun 2021 - 16 Jun 2021 16 Jun 2021 - 16 Jun 2021	MUDA	DATIN KHOO SAW SIM [SSH] ASIA FILE CORPORATION BHD [SSH]	25 25	65,280 65,280	21.4
22 Jun 2021 - 22 Jun 2021	MYEG	EMPLOYEES PROVIDENT FUND BOARD (SSH)	-2,727	282,004	7.828
17 Jun 2021 - 17 Jun 2021 24 Jun 2021 - 24 Jun 2021	MYEG N2N	EMPLOYEES PROVIDENT FUND BOARD [SSH] DATO' TAN BOON LENG [DIR/CEO]	100	2,828	7.897 0.507
22 Jun 2021 - 22 Jun 2021	NESTLE	EMPLOYEES PROVIDENT FUND BOARD (SSH)	62	21,274	9.072
21 Jun 2021 - 21 Jun 2021 18 Jun 2021 - 18 Jun 2021	NESTLE NESTLE	EMPLOYEES PROVIDENT FUND BOARD [SSH] EMPLOYEES PROVIDENT FUND BOARD [SSH]	200	21,212	9.046
22 Jun 2021 - 22 Jun 2021	ORIENT	EMPLOYEE PROVIDENT FUND BOARD (SSH)	-59 -42	58,943	9.501 9.511
21 Jun 2021 - 21 Jun 2021 14 Jun 2021 - 17 Jun 2021	ORIENT	EMPLOYEE PROVIDENT FUND BOARD [SSH] DATO SERI LIM SU TONG @ LIM CHEE TONG [DIR/CEO]	6	59,002 7,040	1.135
18 Jun 2021 - 18 Jun 2021 17 Jun 2021 - 17 Jun 2021	ORIENT	EMPLOYEE PROVIDENT FUND BOARD [SSH] EMPLOYEE PROVIDENT FUND BOARD [SSH]	-101 -100	59,043 59,144	9.518 9.534
17 Jun 2021 - 17 Jun 2021 16 Jun 2021 - 16 Jun 2021	ORIENT	EMPLOYEE PROVIDENT FUND BOARD [SSH] EMPLOYEE PROVIDENT FUND BOARD [SSH]	-28	59,144	9.534
16 Jun 2021 - 16 Jun 2021 22 Jun 2021 - 22 Jun 2021	PANAMY PBBANK	EMPLOYEES PROVIDENT FUND BOARD [SSH] EMPLOYEES PROVIDENT FUND BOARD [SSH]	-212 4,673	8,293 2,858,695	13.652 14.73
21 Jun 2021 - 21 Jun 2021	PBBANK	EMPLOYEES PROVIDENT FUND BOARD [SSH]	901	2,854,022	14.7
18 Jun 2021 - 18 Jun 2021 17 Jun 2021 - 17 Jun 2021	PBBANK PBBANK	EMPLOYEES PROVIDENT FUND BOARD [SSH] EMPLOYEES PROVIDENT FUND BOARD [SSH]	1,256 4,712	2,853,121 2,851,865	14.7
16 Jun 2021 - 16 Jun 2021	PBBANK	EMPLOYEES PROVIDENT FUND BOARD [SSH]	-620	2,847,153	14.67
23 Jun 2021 - 24 Jun 2021 21 Jun 2021 - 21 Jun 2021	PCCS PCCS	MR CHAN CHOW TEK [DIR/CEO] MR CHAN CHOW TEK [DIR/CEO]	530 420	8,006 7,476	3.745 3.498
17 Jun 2021 - 18 Jun 2021	PCCS	MR CHAN CHOW TEK [DIR/CEO]	1,600	7,056	3.301
23 Jun 2021 - 23 Jun 2021 22 Jun 2021 - 22 Jun 2021	PCHEM PCHEM	AMANAHRAYA TRUSTEES BERHAD - AMANAH SAHAM BUMIPUTERA ("ASB") [SSH] EMPLOYEES PROVIDENT FUND BOARD ("EPF BOARD") [SSH]	1,326 -109	485,911 633,902	6.074 7.924
22 Jun 2021 - 22 Jun 2021	PCHEM	AMANAHRAYA TRUSTEES BERHAD - AMANAH SAHAM BUMIPUTERA ("ASB") [SSH]	500	484,585	6.057
21 Jun 2021 - 21 Jun 2021 21 Jun 2021 - 21 Jun 2021	PCHEM PCHEM	EMPLOYEES PROVIDENT FUND BOARD ("EPF BOARD") [SSH] AMANAHRAYA TRUSTEES BERHAD - AMANAH SAHAM BUMIPUTERA ("ASB") [SSH]	2,080 923	634,012 484,085	7.925 6.051
18 Jun 2021 - 18 Jun 2021	PCHEM	EMPLOYEES PROVIDENT FUND BOARD ("EPF BOARD") [SSH]	1,176	631,932	7.899
17 Jun 2021 - 17 Jun 2021 17 Jun 2021 - 17 Jun 2021	PCHEM PCHEM	EMPLOYEES PROVIDENT FUND BOARD ("EPF BOARD") [SSH] AMANAHRAYA TRUSTEES BERHAD - AMANAH SAHAM BUMIPUTERA ("ASB") [SSH]	287 166	630,756 483,163	7.884 6.04
16 Jun 2021 - 16 Jun 2021	PCHEM	EMPLOYEES PROVIDENT FUND BOARD ("EPF BOARD") [SSH]	-2,818	630,470	7.881
22 Jun 2021 - 22 Jun 2021 21 Jun 2021 - 21 Jun 2021	PENTA PENTA	EMPLOYEES PROVIDENT FUND BOARD [SSH] EMPLOYEES PROVIDENT FUND BOARD [SSH]	-275 -963	36,973 37,247	5.19
18 Jun 2021 - 18 Jun 2021	PENTA	EMPLOYEES PROVIDENT FUND BOARD [SSH]	-98	38,210	5.364
17 Jun 2021 - 17 Jun 2021 16 Jun 2021 - 16 Jun 2021	PENTA PENTA	EMPLOYEES PROVIDENT FUND BOARD [SSH] EMPLOYEES PROVIDENT FUND BOARD [SSH]	-449 -472	38,308 38,758	5.378 5.441
22 Jun 2021 - 22 Jun 2021	PERSTIM	MITSUI & CO. LTD. [SSH]	-0.5	9,462	7.33
21 Jun 2021 - 21 Jun 2021 22 Jun 2021 - 22 Jun 2021	PERSTIM PERTAMA	MITSUI & CO. LTD. [SSH] MR PAN DING [SSH]	-2 -10,000	9,463 215,125	7.33 49.641
22 Jun 2021 - 22 Jun 2021	PERTAMA	GIFTED INVESTMENTS LIMITED [SSH]	-10,000	215,125	49.641
22 Jun 2021 - 22 Jun 2021 22 Jun 2021 - 22 Jun 2021	PERTAMA PERTAMA	MR PAN DING [DIR/CEO] SABRI BIN AB RAHMAN [DIR/CEO]	-10,000 10,000	215,125 130,860	49.641 30.196
	PERTAMA	SABRI BIN AB RAHMAN [SSH]	10,000	25,860	5.967
22 Jun 2021 - 22 Jun 2021	FERTAWA				
22 Jun 2021 - 22 Jun 2021	PETDAG	EMPLOYEES PROVIDENT FUND BOARD [SSH] EMPLOYEES PROVIDENT FUND BOARD ISSHI	53	109,049	10.977
		EMPLOYEES PROVIDENT FUND BOARD [SSH] EMPLOYEES PROVIDENT FUND BOARD [SSH] EMPLOYEES PROVIDENT FUND BOARD ("EPF BOARD") [SSH] EMPLOYEES PROVIDENT FUND BOARD ("EPF BOARD") [SSH]	53 11 100	109,049 108,996 254,584	10.977 10.971 12.866

Notice Period is (20 Ju	ıne 2021 - 26 J	une 2021)	Bought	No of Cho	una Aftau
Effective Change Date	Stock Name	Buyer/ Seller Name [Classification]	/ (Sold) ['000]	No. of Sha Trade	
16 Jun 2021 - 16 Jun 2021	PETGAS	EMPLOYEES PROVIDENT FUND BOARD ("EPF BOARD") [SSH]	Total 87	Total 254,046	% Held 12.839
23 Jun 2021 - 23 Jun 2021 23 Jun 2021 - 23 Jun 2021	POHKONG POHKONG	MR YEO SENG CHONG [SSH] MADAM LIM MEE HWA [SSH]	500	21,575 21,575	5.257 5.258
22 Jun 2021 - 22 Jun 2021	PPB	EMPLOYEES PROVIDENT FUND BOARD [SSH]	84	171,086	12.026
21 Jun 2021 - 21 Jun 2021 18 Jun 2021 - 18 Jun 2021	PPB PPB	EMPLOYEES PROVIDENT FUND BOARD [SSH] EMPLOYEES PROVIDENT FUND BOARD [SSH]	72 1,500	171,003 170,931	12.02
17 Jun 2021 - 17 Jun 2021	PPB	EMPLOYEES PROVIDENT FUND BOARD [SSH]	338	169,431	11.91
16 Jun 2021 - 16 Jun 2021 24 Jun 2021 - 24 Jun 2021	PPB PRESTAR	EMPLOYEES PROVIDENT FUND BOARD [SSH] DATO' TOH YEW PENG [DIR/CEO]	709 50	169,093 81,671	11.886 38.138
24 Jun 2021 - 24 Jun 2021 16 Jun 2021 - 16 Jun 2021	PRESTAR PRESTAR	DATO' TOH YEW PENG [SSH] ENCIK MD NAHAR BIN NOORDIN [DIR/CEO]	50 -20	81,491 830	38.054 0.388
21 Jun 2021 - 21 Jun 2021	PRG	DATO' LUA CHOON HANN [DIR/CEO]	-217	33,517	0.500
21 Jun 2021 - 21 Jun 2021 11 Jun 2021 - 11 Jun 2021	PRG PUC	DATO' LUA CHOON HANN [SSH] MR TAN PEE TEE [SSH]	-217 500	33,217 97,284	8.499
15 Jun 2021 - 23 Jun 2021	PUC	ENCIK WAN HAZREEK PUTRA HUSSAIN YUSUF [SSH]	-6,725	71,553	6.251
17 Jun 2021 - 17 Jun 2021 17 Jun 2021 - 17 Jun 2021	PWF PWF	DATIN LAW HOOI LEAN [DIR/CEO] DATO' SIAH GIM ENG [DIR/CEO]	664	2,197	5.02
17 Jun 2021 - 17 Jun 2021	PWF	DATO' SIAH GIM ENG [SSH]	664	2,197	5.02
17 Jun 2021 - 17 Jun 2021 17 Jun 2021 - 17 Jun 2021	PWF PWF	DATIN LAW HOOI LEAN [SSH] SL GOLD SDN. BHD. [SSH]	664	2,197	5.02
22 Jun 2021 - 24 Jun 2021 22 Jun 2021 - 24 Jun 2021	QL QL	CHIA SONG KUN [SSH] CHIA SONG KUN [DIR/CEO]	300 300	1,002,003	41.173 41.173
22 Jun 2021 - 24 Jun 2021	QL	MR CHIA SEONG POW [DIR/CEO]	300	294,246	12.09
22 Jun 2021 - 24 Jun 2021 22 Jun 2021 - 24 Jun 2021	QL QL	CHIA SEONG POW [SSH] CHIA SEONG FATT [DIR/CEO]	300	294,246 287,939	12.09 11.832
22 Jun 2021 - 24 Jun 2021	QL	CHIA SEONG FATT [SSH]	300	287,939	11.832
22 Jun 2021 - 22 Jun 2021 21 Jun 2021 - 21 Jun 2021	QL QL	EMPLOYEES PROVIDENT FUND BOARD [SSH] EMPLOYEES PROVIDENT FUND BOARD [SSH]	590 84	207,530	8.527 8.503
18 Jun 2021 - 18 Jun 2021	QL	EMPLOYEES PROVIDENT FUND BOARD [SSH]	-500	206,856	8.5
17 Jun 2021 - 17 Jun 2021 18 Jun 2021 - 21 Jun 2021	QL QL	EMPLOYEES PROVIDENT FUND BOARD [SSH] MR CHEAH JUW TECK [DIR/CEO]	-369 -181	207,356 6,530	8.52 0.268
18 Jun 2021 - 18 Jun 2021 18 Jun 2021 - 18 Jun 2021	QL QL	MR CHIA MAK HOOI [DIR/CEO] MR LOW TENG LUM [DIR/CEO]	3	4,578 132	0.188
16 Jun 2021 - 16 Jun 2021	QL	EMPLOYEES PROVIDENT FUND BOARD [SSH]	-80	207,724	8.535
22 Jun 2021 - 22 Jun 2021 21 Jun 2021 - 21 Jun 2021	RHBBANK	EMPLOYEES PROVIDENT FUND BOARD [SSH] EMPLOYEES PROVIDENT FUND BOARD [SSH]	1,083 554	1,647,857 1,646,774	41.093 41.066
18 Jun 2021 - 18 Jun 2021	RHBBANK	EMPLOYEES PROVIDENT FUND BOARD [SSH]	-119	1,646,220	41.052
17 Jun 2021 - 17 Jun 2021 16 Jun 2021 - 16 Jun 2021	RHBBANK RHBBANK	EMPLOYEES PROVIDENT FUND BOARD [SSH] EMPLOYEES PROVIDENT FUND BOARD [SSH]	528 -190	1,646,338 1,645,810	41.055
24 Jun 2021 - 24 Jun 2021	RL-WA	MR THIEN CHIET CHAI [DIR/CEO]	100	11,379	15.971
24 Jun 2021 - 24 Jun 2021 18 Jun 2021 - 18 Jun 2021	RL-WA	DATO' WAN HASSAN BIN MOHD JAMIL [DIR/CEO] MR THIEN CHIET CHAI [DIR/CEO]	100	10,564	14.827 15.83
18 Jun 2021 - 18 Jun 2021 23 Jun 2021 - 24 Jun 2021	RL-WA ROHAS	DATO' WAN HASSAN BIN MOHD JAMIL [DIR/CEO] TAN SRI NIK AWANG @ WAN AZMI BIN WAN HAMZAH [SSH]	100 343	10,464 209,549	14.686 44.334
23 Jun 2021 - 24 Jun 2021	ROHAS	PUAN SRI NIK ANIDA BINTI NIK MANSHOR [SSH]	343	209,549	44.334
21 Jun 2021 - 22 Jun 2021 22 Jun 2021 - 22 Jun 2021	RSAWIT SAMAIDEN	TIONG CHIONG ONG [DIR/CEO] MR FONG YENG FOON [DIR/CEO]	100 74,422	6,500 74,422	0.318 70.878
22 Jun 2021 - 22 Jun 2021	SAMAIDEN	IR CHOW PUI HEE [DIR/CEO]	74,422	74,422	70.878
22 Jun 2021 - 22 Jun 2021 22 Jun 2021 - 22 Jun 2021	SAMAIDEN SAMAIDEN	MR LIM POH SEONG [DIR/CEO] DATO' DR NADZRI BIN YAHAYA [DIR/CEO]	50	50	0.048
18 Jun 2021 - 18 Jun 2021	SAMCHEM	NG THIN POH [SSH]	124,714	249,428	45.851
18 Jun 2021 - 18 Jun 2021 18 Jun 2021 - 18 Jun 2021	SAMCHEM SAMCHEM	NG THIN POH [DIR/CEO] TAN TECK BENG [SSH]	124,714	249,428 27,467	45.851 5.049
18 Jun 2021 - 18 Jun 2021 18 Jun 2021 - 18 Jun 2021	SAMCHEM SAMCHEM	CHOOI CHOK KHOOI [DIR/CEO] NG AI RENE [DIR/CEO]	9,322 946	18,644 1,891	3.427 0.348
18 Jun 2021 - 18 Jun 2021	SAMCHEM	LOK KAI CHUN [DIR/CEO]	15	29	0.005
23 Jun 2021 - 23 Jun 2021 23 Jun 2021 - 23 Jun 2021	SANICHI	CITA REALITI SDN BHD [SSH] M N C WIRELESS BERHAD [SSH]	-13,000 -71,901	201,210 73,240	0.927 6.55
21 Jun 2021 - 22 Jun 2021	SANICHI	M N C WIRELESS BERHAD [SSH]	16,000	145,142	1.14
17 Jun 2021 - 18 Jun 2021 17 Jun 2021 - 17 Jun 2021	SANICHI	M N C WIRELESS BERHAD [SSH] FOCUS DYNAMICS CENTRE SDN. BHD. [SSH]	2,500 138,050	129,142	0.178 19.369
17 Jun 2021 - 17 Jun 2021	SAUDEE	FOCUS DYNAMICS GROUP BERHAD [SSH]	138,050	138,050	19.369
24 Jun 2021 - 24 Jun 2021 18 Jun 2021 - 18 Jun 2021	SCIB SCIB	DATU HAJI MOHIDIN BIN HAJI ISHAK [DIR/CEO] DATO DR IR. TS. MOHD ABDUL KARIM BIN ABDULLAH [DIR/CEO]	-7,677	455 36,252	0.093 14.786
18 Jun 2021 - 18 Jun 2021 22 Jun 2021 - 22 Jun 2021	SCIB SCICOM	DATU HAJI MOHIDIN BIN HAJI ISHAK [DIR/CEO] DATO' SRI LEO SURESH ARIYANAYAKAM [DIR/CEO]	10	120 90,886	0.049 25.569
22 Jun 2021 - 22 Jun 2021	SCICOM	DATO' SRI LEO SURESH ARIYANAYAKAM [SSH]	40	90,886	25.569
18 Jun 2021 - 22 Jun 2021 17 Jun 2021 - 17 Jun 2021	SCNWOLF SCOMNET	MR LIEW PENG CHUEN @ LIEW AH CHOY [DIR/CEO] MR SHIUE JONG-ZONE A.K.A. JAMES SHIUE [SSH]	-350 25,500	2,721 445,746	2.593 61.697
17 Jun 2021 - 17 Jun 2021	SCOMNET	MR SHIUE JYH-JEH @ JERRY [SSH]	25,500	445,746	61.697
17 Jun 2021 - 17 Jun 2021 17 Jun 2021 - 17 Jun 2021	SCOMNET	MR WU CHUNG-JUNG [DIR/CEO] MR WU CHUNG-JUNG [SSH]	25,500 25,500	445,746 445,746	61.697 61.697
17 Jun 2021 - 17 Jun 2021	SCOMNET	MR HSUEH CHIH-YU [DIR/CEO]	25,500	445,746	61.696
17 Jun 2021 - 17 Jun 2021 17 Jun 2021 - 17 Jun 2021	SCOMNET	MR HSUEH CHIH-YU [SSH] MADAM WU HUEI-CHUNG [DIR/CEO]	25,500 25,500	445,746 445,746	61.696 61.697
17 Jun 2021 - 17 Jun 2021 17 Jun 2021 - 17 Jun 2021	SCOMNET SCOMNET	MADAM WU HUEI-CHUNG [SSH] MR SHIUE JONG-ZONE A.K.A. JAMES SHIUE [DIR/CEO]	25,500 25,500	445,746 445,746	61.697 61.697
21 Jun 2021 - 23 Jun 2021	SEM	TAN SRI DATO' SERI VINCENT TAN CHEE YIOUN [SSH]	500	598,242	53.114
21 Jun 2021 - 23 Jun 2021 21 Jun 2021 - 23 Jun 2021	SEM SEM	HQZ CREDIT SDN. BHD. [SSH] INTAN UTILITIES SDN. BHD. [SSH]	500	153,463 153,463	13.625 13.625
21 Jun 2021 - 23 Jun 2021	SEM	VISTA MERANTI SDN. BHD. [SSH]	500	153,463	13.625
18 Jun 2021 - 18 Jun 2021 18 Jun 2021 - 18 Jun 2021	SEM SEM	TAN SRI DATO' SERI VINCENT TAN CHEE YIOUN [SSH] HQZ CREDIT SDN. BHD. [SSH]	600	597,742 152,963	53.07 13.581
18 Jun 2021 - 18 Jun 2021	SEM	INTAN UTILITIES SDN. BHD. [SSH]	600	152,963	13.581
18 Jun 2021 - 18 Jun 2021 18 Jun 2021 - 18 Jun 2021	SEM SEM	VISTA MERANTI SDN. BHD. [SSH] BERJAYA CORPORATION BERHAD [SSH]	600	152,963 98,068	13.581 8.707
18 Jun 2021 - 18 Jun 2021 22 Jun 2021 - 22 Jun 2021	SEM SERBADK	BERJAYA GROUP BERHAD [SSH] EMPLOYEES PROVIDENT FUND BOARD [SSH]	-5,410 -34,659	84,158 283,120	7.472 7.632
21 Jun 2021 - 21 Jun 2021	SERBADK	EMPLOYEES PROVIDENT FUND BOARD [SSH]	-9,911	317,779	8.566
18 Jun 2021 - 18 Jun 2021 17 Jun 2021 - 17 Jun 2021	SERBADK SERBADK	EMPLOYEES PROVIDENT FUND BOARD [SSH] EMPLOYEES PROVIDENT FUND BOARD [SSH]	-20,599 -3,444	327,689 348,289	8.833 9.389
15 Jun 2021 - 15 Jun 2021	SERBADK	EMPLOYEES PROVIDENT FUND BOARD [SSH]	-15,061	351,733	9.482
21 Jun 2021 - 21 Jun 2021 22 Jun 2021 - 22 Jun 2021	SIME	EMPLOYEES PROVIDENT FUND BOARD [SSH] KUMPULAN WANG PERSARAAN (DIPERBADANKAN) [SSH]	-3,000 1,000	644,857 468,957	9.48 6.893
18 Jun 2021 - 18 Jun 2021	SIME	EMPLOYEES PROVIDENT FUND BOARD [SSH]	-1,000	647,857	9.524
18 Jun 2021 - 18 Jun 2021 17 Jun 2021 - 17 Jun 2021	SIME	AMANAHRAYA TRUSTEES BERHAD - AMANAH SAHAM BUMIPUTERA [SSH] AMANAHRAYA TRUSTEES BERHAD - AMANAH SAHAM BUMIPUTERA [SSH]	-126 -638	2,829,864 2,829,990	41.6 41.602
01 Jun 2021 - 18 Jun 2021 16 Jun 2021 - 16 Jun 2021	SIME	KUMPULAN WANG PERSARAAN (DIPERBADANKAN) [SSH] EMPLOYEES PROVIDENT FUND BOARD [SSH]	3,000 -75	467,957 638,156	6.879 9.383
22 Jun 2021 - 22 Jun 2021	SKPRES	EMPLOYEES PROVIDENT FUND BOARD [SSH]	817	88,157	5.643
22 Jun 2021 - 22 Jun 2021 18 Jun 2021 - 18 Jun 2021	SKPRES SKPRES	KUMPULAN WANG PERSARAAN (DIPERBADANKAN) [SSH] EMPLOYEES PROVIDENT FUND BOARD [SSH]	-890 756	154,385 87,340	9.882 5.59
21 Jun 2021 - 21 Jun 2021	SKPRES	KUMPULAN WANG PERSARAAN (DIPERBADANKAN) [SSH]	-348	155,275	9.939
18 Jun 2021 - 18 Jun 2021 16 Jun 2021 - 16 Jun 2021	SKPRES SKPRES	KUMPULAN WANG PERSARAAN (DIPERBADANKAN) [SSH] EMPLOYEES PROVIDENT FUND BOARD [SSH]	1,503 274	155,623 86,584	9.961 5.542
21 Jun 2021 - 23 Jun 2021	SLVEST-WA	MR CHIAU HAW CHOON [DIR/CEO]	-13,090	21,650	13.663
17 Jun 2021 - 17 Jun 2021 17 Jun 2021 - 17 Jun 2021	SNC	BIOTREND RESOURCES SDN BHD [SSH] NAZARI BIN ADZIM [SSH]	2,907	21,248	20.598
17 Jun 2021 - 17 Jun 2021	SNC	CHIN WAN LING (SSH)	2,907	21.248	20.597



22 Jun 2021 - 22 Jun 2021

Notice Period is (20 June 2021 - 26 June 2021)							
				No. of Shares After			
Effective Change Date	Stock Name	Name Buyer/ Seller Name [Classification] / (So [10]			ade ['000]		
471 0004 471 0004	aua	Forest Williams	Total	Total	% Held		
17 Jun 2021 - 17 Jun 2021 17 Jun 2021 - 17 Jun 2021	SNC	FONG HUI FONG [SSH] BIOTREND ESTATE SDN BHD [SSH]	2,907	21,248 16,206	20.597 15.71		
25 Jun 2021 - 25 Jun 2021	SNTORIA	DATO GAN KIM LEONG [SSH]	12	301,301	54.028		
25 Jun 2021 - 25 Jun 2021	SNTORIA	DATO GAN KIM LEONG [DIR/CEO]	12	301,301	54.028		
24 Jun 2021 - 24 Jun 2021	SNTORIA	DATO GAN KIM LEONG [DIR/CEO]	52	301,289	54.025		
24 Jun 2021 - 24 Jun 2021	SNTORIA	DATO GAN KIM LEONG [SSH]	52	301,289	54.025		
25 Jun 2021 - 25 Jun 2021	SOLUTN	DATO' DR MOHD NAZLEE BIN KAMAL [DIR/CEO]	500	2,193	0.507		
25 Jun 2021 - 25 Jun 2021	SOLUTN	ENCIK MOHD SHAHRIN BIN SAPARIN [DIR/CEO]	221	1,329	0.307		
17 Jun 2021 - 17 Jun 2021	SOLUTN	MR LIM YONG HEW [SSH]	1,055	87,237	20.473		
17 Jun 2021 - 17 Jun 2021 17 Jun 2021 - 17 Jun 2021	SOLUTN	MR LIM YONG HEW [DIR/CEO] MR LIM HAI GUAN [DIR/CEO]	1,055	87,237 13,221	20.473 3.103		
17 Jun 2021 - 17 Jun 2021	SOLUTN	MISS LIM CHIOU KIM [DIR/CEO]	1,001	9,912	2.326		
17 Jun 2021 - 17 Jun 2021	SOLUTN	DATUK DR SYED MUHAMAD BIN SYED ABDUL KADIR [DIR/CEO]	948	3,794	0.89		
25 Jun 2021 - 25 Jun 2021	SOLUTN-WA	DATO' DR MOHD NAZLEE BIN KAMAL [DIR/CEO]	-500	-,			
25 Jun 2021 - 25 Jun 2021	SOLUTN-WA	ENCIK MOHD SHAHRIN BIN SAPARIN [DIR/CEO]	-221				
17 Jun 2021 - 17 Jun 2021	SOLUTN-WA	MR LIM YONG HEW [DIR/CEO]	-1,055	140	0.919		
17 Jun 2021 - 17 Jun 2021	SOLUTN-WA	MR LIM HAI GUAN [DIR/CEO]	-1,001				
17 Jun 2021 - 17 Jun 2021	SOLUTN-WA	MISS LIM CHIOU KIM [DIR/CEO]	-1,001				
17 Jun 2021 - 17 Jun 2021	SOLUTN-WA	DATUK DR SYED MUHAMAD BIN SYED ABDUL KADIR [DIR/CEO]	-948				
21 Jun 2021 - 23 Jun 2021	SPRITZER	DATO' LIM A HENG @ LIM KOK CHEONG [DIR/CEO]	12	103,695	49.386		
21 Jun 2021 - 23 Jun 2021	SPRITZER	DATIN CHUA SHOK TIM @ CHUA SIOK HOON [SSH]	12	103,695	49.387		
21 Jun 2021 - 23 Jun 2021	SPRITZER	DATO' LIM A HENG @ LIM KOK CHEONG DPMP JSM JP [SSH]	12	103,695	49.386		
21 Jun 2021 - 23 Jun 2021	SPRITZER	DAPE LTD. [SSH]	12	92,114	43.87		
21 Jun 2021 - 23 Jun 2021	SPRITZER	MR YONG MING CHONG [SSH]	12	92,114	43.87		
21 Jun 2021 - 23 Jun 2021	SPRITZER	DYMON ASIA CAPITAL LTD. [SSH]	12	92,114	43.87		
21 Jun 2021 - 23 Jun 2021	SPRITZER	MR TAN KENG SOON [SSH]		92,114	43.87		
21 Jun 2021 - 23 Jun 2021 21 Jun 2021 - 23 Jun 2021	SPRITZER SPRITZER	YEE LEE ORGANIZATION BHD. [SSH] YOUNG WEI HOLDINGS SDN. BHD. [SSH]	12	87,539 87,539	41.691		
21 Jun 2021 - 23 Jun 2021 21 Jun 2021 - 23 Jun 2021	SPRITZER	YELETA HOLDINGS SDN. BHD. [SSH]	12	87,539	41.691		
21 Jun 2021 - 23 Jun 2021	SPRITZER	UNIYELEE SDN. BHD. [SSH]	12	87,539	41.691		
21 Jun 2021 - 23 Jun 2021	SPRITZER	UNIKAMPAR CREDIT AND LEASING SDN. BHD. [SSH]	12	87,539	41.691		
21 Jun 2021 - 23 Jun 2021	SPRITZER	LANGIT MAKMUR SDN. BHD. [SSH]	12	64,727	30.827		
21 Jun 2021 - 23 Jun 2021	SPRITZER	YEE LEE CORPORATION BHD. [SSH]	12	64,727	30.827		
21 Jun 2021 - 23 Jun 2021	SPRITZER	DYMON ASIA PRIVATE EQUITY (S.E. ASIA) II LTD [SSH]	12	64,727	30.827		
21 Jun 2021 - 23 Jun 2021	SPRITZER	DIAMOND GP HOLDINGS II LTD. [SSH]	12	64,727	30.827		
21 Jun 2021 - 23 Jun 2021	SPRITZER	LAYAR TENANG LTD. [SSH]	12	64,727	30.827		
17 Jun 2021 - 18 Jun 2021	SPRITZER	DATO' LIM A HENG @ LIM KOK CHEONG [DIR/CEO]	97	103,683	49.38		
17 Jun 2021 - 18 Jun 2021	SPRITZER	DATIN CHUA SHOK TIM @ CHUA SIOK HOON [SSH]	97	103,683	49.381		
17 Jun 2021 - 18 Jun 2021	SPRITZER	DATO' LIM A HENG @ LIM KOK CHEONG DPMP JSM JP [SSH]	97	103,683	49.38		
17 Jun 2021 - 18 Jun 2021	SPRITZER	DAPE LTD. [SSH]	97	92,102	43.865		
17 Jun 2021 - 18 Jun 2021	SPRITZER	MR YONG MING CHONG [SSH]	97	92,102	43.865		
17 Jun 2021 - 18 Jun 2021 17 Jun 2021 - 18 Jun 2021	SPRITZER SPRITZER	DYMON ASIA CAPITAL LTD. [SSH] MR TAN KENG SOON [SSH]	97	92,102	43.865 43.865		
17 Jun 2021 - 18 Jun 2021	SPRITZER	YEE LEE ORGANIZATION BHD. [SSH]	97	87,527	41.686		
17 Jun 2021 - 18 Jun 2021	SPRITZER	YOUNG WEI HOLDINGS SDN. BHD. [SSH]	97	87,527	41.686		
17 Jun 2021 - 18 Jun 2021	SPRITZER	YELETA HOLDINGS SDN. BHD. [SSH]	97	87,527	41.686		
17 Jun 2021 - 18 Jun 2021	SPRITZER	UNIYELEE SDN. BHD. [SSH]	97	87,527	41.686		
17 Jun 2021 - 18 Jun 2021	SPRITZER	UNIKAMPAR CREDIT AND LEASING SDN. BHD. [SSH]	97	87,527	41.686		
17 Jun 2021 - 18 Jun 2021	SPRITZER	YEE LEE CORPORATION BHD. [SSH]	97	64,715	30.821		
17 Jun 2021 - 18 Jun 2021	SPRITZER	DYMON ASIA PRIVATE EQUITY (S.E. ASIA) II LTD [SSH]	97	64,715	30.821		
17 Jun 2021 - 18 Jun 2021	SPRITZER	DIAMOND GP HOLDINGS II LTD. [SSH]	97	64,715	30.821		
17 Jun 2021 - 18 Jun 2021	SPRITZER	LAYAR TENANG LTD. [SSH]	97	64,715	30.821		
17 Jun 2021 - 18 Jun 2021	SPRITZER	LANGIT MAKMUR SDN. BHD. [SSH]	97	64,715	30.821		
24 Jun 2021 - 24 Jun 2021	SPSETIA	KUMPULAN WANG PERSARAAN (DIPERBADANKAN) [SSH]	173	417,934	10.302		
22 Jun 2021 - 22 Jun 2021	SPSETIA	EMPLOYEES PROVIDENT FUND BOARD [SSH]	-1,000	231,760	5.713		
21 Jun 2021 - 21 Jun 2021	SPSETIA	EMPLOYEES PROVIDENT FUND BOARD [SSH]	-756	232,760	5.738		
18 Jun 2021 - 18 Jun 2021 17 Jun 2021 - 17 Jun 2021	SPSETIA SPSETIA	EMPLOYEES PROVIDENT FUND BOARD [SSH] EMPLOYEES PROVIDENT FUND BOARD [SSH]	-116 415	233,515	5.756 5.759		
18 Jun 2021 - 18 Jun 2021	SPSETIA	KUMPULAN WANG PERSARAAN (DIPERBADANKAN) [SSH]	156	417,762	10.298		
16 Jun 2021 - 16 Jun 2021	SPSETIA	EMPLOYEES PROVIDENT FUND BOARD [SSH]	-152	233,217	5.749		
23 Jun 2021 - 24 Jun 2021	STRAITS	DATO' SRI HO KAM CHOY [DIR/CEO]	1,400	124,638	15.962		
23 Jun 2021 - 24 Jun 2021	STRAITS	DATO' SRI HO KAM CHOY [SSH]	1,400	124,638	15.962		
22 Jun 2021 - 22 Jun 2021	SUNWAY	EMPLOYEES PROVIDENT FUND BOARD [SSH]	-1,278	433,600	8.87		
21 Jun 2021 - 21 Jun 2021	SUNWAY	EMPLOYEES PROVIDENT FUND BOARD [SSH]	-2,678	434,878	8.9		
18 Jun 2021 - 18 Jun 2021	SUNWAY	EMPLOYEES PROVIDENT FUND BOARD [SSH]	-3,635	437,556	8.95		
17 Jun 2021 - 17 Jun 2021	SUNWAY	EMPLOYEES PROVIDENT FUND BOARD [SSH]	-1,164	441,190	9.02		
16 Jun 2021 - 16 Jun 2021	SUNWAY	EMPLOYEES PROVIDENT FUND BOARD [SSH]	-558	442,354	9.05		
17 Jun 2021 - 17 Jun 2021	TAANN	EMPLOYEES PROVIDENT FUND BOARD (SSH)	-165	31,145	7.071		
22 Jun 2021 - 22 Jun 2021	TAKAFUL	EMPLOYEES PROVIDENT FUND BOARD [SSH]	2	43,906	5.254		
21 Jun 2021 - 21 Jun 2021 18 Jun 2021 - 18 Jun 2021	TAKAFUL	EMPLOYEES PROVIDENT FUND BOARD [SSH] EMPLOYEES PROVIDENT FUND BOARD [SSH]	30 -78	43,904	5.254		
18 Jun 2021 - 18 Jun 2021 17 Jun 2021 - 17 Jun 2021	TAKAFUL	EMPLOYEES PROVIDENT FUND BOARD [SSH] EMPLOYEES PROVIDENT FUND BOARD [SSH]	-78	43,874	5.25		
16 Jun 2021 - 16 Jun 2021	TAKAFUL	EMPLOYEES PROVIDENT FUND BOARD [SSH] EMPLOYEES PROVIDENT FUND BOARD [SSH]	-404	44,068	5.274		
01 Aug 2019 - 30 Apr 2021	TASHIN	MR TOH YEW KEAT [SSH]	-170	125,184	35.87		
23 Jun 2021 - 23 Jun 2021	TCHONG	DATO'TAN HENG CHEW [DIR/CEO]	10	322,347	49.428		
23 Jun 2021 - 23 Jun 2021	TCHONG	DATO' (DR) KHOR SWEE WAH @ KOH BEE LENG [DIR/CEO]	10	322,347	49.427		
23 Jun 2021 - 23 Jun 2021	TCHONG	DATO' TAN HENG CHEW [SSH]	10	307,787	47.195		
22 Jun 2021 - 22 Jun 2021	TENAGA	EMPLOYEES PROVIDENT FUND BOARD [SSH]	-200	1,017,883	17.78		
21 Jun 2021 - 21 Jun 2021	TENAGA	EMPLOYEES PROVIDENT FUND BOARD [SSH]	-800	1,018,083	17.78		
18 Jun 2021 - 18 Jun 2021	TENAGA	EMPLOYEES PROVIDENT FUND BOARD [SSH]	-200	1,018,883	17.79		
17 Jun 2021 - 17 Jun 2021	TENAGA	EMPLOYEES PROVIDENT FUND BOARD [SSH]	-100	1,019,083	17.8		
16 Jun 2021 - 16 Jun 2021	TENAGA	EMPLOYEES PROVIDENT FUND BOARD [SSH]	-100	1,019,183	17.8		
23 Jun 2021 - 23 Jun 2021	TIGER	MR GOH CHING MUN [SSH]	-821	302,651	20.608		

	une 2021 - 26]		Bought	No. of Sha	res Afte
Effective Change Date	Stock Name	Buyer/ Seller Name [Classification]	/ (Sold) ['000]	Trade	['000]
18 Jun 2021 - 18 Jun 2021	TIGER	MR GOH CHING MUN [SSH]	-299	Total 303,547	% Hel
24 Jun 2021 - 24 Jun 2021	TIMECOM	KUMPULAN WANG PERSARAAN (DIPERBADANKAN) ("KWAP") [SSH]	-8	31,927	5.28
22 Jun 2021 - 22 Jun 2021	TIMECOM	EMPLOYEES PROVIDENT FUND BOARD [SSH]	-150	70,180	11.605
23 Jun 2021 - 23 Jun 2021	TIMECOM	KUMPULAN WANG PERSARAAN (DIPERBADANKAN) ("KWAP") [SSH]	-90	31,935	5.281
21 Jun 2021 - 21 Jun 2021	TIMECOM	EMPLOYEES PROVIDENT FUND BOARD [SSH]	-1,099	70,329	11.63
18 Jun 2021 - 18 Jun 2021	TIMECOM	EMPLOYEES PROVIDENT FUND BOARD [SSH]	-201	71,428	11.812
21 Jun 2021 - 21 Jun 2021	TIMECOM	KUMPULAN WANG PERSARAAN (DIPERBADANKAN) ("KWAP") [SSH]	-508	32,025	5.296
17 Jun 2021 - 17 Jun 2021 16 Jun 2021 - 16 Jun 2021	TIMECOM	EMPLOYEES PROVIDENT FUND BOARD [SSH] EMPLOYEES PROVIDENT FUND BOARD [SSH]	-15 175	71,629 71,644	11.845
22 Jun 2021 - 22 Jun 2021	TM	EMPLOYEE PROVIDENT FUND BOARD [33H] EMPLOYEE PROVIDENT FUND BOARD (EPF BOARD) [SSH]	470	660,124	17.493
23 Jun 2021 - 23 Jun 2021	TM	KUMPULAN WANG PERSARAAN (DIPERBADANKAN) [SSH]	-96	364,651	9.663
21 Jun 2021 - 21 Jun 2021	TM	EMPLOYEE PROVIDENT FUND BOARD (EPF BOARD) [SSH]	953	659,654	17.48
18 Jun 2021 - 18 Jun 2021	TM	EMPLOYEE PROVIDENT FUND BOARD (EPF BOARD) [SSH]	451	658,701	17.455
21 Jun 2021 - 21 Jun 2021	TM	KUMPULAN WANG PERSARAAN (DIPERBADANKAN) [SSH]	1,000	364,747	9.665
17 Jun 2021 - 17 Jun 2021	TM	EMPLOYEE PROVIDENT FUND BOARD (EPF BOARD) [SSH]	185	658,250	17.443
18 Jun 2021 - 18 Jun 2021	TM	KUMPULAN WANG PERSARAAN (DIPERBADANKAN) [SSH]	140	363,747	9.639
16 Jun 2021 - 16 Jun 2021	TM	EMPLOYEE PROVIDENT FUND BOARD (EPF BOARD) [SSH]	-280	658,065	17.438
21 Jun 2021 - 23 Jun 2021	TOMYPAK	MR LIM HUN SWEE [SSH]	491	89,775	20.841
22 Jun 2021 - 22 Jun 2021	TOPGLOV	EMPLOYEES PROVIDENT FUND BOARD [SSH]	6 176	507,560	6.341
22 Jun 2021 - 24 Jun 2021 22 Jun 2021 - 24 Jun 2021	TOPGLOV	PUAN SRI TONG SIEW BEE [DIR/CEO] TAN SRI DR LIM WEE CHAI [DIR/CEO]	6,176	2,834,224	35.408
22 Jun 2021 - 24 Jun 2021	TOPGLOV	PUAN SRI TONG SIEW BEE [SSH]	6,176	2,834,224	35.408
22 Jun 2021 - 24 Jun 2021	TOPGLOV	TAN SRI DR LIM WEE CHAI [SSH]	6,176	2,834,224	35.408
22 Jun 2021 - 24 Jun 2021	TOPGLOV	MR LIM HOOI SIN [DIR/CEO]	6,176	2,834,024	35.40
22 Jun 2021 - 24 Jun 2021	TOPGLOV	MR LIM HOOI SIN [SSH]	6,176	2,834,024	35.40
22 Jun 2021 - 24 Jun 2021	TOPGLOV	MR LIM JIN FENG [SSH]	6,176	2,734,163	34.15
21 Jun 2021 - 21 Jun 2021	TOPGLOV	EMPLOYEES PROVIDENT FUND BOARD [SSH]	614	507,160	6.336
18 Jun 2021 - 18 Jun 2021	TOPGLOV	EMPLOYEES PROVIDENT FUND BOARD [SSH]	20	506,546	6.328
17 Jun 2021 - 17 Jun 2021	TOPGLOV	EMPLOYEES PROVIDENT FUND BOARD [SSH]	1,195	506,526	6.328
16 Jun 2021 - 16 Jun 2021	TOPGLOV	EMPLOYEES PROVIDENT FUND BOARD [SSH]	2,171	505,332	6.313
18 Jun 2021 - 18 Jun 2021	TRIMODE	DATO' HEW HAN SENG [SSH]	-1,000	118,193	71.20
8 Jun 2021 - 18 Jun 2021	TRIMODE	DATO' HEW HAN SENG [DIR/CEO]	-1,000	118,193	71.20
22 Jun 2021 - 22 Jun 2021	TURIYA	MAA GROUP BERHAD [SSH]	132,151	132,151	57.78
22 Jun 2021 - 22 Jun 2021	TURIYA	MELEWAR EQUITIES (BVI) LTD [SSH]	132,151	132,151	57.78
22 Jun 2021 - 22 Jun 2021	TURIYA	YM TUNKU DATO' YAACOB KHYRA [DIR/CEO]	132,151	132,151	57.78
22 Jun 2021 - 22 Jun 2021	TURIYA	MELEWAR EQUITIES SDN BHD [SSH]	132,151	132,151	57.78
22 Jun 2021 - 22 Jun 2021	TURIYA	MELEWAR ACQUISITIONS LIMITED [SSH]	132,151	132,151	57.78
22 Jun 2021 - 22 Jun 2021 22 Jun 2021 - 22 Jun 2021	TURIYA	YM TUNKU DATO' YAACOB KHYRA [SSH]	132,151	132,151	57.78 57.78
22 Jun 2021 - 22 Jun 2021	TURIYA	KHYRA LEGACY BERHAD [SSH] EMPIRE HOLDINGS LIMITED [SSH]	132,151 -15,500	132,131	37.76
22 Jun 2021 - 22 Jun 2021	TURIYA	ITHMAAR BANK B.S.C. (CLOSED) [SSH]	-116,651		
23 Jun 2021 - 23 Jun 2021	UCHITEC	MR TAN BOON HOE [DIR/CEO]	100	480	0.106
23 Jun 2021 - 23 Jun 2021	UCHITEC	MR LIM TIAN HOW [DIR/CEO]	155	296	0.065
25 Jun 2021 - 25 Jun 2021	UCREST	THONG KOOI PIN [DIR/CEO]	-500	2,000	0.322
22 Jun 2021 - 22 Jun 2021	UMW	EMPLOYEES PROVIDENT FUND BOARD [SSH]	-60	153,937	13.176
23 Jun 2021 - 23 Jun 2021	UNISEM	MR JOHN CHIA SIN TET [SSH]	-90	202,959	
23 Jun 2021 - 23 Jun 2021	UNISEM	JOHN CHIA SIN TET [DIR/CEO]	-90	202,959	
18 Jun 2021 - 18 Jun 2021	UNISEM	MR JOHN CHIA SIN TET [SSH]	-216	203,049	
18 Jun 2021 - 18 Jun 2021	UNISEM	JOHN CHIA SIN TET [DIR/CEO]	-216	203,049	
22 Jun 2021 - 22 Jun 2021	UTDPLT	EMPLOYEES PROVIDENT FUND BOARD [SSH]	-264	54,923	13.241
22 Jun 2021 - 22 Jun 2021	UTDPLT	MR LOH HANG PAI @ LOW HENG FONG [DIR/CEO]	5	150	0.036
21 Jun 2021 - 21 Jun 2021	UTDPLT	EMPLOYEES PROVIDENT FUND BOARD [SSH]	-58	55,187	13.30
21 Jun 2021 - 22 Jun 2021	UTDPLT	MR R. NADARAJAN [DIR/CEO]	7	132	0.032
7 Jun 2021 - 17 Jun 2021	UTDPLT	EMPLOYEES PROVIDENT FUND BOARD [SSH]	-86	55,245	13.319
22 Jun 2021 - 22 Jun 2021	UWC	EMPLOYEES PROVIDENT FUND BOARD [SSH]	-469	56,067	5.094
21 Jun 2021 - 21 Jun 2021	UWC	EMPLOYEES PROVIDENT FUND BOARD [SSH]	-425	56,536	5.137
18 Jun 2021 - 18 Jun 2021 17 Jun 2021 - 17 Jun 2021	UWC	EMPLOYEES PROVIDENT FUND BOARD [SSH] EMPLOYEES PROVIDENT FUND BOARD [SSH]	-242 -84	56,961 57,203	5.175 5.197
16 Jun 2021 - 16 Jun 2021	UWC	EMPLOYEES PROVIDENT FUND BOARD [SSH] EMPLOYEES PROVIDENT FUND BOARD [SSH]	300	57,203	5.197
24 Jun 2021 - 24 Jun 2021	VS	DATUK GAN SEM YAM [DIR/CEO]	-9,198	29,387	3.857
24 Jun 2021 - 24 Jun 2021	VS	DATO' CHANG LIK SEAN [DIR/CEO]	100	600	0.016
23 Jun 2021 - 24 Jun 2021	VS	DATUK BEH KIM LING [DIR/CEO]	200	547,612	14.37
3 Jun 2021 - 24 Jun 2021	VS	DATUK BEH KIM LING [SSH]	200	547,612	14.37
22 Jun 2021 - 22 Jun 2021	VS	KUMPULAN WANG PERSARAAN [SSH]	582	338,781	8.893
22 Jun 2021 - 22 Jun 2021	VS	DATO' CHANG LIK SEAN [DIR/CEO]	-100		
21 Jun 2021 - 21 Jun 2021	VS	KUMPULAN WANG PERSARAAN [SSH]	4,076	338,199	8.878
8 Jun 2021 - 18 Jun 2021	VS	KUMPULAN WANG PERSARAAN [SSH]	464	334,123	8.771
22 Jun 2021 - 22 Jun 2021	WARISAN	DATO' TAN HENG CHEW [DIR/CEO]	12	35,205	54.079
22 Jun 2021 - 22 Jun 2021	WARISAN	DATO' TAN HENG CHEW [SSH]	12	32,210	49.478
22 Jun 2021 - 22 Jun 2021	WATTA	DATO DR IR MOHD ABDUL KARIM BIN ABDULLAH [SSH]	-216		
17 Jun 2021 - 18 Jun 2021	WATTA	DATO DR IR MOHD ABDUL KARIM BIN ABDULLAH [SSH]	-210	4,308	5.099
22 Jun 2021 - 22 Jun 2021	WPRTS	EMPLOYEES PROVIDENT FUND BOARD [SSH]	259	213,750	6.268
21 Jun 2021 - 21 Jun 2021	WPRTS	EMPLOYEES PROVIDENT FUND BOARD [SSH]	276	213,491	6.261
8 Jun 2021 - 18 Jun 2021	WPRTS	EMPLOYEES PROVIDENT FUND BOARD [SSH]	754	213,216	6.253
7 Jun 2021 - 17 Jun 2021	WPRTS	EMPLOYEES PROVIDENT FUND BOARD [SSH]	115	212,461	6.231
22 Jun 2021 - 24 Jun 2021	YBS	MUSHARAKA TECH VENTURE SDN BHD [SSH]	-900	23,100	9.374
22 Jun 2021 - 22 Jun 2021	YINSON	EMPLOYEES PROVIDENT FUND BOARD [SSH]	361	171,277	16.07
	YINSON	KUMPULAN WANG PERSARAAN (DIPERBADANKAN) [SSH]	-488	96,983	9.103
-					16.04
23 Jun 2021 - 23 Jun 2021 21 Jun 2021 - 21 Jun 2021 18 Jun 2021 - 18 Jun 2021	YINSON	EMPLOYEES PROVIDENT FUND BOARD [SSH] EMPLOYEES PROVIDENT FUND BOARD [SSH]	293	170,916 170,623	16.04

KUMPULAN WANG PERSARAAN (DIPERBADANKAN) [SSH]

170,524

16.006

Disclaimer: The Information in Insider Activity is extracted from www.shareinvestor.com/fundamental/insider_trades. The information on this page is provided as a service to readers. It does not constitute financial advice and/or any investment recommendations. We assume no liability for damages resulting from or arising out of the use of such information. Whilst every effort is made to ensure accuracy, the information presented is not the official record of shareholder filings. Readers are advised to read the original filings on the Bursa Malaysia website at www.bursamalaysia.com

21 Jun 2021 - 21 Jun 2021









Affin Bank Berhad

On behalf of the Board of Directors of Affin Bank Berhad (AFFIN), Affin Hwang Investment Bank Berhad wishes to announce that Affin had on 30 June 2021 submitted an application to Bank Negara Malaysia to seek the approval of BNM and the Minister of Finance, Malaysia through Bank Negara Malaysia, for Affin to undertake the proposed AXA Affin Life Insurance Berhad disposal and proposed AXA Affin General Insurance Berhad disposal.





AirAsia Group Berhad

The Board of Directors of AirAsia Group Berhad (AIRASIA) wishes to announce that BigPay Capital Sdn. Bhd., a wholly owned subsidiary of Big Pay Pte. Ltd.,


being a subsidiary of AirAsia Group Berhad, had on 30 June 2021 submitted its application to Bank Negara Malaysia to be the lead applicant for one of the five digital banking licences to be issued by Bank Negara Malaysia together with a consortium of strategic partners which includes Malaysian Industrial Development Finance Berhad, Ikhlas Capital Master Fund Pte. Ltd. and a foreign conglomerate with fintech expertise.



Axiata Group Berhad

The Board of Directors of Axiata Group Berhad (AXIATA) wishes to announce that its subsidiary Axiata Digital Capital Sdn. Bhd. has not

extended any loans/advances to any party or received any loans/ advances from any party in the ordinary course of its business as a licensed moneylender and therefore, there are no outstanding loans/advances from 1 April 2021 up to the financial quarter ended 30 June 2021.





Freight Management **Holdings Berhad**

The Board of Directors of Freight Management Holdings Berhad (FREIGHT) wishes to inform that an Approval Letter

dated 1 June 2021 has been received from MIDA on the revision of conditions for tax incentive granted via Investment Tax Allowance under P.U (A) 113 Income Tax Exemption, Income Tax Act 1967 to carry out Integrated Logistics Services activities and E-Commerce Fulfillment Hub activities as an expansion project. Among the revised conditions stipulated in the Approval Letter is that the Company is required to make investments in capital expenditure related to Integrated Logistics Services activities, including E-Commerce Fulfillment Hub activities of at least RM245 million. The Company will proceed to finalise the plans for the development of Integrated Logistics Services activities and E-Commerce Fulfillment Hub activities in accordance with the conditions of the Approval Letter. The tax incentive is expected to contribute positively to the future earnings of the Group.



TAN CHONG MOTOR **HOLDINGS BERHAD** (12969-P)

Holdings Berhad

Tan Chong Motor

The Board of Directors of Tan Chong Motor Holdings Berhad (TCHONG) wishes to announce that both parties, TC Manufacturing (Labuan) Pte Ltd, an indirect wholly-owned subsidiary of Tan Chong Motor Holdings Berhad with PT. SMW Motor Indonesia, a company

established under the laws of Indonesia with its principal place of business at Kawasan Greenland International Industrial Centre are currently studying the potential and feasibility of business opportunities in introducing PT. SGMW's vehicle products to Malaysia and Thailand and are on-going per the Memorandum Of Understanding.



Upcoming IPO

13th Jul 2021 RAMSSOL GROUP BERHAD

(ACE MARKET)

15th Jul 2021 YENHER HOLDINGS BERHAD

(MAIN MARKET)

19th Jul 2021 CTOS DIGITAL BERHAD

(MAIN MARKET)

21st Jul 2021 HAILY GROUP BERHAD

(ACE MARKET)

30th Jul 2021 IGB COMMERCIAL REAL ESTATE

INVESTMENT TRUST (MAIN MARKET)

Disclaimer: The information in the Investor Relations page is extracted from individual companies' announcements in bursamalaysia.com. The information on this page is provided as a service to readers. We assume no liability for damages resulting from or arising out of the use of such information. Whilst every effort is made to ensure accuracy, the information presented has been simplified for your reading pleasure. Readers are advised to read the original and complete filings on the Bursa Malaysia website at https://www.bursamalaysia.com/market information/announcements/company announcement



Over 5 trading days



ShareInvestor WebPro (www.shareinvestor.com/my)

1. Price > Stock Prices

2. Select Market: NASDAQ / NYSE / IDX / SET / HKEX / SGX (One bourse at a time)

3. select Stocks Tab

4. select Ranking Top Gainers or Top Losers (Over 5 Trading Days)

5. Mouse over Column Layout > select Edit Customs > select Name > select Last Done Price > select 5 Days Change > select 52 Weeks High > select 52 Weeks Low > Mouse Over Column Layout > select Custom



NASDAQ (USD)

Top Gainers				
Name	Last Done	Change Over 5 Days	52 Weeks High	52 Weeks Low
INTELLIA THERAPEUTICS INC	171.650	+84.810	153.930	16.540
MICROSTRATEGY	650.860	+68.980	1,315.000	114.210
NVIDIA CORP	808.480	+40.260	803.950	370.660
BEAM THERAPEUTICS INC	133.600	+39.750	134.556	18.760
QAD INC	85.650	+36.790	86.900	27.370

Top Losers				
Name	Last Done	Change Over 5 Days	52 Weeks High	52 Weeks Low
BOOKING HOLDINGS INC	2,210.020	-71.640	2,516.000	1,589.000
NOVOCURE LTD	189.720	-33.970	232.760	55.400
MONGODB INC	357.930	-24.700	428.965	186.270
DAILY JOURNAL CO	337.160	-1.240	416.685	234.590
FIRST CITIZENS BANCSHARES INC NRTH	841.930	-14.190	901.170	310.270

NYSE (USD)

Top Gainers

Name	Last Done	Change Over 5 Days	52 Weeks High	52 Weeks Low
BERKSHIRE HATHAWAY INC	421,005.000	+1871.000	445,000.000	267,307.000
NVR INC	5,111.890	+293.440	5,308.475	3,158.880
BIO RAD LABORATORIES INC	657.500	+77.900	668.560	436.970
AUTOZONE INC	1,525.730	+46.460	1,542.300	1,085.850
MARKEL CORP	1,213.840	+39.860	1,268.960	881.000

Top Losers

Name	Last Done	Change Over 5 Days	52 Weeks High	52 Weeks Low
BOSTON BEER CO INC	966.480	-68.740	1,349.980	550.090
TRANSDIGM GROUP INC	658.980	-21.010	688.030	405.010
SHOPIFY INC	1,458.000	-20.990	1,552.230	839.400
DTE ENERGY CO	111.880	-19.390	145.430	104.200
ACUITY BRANDS INC	176.260	-16.850	194.590	87.120

IDX (Rupiah)

Top Gainers				
Name	Last Done	Change Over 5 Days	52 Weeks High	52 Weeks Low
GUDANG GARAM TBK.	44,200.000	+5925.000	55,000.000	32,750.000
INDOINTERNET TBK.	33,675.000	+4625.000	47,000.000	8,850.000
MEDIKALOKA HERMINA TBK.	5,875.000	+875.000	5,875.000	2,910.000
GAYA ABADI SEMPURNA TBK.	11,000.000	+725.000	12,300.000	4,390.000
KIMIA FARMA TBK.	3,370.000	+680.000	7,575.000	1,110.000

Top Losers				
Name	Last Done	Change Over 5 Days	52 Weeks High	52 Weeks Low
MULTIPOLAR TECHNOLOGY TBK.	3,980.000	-1370.000	5,750.000	530.000
UNITED TRACTORS TBK.	20,325.000	-975.000	28,475.000	16,900.000
BANK CENTRAL ASIA TBK.	30,125.000	-925.000	36,900.000	26,950.000
DJASA UBERSAKTI TBK.	3,100.000	-800.000	915.000	135.000
GRAHA LAYAR PRIMA TBK.	2,730.000	-550.000	4,840.000	2,900.000

SET (Thai Baht)

Top Gainers

Name	Last Done	Change Over 5 Days	52 Weeks High	52 Weeks Low
DELTA	560.000	+10.000	838.000	57.500
SCC	428.000	+8.000	474.000	320.000
RCL	56.000	+7.500	67.750	2.640
CBG	143.500	+6.000	152.500	102.500
METCO	237.000	+5.000	340.000	130.000

Top Losers

Name	Last Done	Change Over 5 Days	52 Weeks High	52 Weeks Low
OHTL	335.000	-9.000	420.000	308.000
СНОТІ	81.000	-6.000	97.750	59.000
SCCC	170.000	-6.000	188.500	115.000
BANPU	13.300	-2.200	16.500	5.150
GYT	235.000	-2.000	260.000	193.000

HKEX (HKD)

Top Gainers

Top Camers				
Name	Last Done	Change Over 5 Days	52 Weeks High	52 Weeks Low
HUAZHU-S	408.400	+365.780	408.400	30.200
ZAI LAB-SB	1,364.000	+107.000	1,509.000	602.000
BILIBILI-SW	956.000	+87.000	1,052.000	696.000
HUAZHU-S	41.650	+41.490	42.350	0.101
X TRMSCIUSA	981.000	+21.200	981.000	663.000

Top Losers				
Name	Last Done	Change Over 5 Days	52 Weeks High	52 Weeks Low
HUTCHMED	60.300	-54.700	85.800	51.200
ANGELALIGN	400.600	-22.400	490.000	370.200
YUM CHINA-S	506.500	-14.000	544.000	385.600
TRIP.COM-S	276.000	-10.600	326.000	274.000
REMEGEN-B	118.400	-7.600	149.800	60.600

SGX (SGD)

Top Gainers

•				
Name	Last Done	Change Over 5 Days	52 Weeks High	52 Weeks Low
VENTURE	19.230	+0.810	21.210	16.220
DBS	30.010	+0.510	30.600	19.450
KEPPEL CORP	5.410	+0.300	6.180	4.080
YONGMAO	1.100	+0.260	1.100	0.650
NANOFILM	5.500	+0.220	5.620	2.750

Top Losers

. op 2000.0				
Name	Last Done	Change Over 5 Days	52 Weeks High	52 Weeks Low
CITYDEV	7.190	-0.220	8.974	6.168
SRI TRANG GLOVES	1.750	-0.130	2.050	1.630
ALPHADX	0.320	-0.090	1.280	0.320
SIA ENGINEERING	2.130	-0.090	2.550	1.600
SATS	3.940	-0.080	4.590	2.640