

A Weekly e-Publication by SHAREINVESTOR.com

<text><text><text><image>

- 03 LEADERBOARD
- 05 SHARIAH HOT STOCKS
- 06 COMPANY SPOTLIGHT
- 09 SHARIAH MOMENTUM UP STOCKS
- 11 NON SHARIAH HOT STOCKS

- 13 UP TRENDING STOCKS
- 15 VALUE STOCKS
- 17 GROWTH STOCKS
- 18 DIVIDEND STOCKS
- 19 BROKERS' CALL
- 20 LONG COMPANIES

- 22 MARKET SENTIMENTS
- 26 REGIONAL MARKETS
- 27 INSIDER ACTIVITY
- **30** INVESTOR RELATIONS
- 34 CAREERS AT SHAREINVESTOR



Invest with Knowledge

MARKET DATA ANALYTICS & EDITORIAL

Market Data Analyst Nickson Aw nickson.aw@shareinvestor.com

MARKETING COMMUNICATIONS

Marcomm Manager Danny Ng danny.ng@shareinvestor.com Marcomm Executive Farah Azwani farah.azwani@shareinvestor.com

CREATIVE & DESIGN

Manager	- 1	Andric See
Asst. Manager	1	Ivy Yap
Web Developer	I	Nurul Atiqah
		Aiman Jasmin
		Izwan Rusli

IT APPS

Project Manager Sr. Software Engineer | Lian Kok Keong Software Engineer

FINANCE, ADMIN & HR

Manager

Chairman Group CEO Group COO

Group CFO

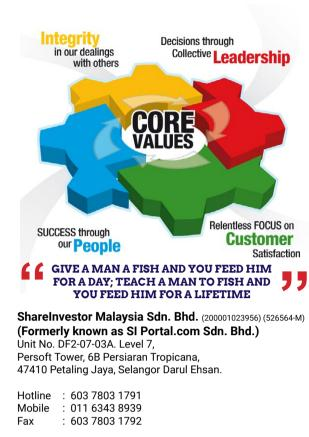
| Patrick Daniel Christopher Lee Lim Dau Hee

Teo Siew May

Amir Yusoff

| Shireen Goh

Mohd. Qasem



Website : www.ShareInvestor.com.my www.ShareInvestorHoldings.com www.Facebook.com/ShareInvestorMalaysia

ADVERTISEMENT ENOUIRY



MINORITY SHAREHOLDERS WATCH GROUP

Shareholder Activism and Protection of Minority Interest

Retail Investors Webinar

Join this webinar to hear from MSWG Corporate Monitoring team on the insights for IPO investing and shareholders activism



Lim Cian Yai

Date: 3rd October 2022 (Monday)

Time: 8.00 pm - 9.00 pm



Click to Registe

Ooi Beng Hooi

Things to look for in IPO investing Basic understanding of IPO ٠ What to look for in an IPO Prospectus Tips for investing in IPO ÷

Shareholders' rights & what it means to minority shareholders

- Know your rights and exercise it ٠
- Common minority shareholders protection mechanisms ٠
- Minority shareholders remedies (statutory derivative ٠ action, oppression remedy, just & equitable winding up)
- How to be an informed minority shareholder ٠

- Sn. Accounts Executive | Jessie Ho Accounts Assistant | Ng Jin Yng SHAREINVESTOR HOLDINGS
- Market Data & Media Coordinator Silas Emmanuel Joseph silas.joseph@shareinvestor.com

CORPORATE

Director

Elizabeth Tan

Online IR

Manager Letticia Wong

Manager

Sharon Lee

Account Manager

Heidee Ahmad

Coordinator

Watie Nordin

& EDITORIAL

Edward Stanislaus

edward@shareinvestor.com

SALES & MARKETING

elizabeth.tan@shareinvestor.com

letticia.wong@shareinvestor.com

sharon.lee@shareinvestor.com

MARKET DATA ANALYTICS

(marketdata.my@shareinvestor.com)

heidee.ahmad@shareinvestor.com

watie.nordin@shareinvestor.com

MARKET DATA ANALYTICS

Advertising & Sponsorship Sales

Managing Director (Malaysia) & Publisher

LEADERBOARD

3

www.shareinvestor.com - market data at your fingertips



ShareInvestor WebPro (www.shareinvestor.com/my) Prices > Stock Prices > Bursa > click Stocks tab

- mouse over Ranking > select Top Active > all Shariah stocks are denoted with an [S] > mouse over Column Layout > select Edit Customs > select Name > select Volume > select Last Done Price > Mouse Over Column Layout > select Custom
- mouse over Ranking > select Top Turnover > all Shariah stocks are denoted with an [S] > mouse over Column Layout > select Edit Customs > select Name > select Last Done Price > select Value > Mouse Over Column Layout > select Custom

Shariah Top Actives (as at Yesterday)

Name	Price (RM)	Volume
SAPNRG [S]	0.040	1,167,466
TOPGLOV [S]	0.630	984,845
VINVEST [S]	0.190	495,426
EIB [S]	0.315	472,929
SNS [S]	0.285	386,083
CNERGEN [S]	1.020	376,806
VELESTO [S]	0.125	333,494
BORNOIL [S]	0.025	328,893
LGMS [S]	1.280	245,154
SFPTECH [S]	1.820	238,295

Top Gainers (over 5 Trading days as at Yesterday)

Name	Price (RM)	Change (RM)
CYL	0.765	+0.345
SFPTECH	1.820	+0.330
CHINHIN	2.850	+0.300
HEXTECH	4.050	+0.250
PETGAS	16.720	+0.220
NSOP	3.690	+0.190
RAPID	13.840	+0.160
AYER	6.400	+0.150
BIPORT	5.240	+0.140
CFM	1.290	+0.140

Top Losers (over 5 Trading days as at Yesterday)

Name	Price (RM)	Change (RM)
PANAMY	23.880	-1.320
РРВ	15.880	-1.160
DLADY	31.100	-1.000
BKAWAN	21.460	-0.740
F&N	21.600	-0.720
PMETAL	4.020	-0.700
CARLSBG	22.420	-0.560
MPI	29.140	-0.460
HAPSENG	6.430	-0.430
HEIM	23.320	-0.380

- mouse over Ranking > select Top Gainers (Over 5 Trading Days) > mouse over Column Layout > select Edit Customs
 select Name > select Last Done Price > select 5 Days Change > select 5 Days % Change > Mouse Over Column Layout > select Custom
- mouse over Ranking > select Top Losers (Over 5 Trading Days)
- 5. mouse over Ranking > select Top % Gainers (Over 5 Trading Days)
- 6. mouse over Ranking > select Top % Losers (Over 5 Trading Days)

Name	Price (RM)	Value (RM)
PMETAL [S]	4.020	89,792,776
PCHEM [S]	8.500	71,919,859
TOPGLOV [S]	0.630	61,948,684
SFPTECH [S]	1.820	42,691,247
CNERGEN [S]	1.020	37,054,094
GAMUDA [S]	4.000	33,500,665
LGMS [S]	1.280	30,587,918
IHH [S]	6.000	24,964,298
HARTA [S]	1.500	23,817,223
HIBISCS [S]	0.930	21,156,583

Shariah Top Turnover (as at Yesterday)

Top % Gainers (over 5 Trading days as at Yesterday)

Name	Price (RM)	Change (%)
EATECH	0.085	+88.89
CYL	0.765	+82.14
ANZO	0.015	+50.00
BCMALL	0.020	+33.33
DOLMITE	0.020	+33.33
EDUSPEC	0.020	+33.33
JOE	0.020	+33.33
PASUKGB	0.020	+33.33
хох	0.020	+33.33
PRIVA	0.085	+30.77

Top % Losers (over 5 Trading days as at

Name	Price (RM)	Change (%)			
САР	0.005	-50.00			
РНВ	0.005	-50.00			
AT	0.010	-33.33			
MLAB	0.010	-33.33			
ICONIC	0.105	-30.00			
PRKCORP	0.250	-28.57			
BERTAM	0.055	-26.67			
СЅН	0.030	-25.00			
IMPIANA	0.015	-25.00			
MTRONIC	0.015	-25.00			

Disclaimer: The information on this page is provided as a service to readers. It does not constitute financial advice and/or any investment recommendations. Past performance is not indicative of future results. We assume no liability for damages resulting from or arising out of the use of such information. It would be best if you did your own research to make your personal investment decisions wisely or consult a licenced investment advisor.









FRIDAY SEPT 23, 2022 Invest 4

SHARIAH HOT STOCKS

Price & Volume Distribution Charts (as at Yesterday)

DEFINITION: Shariah compliant stocks with Technical Analysis showing 5-days & 10-days Moving Average Price below Yesterday's Close over past 3 days and with Volume Spike.

CHART GUIDE: Volume Distribution Chart is a statistical interpretation of the current sentiment on each stock in graphical format. The highest bar categorized as >150k is likely to be traded by institutions or super dealers, while the lowest bar categorized as <15k usually represents retail investors. "Buy Up" refers to more buyers snatching up the lots queued at selling price. "Sell Down" refers to sellers selling their shares to the buying queue

B. Conditions (Criteria Filters)

4. Is Shariah Compliant - select Yes

for type (3) days

financial year(s)

price for type (3) days

price for type (3) days

1. Moving Average Below Close - select (MA) type (5) below close price

2. Volume Spike - Volume type (1) greater than type (5) days average

3. Revenue ("000) - select (more than) type (1) for the past select (1)

5. Moving Average Below Close - select (MA) type (10) below close

7. Moving Average Below Close - select (EMA) type (5) below close

Last Done Price - select (more than) type (0.3)



A. Criteria > click Add Criteria

TA)>select BURSA>add criteria

 Technical Analysis Conditions tab select (i) Moving Average Below Close (ii) Volume Spike
 Fundamental Analysis Conditions tab >select (iii) Revenue

ShareInvestor WebPro > Screener > Market Screener (FA &

- Fundamental Analysis Conditions tab >select (iii) Revenue
 Prices & Other Conditions tab > select (iv) Is Shariah Compliant
 Technical Analysis Conditions tab select (v) Moving Average
- Below Close • Prices & Other Conditions tab > select (vi) Last Done Price
- Technical Analysis Conditions tab select (vii) Moving Average Below Close

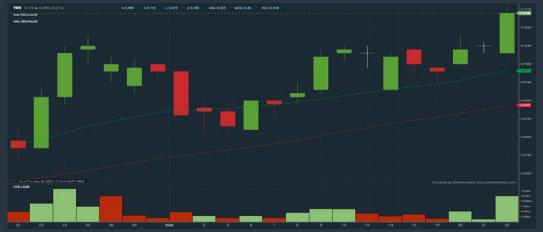
MESTRON HOLDINGS BERHAD (0207)



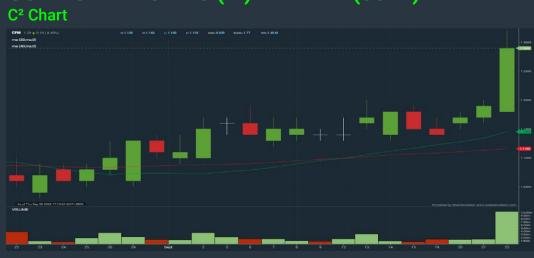
2-Sep-22 4:59PM MESTRON (0207.MY) Today SD 1 day ago > 150k BU Transaction Value 2 days ago 3 days ago SD $50 \sim 150k$ 4 days ago BU SD 15~50k BU Per SD < 15k BU 1000 2000 3000 0 Number of Lots (x100 Lots)

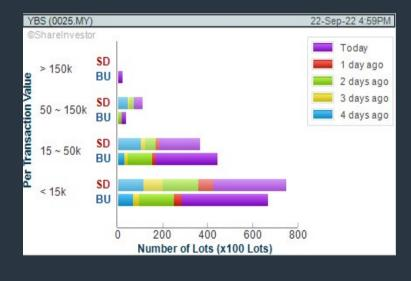
YBS INTERNATIONAL BERHAD (0025)

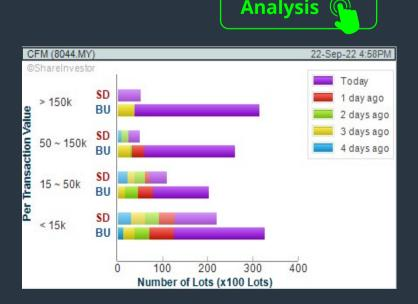
C² Chart



COMPUTER FORMS (M) BERHAD (8044)







w Yesterday's Close

Invest

TUTORIAL VIDEO

- > click Save Template > Create New Template type (Shariah Hot Stocks) > click Create
- > click Save Template as > select Shariah Hot Stocks > click Save
- > click Screen Now (may take a few minutes)
- > Sort By: Select (Vol) Select (Desc)
 > Mouse over stock name > Charts > click C² Charts or Volume Distribution

Analysis

Analysis

Disclaimer: The information on this page is provided as a service to readers. It does not constitute financial advice and/or any investment recommendations. Past performance is not indicative of future results. We assume no liability for damages resulting from or arising out of the use of such information. It would be best if you did your own research to make your personal investment decisions wisely or consult a licenced investment advisor.



5

COMPANY SPOTLIGHT

COMPANY BACKGROUND

Kim Loong Resources Berhad's principal activities are divided into two main areas: plantation operations and milling operations. The company is engaged in the cultivation of oil palm, processing of oil palm fresh fruit bunches and marketing of oil palm products, processing of oil palm fiber, biogas and power generation. The Company owns and operates three palm oil mills which are located within the vicinity of its plantations in Johor, Sabah and Sarawak. FRIDAY SEPT 23, 2022 **Inveșt** 6



KMLOONG KIM LOONG RE	ESOURCES BHD						Updated at 22 Sep 2022 1
Last (MYR): 1.680 🖶		Change: -0.010		High: 1.680		Remarks: s	
Last (WITR)	1.000	Change (%): -0.59		Low: 1.660		iicu	
Open		1.680		Yesterday's	Close	1.690	
Buy Price		1.670		Sell Price		1.690	
Buy Volume ('00)		188		Sell Volume		140	
Cumulative Volume ('00)		3.874		Cumulative \	/alue	647,761	
Dividend Pay Dividend is increase	out sing over the past 60 month	15.	٢	0	Cash Ratio Good cash ratio of at least 0.8 for 3	consecutive years	(
Current Ratio				s	Gross Profit Margin		Ċ
	ell-positioned to cover its si for 3 consecutive years	nort-term obligations with its current assets (ratio	\bigcirc	~	Low gross profit margin for 3 years	9	
Return on Eq	uity (ROE)		\odot				
	or 2 consecutive years						



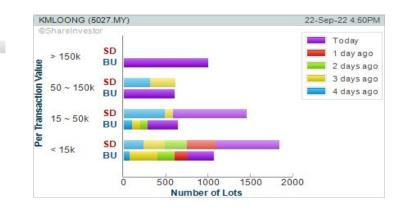
Key Statistics with Total Shareholder Returns

Total Shareholder Return

Period		Dividend Received	Capital Appreciation	Total Shareholder Return
	5 Days		-0.020	1
Short Term Return	10 Days	121	-0.040	
	20 Days		+0.010	1
	3 Months	0.050	+0.120	-
Medium Term Return	6 Months	0.050	-0.210	-
	1 Year	0.140	+0.235	
	2 Years	0.240	+0.369	
Long Term Return	3 Years	0.270	+0.608	
	5 Years	0.510	+0.492	
Annualised Return	Annualised	125	u	-







Disclaimer: The information on this page is provided as a service to readers. It does not constitute financial advice and/or any investment recommendations. Past performance is not indicative of future results. We assume no liability for damages resulting from or arising out of the use of such information. It would be best if you did your own research to make your personal investment decisions wisely or consult a licenced investment advisor.

-1.18 %

-2.33 %

+0.60 %

+10.90 %

-8.47 %

+25.95 %

+46.45 %

+84.34 %

+13.01 %

kenanga

Kenanga Futures Sdn Bhd (Kenanga Futures) is an award-winning Malaysia listed derivatives broker with over 20 years of expertise in the Malaysian listed derivatives industry. With the vast experience in providing services to top tier financial institutions and corporations across Asia, Europe and the United States of America, Kenanga Futures uses electronic and voice execution and clearing services for products listed on exchanges such as Bursa Malaysia Derivatives Berhad and CME Group. Kenanga Futures also has an extensive network of branches nationwide licensed to trade listed derivatives.

Kenanga Futures recently launched a nationwide campaign "Eight Eight Cashback Festival" to reward new and existing clients with a cashback reward of up to 28% for those who trade CME Group ("CME") micro products from now till 31 October 2022.


PITUN

Clients who trade into any of the seven CME Group products under this campaign, namely, Micro E-mini S&P 500 Index Futures, Micro E-mini Nasdaq-100 Index Futures, Micro E-mini Dow Jones Industrial Average Index Futures, Micro E-mini Russell 2000 Index Futures, Micro WTI Crude Oil Futures, Micro Silver Futures and E-micro Gold Futures will earn up to 28% cashback.

The CME Micro E-mini products provide clients access to the four leading U.S. stock indexes – S&P 500, Nasdaq 100, Dow Jones Industrial Average, and Russell 2000. These Micro e-mini contracts are only a tenth of the size of a standard contract. Hence, allowing clients to trade these smaller-size futures contracts enables them to manage their risks and portfolio appropriately as market conditions change.

Chief Executive Officer/Executive Director and Head of Listed Derivatives of Kenanga Futures Sdn Bhd, Azila Abdul Aziz said, "With accessibility to additional seven (7) products under the CME Group, we believe this campaign will help clients diversify their portfolios as they look to navigate risks in the uncertain market conditions. Clients value efficient and convenient solutions when it comes to trading and managing risks."





FRIDAY SEPT 23, 2022 Invest

8

Russell Beattie, Managing Director and Head of Asia Pacific, CME Group said, "Volatile and uncertain market conditions have created a heightened need for risk management globally, and we are committed to helping traders of all sizes manage portfolio risk. Our smaller-size contracts allow active traders to more nimbly execute their trading strategies and hedge their portfolio positions, using our liquid and time-tested markets, around the clock and around the world."

This Campaign is one of the many initiatives that Kenanga Futures has created to raise awareness and educate active investors about the opportunities available in the listed derivatives market. This is in line with our continuous commitment to further engage and educate new and existing clients and enabling them to adopt futures contracts as a tool to hedge and leverage their varied investment exposures.

Clients can access both U.S. and Malaysian listed derivatives on a single trading platform via the company's trademarked real-time customised online trading solution, KDF TradeActive™, available on both desktop and mobile devices, giving clients easy access to real-time market data and flexibility to trade on-the-go.

For more information on Kenanga Futures and the "Eight Eight Cashback Festival" campaign, please visit http://www.kenangafutures.com.my.





Terms and conditions apply.

 Kenanga Futures Sch Bhd
 199501024398 (353603-X)

 Level 6, Kenanga Tower, 237 Jalan Tun Razak, 50400 Kuala Lumpur, Malaysia.

 T: +603 2172 3860
 E: futures@kenanga.com.my

 W: www.kenangafutures.com.my

Disclaimer:

Listed derivatives products are based on highly leveraged margin trading. These contracts carry a very high degree of risk and trading such instruments may expose investors to substantial losses as well as gains. The price of the products offered may fluctuate higher or lower, and under circumstances an investor may sustain total loss of their investment. As investor should make an appraisal of the risks involved in investing these products and should consult their own legal, financial, tax, accounting and other professional advisors, to ensure that any decision made is suitable with regards to the investor's circumstances and financial positions. This document has been prepared solely for marketing purposes and for the use of the recipient.

SHARIAH MOMENTUM UP STOCKS

FRIDAY SEPT 23. 2022

Price & Volume Distribution Charts (as at Yesterday)

DEFINITION: Shariah compliant stocks with Technical Analysis showing Bullish Momentum and Price Uptrend. The share price closed at the highest price yesterday. The typical price was higher than the previous day's typical price.

CHART GUIDE: Volume Distribution Chart is a statistical interpretation of the current sentiment on each stock in graphical format. The highest bar categorized as >150k is likely to be traded by institutions or super dealers, while the lowest bar categorized as <15k usually represents retail investors. "Buy Up" refers to more buyers snatching up the lots queued at selling price. "Sell Down" refers to sellers selling their shares to the buying queue.



ShareInvestor WebPro > Screener > Market Screener (FA & TA)>select BURSA>add criteria A. Criteria

> click Add Criteria
• Fundamental Analysis Conditions tab >select (i) Revenue
• Technical Analysis Conditions tab select (ii) Average Volume
• Prices & Other Conditions tab > select (iii) Last Done Price

- Prices & Other Conditions tab > select (iii) List Bariah Compliant Technical Analysis Conditions tab select (iv) Is Shariah Compliant
- Technical Analysis Conditions tab select (vi) Moving Average Below Close
- Technical Analysis Conditions tab select (vii) CCI Overbought

B. Conditions (Criteria Filters)

- 1. Revenue (*000) select (more than) type (1) for the past select (1) financial year(s)
- Average Volume type (1) days average volume greater than type (10000) lots
- 3. Last Done Price select (more than) type (0.3)
- 4. Is Shariah Compliant select Yes 5. RSI Overbought – select RSI 1 above 99 for 1 days
- Moving Average Below Close select (MA) type (10) below close price for type (1) days
- 7. CCI Overbought select CCI (2) above (0) for (1) days
- > click Save Template > Create New Template type
 (Chariah Mamantum Lin Staal(a) > aliah Create
- (Shariah Momentum Up Stocks) > click Create > click Save Template as > select Shariah Momentum
- Up Stocks > click Save > click Screen Now (may take a few minutes)
- Sort By: Select (Vol) Select (Desc)
- or Volume Distribution

Analysis

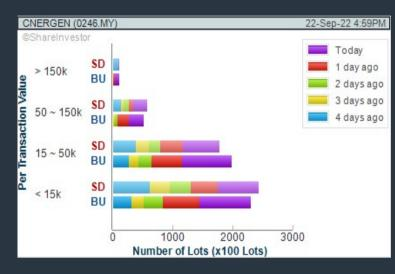
Analysis

Analysis

CNERGENZ BERHAD (0246)

C² Chart





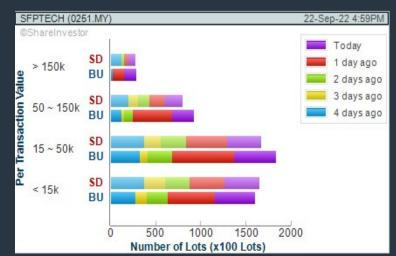
LGMS BERHAD (0249) C² Chart





SFP TECH HOLDINGS BERHAD (0251) C² Chart





Disclaimer: The information on this page is provided as a service to readers. It does not constitute financial advice and/or any investment recommendations. Past performance is not indicative of future results. We assume no liability for damages resulting from or arising out of the use of such information. It would be best if you did your own research to make your personal investment decisions wisely or consult a licenced investment advisor.

d at the highest price

Technical Analysis

9

Invest



Invest 10

22 August 2022 – 30 September 2022

ENJOY

when you Subscribe, Renew or Extend

Coupon Code MYMERDEKA22



Valid for 12 months subscriptions only

NON SHARIAH HOT STOCK

Price & Volume Distribution Charts (as at Yesterday)

Technical Analysis

Invest |11

DEFINITION: Stocks with Technical Analysis showing 5-days & 10-days Moving Average Price below Close over past 1 days and with Volume Spike

CHART GUIDE: Volume Distribution Chart is a statistical interpretation of the current sentiment on each stock in graphical format. The highest bar categorized as >150k is likely to be traded by institutions or super dealers, while the lowest bar categorized as <15k usually represents retail investors. "Buy Up" refers to more buyers snatching up the lots queued at selling price. "Sell Down" refers to sellers selling their shares to the buying queue.



select BURSA > add criteria A. Criteria

> click Add Criteria

 Technical Analysis Conditions tab select (i) Moving Average Below Close (ii) Volume Spike • Fundamental Analysis Conditions tab >select (iii) Revenue · Prices & Other Conditions tab > select (iv) Is Shariah Compliant Technical Analysis Conditions tab select (v) Moving Average Below Close • Prices & Other Conditions tab > select (vi) Last Done Price

ShareInvestor WebPro > Screener > Market Screener (FA & TA) >

 Technical Analysis Conditions tab select (vii) Moving Average Below Close

B. Conditions (Criteria Filters)

- . Moving Average Below Close select (MA) type (5) below close price for type (3) days 2. Volume Spike - Volume type (1) greater than type (5) days average
- 3. Revenue ("000) select (more than) type (1) for the past select (1) financial year(s)
- 4. Is Shariah Compliant select NO 5. Moving Average Below Close - select (MA) type (10) below close
- price for type (1) days 6. Last Done Price - select (more than) type (0.3)
 7. Moving Average Below Close - select (EMA) type (5) below close
- price for type (1) days

> click Save Template > Create New Template type (Non-Shariah Hot Stocks) > click Create

- click Save Template as > select Non-Shariah Hot Stocks > click Save
- Sort By: Select (Vol) Select (Desc)
- Mouse over stock name > Charts > click C² Charts tab or Volume Distribution

Analysis

ECONFRAME BERHAD (0227)

Charts

Stock: Burs

- M

Style: Cr

- Back

FAN (3689.MY)

Fundamental - Factshi

Last (MYR): 25.1;

Chart Type

Owner ship Comp

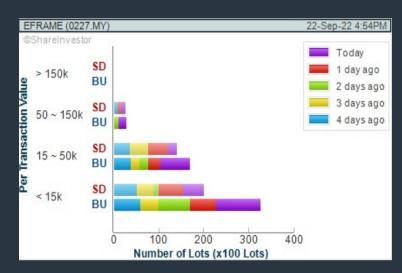
Prices

XOX [S]
 ASIAPA
 DNEX [S
 GOCEAN

SHAREINVESTOR.com Shareinvestor

6m YTD 1y 5y





Disclaimer: The information on this page is provided as a service to readers. It does not constitute financial advice and/or any investment recommendations. Past performance is not indicative of future



(i)) Tu

3. .

OneValley Passport supports Startups with

essential tools, services & a global network

ts ETF

Top Active

ck | Events C

STATION

(i) Tutor

10 Mobile

Stock Market Data At Your Fingertips


Powerful browser-based market analytics platform. Access from anywhere



Italian Masterpieces

Coupé De Luxe bed designed by GamFratesi Grant ottoman designed by Tristan Auer

poltronafrau.com



ш

Invest |12

FRIDAY SEPT 23



The Gardens Mall, Mid Valley City, Lot S-236 & 237 2nd flr Linkaran Syed Putra, Kuala Lumpur T. +603 2282 9088 | living@xtrafurniture.com | xtrafurniture.com fl XTRAfurniture | xtrafurnituremsia



UP TRENDING STOCKS

Invest |13

Price & Volume Distribution Charts (Over 5 trading days as at Yesterday)

DEFINITION: Stocks with Technical Analysis showing Bullish Momentum and Price Uptrend

CHART GUIDE: Volume Distribution Chart is a statistical interpretation of the current sentiment on each stock in graphical format. The highest bar categorized as >150k is likely to be traded by institutions or super dealers, while the lowest bar categorized as <15k usually represents retail investors. "Buy Up" refers to more buyers snatching up the lots queued at selling price. "Sell Down" refers to sellers selling their shares to the buying queue.



ShareInvestor WebPro > Screener > Market Screener (FA & TA) > select BURSA > add criteria A. Criteria > click Add Criteria

 Fundamental Analysis Conditions tab >select (i) Revenue Technical Analysis Conditions tab select (ii) Moving Average Below Close Technical Analysis Conditions tab select (iii) Average Volume • Prices & Other Conditions tab > select (iv) Last Done Price Technical Analysis Conditions tab select (v) Moving Average **Below Close**

Technical Analysis Conditions tab select (v) Moving Average **Bullish Crossover**

B. Conditions 1. Revenue - select (more than) type (1) for the past select (1) financial year(s) 2. Moving Average Below Close - select (MA) type (20) below close

- price for type (1) days 3. Average Volume - type (5) days average volume type (10000) lots
- 4. Last Done Price select (more than) type (0.3) 5. Moving Average Below Close - select (MA) type (10) below close price for type (1) days

6. Moving Average Bullish Crossover - select (MA) type (5) crossed above select (MA) type (10)

> click Save Template > Create New Template type (Non-Shariah Up-Trending Stocks) > click Create Click Save Template As > select Non-Shariah Up Trending

Technical Analysis

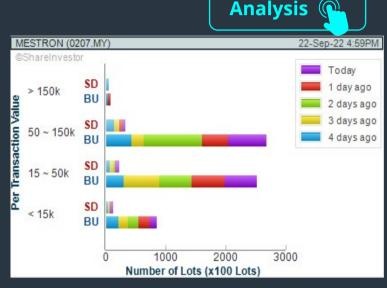
- > click Screen Now (may take a few minutes) Sort By: Select (Vol) Select (Desc)
- Mouse over stock name > Charts > click C² Charts tab or Volume Distribution

Analysis

Analysis

MESTRON HOLDINGS BERHAD (0207) C² Chart

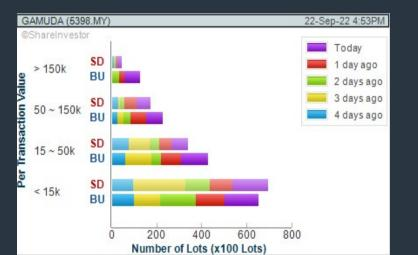




GAMUDA BERHAD (5398)

C² Chart





NESTCON BERHAD (0235)







Disclaimer: The information on this page is provided as a service to readers. It does not constitute financial advice and/or any investment recommendations. Past performance is not indicative of future

OFF

SHARE INVESTOR STATION

<text>

22 August 2022 – 30 September 2022

when you Subscribe, Renew or Extend

Coupon Code MYMERDEKA22

ENJOY



Valid for 12 months subscriptions only

VALUE STOCKS

Price & Total Shareholder Return (as at Yesterday)

DEFINITION: Share price of a company trading at a lower price as compared to its fundamentals (FA) such as financial performance and dividend, allowing it to be attractive to value investors.

CHART GUIDE: Total Shareholder Return (TSR) combines share price appreciation and dividend distributions paid to show the total return to the shareholder expressed as a percentage.



ShareInvestor WebPro > Screener > Market Screener (FA & TA) > select BURSA > add criteria A. Criteria

> click Add Criteria
• Fundamental Analysis Conditions tab (i) Price Earnings Ratio
• Fundamental Analysis Conditions tab >select (ii) CAGR of Net Earn-

Ings • Fundamental Analysis Conditions tab >select (iii) Net Debt To Equity • Fundamental Analysis Conditions tab >select (iv) Return On Equity (ROE)

B. Conditions

- 1. Price Earnings Ratio select (less than) type (15) times now 2. CAGR of Net Earnings select (more than) type (10) % for the
- past type (3) financial year(s)
- 3. Net Debt To Equity select (less than) type (1) for the past select (1) financial year(s)
- 4. Return On Equity (ROE) select (more than) type (10) % for the past select (1) financial year(s)

> click Save Template > Create New Template type
 (Value Stock) > click Create
 > click Save Template as > select Value Companies >

- click Save > click Screen Now (may take a few minutes)
- > Mouse over stock name > Factsheet > looking for

Total Shareholder Return > Mouse over stock name > Charts > click C2 Charts tab

Analysis

Analysis

THREE-A RESOURCES BERHAD (0012) C² Chart



AGESON BERHAD (7145)

C² Chart



ANCOM NYLEX BERHAD (4758)

C² Chart



Period		Dividend Received	Capital Appreciation	Total Shareholder Return	
	5 Days	-	-0.015		-1.60
Short Term Return	10 Days	-	-0.040	_	-4.30
	20 Days	-	+0.025		+2.8
Medium Term Return	3 Months	-	+0.035	_	+4.0
	6 Months		-0.045	_	-4.8
	1 Year	0.030	-0.043		-1.3
Long Term Return	2 Years	0 052	+0.096		+18.6
	3 Years	0.072	+0.076		+18.1
	5 Years	0.110	-0.221		-9.95
Annualised Return	Annualised		-	-	-2.0

AGES (7145.MY) Total Shareholder Return Capital Total Shareholder Return Period Dividend Appreciat 5 Days hort Term 0.045 -11.54 % 10 Days 20 Days -0.140 -28.87 % 3 Month +0 140 +68.29 % 6 Months -0.018 -4.96 % -0.744 -68.32 % 1 Year 2 Years -1.543 -81.73 % Long Te -1.616 -82.41 % 3 Years 5 Years 1.616 -82.41 % -29.36 % Retur

ANCOMNY (4758.MY) **Total Shareholder Return** Total Shareholder Return Dividend Period Capita 5 Days +0.105 +11.35 % 10 Days +0.080 +8.42 % 20 Days +0.095 +10.16 % +0.140 +15.73 % 3 Month -17.14 % 6 Months -0.213 1 Year +0.390 +60.94 % +0.777 +307.11 % 2 Years +0.885 +610.34 % 3 Years 5 Years +0.830 +415.00 % +38.79 % Annualised

Disclaimer: The information on this page is provided as a service to readers. It does not constitute financial advice and/or any investment recommendations. Past performance is not indicative of future results. We assume no liability for damages resulting from or arising out of the use of such information. It would be best if you did your own research to make your personal investment decisions wisely or consult a licenced investment advisor.



Fundamental Analysis

Stock Scanning

Technical Analysis

 (TA) Market Scanner
 Fundamental Analysis
 (FA) Market Scanner

Monitoring

→Portfolio
 →Stock Alerts
 →Price Spread
 Calculator

Market Data

Professional

Invest |16

FRIDAY SEPT 23, 2022

BURSASTATION

→Equities
→Derivatives

Charts

 →Intraday Charts
 →Interactive Charts
 →Historical Charts
 →Volume Distribution Charts Be The Intelligent Investor

Analyse.

Scan.

Chart.

Fundamentals

→Factsheets
 →Financials
 →Insider Trades



Price Movements

- →Streaming Prices
- →Time & Sales
- Trade Summary Matrix
- →Quote Movements
- →5 Levels Market Depth
- Historical Price Download

Brought to you as a collaborative effort by ShareInvestor and Bursa Malaysia, **BursaStation Professional** is designed with you, the user, in mind, as a user-friendly yet full of powerful features that will appeal to investors/traders who need instant access to fundamental, technical, and trading data, anytime, anywhere. **BursaStation Professional** is a state-of-the-art Stock Market Tracker with Charting Software that places in your hands the power to make better investment decisions.

CLICK HERE TO START YOUR 14-DAYS FREE TRIAL

<u>GROWTH STOCKS</u>

Price & Total Shareholder Return (as at Yesterday)

DEFINITION: Company revenue is growing and making good quality of earnings with positive Free Cash Flow.

CHART GUIDE: Total Shareholder Return (TSR) combines share price appreciation and distributions paid to show the total return to the shareholder expressed as a percentage.



ShareInvestor WebPro > Screener > Market Screener (FA & TA) > select BURSA > add criteria A.Criteria

- 1. Fundamental Analysis Conditions tab >select (i) Free Cash Flow, (ii) Revenue Growth, (iii) Gross Profit (Earnings) Margin, (iv) Quality of Earnings, (v) Total Shareholder Returns,
- > click Add Criteria 2. Fundamental Analysis Conditions tab >select (vi) Total Shareholder Returns > click Add Criteria
- **B.Conditions (Criteria Filters)**
- 1.Free Cash Flow select (more than) type (1) for the past select (1) financial year(s) 2.Revenue Growth - select (more than) type (1) for the past select (1)
- financial year(s) 3.Gross Profit (Earnings) Margin - select (more than) type (30) % for the past select (1) financial year(s)
- 4. Quality of Earnings select (more than) type (1) for the past select (1) financial year(s) 5.Total Shareholder Return - – select (more than) type (5) % for the
- past select (3) financial year(s) 6.Total Shareholder Return – select (more than) type (5) % for the
- past select (5) financial year(s)

Invest |17

Fundamental Analysis

- > click Save Template > Create New Template type (Growth Companies) > click Create > click Save Template as > select Growth Companies >
- click Save > click Screen Now (may take a few minutes)
- > Sort By: Select (Revenue Growth) Select (Desc) > Mouse over stock name > Factsheet > looking for **Total Shareholder Return**



DAGANG NEXCHANGE BERHAD (4456)



EDEN INC. BERHAD (7471)



INNOPRISE PLANTATIONS BERHAD (6262)



Period		Dividend Received	Capital Appreciation	Total Shareholder Return	
	5 Days	(m)	-0.030		-3.64 %
Short Term Return	10 Days		-0.030		-3.64 %
	20 Days		-0.050	1	-5.92 %
Medium Term	3 Months	141	+0.025		+3.25 %
	6 Months	0.006	-0.235		-22.23
Return	1 Year	0.006	+0.025		+4.03 %
Long Term Return	2 Years	0.006	+0.610		+332.97
	3 Years	0.006	+0.525		+196.67
	5 Years	0.011	+0.320		+69.68
Annualised Return	Annualised	855		380	+11.15



Analysis

Period		Dividend Received	Capital Appreciation	Total Shareholder Re	turn
	5 Days	076	+0.010	-	+5.71
Short Term Return	10 Days	-	+0.005	1 C	+2.78
	20 Days	1.00	+0.010	-	+5.71
	3 Months		+0.055		+42.31
Medium Term Return	6 Months	222	+0.040		+27.59
Return	1 Year	12	+0.040		+27.59
	2 Years	0.52	+0.015	-	+8.82
Long Term Return	3 Years	373	+0.045		+32.14
	5 Years	1575	+0.005		+2.78
Annualised Return	Annualised	323	2		+0.55

Period		Dividend Received	Capital Appreciation	Total Shareholder Re	turn
	5 Days	(+0.010		+0.68 %
Short Term Return	10 Days	0.070	-0.120	I	-3.14 %
	20 Days	0.070	+0.020	1	+6.21 %
	3 Months	0.070	+0.090		+11.59 %
Medium Term Return	6 Months	0.130	-0.350		-12.09 %
Return	1 Year	0.250	+0.370		+56.36 %
	2 Years	0.415	+0.481		+90.60 %
Long Term Return	3 Years	0.435	+0.840		+202.38 %
	5 Years	0.495	+0.249		+60.93 %
Annualised Return	Annualised	121	12		+9.98 %

Disclaimer: The information on this page is provided as a service to readers. It does not constitute financial advice and/or any investment recommendations. Past performance is not indicative of future

DIVIDEND STOCKS

Price & Total Shareholder Return (as at Yesterday)

DEFINITION: Company is paying out dividend with low or moderate leverage.

CHART GUIDE: Total Shareholder Return (TSR) combines share price appreciation and distributions paid to show the total return to the shareholder expressed as a percentage.



TUTORIAL VIDEO



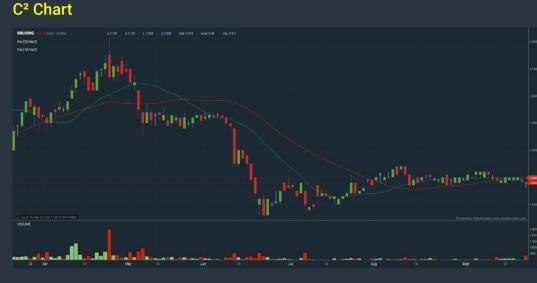
ShareInvestor WebPro > Screener > Market Screener (FA & TA) > select BURSA > add criteria A. Criteria > click Add Criteria

- Fundamental Analysis Conditions tab >select (i) Dividend Yield Fundamental Analysis Conditions tab >select (ii) Dividend Payout
- (Historical) Fundamental Analysis Conditions tab >select (iii) Total Debt To
- Equity Fundamental Analysis Conditions tab >select (iv) Total Share-
- holder Returns Fundamental Analysis Conditions tab >select (v) Total Share
- holder Returns
- Fundamental Analysis Conditions tab / >select (vi) CAGR of Dividend Per Share
- Fundamental Analysis Conditions tab >select (vii) CAGR of Dividend Per Share **B. Conditions (Criteria Filters)**
- 1. Dividend Yield select (more than) type (1) % for the past select (1)
- 2. Dividend Payout (Historical) select (between) type (0.5) to type (1) times for the past select (1) financial year(s) 3. Total Debt to Equity - select (less than) type (1) for the past select
- (1) financial year(s) 4. Total Shareholder Return - - select (more than) type (5) % for the
- past select (3) financial year(s) 5. Total Shareholder Return - - select (more than) type (5) % for the
- past select (5) financial year(s)

UTDPLT (2089.MY)



KIM LOONG RESOURCES BERHAD (5027)



Period		Dividend Received	Capital Appreciation	Total Shareholder R	Return
	5 Days	-	-0.020		-1.18 %
Short Term Return	10 Days		-0.040		-2.33 %
	20 Days	-	+0.010		+0.60 %
	3 Months	0.050	+0.120	-	+10.90 %
Medium Term Return	6 Months	0.050	-0.210	-	-8.47 %
Return	1 Year	0.140	+0.235	_	+25.95 %
	2 Years	0.240	+0.369		+46.45 %
Long Term Return	3 Years	0.270	+0.608		+81.90 %
	5 Years	0.510	+0.492		+84.34 9
Annualised Return	Annualised	0.50	7		+13.01 %

UNITED PLANTATIONS BERHAD (2089)

C² Chart



Dividen Capital Total Shareholder Retur Period 5 Days -0.240 -1.61 % Short Term 10 Days -0.560 -3.68 % Return +0.160 +1.10 % 20 Days 3 Months +0.600 +4.27 % +4.53 % 6 Months 0.850 -0.179 Term 1 Year 1.150 +1.204 +17.52 % 2 Years 2 000 +0.773 +20.00 % Long T Return 3 Years 3.350 +3.114 +56.08 % 5 Years 6.250 +3.041 +80.10 % +12.49 % Annualised Return

ORIENTAL HOLDINGS BERHAD (4006)

C² Chart





Fundamental Analysis

(30) % for the past select (5) financial year(s) 7. CAGR of Dividend Per Share - – select (more than)

type (1) % for the past select (5) financial year(s)

> click Save Template > Create New Template type

> click Save Template as > select Dividend Companies >

(Dividend Companies) > click Create

Total Shareholder Return

> click Screen Now (may take a few minutes)

> Sort By: Select (Dividend Yield) Select (Desc)

> Mouse over stock name > Factsheet > looking for

Disclaimer: The information on this page is provided as a service to readers. It does not constitute financial advice and/or any investment recommendations. Past performance is not indicative of future



Analysis

 (\bigcirc)

BROKERS' CALL

FRIDAY SEPT 23, 2022 Invest | 19

Week: 15 September - 22 September 2022

More Brokers' Call

APEX	See More	Call	Target Price	Release Date
Top Glove Corporation Berhad (7113)		SELL	RM0.63	21 Sep 2022
Kronologi Asia Berhad (0176)		BUY	RM0.56	21 Sep 2022
AMINVESTMENT BANK	See More	Call	Target Price	Release Date
Lee Swee Kiat Group Berhad (8079)		BUY	RM1.00	15 Sep 2022
Chin Teck Plantations Berhad (1929)		HOLD	RM7.55	20 Sep 2022
Top Glove Corporation Berhad (7113)		HOLD	RM0.60	21 Sep 2022
BIMB SECURITIES SDN BHD	See More	Call	Target Price	Release Date
Top Glove Corporation Berhad (7113)		SELL	RM0.51	21 Sep 2022
CGS CIMB	See More	Call	Target Price	Release Date
Top Glove Corporation Berhad (7113)		REDUCE	RM0.50	20 Sep 2022
KENANGA	See More	Call	Target Price	Release Date
Eco World Development Group Berhad (8	3206)	OUTPERFORM	RM0.83	19 Sep 2022
Gas Malaysia Berhad (5209)		MARKET PERFORM	RM3.43	20 Sep 2022
Top Glove Corporation Berhad (7113)		UNDERPERFORM	RM0.60	21 Sep 2022
KESM Industries Berhad (9334)		MARKET PERFORM	RM7.47	22 Sep 2022
MALACCA SECURITIES SDN	BHD See More	Call	Target Price	Release Date
Asia File Corporation Berhad (7129)		HOLD	RM1.86	21 Sep 2022
MIDF	See More	Call	Target Price	Release Date
Sarawak Plantation Berhad (5135)		BUY	RM2.70	19 Sep 2022
Petronas Chemicals Group Berhad (5183	3)	BUY	RM11.93	21 Sep 2022
Superlon Holdings Berhad (7235)		BUY	RM0.84	22 Sep 2022
UOB KAYHIAN	See More	Call	Target Price	Release Date
Poh Huat Resources Holdings Berhad (7	7088)	BUY	RM1.54	19 Sep 2022
MSM Malaysia Holdings Berhad (5202)		BUY	RM0.995	20 Sep 2022
Versatile Creative Berhad (4995)		BUY	RM0.665	21 Sep 2022

Disclaimer: InveSt does not accept any liability whatsoever for any direct, indirect or consequential losses (including loss of profit) or damages that may arise from the use of information or opinions in this publication. The information and opinions in InveSt are not to be considered as an offer to sell or buy any of the securities discussed. Opinions expressed are subject to change without notice. The Brokers may, from time to time, have interests or positions in the securities mentioned. For the full report on each item listed on this page, please visit https://www.shareinvestor.com/my/brokers_call.

LONG COMPANIES

DEFINITION: Top 10 stocks with Technical Analysis plus Pattern Matching by 60 pre-defined indicators by the system showing a higher probability of bullish sentiment on the share price.



SHAREINVESTOR WEBPR step-by-step GUIDE

ShareInvestor WebPro > Screener > Predefined TA Screens > select market BURSA > Most Long Signals > click Scan Results or mouse over each company

EDEN INC. BERHAD (7471.MY)

EDEN

Price updated at 22 Sep 2022 16:57

Last: 0.185	Change: -(0.010		Volume: 39,416	
Last: U. 103	Change (%)	-5.13		Range: 0.180 - 0.200	
TA Scanner Results based on historical data up to 22 Sep 2022					
Conditio	Signal		Explanation		
Bollinger Band: Bullish Long Term Volatility Breakout and Trending		Long	band(33 2. Volur	e price above upper bollinger 3,1). ne above average volume(50). age volume(50) is above 300,000.	
Bollinger Band: Bullish Short Term Volatility Breakout and Trending		Long	band(33 2. Volur	e price above upper bollinger 3,1). ne above average volume(10). age volume(10) is above 300,000.	
Bollinger Band: High Above Upper Bollinger Band		Neutral		above upper bollinger band(20,2). age volume(5) is above 100,000.	
Donchian Channels: High Above Upper Donchian Channels		Long	High crossed above the upper Donchian Channel(14,4)		
MA: Short Term Bull Average Crossover	ish Moving	Long	MA(10) last 1 da	crossed above MA(15) within the ay.	

FOUNDPAC GROUP BERHAD (5277.MY)

FPGROUP

Price updated at 22 Sep 2022 16:59					
0.625	Change: +0.030	Volume: 63,554			
Last: 0.625	Change (%): +5.04	Range: 0.585 - 0.630			
TA Scanner Resul	ts based on historical data	up to 22 Sep 2022			

Condition	Signal	Explanation
Bollinger Band: Bullish Long Term Volatility Breakout and Trending	Long	 Close price above upper bollinger band(33,1). Volume above average volume(50). Average volume(50) is above 300,000.
Bollinger Band: Bullish Short Term Volatility Breakout and Trending	Long	 Close price above upper bollinger band(33,1). Volume above average volume(10). Average volume(10) is above 300,000.
Candlestick: Bullish Engulfing	Long	Bullish: Engulfing
Volume: 10 Days large value Buy Up trade	Long	 1. 150K value Buy Up greater than Sell Down by 20% for 10 days. 2. 50K-100K value Buy Up greater than Sell Down by 20% for 10 days. 3. Average volume(10) is above 1000000
Volume: Consecutive Days Of Increasing Average Volume	Long	 Average Volume(20) has been increasing over the last 2 weeks. Average volume(20) is above 100000

APEX EQUITY HOLDINGS BERHAD (5088.MY)

APEX

Price updated at 22 Sep 2022 09:04

1 000	Change:			Volume: -
Last: 1.080	Change	(%): -		Range: 1.080 - 1.080
TA Scanner Resul	lts based	a up to 22 Sep 2022		
Condition		Signal		Explanation

DM: Bullish Directional Movement	Long	-DI(14) crossed below +DI(14)
Donchian Channels: High Above Upper Donchian Channels	Long	High crossed above the upper Donchian Channel(14,4)
MACD: Bullish MACD Crossover	Long	"1. MACD(12,26) diff line crossed above the MACD(12,26) signal line. 2. MACD Histogram(12,26) is above 0."

DAMANSARA HOLDINGS BERHAD (3484.MY)

DBHD

Price updated at 22 Sep 2022 16:40	
------------------------------------	--

Last: 0.630	Change:	-0.025	5	Volume: 5
Last: 0.030	Change	(%): -3.8	82	Range: 0.630 - 0.630
TA Scanner Resu	lts based	on historio	cal data up	to 22 Sep 2022
Condition		Signal		Explanation
Donchian Channels: High Above Upper Donchian Channels		Long	High crossed above the upper Donchian Channel(14,4)	
MA: Medium Term Bullish Moving Average Crossover		Long	MA(25) crossed above MA(50) within the last 1 day.	
MA: Short Term Bul Moving Average Cro		Long	MA(10) cro 1 day.	essed above MA(15) within the last
MACD: Bullish MAC Crossover	D	Long	MACD(12,2	2,26) diff line crossed above the :6) signal line. istogram(12,26) is above 0.
Parabolic SAR: Bear Parabolic SAR Reve		Neutral	1 day ago f	c SAR 1 day ago above close price or the last 5 days. c SAR below close price
Volume: Volume Sp	ike	Long	volume(10) 2. Volume a	s more than 500% above average). above 200000. ice above 0.10

TOP GLOVE CORPORATION BERHAD (7113.MY)

TOPGLOV

0 6 2 0	Change: -0.015			Volume: 984,845	
Last: 0.630	Change	(%): -2. :	33	Range: 0.620 - 0.645	
A Scanner Resu			up to 22 Sep 2022		
Conditio	n	Signal	I Explanation		
Bollinger Band: Low Below Lower Bollinger Band		Neutral	 Low below lower bollinger band(20,2). Average volume(5) is above 100,000. 		
CCI: Bullish CCI Ov Reversing	ersold And	Long	decreas	26) below -100 and CCI(26) 1 day ago sing for the last 3 days. 26) above CCI(26) 1 day ago	
Price: New 52 Week Low		Short		k reach a new 52 week low. age volume(30) is above 50000.	
Volume: 10 Days la Buy Up trade	arge value	Long	by 20% 2. 50K-1 Down b	value Buy Up greater than Sell Down for 10 days. 100K value Buy Up greater than Sell y 20% for 10 days. age volume(10) is above 1000000	
Volume: 5 Days large value Buy Up trade		Long	by 20% 2. 50K-1 Down b	value Buy Up greater than Sell Down for 5 days. 100K value Buy Up greater than Sell y 20% for 5 days. age volume(10) is above 1000000	
Williams %R: Bullish Williams %R		Long		ams %R(26) between -80 and -100. age volume(5) is above 100,000.	

Disclaimer: The information on this page is provided as a service to readers. It does not constitute financial advice and/or any investment recommendations. Past performance is not indicative of future results. We assume no liability for damages resulting from or arising out of the use of such information. It would be best if you did your own research to make your personal investment decisions wisely or consult a licenced investment advisor.

LONG COMPANIES



MAGNA PRIMA BERHAD (7617.MY) MĨ

MAGNA

Price updated at 22 Sep 2022 16:58

0 400	-		Volume: 380		
Last: 0.480	Change	(%): -		Range: 0.480 - 0.480	
TA Scanner Resu	ilts based	on historio	cal data up	to 22 Sep 2022	
Condition	า	Signal		Explanation	
CCI: Bearish CCI Overbought And Reversing		Short	1. CCI(26) above 100 and CCI(26) 1 day ago increasing for the last 3 days. 2. CCI(26) below CCI(26) 1 day ago		
DM: Bullish Directional Movement		Long	-DI(14) crossed below +DI(14)		
Donchian Channels: High Above Upper Donchian Channels		Long	High crossed above the upper Donchian Channel(14,4)		
MA: Bullish Price Crossover		Long	 Close price crossed above MA(40) within the last 1 day. Previous day close price is below the MA(10) for the last 5 days 		
MACD: Bullish MACD Crossover		Long	 MACD(12,26) diff line crossed above t MACD(12,26) signal line. MACD Histogram(12,26) is above 0. 		
Parabolic SAR: Bea Parabolic SAR Reve		Neutral	 Parabolic SAR 1 day ago above close print 1 day ago for the last 5 days. Parabolic SAR below close price 		

SARAWAK CONSOLIDATED IND BERHAD (9237.MY) MĨ

SCIB

Price updated at 2	22 Sep 2022 16:53	
0 150	Change: -	Volume: 7,029

Last: U. I 5U	Change	(%): -		Range: 0.145 - 0.150			
TA Scanner Resul	lts based	on historio	cal data	up to 22 Sep 2022			
Condition		Signal	Explanation				
Candlestick: Indecision Doji		Neutral	Indecision: Doji				
DM: Bullish Direction Movement	nal	Long	-DI(14)	crossed below +DI(14)			
MACD: Bullish MAC Crossover	D	Long	MACD(D(12,26) diff line crossed above the 12,26) signal line.			

		2. MACD Histogram(12,26) is above 0.
Stochastic: Fast Stochastic Buy Signal	Long	 Fast Stochastic(15,5) %K crossed above 20. Fast Stochastic(15,5) %K 1 day ago was below 20 for the last 5 days. Average volume(30) is above 50000
Williams %R: Bullish Williams %R	Long	1. Williams %R(26) between -80 and -100. 2. Average volume(5) is above 100,000.

OPTIMAX HOLDINGS BERHAD (0222.MY) M

OPTIMAX

Price updated at 22 Sep 2022 16:59

0 750	Change: -			Volume: 37,446			
Last: 0.750	Aast: U.750 Change (%): - Range: O.						
TA Scanner Resu	lts based or	n historica	l data up	to 22 Se	ep 2022		
Conditio	n	Signal		Exp	blanation		
Bollinger Band: Bull Term Volatility Brea Trending	Long	 Close price above upper bollinger band(33,1). Volume above average volume(50). Average volume(50) is above 300,000. 					
Bollinger Band: Bulli Term Volatility Brea Trending	Long	 Close price above upper bollinger band(33,1). Volume above average volume(10). Average volume(10) is above 300,000. 					
Candlestick: Bullish	Long	Bullish: Engulfing					
	Volume: Consecutive Days Of Increasing Average Volume			 Average Volume(20) has been increasir over the last 2 weeks. Average volume(20) is above 100000 			

UOA DEVELOPMENT BERHAD (5200.MY) Mĩ

UOADEV

Price updated at 22 Sep 2022 16:51

Last: 1.750	Change:	+0.	040)	Volume: 1,244			
Last: 1.730	Change (%): +2.			34	Range: 1.710 - 1.750			
TA Scanner Resu	lts based	ased on historical data up to 22 Sep 2022						
Condition		Sigr	nal	Explanation				
Bollinger Band: Bulli Bollinger Band Supp		Long		"1. Low 1 day ago below lower bollinger band(20,2).				

Bollinger Band Support		band(20,2). 2. Close above close 1 day ago. 3. Average volume(5) is above 100,000."
Candlestick: Bullish Engulfing	Long	Bullish: Engulfing
DM: Bullish Directional Movement	Long	-DI(14) crossed below +DI(14)

CRG INCORPORATED BERHAD (03016.MY) Mĩ

CRG

Price updated at 22 Sep 2022 12:24

i nee apaatea at i					
Last: 0.215	Change: -			Volume: 48	
Last: U.213	Change (%	%): - Range: 0.215 - 0.			
TA Scanner Results based on histo			data up	to 22 Sep 2022	
Conditio	Signal	Explanation			
Bollinger Band: High Above Upper Bollinger Band		Neutral	 High above upper bollinger band(20,2). Average volume(5) is above 100,000. 		
DM: Bullish Directio Movement	Long	-DI(14) crossed below +DI(14)			
Donchian Channels Upper Donchian Cha		Long	High crossed above the upper Donchian Channel(14,4)		
Price: New 52 Week High		Long	 Stock reach a new 52 week high. Average volume(30) is above 50000. 		
Volume: Volume Sp	ike	Long	average 2. Volun	ne is more than 500% above volume(10). ne above 200000. price above 0.10	

Disclaimer: The information on this page is provided as a service to readers. It does not constitute financial advice and/or any investment recommendations. Past performance is not indicative of future results. We assume no liability for damages resulting from or arising out of the use of such information. It would be best if you did your own research to make your personal investment decisions wisely or consult a licenced investment advisor.

Robust GDP seen to sustain in 3Q - Growth of between 8% and 9% estimated – SERC

A coording to Socio-Economic Research Centre (SERC) executive director Lee Heng Guie, Malaysia is estimated to experience a robust gross domestic product (GDP) growth of between 8% and 9% in the third quarter of this year (3Q22), partly owing to the low base of 3Q21 where GDP contracted by 4.5% year-on-year (y-o-y). This would be similar to the GDP growth recorded in the previous quarter (2Q22). Speaking at a media briefing on Malaysia's quarterly economy tracker, he said that for 3Q22, buying sentiment is quite positive up till now.

In 2Q22, Malaysia recorded an extraordinary GDP growth of 8.9% y-o-y, beating market expectations and bringing GDP growth in the first half of the year (1H22) to 6.9% y-o-y. However GDP growth is expected to ease to the range of 4% to 5% y-o-y going into 4Q22 on account of slowing global growth prospects. With that, SERC has revised its full-year GDP growth projection for Malaysia to 6.5% from an initial 5.2%.

For 2023, the GDP is forecast to grow at a more moderate pace of 4.1% owing to weakening global growth, the normalisation of domestic demand

MARKET SENTIMENTS

FRIDAY SEPT 23, 2022 Invest | 23

and also the high-base effect. Domestic demand will be impacted by higher inflation and cost of living, as well as interest rates, while private investment remains cautious due to increased costs, shortage of workers, external uncertainties and domestic political uncertainty.

On the global economic outlook, he foresees an increasing risk of a slowdown next year pointing out that the International Monetary Fund had said a global recession in 2023 cannot be ruled out and the World Bank said global rate hikes could trigger a recession in 2023. In the United States, over two-thirds of economists believe a recession is likely to hit in 2023.

Commenting on inflation, it is too early to say if price pressures have peaked owing to the mixed inflation data by major advanced economies. While headline inflation in the United States indicated a reversal of the surge, core inflation accelerated. In Europe, inflation surged higher. However he agrees with Bank Negara's projection of inflation peaking in 3Q22.

Interest rates are expected to remain at 2.5% this year, following a cumulative 75-basis-point (bps) hike throughout the year so far. But the central bank is expected to raise the interest rate by another 50 bps in 1H23 to 3%. However he believes that Bank Negara will take into consideration the impact of its gradual and measured pace of interest rate hiking trajectory due to growth risks while anchoring inflation under its radar.

The pressure on the Ringgit would remain in the near term as there was no sign of US interest rates peaking. Once interest rate in the United States stabilises, pressure on emerging markets' currencies will reduce, including the Ringgit. Commenting on Budget 2023, he hopes it will contain more development and structural reforms rather than be electioncentric. As the economy has moved out of contraction, it no longer requires extraordinary massive deficit fiscal spending packages as during the Covid-19 pandemic. SERC estimates a deficit budget of between 4.5% and 5.5% of GDP in 2023 compared to an estimated average deficit of 6.2% in 2020 to 2022. He also recommended the reintroduction of the goods and services tax (GST) starting with a 4% rate.

MAYBANK IB ISSUES STRUCTURED WARRANTS OVER HONG KONG STOCKS - FIRST EVER STRUCTURED WARRANTS OVER NETEASE INC ON BURSA MALAYSIA

According to Azzahir Azhar, Head of Investment Management at Maybank Investment Bank, Maybank IB has begun issuing structured warrants over companies listed on the Hong Kong Stock Exchange (HKEX). The maiden launch of 16 structured warrants comprises an even combination of call warrants and put warrants over 8 different HKEX-listed stocks. This includes the first ever structured warrants on Bursa Malaysia over NetEase Inc, China's second largest online game company by revenue. Other global brands in the maiden launch today are from the automotive and e-commerce sectors, such as Alibaba Group Holding Ltd, JD.com Inc, Geely Automobile Holdings Ltd, Tencent Holdings Ltd, Ganfeng Lithium Co Ltd, Meituan and BYD Company Ltd.

As these warrants are listed on Bursa Malaysia and settled in Ringgit, investors will be able to gain exposure to Hong Kong-listed companies without the need for a foreign trading account or currency conversion. The warrants enable investors to exercise their investment strategies on the underlying stocks with a much lower capital outlay while taking advantage of the leverage effect.

As a leading equity-linked structured products issuer in Malaysia, Maybank Investment Bank continues to innovate to satisfy market demand for more sophisticated products to aid in portfolio diversification. This launch of warrants over HKEX-listed stocks caters to investors seeking diversified investment instruments and geographical exposure while having the convenience of settling their trades in the local currency. Call warrants enable investors to profit from price appreciation of the underlying shares. Put warrants are the opposite whereby they are used to hedge against negative price performance of the underlying shares. The advantage of this call-put issuance is that investors will be able to express their views in either direction.

MARKET SENTIMENTS

Investors who are new to structured warrants are advised to understand and evaluate the risks involved and seek professional advice in order to make informed investment decisions. In conjunction with this launch, Maybank IB will be conducting a webinar on structured warrants

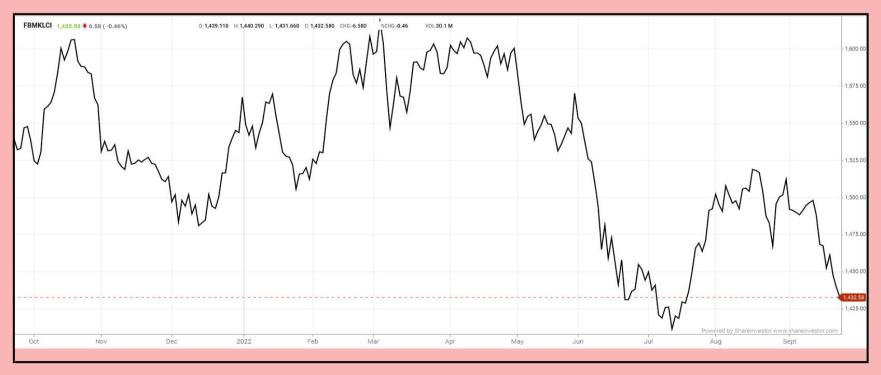
investing on Wednesday, 21 September 2022 at 8:00pm. To learn more, visit www.warrants.maybank2u.com.my and join Maybank IB's Telegram channel, "Trade With Maybank".

Note From Publisher:

- 1. There is only one non-Shariah Hot Stock (page 11) this week that met our TA Criteria & Conditions.
- 2. MSWG From The Observer column takes a break this issue.
- 3. Behind The Action column has been discontinued.

EYE ON THE MARKETS

This week, on Friday (23Sept), the Ringgit opened at 4.5690 against the USD from 4.5380 on Monday (19Sept). Meanwhile, the Ringgit was 3.2223 to the Sing Dollar on Friday (23Sept). On Monday (19Sept), the FBM KLCI opened at 1459.51. As at Friday (23Sept) 10:00am, the FBM KLCI is down 29.81 points for the week at 1443.11. Over in US, the overnight Dow Jones Industrial Average closed down 107.10 points (-0.35%) to 30,076.68 whilst the NASDAQ shed 153.39 points (-1.37%) to 11,066.80.



KLCI 1 Year Chart

REGIONAL MARKETS



Over 5 trading days

|--|

Price > Stock Prices Select Market: NASDAQ / NYSE / IDX / SET / HKEX / SGX (One bourse at a time) select Stocks Tab

ShareInvestor WebPro (www.shareinvestor.com/my)

 select Ranking Top Gainers or Top Losers (Over 5 Trading Days)
 Mouse over Column Layout > select Edit Customs > select Name t Dono Prico > coloct 5 Dov

Change > select 52 Weeks High	> select 52 Weeks Lc	ow > Mouse Over (Column Layout >	select Custom

NASDAQ (USD)										
Top Gainers							Top Losers			
Name	Last Done	Change Over 5 Days	52 Weeks High	52 Weeks Low		Name	Last Done	Change Over 5 Days	52 Weeks High	52 Weeks Low
CASSAVA SCIENCES INC	51.060	+19.480	100.000	13.840		BOOKING HOLDINGS INC	1,720.580	-236.190	2,715.660	1,669.340
EMCLAIRE FINANCIAL CORP	40.000	+8.400	38.500	25.230		MERCADOLIBRE INC	850.000	-115.780	1,913.770	600.685
ELBIT SYSTEMS LTD	205.480	+8.200	244.800	142.200		SOLAREDGE TECHNOLOGIES INC	270.940	-42.310	389.710	200.860
AIR T INC	22.950	+7.600	40.300	14.010		REPLIGEN CORP	189.940	-42.280	327.320	137.210
OREILLY AUTOMOTIVE INC NEW	693.560	+4.690	750.880	562.900		CHARTER COMMUNICATIONS INC	333.960	-42.040	762.840	361.300

NYSE (USD)									
		Top Los	ers						
Name	Last Done	Change Over 5 Days	52 Weeks High	52 Weeks Low	Name	Last Done	Change Over 5 Days	52 Weeks High	52 Weeks Low
TEXAS PACIFIC LAND CORPORATION	1,779.670	+12.530	1,899.010	946.290	BERKSHIRE HATHAWAY INC	405,375.010	-9,161.980	544,389.260	396,500.000
NORTHROP GRUMMAN CORP	496.460	+11.380	515.490	345.820	WHITE MOUNTAINS INSURANCE	1,252.850	-123.150	1,393.480	978.505
LOCKHEED MARTIN CORP	422.080	+8.490	479.990	324.228	GROUP				
KINSALE CAPITAL GROUP INC	251.870	+8.310	285.260	180.050	METTLER-TOLEDO INTERNATIONAL INC	1,135.530	-108.260	1,714.750	1,082.780
FEDERAL AGRICULTURAL MORTGAGE CORP	97.580	+7.060	124.370	87.500	CHIPOTLE MEXICAN GRILL	1,588.480	-105.090	1,958.545	1,196.280
					BIO RAD LABORATORIES INC	418.650	-100.300	788.750	418.650

	IDX (Rupiah)												
		Top Los	sers										
Name	Last Done	Change Over 5 Days	52 Weeks High	52 Weeks Low	Name	Last Done	Change Over 5 Days	52 Weeks High	52 Weeks Low				
SOLUSI TUNAS PRATAMA TBK.	41,575.000	+7975.000	70,975.000	12,550.000	MITRABARA ADIPERDANA TBK.	9,675.000	-1,225.000	11,050.000	3,260.000				
DIAN SWASTATIKA SENTOSA TBK	38,000.000	+1975.000	56,400.000	17,475.000	GUDANG GARAM TBK.	22,500.000	-1,200.000	36,050.000	22,400.000				
INDOINTERNET TBK.	21,050.000	+1000.000	26,800.000	18,300.000	NFC INDONESIA TBK.	11,550.000	-1,050.000	12,825.000	4,460.000				
SEMEN INDONESIA (PERSERO) TBK.	7,275.000	+650.000	10,100.000	5,850.000	BARAMULTI SUKSESSARANA TBK.	4,960.000	-765.000	5,800.000	2,100.000				
TELEFAST INDONESIA TBK.	4,450.000	+590.000	6,100.000	2,620.000	INTI BANGUN SEJAHTERA TBK.	7,125.000	-725.000	10,900.000	5,025.000				

	SET (Thai Baht)												
	Top Gainers						Top Losers						
Name	Last Done	Change Over 5 Days	52 Weeks High	52 Weeks Low		Name	Last Done	Change Over 5 Days	52 Weeks High	52 Weeks Low			
DELTA	636.000	+52.000	694.000	287.000		INSURE	348.000	-22.000	700.000	22.000			
NSI	165.000	+13.500	186.000	78.500	(OHTL	442.000	-8.000	468.000	316.000			
PTTEP	173.500	+6.500	178.500	113.000		SCC	333.000	-8.000	416.000	324.000			
CSR	66.000	+6.250	66.000	55.000	F	FORTH	55.500	-7.750	64.000	16.200			
МЕТСО	237.000	+5.000	324.000	224.000		CBG	93.250	-5.500	127.500	92.000			

	HKEX (HKD)												
	Top Gainers				Top Losers								
Name	Last Done	Change Over 5 Days	52 Weeks High	52 Weeks Low	Name	Last Done	Change Over 5 Days	52 Weeks High	52 Weeks Low				
TENCENT MUSIC ENTERTAINMENT GROUP	17.200	+15.520	18.300	17.000	NIO INC	146.100	-23.700	199.200	100.800				
NOAH HOLDINGS PRIVATE WEALTH AND	240.000	+6.000	307.800	230.000	HONG KONG EXCHANGES & CLEARING	281.000	-22.600	495.000	276.400				
AS					ZTO EXPRESS (CAYMAN) INC	195.800	-22.600	261.200	141.200				
ORIENT OVERSEAS INT	146.900	+5.300	284.800	111.300	TENCENT HOLDINGS LIMITED	283.000	-17.000	499.720	279.200				
WEIBO CORPORATION	144.300	+5.300	275.000	138.700	ANGELALIGN TECHNOLOGY INC	110.100	-16.300	376.000	100.000				
SWIRE PACIFIC	59.550	+4.500	61.300	40.250		110.100	10.300	370.000	100.000				
				SG	((SGD)								

		Top Losers										
Name	Last Done	Change Over 5 Days	52 Weeks High	52 Weeks Low		Name	Last Done	Change Over 5 Days	52 Weeks High	52 Weeks Low		
JARDINE C&C	36.660	+0.840	36.850	18.930		NIO INC. USD OV	18.900	-2.580	25.350	14.200		
UOB	27.530	+0.230	33.330	25.360		VENTURE	17.010	-0.360	19.520	16.240		
JMH USD	57.000	+0.190	62.100	49.500		SATS	3.880	-0.230	4.700	3.770		
CORTINA	4.160	+0.180	4.827	2.682		AVJENNINGS A\$	0.385	-0.215	0.600	0.385		
DBS	33.520	+0.130	37.490	29.330		DIGILIFE TECH	1.400	-0.210	2.110	1.140		

Disclaimer: The information on this page is provided as a service to readers. It does not constitute financial advice and/or any investment recommendations. Past performance is not indicative of future results. We assume no liability for damages resulting from or arising out of the use of such information. It would be best if you did your own research to make your personal investment decisions wisely or consult a licenced investment advisor.

INSIDER ACTIVITY

TION: Insider Activity shows the trades made by substantial shareholders or directors of the company. Purchases by the directors and company share buyback may indicate the share price is undervalued and brings confidence to the price trend of the share price.



ShareInvestor WebPro > Fundamental > Insider Trades > click Search tab > Select Bursa > click Stock name > scroll up and leave at <Select Counter> Type Date Range for Announcement Date > click Search

Invest |27

Notice Period is 11 Septe	entember 2022	Notice Period is 11 September - 17 September 2022									
			Bought	No. of S	hares				Bought	No. of S	hares
			/ (Sold)	After T			Charal.		/ (Sold)	After 1	
Effective Change Date	Stock Name	Buyer/ Seller Name [Classification]	[000]	['00		Effective Change Date	Stock Name	Buyer/ Seller Name [Classification]	['000]	['00	-
_	Name		Total	Total	%				Total	Total	%
					Held		D IFOOD		0.000	004054	Held
13 Sep 2022 - 13 Sep 2022	3A	MR TEO KWEE HOCK [SSH]	250	49,530	10.128	08 Sep 2022 - 08 Sep 2022	BJFOOD	BERJAYA CORPORATION BERHAD [SSH]	9,000	934,954	53.296
12 Sep 2022 - 12 Sep 2022	ABMB	EMPLOYEES PROVIDENT FUND BOARD [SSH]	-398	156,357	10.1	14 Sep 2022 - 14 Sep 2022	BORNOIL	DATUK JOSEPH LEE YOK MIN @ AMBROSE [DIR/CEO]	6,600	1,437,657	15.822
09 Sep 2022 - 09 Sep 2022	ABMB	EMPLOYEES PROVIDENT FUND BOARD [SSH]	-1,379	156,754	10.126	14 Sep 2022 - 14 Sep 2022	CCB	JARDINE CYCLE & CARRIAGE LIMITED [SSH]	4	96,257	95.545
08 Sep 2022 - 08 Sep 2022	ABMB	EMPLOYEES PROVIDENT FUND BOARD [SSH]	-1,981	158,133	10.215	14 Sep 2022 - 14 Sep 2022	CCB	JARDINE STRATEGIC SINGAPORE PTE LTD [SSH]	4	96,257	95.545
07 Sep 2022 - 07 Sep 2022	ABMB	EMPLOYEES PROVIDENT FUND BOARD [SSH]	-159	160,115	10.343	14 Sep 2022 - 14 Sep 2022	CCB	JARDINE STRATEGIC LIMITED [SSH]	4	96,257	95.545
09 Sep 2022 - 09 Sep 2022	ADVENTA	MISS KWEK SIEW LENG [DIR/CEO]	50	165	0.108	14 Sep 2022 - 14 Sep 2022	CCB	JARDINE MATHESON HOLDINGS LIMITED [SSH]	4	96,257	95.545
12 Sep 2022 - 12 Sep 2022	AEON	EMPLOYEES PROVIDENT FUND BOARD [SSH]	-20	147,754	10.524	14 Sep 2022 - 14 Sep 2022	CCB	JSH ASIAN HOLDINGS LIMITED [SSH]	4	96,257	95.545
09 Sep 2022 - 09 Sep 2022	AEON	EMPLOYEES PROVIDENT FUND BOARD [SSH]	-41	147,774	10.525	14 Sep 2022 - 14 Sep 2022	CCB	JMH INVESTMENTS LIMITED [SSH]	4	96,257	95.545
13 Sep 2022 - 13 Sep 2022	AEONCR	ABRDN PLC (FORMERLY KNOWN AS STANDARD LIFE ABER-	-7	13,084	5.125	12 Sep 2022 - 13 Sep 2022	CCB	JSH ASIAN HOLDINGS LIMITED [SSH]	20	96,253	95.542
		DEEN PLC) [SSH]				12 Sep 2022 - 13 Sep 2022	CCB	JARDINE CYCLE & CARRIAGE LIMITED [SSH]	20	96,253	95.542
13 Sep 2022 - 13 Sep 2022	AEONCR	ABERDEEN ASSET MANAGEMENT PLC [SSH]	-7	13,084	5.125	12 Sep 2022 - 13 Sep 2022	CCB	JMH INVESTMENTS LIMITED [SSH]	20	96,253	95.542
12 Sep 2022 - 12 Sep 2022	AEONCR	ABRDN PLC (FORMERLY KNOWN AS STANDARD LIFE ABER- DEEN PLC) [SSH]	-4	13,090	5.127	12 Sep 2022 - 13 Sep 2022	CCB	JARDINE MATHESON HOLDINGS LIMITED [SSH]	20	96,253	95.542
12 Sep 2022 - 12 Sep 2022	AEONCR	ABERDEEN ASSET MANAGEMENT PLC [SSH]	-4	13,090	5.127	12 Sep 2022 - 13 Sep 2022	CCB	JARDINE STRATEGIC SINGAPORE PTE LTD [SSH]	20	96,253	95.542
09 Sep 2022 - 09 Sep 2022	AIMFLEX	MR CHUAH CHONG EWE [DIR/CEO]	50,000	131,577	8.957	12 Sep 2022 - 13 Sep 2022	CCB	JARDINE STRATEGIC LIMITED [SSH]	20	96,253	95.542
09 Sep 2022 - 09 Sep 2022	AIMFLEX	MR CHUAH CHONG EWE [SIH]	50,000	131,577	8.957	07 Sep 2022 - 09 Sep 2022	CCB	JARDINE CYCLE & CARRIAGE LIMITED [SSH]	12	96,233	95.522
	AIMFLEX		-110,482	5,515	0.375	07 Sep 2022 - 09 Sep 2022	CCB	JARDINE MATHESON HOLDINGS LIMITED [SSH]	12	96,233	95.522
08 Sep 2022 - 09 Sep 2022	AIRPORT	DATO' AWANG DAUD BIN AWANG PUTERA [DIR/CEO]	320	99,513	5.997	07 Sep 2022 - 09 Sep 2022	CCB	JSH ASIAN HOLDINGS LIMITED [SSH]	12	96,233	95.522
14 Sep 2022 - 14 Sep 2022		KUMPULAN WANG PERSARAAN (DIPERBADANKAN) [SSH]				07 Sep 2022 - 09 Sep 2022	CCB	JARDINE STRATEGIC LIMITED [SSH]	12	96,233	95.522
12 Sep 2022 - 12 Sep 2022	AIRPORT	KUMPULAN WANG PERSARAAN (DIPERBADANKAN) [SSH]	8 200	99,193	5.978	07 Sep 2022 - 09 Sep 2022	CCB	JMH INVESTMENTS LIMITED [SSH]	12	96,233	95.522
08 Sep 2022 - 08 Sep 2022		EMPLOYEES PROVIDENT FUND BOARD [SSH]		258,260	15.565	07 Sep 2022 - 09 Sep 2022	CCB	JARDINE STRATEGIC SINGAPORE PTE LTD [SSH]	12	96,233	95.522
09 Sep 2022 - 09 Sep 2022	AIRPORT	KUMPULAN WANG PERSARAAN (DIPERBADANKAN) [SSH]	69	99,184	5.978	12 Sep 2022 - 13 Sep 2022	CCK-WA	MR LAU LIONG KII [DIR/CEO]	-685	20,981	6.652
07 Sep 2022 - 07 Sep 2022	AIRPORT	EMPLOYEES PROVIDENT FUND BOARD [SSH]	150 10	258,060	15.553	08 Sep 2022 - 08 Sep 2022	CHINHIN	DATUK SERI CHIAU BENG TEIK JP [SSH]	2,000	926,708	52.374
12 Sep 2022 - 12 Sep 2022	ALLIANZ	EMPLOYEES PROVIDENT FUND BOARD [SSH]		12,623	7.093	08 Sep 2022 - 08 Sep 2022	CHINHIN	DATUK SERI CHIAU BENG TEIK JP [DIR/CEO]	2,000	926,708	52.374
09 Sep 2022 - 09 Sep 2022	ALLIANZ	EMPLOYEES PROVIDENT FUND BOARD [SSH]	18	12,613	7.088	14 Sep 2022 - 14 Sep 2022	CIMB	KUMPULAN WANG PERSARAAN (DIPERBADANKAN) [SSH]	180	709,053	6.77
08 Sep 2022 - 08 Sep 2022	ALLIANZ	EMPLOYEES PROVIDENT FUND BOARD [SSH]	1	12,596	7.078	12 Sep 2022 - 12 Sep 2022	CIMB	EMPLOYEES PROVIDENT FUND BOARD [SSH]	-229	1,545,478	14.76
07 Sep 2022 - 07 Sep 2022	ALLIANZ	EMPLOYEES PROVIDENT FUND BOARD [SSH]	23	12,594	7.077	13 Sep 2022 - 13 Sep 2022	CIMB	KUMPULAN WANG PERSARAAN (DIPERBADANKAN) [SSH]	-160	708,873	6.77
12 Sep 2022 - 12 Sep 2022	AMBANK	EMPLOYEES PROVIDENT FUND BOARD [SSH]	-800	360,947	10.899	09 Sep 2022 - 09 Sep 2022	CIMB	EMPLOYEES PROVIDENT FUND BOARD [SSH]	-3,197	1,545,707	14.76
09 Sep 2022 - 09 Sep 2022	AMBANK	EMPLOYEES PROVIDENT FUND BOARD [SSH]	540	361,747	10.923	12 Sep 2022 - 12 Sep 2022	CIMB	KUMPULAN WANG PERSARAAN (DIPERBADANKAN) [SSH]	540	709,033	6.77
08 Sep 2022 - 08 Sep 2022	AMBANK	EMPLOYEES PROVIDENT FUND BOARD [SSH]	950	361,207	10.907	09 Sep 2022 - 09 Sep 2022	CIMB	KUMPULAN WANG PERSARAAN (DIPERBADANKAN) [SSH]	156	710,214	6.78
07 Sep 2022 - 07 Sep 2022	AMBANK	EMPLOYEES PROVIDENT FUND BOARD [SSH]	3,000	360,257	10.878	08 Sep 2022 - 08 Sep 2022	СІМВ	EMPLOYEES PROVIDENT FUND BOARD [SSH]	1,220	1,553,105	14.83
12 Sep 2022 - 14 Sep 2022	AME	MR LEE CHAI [SSH]	250	118,833	18.548	07 Sep 2022 - 07 Sep 2022	СІМВ	EMPLOYEES PROVIDENT FUND BOARD [SSH]	-479	1,551,885	14.82
12 Sep 2022 - 14 Sep 2022	AME	MR LEE CHAI [DIR/CEO]	250	118,833	18.548	08 Sep 2022 - 08 Sep 2022	CIMB	KUMPULAN WANG PERSARAAN (DIPERBADANKAN) [SSH]	1,329	710,058	6.78
14 Sep 2022 - 14 Sep 2022	AMEDIA	MR CHIN HOW SAM [DIR/CEO]	100	1,067	0.34	07 Sep 2022 - 07 Sep 2022	CIMB	KUMPULAN WANG PERSARAAN (DIPERBADANKAN) [SSH]	317	708,729	6.77
12 Sep 2022 - 13 Sep 2022	ANCOMNY	DATO SIEW KA WEI [DIR/CEO]	19	190,132	21.804	06 Sep 2022 - 06 Sep 2022	CIMB	EMPLOYEES PROVIDENT FUND BOARD [SSH]	-847	1,552,364	14.82
12 Sep 2022 - 13 Sep 2022	ANCOMNY	DATO' SIEW KA WEI [SSH]	19	190,132	21.804	05 Sep 2022 - 05 Sep 2022	CIMB	EMPLOYEES PROVIDENT FUND BOARD [SSH]	-6,148	1,553,211	14.83
07 Sep 2022 - 09 Sep 2022	ANCOMNY	DATO SIEW KA WEI [DIR/CEO]	85	190,113	21.802	02 Sep 2022 - 02 Sep 2022	CIMB	EMPLOYEES PROVIDENT FUND BOARD [SSH]	-3,262	1,557,935	14.87
07 Sep 2022 - 09 Sep 2022	ANCOMNY	DATO' SIEW KA WEI [SSH]	85	190,113	21.802	02 Sep 2022 - 02 Sep 2022	CIMB	KUMPULAN WANG PERSARAAN (DIPERBADANKAN) [SSH]	-254	708,412	6.77
12 Sep 2022 - 14 Sep 2022	ASIAFLE	FMR LLC [SSH]	-515	9,870	5.067	01 Sep 2022 - 01 Sep 2022	CIMB	EMPLOYEES PROVIDENT FUND BOARD [SSH]	-3,289	1,561,197	14.91
12 Sep 2022 - 14 Sep 2022	ASIAFLE	ABIGAIL P. JOHNSON [SSH]	-515	9,870	5.067	01 Sep 2022 - 01 Sep 2022	CIMB	KUMPULAN WANG PERSARAAN (DIPERBADANKAN) [SSH]	-266	708,665	6.77
12 Sep 2022 - 12 Sep 2022	ASTRO	EMPLOYEES PROVIDENT FUND BOARD ("EPF") [SSH]	-511	328,912	6.308	30 Aug 2022 - 30 Aug 2022	CIMB	EMPLOYEES PROVIDENT FUND BOARD [SSH]	-2,375	1,564,485	14.94
09 Sep 2022 - 09 Sep 2022	ASTRO	EMPLOYEES PROVIDENT FUND BOARD ("EPF") [SSH]	-1,587	329,422	6.317	29 Aug 2022 - 29 Aug 2022	CIMB	EMPLOYEES PROVIDENT FUND BOARD [SSH]	3,667	1,566,861	14.96
08 Sep 2022 - 08 Sep 2022	ASTRO	EMPLOYEES PROVIDENT FUND BOARD ("EPF") [SSH]	-1,874	331,010	6.348	12 Sep 2022 - 12 Sep 2022	CNERGEN	DATO' AZMAN BIN MAHMUD [DIR/CEO]	-100	500	0.1
07 Sep 2022 - 07 Sep 2022	ASTRO	EMPLOYEES PROVIDENT FUND BOARD ("EPF") [SSH]	-769	332,884	6.384	09 Sep 2022 - 09 Sep 2022	CNOUHUA	MR CHIN KUAN HAOK @ CHEN KOH FOOK [SSH]	98	77,730	11.636
08 Sep 2022 - 08 Sep 2022	ATLAN	TAN SRI DATO' SERI VINCENT TAN CHEE YIOUN [SSH]	8,000	63,300	24.956	14 Sep 2022 - 14 Sep 2022	CRG	DATO' SRI CHIANG FONG YEE [DIR/CEO]	9	275,829	34.237
08 Sep 2022 - 08 Sep 2022	ATLAN	BERJAYA CORPORATION BERHAD [SSH]	8,000	63,200	24.917	14 Sep 2022 - 14 Sep 2022	CRG	DATO' SRI CHIANG FONG YEE [SSH]	9	251,659	31.237
08 Sep 2022 - 08 Sep 2022	ATLAN	JUARA SEJATI SDN BHD [SSH]	8,000	19,000	7.491	14 Sep 2022 - 14 Sep 2022	CYPARK	MR CHUNG CHEE YANG [SSH]	750	36,500	6.199
08 Sep 2022 - 08 Sep 2022	ATLAN	BERJAYA GROUP BERHAD [SSH]	8,000	19,000	7.491	13 Sep 2022 - 13 Sep 2022	CYPARK	MR CHUNG CHEE YANG [SSH]	750	35,750	6.071
12 Sep 2022 - 12 Sep 2022	AXREIT	EMPLOYEES PROVIDENT FUND BOARD [SSH]	-163	265,567	16.183	12 Sep 2022 - 12 Sep 2022	CYPARK	MR CHUNG CHEE YANG [SSH]	500	35,000	5.944
09 Sep 2022 - 09 Sep 2022	AXREIT	EMPLOYEES PROVIDENT FUND BOARD [SSH]	17	265,729	16.193	12 Sep 2022 - 12 Sep 2022	DAYANG	URUSHARTA JAMAAH SDN. BHD. [SSH]	-1,000	75,916	6.557
08 Sep 2022 - 08 Sep 2022	AXREIT	EMPLOYEES PROVIDENT FUND BOARD [SSH]	60	265,713	16.192	09 Sep 2022 - 09 Sep 2022	DAYANG	URUSHARTA JAMAAH SDN. BHD. [SSH]	-1,000	76,916	6.643
07 Sep 2022 - 07 Sep 2022	AXREIT	EMPLOYEES PROVIDENT FUND BOARD [SSH]	40	265,653	16.188	08 Sep 2022 - 08 Sep 2022	DAYANG	URUSHARTA JAMAAH SDN. BHD. [SSH]	-1,036	77,916	6.73
14 Sep 2022 - 14 Sep 2022	BAUTO	LEMBAGA TABUNG HAJI [SSH]	-200	59,048	5.083	07 Sep 2022 - 07 Sep 2022	DAYANG	URUSHARTA JAMAAH SDN. BHD. [SSH]	-964	78,951	6.819
13 Sep 2022 - 13 Sep 2022	BAUTO	PRUDENTIAL PLC [SSH]	168	63,454	5.463	13 Sep 2022 - 13 Sep 2022	DLADY	AMANAHRAYA TRUSTEES BERHAD - AMANAH SAHAM	7	5,022	7.847
13 Sep 2022 - 13 Sep 2022	BAUTO	LEMBAGA TABUNG HAJI [SSH]	-200	59,248	5.101	in the sep lock		BUMIPUTERA [SSH]			
12 Sep 2022 - 12 Sep 2022	BAUTO	PRUDENTIAL PLC [SSH]	200	63,286	5.448	12 Sep 2022 - 12 Sep 2022	DLADY	AMANAHRAYA TRUSTEES BERHAD - AMANAH SAHAM	3	5,015	7.835
13 Sep 2022 - 13 Sep 2022	BAUTO	KUMPULAN WANG PERSARAAN (DIPERBADANKAN) [SSH]	-288	59,318	5.106			BUMIPUTERA [SSH]	-		
12 Sep 2022 - 12 Sep 2022	BAUTO	LEMBAGA TABUNG HAJI [SSH]	-200	59,448	5.118	09 Sep 2022 - 09 Sep 2022	DLADY	AMANAHRAYA TRUSTEES BERHAD - AMANAH SAHAM BUMIPUTERA [SSH]	9	5,012	7.831
09 Sep 2022 - 09 Sep 2022	BAUTO	PRUDENTIAL PLC [SSH]	200	63,086	5.431	08 Sep 2022 - 08 Sep 2022	DLADY	AMANAHRAYA TRUSTEES BERHAD - AMANAH SAHAM	3	5,003	7.817
08 Sep 2022 - 08 Sep 2022	BAUTO	PRUDENTIAL PLC [SSH]	150	62,886	5.414			BUMIPUTERA [SSH]			
09 Sep 2022 - 09 Sep 2022	BIMB	EMPLOYEES PROVIDENT FUND BOARD [SSH]	68	296,958	13.778	12 Sep 2022 - 12 Sep 2022	DPHARMA	EMPLOYEES PROVIDENT FUND BOARD [SSH]	151	91,815	9.642
08 Sep 2022 - 08 Sep 2022	BIMB	EMPLOYEES PROVIDENT FUND BOARD [SSH]	200	296,889	13.775	09 Sep 2022 - 09 Sep 2022	DPHARMA	EMPLOYEES PROVIDENT FUND BOARD [SSH]	55	91,664	9.626
07 Sep 2022 - 07 Sep 2022	BIMB	EMPLOYEES PROVIDENT FUND BOARD [SSH]	500	296,689	13.766	08 Sep 2022 - 08 Sep 2022	DPHARMA	EMPLOYEES PROVIDENT FUND BOARD [SSH]	57	91,609	9.62
08 Sep 2022 - 08 Sep 2022	BJASSET	TAN SRI DATO' SERI VINCENT TAN CHEE YIOUN [SSH]	7,000	1,660,017	64.888	12 Sep 2022 - 12 Sep 2022	DRBHCOM	EMPLOYEES PROVIDENT FUND BOARD [SSH]	-350	205,855	10.648
08 Sep 2022 - 08 Sep 2022	BJASSET	JUARA SEJATI SDN BHD [SSH]	7,000	405,188	15.838	09 Sep 2022 - 09 Sep 2022	DRBHCOM	EMPLOYEES PROVIDENT FUND BOARD [SSH]	-392	206,205	10.666
08 Sep 2022 - 08 Sep 2022	BJASSET	BERJAYA GROUP BERHAD [SSH]	7,000	405,188	15.838	08 Sep 2022 - 08 Sep 2022	DRBHCOM	EMPLOYEES PROVIDENT FUND BOARD [SSH]	-55	206,597	10.687
08 Sep 2022 - 08 Sep 2022	BJASSET	BERJAYA CORPORATION BERHAD [SSH]	7,000	405,188	15.838	12 Sep 2022 - 12 Sep 2022	ECOFIRS	DATO' TIONG KWING HEE [DIR/CEO]	-350	75,842	6.486
08 Sep 2022 - 08 Sep 2022	BJASSET	BERJAYA CAPITAL BERHAD [SSH]	7,000	169,608	6.63	12 Sep 2022 - 12 Sep 2022	ECOFIRS	DATO' TIONG KWING HEE [SSH]	-350	75,842	6.486
13 Sep 2022 - 14 Sep 2022	BJCORP	TAN SRI DATO' SERI VINCENT TAN CHEE YIOUN [DIR/CEO]	64	1,958,952	35.348	12 Sep 2022 - 12 Sep 2022	ECONBHD	EMPLOYEES PROVIDENT FUND BOARD [SSH]	1,685	119,447	8.427
13 Sep 2022 - 14 Sep 2022	BJCORP	TAN SRI DATO' SERI VINCENT TAN CHEE YIOUN [SSH]	64	1,931,683	34.856	09 Sep 2022 - 09 Sep 2022	ECONBHD	EMPLOYEES PROVIDENT FUND BOARD [SSH]	-586	117,762	8.308
09 Sep 2022 - 12 Sep 2022	BJCORP	TAN SRI DATO' SERI VINCENT TAN CHEE YIOUN [DIR/CEO]	80	1,958,888	35.347	08 Sep 2022 - 09 Sep 2022	ELKDESA	MR TEOH HOCK HOCK CHAI [DIR/CEO]	180	124,800	41.16
09 Sep 2022 - 12 Sep 2022	BJCORP	TAN SRI DATO' SERI VINCENT TAN CHEE YIOUN [SSH]	80	1,931,619	34.855	08 Sep 2022 - 09 Sep 2022	ELKDESA	MR TEOH HOCK CHAI @ TEW HOCK CHAI [SSH]	180	124,800	41.16
08 Sep 2022 - 08 Sep 2022	BJFOOD	TAN SRI DATO' SERI VINCENT TAN CHEE YIOUN [SSH]	9,000	985,426	56.172	12 Sep 2022 - 13 Sep 2022	EMICO	MR LIM TEIK HIAN [SSH]	1,150	29,321	23.8
08 Sep 2022 - 08 Sep 2022	BJFOOD	BERJAYA GROUP BERHAD [SSH]	9,000	934,954	53.296	12 Sep 2022 - 13 Sep 2022	EMICO	MR LIM TECK CHYE [DIR/CE0]	1,150	29,321	23.79
					e informati						

Disclaimer: The Information in Insider Activity is extracted from <u>www.shareinvestor.com/fundamental/insider_trades</u>. The information on this page is provided as a service to readers. It does not constitute financial advice and/or any investment recommendations. We assume no liability for damages resulting from or arising out of the use of such information. Whilst every effort is made to ensure accuracy, the information presented is not the official record of shareholder filings. Readers are advised to read the original filings on the Bursa Malaysia website at www.bursamalaysia.com

ESCAPE

ABSOLUTE SAPPHIRE PLAY



Purnell_Official

INSIDER ACTIVITY

FRIDAY SEPT 23, 2022 Invest | 28

Notice Period is 11 Septe	mber – 17 S	eptember 2022	1	1		Notice Period is 11 Sept	ember – 17 S	ept
	Stock		Bought / (Sold)	No. of S After T	rade		Stock	
Effective Change Date	Name	Buyer/ Seller Name [Classification]	['000]	['00']	0] %	Effective Change Date	Name	Bu
12 Sep 2022 - 13 Sep 2022	EMICO	MR LIM TECK CHYE [SSH]	Total	Total 29,321	Held 23.79	12 Sep 2022 - 13 Sep 2022	LBICAP	MF
12 Sep 2022 - 13 Sep 2022	EMICO	MADAM LIM POH HOON [SSH]	1,150	29,321	23.79	12 Sep 2022 - 13 Sep 2022	LBICAP	MI
09 Sep 2022 - 09 Sep 2022 12 Sep 2022 - 12 Sep 2022	ENGTEX	DATO' LIM KIAM LAM [SSH] EMPLOYEES PROVIDENT FUND BOARD [SSH]	-317 18	27,162 48,548	6.248 13.236	12 Sep 2022 - 13 Sep 2022 12 Sep 2022 - 13 Sep 2022	LBICAP	MI
12 Sep 2022 - 12 Sep 2022	FAJAR	DATUK SERI LAU KUAN KAM [DIR/CEO]	148	35,161	4.741	12 Sep 2022 - 13 Sep 2022 12 Sep 2022 - 13 Sep 2022	LBICAP	DA
12 Sep 2022 - 12 Sep 2022 09 Sep 2022 - 09 Sep 2022	FFB FFB	EMPLOYEES PROVIDENT FUND BOARD [SSH] EMPLOYEES PROVIDENT FUND BOARD [SSH]	9 672	115,879 115,870	6.237 6.236	12 Sep 2022 - 13 Sep 2022 12 Sep 2022 - 13 Sep 2022	LBICAP	DA NG
08 Sep 2022 - 08 Sep 2022	FFB	EMPLOYEES PROVIDENT FUND BOARD [SSH]	198	115,198	6.2	13 Sep 2022 - 13 Sep 2022 13 Sep 2022 - 14 Sep 2022	LBICAP	TA
07 Sep 2022 - 07 Sep 2022	FFB	EMPLOYEES PROVIDENT FUND BOARD [SSH]	671	115,000	6.19	13 Sep 2022 - 14 Sep 2022	LBS	TA
14 Sep 2022 - 14 Sep 2022	GAMUDA	KUMPULAN WANG PERSARAAN (DIPERBADANKAN) [KWAP] [SSH]	-591	198,953	7.68	08 Sep 2022 - 08 Sep 2022 08 Sep 2022 - 08 Sep 2022	LBS LBS	TA TA
13 Sep 2022 - 13 Sep 2022	GAMUDA	KUMPULAN WANG PERSARAAN (DIPERBADANKAN) [KWAP] [SSH]	-1,000	199,544	7.7	12 Sep 2022 - 12 Sep 2022	LGMS	UB
09 Sep 2022 - 09 Sep 2022 12 Sep 2022 - 12 Sep 2022	GAMUDA GAMUDA	EMPLOYEES PROVIDENT FUND BOARD (EPF BOARD) [SSH]	-450 -400	368,927 200,544	14.24 7.74	12 Sep 2022 - 12 Sep 2022 09 Sep 2022 - 09 Sep 2022	LGMS	UB UB
· · ·		KUMPULAN WANG PERSARAAN (DIPERBADANKAN) [KWAP] [SSH]				09 Sep 2022 - 09 Sep 2022	LGMS	UB
08 Sep 2022 - 08 Sep 2022 09 Sep 2022 - 09 Sep 2022	GAMUDA GAMUDA	EMPLOYEES PROVIDENT FUND BOARD (EPF BOARD) [SSH] KUMPULAN WANG PERSARAAN (DIPERBADANKAN) [KWAP]	-606 -1,000	369,377 200,944	14.26 7.76	08 Sep 2022 - 08 Sep 2022 08 Sep 2022 - 08 Sep 2022	LGMS	UB UB
07 Sep 2022 - 07 Sep 2022	GAMUDA	[SSH] EMPLOYEES PROVIDENT FUND BOARD (EPF BOARD) [SSH]	-857	369,983	14.28	07 Sep 2022 - 07 Sep 2022	LITRAK	EN
14 Sep 2022 - 14 Sep 2022	GASMSIA	LEMBAGA TABUNG HAJI [SSH]	-500	92,336	7.192	09 Sep 2022 - 09 Sep 2022 09 Sep 2022 - 09 Sep 2022	LUSTER LUSTER	MF
13 Sep 2022 - 13 Sep 2022 12 Sep 2022 - 12 Sep 2022	GASMSIA GASMSIA	LEMBAGA TABUNG HAJI [SSH]	-500 -500	92,836 93,336	7.231 7.27	14 Sep 2022 - 14 Sep 2022	LYC	LIN
08 Sep 2022 - 09 Sep 2022	GASMSIA	LEMBAGA TABUNG HAJI [SSH]	-1,855	93,836	7.309	14 Sep 2022 - 14 Sep 2022	LYC	LYC
09 Sep 2022 - 09 Sep 2022	GCB	MR HIA CHENG [DIR/CEO]	5,263	59,152	5.272	14 Sep 2022 - 14 Sep 2022 14 Sep 2022 - 14 Sep 2022	LYC LYC	MF
09 Sep 2022 - 09 Sep 2022 14 Sep 2022 - 14 Sep 2022	GCB GHLSYS	MR HIA CHENG [SSH] MR LOH WEE HIAN [DIR/CEO]	5,263 10,540	59,152 112,704	5.272 9.873	14 Sep 2022 - 14 Sep 2022	LYC	SU
14 Sep 2022 - 14 Sep 2022	GHLSYS	MR LOH WEE HIAN [SSH]	10,540	112,704	9.873	09 Sep 2022 - 09 Sep 2022 09 Sep 2022 - 09 Sep 2022	MALPAC	MF
12 Sep 2022 - 12 Sep 2022 08 Sep 2022 - 08 Sep 2022	GIIB	MR YEE VOON HON [SSH] MR YEE VOON HON [SSH]	23,246 18,952	91,171 67,925	15.419 11.488	08 Sep 2022 - 08 Sep 2022	MALPAC	MF
12 Sep 2022 - 15 Sep 2022	GTRONIC	MR NG KWENG CHONG [DIR/CEO]	16	39,650	5.92	08 Sep 2022 - 08 Sep 2022 13 Sep 2022 - 13 Sep 2022	MALPAC MAYBANK	MF
09 Sep 2022 - 09 Sep 2022	GUH HCK-WA	DATUK SERI KENNETH H'NG BAK TEE [DIR/CEO]	550 -12,000	2,580 94,738	0.921 52.981			BU
15 Sep 2022 - 15 Sep 2022 12 Sep 2022 - 12 Sep 2022	HCK-WA	TAN SRI HII CHII KOK [DIR/CEO] TAN SRI HII CHII KOK [DIR/CEO]	-12,000	106,738	59.692	12 Sep 2022 - 12 Sep 2022 12 Sep 2022 - 12 Sep 2022	MAYBANK MAYBANK	EM AN
08 Sep 2022 - 09 Sep 2022	HEVEA	MR YOONG TEIN SENG @ YONG KIAN SENG [DIR/CEO]	-18	196,002	34.637	12 Sep 2022 - 12 Sep 2022	MAYBANK	BU
08 Sep 2022 - 09 Sep 2022 08 Sep 2022 - 09 Sep 2022	HEVEA HEVEA	MR YOONG TEIN SENG @ YONG KIAN SENG [SSH] MR YOONG HAU CHUN [DIR/CEO]	-18 -18	196,002 186,549	34.637 32.967	12 Sep 2022 - 12 Sep 2022	MAYBANK	PE
08 Sep 2022 - 09 Sep 2022	HEVEA	MR YOONG HAU CHUN [SSH]	-18	186,549	32.967	09 Sep 2022 - 09 Sep 2022	MAYBANK	EM
08 Sep 2022 - 09 Sep 2022 08 Sep 2022 - 09 Sep 2022	HEVEA HEVEA	MISS YOONG LI YEN [DIR/CEO] MISS YOONG LI YEN [SSH]	-18 -18	185,223 185,223	32.733 32.733	08 Sep 2022 - 08 Sep 2022 09 Sep 2022 - 09 Sep 2022	MAYBANK MAYBANK	EM AN
09 Sep 2022 - 13 Sep 2022	HEXTAR	MADAM LEE CHOOI KENG [DIR/CEO]	-107	1,489	0.116	08 Sep 2022 - 08 Sep 2022	MAYBANK	BU
09 Sep 2022 - 09 Sep 2022	HIBISCS	DATO' SRI ROUSHAN ARUMUGAM [DIR/CEO]	50	38,231	1.899		MAYBANK	BU
12 Sep 2022 - 12 Sep 2022 09 Sep 2022 - 09 Sep 2022	HLBANK HLBANK	EMPLOYEES PROVIDENT FUND BOARD [SSH] EMPLOYEES PROVIDENT FUND BOARD [SSH]	-383 417	218,585 218,968	10.476 10.494	07 Sep 2022 - 07 Sep 2022 07 Sep 2022 - 07 Sep 2022	MBMR	EN EN
08 Sep 2022 - 08 Sep 2022	HLBANK	EMPLOYEES PROVIDENT FUND BOARD [SSH]	225	218,551	10.474	09 Sep 2022 - 09 Sep 2022	MICROLN	MF
07 Sep 2022 - 07 Sep 2022 13 Sep 2022 - 14 Sep 2022	HLBANK IBHD	EMPLOYEES PROVIDENT FUND BOARD [SSH] TAN SRI LIM KIM HONG [DIR/CEO]	19 47	218,326 783,913	10.463 68.954	09 Sep 2022 - 09 Sep 2022 14 Sep 2022 - 15 Sep 2022	MICROLN	DA DA
13 Sep 2022 - 14 Sep 2022	IBHD	TAN SRI LIM KIM HONG [SSH]	47	783,913	68.954	14 Sep 2022 - 15 Sep 2022	MIECO	DA
13 Sep 2022 - 15 Sep 2022 13 Sep 2022 - 15 Sep 2022	IBHD-PA	TAN SRI LIM KIM HONG [SSH] TAN SRI LIM KIM HONG [DIR/CEO]	348 348	602,206 602,206	83.589 83.589	12 Sep 2022 - 12 Sep 2022 08 Sep 2022 - 08 Sep 2022	MISC	EN EN
09 Sep 2022 - 09 Sep 2022	IGBREIT	EMPLOYEES PROVIDENT FUND BOARD ("EPF BOARD") [SSH]	257	411,550	11.486	08 Aug 2022 - 09 Sep 2022	MTRONIC	BC
08 Sep 2022 - 08 Sep 2022	IGBREIT	EMPLOYEES PROVIDENT FUND BOARD ("EPF BOARD") [SSH]	56	411,293	11.477 11.477	08 Aug 2022 - 09 Sep 2022 14 Sep 2022 - 14 Sep 2022	MTRONIC	BC KU
07 Sep 2022 - 07 Sep 2022 12 Sep 2022 - 12 Sep 2022	IGBREIT	EMPLOYEES PROVIDENT FUND BOARD ("EPF BOARD") [SSH] EMPLOYEES PROVIDENT FUND BOARD [SSH]	40 232	411,237 843,250	9.576	12 Sep 2022 - 12 Sep 2022	MYEG MYEG	EM
09 Sep 2022 - 09 Sep 2022	IHH	EMPLOYEES PROVIDENT FUND BOARD [SSH]	101	843,018	9.573	13 Sep 2022 - 13 Sep 2022	MYEG	кu
08 Sep 2022 - 08 Sep 2022 07 Sep 2022 - 07 Sep 2022	ІНН	EMPLOYEES PROVIDENT FUND BOARD [SSH] EMPLOYEES PROVIDENT FUND BOARD [SSH]	2,011 3,238	842,916 840,905	9.572 9.549	09 Sep 2022 - 09 Sep 2022 12 Sep 2022 - 12 Sep 2022	MYEG MYEG	EN KU
07 Sep 2022 - 07 Sep 2022	IJM	EMPLOYEES PROVIDENT FUND BOARD [SSH]	-27	601,047	17.051	08 Sep 2022 - 08 Sep 2022	MYEG	EM
14 Sep 2022 - 14 Sep 2022 12 Sep 2022 - 12 Sep 2022	INARI INARI	KUMPULAN WANG PERSARAAN (DIPERBADANKAN) [SSH] DATO' WONG GIAN KUI [DIR/CEO]	914 -100	348,752 150	9.393 0.004	07 Sep 2022 - 07 Sep 2022 13 Sep 2022 - 13 Sep 2022	MYEG MYNEWS	EN MF
12 Sep 2022 - 12 Sep 2022	INARI	KUMPULAN WANG PERSARAAN (DIPERBADANKAN) [SSH]	280	347,837	9.368	13 Sep 2022 - 13 Sep 2022	MYNEWS	MF
09 Sep 2022 - 09 Sep 2022	INARI IWCITY	KUMPULAN WANG PERSARAAN (DIPERBADANKAN) [SSH]	846 -465	347,557	9.361 0.359	13 Sep 2022 - 13 Sep 2022	MYNEWS MYNEWS	MF
12 Sep 2022 - 14 Sep 2022 09 Sep 2022 - 09 Sep 2022	JSB	MR LIM CHEN HERNG [DIR/CEO] ENCIK ABDULLAH FAROFF BIN HUSAIN [SSH]	10,000	3,306 19,384	5.487	13 Sep 2022 - 13 Sep 2022 13 Sep 2022 - 13 Sep 2022	MYNEWS	MF
07 Sep 2022 - 07 Sep 2022	ККВ	DATO SRI KHO KAK BENG [DIR/CEO]	10	117,764	40.787	12 Sep 2022 - 12 Sep 2022	MYNEWS	MF
07 Sep 2022 - 07 Sep 2022 07 Sep 2022 - 07 Sep 2022	ККВ ККВ	DATO SRI KHO KAK BENG [SSH] MADAM KHO POH LIN [DIR/CEO]	10 10	117,276 113,436	40.618 39.288	12 Sep 2022 - 12 Sep 2022 12 Sep 2022 - 12 Sep 2022	MYNEWS MYNEWS	MF
07 Sep 2022 - 07 Sep 2022	ККВ	MR KHO POK TONG [SSH]	10	113,042	39.152	12 Sep 2022 - 12 Sep 2022	MYNEWS	MF
07 Sep 2022 - 07 Sep 2022 07 Sep 2022 - 07 Sep 2022	ККВ ККВ	MR KHO POK TONG [DIR/CEO] MADAM KHO POH LIN [SSH]	10 10	113,042 112,836	39.152 39.08	12 Sep 2022 - 12 Sep 2022 09 Sep 2022 - 09 Sep 2022	MYNEWS MYNEWS	MF
07 Sep 2022 - 07 Sep 2022	ККВ	DATIN SRI LIEW MOI FAH [SSH]	10	112,513	38.969	09 Sep 2022 - 09 Sep 2022	MYNEWS	MF
07 Sep 2022 - 07 Sep 2022	ККВ ККВ	MADAM KHO POH JOO [SSH]	10 10	112,409 112,217	38.933	09 Sep 2022 - 09 Sep 2022	MYNEWS MYNEWS	MF
07 Sep 2022 - 07 Sep 2022 12 Sep 2022 - 12 Sep 2022	KLCC	KHO KAK BENG HOLDING COMPANY SDN. BHD. [SSH] EMPLOYEES PROVIDENT FUND BOARD [SSH]	97	181,653	38.866 10.062	09 Sep 2022 - 09 Sep 2022 09 Sep 2022 - 09 Sep 2022	MYNEWS	MF
12 Sep 2022 - 12 Sep 2022	KLCC	EMPLOYEES PROVIDENT FUND BOARD [SSH]	97	181,653	10.062	12 Sep 2022 - 12 Sep 2022	NESTLE	EN
12 Sep 2022 - 12 Sep 2022 09 Sep 2022 - 09 Sep 2022	KLK KLK	EMPLOYEES PROVIDENT FUND BOARD [SSH] EMPLOYEES PROVIDENT FUND BOARD [SSH]	-560 74	111,323 111,883	10.325 10.377	09 Sep 2022 - 09 Sep 2022 08 Sep 2022 - 08 Sep 2022	NESTLE NESTLE	EM EM
08 Sep 2022 - 08 Sep 2022	KLK	EMPLOYEES PROVIDENT FUND BOARD [SSH]	237	111,809	10.37	07 Sep 2022 - 07 Sep 2022	NESTLE	EM
07 Sep 2022 - 07 Sep 2022 09 Sep 2022 - 09 Sep 2022	KLK KOSSAN	EMPLOYEES PROVIDENT FUND BOARD [SSH] TAN SRI DATO' LIM KUANG SIA [SSH]	-522 775	111,572 1,249,515	10.348 48.969	12 Sep 2022 - 12 Sep 2022 12 Sep 2022 - 12 Sep 2022	OCNCASH OCNCASH	MI
09 Sep 2022 - 09 Sep 2022	KOSSAN	TAN SRI DATO' LIM KUANG SIA [DIR/CEO]	775	1,249,515	48.969	12 Sep 2022 - 12 Sep 2022	OCNCASH	MF
09 Sep 2022 - 09 Sep 2022 09 Sep 2022 - 09 Sep 2022	KOSSAN	MR LIM KUANG WANG [SSH]	775 775	1,241,618	48.66	09 Sep 2022 - 09 Sep 2022 09 Sep 2022 - 09 Sep 2022	OCNCASH	MF
09 Sep 2022 - 09 Sep 2022	KOSSAN KOSSAN	MR LIM KUANG YONG [SSH] MR LIM LENG BUNG [SSH]	775	1,241,514 1,240,708	48.656 48.624	09 Sep 2022 - 09 Sep 2022 09 Sep 2022 - 09 Sep 2022	OCNCASH OCNCASH	MF
09 Sep 2022 - 09 Sep 2022	KOSSAN	KOSSAN HOLDINGS (M) SDN BHD [SSH]	775	1,239,318	48.57	15 Sep 2022 - 15 Sep 2022	OLYMPIA	TA
09 Sep 2022 - 09 Sep 2022 09 Sep 2022 - 13 Sep 2022	KOSSAN KSENG	ESTATE OF LATE MR LIM KWAN HWA [SSH] MR HO CHUNG KAIN (HE CHONGJING) [DIR/CEO]	775 45	1,239,318 996	48.57 0.277	15 Sep 2022 - 15 Sep 2022 15 Sep 2022 - 15 Sep 2022	OLYMPIA OLYMPIA	TA DA
12 Sep 2022 - 12 Sep 2022	KSSC	MR YAP CHEE KHENG [SSH]	167	10,862	8.381	15 Sep 2022 - 15 Sep 2022	OLYMPIA	DA
12 Sep 2022 - 12 Sep 2022 12 Sep 2022 - 13 Sep 2022	KSSC KSSC	MR YAP CHEE KHENG [DIR/CEO] DR LIM PANG KIAM [SSH]	167 146	10,862 10,602	8.381 8.18	15 Sep 2022 - 15 Sep 2022 15 Sep 2022 - 15 Sep 2022	OLYMPIA OLYMPIA	DA PU
12 Sep 2022 - 13 Sep 2022 14 Sep 2022 - 14 Sep 2022	LAYHONG	DATO' YAP HOONG CHAI [DIR/CEO]	2,900	302,284	40.832	15 Sep 2022 - 15 Sep 2022 15 Sep 2022 - 15 Sep 2022	OLYMPIA	DU
14 Sep 2022 - 14 Sep 2022		DATO' YAP HOONG CHAI [SSH]	2,900	274,174	37.035	08 Sep 2022 - 08 Sep 2022	ORGABIO	MF
14 Sep 2022 - 14 Sep 2022 14 Sep 2022 - 14 Sep 2022	LAYHONG LAYHONG	INNOFARM SDN. BHD. [SSH] DATO' YAP CHOR HOW [DIR/CEO]	2,900 -2,900	184,790 384	24.961 0.052	08 Sep 2022 - 08 Sep 2022 08 Sep 2022 - 08 Sep 2022	ORGABIO ORGABIO	MF
12 Sep 2022 - 13 Sep 2022	LBICAP	DATIN LOW WEE CHIN [DIR/CEO]	290	66,294	59.46	08 Sep 2022 - 08 Sep 2022	ORGABIO	DA
12 Sep 2022 - 13 Sep 2022 12 Sep 2022 - 13 Sep 2022	LBICAP LBICAP	MISS NG POOI MUN [SSH] DATO' NG CHIN HENG [SSH]	290 290	66,294 66,294	59.46 59.46	08 Sep 2022 - 08 Sep 2022 08 Sep 2022 - 08 Sep 2022	ORGABIO ORGABIO	MR
12 Sep 2022 - 13 Sep 2022	LBICAP	DATIN LOW WEE CHIN [SSH]	290	66,294	59.46	08 Sep 2022 - 08 Sep 2022	ORGABIO	MF
12 Sep 2022 - 13 Sep 2022	LBICAP	DATO' NG CHIN HENG [DIR/CEO]	290	66,294	59.46	08 Sep 2022 - 08 Sep 2022	ORGABIO	DA

Nore<			eptember 2022	Bought	No. of S		Notice Period is 11 Septe			Bought	No. of S	
Name </th <th></th> <th></th> <th>Buyer/ Seller Name [Classification]</th> <th>['000]</th> <th>['00</th> <th>0]</th> <th>Effective Change Date</th> <th></th> <th>Buyer/ Seller Name [Classification]</th> <th>['000]</th> <th>['00</th> <th>00]</th>			Buyer/ Seller Name [Classification]	['000]	['00	0]	Effective Change Date		Buyer/ Seller Name [Classification]	['000]	['00	00]
NameNa	12 San 2022 - 12 San 2022	EMICO					12 San 2022 - 12 San 2022	LRICAR				
NAM												
Name </td <td></td>												
Name Name <t< td=""><td></td><td></td><td></td><td></td><td></td><td></td><td></td><td></td><td></td><td></td><td></td><td></td></t<>												
Bale and base and bas												
Name Name <												
NAME </td <td></td>												
Bash bash bash bash bash bash bash bash b	14 Sep 2022 - 14 Sep 2022	GAMUDA	KUMPULAN WANG PERSARAAN (DIPERBADANKAN) [KWAP]	-591					TAN SRI DATO' SRI LIM HOCK SAN JP [DIR/CEO]	60		38.364
Birst <td>13 Sep 2022 - 13 Sep 2022</td> <td>GAMUDA</td> <td>KUMPULAN WANG PERSARAAN (DIPERBADANKAN) [KWAP]</td> <td>-1,000</td> <td>199,544</td> <td>7.7</td> <td>· · · · ·</td> <td></td> <td></td> <td></td> <td></td> <td>38.059</td>	13 Sep 2022 - 13 Sep 2022	GAMUDA	KUMPULAN WANG PERSARAAN (DIPERBADANKAN) [KWAP]	-1,000	199,544	7.7	· · · · ·					38.059
Bit No. Bit No. Sector No. Sector Appendix Appe	09 Sep 2022 - 09 Sep 2022	GAMUDA		-450	368 927	14.24					-	
Head Head Head Head H			KUMPULAN WANG PERSARAAN (DIPERBADANKAN) [KWAP]				09 Sep 2022 - 09 Sep 2022	LGMS	UBS GROUP AG [SSH]	722	28,004	6.141
Network <t< td=""><td>08 Sep 2022 - 08 Sep 2022</td><td>GAMUDA</td><td></td><td>-606</td><td>369.377</td><td>14.26</td><td>· · · · ·</td><td></td><td></td><td></td><td></td><td>_</td></t<>	08 Sep 2022 - 08 Sep 2022	GAMUDA		-606	369.377	14.26	· · · · ·					_
BBB <th< td=""><td></td><td></td><td>KUMPULAN WANG PERSARAAN (DIPERBADANKAN) [KWAP]</td><td></td><td></td><td></td><td>· · · · · · · · · · · · · · · · · · ·</td><td></td><td></td><td></td><td></td><td></td></th<>			KUMPULAN WANG PERSARAAN (DIPERBADANKAN) [KWAP]				· · · · · · · · · · · · · · · · · · ·					
Name Name Name Name	07 Sep 2022 - 07 Sep 2022	GAMUDA		-857	369,983	14.28						_
Bar	14 Sep 2022 - 14 Sep 2022	GASMSIA	LEMBAGA TABUNG HAJI [SSH]	-500	92,336	7.192				-		_
matrix												18.092
Math Math Math Math Math Math Math Math	· · · ·											16.148
Norm Norm <t< td=""><td>09 Sep 2022 - 09 Sep 2022</td><td>GCB</td><td>MR HIA CHENG [DIR/CEO]</td><td>5,263</td><td>59,152</td><td>5.272</td><td></td><td></td><td></td><td></td><td></td><td></td></t<>	09 Sep 2022 - 09 Sep 2022	GCB	MR HIA CHENG [DIR/CEO]	5,263	59,152	5.272						
Bargen Bargen Bargen Bargen </td <td>· · · ·</td> <td></td>	· · · ·											
Bar	· · · ·											
No. No. No. No. No. <td></td> <td>25.54 25.514</td>												25.54 25.514
Barbon Barbon Barbon<									MR LIM HONG LIANG [SSH]			25.514
							13 Sep 2022 - 13 Sep 2022	MAYBANK		-6,500	3,876,370	32.384
and and <td></td> <td></td> <td></td> <td></td> <td></td> <td></td> <td></td> <td></td> <td>EMPLOYEES PROVIDENT FUND BOARD [SSH]</td> <td></td> <td></td> <td>12.962</td>									EMPLOYEES PROVIDENT FUND BOARD [SSH]			12.962
							12 Sep 2022 - 12 Sep 2022	MAYBANK		-40,383	3,882,870	32.438
matrix												_
matrix												7.199
Description Note Note Note Note												_
Barbon Mode Mode Mode Mode <t< td=""><td>08 Sep 2022 - 09 Sep 2022</td><td>HEVEA</td><td></td><td>-18</td><td>185,223</td><td>32.733</td><td>09 Sep 2022 - 09 Sep 2022</td><td>MAYBANK</td><td>AMANAHRAYA TRUSTEES BERHAD - AMANAH SAHAM BUMIPUTERA [SSH]</td><td>-4,069</td><td>3,923,253</td><td>32.776</td></t<>	08 Sep 2022 - 09 Sep 2022	HEVEA		-18	185,223	32.733	09 Sep 2022 - 09 Sep 2022	MAYBANK	AMANAHRAYA TRUSTEES BERHAD - AMANAH SAHAM BUMIPUTERA [SSH]	-4,069	3,923,253	32.776
Partner Number Numbe							08 Sep 2022 - 08 Sep 2022	MAYBANK		-10,458	3,927,322	32.81
Barcel Barcel Barcel<							07 Sep 2022 - 07 Sep 2022	MAYBANK		1,200	1,549,116	12.942
Part Part Part Part Part Part Part Part	09 Sep 2022 - 09 Sep 2022	HLBANK	EMPLOYEES PROVIDENT FUND BOARD [SSH]	417	218,968	10.494	07 Sep 2022 - 07 Sep 2022	MBMR	EMPLOYEES PROVIDENT FUND BOARD [SSH]	105	39,036	9.986
Part Part Part Part Part Part Part Part												
Description Nome Description Nome Description No Nome No No No No No												60.492
Part Part Part Part Part Part Part Part										-		60.492
Part Part Part Part Part Part Part Part												_
PachePachPache												
Proceeding Proceding Proceedi												-
Participant Participant <			. , , , , , , , , , , , , , , , , , , ,									_
DisplaceDispla												
Unity <th< td=""><td></td><td></td><td></td><td></td><td></td><td></td><td></td><td></td><td></td><td></td><td></td><td></td></th<>												
12 mb12 mb10 mb00 mb10 mb <th< td=""><td></td><td></td><td></td><td></td><td></td><td></td><td></td><td></td><td></td><td>-</td><td></td><td>_</td></th<>										-		_
12 hep-322MMRXMPM_XMMMCPRIMAMANOPRIMAMAN		INARI		914								
PackedMail <th< td=""><td></td><td></td><td></td><td></td><td></td><td></td><td></td><td></td><td></td><td></td><td></td><td>58.418</td></th<>												58.418
BendB												58.418
90%91%9	12 Sep 2022 - 14 Sep 2022		MR LIM CHEN HERNG [DIR/CEO]				13 Sep 2022 - 13 Sep 2022		MR DANG TAI HOCK [SSH]			58.418
90%9												58.418
97 mb97 mb <th< td=""><td></td><td></td><td></td><td></td><td></td><td></td><td></td><td></td><td></td><td></td><td></td><td>58.355</td></th<>												58.355
DispDispBisMethod NetTone DisplicitDisp <td>07 Sep 2022 - 07 Sep 2022</td> <td></td> <td>MADAM KHO POH LIN [DIR/CEO]</td> <td>10</td> <td>113,436</td> <td>39.288</td> <td>12 Sep 2022 - 12 Sep 2022</td> <td>MYNEWS</td> <td>MR DANG TAI LUK [DIR/CEO]</td> <td>158</td> <td>398,071</td> <td>58.355</td>	07 Sep 2022 - 07 Sep 2022		MADAM KHO POH LIN [DIR/CEO]	10	113,436	39.288	12 Sep 2022 - 12 Sep 2022	MYNEWS	MR DANG TAI LUK [DIR/CEO]	158	398,071	58.355
97979797.00 <td></td> <td>58.355 58.355</td>												58.355 58.355
07 mm07 mm07 mm10 mm <th< td=""><td></td><td></td><td></td><td></td><td></td><td></td><td></td><td></td><td></td><td></td><td></td><td>58.335</td></th<>												58.335
97.99227 869 840 840 840 969.202.989.202 840 84046711405(85) 101 37.08 38.32 1289.202.1289.202 KGC EMPLOYES PROVENT IND BOARD [SH] 97 16.85 10.02 1289.202.1289.202 NETUS EMPLOYES PROVENT IND BOARD [SH] 360 13.29 1289.202.1289.202 NETUS EMPLOYES PROVENT IND BOARD [SH] 360 13.29 1289.202.1289.202 NETUS EMPLOYES PROVENT IND BOARD [SH] 360 13.29 1289.202.1289.202 NETUS EMPLOYES PROVENT IND BOARD [SH] 37.0 18.09 1289.202.1289.202 NETUS EMPLOYES PROVENT IND BOARD [SH] 37.0 18.09 1289.202.1289.202 NETUS EMPLOYES PROVENT IND BOARD [SH] 37.0 18.09 1289.202.1289.202 ORCAM METAN ESPLOYEENT IND BOARD [SH] 30.0 18.29 18.99 18.99 1289.202.1289.202 ORCAM METAN ESPLOYEENT IND BOARD [SH] 30.0 18.29												58.332
12 sp 202 - 1 sp 202KCKD <t< td=""><td></td><td></td><td></td><td></td><td></td><td></td><td></td><td></td><td></td><td></td><td></td><td>58.332 58.332</td></t<>												58.332 58.332
12 space 1 space KK EMPCORES PROVIEMENT FUND BOADD [SSH] 11 <td>12 Sep 2022 - 12 Sep 2022</td> <td></td> <td></td> <td></td> <td></td> <td></td> <td></td> <td></td> <td></td> <td>-</td> <td></td> <td>58.332</td>	12 Sep 2022 - 12 Sep 2022									-		58.332
99 99 2022 NLK EMPLOYES PROVIDENT FUND BOARD [SM] 7 11,88 10,37 08 98 9022-08 98 9022 NLSTL EMPLOYES PROVIDENT FUND BOARD [SM] 4 0,908 9202 08 98 2022-08 98 9022 NLK EMPLOYES PROVIDENT FUND BOARD [SM] 327 1180 1037 05 98 022-07 98 9022 NSTLE EMPLOYES PROVIDENT FUND BOARD [SM] 320 3209 09 58 9022-07 98 9022 NGSAM TAN SID ADT UM KUANG SA [SM] 757 124,95 48 96 12 58 9022-12 58 9022 ORCAM MSTAN SIEV CHIN [SM] 200 3820 599 09 58 9022-09 58 9022 NGSAM MLM LIMKANG WANG [SM] 757 124,95 4664 09 58 9022-09 58 9022 ORCAM MSTAN SIEV CHIN [SM] 400 13820 599 09 58 9022-09 58 9022 NGSAM MLM LIMKANG WANG [SM] 757 124,95 4564 09 58 9022-09 58 9022 ORCAM MSTAN SIEV CHIN [SM] 400 13820 599 09 58 9022-09 58 9022 NGSAM MLM LIMKANG WANG [SM] 757 1239 4567 1558 9022-01559 9022 ORVAM MSTAN SIEV CHIN [S												
Bes 2022 - 08 Beg 2022 RLK EMPROVEES PROVIDENT FUND BOARD [SsH] 23 111.80 10.7 07 Sep 2022 - 07 Sep 2022 NESTLE EMPLOYEES PROVIDENT FUND BOARD [SsH] 20.9 84.92 07 Sep 2022 - 07 Sep 2022 KLK EMPLOYEES PROVIDENT FUND BOARD [SsH] -522 11.84 12 Sep 2022 - 12 Sep 2022 OCKASH MIST AN SERV CHIN [SSH] 20 138.221 52 Sep 202 09 Sep 2022 - 09 Sep 2022 KOSAN TAN SED ADTO' LUM KUANG SAL [DIP/CEG] 75 124.81 4660 09 Sep 2022 - 09 Sep 2022 OCKASH MITAN SERV CHIN [SSH] 0 138.201 52.992 09 Sep 2022 - 09 Sep 2022 KOSAN MILIM KUANG WANG [SSH] 75 124.15 46.66 09 Sep 2022 - 09 Sep 2022 OCKASH MITAN SERV CHIN [ISSH] 0 138.201 52.992 09 Sep 2022 - 09 Sep 2022 KOSAN MILIM KUANG WANG [SSH] 75 124.91 46.67 15 Sep 2022 - 15 Sep 2022 OLCKASH MITAN SERV CHIN [ISSH] 0.0 138.20 52.992 09 Sep 2022 - 09 Sep 2022 KOSAN MILIM KUANG WANG [SSH] 75 123.91 45.972 15 S										-		
09 Sep 2022 KOSSAN TAN SRI DATO LIM KUANG SIA (SSH) 775 1,249,515 48.969 12 Sep 2022 0 CNCASH MR TAN SEW CHIN (SH) 20 138,221 52.999 09 Sep 2022 KOSSAN TAN SRI DATO LIM KUANG SIA ([SKH] 775 1,249,515 48.969 12 Sep 2022 0 CNCASH MR TAN SEW CHIN (SH) 20 138,221 52.999 09 Sep 2022 KOSSAN MR LIM KUANG VANG (SSH) 775 1,241,514 48.66 09 Sep 2022 0 CNCASH MR TAN SEW CHIN (SH) 40 138,201 52.999 09 Sep 2022 KOSSAN MR LIM KUANG VANG (SSH) 775 1,241,514 48.65 09 Sep 2022 0 CNCASH MR TAN SEW CHIN (SH) 40 138,201 52.999 09 Sep 2022 KOSSAN MR LIM KUANG VANG (SSH) 775 1,243,164 48.57 15 Sep 2022 0 CNCASH MR TAN SEW CHIN (SH) 12.40 14.999 52.999 0222 0 Sep 2022 0 CNCASH MR TAN SEW CHIN (SH) 12.44 54.999 52.999 0222 0 CNCASH MR TAN SEW CHIN (SH) 12.44 54.999 52.999 0222 0 CNCASH MR TAN SEW CHIN (SH) 12.49			· · ·							-14		
99 98 2022 09 89 2022 KOSAN TAN SID ATO LIM KUANG SIA [DIR/CEO] 75 1,24,518 48,640 12 89 2022 - 10 89 2022 OCNCASH M TAN SIEW CHIN [DIR/CEO] 40.0 138,211 52 99 09 89 2022 09 89 2022 KOSAN M ELIM KUANG WANG [SSH] 75 1,24,151 46.66 09 89 2022 - 09 89 2022 OCNCASH M RTAN SIEW CHIN [DIR/CEO] 40.0 138,201 52 99 09 89 2022 - 09 89 2022 KOSAN M ELIM KUANG WANG [SSH] 75 1,24,108 46.64 09 59 2022 - 09 89 2022 OCNCASH M RTAN SIEW CHIN [DIR/CEO] 40.0 138,201 52 99 09 89 2022 - 09 89 2022 KOSAN M ELIM LING WANG [SSH] 75 1,24,018 45.67 15 89 2022 - 15 89 2022 OLYMPA TAN SIE DATO YAP YONG SEONG [SH] 1,244 54.099 52.86 09 89 2022 - 13 89 2022 KSEN M ELIM ENG MAN HWA [SSH] 75 1,23,218 45.77 15 89 2022 - 15 89 2022 OLYMPA TAN SIE DATO YAP YONG SEONG [SH] 1,244 54.097 52.86 09 89 2022 - 13 89 2022 KSEN M EL ME NKI MANKI WANG ISH 167 1,082 8.81 15 89 2022 - 15 89 2022 OLYMPA DATO SIN YAP WEE KAT [SH]												52.999
99 98 2022 09 98 2022 KOSAN MRLIM KUANG WANG (SH) 75 1241,51 48.65 99 98 2022 09 98 2022 OCNCASH MRTAN SIEW CHIN [SSH] 40. 18.201 52.922 09 98 2022 09 98 2022 KOSAN MRLIM KUANG YONG [SSH] 75 1241,51 48.65 99 89 2022 09 8ep 2022 OCNCASH MRTAN SIEW CHIN [SR/CE] 40. 18.201 52.922 09 8ep 2022 09 8ep 2022 KOSAN MRLIM KUANG YONG [SSH] 75 12.40,70 48.65 99 8ep 2022 09 8ep 2022 OCNCASH MRTAN SIEW CHIN [SR/CE] 40.90 82.992 09 8ep 2022 19 8ep 2022 KSSAN KSSAN MALDUNSK (MS SN BHD [SSH] 75 12.49,70 15.89 2022 15 8ep 2022 OLYMPIA TANS IDAT YAP VYONS ECKO [SIF] 12.44 64.097 52.865 09 8ep 2022 19 8ep 2022 KSK MR HAD CHUK KAN (KE CHONG,ING) [DIR/CE] 45 63.81 15.89 2022 15 8ep 2022 OLYMPIA TANS IDAT YAP VYE KE AT [SIF] 12.44 64.096 52.864 12 8ep 2022 13 8ep 2022 KSK MR YAP CHEE KHENG [SIF] 12.44 63.984 15.89 2022 15 8ep 2022 OLYMPIA DAT SIF YAP												
09 Sep 2022 KOSAN MR LIM LENG BUNG [SSH] 775 1,240,708 48.64 09 Sep 2022 OCNCASH MR TAN SIEW CHIN [DIR/CE0] 40 138,201 52,902 09 Sep 2022 KOSSAN KOS	09 Sep 2022 - 09 Sep 2022	KOSSAN	MR LIM KUANG WANG [SSH]	775	1,241,618	48.66	09 Sep 2022 - 09 Sep 2022	OCNCASH	MR TAN SIEW CHIN [SSH]	40	138,201	52.992
09 Sep 2022 KOSSAN KSTAT OF LATE MR LIM KWAN HWA [SSH] 75 1239,318 48.57 15 Sep 2022 - 15 Sep 2022 01YMPIA TAN SRI DATO YAP YONG SEONG [DIR/CEO] 12.94 50.999 52.854 09 Sep 2022 - 12 Sep 2022 KSEKA M R HO CHUNG KAN (HE CHONG,JUNG) [DIR/CEO] 45 96 0.277 15 Sep 2022 - 15 Sep 2022 01YMPIA DATO SRI YAP WEE KEAT [DIR/CEO] 1.294 50.996 52.864 12 Sep 2022 - 12 Sep 2022 KSCA M R YAP CHEE KHENG [DIR/CEO] 167 1.082 8.381 15 Sep 2022 - 15 Sep 2022 01YMPIA DATO SRI YAP WEE KEAT [DIR/CEO] 1.294 50.996 52.864 12 Sep 2022 - 12 Sep 2022 KSCA M R YAP CHEE KHENG [DIR/CEO] 164 1.660 8.381 15 Sep 2022 - 15 Sep 2022 01YMPIA DATU KYAP WEE KEAT [ShH] 1.294 50.994 52.864 12 Sep 2022 - 13 Sep 2022 LAYHONG DATO YAP HOONG CHAI [ShH] 2.900 302.84 8.381 15 Sep 2022 - 15 Sep 2022 01												52.992
09 Sep 2022 0 Sep 2022 KSSAN ESTATE OF LATE MR LIM KWAN HWA [SSH] 775 1.293, 18 48.57 15 Sep 2022 1 S sep 2022 VLMPIA TAN SRI DATO YAP YONG SEONG [DIR/CEO] 1.294 54.097 52.856 09 Sep 2022 13 Sep 2022 KSGN MR HO CHUNG KAIN (HE CHONGJING) [DIR/CEO] 45 96 0.277 15 Sep 2022 15 Sep 2022 0LVMPIA DATO SRI YAP WEE KAET [DIR/CEO] 1.294 540,986 52.864 12 Sep 2022 12 Sep 2022 KSGN MR YAP CHEE KHENG [DIR/CEO] 167 10.862 8.81 15 Sep 2022 15 Sep 2022 0LVMPIA DATO SRI YAP WEE KAET [SSH] 1.294 540,986 52.864 12 Sep 2022 13 Sep 2022 KSGN DR LIM PANG KIAM [SSH] 167 10.862 8.81 15 Sep 2022 15 Sep 2022 0LVMPIA DATO SRI YAP WEE KAET [SSH] 1.294 540,942 52.864 12 Sep 2022 13 Sep 2022 LSSC DR LIM PANG KIAM [SSH] 167 10.862 8.81 15 Sep 2022 15 Sep 2022 0LVMPIA DATO KAP WEE KAT [SSH] 1.294 540,942 52.864 14 Sep 2022 14 Sep 2022 LAYHONG DATO YAP HOONG CHAI [SSH] 2.900 32.44 48.32 15 Sep 2022 0.05 Sep 2022 0RGABIO <td< td=""><td></td><td></td><td></td><td></td><td></td><td></td><td></td><td></td><td></td><td></td><td></td><td>52.992 52.865</td></td<>												52.992 52.865
12 Sep 2022 KSSC MR YAP CHEE KHENG [SSH] 167 10.862 8.381 12 Sep 2022 KSSC MR YAP CHEE KHENG [DIR/CEO] 167 10.862 8.381 12 Sep 2022 KSSC MR YAP CHEE KHENG [DIR/CEO] 167 10.862 8.381 12 Sep 2022 LSSC DR LIM PANG KIAM [SSH] 166 10.602 8.18 14 Sep 2022 LAYHONG DATO' YAP HOONG CHAI [DIR/CEO] 2.900 302,284 40.832 14 Sep 2022 LAYHONG DATO' YAP HOONG CHAI [SSH] 2.900 274,174 37.035 14 Sep 2022 LAYHONG DATO' YAP HOONG CHAI [SSH] 2.900 274,174 37.035 14 Sep 2022 LAYHONG DATO' YAP HOONG CHAI [SSH] 2.900 184,790 24.961 12 Sep 2022 LAYHONG DATO' YAP HONG HON [DIR/CEO] 2.900 184,790 24.961 08 Sep 2022 0R GABIO MR EAN YONG HEN YONG HAN KHAN [SSH] 400 153.946 62.11 12 Sep 2022 LAYHONG DATO' YAP CHOR HOW [DIR/CEO] 2.900 66.294 59.46 08			ESTATE OF LATE MR LIM KWAN HWA [SSH]				15 Sep 2022 - 15 Sep 2022		TAN SRI DATO' YAP YONG SEONG [DIR/CEO]	-		52.865
12 Sep 2022 12 Sep 2022 KSC MR YAP CHEE KHENG [DIR/CE0] 167 10.862 8.381 15 Sep 2022 15 Sep 2022 OLYMPIA DATUK YAP WEE CHUN [SSH] 1294 540,942 52.86 12 Sep 2022 13 Sep 2022 KSC DR LIM PANG KIAM [SSH] 146 10.602 8.18 15 Sep 2022 15 Sep 2022 OLYMPIA PUAN SRI DATIN LEONG LI NAR [SSH] 1.944 540,942 52.86 14 Sep 2022 14 Sep 2022 LAYHONG DATO' YAP HOONG CHAI [DIR/CE0] 2.900 274,174 37.035 08 Sep 2022 0 Sep 2022 ORGABIO MR EAN YONG HIEN YOON [SSH] 400 15.94.06 62.11 14 Sep 2022 14 Sep 2022 LAYHONG DATO' YAP HONG CHAI [DIR/CE0] 2.900 184.790 24.961 08 Sep 2022 08 Sep 2022 ORGABIO MR EAN YONG HIEN YOON [DIR/CE0] 400 15.39.6 62.11 12 Sep 2022 13 Sep 2022 LAYHONG DATO' YAP CHOR HOW [DIR/CE0] 2.900 844 0.52 08 Sep 2022 08 Sep 2022 ORGABIO MR EAN YONG HIEN YOON [DIR/CE0] 400 15.39.6 62.11 12 Sep 2022 13 Sep 2022 LAYHONG DATIN LOW WEE CHIN [DIR/CE0] 290			· /· ·									52.864
12 sep 2022 - 13 sep 2022 KSC DR LIM PANG KIAM [SSH] 146 10.602 8.18 15 sep 2022 - 15 sep 2022 OLYMPIA PUAN SRI DATIN LEONG LI NAR [SSH] 1.294 54.092 52.7 14 sep 2022 - 14 sep 2022 LAYHONG DATO' YAP HOONG CHAI [DIR/CEO] 2,900 302,84 40.832 15 sep 2022 - 15 sep 2022 OLYMPIA DUTA EQUITIES SDN BHD [SSH] 1.294 56.90 56.91 14 sep 2022 - 14 sep 2022 LAYHONG INNOFARM SDN. BHD [SSH] 2,900 184.79 24.91 05.82 06.8610 MREAN YONG HIEN YONG [SH] -400 15.94 51.91 14 sep 2022 - 13 sep 2022 LAYHONG DATO' YAP CHOR HOW [DIR/CEO] -2,900 844 0.52 06.862 06.										<u> </u>		-
1 A SP 2022 - 14 Sep 2022 AVHONG DATO' YAP HOONG CHAI [SSH] 2,900 274,74 37.03 08 Sep 2022 - 08 Sep 2022 0RGABI MR EAN YONG HIEN YONG HIEN YONG [SH] -400 15.9.46 5.1 1 4 Sep 2022 - 14 Sep 2022 LAYHONG DATO' YAP HOONG CHAI [SSH] 2,900 184,790 24,961 08 Sep 2022 - 08 Sep 2022 0RGABI MR EAN YONG HIEN YONG HAN KHIAN [SSH] -400 15.3,966 5.1 1 4 Sep 2022 - 13 Sep 2022 LBICAP DATIN LOW WEE CHIN [DIR/CED] 290 66.294 59.46 08 Sep 2022 - 08 Sep 2022 0RGABI MR EAN YONG HIEN YONG HIEN YONG [IBR/CED] -400 15.3,966 5.9,962 5.										-		
1 A Sp 2022 - 14 Sep 2022 AVHON INNOFARM SDN. BHD. [SSH] 2,900 184,790 24,961 08 Sep 2022 - 08 Sep 2022 0RGABI MR EAN YONG HAN KHIAN [SSH] -400 153,966 56,11 1 4 Sep 2022 - 14 Sep 2022 LAYHON DATO YAP CHOR HOW [DIR/CED] -2,900 384 0.52 08 Sep 2022 - 08 Sep 2022 0RGABI MR EAN YONG HAN KHIAN [SSH] -400 153,966 56,910 1 2 sep 2022 - 13 Sep 2022 BICAP DATIN LOW WEE CHIN [DIR/CED] 90 66,294 59,46 08 Sep 2022 - 08 Sep 2022 0RGABI MR EAN YONG HAN KHIAN [SSH] -400 153,946 51,946										-		
14 Sep 2022 - 14 Sep 2022 LAYHONG DATO' YAP CHOR HOW [DIR/CED] -2.900 384 0.052 08 Sep 2022 - 08 Sep 2022 0RGABIO MR EAN YONG HIEN YOON [DIR/CED] -400 153,946 6.211 12 Sep 2022 - 13 Sep 2022 LBICAP DATIN LOW WEE CHIN [DIR/CED] 290 66.294 59.46 08 Sep 2022 - 08 Sep 2022 0RGABIO MR EAN YONG HIEN YOON [DIR/CED] -400 153,946 6.211 12 Sep 2022 - 13 Sep 2022 LBICAP MISS NG POOLMUN [SSH] 290 66.294 59.46 08 Sep 2022 - 08 Sep 2022 0RGABIO MR EAN YONG HIEN YONG JIR/CED] -400 153,946 6.211 12 Sep 2022 - 13 Sep 2022 LBICAP DATO NG CHIN HENG [SSH] 290 66.294 59.46 08 Sep 2022 - 08 Sep 2022 0RGABIO MR EAN YONG HEN LOEN [SSH] -400 153,946 6.211 12 Sep 2022 - 13 Sep 2022 LBICAP DATO NG CHIN HENG [SIN JCAPCIO 290 66.294 59.46 08 Sep 2022 - 08 Sep 2022 0RGABIO MR EAN YONG HEN LOEN [DIR/CED] -400 153,946 6.211 12 Sep 2022 - 13 Sep 2022 LBICAP DATO' NG CHIN HENG [DIR/CED] 290 66.294 59.46 08 Sep 2022 - 08 Sep 2022 0RGABI										-		
12 Sep 2022 - 13 Sep 2022 LBICAP MISS NG POOLMUN [SSH] 290 66.294 59.46 08 Sep 2022 - 08 Sep 2022 0RGABIO MR EAN YONG HEN LOEN [SSH] -400 153.946 62.11 12 Sep 2022 - 13 Sep 2022 LBICAP DATO'NG CHIN HENG [SSH] 290 66.294 59.46 08 Sep 2022 - 08 Sep 2022 0RGABIO MR EAN YONG HEN LOEN [SSH] -400 153.946 62.11 12 Sep 2022 - 13 Sep 2022 LBICAP DATO'NG CHIN HENG [SIF] 290 66.294 59.46 08 Sep 2022 - 08 Sep 2022 0RGABIO MR EAN YONG HEN LOEN [SIF] -400 153.946 62.11 12 Sep 2022 - 13 Sep 2022 LBICAP DATO'NG CHIN HENG [DIR/CEO] 290 66.294 59.46 08 Sep 2022 - 08 Sep 2022 0RGABIO MR EAN YONG HEN LOEN [DIR/CEO] -400 153.946 62.11 12 Sep 2022 - 13 Sep 2022 LBICAP DATO'NG CHIN HENG [DIR/CEO] 290 66.294 59.46 08 Sep 2022 - 08 Sep 2022 0RGABIO MR EAN YONG HEN LOEN [DIR/CEO] -400 153.946 62.11 12 Sep 2022 - 13 Sep 2022 LBICAP DATO' EAN YONG TIN SIN [DIR/CEO] -400 153.946 62.11 13 Sep 2022 - 08 Sep 2022 O												
12 Sep 2022 - 13 Sep 2022 LBICAP DATO'NG CHIN HENG [SSH] 290 66.294 59.46 08 Sep 2022 - 08 Sep 2022 0RGABIO MISS EAN YONG SIK SIEW [SSH] -400 59.396 62.11 12 Sep 2022 - 13 Sep 2022 LBICAP DATO'NG CHIN HENG [SIK] 290 66.294 59.46 08 Sep 2022 - 08 Sep 2022 0RGABIO MISS EAN YONG SIK SIEW [SSH] -400 59.396 62.11 12 Sep 2022 - 13 Sep 2022 LBICAP DATO'NG CHIN HENG [DIR/CEO] 290 66.294 59.46 08 Sep 2022 - 08 Sep 2022 0RGABIO MISS EAN YONG SIK SIEW [SSH] -400 59.396 62.11 12 Sep 2022 - 13 Sep 2022 LBICAP DATO'NG CHIN HENG [DIR/CEO] 290 66.294 59.46 08 Sep 2022 - 08 Sep 2022 0RGABIO MIRE AN YONG TIN SIN [DIR/CEO] -400 59.396 62.11 DISclaimer: The Information Insider Activity is extracted from www.shareinvestor.com/studer trades. The information is provided as a service to read-constitute financial advice and/or any investor. 59.396 62.11												
12 Sep 2022 - 13 Sep 2022 LBICAP DATIN LOW WEE CHIN [SSH] 290 66.294 59.46 08 Sep 2022 - 08 Sep 2022 ORGABIO MR EAN YONG HEN LOEN [DIR/CE0] -400 15.3.946 62.11 12 Sep 2022 - 13 Sep 2022 LBICAP DATO'NG CHIN HENG [DIR/CE0] 290 66.294 59.46 08 Sep 2022 - 08 Sep 2022 ORGABIO MR EAN YONG HEN LOEN [DIR/CE0] -400 15.3.946 62.11 Disclaimer: The Information in Insider Activity is extracted from <u>www.shareinvestor.com/fundamental/insider_trades.</u> The information on this page is provided as a service to readers. It does not constitute financial advice and/or any investment recommendations. We constitute financial advice and/or any investment recommendation. SW 2002 - 08 Sep 2022 - 08 Sep 2022 08 Sep 2022 - 08 Sep												
Disclaimer: The Information in Insider Activity is extracted from www.shareinvestor.com/fundamental/insider_trades. The information on this page is provided as a service to readers. It does not constitute financial advice and/or any investment recommendations. We												
lisclaimer: The Information in Insider Activity is extracted from www.shareinvestor.com/fundamental/insider_trades. The information on this page is provided as a service to readers. It does not constitute financial advice and/or any investment recommendations. W assume no liability for damages resulting from or arising out of the use of such information. Whilst every effort is made to ensure accuracy, the information presented is not the official record of shareholder filings. Readers are advised to read the original to read the original to read the original to ensure accuracy.												
	Disclaimer: The Information i assume no liabili	in Insider Ac ty for damac	tivity is extracted from <u>www.shareinvestor.com/fundame</u> ges resulting from or arising <u>out of the use of such inforr</u>	ntal/insider mation. Wh	r <u>trades</u> . The ilst everv ef	e informatio fort is made	In on this page is provided as a se to ensure accuracy, the informat	rvice to read	ers. It does not constitute financial advice and/or any inv d is not the official record of shareholder filings. Readers	estment re are advise	commendat d to read th	tions. We le original

INSIDER ACTIVITY

Invest |29

Bought

/ (Sold) ['000]

Total

-429

-799

-608

-651

2,500

2,500

20

70

70

70

70

6,725 3,150

-247

37

25

20

49

55

4,300

-100

-20

0.6

-2.911

-1,425

596 -1,305

219

-1,240

-2,019

-916

-1,308

-1,484

-2,506

300

-833

2,420

-100

-100

25

25

500

500

500

500

500

500

500

500

28 159

10

112

281

100

-139

-217

-15

-5,500

-5,500

-5,500

-5,500

51

51

51

51

230

230

230

230

183

183

183

183

275

275

275

275

-50

20

20

140

870 843

256

390

390

-75 -1,468

20,000

-2,500

-2,500

-75,000

-31

393

83

No. of Shares

After Trade ['000] %

Held

8.582

5.232

5.283

8.61

5.322 29.183

28.762

46.45

53.816

53.816

53.53

53.53

6.58

5.374 8.32

8.32

11.796

11.794

11.791

11.785

4.693

15.66 1.024

5.534

9.416

5.534

9.575

5.513

9.653

5.48

9.724

10.323

18.346

10.377

18.37

10.411

18.409

10.412

18.475

26.323

9.683

9.683

70.677

70.677

83.551 21.939

21.903

21.903

21.867

21.867

21.831

21.831

21.794

12.485

12.483

12.469 12.468

10.337

10.325

9.132

9.13

9.164

9.216

60.091

60.091

60.003

60.003

36.131

36.131

36.131

36.131

36.113

36.113

36.113

36.113

36.031

36.031

36.031

36.031

35.966

35.966

35.966 35.966

3.224

0.016

4.414

60

60

6.803

6.799

36.153 35.973

5.012

5.012

5.29

5.669

5.669

Total

134,090

81,740

82,539

83,147

134,518

194,817

192,002

116,312

134,759

134,759

134,244

134,044

36,695

29,970

406,719

406,967

98,773

98,748

98,728

98,679

39,600

900,969

3,968

101,636

172.942

101,635

175,852

101,242

177,277

100,647

178,582

391,004

694,881

393,023

695,796

394,331

697,281

394,362

699,786

17,136

11,397

11,397

117,323

117,323

380,951

302,799

302,299

302,299

301,799

301,799

301.299

301,299

300,799

145,863

45,835

145,675

145,665

248,860

248.579

37,879

37,872

38,010

38,227

661,821

661,821

660,844

660,844

101.203

101,203

101,203

101,203

101,152

101,152

101,152

101,152

100.922

100,922

100,922

100,922

100,739

100,739

100,739

100,739 123,699

600

33,590

95,141

95,141

231,983

231,844

169,236

168,393

18.950

18,950

20,000

621,503

621,578

Notice Deried is 11 Center	Notice Period is 11 September – 17 September 2022					Notice Period is 11 September – 17 September 2022			
Effective Change Date	Stock Name	Buyer/ Seller Name [Classification]	Bought / (Sold) ['000]	No. of S After 1 ['00	Trade 00]	Effective Change Date	Stock Name	Buyer/ Seller Name [Classification]	
			Total	Total	% Held				
08 Sep 2022 - 08 Sep 2022	ORGABIO	MR EAN YONG HIEN CHAL [SSH]	-400	153,946	62.11	13 Sep 2022 - 13 Sep 2022	SKPRES	KUMPULAN WANG PERSARAAN (DIPERBADANKAN) [SSH]	
08 Sep 2022 - 08 Sep 2022	ORGABIO PARAGON	DATO' EAN YONG TIN SIN [SSH]	-400 832	153,946 40,812	62.11 48.684	09 Sep 2022 - 09 Sep 2022	SKPRES SKPRES	EMPLOYEES PROVIDENT FUND BOARD [SSH]	
09 Sep 2022 - 13 Sep 2022 09 Sep 2022 - 13 Sep 2022	PARAGON	MR KOON HOI CHUN [DIR/CEO] MR KOON HOI CHUN [SSH]	832	40,812	48.684	08 Sep 2022 - 08 Sep 2022 09 Sep 2022 - 09 Sep 2022	SKPRES	EMPLOYEES PROVIDENT FUND BOARD [SSH] KUMPULAN WANG PERSARAAN (DIPERBADANKAN) [SSH]	
12 Sep 2022 - 12 Sep 2022	PBBANK	EMPLOYEES PROVIDENT FUND BOARD [SSH]	999	2,905,783	14.97	07 Sep 2022 - 07 Sep 2022	SKPRES	EMPLOYEES PROVIDENT FUND BOARD [SSH]	
09 Sep 2022 - 09 Sep 2022	PBBANK	EMPLOYEES PROVIDENT FUND BOARD [SSH]	1,119	2,904,784	14.96	13 Sep 2022 - 13 Sep 2022	SLVEST	MR LIM CHIN SIU [DIR/CEO]	
08 Sep 2022 - 08 Sep 2022 07 Sep 2022 - 07 Sep 2022	PBBANK PBBANK	EMPLOYEES PROVIDENT FUND BOARD [SSH] EMPLOYEES PROVIDENT FUND BOARD [SSH]	943 4,175	2,903,664	14.96 14.95	13 Sep 2022 - 13 Sep 2022	SLVEST	MR TAN CHYI BOON [DIR/CEO]	
12 Sep 2022 - 12 Sep 2022	PEBANK	EMPLOYEES PROVIDENT FUND BOARD [SSH] EMPLOYEES PROVIDENT FUND BOARD ("EPF BOARD") [SSH]	-1,142	2,902,722 683,545	8.544	14 Sep 2022 - 14 Sep 2022 12 Sep 2022 - 14 Sep 2022	SMILE	SMILE-LINK RESOURCES (M) SDN BHD [SSH] DATO DR. WONG RUEN YUAN [DIR/CEO]	
09 Sep 2022 - 09 Sep 2022	PCHEM	EMPLOYEES PROVIDENT FUND BOARD ("EPF BOARD") [SSH]	2,503	684,687	8.559	12 Sep 2022 - 14 Sep 2022	SMILE	DATO DR. WONG RUEN YUAN [SSH]	
08 Sep 2022 - 08 Sep 2022	PCHEM	EMPLOYEES PROVIDENT FUND BOARD ("EPF BOARD") [SSH]	3,628	682,184	8.527	12 Sep 2022 - 14 Sep 2022	SMILE	DATIN WONG CHIEN YUE [SSH]	
07 Sep 2022 - 07 Sep 2022 07 Sep 2022 - 07 Sep 2022	PCHEM PENTA	EMPLOYEES PROVIDENT FUND BOARD ("EPF BOARD") [SSH] EMPLOYEES PROVIDENT FUND BOARD [SSH]	5,054 396	678,556 58,161	8.482 8.177	12 Sep 2022 - 14 Sep 2022 26 Aug 2022 - 01 Sep 2022	SMILE SNTORIA	DATIN WONG CHIEN YUE [DIR/CEO] TWL CAPITAL BERHAD [SSH]	
12 Sep 2022 - 12 Sep 2022	PETGAS	EMPLOYEES PROVIDENT FUND BOARD [SSH]	3	275,451	13.921	25 Aug 2022 - 25 Aug 2022	SNTORIA	TWL CAPITAL BERHAD [SSH]	
09 Sep 2022 - 09 Sep 2022	PETGAS	EMPLOYEES PROVIDENT FUND BOARD [SSH]	413	275,448	13.92	08 Sep 2022 - 08 Sep 2022	SUNWAY	EMPLOYEES PROVIDENT FUND BOARD [SSH]	
08 Sep 2022 - 08 Sep 2022	PETGAS	EMPLOYEES PROVIDENT FUND BOARD [SSH]	600	275,035	13.9	07 Sep 2022 - 07 Sep 2022	SUNWAY	EMPLOYEES PROVIDENT FUND BOARD [SSH]	
07 Sep 2022 - 07 Sep 2022 12 Sep 2022 - 12 Sep 2022	PETGAS PPB	EMPLOYEES PROVIDENT FUND BOARD [SSH] EMPLOYEES PROVIDENT FUND BOARD [SSH]	239 -592	274,435 153,862	13.869 10.816	12 Sep 2022 - 12 Sep 2022 09 Sep 2022 - 09 Sep 2022	TAKAFUL TAKAFUL	EMPLOYEES PROVIDENT FUND BOARD [SSH] EMPLOYEES PROVIDENT FUND BOARD [SSH]	
09 Sep 2022 - 09 Sep 2022	PPB	EMPLOYEES PROVIDENT FUND BOARD [SSH]	-66	154,453	10.857	08 Sep 2022 - 08 Sep 2022	TAKAFUL	EMPLOYEES PROVIDENT FUND BOARD [SSH]	
08 Sep 2022 - 08 Sep 2022	PPB	EMPLOYEES PROVIDENT FUND BOARD [SSH]	-106	154,519	10.862	07 Sep 2022 - 07 Sep 2022	TAKAFUL	EMPLOYEES PROVIDENT FUND BOARD [SSH]	
07 Sep 2022 - 07 Sep 2022	PPB	EMPLOYEES PROVIDENT FUND BOARD [SSH]	-410	154,625	10.869	12 Sep 2022 - 12 Sep 2022	TDEX	YTM DATO' SERI DIRAJA TAN SRI TENGKU ABDUL HAMID THANI IBNI ALMARHUM SULTAN BADLISHAH [DIR/CEO]	
13 Sep 2022 - 13 Sep 2022 13 Sep 2022 - 13 Sep 2022	PWROOT PWROOT	MR WONG TAK KEONG [SSH] MR WONG TAK KEONG [DIR/CEO]	240 240	41,036 41,036	9.858 9.858	07 Sep 2022 - 07 Sep 2022	TENAGA	EMPLOYEES PROVIDENT FUND BOARD [SSH]	
13 Sep 2022 - 13 Sep 2022	PWROOT	KUMPULAN WANG PERSARAAN (DIPERBADANKAN) [SSH]	-124	28,262	6.789	07 Sep 2022 - 07 Sep 2022	TGUAN	DATO' ANG POON KHIM [DIR/CEO]	
13 Sep 2022 - 13 Sep 2022	PWROOT	MR WONG TAK KEONG [DIR/CEO]	240	11,688	24.223	14 Sep 2022 - 14 Sep 2022	TIMECOM	KUMPULAN WANG PERSARAAN (DIPERBADANKAN) ("KWAP") [SSH]	
13 Sep 2022 - 13 Sep 2022	PWROOT	MR WONG TAK KEONG [SSH]	240	11,688	24.223	12 Sep 2022 - 12 Sep 2022	TIMECOM	EMPLOYEES PROVIDENT FUND BOARD [SSH]	
12 Sep 2022 - 12 Sep 2022 09 Sep 2022 - 09 Sep 2022	PWROOT PWROOT	KUMPULAN WANG PERSARAAN (DIPERBADANKAN) [SSH] KUMPULAN WANG PERSARAAN (DIPERBADANKAN) [SSH]	-76 -250	28,386 28,462	6.823 6.842	13 Sep 2022 - 13 Sep 2022	TIMECOM	KUMPULAN WANG PERSARAAN (DIPERBADANKAN) ("KWAP") [SSH]	
08 Sep 2022 - 08 Sep 2022	PWROOT	KUMPULAN WANG PERSARAAN(DIPERBADANKAN) [SSH]	-250	28,712	6.902	09 Sep 2022 - 09 Sep 2022	TIMECOM	EMPLOYEES PROVIDENT FUND BOARD [SSH]	
12 Sep 2022 - 12 Sep 2022	QL	EMPLOYEES PROVIDENT FUND BOARD [SSH]	-2,052	136,881	5.625	12 Sep 2022 - 12 Sep 2022	TIMECOM	KUMPULAN WANG PERSARAAN (DIPERBADANKAN) ("KWAP") [SSH]	
08 Sep 2022 - 08 Sep 2022 07 Sep 2022 - 07 Sep 2022	QL QL	EMPLOYEES PROVIDENT FUND BOARD [SSH] EMPLOYEES PROVIDENT FUND BOARD [SSH]	-2,401 -1,515	138,934 141,335	5.709 5.808	08 Sep 2022 - 08 Sep 2022	TIMECOM	EMPLOYEES PROVIDENT FUND BOARD [SSH]	
12 Sep 2022 - 12 Sep 2022	RCECAP	TAN SRI AZMAN HASHIM [SSH]	170	428,237	5.808	09 Sep 2022 - 09 Sep 2022	TIMECOM	KUMPULAN WANG PERSARAAN (DIPERBADANKAN) ("KWAP") [SSH]	
12 Sep 2022 - 12 Sep 2022	RCECAP	AMCORP GROUP BERHAD [SSH]	170	392,841	53.639	07 Sep 2022 - 07 Sep 2022	TIMECOM	EMPLOYEES PROVIDENT FUND BOARD [SSH]	
12 Sep 2022 - 12 Sep 2022	RCECAP	CLEAR GOAL SDN BHD [SSH]	170	392,841	53.639	14 Sep 2022 - 14 Sep 2022	тм	KUMPULAN WANG PERSARAAN (DIPERBADANKAN) [SSH]	
12 Sep 2022 - 12 Sep 2022 08 Sep 2022 - 08 Sep 2022	RCECAP RCECAP	CEMPAKA EMPAYAR SDN BHD [SSH] TAN SRI AZMAN HASHIM [SSH]	170 90	392,841 428,067	53.639 58.449	12 Sep 2022 - 12 Sep 2022	TM	EMPLOYEE PROVIDENT FUND BOARD (EPF BOARD) [SSH]	
08 Sep 2022 - 08 Sep 2022	RCECAP	CLEAR GOAL SDN BHD [SSH]	90	392,671	53.616	13 Sep 2022 - 13 Sep 2022 09 Sep 2022 - 09 Sep 2022	TM TM	KUMPULAN WANG PERSARAAN (DIPERBADANKAN) [SSH] EMPLOYEE PROVIDENT FUND BOARD (EPF BOARD) [SSH]	
08 Sep 2022 - 08 Sep 2022	RCECAP	AMCORP GROUP BERHAD [SSH]	90	392,671	53.616	12 Sep 2022 - 12 Sep 2022	тм	KUMPULAN WANG PERSARAAN (DIPERBADANKAN) [SSH]	
08 Sep 2022 - 08 Sep 2022	RCECAP	CEMPAKA EMPAYAR SDN BHD [SSH]	90	392,671	53.616	08 Sep 2022 - 08 Sep 2022	тм	EMPLOYEE PROVIDENT FUND BOARD (EPF BOARD) [SSH]	
12 Sep 2022 - 12 Sep 2022 12 Sep 2022 - 12 Sep 2022	REVENUE	ENCIK NOR AZZAM BIN ABDUL JALIL [DIR/CEO]	-15 1	130 1,760,379	0.027 41.794	09 Sep 2022 - 09 Sep 2022	TM	KUMPULAN WANG PERSARAAN (DIPERBADANKAN) [SSH]	
09 Sep 2022 - 09 Sep 2022	RHBBANK	EMPLOYEES PROVIDENT FUND BOARD [SSH]	1,000	1,760,377	41.794	07 Sep 2022 - 07 Sep 2022 01 Sep 2022 - 01 Sep 2022	TM TOCEAN	EMPLOYEE PROVIDENT FUND BOARD (EPF BOARD) [SSH] KUMPULAN KENDERAAN MALAYSIA BERHAD [SSH]	
08 Sep 2022 - 08 Sep 2022	RHBBANK	EMPLOYEES PROVIDENT FUND BOARD [SSH]	1,323	1,759,377	41.77	08 Sep 2022 - 08 Sep 2022	TOYOVEN	MR LIM GUAN LEE [SSH]	
07 Sep 2022 - 07 Sep 2022	RHBBANK	EMPLOYEES PROVIDENT FUND BOARD [SSH]	-618	1,758,055	41.738	08 Sep 2022 - 08 Sep 2022	TOYOVEN	MR LIM GUAN LEE [DIR/CEO]	
09 Sep 2022 - 09 Sep 2022 09 Sep 2022 - 09 Sep 2022	SANICHI SANICHI	DATO' SRI DR PANG CHOW HUAT [DIR/CEO] DATO' SRI DR PANG CHOW HUAT [SSH]	24,360 24,360	97,991 97,991	6.984 6.984	09 Sep 2022 - 09 Sep 2022	TRIMODE	DATO' HEW HAN SENG [SSH]	
13 Sep 2022 - 13 Sep 2022	SAPIND	MR KOH KOK HOOI [SSH]	6	5,303	7.286	09 Sep 2022 - 09 Sep 2022 12 Sep 2022 - 12 Sep 2022	TRIMODE TROP	DATO' HEW HAN SENG [DIR/CEO] TAN SRI DATO' TAN CHEE SING [DIR/CEO]	
12 Sep 2022 - 12 Sep 2022	SAPIND	MR KOH KOK HOOI [SSH]	20	5,297	7.278	15 Sep 2022 - 15 Sep 2022	TSH	TAN AIK PEN [DIR/CEO]	
09 Sep 2022 - 09 Sep 2022	SAPIND SAPIND	MR KOH KOK HOOI [SSH]	32 8	5,277 5,245	7.25	14 Sep 2022 - 14 Sep 2022	TSH	TAN AIK PEN [SSH]	
08 Sep 2022 - 08 Sep 2022 09 Sep 2022 - 09 Sep 2022	SBAGAN	MR KOH KOK HOOI [SSH] MR LEE THOR SENG [SSH]	o -17,584	30,641	46.192	14 Sep 2022 - 14 Sep 2022	TSH TSH	TAN AIK PEN [DIR/CEO]	
09 Sep 2022 - 09 Sep 2022	SBAGAN	MR LEE CHUNG-SHIH JUSTIN [DIR/CEO]	-17,584	30,551	46.056	13 Sep 2022 - 13 Sep 2022 13 Sep 2022 - 13 Sep 2022	TSH	TAN AIK PEN [SSH] TAN AIK PEN [DIR/CEO]	
09 Sep 2022 - 09 Sep 2022	SBAGAN	MR LEE CHUNG-SHIH JUSTIN [SSH]	17,584	30,551	46.056	12 Sep 2022 - 12 Sep 2022	TSH	TAN AIK PEN [SSH]	
09 Sep 2022 - 09 Sep 2022 09 Sep 2022 - 09 Sep 2022	SBAGAN SBAGAN	MR LEE YUNG-SHIH COLIN [SSH] THE NYALAS RUBBER ESTATES LIMITED [SSH]	-17,584 -17,584	30,517 30,481	46.005 45.952	12 Sep 2022 - 12 Sep 2022	TSH	TAN AIK PEN [DIR/CEO]	
09 Sep 2022 - 09 Sep 2022	SBAGAN	KLUANG RUBBER COMPANY (MALAYA) BERHAD [SSH]	-17,584	28,787	43.398	09 Sep 2022 - 09 Sep 2022 12 Sep 2022 - 12 Sep 2022	TSH UMW	TAN AIK PEN [SSH] EMPLOYEES PROVIDENT FUND BOARD [SSH]	
12 Sep 2022 - 12 Sep 2022	SCNWOLF	CHOOI YOEY SUN [SSH]	-1,000	19,000	9.673	09 Sep 2022 - 09 Sep 2022	UMW	EMPLOYEES PROVIDENT FUND BOARD [SSH]	
09 Sep 2022 - 09 Sep 2022	SDS	MR TAN KIM SENG [SSH]	-200	102,632	25.055	08 Sep 2022 - 08 Sep 2022	UMW	EMPLOYEES PROVIDENT FUND BOARD [SSH]	
09 Sep 2022 - 09 Sep 2022 09 Sep 2022 - 09 Sep 2022	SDS SDS	MR TAN KIM SENG [DIR/CEO] MR TAN KIM CHAI [SSH]	-200 -200	102,632 100,577	25.055 24.553	07 Sep 2022 - 07 Sep 2022	UMW	EMPLOYEES PROVIDENT FUND BOARD [SSH]	
09 Sep 2022 - 09 Sep 2022	SDS	MR TAN KIM CHAI [DIR/CEO]	-200	100,577	24.553	08 Sep 2022 - 08 Sep 2022 07 Sep 2022 - 07 Sep 2022	UOADEV	EMPLOYEES PROVIDENT FUND BOARD ("EPF BOARD") [SSH] EMPLOYEES PROVIDENT FUND BOARD ("EPF BOARD") [SSH]	
13 Sep 2022 - 13 Sep 2022	SENFONG	ER TZER NAM [DIR/CEO]	80	680	0.131	12 Sep 2022 - 12 Sep 2022	UTDPLT	EMPLOYEES PROVIDENT FUND BOARD [SSH]	
12 Sep 2022 - 13 Sep 2022	SENFONG	MR ER HOCK LAI [SSH]	1,692	317,833	61.244	09 Sep 2022 - 09 Sep 2022	UTDPLT	EMPLOYEES PROVIDENT FUND BOARD [SSH]	
12 Sep 2022 - 13 Sep 2022 12 Sep 2022 - 13 Sep 2022	SENFONG SENFONG	ER HOCK LAI [DIR/CEO] SUMBER PANJI SDN. BHD. [SSH]	1,692 1,692	317,833 317,233	61.244 61.129	08 Sep 2022 - 08 Sep 2022	UTDPLT	EMPLOYEES PROVIDENT FUND BOARD [SSH]	
09 Sep 2022 - 09 Sep 2022	SERNKOU	MR LOW PENG SIAN@CHUA PENG SIAN [DIR/CEO]	1,780	93,670	43.854	07 Sep 2022 - 07 Sep 2022 14 Sep 2022 - 14 Sep 2022	UTDPLT	EMPLOYEES PROVIDENT FUND BOARD [SSH] DATO' NG CHAI ENG [DIR/CEO]	
06 Sep 2022 - 06 Sep 2022	SERNKOU	MR LOW PENG SIAN@CHUA PENG SIAN [DIR/CEO]	7,310	95,450	44.318	14 Sep 2022 - 14 Sep 2022	UWC	DATO' NG CHAI ENG [SSH]	
13 Sep 2022 - 13 Sep 2022	SERNKOU	MR LOW PENG SIAN @ CHUA PENG SIAN [DIR/CEO]	7,310	257,471	29.778	14 Sep 2022 - 14 Sep 2022	UWC	MR LAU CHEE KHEONG [DIR/CEO]	
13 Sep 2022 - 13 Sep 2022 13 Sep 2022 - 13 Sep 2022	SERNKOU SERNKOU	MR LOW PENG SIAN @ CHUA PENG SIAN [SSH] MR LOW PENG PENG SIAN [DIR/CEO]	7,310 7,310	257,471 95,450	29.775 44.318	14 Sep 2022 - 14 Sep 2022	UWC VERSATL	MR LAU CHEE KHEONG [SSH] NSK TRADING SDN BHD [SSH]	
13 Sep 2022 - 13 Sep 2022	SHANG	ABRDN PLC (FORMERLY KNOWN AS STANDARD LIFE ABER-	-25	32,803	7.455	14 Sep 2022 - 14 Sep 2022 14 Sep 2022 - 14 Sep 2022	VERSATL	NSK I RADING SDN BHD (SSH) LIM AH CHUAN (SSH)	
13 Sep 2022 - 13 Sep 2022	SHANG	DEEN PLC) [SSH] ABERDEEN ASSET MANAGEMENT PLC [SSH]	-25	32,803	7.455	14 Sep 2022 - 14 Sep 2022	VERSATL	LIM CHOU BU [SSH]	
13 Sep 2022 - 13 Sep 2022	SHANG	ABRDN ASIA LIMITED (FORMERLY KNOWN AS ABERDEEN	-25	26,277	5.972	14 Sep 2022 - 14 Sep 2022	VERSATL	LIM AH CHAI (SSH)	
10 Sep 2022 12 Sep 2022	CHANC	STANDARD INVESTMENTS (ASIA) LIMITED) [SSH] ABRDN PLC (FORMERLY KNOWN AS STANDARD LIFE ABER-	-15	22.020	7.461	12 Sep 2022 - 13 Sep 2022 12 Sep 2022 - 13 Sep 2022	VERSATL VERSATL	LIM CHOU BU [SSH] LIM AH CHUAN [SSH]	
12 Sep 2022 - 12 Sep 2022	SHANG	DEEN PLC (FORMERLY KNOWN AS STANDARD LIFE ABER- DEEN PLC) [SSH]	-15	32,828	7.461	12 Sep 2022 - 13 Sep 2022	VERSATL	LIM AH CHOAN [SSH]	
12 Sep 2022 - 12 Sep 2022	SHANG	ABERDEEN ASSET MANAGEMENT PLC [SSH]	-15	32,828	7.461	12 Sep 2022 - 13 Sep 2022	VERSATL	NSK TRADING SDN BHD [SSH]	
12 Sep 2022 - 12 Sep 2022	SHANG	ABRDN ASIA LIMITED (FORMERLY KNOWN AS ABERDEEN STANDARD INVESTMENTS (ASIA) LIMITED) [SSH]	-8	26,295	5.976	08 Sep 2022 - 09 Sep 2022	VERSATL	LIM AH CHUAN [SSH]	
14 Sep 2022 - 14 Sep 2022	SHH	SX CAPITAL SDN BHD [SSH]	13,794	30,000	30.002	08 Sep 2022 - 09 Sep 2022 08 Sep 2022 - 09 Sep 2022	VERSATL VERSATL	LIM AH CHAI [SSH] LIM CHOU BU [SSH]	
14 Sep 2022 - 14 Sep 2022	SHH SHH	DATO TEO WEE CHENG [DIR/CEO]	-13,794	17,160	17.161 17.161	08 Sep 2022 - 09 Sep 2022 08 Sep 2022 - 09 Sep 2022	VERSATL	NSK TRADING SDN BHD [SSH]	
14 Sep 2022 - 14 Sep 2022 14 Sep 2022 - 14 Sep 2022	SHH	DATIN TEO CHAN HUAT [SSH] DATIN TEO CHAN HUAT [DIR/CEO]	-13,794 -13,794	17,160 17,160	17.161	06 Sep 2022 - 07 Sep 2022	VERSATL	LIM CHOU BU [SSH]	
14 Sep 2022 - 14 Sep 2022	SHH	DATO' TEO WEE CHENG [SSH]	-13,794	17,160	17.161	06 Sep 2022 - 07 Sep 2022	VERSATL	NSK TRADING SDN BHD [SSH]	
13 Sep 2022 - 13 Sep 2022	SIME	AMANAHRAYA TRUSTEES BERHAD - AMANAH SAHAM BUMIPUTERA [SSH]	-111	2,697,066	39.605	06 Sep 2022 - 07 Sep 2022 06 Sep 2022 - 07 Sep 2022	VERSATL VERSATL	LIM AH CHAI [SSH] LIM AH CHUAN [SSH]	
12 Sep 2022 - 12 Sep 2022	SIME	EMPLOYEES PROVIDENT FUND BOARD [SSH]	1,093	653,591	9.598	15 Sep 2022 - 15 Sep 2022	VS	MR BEH CHERN WEI [DIR/CEO]	
13 Sep 2022 - 13 Sep 2022	SIME	KUMPULAN WANG PERSARAAN (DIPERBADANKAN) [SSH]	349	528,179	7.756	12 Sep 2022 - 12 Sep 2022	VS	MR CHONG CHIN SIONG [DIR/CEO]	
08 Sep 2022 - 08 Sep 2022	SIME	EMPLOYEES PROVIDENT FUND BOARD [SSH]	2,961	652,498	9.582	15 Sep 2022 - 15 Sep 2022	VS-WB	MR BEH CHERN WEI [DIR/CEO]	
09 Sep 2022 - 09 Sep 2022 08 Sep 2022 - 08 Sep 2022	SIME	KUMPULAN WANG PERSARAAN (DIPERBADANKAN) [SSH]	740 2,000	527,830 527,090	7.75 7.74	08 Sep 2022 - 08 Sep 2022 08 Sep 2022 - 08 Sep 2022	WANGZNG WANGZNG	MR HUI CHING CHI [DIR/CEO] MR HUI CHING CHI [SSH]	
07 Sep 2022 - 07 Sep 2022	SIME	EMPLOYEES PROVIDENT FUND BOARD [SSH]	3,000	649,537	9.538	13 Sep 2022 - 13 Sep 2022	WPRTS	KUMPULAN WANG PERSARAAN (DIPERBADANKAN) [SSH]	
06 Sep 2022 - 08 Sep 2022	SIME	AMANAHRAYA TRUSTEES BERHAD - AMANAH SAHAM BUMIPUTERA [SSH]	-13,776	2,697,177	39.607	09 Sep 2022 - 09 Sep 2022	WPRTS	KUMPULAN WANG PERSARAAN (DIPERBADANKAN) [SSH]	
09 Sep 2022 - 09 Sep 2022	SIMEPLT	EMPLOYEES PROVIDENT FUND BOARD [SSH]	14	937,586	13.557	12 Sep 2022 - 13 Sep 2022	WTK	MR WONG KIE CHIE [SSH]	
09 Sep 2022 - 09 Sep 2022	SIMEPLT	KUMPULAN WANG PERSARAAN (DIPERBADANKAN) [SSH]	300	458,326	6.627	09 Sep 2022 - 09 Sep 2022 14 Sep 2022 - 14 Sep 2022	WTK YONGTAI	MR WONG KIE CHIE [SSH] DATUK WIRA BOO KUANG LOON [DIR/CEO]	
07 Sep 2022 - 07 Sep 2022	SIMEPLT	EMPLOYEES PROVIDENT FUND BOARD [SSH]	874	937,572	13.557	14 Sep 2022 - 14 Sep 2022 14 Sep 2022 - 14 Sep 2022	YONGTAI	DATUK WIRA BOO KUANG LOON [DIIVELD]	
08 Sep 2022 - 08 Sep 2022 06 Sep 2022 - 06 Sep 2022	SIMEPLT SIMEPLT	KUMPULAN WANG PERSARAAN (DIPERBADANKAN) [SSH] EMPLOYEES PROVIDENT FUND BOARD [SSH]	806 550	458,025 936,698	6.623 13.544	12 Sep 2022 - 12 Sep 2022	YONGTAI	CITY MALL SDN BHD [SSH]	
06 Sep 2022 - 06 Sep 2022 12 Sep 2022 - 12 Sep 2022	SIMEPLI	EMPLOYEES PROVIDENT FUND BOARD [SSH] EMPLOYEES PROVIDENT FUND BOARD [SSH]	-572	936,698 617,466	9.079	08 Sep 2022 - 08 Sep 2022	YTL	EMPLOYEES PROVIDENT FUND BOARD [SSH] EMPLOYEES PROVIDENT FUND BOARD [SSH]	
12 Sep 2022 - 12 Sep 2022	SKPRES	EMPLOYEES PROVIDENT FUND BOARD [SSH]	332	82,071	5.253	07 Sep 2022 - 07 Sep 2022	YTL	LINE LOTELS FROVIDENT FUND BUAKD [SSH]	

Disclaimer: The Information in Insider Activity is extracted from <u>www.shareinvestor.com/fundamental/insider trades</u>. The information on this page is provided as a service to readers. It does not constitute financial advice and/or any investment recommendations. We assume no liability for damages resulting from or arising out of the use of such information. Whilst every effort is made to ensure accuracy, the information presented is not the official record of shareholder filings. Readers are advised to read the original filings on the Bursa Malaysia website at www.bursamalaysia.com

INVESTOR RELATIONS





AXIATA GROUP BERHAD

On behalf of the Board of Directors of Axiata Group Berhad **(AXIATA)**, Maybank Investment Bank Berhad wishes to announce that Digi has on 15 September 2022 notified the Company that the Securities Commission Malaysia had, vide its letter dated 15 September 2022, approved the Proposed Merger of



the telco operations of Celcom Axiata Berhad and Digi.Com Berhad, subject to CIMB Investment Bank Berhad and Digi complying with certain terms and conditions contained in the said letter. The SC had also, vide the same letter, approved the Proposed Merger under the Bumiputera equity requirement for public listed companies in relation to the resultant equity structure of Digi pursuant to the Proposed Merger.

Cap/taLand CAPITALAND MALAYSIA TRUST

On behalf of the Board of Directors of CapitaLand Malaysia REIT Management Sdn Bhd (formerly known as CapitaLand Malaysia Mall REIT Management Sdn Bhd, CIMB Investment Bank Berhad wishes to announce that CapitaLand Malaysia Trust **(CLMT)** had, on 19 September 2022, issued and allotted a total of 47,363,371 new CLMT Units pursuant to the Dividend Reinvestment Plan for the First Income Distribution.

INVESTOR RELATIONS

The new CLMT Units have been listed and quoted on the Main Market of Bursa Securities with effect from 20 September 2022. With the listing of the new CLMT Units, the total enlarged number of issued CLMT Units is 2,202,572,695, and the Dividend Reinvestment Plan for the First Income Distribution is now completed.



DIGI.COM BERHAD

On behalf of the Board of Directors of Digi.Com Berhad (DIGI), CIMB Investment Bank Berhad is pleased to announce that the Securities Commission Malaysia



had, vide its letter dated 15 September 2022, approved the Proposed Merger, subject to the terms and conditions. SC had also, vide the same letter, approved the Proposed Merger under the Bumiputera equity requirement for public listed companies in relation to the resultant equity structure of Digi pursuant to the Proposed Merger. The Proposed Merger shall entail the transfer by Axiata Group Berhad of 1,237,534,681 ordinary shares in Celcom Axiata Berhad, representing 100.0% of issued share capital of Celcom, to Digi for a total consideration of RM17,756,156,250.

FRIDAY SEPT 23, 2022 **Invest** | 31

OPTIMAX OPTIMAX HOLDINGS New Vision New Life® BERHAD

On behalf of the Board of Directors of Optimax Holdings Berhad (**OPTIMAX**), Affin Hwang Investment Bank Berhad wishes to announce the following information on Optimax and its subsidiaries in relation to the Proposed Transfer. The Proposed Transfer of the listing of and quotation for the entire issued share capital and outstanding warrants 2021/2026 of Optimax from the ACE Market to the Main Market of Bursa Malaysia Securities Berhad.



SARAWAK CONSOLIDATED INDUSTRIES BERHAD



The Board of Directors of Sarawak Consolidated Industries Berhad **(SCIB)** wishes to announce that the Company and SCIB International (Labuan) Ltd. had signed the respective Novation Agreements with the Clients and the respective subcontractors engaged by SCIB for the respective Project Subcontractors, to mutually novate all their obligations, rights, benefits and interests.

Reference is made to the previous announcements made in relation to Engineering, Procurement, Construction and Commissioning contracts awarded to SCIB and its wholly owned subsidiary company, SCIB International (Labuan) Ltd., respectively.

INVESTOR RELATIONS





PT RESOURCES HOLDINGS BERHAD

On behalf of the Board of Directors of PT Resources Holdings Berhad **(PTRB)**, Mercury Securities Sdn Bhd

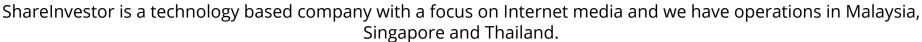
wishes to announce the following in relation to the Initial Public Offering in conjunction with the listing of PT Resources on the ACE Market of Bursa Malaysia Securities Berhad as defined in the Prospectus dated 30 August 2022.

- 1. Level of subscription of Public Balloting and Placement
- (i) Malaysian Public Balloting A total of 7,947 applications for 681,510,100 IPO Shares were received from the Malaysian Public for the 26,751,000 IPO Shares made available for application by the Malaysian Public, which represents an oversubscription rate of 24.48 times. For the Bumiputera portion, a total of 4,758 applications for 309,583,500 IPO Shares were received, which represents an oversubscription rate of 22.15 times. For the public portion, a total of 3,189 applications for 371,926,600 IPO Shares were received, which represents an oversubscription rate of 26.81 times
- (ii) Eligible Persons The 13,376,000 IPO Shares made available for application by the Eligible Persons have been fully subscribed.
- (iii) Placement
 - (a) Selected Bumiputera investors The 66,878,000 IPO Shares made available by way of placement to selected Bumiputera investors approved by MITI have been fully placed out.
 - (b) Selected investors The 27,995,000 IPO Shares made available by way of placement to selected investors have been fully placed out.

Upcoming PO												
NAME OF COMPANY	OFFER	PERIOD	ISSUE PRICE	LISTING	DATE OF							
	OPENING CLOSING		(Per Ordinary Share)	SOUGHT	LISTING							
PT RESOURCES HOLDINGS BERHAD	30 Aug 2022	12 Sept 2022	RM0.36	ACE MARKET	27 Sept 2022							
COSMOS TECHNOLOGY INTERNATIONAL BERHAD	14 Sept 2022	22 Sept 2022	RM0.35	ACE MARKET	6 Oct 2022							

Disclaimer: The information in the Investor Relations page is extracted from individual companies' announcements in www.bursamalaysia.com. The information on this page is provided as a service to readers. We assume no liability for damages resulting from or arising out of the use of such information. Whilst every effort is made to ensure accuracy, the information presented has been simplified for your reading pleasure. Readers are advised to read the original and complete filings on the Bursa Malaysia website at <a href="https://www.bursamalaysia.com/market_information/announcements/company_announcements/comp

CAREER WITH US



We are the market leader in providing a combination of market data, analysis and news on various platforms to traders and investors.

Our websites include <u>www.shareinvestor.com</u> and <u>www.bursastation.com</u>. More information about our products and services can be found at <u>www.shareinvestorholdings.com</u>

We're looking for Drupal Developers who will be in charge of front-end development and backend/module development. This role requires expertise in PHP, HTML, CSS, JS, and an eye for design aesthetics. The candidates should be familiar and have a passion working with content management systems.

Interested candidates are encouraged to apply with full resume, present and expected salary and a recent photograph. Please send these to <u>hr.my@shareinvestor.com</u> for processing. ShareInvestor regrets that only shortlisted candidates shall be notified.

Drupal Developers (2 vacancies)

Job Responsibilities:

- Active participation in all UI / UX decisions
- Contribute actively to the continuous development and maintenance of development projects
- Enhance Drupal development quality
- Provide solutions to issues and suggestions for improvements.
- Designing and implementing new features to the system
- Ensuring optimal performance

Required Skills:

- At least 3 years of Drupal Theming and Front-End Development experience
- Proficient in PHP, HTML5/XHTML, CSS, Javascript, jQuery, AJAX, XML, Json
- Good Diploma/Degree in Computer Science/Computer Engineering.
- Experience working with Drupal's main modules, such as CTools, Views, Rules, Webform, and so on
- Ability to create custom Drupal modules
- Strong troubleshooting skills to fix bugs

Benefits:

- Career & growth opportunities
- Interesting projects
- Medical Insurance
- Incentives

Ruby on Rails Developer (1 vacancy)

Job Responsibilities:

- Develop quality web-based software modules on schedule with a focus on Ruby and Ruby on Rails applications.
- Explore and utilize the latest web-based technologies.
- Document design specifications, logic concepts and module description.
- Maintain and enhance existing web-based applications.

Required Skills:

- Experience in web-based programming/scripting is essential. Candidate must be able to explain clearly technical aspects of his/her past experiences and projects.
- Passion for programming and desire to learn new languages like Go.
- Good Diploma/Degree in Computer Science/Computer Engineering.
- Able to work well in a team and be able to follow documentation and coding standards.
- Knowledge in any of the following would be an added advantage
 - Ruby and Ruby on Rails Framework
 - Javascript and jQuery library
 - Go
 - Perl

CAREER WITH US

FRIDAY SEPT 23, 2022 Invest | 35

Application Developer (C++/STL) (1 vacancy)

Job Responsibilities

- Deliver quality software modules on schedule.
- Document design specifications, conceptions, module description.
- Maintain and enhance existing applications.

Required Skills:

- Passion for programming and desire to learn.
- Good Diploma/Degree in Computer Science/Computer Engineering.
- Skills in C++ is essential.
- Experience with Visual Studio, networking stack and Golang would be an advantage.
- Proactive, resourceful and self-motivated with strong analytical skills.
- Good interpersonal, written and communication skills.
- Able to work with little supervision.

Graphic Designer (1 vacancy)

Job Responsibilities

- Conceptualise and create visual artwork for inhouse publications, promotional posters, web banners, social media posts, infographics, and other marketing collaterals
- Understand creative directions and objectives
- Experienced in desktop publishing
- Meticulous with housekeeping and good organisational skills to manage design assets

Required Skills

- Diploma / Degree in Advertising/Visual Communications, Graphic Design or equivalent
- Minimum 2 years of Designer experience
- Highly proficient with Adobe CC apps (Adobe InDesign, Illustrator, Photoshop, etc) and Microsoft Office software
- Proven experience in graphic design with a strong portfolio
- Video production and web design experience will be an advantage

Marketing Executive (1 vacancy)



Job Responsibilities

- Assist MarCom Manager in all marketing undertakings
- Coordinating with all relevant parties to ensure timely delivery of projects
- Manage social media assets and digital marketing campaigns
- · Execution of online & on-ground events

Required Skills

- Graduate with Degree/Diploma in any Marketing disciplines.
- Minimum 1 year experience
- Excellent command of English and BM, both written and spoken.
- Familiar with digital platforms. (Google, Facebook, YouTube, LinkedIn, Instagram, WhatsApp and Telegram).

Interested candidates are encouraged to apply with full resume, present and expected salary and a recent photograph. Please send these to <u>hr.my@shareinvestor.com</u> for processing. ShareInvestor regrets that only shortlisted candidates shall be notified.