Invest 1

A Weekly e-Publication by SHAREINVESTOR.com

ISSUE

137
FRIDAY
16 DECEMBER
2022



ROBUST OUTLOOK AND RESILIENT EARNINGS SEEN IN 2023 FOR HEALTHCARE PLAYERS - KENANGA RESEARCH

(page 20)

- 04 LEADERBOARD
- 05 SHARIAH HOT STOCKS
- 06 COMPANY SPOTLIGHT
- **08 SHARIAH MOMENTUM UP STOCKS**
- 10 NON SHARIAH HOT STOCKS
- 12 UP TRENDING STOCKS

- 14 VALUE STOCKS
- 15 GROWTH STOCKS
- 16 DIVIDEND STOCKS
- 17 BROKERS' CALL
- 18 LONG COMPANIES
- 20 MARKET SENTIMENTS

- 25 REGIONAL MARKETS
- 26 FROM THE OBSERVER
- 29 SPECIAL EVENT
- 33 INSIDER ACTIVITY
- 37 INVESTOR RELATIONS
- 43 CAREERS AT SHAREINVESTOR



Invest with Knowledge

CORPORATE

Managing Director (Malaysia) & Publisher **Edward Stanislaus**

edward@shareinvestor.com

SALES & MARKETING

Director

Elizabeth Tan

elizabeth.tan@shareinvestor.com

Online IR, Ads & Sponsorship Sales Manager

Letticia Wong

letticia.wong@shareinvestor.com

Sharon Lee

sharon.lee@shareinvestor.com

MARKET DATA ANALYTICS

(marketdata.my@shareinvestor.com)

Account Manager

Heidee Ahmad

heidee.ahmad@shareinvestor.com

Coordinator

Watie Nordin

watie.nordin@shareinvestor.com

MARKET DATA ANALYTICS & EDITORIAL

Market Data & Media Coordinator Silas Emmanuel Joseph

Market Data Analyst

Nickson Aw

MARKETING COMMUNICATIONS

Marcomm Manager

Danny Ng

danny.ng@shareinvestor.com

Marcomm Executive

Farah Azwani

farah.azwani@shareinvestor.com

CREATIVE & DESIGN

Manager I Andric See Asst. Manager | Ivy Yap Senior Graphic Designer | Anthony Lau Web Developer

| Nurul Atigah Aiman Jasmin Izwan Rusli

IT APPS

Project Manager | Amir Yusoff Sr. Software Engineer | Mohd. Qasem Software Engineer | Lian Kok Keong

FINANCE, ADMIN & HR

| Shireen Goh Manager Sn. Accounts Executive | Jessie Ho Accounts Assistant | Ng Jin Yng

SHAREINVESTOR HOLDINGS

Chairman | Patrick Daniel I Christopher Lee **Group CEO Group COO** | Lim Dau Hee **Group CFO** | Teo Siew May



GIVE A MAN A FISH AND YOU FEED HIM FOR A DAY; TEACH A MAN TO FISH AND YOU FEED HIM FOR A LIFETIME

ShareInvestor Malaysia Sdn. Bhd.

(200001023956) (526564-M)

Unit No. DF2-07-03A. Level 7,

Persoft Tower, 6B Persiaran Tropicana, 47410 Petaling Jaya, Selangor Darul Ehsan.

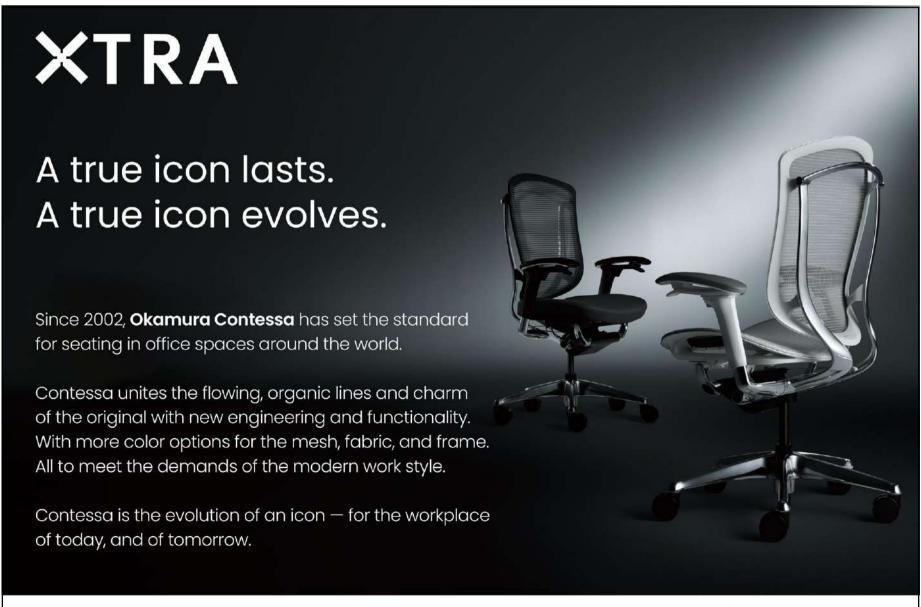
Hotline: 603 7803 1791 Mobile: 011 6343 8939

Website: www.ShareInvestor.com.my

www.ShareInvestorHoldings.com

www.Facebook.com/ShareInvestorMalaysia

ADVERTISEMENT ENQUIRY



















FRIDAY DEC 16, 2022 Invest | 3

PURNEL

ESCAPEII SAPPHIRE

Purnell Asia

Tel.: +65.9817.3378

Email: sales.sg@purnellwatches.com

Purnell_Official

www.purnellwatches.com





www.shareinvestor.com - market data at your fingertips



ShareInvestor WebPro (www.shareinvestor.com/my) Prices > Stock Prices > Bursa > click Stocks tab

- 1. mouse over Ranking > select Top Active > all Shariah stocks are denoted with an [S] > mouse over Column Layout > select Edit Customs > select Name > select Volume > select Last Done Price > Mouse Over Column Layout > select Custom
- 2. mouse over Ranking > select Top Turnover > all Shariah stocks are denoted with an [S] > mouse over Column Layout > select Edit Customs > select Name > select Last Done Price > select Value > Mouse Over Column Layout > select Custom
- 3. mouse over Ranking > select Top Gainers (Over 5 Trading Days) > mouse over Column Layout > select Edit Customs > select Name > select Last Done Price > select 5 Days Change > select 5 Days % Change > Mouse Over Column Layout > select Custom
- 4. mouse over Ranking > select Top Losers (Over 5 Trading
- 5. mouse over Ranking > select Top % Gainers (Over 5 Trading Days)
- 6. mouse over Ranking > select Top % Losers (Over 5 Trading Days)

Shariah Top Actives (as at Yesterday)

Name	Price (RM)	Volume
PTRB [S]	0.575	505,096.000
NYLEX [S]	0.280	496,014.000
TOPGLOV [S]	0.735	453,905.000
PESONA [S]	0.200	422,754.000
AHB [S]	0.140	370,164.000
SNS [S]	0.255	366,620.000
INFOM [S]	1.340	350,592.000
DNEX [S]	0.520	349,956.000
DATAPRP [S]	0.240	296,750.000
ICON [S]	0.095	267,542.000

Shariah Top Turnover (as at Yesterday)

Name	Price (RM)	Value (RM)
TM [S]	5.100	94,018,123
TIMECOM [S]	4.990	58,506,726
IOICORP [S]	3.690	53,948,008
PCHEM [S]	8.460	47,292,817
INFOM [S]	1.340	45,642,406
TOPGLOV [S]	0.735	34,150,936
PERTAMA [S]	1.770	33,820,880
IHH [S]	5.900	28,986,951
PTRB [S]	0.575	28,633,675
GAMUDA [S]	3.610	25,441,614

Top Gainers (over 5 Trading days as at Yesterday)

Name	Price (RM)	Change (RM)
NESTLE	138.300	+3.100
MPI	30.500	+1.500
AJI	12.840	+1.400
HEXTECH	14.600	+1.240
F&N	22.100	+1.060
KOTRA	6.410	+0.720
BKAWAN	21.440	+0.560
KEINHIN	1.670	+0.410
AYER	6.550	+0.350
PETGAS	16.860	+0.340

Top % Gainers (over 5 Trading days as at Yesterday)

Name	Price (RM)	Change (%)
ANZO	0.020	+33.33
ZENTECH	0.040	+33.33
KEINHIN	1.670	+32.54
PTRB	0.575	+32.18
TDEX	0.105	+31.25
EFRAME	0.930	+30.25
KHEESAN	0.130	+30.00
EIB	0.475	+26.67
FOCUS	0.025	+25.00
NYLEX	0.280	+24.44

Top Losers (over 5 Trading days as at Yesterday)

Name	Price (RM)	Change (RM)
GAMUDA	3.610	-0.330
KESM	7.160	-0.320
ТМ	5.100	-0.310
AEONCR	12.600	-0.300
SIGN	2.630	-0.300
DLADY	30.360	-0.240
APOLLO	3.680	-0.220
PINEAPP	0.890	-0.220
CARLSBG	22.880	-0.200
HEIM	25.200	-0.160

Top % Losers (over 5 Trading days as at Yesterday)

Name	Price (RM)	Change (%)
AT	0.015	-25.00
COMPUGT	0.015	-25.00
DGB	0.015	-25.00
JERASIA	0.035	-22.22
DATAPRP	0.240	-21.31
ALAM	0.020	-20.00
BCMALL	0.020	-20.00
GOCEAN	0.020	-20.00
MTRONIC	0.020	-20.00
MLAB	0.020	-20.00

Disclaimer: The information on this page is provided as a service to readers. It does not constitute financial advice and/or any investment recommendations. Past performance is not indicative of future

Price & Volume Distribution Charts (as at Yesterday)

Technical Analysis

DEFINITION: Shariah compliant stocks with Technical Analysis showing 5-days & 10-days Moving Average Price below Yesterday's Close over past 3 days and with Volume Spike.

CHART GUIDE: Volume Distribution Chart is a statistical interpretation of the current sentiment on each stock in graphical format. The highest bar categorized as >150k is likely to be traded by institutions or super dealers, while the lowest bar categorized as <15k usually represents retail investors. "Buy Up" refers to more buyers snatching up the lots queued at selling price. "Sell Down" refers to sellers selling their shares to the buying queue





ShareInvestor WebPro > Screener > Market Screener (FA &

TA)>select BURSA>add criteria

- > click Add Criteria
- Technical Analysis Conditions tab select (i) Moving Average Below Close (ii) Volume Spike
- Fundamental Analysis Conditions tab >select (iii) Revenue
 Prices & Other Conditions tab > select (iv) Is Shariah Compliant
- Technical Analysis Conditions tab select (v) Moving Average
- Technical Analysis Conditions tab select (vii) Moving Average

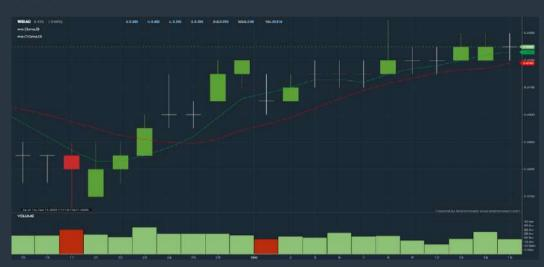
B. Conditions (Criteria Filters)

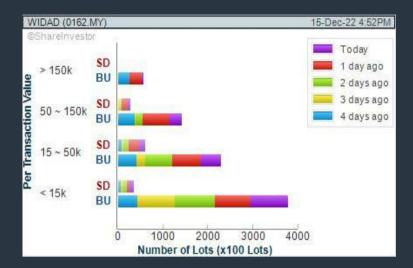
- 1. Moving Average Below Close select (MA) type (5) below close price for type (3) days
- 2. Volume Spike Volume type (1) greater than type (5) days average
- 3. Revenue ("000) select (more than) type (1) for the past select (1) financial year(s)
- 4. Is Shariah Compliant select Yes
- 5. Moving Average Below Close select (MA) type (10) below close price for type (3) days
- Last Done Price select (more than) type (0.3)
- 7. Moving Average Below Close select (EMA) type (5) below close price for type (3) days
- > click Save Template > Create New Template type (Shariah Hot Stocks) > click Create
- > click Save Template as > select Shariah Hot Stocks >
- > click Screen Now (may take a few minutes)
- > Sort By: Select (Vol) Select (Desc)
- > Mouse over stock name > Charts > click C2 Charts or Volume Distribution



WIDAD GROUP BERHAD (0162)

C² Chart

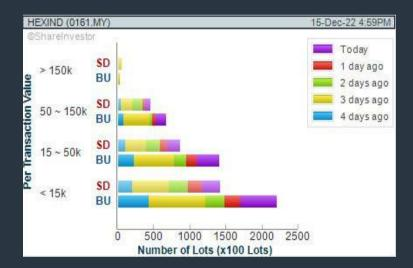




HEXTAR INDUSTRIES BERHAD (0161Y)



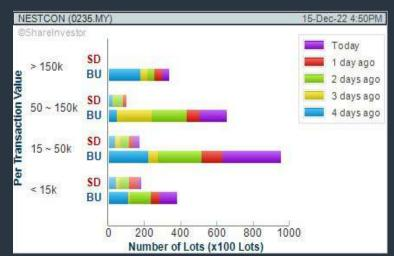




NESTCON BERHAD (0235)







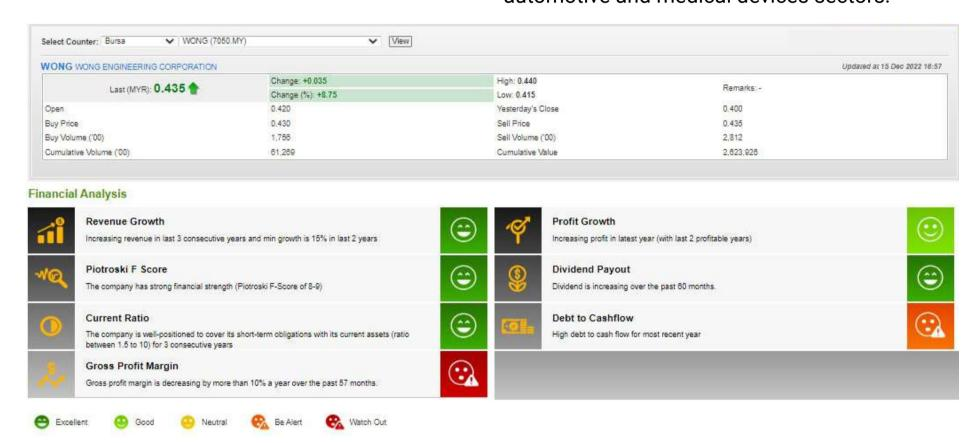
Disclaimer: The information on this page is provided as a service to readers. It does not constitute financial advice and/or any investment recommendations. Past performance is not indicative of future

COMPANY BACKGROUND

Wong Engineering Corporation Berhad is a manufacturer of high precision component parts in Malaysia. The company operates through four segments which include Manufacturing and Sales of high precision metal parts; Trading of Environmental and Health products; Construction and Property Development; and Investment. The company offers solutions from the whole supply chain up to the final assembly. It serves various industries including oil and gas, aerospace,



telecommunications, test instruments, automotive and medical devices sectors.





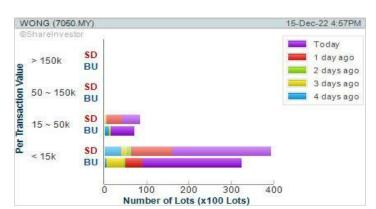


(worth RM9) Sign Up Now



Key Statistics with Total Shareholder Returns





Disclaimer: The information on this page is provided as a service to readers. It does not constitute financial advice and/or any investment recommendations. Past performance is not indicative of future results. We assume no liability for damages resulting from or arising out of the use of such information. It would be best if you did your own research to make your personal investment decisions wisely or consult a licenced investment advisor.



8 Markets Data

▶ Get access to data from Bursa, NYSE, Nasdaq, HKEX, SGX, IDX, SET & ASX

Portfolio Management

- Profit & Loss Summary
- Stock Alert
- News & Events filtering
- Customizable column layout

Fundamental Analysis \circ

Financial Analysis Statement

- Profit & Loss
- Balance Sheet
- Cash Flow Statement
- More than 20 Financial Ratios
- Dividend Analysis

Technical Charting

▶ C² chart (Customisable & Comprehensive)

Brokers' Call

Intrinsic Value Calculator

FactSheet

- Key Stock Information
- Ownership
- Consensus Estimates
- Annual Report
- Historical Price
- Insider Trades

Introducing Smiley Grid

Financial Analysis Revenue Growth Decreasing revenue in last 3 years ncreasing profit in latest year (with last 2 profitable year Piotroski F Score The company has above average financial strength (Piotroski F-Score of 6-7) **Gross Profit Margin** Free Cash Flow Consistently good gross profit margin of 20%-40% for 3 years Negative free cash flow for two years or more 0 Net Earnings Margin Net profit margin is decreasing by 5% a year over the past 60 months. Net Earnings Margin High net profit margin of at least 20% for most recent year

- Smiley Grid makes the Factsheet fast and easy to understand.
- It is a shortcut where key financial data have now been interpreted for you, and presented in easy-to-understand, colour coded icons











Click here to start your 9 days FREE trial (Valued at RM10)





Price & Volume Distribution Charts (as at Yesterday)

Technical Analysis

DEFINITION: Shariah compliant stocks with Technical Analysis showing Bullish Momentum and Price Uptrend. The share price closed at the highest price yesterday. The typical price was higher than the previous day's typical price.

CHART GUIDE: Volume Distribution Chart is a statistical interpretation of the current sentiment on each stock in graphical format. The highest bar categorized as >150k is likely to be traded by institutions or super dealers, while the lowest bar categorized as <15k usually represents retail investors. "Buy Up" refers to more buyers snatching up the lots queued at selling price. "Sell Down" refers to sellers selling their shares to the buying queue.

SHAREINVESTOR **WEBPR** step-by-step GUIDE

ShareInvestor WebPro > Screener > Market Screener (FA &

TA)>select BURSA>add criteria A. Criteria

- Fundamental Analysis Conditions tab >select (i) Revenue Technical Analysis Conditions tab select (ii) Average Volume
- Prices & Other Conditions tab > select (iii) Last Done Price
- Prices & Other Conditions tab > select (iii) Is Shariah Compliant Technical Analysis Conditions tab select (v) RSI Overbought
- Technical Analysis Conditions tab select (vi) Moving Average
- · Technical Analysis Conditions tab select (vii) CCI Overbought
- **B. Conditions (Criteria Filters)**
- 1. Revenue ("000) select (more than) type (1) for the past select (1) financial year(s)
- 2. Average Volume type (1) days average volume greater than type
- 3. Last Done Price select (more than) type (0.3)
- 4. Is Shariah Compliant select Yes 5. RSI Overbought select RSI 1 above 99 for 1 days
- 6. Moving Average Below Close select (MA) type (10) below close
- 7. CCI Overbought select CCI (2) above (0) for (1) days
- > click Save Template > Create New Template type (Shariah Momentum Up Stocks) > click Create
- click Save Template as > select Shariah Momentum Up Stocks > click Save
- > click Screen Now (may take a few minutes)
- Sort By: Select (Vol) Select (Desc)

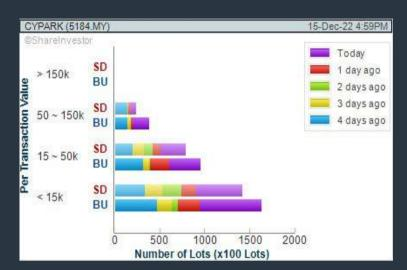
or Volume Distribution

Analysis

CYPARK RESOURCES BERHAD (5184)

C² Chart



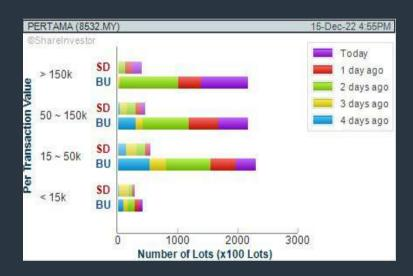


PERTAMA DIGITAL BERHAD (8532)

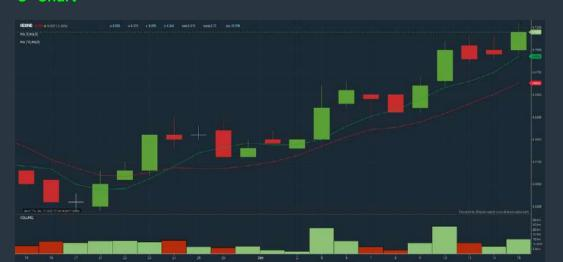
C² Chart



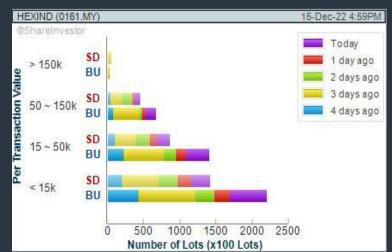




HEXTAR INDUSTRIES BERHAD (0161) C² Chart







Disclaimer: The information on this page is provided as a service to readers. It does not constitute financial advice and/or any investment recommendations. Past performance is not indicative of future

MAKE BETTER TRADING STRATEGIES

SHAREINVESTOR

STATION



8 Markets Data

▶ Get access to data from Bursa, NYSE, Nasdag, HKEX, SGX, IDX, SET & ASX

Intraday Data

- Market Depth
- ▶ Trade Summary Matrix & Chart
- Times & Sales
- Intraday Market Ticker

Market Screener

- ▶ 96 criteria ranging from FA, TA, Consensus Estimate
- Real-time Data

Dynamic Chart

- ▶ Candlestick Pattern Recognition
- ▶ 111 Indicators

0

- ▶ 39 Drawing Tools
- ▶ Performance Comparison Chart

Power Frame

Combining few Dynamic Charts together with intraday information in one frame

Technical Analysis

0

Fundamental Analysis

0 Financial Analysis Statement

- Profit & Loss
- Balance Sheet
- Cash Flow Statement
- More than 20 Financial Ratios
- Dividend Analysis

Start your 18 days FREE trial now (Valued at RM82)



FactSheet

- Key Stock Information
- Ownership
- Consensus Estimates
- Annual Report
- Historical Price
- Insider Trades





Price & Volume Distribution Charts (as at Yesterday)

Technical Analysis

DEFINITION: Stocks with Technical Analysis showing 5-days & 10-days Moving Average Price below Close over past 1 days and with Volume Spike

CHART GUIDE: Volume Distribution Chart is a statistical interpretation of the current sentiment on each stock in graphical format. The highest bar categorized as >150k is likely to be traded by institutions or super dealers, while the lowest bar categorized as <15k usually represents retail investors. "Buy Up" refers to more buyers snatching up the lots queued at selling price. "Sell Down" refers to sellers selling their shares to the buying queue.

SHAREINVESTOR **WEBPR** step-by-step **GUIDE** ShareInvestor WebPro > Screener > Market Screener (FA & TA) > select BURSA > add criteria

- > click Add Criteria
- Technical Analysis Conditions tab select (i) Moving Average Below Close (ii) Volume Spike
- · Fundamental Ánalysis Conditions tab >select (iii) Revenue
- Prices & Other Conditions tab > select (iv) Is Shariah Compliant Technical Analysis Conditions tab select (v) Moving Average Relow Close
- Prices & Other Conditions tab > select (vi) Last Done Price
- · Technical Analysis Conditions tab select (vii) Moving Average

B. Conditions (Criteria Filters)

- . Moving Average Below Close select (MA) type (5) below close price for type (3) days
- 2. Volume Spike Volume type (1) greater than type (5) days average
- 3. Revenue ("000) select (more than) type (1) for the past select (1) financial year(s)
- 4. Is Shariah Compliant select NO
- 5. Moving Average Below Close select (MA) type (10) below close
- 6. Last Done Price select (more than) type (0.3)
 7. Moving Average Below Close select (EMA) type (5) below close
- > click Save Template > Create New Template type (Non-Shariah Hot Stocks) > click Create
- click Save Template as > select Non-Shariah Hot Stocks > click Save
- Sort By: Select (Vol) Select (Desc) Mouse over stock name > Charts > click C2 Charts tab

CIMB GROUP HOLDINGS BERHAD (1023)

C² Chart



Analysis

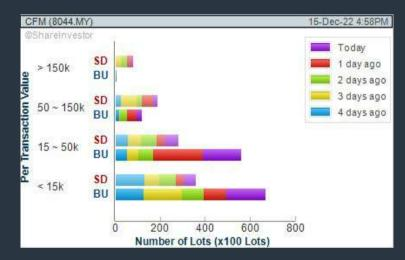


COMPUTER FORMS (M) BERHAD (8044)

C² Chart





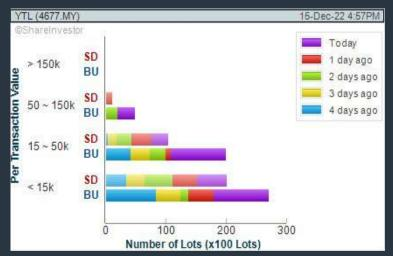


YTL CORPORATION BERHAD (4677)

C² Chart







Disclaimer: The information on this page is provided as a service to readers. It does not constitute financial advice and/or any investment recommendations. Past performance is not indicative of future





Price & Volume Distribution Charts (Over 5 trading days as at Yesterday)

Technical Analysis

DEFINITION: Stocks with Technical Analysis showing Bullish Momentum and Price Uptrend

CHART GUIDE: Volume Distribution Chart is a statistical interpretation of the current sentiment on each stock in graphical format. The highest bar categorized as >150k is likely to be traded by institutions or super dealers, while the lowest bar categorized as <15k usually represents retail investors. "Buy Up" refers to more buyers snatching up the lots queued at selling price. "Sell Down" refers to sellers selling their shares to the buying queue.

SHAREINVESTOR **WEBPR** step-by-step

ShareInvestor WebPro > Screener > Market Screener (FA & TA) > select BURSA > add criteria

- > click Add Criteria
- Fundamental Analysis Conditions tab >select (i) Revenue
- · Technical Analysis Conditions tab select (ii) Moving Average
- Technical Analysis Conditions tab select (iii) Average Volume Prices & Other Conditions tab > select (iv) Last Done Price
- Technical Analysis Conditions tab select (v) Moving Average
- Technical Analysis Conditions tab select (v) Moving Average

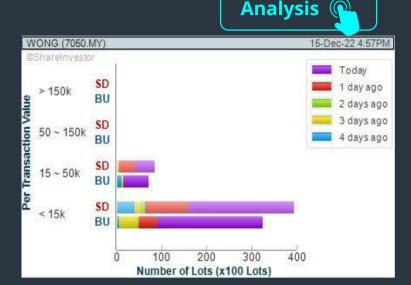
B. Conditions

- 1. Revenue select (more than) type (1) for the past select (1) financial
- 2. Moving Average Below Close select (MA) type (20) below close price for type (1) days
- 3. Average Volume type (5) days average volume type (10000) lots 4. Last Done Price - select (more than) type (0.3)
- 5. Moving Average Below Close select (MA) type (10) below close
- 6. Moving Average Bullish Crossover select (MA) type (5) crossed above select (MA) type (10)
- > click Save Template > Create New Template type (Non-Shariah Up-Trending Stocks) > click Create Click Save Template As > select Non-Shariah Up Trending
- > click Screen Now (may take a few minutes) Sort By: Select (Vol) Select (Desc)
- Mouse over stock name > Charts > click C2 Charts tab

WONG ENGINEERING CORPORATION (7050)

C² Chart



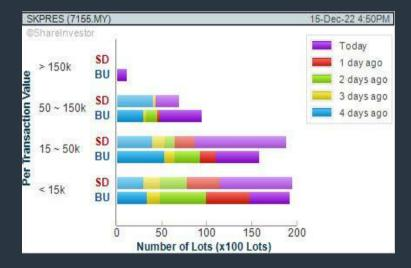


SKP RESOURCES BERHAD (7155)

C² Chart





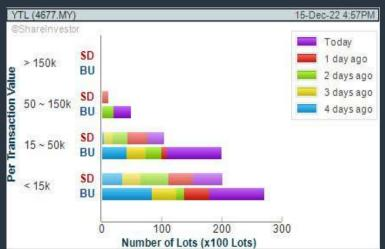


YTL CORPORATION BERHAD (4677)

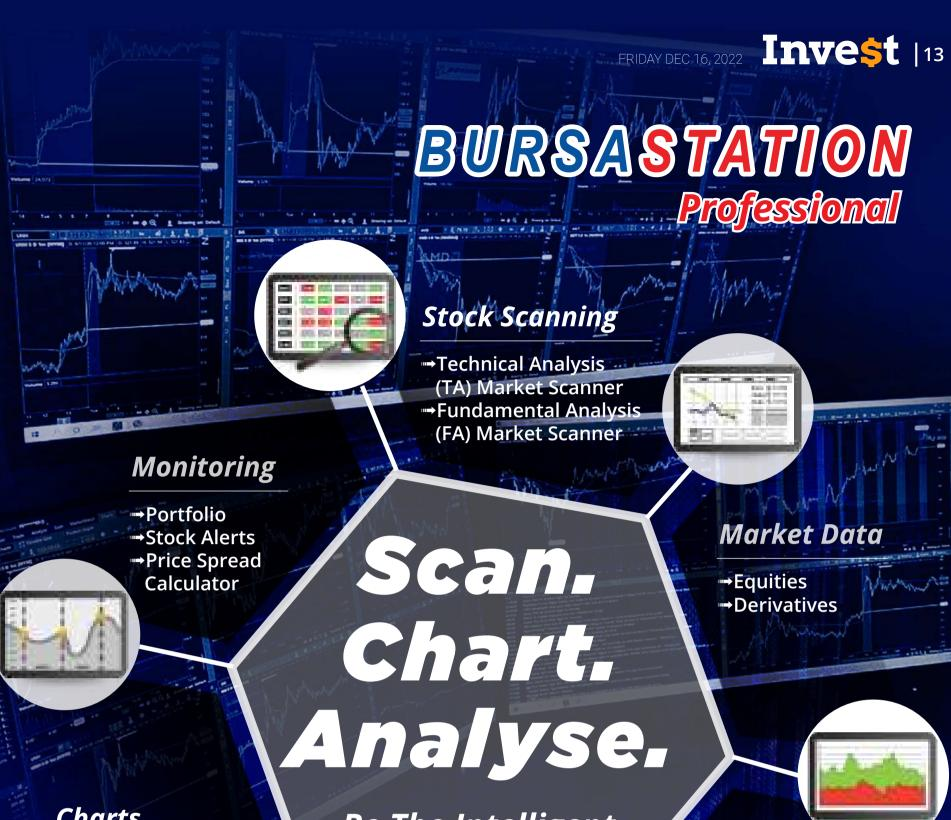
C² Chart





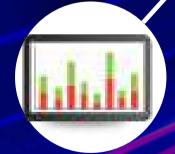


Disclaimer: The information on this page is provided as a service to readers. It does not constitute financial advice and/or any investment recommendations. Past performance is not indicative of future



Charts

- **→Intraday Charts**
- **→Interactive Charts**
- **→**Historical Charts
- **→Volume Distribution** Charts



Be The Intelligent Investor

Fundamentals

- **→** Factsheets
- **→** Financials
- **→**Insider Trades



Price Movements

- **→**Streaming Prices
- **™**Time & Sales
- Trade Summary Matrix
- **→Quote Movements**
- →5 Levels Market Depth
- → Historical Price Download

Brought to you as a collaborative effort by ShareInvestor and Bursa Malaysia, BursaStation Professional is designed with you, the user, in mind, as a user-friendly yet full of powerful features that will appeal to investors/traders who need instant access to fundamental, technical, and trading data, anytime, anywhere. **BursaStation Professional** is a state-of-the-art Stock Market Tracker with Charting Software that places in your hands the power to make better investment decisions.

CLICK HERE TO START YOUR 14-DAYS FREE TRIAL



Price & Total Shareholder Return (as at Yesterday)

Fundamental Analysis

DEFINITION: Share price of a company trading at a lower price as compared to its fundamentals (FA) such as financial performance and dividend, allowing it to be attractive to value investors.

CHART GUIDE: Total Shareholder Return (TSR) combines share price appreciation and dividend distributions paid to show the total return to the shareholder expressed as a percentage.

SHAREINVESTOR **WEBPR** step-by-step

ShareInvestor WebPro > Screener > Market Screener (FA & TA) >

select BURSA > add criteria

- > click Add Criteria
- Fundamental Analysis Conditions tab (i) Price Earnings Ratio
- Fundamental Analysis Conditions tab >select (ii) CAGR of Net Earn-
- Fundamental Analysis Conditions tab >select (iii) Net Debt To Equity Fundamental Analysis Conditions tab >select (iv) Return On Equity

B. Conditions

- 1. Price Earnings Ratio select (less than) type (15) times now 2. CAGR of Net Earnings - select (more than) type (10) % for the past type (3) financial year(s)
- 3. Net Debt To Equity select (less than) type (1) for the past
- select (1) financial year(s)
- 4. Return On Equity (ROE) select (more than) type (10) % for the past select (1) financial year(s)
- > click Save Template > Create New Template type (Value Stock) > click Create
- > click Save Template as > select Value Companies >
- > click Screen Now (may take a few minutes)
- > Mouse over stock name > Factsheet > looking for
- Total Shareholder Return

ANCOM NYLEX BERHAD (4758)

C² Chart



Analysis

Period		Dividend Capital Received Appreciation		Total Shareholder Return	
	5 Days	87	-0.005		-0.51 %
Short Term Return	10 Days	(2	+0.020	Į.	+2.11 %
	20 Days	39	+0.040	l l	+4.30 %
	3 Months	88	+0.045	1	+4.86 %
Medium Term Return	6 Months	100	+0.040		+4.30 %
No.	1 Year	81	+0.037	1	*3.97 %
	2 Years	12	+0.683		+237.98
Long Term Return	3 Years	194	+0.785		+424.32
	5 Years	18	+0.815		+525.81
Annualised Return	Annualised	(4)	Ge Committee		+44.31

A-RANK BERHAD (7214Y)

C² Chart





Period		Dividend Capital Received Appreciation		Total Shareholder Return	
	5 Days	07	-0.025		-4.50 %
Short Term Return	10 Days	82	-0.035	_	-6.19 %
	20 Days	8	-0.020	1 -	-3.64 %
Medium Term Return	3 Months	0.028	+0.005	-	+6.29 %
	6 Months	0.026	+0.010	-	+7.31 %
	1 Year	0.026	B	-	+5.26 %
	2 Years	0.050	-0.010	_	+7.41 5
Long Term Return	3 Years	0.070	+0.035		+21.21
	5 Years	0.128	-0.109	•	+2.97 %
Annualised Return	Annualised	85	8	ı	+0.59 %

BINTULU PORT HOLDINGS BERHAD (5032)

C² Chart





Period		Dividend Capital Received Appreciation		Total Shareholder Return	
	5 Days	0.030	-0.150		-2.40 %
Short Term Return	10 Days	0.030	-0.020	1	+0.21 %
	20 Days	0.030	-0.100	1	-1.41 5
	3 Nonths	0.060	-0.250		-3.73 %
Medium Term Return	6 Wonths	0.110	-0.650	_	-9.82 %
Return	1 Year	0.140	+0.050	•	+3.96 %
	2 Years	0.250	+1.050	iii	+34.21
Long Term Return	3 Years	0.350	+0.650		+23.81
	5 Years	0.670	41.100	-	-7.23 9
Annualised Return	Annualised	10	ē.	1	-1.49 %

Disclaimer: The information on this page is provided as a service to readers. It does not constitute financial advice and/or any investment recommendations. Past performance is not indicative of future



Price & Total Shareholder Return (as at Yesterday)

Fundamental Analysis

DEFINITION: Company revenue is growing and making good quality of earnings with positive Free Cash Flow.

CHART GUIDE: Total Shareholder Return (TSR) combines share price appreciation and distributions paid to show the total return to the shareholder expressed as a percentage.



ShareInvestor WebPro > Screener > Market Screener (FA & TA) > select BURSA > add criteria

- A.Criteria
- 1.Fundamental Analysis Conditions tab >select (i) Free Cash Flow, (ii) Revenue Growth, (iii) Gross Profit (Earnings) Margin, (iv) Quality of Earnings, (v) Total Shareholder Returns,
- > click Add Criteria
- 2. Fundamental Analysis Conditions tab > select (vi) Total Shareholder Returns
- > click Add Criteria

B.Conditions (Criteria Filters)

- 1.Free Cash Flow select (more than) type (1) for the past select (1) financial year(s)
- 2. Revenue Growth select (more than) type (1) for the past select (1) financial year(s)
- 3. Gross Profit (Earnings) Margin select (more than) type (30) % for the past select (1) financial year(s)
- 4.Quality of Earnings select (more than) type (1) for the past select (1) financial year(s) 5.Total Shareholder Return - - select (more than) type (5) % for the
- past select (3) financial year(s) 6.Total Shareholder Return – select (more than) type (5) % for the past select (5) financial year(s)
- > click Save Template > Create New Template type (Growth Companies) > click Create
- > click Save Template as > select Growth Companies > click Save
- > click Screen Now (may take a few minutes)
- > Sort By: Select (Revenue Growth) Select (Desc)
- > Mouse over stock name > Factsheet > looking for Total Shareholder Return

DAGANG NEXCHANGE BERHAD (4456)



Analysis



HIBISCUS PETROLEUM BERHAD (5199)





Period		Dividend Received	Capital Appreciation	Total Shareholder Return	
	5 Days	141	+0.040		+3.77
Short Term Return	10 Days	14	-0.010	1	-0.90
	20 Days	-	-0.090	•	+8.91
Medium Term	3 Months	85	-0.090		+8.91
	6 Months	0.010	-0.070	•	-5.13
Return	1 Year	0.020	+0.370		+53.40
	2 Years	0.025	+0.480	ų.	+81.48
Long Term Return	3 Years	0.025	+0.170	-	+20.97
	5 Years	0.025	+0.295		+39.75
Annualised Return	Annualised	9	92		+6.92

INNOPRISE PLANTATIONS BERHAD (6262)





Period		Dividend Capital Received Appreciation		Total Shareholder Return	
	5 Days	0.030	8	i	+2.03 %
Short Term Return	10 Days	0.030	-0.010	ì	+1.34 %
	20 Days	0.030	-0.140		-6.79 %
Medium Term Return	3 Months	0.030	+0.020		+3.42 %
	6 Months	0.100	-0.080	Į,	+1.28 %
	1 Year	0.220	+0.200		+32.81 %
	2 Years	0.420	+0.385		+73.52 %
Long Term Return	3 Years	0.465	+0.617	b.	+125,38 %
	5 Years	0.505	+0.356		*76.60 %
Annualised Return	Annualised	6			+12.05 %



Price & Total Shareholder Return (as at Yesterday)

Fundamental Analysis

DEFINITION: Company is paying out dividend with low or moderate leverage.

CHART GUIDE: Total Shareholder Return (TSR) combines share price appreciation and distributions paid to show the total return to the shareholder expressed as a percentage.





ShareInvestor WebPro > Screener > Market Screener (FA & TA) > select BURSA > add criteria

A. Criteria

- > click Add Criteria
- Fundamental Analysis Conditions tab >select (i) Dividend Yield Fundamental Analysis Conditions tab >select (ii) Dividend Payout
- (Historical) Fundamental Analysis Conditions tab >select (iii) Total Debt To
- Equity
- Fundamental Analysis Conditions tab >select (iv) Total Share-Fundamental Analysis Conditions tab >select (v) Total Share
- holder Returns
- Fundamental Analysis Conditions tab / >select (vi) CAGR of Dividend Per Share
- Fundamental Analysis Conditions tab >select (vii) CAGR of Dividend Per Share

B. Conditions (Criteria Filters)

- 1. Dividend Yield select (more than) type (1) % for the past select (1)
- 2. Dividend Payout (Historical) select (between) type (0.5) to type (1) times for the past select (1) financial year(s)
- 3. Total Debt to Equity select (less than) type (1) for the past select
- 4. Total Shareholder Return - select (more than) type (5) % for the past select (3) financial year(s)
- 5. Total Shareholder Return - select (more than) type (5) % for the past select (5) financial year(s)
- (30) % for the past select (5) financial year(s) 7. CAGR of Dividend Per Share – select (more than) type (1) % for the past select (5) financial year(s)
- > click Save Template > Create New Template type (Dividend Companies) > click Create
- > click Save Template as > select Dividend Companies >
- > click Screen Now (may take a few minutes)
- > Sort By: Select (Dividend Yield) Select (Desc)
- > Mouse over stock name > Factsheet > looking for Total Shareholder Return

Analysis

JAYCORP BERHAD (7152)

C² Chart



JAYCORP (7152.MY) Capital Total Shareholder Return 5 Days 10 Days +4.76 % +0.005 20 Days 0.040 +6.21 % 3 Months 0.040 +0.040 +11.59 % 6 Months 0.060 +0.055 +17.04 % 1 Year 0 060 -0.015 +6.04% 2 Years 0.165 -0.090 +9.15% 3 Years 0.265 +0.170 +77.68 % 5 Years 0.415 +0.030 +63.57 % +10.34 %

UNITED PLANTATIONS BERHAD (2089)

C² Chart



Analysis	

Period		Dividend Capital Received Appreciation		Total Shareholder Return	
	5 Days	-	-0.020		-0.13 9
Short Term Return	10 Days	(40)	+0.480		+3.30 *
	20 Days	0.400	+0.260		+4.47
	3 Months	0.400	+0.140		+3.63 9
Medium Term Return	€ Months	0.400	+0.640	•	+7.23
ROLL II	1 Year	1.250	+1.327	-	+18.82
	2 Years	2.200	+1.239		+24.95
Long Term Return	3 Years	3.450	+3.026		+53,99
	5 Years	6.350	+3.167		480.29
Annualised Return	Annualised	27	72	-	+12.51

UCHI TECHNOLOGIES BERHAD (7100)

C² Chart





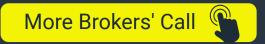
Period		Dividend Capital Received Appreciation		Total Shareholder Return	
	5 Days	12	+0.080		+2.42 %
Short Term Return	10 Days	2	+0.030	1	+0.89 %
	20 Days	9	+0.140	•	+4.31 %
	3 Months	a	+0.140		+4.31 %
Medium Term Return	6 Months	0.110	+0.360		+15.511
rectur is	1 Year	0.200	+0.260		+14.70
	2 Years	0:370	+0.710	_	+40.30
Long Term Return	3 Years	0.530	+0.560		+38.52
	5 Years	0.920	+0.207		+35.41
Annualised Return	Annualised	-	*	-	+6.25 %

Disclaimer: The information on this page is provided as a service to readers. It does not constitute financial advice and/or any investment recommendations. Past performance is not indicative of future

BROKERS' CALL

FRIDAY DEC 16, 2022 Invest | 17

Week: 09 December 2022 - 15 December 2022



AMINVESTMENT BANK	See More	Call	Target Price	Release Date
Tenaga Nasional Berhad (5347)		BUY	RM11.80	09 Dec 2022
Perak Transit Berhad (0186)		BUY	RM1.62	12 Dec 2022
APEX	See More	Call	Target Price	Release Date
Kronologi Asia Berhad (0176)		BUY	RM0.56	12 Dec 2022
Top Glove Corporation Berhad (7113)		SELL	RM0.68	15 Dec 2022
BIMB SECURITIES SDN BHD	See More	Call	Target Price	Release Date
Top Glove Corporation Berhad (7113)		SELL	RM0.48	15 Dec 2022
CGS CIMB	See More	Call	Target Price	Release Date
Bermaz Auto Berhad (5248)		ADD	RM2.80	09 Dec 2022
KENANGA	See More	Call	Target Price	Release Date
Capital A Berhad (5099)		MARKET PERFORM	RM0.60	12 Dec 2022
Hartalega Holdings Berhad (5168)		MARKET PERFORM	RM1.39	14 Dec 2022
Top Glove Corporation Berhad (7113)		UNDERFORM	RM0.60	15 Dec 2022
MALACCA SECURITIES SDN		Call	Target Price	Release Date
	See More			
Supercomnet Technologies Berhad (000	01)	BUY	RM1.94	12 Dec 2022
MIDF	See More	Call	Target Price	Release Date
Bermaz Auto Berhad (5248)		BUY	RM2.67	09 Dec 2022
Datasonic Group Berhad (5216)		BUY	RM0.57	12 Dec 2022
Hartalega Holdings Berhad (5168)		NEUTRAL	RM1.68	14 Dec 2022
Capital A Berhad (5099)		NEUTRAL	RM0.59	15 Dec 2022
UOB KAYHIAN	See More	Call	Target Price	Release Date
Wah Seong Corporation Berhad (5142)		BUY	RM0.815	09 Dec 2022
Only World Group Holdings Berhad (526	50)	BUY	RM0.605	12 Dec 2022
Innature Berhad (5295)		BUY	RM0.695	13 Dec 2022
		BUY		

LONG COMPANIES

FRIDAY DEC 16, 2022

DEFINITION: Top 10 stocks with Technical Analysis plus Pattern Matching by 60 pre-defined indicators by the system showing a higher probability of bullish sentiment on the share price.



ShareInvestor WebPro > Screener > Predefined TA Screens > select market BURSA > Most Long Signals > click Scan Results or mouse over each company



QL RESOURCES BERHAD (7084.MY)

Price updated at 15 Dec 2022 16:51

Last: 5.630	Change: -0.020	Volume: 14,527
	Change (%): -0.35	Range: 5.630 - 5.730

TA Scanner Results based on historical data up to 15 Dec 2022

Condition	Signal	Explanation
Bollinger Band: Bullish Long Term Volatility Breakout and Trending	Long	 Close price above upper bollinger band(33,1). Volume above average volume(50). Average volume(50) is above 300,000.
Bollinger Band: Bullish Short Term Volatility Breakout and Trending	Long	 Close price above upper bollinger band(33,1). Volume above average volume(10). Average volume(10) is above 300,000.
Volume: 10 Days large value Buy Up trade	Long	1. 150K value Buy Up greater than Sell Down by 20% for 10 days. 2. 50K-100K value Buy Up greater than Sell Down by 20% for 10 days. 3. Average volume(10) is above 1000000
Volume: 5 Days large value Buy Up trade	Long	1. 150K value Buy Up greater than Sell Down by 20% for 5 days. 2. 50K-100K value Buy Up greater than Sell Down by 20% for 5 days. 3. Average volume(10) is above 1000000
Volume: Consecutive Days Of Increasing Average Volume	Long	Average Volume(20) has been increasing over the last 2 weeks. Average volume(20) is above 100000
Williams %R: Bearish Williams %R	Short	1. Williams %R(26) between 0 and -20. 2. Average volume(5) is above 100,000.



WIDAD GROUP BERHAD (0162.MY)

WIDAD

Price updated at 15 Dec 2022 16:56

Last: 0.425	Change: -	Volume: 189,260
Last: 0.423	Change (%): -	Range: 0.420 - 0.430

TA Scanner Results based on historical data up to 15 Dec 2022

Condition	Signal	Explanation
Bollinger Band: Bullish Long Term Volatility Breakout and Trending	Long	Close price above upper bollinger band(33,1). 2. Volume above average volume(50). Average volume(50) is above 300,000.
Bollinger Band: Bullish Short Term Volatility Breakout and Trending	Long	1. Close price above upper bollinger band(33,1). 2. Volume above average volume(10). 3. Average volume(10) is above 300,000.
Volume: 10 Days large value Buy Up trade	Long	1. 150K value Buy Up greater than Sell Down by 20% for 10 days. 2. 50K-100K value Buy Up greater than Sell Down by 20% for 10 days. 3. Average volume(10) is above 1000000
Volume: 5 Days large value Buy Up trade	Long	1. 150K value Buy Up greater than Sell Down by 20% for 5 days. 2. 50K-100K value Buy Up greater than Sell Down by 20% for 5 days. 3. Average volume(10) is above 1000000
Williams %R: Bearish Williams %R	Short	1. Williams %R(26) between 0 and -20. 2. Average volume(5) is above 100,000.

Disclaimer: The information on this page is provided as a service to readers. It does not constitute financial advice and/or any investment recommendations. Past performance is not indicative of future results. We assume no liability for damages resulting from or arising out of the use of such information. It would be best if you did your own research to make your personal investment decisions wisely or consult a licenced investment advisor.

ALDRICH RESOURCES BERHAD (0079.MY)

ALRICH

Price updated at 15 Dec 2022 16:50

Loot: 0 040	Change: -	Volume: 8,790
Last: 0.040	Change (%): -	Range: 0.035 - 0.040

TA Scanner Results based on historical data up to 15 Dec 2022

Condition	Signal	Explanation
Bollinger Band: Bullish Long Term Volatility Breakout and Trending	Long	 Close price above upper bollinger band(33,1). Volume above average volume(50). Average volume(50) is above 300,000.
Bollinger Band: Bullish Short Term Volatility Breakout and Trending	Long	Close price above upper bollinger band(33,1). Volume above average volume(10). Average volume(10) is above 300,000.
Candlestick: Bullish Engulfing	Long	Bullish: Engulfing
MACD: Bullish MACD Crossover	Long	1. MACD(12,26) diff line crossed above the MACD(12,26) signal line. 2. MACD Histogram(12,26) is above 0.



CORAZA

Price updated at 15 Dec 2022 16:58

0 925	Change: -0.010	Volume: 20,650
Last: 0.825	Change (%): -1.20	Range: 0.815 - 0.850

TA Scanner Results based on historical data up to 15 Dec 2022

Condition	Signal	Explanation
Chaikin Volatility: Decreasing Chaikin Volatility	Neutral	Chaikin Volatility(10,10) has been decreasing for 5 days
Donchian Channels: High Above Upper Donchian Channels	Long	High crossed above the upper Donchian Channel(14,4)
MA: Medium Term Bullish Moving Average Crossover	Long	MA(25) crossed above MA(50) within the last 1 day.
Volume: 10 Days large value Buy Up trade	Long	1. 150K value Buy Up greater than Sell Down by 20% for 10 days. 2. 50K-100K value Buy Up greater than Sell Down by 20% for 10 days. 3. Average volume(10) is above 1000000
Volume: 5 Days large value Buy Up trade	Long	1. 150K value Buy Up greater than Sell Down by 20% for 5 days. 2. 50K-100K value Buy Up greater than Sell Down by 20% for 5 days. 3. Average volume(10) is above 1000000
Williams %R: Bearish Williams %R	Short	1. Williams %R(26) between 0 and -20. 2. Average volume(5) is above 100,000.

OPCOM HOLDINGS BERHAD (0035.MY)

OPCOM

Price updated at 15 Dec 2022 16:59

Last: 0.740	Change: -0.015	Volume: 73,559
Last: 0.740	Change (%): -1.99	Range: 0.725 - 0.750

TA Scanner Results based on historical data up to 15 Dec 2022

Condition	Signal	Explanation
CCI: Bullish CCI Oversold And Reversing	Long	1. CCI(26) below -100 and CCI(26) 1 day ago decreasing for the last 3 days. 2. CCI(26) above CCI(26) 1 day ago
Volume: 10 Days large value Buy Up trade	Long	1. 150K value Buy Up greater than Sell Down by 20% for 10 days. 2. 50K-100K value Buy Up greater than Sell Down by 20% for 10 days. 3. Average volume(10) is above 1000000
Volume: 5 Days large value Buy Up trade	Long	1. 150K value Buy Up greater than Sell Down by 20% for 5 days. 2. 50K-100K value Buy Up greater than Sell Down by 20% for 5 days. 3. Average volume(10) is above 1000000
Williams %R: Bullish Williams %R	Long	1. Williams %R(26) between -80 and -100. 2. Average volume(5) is above 100,000.





SIME DARBY BERHAD (4197.MY)

SIME

Price updated at 15 Dec 2022 16:59

Volume: **29,686** Change: -0.030 Last: 2.210 Range: 2.200 - 2.240 Change (%): -1.34

TA Scanner Results based on historical data up to 15 Dec 2022

Condition	Signal	Explanation
Bollinger Band: Bullish Long Term Volatility Breakout and Trending	Long	 Close price above upper bollinger band(33,1). Volume above average volume(50). Average volume(50) is above 300,000.
Candlestick: Bullish Engulfing	Long	Bullish: Engulfing
MACD: Bullish MACD Crossover	Long	1. MACD(12,26) diff line crossed above the MACD(12,26) signal line. 2. MACD Histogram(12,26) is above 0.
Volume: 5 Days large value Buy Up trade	Long	1. 150K value Buy Up greater than Sell Down by 20% for 5 days. 2. 50K-100K value Buy Up greater than Sell Down by 20% for 5 days. 3. Average volume(10) is above 1000000



IOI CORPORATION BERHAD (1961.MY)

IOICORP

Price updated at 15 Dec 2022 16:59

Last: 3.690	Change: -0.070	Volume: 146,150
Last: 3.090	Change (%): -1.86	Range: 3.650 - 3.780

TA Scanner Results based on historical data up to 15 Dec 2022

Condition	Signal	Explanation
Candlestick: Bullish Harami	Long	Bullish: Harami
Volume: 10 Days large value Buy Up trade	Long	1. 150K value Buy Up greater than Sell Down by 20% for 10 days. 2. 50K-100K value Buy Up greater than Sell Down by 20% for 10 days. 3. Average volume(10) is above 1000000
Volume: 5 Days large value Buy Up trade	Long	1. 150K value Buy Up greater than Sell Down by 20% for 5 days. 2. 50K-100K value Buy Up greater than Sell Down by 20% for 5 days. 3. Average volume(10) is above 1000000
Williams %R: Bullish Williams %R	Long	1. Williams %R(26) between -80 and -100. 2. Average volume(5) is above 100,000.



GIIB HOLDINGS BERHAD (7192.MY)

GIIB

Price updated at 15 Dec 2022 15:52

Volume: **800** Change: **-0.005** Last: **0.090** Range: **0.090 - 0.090** Change (%): -5.26

TA Scanner Results based on historical data up to 15 Dec 2022

Condition	Signal	Explanation
Bollinger Band: Bullish Long Term Volatility Breakout and Trending	Long	 Close price above upper bollinger band(33,1). Volume above average volume(50). Average volume(50) is above 300,000.
Bollinger Band: Bullish Short Term Volatility Breakout and Trending	Long	 Close price above upper bollinger band(33,1). Volume above average volume(10). Average volume(10) is above 300,000.
Bollinger Band: High Above Upper Bollinger Band	Neutral	 High above upper bollinger band(20,2). Average volume(5) is above 100,000.
Donchian Channels: High Above Upper Donchian Channels	Long	High crossed above the upper Donchian Channel (14,4)



BTM RESOURCES BERHAD (7188.MY)

BTM

Price updated at 15 Dec 2022 16:59

Last: 0.090	Change: -	Volume: 17,520
Last: U.U9U	Change (%): -	Range: 0.085 - 0.095

TA Scanner Results based on historical data up to 15 Dec 2022

Condition	Signal	Explanation
Candlestick: Indecision Doji	Neutral	Indecision: Doji
Chaikin Volatility: Increasing Chaikin Volatility	Neutral	Chaikin Volatility(10,10) has been increasing for 5 days
DM: Bullish Directional Movement	Long	-DI(14) crossed below +DI(14)
Donchian Channels: High Above Upper Donchian Channels	Long	High crossed above the upper Donchian Channel(14,4)
MACD: Bullish MACD Crossover	Long	1. MACD(12,26) diff line crossed above the MACD(12,26) signal line. 2. MACD Histogram(12,26) is above 0.
Parabolic SAR: Bearish Parabolic SAR Reversal	Neutral	Parabolic SAR 1 day ago above close price day ago for the last 5 days. Parabolic SAR below close price
RSI: Short Term RSI 50 Bullish Crossover	Long	1. RSI(20) crossed above 50 within the last 1 day and RSI(20) 1 day ago below 50 for the last 5 days. 2. Volume above average volume(125). 3. Average volume(5) is above 100,000.



TIME DOTCOM BERHAD (5031.MY)

TIMECOM

Price updated at 15 Dec 2022 16:57

Last: 4.990	Change: -0.090	Volume: 115,987
Last: 4.990	Change (%): -1.77	Range: 4.960 - 5.200

TA Scanner Results based on historical data up to 15 Dec 2022

Condition	Signal	Explanation
Bollinger Band: Bearish Upper Bollinger Band Resistance	Short	 High 1 day ago above upper bollinger band(20,2). Close below close 1 day ago. Average volume(5) is above 100,000.
Bollinger Band: High Above Upper Bollinger Band	Neutral	 High above upper bollinger band(20,2). Average volume(5) is above 100,000.
MA: Short Term Bullish Moving Average Crossover	Long	MA(10) crossed above MA(15) within the last 1 day.
Volume: 5 Days large value Buy Up trade	Long	1. 150K value Buy Up greater than Sell Down by 20% for 5 days. 2. 50K-100K value Buy Up greater than Sell Down by 20% for 5 days. 3. Average volume(10) is above 1000000
Volume: Consecutive Days Of Increasing Average Volume	Long	Average Volume(20) has been increasing over the last 2 weeks. Average volume(20) is above 100000

Disclaimer:

The information on this page is provided as a service to readers. It does not constitute financial advice and/or any investment recommendations. Past performance is not indicative of future results. We assume no liability for damages resulting from or arising out of the use of such information. It would be best if you did your own research to make your personal investment decisions wisely or consult a licenced investment advisor.

ROBUST OUTLOOK AND RESILIENT EARNINGS SEEN IN 2023 FOR HEALTHCARE **PLAYERS** - KENANGA RESEARCH

ccording to Kenanga Research latest report, the healthcare sector can look forward to resilient earnings in 2023, particularly among players in the private hospitals, pharmaceuticals and over-thecounter (OTC) drugs as well as immunotherapy. Growth prospects for the sector in the long-term will continue to be underpinned by an ageing population, rising affluence and growing chronic diseases across the globe such as cardiovascular, cancer and respiratory.

The research house has an "overweight" call on the sector with its top picks, namely IHH Healthcare Bhd with a target price (TP) of RM7.20 and Kotra Industries Bhd with a TP of RM7. In the private hospitals sphere, IHH's patient throughput growth and revenue intensity would drive 2023 earnings as demand for non-Covid related services including elective surgeries recovers.

In 2023, it expects IHH's revenue per in-patient growth of 10% to 15% versus an estimated 10% to 20% in 2022, while in-patient throughput growth of 10% to 15% against an estimated 12% to 25% in 2022. The

group's bed occupancy rate (Bor) is targeted at 60% to 73% in 2023 compared with an estimated 56% to 70% in 2022 for its hospitals in Malaysia, Singapore, India and Turkey. Kenanga Research also liked IHH for its pricing power adding that the inelastic demand for private healthcare service would allow the group to pass on the higher cost amid rising inflation and its presence in multiple markets such as Malaysia, Singapore, Turkey and Greater China.

Meanwhile, KPJ Healthcare Bhd's patient throughput is expected to grow at 12% from an estimated 26% in 2022 due to the low base effect in 2021. The research house noted that KPJ's Bor at 66% versus an estimated 55% in 2022 would be driven by recovery in demand for its services, particularly non-Covid-related ones including elective surgeries. It liked KPJ for its pricing power as a private healthcare provider and its strong market position locally with the largest network of 28 private hospitals.

As for health supplements and OTC drugs, the research house said the Statista Consumer Market Outlook projected the OTC pharmaceuticals market in Malaysia to grow at a compounded annual growth rate (CAGR) of 6% to an estimated RM3.2bil by 2027. This augurs well for Kotra that manufactures and sells OTC supplements and nutritional and pharmaceutical products with key flagship household brands such as Appeton, Axcel and Vaxcel. The research house likes Kotra for its integrated business model encompassing the entire spectrum of the pharmaceutical value chain.

Meanwhile, backed by a new plant, widening distribution network and penetration into local public hospitals, Nova Wellness Group Bhd is guided for a 15% to 18% volume growth, following an average volume growth rate of 16% to 8% from FY20 to FY22. On the other hand, Pharmaniaga Bhd's growth in 2023 will be "pedestrian" in the absence of lumpy vaccine sales. Kenanga Research expects its concession awarded by the Health Ministry to provide medical supplies to public hospitals to be renewed upon expiry in end-2022.

For the immunotherapy segment, Kenanga Research said earnings growth of Malaysia Genomics Research Centre Bhd (MGRC)

would gather momentum in 2023. This would be driven by maiden contributions from Thailand and the Middle East as MGRC ramps up its distribution network and footprint overseas for its biopharmaceutical products. The research house likes MGRC for its exclusive rights to deliver such immunotherapy treatment in the region under a long-term licensing agreement with reputable principals. In addition, it is also the leading provider of genetic sequencing and analysis in South-East Asia.

REVISED BUDGET 2023 TO SEE RATIONALISATION IN OPEX, TARGETED SUBSIDIES – RHB IB

According to RHB Investment Bank Bhd (RHB IB) in a note entitled "Global Economics and Market Strategy", it expects some rationalisation in the government operating expenditure (opex), while a more targeted approach towards subsidies may be implemented in the revised Budget 2023. This was in view of the still-elevated living costs and inflationary pressures where the pace of the adjustment is likely to be gradual. The investment bank also said the potential revision of the development expenditure allocation might be possible, especially for new and existing projects that have yet to start the tender process.

Any major changes to Budget 2023 might have a significant impact on RHB IB's fiscal deficit projection, adding that it maintained its 2023 fiscal deficit projection at 5.5% of the gross domestic product (GDP) for the time being. Moving forward to 2023, it is cautiously optimistic about the country's economic outlook and has maintained its 2023 GDP growth forecast of 4.5% year-on-year as it expects the growth to be supported by resilient domestic demand. It has also maintained its headline consumer price index inflation projection for 2023 at 3% y-o-y, driven by economic growth momentum, fuel subsidies outlook, and the movement of commodity prices.

RHB IB has retained its overnight policy rate forecast range at 3-3.5% for 2023, anchored by factors such as a robust domestic economy, resilient inflationary pressures, as well as a potential relaxation of fuel subsidies.

DOUBLE WIN FOR HEINEKEN MALAYSIA AT UNGCMYB SUSTAINABILITY AWARDS 2022

Brewer recognised for efforts in Water Conservation & Waste Management



Heineken Malaysia Berhad (HEINEKEN Malaysia) was recognised at the United Nations Global Compact Malaysia & Brunei (UNGCMYB) Sustainability Performance Awards 2022, winning two awards in the Sustainable Development Goals (SDG) Ambition Benchmarks Awards category.

Heineken Malaysia was awarded for:

SDG Ambition Benchmark 2: Net-positive water impact in waterstressed basins

SDG Ambition Benchmark 3: Zero waste to landfill and incineration.

Heineken Malaysia's managing director Roland Bala said that it is an honour for Heineken Malaysia to be recognised by UNGCMYB. In line with their Brew A Better World sustainability strategy, the organisation is committed to reaching net zero emissions in production by 2030 and the wider value chain by 2040. Heineken is also committed to working with their stakeholders towards conserving healthy watersheds. He said "We are the first company in Malaysia to have fully balanced

FRIDAY DEC 16, 2022 **Invest** | 24

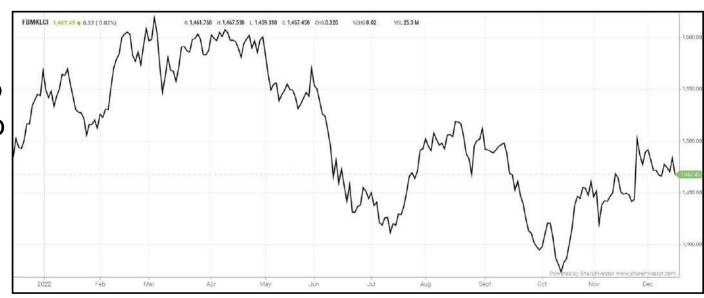
the water used in our products since 2020 and we reached 289% of our water balancing target in 2021. The company will continue to make progress in improving the efficiency of our water consumption at our Sungei Way Brewery, with an aim to reach 2.6 litres of water for every litre of our product. These are indeed ambitious targets, nevertheless, we are committed to caring for our people and planet".

Roland added that in terms of waste management, the company has achieved Zero Waste to Landfill since 2017 working with partners who support to recycle or upcycle 100% of all waste generated from production. In 2021, the company generated a total of 23,834 tonnes of waste including paper cartons, glass culets, scrap metal, as well as organic waste such as spent grain and spent yeast. Heineken Malaysia is committed to continually improving the ways it converts waste to value and ensure none of its waste ends up in landfills.

EYE ON THE MARKETS

This week, on Friday (16Dec), the Ringgit opened at 4.4220 against the USD from 4.4140 on Monday (12Dec). Meanwhile, the Ringgit was 3.2569 to the Sing Dollar on Friday (16Dec). On Monday (12Dec), the FBM KLCI opened at 1475.61. As at Friday (16Dec) 10:00am, the FBM KLCI is down 8.26 points for the week at 1467.35. Over in US, the overnight Dow Jones Industrial Average closed down 764.13 points (-2.25%)

to 33,202.22 whilst the NAS-DAQ shed 360.36 points (-3.23%) to 10,810.53.



KLCI 1 Year Chart

Invest |25

Over 5 trading days



- ShareInvestor WebPro (www.shareinvestor.com/my)
- Price > Stock Prices
 Select Market: NASDAQ / NYSE / IDX / SET / HKEX / SGX (One bourse at a time)
 select Stocks Tab

4. select Ranking Top Gainers or Top Losers (Over 5 Trading Days)
5. Mouse over Column Layout > select Edit Customs > select Name > select Last Done Price > select 5 Days Change > select 52 Weeks High > select 52 Weeks Low > Mouse Over Column Layout > select Custom

NASDAQ (USD)

Top Gainers						
Name	Last Done	Change Over 5 Days	52 Weeks High	52 Weeks Low		
NATIONAL WESTN LIFE GROUP INC	276.000	+58.180	309.250	166.939		
MODERNA INC	207.250	+22.550	321.305	115.030		
HORIZON THERAPEUTICS PLC	113.000	+16.090	117.490	57.840		
COUPA SOFTWARE INCORPORATED	78.610	+14.910	166.210	40.295		
BROADCOM INC	558.000	+13.280	677.760	415.068		

Top Losers						
Name	Last Done	Change Over 5 Days	52 Weeks High	52 Weeks Low		
CHARTER COMMUNICATIONS INC	313.430	-60.880	669.865	297.660		
FIRST CITIZENS BANCSHARES INC NRTH	734.620	-54.740	947.710	598.010		
BOOKING HOLDINGS INC	1,965.690	-54.290	2,715.660	1,616.850		
LULULEMON ATHLETICA INC	325.210	-49.300	410.700	251.510		
MERCADOLIBRE INC	835.090	-49.150	1,365.970	600.685		

NYSE (USD)

Top Gainers						
Name	Last Done	Change Over 5 Days	52 Weeks High	52 Weeks Low		
TEXAS PACIFIC LAND CORPORATION	2,647.380	+234.710	2,739.000	946.290		
NVR INC	4,842.320	+148.040	5,978.155	3,576.010		
WHITE MOUNTAINS INSURANCE GROUP	1,342.190	+32.310	1,435.450	982.600		
INSPIRE MEDICAL SYSTEMS INC	255.670	+20.280	272.037	142.740		
COOPER COS INC	324.100	+14.630	430.670	244.215		

Top Losers							
Name	Last Done	Change Over 5 Days	52 Weeks High	52 Weeks Low			
BERKSHIRE HATHAWAY INC	457,460.000	-5,540.020	544,389.260	393,012.250			
AUTOZONE INC	2,358.500	-96.490	2,610.050	1,703.320			
METTLER-TOLEDO INTERNATIONAL INC	1,418.070	-64.660	1,714.750	1,065.550			
CHIPOTLE MEXICAN GRILL	1,487.530	-38.730	1,776.670	1,196.280			
CABLE ONE INC	715.510	-27.790	1,786.760	620.570			

IDX (Rupiah)

Top Gainers								
Name	Last Done	Change Over 5 Days	52 Weeks High	52 Weeks Low				
GRAHA LAYAR PRIMA	3,110.000	+1160.000	3,870.000	1,770.000				
BARAMULTI SUKSESSARANA TBK	5,250.000	+800.000	5,800.000	2,680.000				
PRIMA ANDALAN MANDIRI TBK	7,075.000	+500.000	7,900.000	3,350.000				
FKS MULTI AGRO TBK	7,300.000	+450.000	8,550.000	5,025.000				
INDAH KIAT PULP & PAPER	9,700.000	+450.000	10,400.000	7,125.000				

IOP LOSERS								
Name	Last Done	Change Over 5 Days	52 Weeks High	52 Weeks Low				
METROPOLITAN KENTJ	20,325.000	-2,075.000	24,925.000	20,325.000				
BAYAN RESOURCES TBK	13,175.000	-1,375.000	16,275.000	2,580.000				
M CASH INTEGRASI TBK	8,000.000	-1,225.000	14,450.000	7,300.000				
TRANSCOAL PACIFIC TBK	8,525.000	-1,100.000	11,800.000	7,750.000				
UNITED TRACTORS	26,525.000	-775.000	36,200.000	21,250.000				

SET (Thai Baht)

Top Gainers								
Name	Last Done	Change Over 5 Days	52 Weeks High	52 Weeks Low				
DELTA	712.000	+30.000	796.000	287.000				
BBIK	138.000	+17.000	138.000	48.250				
NEW	115.000	+15.000	115.000	46.000				
сноті	166.000	+6.000	167.000	116.000				
STANLY	191.000	+6.000	198.500	164.500				

Top Losers								
Name	Last Done	Change Over 5 Days	52 Weeks High	52 Weeks Low				
METCO	277.000	-13.000	293.000	224.000				
FE	171.000	-8.000	246.000	158.500				
SINGER	28.500	-3.500	59.250	28.250				
KLINIQ	38.750	-3.500	45.750	33.250				
OISHI	46.500	-2.750	50.500	41.500				

HKEX (HKD)

Top Gamers								
Name	Last Done	Change Over 5 Days	52 Weeks High	52 Weeks Low				
NOAH HOLDINGS PRIVATE WEALTH AND AS	250.000	+15.000	307.800	200.800				
TRIP COM GROUP LTD	268.400	+6.800	278.800	123.300				
ENN ENERGY HOLDINGS LTD	112.600	+6.700	152.000	75.000				
CHINA TOURISM GROUP DUTY FREE CORP	217.000	+6.200	218.200	120.000				
SUN HUNG KAI PROPERTIES LTD	104.200	+5.950	107.600	83.100				

Top Losers							
Name	Last Done Change Over 5 Days		52 Weeks High	52 Weeks Low			
YUM CHINA HOLDINGS INC	435.800	-20.800	465.600	281.000			
JD HEALTH INTERNATIONAL INC	75.000	-14.300	90.750	31.400			
LI AUTO INC	80.650	-12.450	165.300	52.050			
JD.COM INC	221.600	-12.400	308.200	138.900			
ANGELALIGN TECHNOLOGY INC	110.200	-10.300	310.000	64.550			

SGX (SGD)

Top Gainers								
Name	Last Done Change Over 5 Days		52 Weeks High	52 Weeks Low				
JMH USD	51.400	+2.150	62.100	42.600				
DBS	33.960	+0.610	37.490	29.450				
JARDINE C&C	28.620	+0.460	36.850	20.120				
A-SMART	0.365	+0.244	0.555	0.073				
SHANGRI-LA HKD	6.100	+0.220	7.200	4.300				

Top Losers								
Name	Last Done	Change Over 5 Days	52 Weeks High	52 Weeks Low				
NIO Inc. USD OV	11.860	-1.230	25.350	9.000				
UOI	6.400	-0.200	7.170	6.290				
VENTURE	17.180	-0.120	18.740	15.710				
POWERMATIC DATA	2.540	-0.110	2.945	2.450				
HAW PAR	9.520	-0.100	12.280	8.980				

Disclaimer: The information on this page is provided as a service to readers. It does not constitute financial advice and/or any investment recommendations. Past performance is not indicative of future results. We assume no liability for damages resulting from or arising out of the use of such information. It would be best if you did your own research to make your personal investment decisions wisely or consult a licenced investment advisor.

HYBRID MEETING THE BEST OF BOTH WORLDS



Devanesan Evanson

Chief Executive Officer, Minority Shareholders Watch Group

ecessity is the mother of innovation. The Covid-19 pandemic has accelerated the adoption of technology and the acceptance of virtual meetings. As we may recall, Ranhill Utilities Berhad was among the earliest public-listed companies (PLCs), if not the first on Bursa Malaysia, to conduct a virtual AGM after the imposition of Movement Control Order in March 2020. In a statement, the group president and chief executive Tan Sri Hamdan Mohamad said the virtual meeting attracted more shareholders that year than in the two previous years.

For the first ten months this year, MSWG representatives attended a total of 292 AGMs. Slightly more than three quarters (76.0%) of the AGMs were conducted virtually, while close to a quarter (23.3%) of the AGMs, mainly of smaller PLCs, were conducted in the conventional mode with the physical presence of shareholders.

As we moved into the endemic stage of Covid-19 pandemic, there were PLCs that chose to conduct hybrid general meetings. However, there were only a handful of PLCs (0.7%), which convened the AGMs in hybrid mode during this period. There are good things about a physical AGM that cannot be replicated in a virtual AGM. For most of the minority shareholders, the annual event is probably the only occasion where they can mingle with the Board of Directors and the management before and after the AGMs, and during vote counting. It is also an opportunity for camaraderie amongst shareholders. A physical meeting provides better engagement as it allows better flow of two-way conversation during the Q&A session. Shareholders can, without much difficulty, raise follow-up questions when the board does not answer the questions adequately, or when further clarification to the answers is needed. Besides, those who are less tech savvy in navigating online meeting platforms can choose to attend physical AGMs.

On the other hand, virtual AGMs make the AGMs highly accessible to most shareholders, including those from overseas, enabling them to participate in meetings from the comfort of their locations. It also saves time, hassle, and costs of travelling. The online meeting format allows shareholders to attend AGMs back-to-back, which is impossible for physical AGMs held at different locations far apart. As such, having access to remote participation in virtual AGMs will make it more appealing to overseas investors.

Meanwhile, a hybrid AGM combines the best of both worlds, incorporating the elements of both physical and virtual meetings into



one. Year to date, MSWG had attended three hybrid AGMs, namely the AGMs of Pertama Digital Berhad, IOI Corporation Berhad and the most recent one, icapital.biz Berhad. At one of these hybrid meetings, we learnt that about one-third of the participants participated in the meeting physically, with the remaining two-thirds joining the AGM remotely.

From our observations, the proceedings of a hybrid AGM were similar to a physical and virtual AGM, except that the Board had to deal with questions raised by shareholders at the physical venue and also online. To ensure the Q&A session was conducted in an orderly manner, the Board addressed the questions raised by shareholders at the physical meeting before proceeding to online questions. Separately, it is noteworthy that IOI Corporation Berhad, one of the largest plantation companies in Bursa Malaysia, conducted its recent AGM in hybrid mode - an exemplary effort indeed. Furthermore, to promote greater transparency, the webcast of its AGMs is available at the company's website. With the proliferation of large-group online meetings and online seminars, the cost of incorporating the virtual element into a hybrid AGM has become more affordable and is considered insignificant to large PLCs. Therefore, we hope to see more PLCs, especially large companies, opting for hybrid AGMs as their long-term meeting format. It allows broader shareholders participation and offers shareholders the flexibility to attend AGMs at their comfort. Having hybrid AGMs is about taking an extra step to encourage greater shareholder participation and activism.

Ooi Beng Hooi

Manager, Corporate Monitoring **MSWG**

Swan Consultancy HOLDS AMERICAN -THEMED NIGHT

Sdn Bhd, a corporate public relations and investor relations agency, together with clients, co-hosted 2022's industry networking event with a Latin American theme, at Don Julio Restaurant and Grill in Mont Kiara, Kuala Lumpur.





Fintan Ng, Kahjin Gan, Jazzmin Wan, Xinyi Ching, Stefani Wan, Joel R. Teruya and William Lam of Swan Consultancy

Vino Wong of Kluang Mall and Sabrina Halim of Hektar REIT





Guests were treated to a

with a paella live cooking

station and steak carving

station presented by Chef

Ramiro Moya of Don Julio.

This was accompanied by

from DJ Jai Khan which

transported guests to the

whirling colours and dance

moves that included tango as

well as salsa performances.

Latin American dance beats

sumptuous dinner complete



Tammy Chan and Ee An Nee





Fintan Ng, and Low Yi Ching of Maybank Investment Bank



Kelvin Pan and Ko Yun Hung of SNS Network Technology Bhd



Johari Shukri Jamil from Hektar REIT and Bingley Sim from CIMB Investment Bank



Stefani Wan and Edward Stanislaus of ShareInvestor



Jayden Tan of JF Apex and Xinyi Ching



Alex Lee from Kenanga Investment Bank and Azri Azerai of Bintai Kinden Corporation Bhd

of Syno Dynasty Sdn Bhd



Teh Fui Kien of Kluang Mall



Ir Chow Pui Hee of Samaiden Grp Bhd, Ahmad Tarmidzi of Sarawak Consolidated Industries Bhd and Jazzmin Wan



Dennis Tan of Smith Zander International Sdn Bhd, Eng Su Fern of SNS Network Technology Bhd, Lim Syruu, Marcella Ngui, Thiau Wa Yin, Samantha Tan and Ng Yi Qin of Smith Zander International Sdn Bhd



Dato Mohamad Razali of Talam Transform Bhd, Dato Ong of Richman Realty, and Dato Azman Mahmud of EXIM Bank

Edward Stanislaus of ShareInvestor, Utah Tan of Synergy House Bhd and Dato Alvin Joseph of Malaysian Genomics Resource Centre Bhd





Muhammad Bakhtiar Ul Haq of Hektar REIT and Jaimie Chew of Malacca Securities



Justin Teo of Kumpulan Sentiasa Cemerlang, Jayden Pang of Golden Summit and Elvin Chong of 12invest



Ronnie Tan of Mercury Securities, Brian Chin and Sam Jun Kit of Hong Leong Investment Bank



Lee Inn Chean and Eva Lam of Minetech Resources Bhd, Ir Chow Pui Hee of Samaiden Grp Bhd and Matt Chin of Minetech Resources Bhd



Amanda Lopez of TV3, Steven Khoo of Ni Hsin Holding Bhd, Dawne Chin of Kenanga Investment Bank and Low Yi Ching of Maybank Investment Bank

Director and founder of Swan Consultancy, Ms. Stefani Wan, said "Our regular networking events bring together clients allowing them to connect with each other in a casual setting that may potentially lead to future collaborations.



Louis Lai of Productnation, Harry Chin of SNS Network Technology Bhd and Kim Wan



Tony Chan of TA Securities, Jayden Tan of JF Apex, Sam Jun Kit and Brian Chin of Hong Leong Investment Bank and Wilson Loo of TA Securities



Jazzmin Wan, France Wong, Kim Wan, Tammy Chan and Intan Maizura

Martin Heng of RHB Investment Bank, Coco Lee of Rakuten Trade and Loui Low of Malacca

Securities



Mandy Onn of Affin Hwang Investment Bank, Jazzmin Wan and Jing Heng Lee of Quandatics Group



Kahjin Gan, Loke Kim Meng of Widuri Capital Mgmt Sdn Bhd and Lee Inn Chean of Minetech Resources Bhd







Martin Heng and Joseph Chai of RHB Investment Bank



Jazzmin Wan, Jing Heng Lee of Quandatics Group and Hazura Hussein



Letticia Wong, Elizabeth Tan and Edward Stanislaus of ShareInvestor, Ya Jun, CJ, and Sharon Lee of ShareInvestor

We organise these events to get to know clients better outside of a corporate boardroom and the main goal of these events is to help them extend their network."





Saachi Asok Kumar and Yap Jia Ming of Stockbit



Alex Lee and Fong Soh San from Kenanga Investment Bank

Wayne Oh, Kahiin Gan, Ang Lee Leong and Ang Lee Seng of Yew Lee Pacific Group Bhd

INSIDER ACTIVITY

ON: Insider Activity shows the trades made by substantial shareholders or directors of the company. Purchases by the directors and company share buyback may indicate the share price is undervalued and brings confidence to the price trend of the share price.



ShareInvestor WebPro > Fundamental > Insider Trades > click Search tab > Select Bursa > click Stock name > scroll up and leave at <Select Counter> Type Date Range for Announcement Date > click Search

Notice Period is 04 Decer	linei – io bi	scellibel 2022			
Effective Change Date	Stock Name	Buyer/ Seller Name [Classification]	Bought / (Sold) ['000]	No. of S After Trac	
			Total	Total	% Held
06 Dec 2022 - 07 Dec 2022	3A	MR TEO KWEE HOCK [SSH]	1,078	43,606	8.917
02 Dec 2022 - 05 Dec 2022	3A	MR TEO KWEE HOCK [SSH]	489	42,528	8.697
06 Dec 2022 - 06 Dec 2022	ABMB	EMPLOYEES PROVIDENT FUND BOARD [SSH]	28	163,388	10.554
05 Dec 2022 - 05 Dec 2022	ABMB	EMPLOYEES PROVIDENT FUND BOARD [SSH]	-615	163,361	10.552
02 Dec 2022 - 02 Dec 2022	ABMB	EMPLOYEES PROVIDENT FUND BOARD [SSH]	-480	163,976	10.592
01 Dec 2022 - 01 Dec 2022	ABMB	EMPLOYEES PROVIDENT FUND BOARD [SSH]	-500	164,455	10.623
30 Nov 2022 - 30 Nov 2022	ABMB	EMPLOYEES PROVIDENT FUND BOARD [SSH]	-38	164,955	10.655
05 Dec 2022 - 06 Dec 2022	ADVCON	MR LIM SWEE CHAI [SSH]	1,343	55,381	11.457
06 Dec 2022 - 06 Dec 2022	AEON	EMPLOYEES PROVIDENT FUND BOARD [SSH]	1,519	151,320	10.778
05 Dec 2022 - 05 Dec 2022	AEON	EMPLOYEES PROVIDENT FUND BOARD [SSH]	80	149,802	10.67
06 Dec 2022 - 06 Dec 2022	AIRPORT	EMPLOYEES PROVIDENT FUND BOARD [SSH]	50	259,627	15.648
05 Dec 2022 - 05 Dec 2022	AIRPORT	KUMPULAN WANG PERSARAAN (DIPERBADANKAN) [SSH]	100	102,162	6.157
01 Dec 2022 - 01 Dec 2022	AIRPORT	EMPLOYEES PROVIDENT FUND BOARD [SSH]	-90	259,577	15.645
05 Dec 2022 - 05 Dec 2022	AMBANK	EMPLOYEES PROVIDENT FUND BOARD [SSH]	-1,790	317,646	9.593
02 Dec 2022 - 02 Dec 2022	AMBANK	EMPLOYEES PROVIDENT FUND BOARD [SSH]	-3,000	319,436	9.646
01 Dec 2022 - 01 Dec 2022	AMBANK	EMPLOYEES PROVIDENT FUND BOARD [SSH]	-3,000		9.736
30 Nov 2022 - 30 Nov 2022	AMBANK	EMPLOYEES PROVIDENT FUND BOARD [SSH]	-3,000	322,436 325,436	9.736
06 Dec 2022 - 06 Dec 2022	ANCOMNY	DATO' SIEW KA WEI [DIR/CEO]	300	202,731	22.741
06 Dec 2022 - 06 Dec 2022	ANCOMNY	DATO' SIEW KA WEI [SSH]	300	202,731	22.741
06 Dec 2022 - 06 Dec 2022	ANCOMNY	DATO' SIEW KA WEI [DIR/CEO]	-300	202,131	22.674
06 Dec 2022 - 06 Dec 2022	ANCOMNY	DATO' SIEW KA WEI [SSH]	-300	202,131	22.674
01 Dec 2022 - 01 Dec 2022	APM	EMPLOYEES PROVIDENT FUND BOARD [SSH]	-292	10,162	5.198
02 Dec 2022 - 02 Dec 2022	ARANK	MR WONG TZE KAI [DIR/CEO]	280	280	0.157
01 Dec 2022 - 01 Dec 2022	ARANK	MR WONG TZE KAI [DIR/CEO]	280	100	1.572
07 Dec 2022 - 07 Dec 2022	ASIAPLY	SOUTHERN REALTY RESOURCE SDN. BHD. [SSH]	7,457	56,001	6.079
06 Dec 2022 - 06 Dec 2022	ASIAPLY	SOUTHERN REALTY RESOURCE SDN. BHD. [SSH]	4,944	48,544	5.335
05 Dec 2022 - 05 Dec 2022	ASTRO	EMPLOYEES PROVIDENT FUND BOARD ("EPF") [SSH]	-379	320,430	6.145
01 Dec 2022 - 01 Dec 2022	ASTRO	EMPLOYEES PROVIDENT FUND BOARD ("EPF") [SSH]	-83	320,809	6.152
05 Dec 2022 - 05 Dec 2022	AXIATA	EMPLOYEES PROVIDENT FUND BOARD [SSH]	-50	1,533,208	16.707
02 Dec 2022 - 02 Dec 2022	AXREIT	EMPLOYEES PROVIDENT FUND BOARD [SSH]	-40	259,583	15.818
05 Dec 2022 - 05 Dec 2022	BAHVEST	DATUK LO FUI MING [DIR/CEO]	-1,500	199,532	16.094
05 Dec 2022 - 05 Dec 2022	BAHVEST	DATUK LO FUI MING [SSH]	-1,500	199,532	16.094
07 Dec 2022 - 07 Dec 2022	BAUTO	ABRDN HOLDINGS LIMITED (FORMERLY KNOWN AS ABERDEEN ASSET MANAGEMENT PLC) [SSH]	-193	69,996	6.019
07 Dec 2022 - 07 Dec 2022	BAUTO	ABRDN PLC [SSH]	-193	69,996	6.019
07 Dec 2022 - 07 Dec 2022	BAUTO	ABRDN MALAYSIA SDN BHD [SSH]	-193	68,878	5.923
06 Dec 2022 - 06 Dec 2022	BAUTO	EMPLOYEES PROVIDENT FUND BOARD [SSH]	-150	194,436	16.72
06 Dec 2022 - 06 Dec 2022	BAUTO	PRUDENTIAL PLC [SSH]	-234	59,215	5.092
05 Dec 2022 - 05 Dec 2022	BAUTO	EMPLOYEES PROVIDENT FUND BOARD [SSH]	25	194,586	16.735
06 Dec 2022 - 06 Dec 2022	BAUTO	KUMPULAN WANG PERSARAAN (DIPERBADANKAN) [SSH]	-375	60,397	5.194
02 Dec 2022 - 02 Dec 2022	BAUTO	EMPLOYEES PROVIDENT FUND BOARD [SSH]	283	194,561	16.733
02 Dec 2022 - 02 Dec 2022	BAUTO	KUMPULAN WANG PERSARAAN (DIPERBADANKAN) [SSH]	-209	60,772	5.226
06 Dec 2022 - 06 Dec 2022	ВІМВ	EMPLOYEES PROVIDENT FUND BOARD [SSH]	-5,388	305,651	14.182
05 Dec 2022 - 05 Dec 2022	вімв	EMPLOYEES PROVIDENT FUND BOARD [SSH]	-168	306,920	14.24
08 Dec 2022 - 08 Dec 2022	BINTAI	ENCIK NOOR AZRI BIN NOOR AZERAI [DIR/CEO]	100	11,500	1.348
05 Dec 2022 - 06 Dec 2022	BJCORP	TAN SRI DATO' SERI VINCENT TAN CHEE YIOUN [DIR/CEO]	-34,000	1,937,414	34.494
05 Dec 2022 - 06 Dec 2022	BJCORP	TAN SRI DATO SERI VINCENT TAN CHEE YIOUN [SSH]	-34,000		34.009
				1,910,145	5.802
06 Dec 2022 - 06 Dec 2022	BJCORP	BERJAYA CORPORATION BERHAD [SSH]	9,000	345,960	
07 Dec 2022 - 07 Dec 2022	BJFOOD	TAN SRI DATO SERI VINCENT TAN CHEE YIOUN [SSH]	-3,000	979,611	55.842
01 Dec 2022 - 01 Dec 2022	BJFOOD	TAN SRI DATO' SERI VINCENT TAN CHEE YIOUN [SSH]	-500	982,611	56.013
01 Dec 2022 - 01 Dec 2022	BJFOOD	BERJAYA CORPORATION BERHAD [SSH]	-500	956,101	54.501
01 Dec 2022 - 01 Dec 2022	BJFOOD	BERJAYA GROUP BERHAD [SSH]	-500	956,101	54.501
01 Dec 2022 - 01 Dec 2022	BJFOOD	JUARA SEJATI SDN BHD [SSH]	-500	231,798	13.213
05 Dec 2022 - 07 Dec 2022	BJLAND	TAN SRI DATO' SERI VINCENT TAN CHEE YIOUN [SSH]	634	4,072,265	82.761
01 Dec 2022 - 02 Dec 2022	BJLAND	TAN SRI DATO' SERI VINCENT TAN CHEE YIOUN [SSH]	1,800	4,071,631	82.748
06 Dec 2022 - 06 Dec 2022	BURSA	EMPLOYEES PROVIDENT FUND BOARD [SSH]	241	80,691	9.97
02 Dec 2022 - 02 Dec 2022	BURSA	KUMPULAN WANG PERSARAAN (DIPERBADANKAN) [SSH]	-80	88,864	10.98
06 Dec 2022 - 06 Dec 2022	CBIP	DATUK LIM CHAI BENG [SSH]	2,249	189,713	39.692
06 Dec 2022 - 06 Dec 2022	CBIP	DATUK LIM CHAI BENG [DIR/CEO]	2,249	189,713	39.692
06 Dec 2022 - 06 Dec 2022	CBIP	ZEE CAPITAL SDN BHD [SSH]	2,249	25,994	5.439
01 Dec 2022 - 02 Dec 2022	CRID	DATUK LIM CHALBENG [DIB/CEO]	1 242	107 464	20.222

Notice Period is 04 December - 10 December 2022						
Effective Change Date	Stock Name	Buyer/ Seller Name [Classification]	Bought / (Sold) ['000]	No. of Shares After Trade ['000]		
	rtuiic		Total	Total	% Held	
01 Dec 2022 - 02 Dec 2022	CBIP	DATUK LIM CHAI BENG [SSH]	1,342	187,464	39.222	
07 Dec 2022 - 08 Dec 2022	CFM	TAN SRI DATUK SERI (DR) MAZLAN BIN LAZIM [DIR/CEO]	-200	433	0.166	
05 Dec 2022 - 05 Dec 2022	CFM	TAN SRI DATUK SERI (DR) MAZLAN BIN LAZIM [DIR/CEO]	-3	633	0.242	
02 Dec 2022 - 05 Dec 2022	CFM	TAN SRI DATUK SERI (DR) MAZLAN BIN LAZIM [DIR/CEO]	-316	636	0.244	
05 Dec 2022 - 07 Dec 2022	CHGP	DATUK SERI CHIAU BENG TEIK [DIR/CEO]	2,246	315,721	66.638	
05 Dec 2022 - 07 Dec 2022	CHGP	DATUK SERI CHIAU BENG TEIK [SSH]	2,246	315,721	66.638	
05 Dec 2022 - 07 Dec 2022	CHGP	MR CHIAU HAW CHOON [SSH]	2,246	304,721	64.316	
05 Dec 2022 - 07 Dec 2022	CHGP	DATIN SERI WONG MEE LENG [SSH]	2,246	304,721	64.316	
05 Dec 2022 - 07 Dec 2022	CHGP	CHIN HIN GROUP BERHAD [SSH]	2,246	304,721	64.316	
05 Dec 2022 - 07 Dec 2022	CHGP	PP CHIN HIN REALTY SDN BHD [SSH]	2,246	304,721	64.316	
05 Dec 2022 - 07 Dec 2022	CHGP	DIVINE INVENTIONS SDN BHD [SSH]	2,246	304,721	64.316	
05 Dec 2022 - 07 Dec 2022	CHGP	MR CHIAU HAW CHOON [DIR/CEO]	2,246	304,721	64.316	
02 Dec 2022 - 02 Dec 2022	CHGP	DATUK SERI CHIAU BENG TEIK [SSH]	2,653	313,475	66.164	
02 Dec 2022 - 02 Dec 2022	CHGP	DATUK SERI CHIAU BENG TEIK [DIR/CEO]	2,653	313,475	66.164	
02 Dec 2022 - 02 Dec 2022	CHGP	CHIN HIN GROUP BERHAD [SSH]	2,653	302,475	63.842	
02 Dec 2022 - 02 Dec 2022	CHGP	DATIN SERI WONG MEE LENG [SSH]	2,653	302,475	63.842	
02 Dec 2022 - 02 Dec 2022	CHGP	MR CHIAU HAW CHOON [DIR/CEO]	2,653	302,475	63.842	
02 Dec 2022 - 02 Dec 2022	CHGP	MR CHIAU HAW CHOON [SSH]	2,653	302,475	63.842	
02 Dec 2022 - 02 Dec 2022	CHGP	DIVINE INVENTIONS SDN BHD [SSH]	2,653	302,475	63.842	
02 Dec 2022 - 02 Dec 2022	CHGP	PP CHIN HIN REALTY SDN BHD [SSH]	2,653	302,475	63.842	
	CHGP		-280		7.852	
01 Dec 2022 - 01 Dec 2022		DATIN LEE TEOH KEE [SSH]		37,186		
08 Dec 2022 - 08 Dec 2022	СННВ	TAN SRI LEE KIM TIONG @ LEE KIM YEW [DIR/CEO]	-6,500	172,524	58.14	
08 Dec 2022 - 08 Dec 2022	СННВ	TAN SRI LEE KIM TIONG @ LEE KIM YEW [SSH]	-6,500	172,524	58.14	
06 Dec 2022 - 06 Dec 2022	СННВ	TAN SRI LEE KIM TIONG @ LEE KIM YEW [DIR/CEO]	-811	179,024	60.331	
06 Dec 2022 - 06 Dec 2022	СННВ	TAN SRI LEE KIM TIONG @ LEE KIM YEW [SSH]	-811	179,024	60.331	
05 Dec 2022 - 06 Dec 2022	CHINHIN	DATUK SERI CHIAU BENG TEIK JP [DIR/CEO]	1,276	977,172	55.226	
05 Dec 2022 - 06 Dec 2022	CHINHIN	DATUK SERI CHIAU BENG TEIK JP [SSH]	1,276	977,172	55.226	
06 Dec 2022 - 06 Dec 2022	CIMB	KHAZANAH NASIONAL BERHAD [SSH]	-55,953	2,566,307	24.06	
06 Dec 2022 - 06 Dec 2022	CIMB	KUMPULAN WANG PERSARAAN (DIPERBADANKAN) [SSH]	1,384	694,582	6.51	
02 Dec 2022 - 02 Nov 2023	CIMB	EMPLOYEES PROVIDENT FUND BOARD [SSH]	1,122	1,383,395	12.97	
05 Dec 2022 - 05 Dec 2022	CIMB	KUMPULAN WANG PERSARAAN (DIPERBADANKAN) [SSH]	2,123	693,197	6.5	
01 Dec 2022 - 01 Dec 2022	CIMB	EMPLOYEES PROVIDENT FUND BOARD [SSH]	-4,930	1,382,273	12.96	
02 Dec 2022 - 02 Dec 2022	CIMB	KUMPULAN WANG PERSARAAN (DIPERBADANKAN) [SSH]	398	691,075	6.48	
30 Nov 2022 - 30 Nov 2022	CIMB	EMPLOYEES PROVIDENT FUND BOARD [SSH]	-13,476	1,387,203	13.01	
07 Dec 2022 - 08 Dec 2022	CNOUHUA	MR CHIN KUAN HAOK @ CHEN KOH FOOK [SSH]	420	85,735	12.835	
02 Dec 2022 - 02 Dec 2022	CNOUHUA	MR CHIN KUAN HAOK @ CHEN KOH FOOK [SSH]	340	85,315	12.772	
06 Dec 2022 - 07 Dec 2022	COASTAL	MR NG CHIN KEUAN [DIR/CEO]	-45	23,526	4.46	
02 Dec 2022 - 05 Dec 2022	COASTAL	MR NG CHIN KEUAN [DIR/CEO]	-140	23,572	4.469	
05 Dec 2022 - 05 Dec 2022	COMCORP	DATUK TAN KAK SENG [SSH]	71,057	216,057	56.485	
05 Dec 2022 - 05 Dec 2022	COMCORP	DATUK TAN KAK SENG [SSH]	71,057	216,057	56.485	
05 Dec 2022 - 05 Dec 2022	COMCORP	JT CONGLOMERATE SDN BHD [SSH]	71,057	216,057	56.485	
05 Dec 2022 - 05 Dec 2022	COMCORP	MR LIM CHEE HOCK [DIR/CEO]	-28,857	900	0.235	
02 Dec 2022 - 02 Dec 2022	CRG	DATO' SRI CHIANG FONG YEE [DIR/CEO]	20	277,584	34.455	
02 Dec 2022 - 02 Dec 2022	CRG	DATO' SRI CHIANG FONG YEE [SSH]	20	253,414	31.455	
06 Dec 2022 - 06 Dec 2022	CTOS	EMPLOYEES PROVIDENT FUND BOARD [SSH]	-5,775	154,936	6.707	
05 Dec 2022 - 05 Dec 2022	стоѕ	EMPLOYEES PROVIDENT FUND BOARD [SSH]	271	155,961	6.752	
02 Dec 2022 - 02 Dec 2022	CTOS	EMPLOYEES PROVIDENT FUND BOARD [SSH]	131	155,690	6.74	
01 Dec 2022 - 01 Dec 2022	CTOS	EMPLOYEES PROVIDENT FUND BOARD [SSH]	2,298	155,559	6.734	
30 Nov 2022 - 30 Nov 2022	CTOS	EMPLOYEES PROVIDENT FUND BOARD [SSH]	264	153,260	6.635	
06 Dec 2022 - 06 Dec 2022	CYL	TAN SRI ABU TALIB BIN OTHMAN [SSH]	-0.7	10,010	10.01	
06 Dec 2022 - 06 Dec 2022	CYL	TAN SRI ABU TALIB BIN OTHMAN [DIR/CEO]	-0.7	10,010	10.01	
05 Dec 2022 - 05 Dec 2022	CYL	TAN SRI ABU TALIB BIN OTHMAN [SSH]	-11	10,010	10.01	
05 Dec 2022 - 05 Dec 2022	CYL	TAN SRI ABU TALIB BIN OTHMAN [DIR/CEO]	-11	10,010	10.01	
06 Dec 2022 - 06 Dec 2022	CYPARK	MR CHUNG CHEE YANG [SSH]	100	73,600	12.499	
01 Dec 2022 - 01 Dec 2022	DAYANG	EMPLOYEES PROVIDENT FUND BOARD [SSH]	-1,900	58,571	5.059	
30 Nov 2022 - 30 Nov 2022	DAYANG	EMPLOYEES PROVIDENT FUND BOARD [SSH]	-900	60,471	5.223	
08 Dec 2022 - 08 Dec 2022	DIALOG	KUMPULAN WANG PERSARAAN (DIPERBADANKAN) [SSH]	207	527,119	9.34	
06 Dec 2022 - 06 Dec 2022	DIALOG	EMPLOYEES PROVIDENT FUND BOARD [SSH]	606	813,340	14.41	
07 Dec 2022 - 07 Dec 2022	DIALOG	KUMPULAN WANG PERSARAAN (DIPERBADANKAN) [SSH]	17	526,912	9.34	
05 Dec 2022 - 05 Dec 2022	DIALOG	EMPLOYEES PROVIDENT FUND BOARD [SSH]	477	812,734	14.4	
06 Dec 2022 - 06 Dec 2022	DIALOG	KUMPULAN WANG PERSARAAN (DIPERBADANKAN) [SSH]	43	526,894	9.34	

Disclaimer: The Information in Insider Activity is extracted from www.shareinvestor.com/fundamental/insider_trades. The information on this page is provided as a service to readers. It does not constitute financial advice and/or any investment recommendations. We assume no liability for damages resulting from or arising out of the use of such information. Whilst every effort is made to ensure accuracy, the information presented is not the official record of shareholder filings. Readers are advised to read the original filings on the Bursa Malaysia website at www.bursamalaysia.com

39.222

1,342

187,464



01 Dec 2022 - 02 Dec 2022

CBIP

DATUK LIM CHAI BENG [DIR/CEO]





StromWatch Asia Tele: +65.9817.3378 Email: II.stromasia@gmail.com



Effective Change Date Stock Name B		Buyer/ Seller Name [Classification]	Bought / (Sold) ['000]	/ (Sold) No. of S		(Sold) No. of Shares		Effective Change Date	Change Date	
02 Dec 2022 - 02 Dec 2022	DIALOG	EMPLOYEES PROVIDENT FUND BOARD [SSH]	Total 466	Total 812,257	% Held	01 Dec 2022 - 01 Dec 2022	+			
05 Dec 2022 - 05 Dec 2022	DIALOG	KUMPULAN WANG PERSARAAN (DIPERBADANKAN) [SSH]	14	526,852	9.34	30 Nov 2022 - 30 Nov 2022	t			
01 Dec 2022 - 01 Dec 2022	DIALOG	EMPLOYEES PROVIDENT FUND BOARD [SSH]	416	811,791	14.39	05 Dec 2022 - 06 Dec 2022	t			
30 Nov 2022 - 30 Nov 2022	DIALOG	EMPLOYEES PROVIDENT FUND BOARD [SSH]	-668	811,375	14.38	05 Dec 2022 - 06 Dec 2022	t			
06 Dec 2022 - 06 Dec 2022	DIGI	EMPLOYEES PROVIDENT FUND BOARD [SSH]	329	1,147,567	9.782	01 Dec 2022 - 02 Dec 2022	t			
30 Nov 2022 - 30 Nov 2022	DIGI	KHAZANAH NASIONAL BERHAD [SSH]	3,883,129	3,883,129	33.1	01 Dec 2022 - 02 Dec 2022	+			
01 Dec 2022 - 01 Dec 2022	DIGI	EMPLOYEES PROVIDENT FUND BOARD [SSH]	538	1,147,238	9.779	06 Dec 2022 - 06 Dec 2022	+			
30 Nov 2022 - 30 Nov 2022	DIGI	EMPLOYEES PROVIDENT FUND BOARD [SSH]	-890	1,146,700	9.775		+			
05 Dec 2022 - 05 Dec 2022	DLADY	CITIGROUP NOMINEES (TEMPATAN) SDN BHD EMPLOYEES PROVIDENTFUND BOARD [SSH]	-3	7,072	11.05	06 Dec 2022 - 06 Dec 2022	+			
06 Dec 2022 - 06 Dec 2022	DPHARMA	EMPLOYEES PROVIDENT FUND BOARD [SSH]	115	95,262	10.004	05 Dec 2022 - 05 Dec 2022	+			
01 Dec 2022 - 01 Dec 2022	DPHARMA	EMPLOYEES PROVIDENT FUND BOARD [SSH]	479	95,147	9.992	02 Dec 2022 - 02 Dec 2022	+			
30 Nov 2022 - 30 Nov 2022	DPHARMA	EMPLOYEES PROVIDENT FUND BOARD [SSH]	300	94,668	9.942	30 Nov 2022 - 30 Nov 2022	+			
01 Dec 2022 - 01 Dec 2022	DRBHCOM	EMPLOYEES PROVIDENT FUND BOARD [SSH]	-500	202,320	10.465	30 Nov 2022 - 30 Nov 2022	+			
30 Nov 2022 - 30 Nov 2022	DRBHCOM	EMPLOYEES PROVIDENT FUND BOARD [SSH]	-385	202,740	10.487	01 Dec 2022 - 01 Dec 2022	+			
06 Dec 2022 - 06 Dec 2022	DSONIC	URUSHARTA JAMAAH SDN. BHD. [SSH]	7	259,412	9.158	02 Dec 2022 - 02 Dec 2022	+			
06 Dec 2022 - 08 Dec 2022	DSONIC	MR CHEW BEN BEN [SSH]	-4,000	183,276	6.47	06 Dec 2022 - 06 Dec 2022	+			
30 Nov 2022 - 30 Nov 2022	DSONIC	URUSHARTA JAMAAH SDN. BHD. [SSH]	-910	258,495	9.126	05 Dec 2022 - 05 Dec 2022	+			
05 Dec 2022 - 05 Dec 2022	ECOFIRS	DATO' TIONG KWING HEE [SSH]	3,000	90,472	7.717	02 Dec 2022 - 02 Dec 2022	1			
05 Dec 2022 - 05 Dec 2022	ECOFIRS	DATO' TIONG KWING HEE [DIR/CEO]	3,000	90,472	7.717	05 Dec 2022 - 05 Dec 2022	1			
02 Dec 2022 - 02 Dec 2022	ECOMATE	MR JASON KOH JIAN HUI [DIR/CEO]	50	115,997	33.142	02 Dec 2022 - 02 Dec 2022	1			
02 Dec 2022 - 02 Dec 2022	ECOMATE	MR JASON KOH JIAN HUI [SSH]	50	115,997	33.142	02 Dec 2022 - 02 Dec 2022	1			
06 Dec 2022 - 06 Dec 2022	ECONBHD	EMPLOYEES PROVIDENT FUND BOARD [SSH]	-978	121,230	8.552	02 Dec 2022 - 02 Dec 2022	1			
05 Dec 2022 - 05 Dec 2022	ECONBHD	EMPLOYEES PROVIDENT FUND BOARD [SSH]	-825	122,209	8.621	01 Dec 2022 - 01 Dec 2022	1			
05 Dec 2022 - 05 Dec 2022	EFRAME	DATO HOOI JIA HAO [SSH]	3,000	29,609	9.11	30 Nov 2022 - 30 Nov 2022	1			
05 Dec 2022 - 05 Dec 2022	EFRAME	DATO NG WEI YEE [SSH]	2,347	19,794	6.091	06 Dec 2022 - 07 Dec 2022	1			
01 Dec 2022 - 01 Dec 2022	EFRAME	PERINTIS AMANAH BERHAD (FORMERLY KNOWN AS INFINITY TRUSTEE BERHAD) [SSH]	-10,500	27,000	8.308	01 Dec 2022 - 02 Dec 2022				
06 Dec 2022 - 07 Dec 2022	EIB	MR PAN KUM WAN [DIR/CEO]	200	164,434	48.363	06 Dec 2022 - 06 Dec 2022				
06 Dec 2022 - 07 Dec 2022	EIB	MR PAN KUM WAN [SSH]	200	164,434	48.364	06 Dec 2022 - 06 Dec 2022				
02 Dec 2022 - 06 Dec 2022	EITA	MR CHONG YOKE PENG [DIR/CEO]	-32	2,901	3.352	02 Dec 2022 - 02 Dec 2022	Τ			
02 Dec 2022 - 02 Dec 2022	ELKDESA	MR TEOH HOCK CHAI @ TEW HOCK CHAI [SSH]	330	125,130	41.269	02 Dec 2022 - 02 Dec 2022	Τ			
02 Dec 2022 - 02 Dec 2022	ELKDESA	MR TEOH HOCK HOCK CHAI [DIR/CEO]	330	125,130	41.269	01 Dec 2022 - 01 Dec 2022	T			
06 Dec 2022 - 06 Dec 2022	ENGKAH	MR CHUA IT CHIT [DIR/CEO]	25	315	0.27	30 Nov 2022 - 30 Nov 2022	T			
05 Dec 2022 - 05 Dec 2022	ENGKAH	MR CHUA IT CHIT [DIR/CEO]	8	290	0.25	30 Nov 2022 - 30 Nov 2022	T			
06 Dec 2022 - 06 Dec 2022	EURO	DATO' SRI LIM TECK BOON [SSH]	-4,300	456,446	51.757	02 Dec 2022 - 02 Dec 2022	t			
06 Dec 2022 - 06 Dec 2022	EURO	DATO' SRI LIM TECK BOON [DIR/CEO]	-4,300	456,446	51.757	05 Dec 2022 - 05 Dec 2022	t			
01 Dec 2022 - 01 Dec 2022	FAJAR	TAN SRI DATUK TA KIN YAN [SSH]	400	87,316	11.774	01 Dec 2022 - 02 Dec 2022	t			
06 Dec 2022 - 06 Dec 2022	FFB	EMPLOYEES PROVIDENT FUND BOARD [SSH]	-173	114,108	6.142	01 Dec 2022 - 02 Dec 2022	t			
07 Dec 2022 - 07 Dec 2022	FLBHD	MR TEH YONG KHIM [DIR/CEO]	-122	1,000	0.475	01 Dec 2022 - 02 Dec 2022	t			
01 Dec 2022 - 02 Dec 2022	FRONTKN	MR OOI KENG THYE [SSH]	-3,786	229,961	14.638	01 Dec 2022 - 02 Dec 2022	t			
09 Dec 2022 - 09 Dec 2022	GAMUDA	MR JUSTIN CHIN JING HO [DIR/CEO]	-300	300	0.01	01 Dec 2022 - 02 Dec 2022	t			
08 Dec 2022 - 08 Dec 2022	GAMUDA	KUMPULAN WANG PERSARAAN (DIPERBADANKAN) [KWAP] [SSH]	-210	149,272	5.71	01 Dec 2022 - 02 Dec 2022	H			
08 Dec 2022 - 08 Dec 2022	GAMUDA	DATO' LIN YUN LING [DIR/CEO]	2,400	79,215	3.03	01 Dec 2022 - 02 Dec 2022	t			
08 Dec 2022 - 08 Dec 2022	GAMUDA	DATO' IR HA TIING TAI [DIR/CEO]	700	29,342	1.123	01 Dec 2022 - 02 Dec 2022	H			
08 Dec 2022 - 08 Dec 2022	GAMUDA	ENCIK MOHAMMED RASHDAN BIN MOHD YUSOF [DIR/CEO]	938	1,415	0.05		H			
08 Dec 2022 - 08 Dec 2022	GAMUDA	MR JUSTIN CHIN JING HO [DIR/CEO]	600	600	0.02	01 Dec 2022 - 02 Dec 2022	+			
06 Dec 2022 - 06 Dec 2022	GAMUDA	KUMPULAN WANG PERSARAAN (DIPERBADANKAN) [KWAP]	-1,727	149,481	5.77	06 Dec 2022 - 06 Dec 2022	+			
05 D 0000 OF D 0000	CANALIDA	[SSH]	0.161	151 000	5.04	05 Dec 2022 - 05 Dec 2022	+			
05 Dec 2022 - 05 Dec 2022	GAMUDA	KUMPULAN WANG PERSARAAN (DIPERBADANKAN) [KWAP] [SSH]	-3,161	151,208	5.84	02 Dec 2022 - 02 Dec 2022	H			
02 Dec 2022 - 02 Dec 2022	GAMUDA	KUMPULAN WANG PERSARAAN (DIPERBADANKAN) [KWAP]	-677	154,369	5.96	30 Nov 2022 - 30 Nov 2022	1			
20 Nov 2022 - 20 Nov 2022	GAMUDA	[SSH] EMPLOYEES PROVIDENT FUND BOARD (EPF BOARD) [SSH]	1,186	400 410	15.45	05 Dec 2022 - 06 Dec 2022	1			
30 Nov 2022 - 30 Nov 2022 06 Dec 2022 - 06 Dec 2022	GBGAQRS	EMPLOYEES PROVIDENT FUND BOARD (EFF BOARD) [33H]	-717	400,419 27,514	5.069	05 Dec 2022 - 06 Dec 2022	L			
02 Dec 2022 - 02 Dec 2022	GBGAQRS	EMPLOYEES PROVIDENT FUND BOARD [SSH]	-625	28,231	5.201	01 Dec 2022 - 02 Dec 2022	1			
01 Dec 2022 - 01 Dec 2022	GBGAQRS	EMPLOYEES PROVIDENT FUND BOARD [SSH]	-1,004	28,856	5.316	01 Dec 2022 - 02 Dec 2022	1			
07 Dec 2022 - 07 Dec 2022	GCAP	MR LEE POH HIN [SSH]	186	36,137	11.267	07 Dec 2022 - 07 Dec 2022	1			
05 Dec 2022 - 05 Dec 2022	GCB	MR TAY HOE LIAN [DIR/CEO]	-3,032	33,832	2.88	07 Dec 2022 - 09 Dec 2022	1			
08 Dec 2022 - 08 Dec 2022	GENETEC	MR CHEN KHAI VOON [SSH]	50	135,938	19.934	07 Dec 2022 - 09 Dec 2022	1			
07 Dec 2022 - 07 Dec 2022	GENETEC	MR CHEN KHAI VOON [SSH]	275	135,888	19.926	08 Dec 2022 - 08 Dec 2022	1			
06 Dec 2022 - 06 Dec 2022	GENETEC	MR CHEN KHAI VOON [SSH]	137	135,613	19.886	06 Dec 2022 - 07 Dec 2022	ļ			
05 Dec 2022 - 05 Dec 2022	GENETEC	MR CHEN KHAI VOON [SSH]	143	135,476	19.866	06 Dec 2022 - 06 Dec 2022				
02 Dec 2022 - 02 Dec 2022	GENETEC	MR CHEN KHAI VOON [SSH]	54	135,333	19.845	05 Dec 2022 - 05 Dec 2022				
05 Dec 2022 - 05 Dec 2022	GENP	EMPLOYEES PROVIDENT FUND BOARD [SSH]	-20	112,088	12.493	05 Dec 2022 - 05 Dec 2022	Ι			
06 Dec 2022 - 06 Dec 2022	GFM	ENCIK RUSLAN BIN NORDIN [DIR/CEO]	28,769	135,870	19.678	06 Dec 2022 - 06 Dec 2022	Τ			
06 Dec 2022 - 06 Dec 2022	GFM	ENCIK RUSLAN BIN NORDIN [SSH]	28,769	135,870	19.678	05 Dec 2022 - 05 Dec 2022	Τ			
06 Dec 2022 - 06 Dec 2022	GFM	ENCIK MOHAMMAD SHAHRIZAL BIN MOHAMMAD IDRIS	14,385	101,633	14.72	02 Dec 2022 - 02 Dec 2022	T			
06 Dec 2022 - 06 Dec 2022	GFM	ENCIK MOHAMMAD SHAHRIZAL BIN MOHAMMAD IDRIS	14,385	101,633	14.72	01 Dec 2022 - 01 Dec 2022	T			
00 000 2022 00 000 2022	OI III	[DIR/CEO]	14,000	101,000	14.72	01 Dec 2022 - 01 Dec 2022	t			
06 Dec 2022 - 06 Dec 2022	GFM	ENCIK ZAINAL BIN AMIR [DIR/CEO]	14,385	94,685	13.713		1			
06 Dec 2022 - 06 Dec 2022	GFM	ENCIK ZAINAL BIN AMIR [SSH]	14,385	94,685	13.713	30 Nov 2022 - 30 Nov 2022	+			
07 Dec 2022 - 08 Dec 2022	GLOMAC	SHAPADU CAPITAL SDN. BHD. [SSH]	1,135	83,988	10.943	02 Dec 2022 - 02 Dec 2022	1			
05 Dec 2022 - 06 Dec 2022	GLOMAC	SHAPADU CAPITAL SDN. BHD. [SSH]	340	82,853	10.795	01 Dec 2022 - 01 Dec 2022	1			
23 Nov 2022 - 01 Dec 2022	HBGLOB	MR SHEN HENGBAO [DIR/CEO]	-8,000	15,516	2.015	30 Nov 2022 - 30 Nov 2022	ļ			
05 Dec 2022 - 05 Dec 2022	нск	TAN SRI HII CHII KOK @ HII CHEE KOK [SSH]	1,000	236,675	52.063	06 Dec 2022 - 06 Dec 2022				
05 Dec 2022 - 05 Dec 2022	нск	TAN SRI HII CHII KOK @ HII CHEE KOK [DIR/CEO]	1,000	236,675	52.063	06 Dec 2022 - 06 Dec 2022	+			
05 Dec 2022 - 05 Dec 2022	HEXIND	DATO' ONG SOON HO [SSH]	1,511,607	2,035,536	74.091		+			
05 Dec 2022 - 05 Dec 2022	HEXIND	DATO' ONG CHOO MENG [DIR/CEO]	1,511,607	2,035,536	74.091	05 Dec 2022 - 05 Dec 2022	+			
05 Dec 2022 - 05 Dec 2022	HEXIND	HEXTAR HOLDINGS SDN BHD [SSH]	313,333	2,035,536	74.091	02 Dec 2022 - 02 Dec 2022	H			
05 Dec 2022 - 05 Dec 2022	HEXIND	DATO' ONG CHOO MENG [SSH]	1,511,607	2,035,536	74.091	01 Dec 2022 - 01 Dec 2022	+			
06 Dec 2022 - 06 Dec 2022 05 Dec 2022 - 05 Dec 2022	HLBANK	EMPLOYEES PROVIDENT FUND BOARD [SSH]	1,226	204,949	9.822	30 Nov 2022 - 30 Nov 2022	+			
	HLBANK	EMPLOYEES PROVIDENT FUND BOARD [SSH]	1,658	203,722	9.763	09 Dec 2022 - 09 Dec 2022	1			
02 Dec 2022 - 02 Dec 2022	HLBANK	EMPLOYEES PROVIDENT FUND BOARD [SSH]	992	202,065	9.684	07 Dec 2022 - 07 Dec 2022				

Notice Period is 04 Decen	nber – 10 De	ecember 2022				
			Bought ((Sold) No. of Sh		hares	
Effective Change Date	Stock Name	Buyer/ Seller Name [Classification]	/ (Sold) ['000]	After Tra	de ['000]	
			Total	Total	% Held	
01 Dec 2022 - 01 Dec 2022	HLBANK	EMPLOYEES PROVIDENT FUND BOARD [SSH]	-211	201,073	9.636	
30 Nov 2022 - 30 Nov 2022	HLBANK	EMPLOYEES PROVIDENT FUND BOARD [SSH]	-2,000	201,376	9.651	
05 Dec 2022 - 06 Dec 2022	IBHD	TAN SRI LIM KIM HONG [SSH]	500	1,393,551	75.031	
05 Dec 2022 - 06 Dec 2022	IBHD	TAN SRI LIM KIM HONG [DIR/CEO]	500	1,393,551	75.031	
01 Dec 2022 - 02 Dec 2022	IBHD	TAN SRI LIM KIM HONG [SSH]	2,017	1,393,051	75.004	
01 Dec 2022 - 02 Dec 2022	IBHD	TAN SRI LIM KIM HONG [DIR/CEO]	2,017	1,393,051	75.004	
06 Dec 2022 - 06 Dec 2022	IGBCR	MR TAN BOON LEE [DIR/CEO]	500	15,464	0.662	
06 Dec 2022 - 06 Dec 2022	IHH	EMPLOYEES PROVIDENT FUND BOARD [SSH]	3,000	885,972	10.061	
05 Dec 2022 - 05 Dec 2022	IHH	EMPLOYEES PROVIDENT FUND BOARD [SSH]	503	882,972	10.027	
02 Dec 2022 - 02 Dec 2022	IHH	EMPLOYEES PROVIDENT FUND BOARD [SSH]	2,211	882,469	10.021	
30 Nov 2022 - 30 Nov 2022	IHH	EMPLOYEES PROVIDENT FUND BOARD [SSH]	5,184	880,258	9.996	
30 Nov 2022 - 30 Nov 2022	IJM	URUSHARTA JAMAAH SDN BHD [SSH]	-304	216,030	6.149	
01 Dec 2022 - 01 Dec 2022	INARI	EMPLOYEES PROVIDENT FUND BOARD [SSH]	450	387,598	10.384	
02 Dec 2022 - 02 Dec 2022	INARI	KUMPULAN WANG PERSARAAN (DIPERBADANKAN) [SSH]	-179	350,472	9.389	
06 Dec 2022 - 06 Dec 2022	IOICORP	EMPLOYEES PROVIDENT FUND BOARD [SSH]	1,001	627,612	10.11	
05 Dec 2022 - 05 Dec 2022	IOICORP	EMPLOYEES PROVIDENT FUND BOARD [SSH]	105	626,610	10.094	
02 Dec 2022 - 02 Dec 2022	IOICORP		52			
		EMPLOYEES PROVIDENT FUND BOARD [SSH]		626,506	10.092	
05 Dec 2022 - 05 Dec 2022	IOIPG	EMPLOYEES PROVIDENT FUND BOARD [SSH]	102	442,829	8.042	
02 Dec 2022 - 02 Dec 2022	IOIPG	MR LEE YEOW SENG [DIR/CEO]	115	3,687,380	66.968	
02 Dec 2022 - 02 Dec 2022	IOIPG	MR LEE YEOW SENG [SSH]	115	3,687,380	66.968	
02 Dec 2022 - 02 Dec 2022	IOIPG	EMPLOYEES PROVIDENT FUND BOARD [SSH]	300	442,727	8.041	
01 Dec 2022 - 01 Dec 2022	IOIPG	EMPLOYEES PROVIDENT FUND BOARD [SSH]	-299	442,427	8.035	
30 Nov 2022 - 30 Nov 2022	IOIPG	EMPLOYEES PROVIDENT FUND BOARD [SSH]	-139	442,594	8.038	
06 Dec 2022 - 07 Dec 2022	IWCITY	MR LIM CHEN HERNG [DIR/CEO]	-920	1,076	0.117	
01 Dec 2022 - 02 Dec 2022	IWCITY	MR LIM CHEN HERNG [DIR/CEO]	-1,618	1,996	0.217	
06 Dec 2022 - 06 Dec 2022	JADEM	MR CHONG WEI CHUAN [SSH]	2,720	31,163	7.444	
06 Dec 2022 - 06 Dec 2022	JADEM	MR CHONG WEI CHUAN [DIR/CEO]	2,720	31,163	7.444	
02 Dec 2022 - 02 Dec 2022	JADEM	MR CHONG WEI CHUAN [SSH]	2,700	28,443	6.794	
02 Dec 2022 - 02 Dec 2022	JADEM	MR CHONG WEI CHUAN [DIR/CEO]	2,700	28,443	6.794	
01 Dec 2022 - 01 Dec 2022	JAG	DATO' NG AIK KEE [SSH]	1,190	167,581	28.47	
30 Nov 2022 - 30 Nov 2022	JETSON	MR KINGTON TONG KUM LOONG [SSH]	18,500	59,225	22.102	
30 Nov 2022 - 30 Nov 2022	JETSON	MR KINGTON TONG KUM LOONG [DIR/CEO]	18,500	59,225	22.102	
02 Dec 2022 - 02 Dec 2022	KAB	MR KINGTON TONG KUM LOONG [SSH]	4,005	279,634	15.47	
05 Dec 2022 - 05 Dec 2022	KFIMA	KUMPULAN FIMA BERHAD [SSH]	10	6,497	2.302	
01 Dec 2022 - 02 Dec 2022	KKB	DATO SRI KHO KAK BENG [DIR/CEO]	7	117,877	40.827	
01 Dec 2022 - 02 Dec 2022	KKB	DATO SRI KHO KAK BENG [SSH]	7	117,389	40.657	
01 Dec 2022 - 02 Dec 2022	KKB	MADAM KHO POH LIN [DIR/CEO]	7	113,549	39.327	
01 Dec 2022 - 02 Dec 2022	KKB	MR KHO POK TONG [DIR/CEO]	7	113,156	39.191	
01 Dec 2022 - 02 Dec 2022	ККВ	MR KHO POK TONG [SSH]	7	113,156	39.191	
01 Dec 2022 - 02 Dec 2022	ККВ	MADAM KHO POH LIN [SSH]	7	112,949	39.119	
01 Dec 2022 - 02 Dec 2022	ККВ	DATIN SRI LIEW MOI FAH [SSH] 7		112,627	39.008	
01 Dec 2022 - 02 Dec 2022	KKB		7			
01 Dec 2022 - 02 Dec 2022 01 Dec 2022 - 02 Dec 2022		MADAM KHO POH JOO [SSH] KHO KAK BENG HOLDING COMPANY SDN. BHD. [SSH]	7	112,523	38.972	
	KKB			112,331	38.905	
06 Dec 2022 - 06 Dec 2022	KLK	EMPLOYEES PROVIDENT FUND BOARD [SSH]	215	109,956	10.199	
05 Dec 2022 - 05 Dec 2022	KLK	EMPLOYEES PROVIDENT FUND BOARD [SSH]	505	109,741	10.179	
02 Dec 2022 - 02 Dec 2022	KLK	EMPLOYEES PROVIDENT FUND BOARD [SSH]	389	109,236	10.132	
30 Nov 2022 - 30 Nov 2022	KLK	EMPLOYEES PROVIDENT FUND BOARD [SSH]	260	108,846	10.096	
05 Dec 2022 - 06 Dec 2022	LBS	TAN SRI DATO' SRI LIM HOCK SAN JP [DIR/CEO]	100	598,712	38.529	
05 Dec 2022 - 06 Dec 2022	LBS	TAN SRI DATO' SRI LIM HOCK SAN JP [SSH]	100	593,959	38.223	
01 Dec 2022 - 02 Dec 2022	LBS	TAN SRI DATO' SRI LIM HOCK SAN JP [DIR/CEO]	170	598,612	38.517	
01 Dec 2022 - 02 Dec 2022	LBS	TAN SRI DATO' SRI LIM HOCK SAN JP [SSH]	170	593,859	38.212	
07 Dec 2022 - 07 Dec 2022	LUSTER	LIANG WOOI GEE [DIR/CEO]	-1,000	47,273	1.564	
07 Dec 2022 - 09 Dec 2022	MAGNA	MISS TAN CHIN YEN [SSH]	5,900	57,892	14.422	
07 Dec 2022 - 09 Dec 2022	MAGNA	MISS TAN CHIN YEN [DIR/CEO]	5,900	57,892	14.422	
08 Dec 2022 - 08 Dec 2022	MAGNI	MR TAN POAY SENG [DIR/CEO]	235	108,008	24.92	
06 Dec 2022 - 07 Dec 2022	MAGNI	MR TAN POAY SENG [DIR/CEO]	260	107,773	24.86	
06 Dec 2022 - 06 Dec 2022	MAXIS	EMPLOYEES PROVIDENT FUND BOARD ('EPF BOARD') [SSH]	-19,575	928,091	11.853	
05 Dec 2022 - 05 Dec 2022	MAXIS	EMPLOYEES PROVIDENT FUND BOARD ('EPF BOARD') [SSH]	-40	928,091	11.853	
05 Dec 2022 - 05 Dec 2022	MAXIS	EMPLOYEES PROVIDENT FUND BOARD ('EPF BOARD') [SSH]	-40	928,091	11.853	
06 Dec 2022 - 06 Dec 2022	MAYBANK	EMPLOYEES PROVIDENT FUND BOARD [SSH]	2,150	1,556,944	12.916	
05 Dec 2022 - 05 Dec 2022	MAYBANK	EMPLOYEES PROVIDENT FUND BOARD [SSH]	2,035	1,554,794	12.898	
02 Dec 2022 - 02 Dec 2022	MAYBANK	EMPLOYEES PROVIDENT FUND BOARD [SSH]	5,430	1,552,759	12.882	
01 Dec 2022 - 01 Dec 2022	MAYBANK	EMPLOYEES PROVIDENT FUND BOARD [SSH]	-6,000	1,547,328	12.837	
01 Dec 2022 - 01 Dec 2022	MAYBANK	AMANAHRAYA TRUSTEES BERHAD - AMANAH SAHAM	-813	3,897,128	32.33	
		BUMIPUTERA [SSH]				
30 Nov 2022 - 30 Nov 2022	MAYBANK	EMPLOYEES PROVIDENT FUND BOARD [SSH]	-3,990	1,553,328	12.886	
02 Dec 2022 - 02 Dec 2022	MBMR	EMPLOYEES PROVIDENT FUND BOARD [SSH]	-58	38,446	9.835	
01 Dec 2022 - 01 Dec 2022	MBMR	EMPLOYEE PROVIDENT FUND BOARD [SSH]	-110	38,504	9.85	
30 Nov 2022 - 30 Nov 2022	MBMR	EMPLOYEES PROVIDENT FUND BOARD [SSH]	-97	38,614	9.879	
06 Dec 2022 - 06 Dec 2022	мнв	CITIGROUP NOMINEES (TEMPATAN) SDN BHD URUSHARTA	-427	83,412	5.213	
		JAMAAH SDN BHD (1)-IC [SSH]				
06 Dec 2022 - 06 Dec 2022	MISC	EMPLOYEES PROVIDENT FUND BOARD [SSH]	718	563,723	12.63	
05 Dec 2022 - 05 Dec 2022	MISC	EMPLOYEES PROVIDENT FUND BOARD [SSH]	1,000	563,006	12.61	
02 Dec 2022 - 02 Dec 2022	MISC	EMPLOYEES PROVIDENT FUND BOARD [SSH]	102	562,006	12.59	
01 Dec 2022 - 01 Dec 2022	MISC	EMPLOYEES PROVIDENT FUND BOARD [SSH]	-75	561,904	12.59	
30 Nov 2022 - 30 Nov 2022	MISC	EMPLOYEES PROVIDENT FUND BOARD [SSH]	1,000	561,979	12.59	
09 Dec 2022 - 09 Dec 2022	MNHLDG	MISS SOH ENG HOOI [DIR/CEO]	-100	636	0.156	
	MQTECH	MR CHUNG CHEE YANG [SSH]	1,500	103,000	8.233	

INSIDER ACTIVITY

FRIDAY DEC 16, 2022 Invest | 35

Notice Period is 04 December - 10 December 2022							
				No. of Shares			
Effective Change Date	Stock Name	Buyer/ Seller Name [Classification]	/ (Sold) ['000]	After Trade ['000]			
02 Dec 2022 - 02 F	MOTEC	MD CHING CHEE VANO [COLIT	Total	Total	% Held		
02 Dec 2022 - 02 Dec 2022 05 Dec 2022 - 05 Dec 2022	MSNIAGA	MR CHUNG CHEE YANG [SSH] SHAPADU CAPITAL SDN. BHD. [SSH]	1,500	101,500 16,484	8.113 27.289		
08 Dec 2022 - 08 Dec 2022	MYEG	KUMPULAN WANG PERSARAAN (DIPERBADANKAN) [SSH]	688	525,120	7.06		
06 Dec 2022 - 06 Dec 2022	MYEG	EMPLOYEES PROVIDENT FUND BOARD [SSH]	-1,606	500,020	6.723		
05 Dec 2022 - 05 Dec 2022	MYEG	EMPLOYEES PROVIDENT FUND BOARD [SSH]	-3,440	501,626	6.744		
06 Dec 2022 - 06 Dec 2022	MYEG	KUMPULAN WANG PERSARAAN (DIPERBADANKAN) [SSH]	244	524,431	7.051		
02 Dec 2022 - 02 Dec 2022	MYEG	EMPLOYEES PROVIDENT FUND BOARD [SSH]	-1,346	505,066	6.79		
01 Dec 2022 - 01 Dec 2022	MYEG	EMPLOYEES PROVIDENT FUND BOARD [SSH]	4,241	506,412	6.808		
02 Dec 2022 - 02 Dec 2022	MYEG	KUMPULAN WANG PERSARAAN (DIPERBADANKAN) [SSH]	-339	524,187	7.048		
30 Nov 2022 - 30 Nov 2022	MYEG	EMPLOYEES PROVIDENT FUND BOARD [SSH]	3,429	502,171	6.751		
06 Dec 2022 - 08 Dec 2022 06 Dec 2022 - 08 Dec 2022	NCT	DATO' SRI YAP NGAN CHOY [DIR/CEO] DATO' SRI YAP NGAN CHOY [SSH]	2,009	609,268	56.166 56.166		
06 Dec 2022 - 08 Dec 2022	NCT	DATO' YAP FOOK CHOY [SSH]	2,009	607,348	55.989		
06 Dec 2022 - 08 Dec 2022	NCT	DATO' YAP FOOK CHOY [DIR/CEO]	2,009	607,348	55.989		
06 Dec 2022 - 08 Dec 2022	NCT	YBG YAP CONSOLIDATED SDN. BHD. [SSH]	2,009	602,562	55.548		
06 Dec 2022 - 06 Dec 2022	NESTLE	EMPLOYEES PROVIDENT FUND BOARD [SSH]	-1	20,424	8.71		
05 Dec 2022 - 05 Dec 2022	NESTLE	EMPLOYEES PROVIDENT FUND BOARD [SSH]	64	20,425	8.71		
02 Dec 2022 - 02 Dec 2022	NESTLE	EMPLOYEES PROVIDENT FUND BOARD [SSH]	82	20,361	8.683		
01 Dec 2022 - 01 Dec 2022	NESTLE	EMPLOYEES PROVIDENT FUND BOARD [SSH]	3	20,278	8.647		
30 Nov 2022 - 30 Nov 2022	NESTLE	EMPLOYEES PROVIDENT FUND BOARD [SSH]	-145	20,275	8.646		
06 Dec 2022 - 06 Dec 2022 05 Dec 2022 - 05 Dec 2022	NGGB	DATO' GAN KONG HIOK [SSH] DATO' LIM THIAM HUAT [DIR/CEO]	26	153,166 103,959	19.542 13.265		
05 Dec 2022 - 05 Dec 2022	NGGB	DATO' LIM THIAM HUAT [SSH]	271	103,959	13.265		
05 Dec 2022 - 05 Dec 2022	NGGB	MISS LIM KAH YEN [SSH]	271	94,035	11.999		
05 Dec 2022 - 05 Dec 2022	NGGB	MISS LIM KAH YEN [DIR/CEO]	271	94,035	11.999		
05 Dec 2022 - 05 Dec 2022	NIHSIN	MISS KHOO WUAN RU [DIR/CEO]	98	96,801	18.37		
05 Dec 2022 - 05 Dec 2022	NIHSIN	MR KHOO CHEE KONG [SSH]	98	95,851	18.19		
05 Dec 2022 - 05 Dec 2022	NOTION	MR CHOO WING HONG [SSH]	-400	37,173	7.209		
05 Dec 2022 - 05 Dec 2022	NOTION	MR CHOO WING HONG [DIR/CEO]	-400	37,173	7.209		
01 Dec 2022 - 01 Dec 2022	NOVAMSC	MR OOI KENG THYE [SSH]	1,300	178,323	15.13		
05 Dec 2022 - 05 Dec 2022	оск	EMPLOYEES PROVIDENT FUND BOARD [SSH]	-20	65,947	6.254		
01 Dec 2022 - 01 Dec 2022	OCNCASH	MISS CHEN LEE CHEW [SSH]	40	138,387	53.063		
01 Dec 2022 - 01 Dec 2022 01 Dec 2022 - 01 Dec 2022	OCNCASH	MR TAN SIEW CHIN [DIR/CEO] MR TAN SIEW CHIN [SSH]	40	138,387	53.063		
07 Dec 2022 - 08 Dec 2022	OKA	MR GAN BOON KOO @ GAN BOON KIU [DIR/CEO]	-5	155	0.063		
01 Dec 2022 - 01 Dec 2022	ОКА	MR GAN BOON KOO @ GAN BOON KIU [DIR/CEO]	-10	160	0.065		
08 Dec 2022 - 08 Dec 2022	PADINI	YONG PANG CHAUN [DIR/CEO]	6	300,892	45.734		
08 Dec 2022 - 08 Dec 2022	PADINI	CHONG CHIN LIN [DIR/CEO]		300,892	45.734		
08 Dec 2022 - 08 Dec 2022	PADINI	CHONG CHIN LIN [SSH]		300,892	45.734		
08 Dec 2022 - 08 Dec 2022	PADINI	YONG PANG CHAUN [SSH]	6	300,892	45.734		
08 Dec 2022 - 08 Dec 2022	PADINI	MR BENJAMIN YONG TZE JET [DIR/CEO]	6	142	0.022		
05 Dec 2022 - 05 Dec 2022	PADINI	KUMPULAN WANG PERSARAAN (DIPERBADANKAN) [SSH]	-56	44,805	6.81		
30 Nov 2022 - 30 Nov 2022 01 Dec 2022 - 01 Dec 2022	PANAMY	EMPLOYEES PROVIDENT FUND BOARD [SSH] EMPLOYEES PROVIDENT FUND BOARD [SSH]	-300	35,960 8,051	5.466 13.254		
08 Dec 2022 - 08 Dec 2022	PARAMON	MR BENJAMIN TEO JONG HIAN [SSH]	-178,323	179,973	28.937		
08 Dec 2022 - 08 Dec 2022	PARAMON	MR BENJAMIN TEO JONG HIAN [DIR/CEO]	24,071	179,973	28.937		
08 Dec 2022 - 08 Dec 2022	PARAMON	ROCKWILLS TRUSTEE BERHAD [SSH]	178,323	178,323	28.673		
05 Dec 2022 - 07 Dec 2022	PARLO	YAN FOONG SDN. BHD. [SSH]	-508	23,846	5.082		
05 Dec 2022 - 07 Dec 2022	PARLO	MR YAP FU FAH [SSH]	-508	23,846	5.082		
06 Dec 2022 - 06 Dec 2022	PBBANK	EMPLOYEES PROVIDENT FUND BOARD [SSH]	11,590	2,823,604	14.55		
05 Dec 2022 - 05 Dec 2022	PBBANK	EMPLOYEES PROVIDENT FUND BOARD [SSH]	7,165	2,812,014	14.49		
02 Dec 2022 - 02 Dec 2022	PBBANK	EMPLOYEES PROVIDENT FUND BOARD [SSH]	4,365 -35 543	2,804,850	14.45		
01 Dec 2022 - 01 Dec 2022 30 Nov 2022 - 30 Nov 2022	PBBANK	EMPLOYEES PROVIDENT FUND BOARD [SSH] EMPLOYEES PROVIDENT FUND BOARD [SSH]	-35,543 1,009	2,836,027	14.43		
08 Dec 2022 - 08 Dec 2022	PCCS	MR CHAN CHOW TEK [DIR/CEO]	450	10,986	4.982		
06 Dec 2022 - 06 Dec 2022	PCHEM	EMPLOYEES PROVIDENT FUND BOARD ("EPF BOARD") [SSH]	2,422	688,415	8.605		
05 Dec 2022 - 05 Dec 2022	PCHEM	EMPLOYEES PROVIDENT FUND BOARD ("EPF BOARD") [SSH]	-1,985	685,993	8.575		
02 Dec 2022 - 02 Dec 2022	PCHEM	EMPLOYEES PROVIDENT FUND BOARD ("EPF BOARD") [SSH]	-1,360	687,978	8.6		
01 Dec 2022 - 01 Dec 2022	PCHEM	EMPLOYEES PROVIDENT FUND BOARD ("EPF BOARD") [SSH]	772	689,338	8.617		
30 Nov 2022 - 30 Nov 2022	PCHEM	EMPLOYEES PROVIDENT FUND BOARD ("EPF BOARD") [SSH]	2,506	688,566	8.607		
05 Dec 2022 - 05 Dec 2022	PENERGY	URUSHARTA JAMAAH SDN. BHD. [SSH]	-299	28,644	8.925		
01 Dec 2022 - 01 Dec 2022	PENTA	EMPLOYEES PROVIDENT FUND BOARD [SSH] LEMBAGA TABUNG HAJI [SSH]	-698	57,389 39.148	8.068		
01 Dec 2022 - 01 Dec 2022 06 Dec 2022 - 06 Dec 2022	PETDAG	EMPLOYEES PROVIDENT FUND BOARD ("EPF BOARD") [SSH]	4,000	39,148 120,536	5.503 12.133		
01 Dec 2022 - 01 Dec 2022	PETDAG	EMPLOYEES PROVIDENT FUND BOARD ("EPF BOARD") [SSH]	-74	116,536	11.73		
30 Nov 2022 - 30 Nov 2022	PETDAG	EMPLOYEES PROVIDENT FUND BOARD ("EPF BOARD") [SSH]	-693	116,611	11.738		
05 Dec 2022 - 05 Dec 2022	PETGAS	KUMPULAN WANG PERSARAAN (DIPERBADANKAN)	-16	197,204	9.966		
06 Dec 2022 - 06 Dec 2022	PPB	("KWAP") [SSH]	-00	1/1 202	0.024		
06 Dec 2022 - 06 Dec 2022 05 Dec 2022 - 05 Dec 2022	PPB	EMPLOYEES PROVIDENT FUND BOARD [SSH] EMPLOYEES PROVIDENT FUND BOARD [SSH]	-90 505	141,323	9.934		
02 Dec 2022 - 02 Dec 2022	PPB	EMPLOYEES PROVIDENT FUND BOARD [SSH]	6	140,907	9.94		
01 Dec 2022 - 01 Dec 2022	PPB	EMPLOYEES PROVIDENT FUND BOARD [SSH]	-158	140,901	9.904		
30 Nov 2022 - 30 Nov 2022	PPB	EMPLOYEES PROVIDENT FUND BOARD [SSH]	-624	141,059	9.916		
29 Nov 2022 - 29 Nov 2022	PPB	EMPLOYEES PROVIDENT FUND BOARD [SSH]	4	141,683	9.959		
	D.T.D.LLIO	DATO' SRI CHEONG KONG FITT [SSH]	-1,460	216.022	01.000		
09 Dec 2022 - 09 Dec 2022	PTRANS	Brito dia discondina in i fodin	1,400	216,922	31.028		

Notice Period is 04 Decer	mber – 10 De	ecember 2022				
Effective Change Date	Stock Name	Buyer/ Seller Name [Classification]	Bought / (Sold) ['000]	/ (Sold) ['000] After Trade		
	DTD 1110		Total	Total	% Held	
09 Dec 2022 - 09 Dec 2022	PTRANS	DATO' SRI CHEONG KONG FITT [DIR/CEO]	-1,460	216,922	31.028	
08 Dec 2022 - 08 Dec 2022	PTRANS	DATO' ONG CHOO MENG [SSH]	775	61,195	8.753	
05 Dec 2022 - 05 Dec 2022	QL	EMPLOYEES PROVIDENT FUND BOARD [SSH]	-440	123,588	5.078	
02 Dec 2022 - 02 Dec 2022	QL	EMPLOYEES PROVIDENT FUND BOARD [SSH]	-545	124,029	5.096	
01 Dec 2022 - 01 Dec 2022	QL	EMPLOYEES PROVIDENT FUND BOARD [SSH]	-338	124,574	5.119	
30 Nov 2022 - 30 Nov 2022	QL	EMPLOYEES PROVIDENT FUND BOARD [SSH]	-550	124,912	5.133	
08 Dec 2022 - 08 Dec 2022	REVENUE	ENCIK NOR AZZAM BIN ABDUL JALIL [DIR/CEO]	-10	100	0.021	
05 Dec 2022 - 07 Dec 2022	REVENUE	MR LAI WEI KEAT [DIR/CEO]	-3,300	900	0.189	
05 Dec 2022 - 05 Dec 2022	RGB	DATO' SERI MAHINDER SINGH DULKU [DIR/CEO]	-500	374	0.024	
01 Dec 2022 - 01 Dec 2022	RGB	DATO' SERI MAHINDER SINGH DULKU [DIR/CEO]	-500	874	0.057	
06 Dec 2022 - 06 Dec 2022	RHBBANK	EMPLOYEES PROVIDENT FUND BOARD [SSH]	3,000	1,748,888	41.176	
07 Dec 2022 - 07 Dec 2022	RHBBANK	KUMPULAN WANG PERSARAAN (DIPERBADANKAN) [SSH]	-156	226,938	5.343	
05 Dec 2022 - 05 Dec 2022	RHBBANK	EMPLOYEES PROVIDENT FUND BOARD [SSH]	3,000	1,745,888	41.105	
06 Dec 2022 - 06 Dec 2022	RHBBANK	KUMPULAN WANG PERSARAAN (DIPERBADANKAN) [SSH]	-92	227,095	5.347	
02 Dec 2022 - 02 Dec 2022	RHBBANK	EMPLOYEES PROVIDENT FUND BOARD [SSH]	677	1,742,888	41.034	
05 Dec 2022 - 05 Dec 2022	RHBBANK	KUMPULAN WANG PERSARAAN (DIPERBADANKAN) [SSH]	-93	227,187	5.349	
01 Dec 2022 - 01 Dec 2022	RHBBANK	EMPLOYEES PROVIDENT FUND BOARD [SSH]	-1,814	1,742,211	41.019	
30 Nov 2022 - 30 Nov 2022	RHBBANK	EMPLOYEES PROVIDENT FUND BOARD [SSH]	-2,500	1,744,025	41.061	
02 Dec 2022 - 05 Dec 2022	RL-WA	MR THIEN CHIET CHAI [DIR/CEO]	-186	348	0.489	
05 Dec 2022 - 05 Dec 2022	RL-WA	DATO' WAN HASSAN BIN MOHD JAMIL [DIR/CEO]	-200	628	0.881	
08 Dec 2022 - 08 Dec 2022	SAPIND	MR KOH KOK HOOI [SSH]	168	5,931	8.149	
06 Dec 2022 - 06 Dec 2022	SAPIND	MR KOH KOK HOOI [SSH]	2	5,763	7.918	
05 Dec 2022 - 05 Dec 2022	SAPIND	MR KOH KOK HOOI [SSH]	2	5,761	7.916	
01 Dec 2022 - 01 Dec 2022	SAPIND	MR KOH KOK HOOI [SSH]	11	5,759	7.913	
08 Dec 2022 - 08 Dec 2022	SCIB	ENCIK NOOR AZRI BIN DATO' SRI NOOR AZERAI [DIR/CEO]	100	5,600	0.962	
08 Dec 2022 - 08 Dec 2022	SCIB	ENCIK NOOR AZRI BIN DATO' SRI NOOR AZERAI [DIR/CEO]	100	5,600	0.962	
05 Dec 2022 - 05 Dec 2022	SCICOM	DATO' SRI LEO SURESH ARIYANAYAKAM [DIR/CEO]	105	92,302	25.967	
05 Dec 2022 - 05 Dec 2022	SCICOM	DATO' SRI LEO SURESH ARIYANAYAKAM [SSH]	105	92,302	25.967	
08 Dec 2022 - 08 Dec 2022	SEG	HAL TRUST [SSH]	-10,000	748,360	61.14	
08 Dec 2022 - 08 Dec 2022	SEG	NAVIS CAPITAL PARTNERS LIMITED [SSH]	-10,000	748,360	61.14	
08 Dec 2022 - 08 Dec 2022	SEG	PINNACLE HERITAGE SOLUTIONS SDN BHD [SSH]	-10,000	748,360	61.141	
08 Dec 2022 - 08 Dec 2022	SEG	HAL HOLDING N.V. [SSH]	-10,000	748,360	61.14	
08 Dec 2022 - 08 Dec 2022	SEG	RICHARD ELLETSON FOYSTON [SSH]	-10,000	748,360	61.14	
08 Dec 2022 - 08 Dec 2022	SEG	DATO' SRI NICHOLAS RUPERT HEYLETT BLOY [DIR/CEO]	-10,000	748,360	61.14	
08 Dec 2022 - 08 Dec 2022	SEG	SMARTUNI 1 LTD [SSH]	-10,000	748,360	61.14	
08 Dec 2022 - 08 Dec 2022	SEG	DATO' SRI NICHOLAS RUPERT HEYLETT BLOY [SSH]	-10,000	748,360	61.14	
08 Dec 2022 - 08 Dec 2022	SEG	TAN SRI HII CHII KOK @ HII CHEE KOK [DIR/CEO]	-10,000	748,360	61.141	
08 Dec 2022 - 08 Dec 2022	SEG	TAN SRI HII CHII KOK @ HII CHEE KOK [SSH]	-10,000	748,360	61.141	
08 Dec 2022 - 08 Dec 2022	SEG	NAVIS GP INVESTMENT HOLDCO LTD [SSH]	-10,000	748,360	61.14	
08 Dec 2022 - 08 Dec 2022	SEG	RODNEY CHADWICK MUSE [SSH]	-10,000	748,360	61.14	
08 Dec 2022 - 08 Dec 2022	SEG	NAVIS ASIA FUND VI G.P. LTD [SSH]	-10,000	748,360	61.14	
08 Dec 2022 - 08 Dec 2022	SEG	HAL INVESTMENTS (ASIA) LTD [SSH]	-10,000	748,360	61.14	
07 Dec 2022 - 07 Dec 2022	SEG	TAN SRI HII CHII KOK @ HII CHEE KOK [SSH]	-29,500	758,360	61.958	
07 Dec 2022 - 07 Dec 2022	SEG	TAN SRI HII CHII KOK @ HII CHEE KOK [DIR/CEO]	-29,500	758,360	61.958	
07 Dec 2022 - 07 Dec 2022	SEG	HAL HOLDING N.V. [SSH]	-29,500	758,360	61.957	
07 Dec 2022 - 07 Dec 2022	SEG	NAVIS CAPITAL PARTNERS LIMITED [SSH]	-29,500	758,360	61.957	
07 Dec 2022 - 07 Dec 2022	SEG	RICHARD ELLETSON FOYSTON [SSH]	-29,500	758,360	61.957	
07 Dec 2022 - 07 Dec 2022	SEG	SMARTUNI 1 LTD [SSH]	-29,500	758,360	61.957	
07 Dec 2022 - 07 Dec 2022	SEG	NAVIS GP INVESTMENT HOLDCO LTD [SSH]	-29,500	758,360	61.957	
07 Dec 2022 - 07 Dec 2022	SEG	DATO' SRI NICHOLAS RUPERT HEYLETT BLOY [DIR/CEO]	-29,500	758,360	61.957	
07 Dec 2022 - 07 Dec 2022	SEG	NAVIS ASIA FUND VI G.P. LTD [SSH]	-29,500	758,360	61.957	
07 Dec 2022 - 07 Dec 2022	SEG	HAL INVESTMENTS (ASIA) LTD [SSH]	-29,500	758,360	61.957	
07 Dec 2022 - 07 Dec 2022	SEG	PINNACLE HERITAGE SOLUTIONS SDN BHD [SSH]	-29,500	758,360	61.958	
07 Dec 2022 - 07 Dec 2022	SEG	RODNEY CHADWICK MUSE [SSH]	-29,500	758,360	61.957	
07 Dec 2022 - 07 Dec 2022	SEG	DATO' SRI NICHOLAS RUPERT HEYLETT BLOY [SSH]	-29,500	758,360	61.957	
07 Dec 2022 - 07 Dec 2022	SEG	HAL TRUST [SSH]	-29,500	758,360	61.957	
07 Dec 2022 - 07 Dec 2022	SEG	DATO' DIONG TAK CHONG @ TIONG TAK CHONG [SSH]	88,127	88,127	7.2	
05 Dec 2022 - 07 Dec 2022	SERSOL	MR TAN FIE JEN [DIR/CEO]	-959	541	0.091	
02 Dec 2022 - 02 Dec 2022	SERSOL	MR TAN FIE JEN [DIR/CEO]	-410	1,500	0.253	
07 Dec 2022 - 07 Dec 2022	SHANG	ABRDN PLC [SSH]	-5	32,520	7.391	
07 Dec 2022 - 07 Dec 2022	SHANG	ABRDN HOLDINGS LIMITED (FORMERLY KNOWN AS ABER-	-5	32,520	7.391	
07 Dec 2022 - 07 Dec 2022	SHANG	DEEN ASSET MANAGEMENT PLC) [SSH] ARRINA ASIA LIMITED [SSH]	-5	26,031	5.916	
		ABRON ASIA LIMITED [SSH] ABRON PLC [SSH]	-3	- 1	7.392	
06 Dec 2022 - 06 Dec 2022 06 Dec 2022 - 06 Dec 2022	SHANG	ABRON PLC [SSH] ABRON HOLDINGS LIMITED (FORMERLY KNOWN AS ABER-	-3	32,525	7.392	
00 Dec 2022 - 00 Dec 2022	SHANG	DEEN ASSET MANAGEMENT PLC) [SSH]	-5	32,525	7.092	
06 Dec 2022 - 06 Dec 2022	SHANG	ABRDN ASIA LIMITED [SSH]	-3	26,036	5.917	
02 Dec 2022 - 02 Dec 2022	SHANG	ABRDN HOLDINGS LIMITED (FORMERLY KNOWN AS ABER-	-42	32,528	7.393	
02 Doc 2022 02 D - C222	CLIANO	DEEN ASSET MANAGEMENT PLC) [SSH]	42	22 500	7.202	
02 Dec 2022 - 02 Dec 2022	SHANG	ABRON PLC [SSH]	-42	32,528	7.393	
02 Dec 2022 - 02 Dec 2022	SHANG	ABRON HOLDINGS LIMITED (FORMEDLY KNOWN AS AREA	-42	26,039	5.918	
01 Dec 2022 - 01 Dec 2022	SHANG	ABRDN HOLDINGS LIMITED (FORMERLY KNOWN AS ABER- DEEN ASSET MANAGEMENT PLC) [SSH]	-12	32,570	7.402	
01 Dec 2022 - 01 Dec 2022	SHANG	ABRDN PLC [SSH]	-12	32,570	7.402	
01 Dec 2022 - 01 Dec 2022	SHANG	ABRDN ASIA LIMITED [SSH]	-12	26,082	5.928	
01 Dec 2022 - 05 Dec 2022	SIME	EMPLOYEES PROVIDENT FUND BOARD [SSH]	7,751	733,469	10.771	
30 Nov 2022 - 30 Nov 2022	SIME	EMPLOYEES PROVIDENT FUND BOARD [SSH]	6,000	725,718	10.657	
06 Dec 2022 - 06 Dec 2022	SIMEPLT	EMPLOYEES PROVIDENT FUND BOARD [SSH]	782	956,793	13.835	

INSIDER ACTIVITY

FRIDAY DEC 16, 2022 **Invest** | 36


Notice Period is 04 December - 10 December 2022							
Effective Change Date	Stock Name	Buyer/ Seller Name [Classification]	Bought / (Sold) ['000]	No. of Shares After Trade ['000]			
			Total	Total	% Held		
01 Dec 2022 - 01 Dec 2022	SIMEPLT	EMPLOYEES PROVIDENT FUND BOARD [SSH]	92	956,011	13.824		
02 Dec 2022 - 02 Dec 2022	SIMEPLT	KUMPULAN WANG PERSARAAN (DIPERBADANKAN) [SSH]	-107	458,575	6.631		
30 Nov 2022 - 30 Nov 2022	SIMEPLT	EMPLOYEES PROVIDENT FUND BOARD [SSH]	4,773	955,919	13.822		
01 Dec 2022 - 01 Dec 2022	SIMEPROP	EMPLOYEES PROVIDENT FUND BOARD [SSH]	-500	624,433	9.182		
30 Nov 2022 - 30 Nov 2022	SIMEPROP	EMPLOYEES PROVIDENT FUND BOARD [SSH]	-1,000	624,933	9.189		
01 Dec 2022 - 01 Dec 2022 02 Dec 2022 - 02 Dec 2022	SKPRES	EMPLOYEES PROVIDENT FUND BOARD [SSH] KUMPULAN WANG PERSARAAN (DIPERBADANKAN) [SSH]	-252	131.966	5.424 8.446		
30 Nov 2022 - 30 Nov 2022	SKPRES	EMPLOYEES PROVIDENT FUND BOARD [SSH]	96	84,259	5.393		
08 Dec 2022 - 08 Dec 2022	SLVEST-	MR TAN CHYI BOON [DIR/CEO]	-7,927	22,611	14.269		
08 Dec 2022 - 08 Dec 2022	WA SLVEST-	MR LIM CHIN SIU [DIR/CEO]	-7,927	20,111	12.691		
01 Dec 2022 - 01 Dec 2022	SMTRACK	MR AZMI BIN OSMAN [DIR/CEO]	-15,610	16,000	1.745		
06 Dec 2022 - 08 Dec 2022	SPRITZER	DATO' LIM A HENG @ LIM KOK CHEONG [DIR/CEO]	247	106,480	50.94		
06 Dec 2022 - 08 Dec 2022	SPRITZER	DATIN CHUA SHOK TIM @ CHUA SIOK HOON [SSH]	247	106,480	50.941		
06 Dec 2022 - 08 Dec 2022	SPRITZER	DATO' LIM A HENG @ LIM KOK CHEONG DPMP JSM JP [SSH]	247	106,480	50.94		
06 Dec 2022 - 06 Dec 2022	SPSETIA	EMPLOYEES PROVIDENT FUND BOARD [SSH]	750	245,079	6.013		
05 Dec 2022 - 05 Dec 2022	SPSETIA	EMPLOYEES PROVIDENT FUND BOARD [SSH]	750	244,329	5.995		
02 Dec 2022 - 02 Dec 2022	SPSETIA	EMPLOYEES PROVIDENT FUND BOARD [SSH]	1,000	243,579	5.977		
01 Dec 2022 - 01 Dec 2022	SPSETIA	EMPLOYEES PROVIDENT FUND BOARD [SSH]	-200	241,409	5.923		
30 Nov 2022 - 30 Nov 2022	SPSETIA	EMPLOYEES PROVIDENT FUND BOARD [SSH]	700	241,609	5.928		
05 Dec 2022 - 05 Dec 2022 05 Dec 2022 - 05 Dec 2022	SRIDGE	DATO' MOHD SUHAIMI BIN ABDULLAH [SSH] DATO' MOHD SUHAIMI BIN ABDULLAH [DIR/CEO]	1,667	28,446	14.392		
	SRI-						
05 Dec 2022 - 05 Dec 2022 05 Dec 2022 - 05 Dec 2022	DGE-WA	DATO' MOHD SUHAIMI BIN ABDULLAH [DIR/CEO] DATO' MOHD SUHAIMI BIN ABDULLAH [SSH]	1,667	3,884	36.24		
00 Dec 2022 - 00 Dec 2022	DGE-WA	DATO MOTID SOTIATIVII BITA ADDOLEATI [SST]		3,004			
02 Dec 2022 - 02 Dec 2022	STELLA	DATUK LAU BENG WEI [SSH]	8	23,121	34.509		
06 Dec 2022 - 07 Dec 2022	SUCCESS	483A BAY STREET HOLDINGS MANAGEMENT LLC [SSH]	-169	13,561	5.915		
06 Dec 2022 - 07 Dec 2022	SUCCESS	483A BAY STREET HOLDINGS MANAGEMENT LIMITED [SSH]	-169	13,561	5.915		
06 Dec 2022 - 07 Dec 2022	SUCCESS	PANDANUS ASSOCIATES INC. [SSH]	-169 -169	13,561	5.915 5.915		
06 Dec 2022 - 07 Dec 2022 06 Dec 2022 - 07 Dec 2022	SUCCESS	FIDELITY INVESTMENTS CANADA ULC [SSH] FIDELITY MANAGEMENT & RESEARCH COMPANY LLC [SSH]	-169	13,561	5.915		
06 Dec 2022 - 07 Dec 2022	SUCCESS	BLUEJAY LUX 1 S.À R.L. [SSH]	-169	13,561	5.915		
06 Dec 2022 - 07 Dec 2022	SUCCESS	FIL LIMITED [SSH]	-169	13,561	5.915		
06 Dec 2022 - 07 Dec 2022	SUCCESS	FMR LLC [SSH]	-169	13,561	5.915		
06 Dec 2022 - 07 Dec 2022	SUCCESS	ABIGAIL P. JOHNSON [SSH]	-169	13,561	5.915		
02 Dec 2022 - 05 Dec 2022	SUCCESS	BLUEJAY LUX 1 S.À R.L. [SSH]	-594	13,730	5.988		
02 Dec 2022 - 05 Dec 2022	SUCCESS	FIDELITY MANAGEMENT & RESEARCH COMPANY LLC [SSH] -		13,730	5.988		
02 Dec 2022 - 05 Dec 2022	SUCCESS	FMR LLC [SSH]		13,730	5.988		
02 Dec 2022 - 05 Dec 2022	SUCCESS	ABIGAIL P. JOHNSON [SSH]		13,730	5.988		
02 Dec 2022 - 05 Dec 2022	SUCCESS	PANDANUS ASSOCIATES INC. [SSH]	-594	13,730	5.988		
02 Dec 2022 - 05 Dec 2022	SUCCESS	483A BAY STREET HOLDINGS MANAGEMENT LIMITED [SSH]	-594	13,730	5.988		
02 Dec 2022 - 05 Dec 2022	SUCCESS	FIL LIMITED [SSH]	-594	13,730	5.988		
02 Dec 2022 - 05 Dec 2022	SUCCESS	483A BAY STREET HOLDINGS MANAGEMENT LLC [SSH]	-594	13,730	5.988		
02 Dec 2022 - 05 Dec 2022	SUCCESS	FIDELITY INVESTMENTS CANADA ULC [SSH]	-594	13,730	5.988		
06 Dec 2022 - 06 Dec 2022	SUNCON	EMPLOYEES PROVIDENT FUND BOARD [SSH]	92	120,731	9.364		
02 Dec 2022 - 02 Dec 2022	SUNCON	MR WONG KWAN SONG [DIR/CEO]	10	15	0.001		
02 Dec 2022 - 02 Dec 2022 01 Dec 2022 - 01 Dec 2022	SUNWAY	EMPLOYEES PROVIDENT FUND BOARD [SSH] EMPLOYEES PROVIDENT FUND BOARD [SSH]	-192	405,802	8.3 8.25		
30 Nov 2022 - 30 Nov 2022	SUNWAY	TAN SRI DATO' SERI DR JEFFREY CHEAH FOOK LING AO	9,000	3,116,330	63.74		
		[SSH]					
30 Nov 2022 - 30 Nov 2022	SUNWAY	TAN SRI DATO' SERI DR JEFFREY CHEAH FOOK LING AO [DIR/CEO]	9,000	3,116,330	63.74		
30 Nov 2022 - 30 Nov 2022	SUNWAY	PUAN SRI DATIN SERI (DR) SUSAN CHEAH SEOK CHENG [SSH]	9,000	3,116,330	63.74		
30 Nov 2022 - 30 Nov 2022	SUNWAY	MADAM SARENA CHEAH YEAN TIH [SSH]	9,000	3,112,138	63.66		
30 Nov 2022 - 30 Nov 2022	SUNWAY	MADAM SARENA CHEAH YEAN TIH [DIR/CEO]	9,000	3,112,138	63.66		
30 Nov 2022 - 30 Nov 2022 30 Nov 2022 - 30 Nov 2022	SUNWAY	MR EVAN CHEAH YEAN SHIN [SSH] MR ADRIAN CHEAH YEAN SUN [SSH]	9,000	3,111,082	63.64		
30 Nov 2022 - 30 Nov 2022	SUNWAY	EMPLOYEES PROVIDENT FUND BOARD [SSH]	-466	403,690	8.26		
30 Nov 2022 - 30 Nov 2022	SWIFT	MR LOO HOOI KEAT [DIR/CEO]	4,500	351,713	39.801		
30 Nov 2022 - 30 Nov 2022	SWIFT	MR LOO HOOI KEAT [SSH]	4,500	351,713	39.801		
08 Dec 2022 - 08 Dec 2022	SWSCAP	TAN SRI DATO' SERI TAN KING TAI @ TAN KHOON HAI [SSH]	-1,555	20,194	7.341		
08 Dec 2022 - 08 Dec 2022	SWSCAP	TAN SRI DATO' SERI TAN KING TAI @ TAN KHOON HAI	-1,555	20,194	7.341		
07 Dec 2022 - 07 Dec 2022	TAFI	[DIR/CEO] DATO' SRI ANDREW LIM ENG GUAN [DIR/CEO]	391	202,099	53.264		
07 Dec 2022 - 07 Dec 2022	TAFI	DATO' SRI ANDREW LIM ENG GUAN [SSH]	391	202,099	53.264		
05 Dec 2022 - 05 Dec 2022	TAKAFUL	EMPLOYEES PROVIDENT FUND BOARD [SSH]	-300	105,364	12.584		
02 Dec 2022 - 02 Dec 2022	TAKAFUL	EMPLOYEES PROVIDENT FUND BOARD [SSH]	-90	105,664	12.62		
05 Dec 2022 - 05 Dec 2022	TAKAFUL	KUMPULAN WANG PERSARAAN (DIPERBADANKAN) [SSH]	425	57,639	6.884		
08 Dec 2022 - 08 Dec 2022	TANCO	DATO' SRI ANDREW TAN JUN SUAN [DIR/CEO]	1,900	1,001,459	56.191		
08 Dec 2022 - 08 Dec 2022	TANCO	DATO' SRI ANDREW TAN JUN SUAN [SSH]	1,900	1,001,459	56.191		
07 Dec 2022 - 07 Dec 2022	TDEX	YTM DATO' SERI DIRAJA TAN SRI TENGKU ABDUL HAMID THANI IBNI ALMARHUM SULTAN BADLISHAH [DIR/CEO]	2,800	42,400	5.025		
01 Dec 2022 - 01 Dec 2022	TENAGA	EMPLOYEES PROVIDENT FUND BOARD [SSH]	226	903,900	15.71		

Received home problemsProblemsApril 1988Application solution problemsProblems1981198117 Carl 198150 Marches motion fraction place (1982)30 Marches (1982)30 Marches motion fraction place (1982)30 Marches (1982) <th>Notice Period is 04 Decer</th> <th>nber – 10 De</th> <th>ecember 2022</th> <th></th> <th></th> <th></th>	Notice Period is 04 Decer	nber – 10 De	ecember 2022			
Per						
Mathematical processor of the control of the contr	Effective Change Date		Buyer/ Seller Name [Classification]		After Tra	de ['000]
CORRESPOYSCONTRIBUTION OF THE CONTRIBUTION OF THE CONTRIBUTIO				Total	Total	% Held
CORRESTRATION OF THE STATE O	30 Nov 2022 - 30 Nov 2022	TENAGA	EMPLOYEES PROVIDENT FUND BOARD [SSH]	-61	903,654	15.71
Oberediction of the content of the	08 Dec 2022 - 08 Dec 2022	TEOSENG	MR NAM HIOK JOO [DIR/CEO]	300	1,145	0.39
Column 2007 100 March 100 Marc	05 Dec 2022 - 05 Dec 2022	TEOSENG	MR NAM HIOK JOO [DIR/CEO]	278	845	0.287
CALLERY OF THE STATE OF THE	06 Dec 2022 - 06 Dec 2022	TIMECOM	EMPLOYEES PROVIDENT FUND BOARD [SSH]	-11	103,412	5.631
OD CREADY OF CREADY OF THE COME OF THE	05 Dec 2022 - 05 Dec 2022	TIMECOM	EMPLOYEES PROVIDENT FUND BOARD [SSH]	-1,300	103,423	5.631
CORRESPONDEDTOMOSCAMPAGEMENT STANDAMSERVEDSTANDAM2 NA CORRESPONDEDTARCONTORTONAND CORRESPONDED (SANDAM) (SIR)450.003.002 NA CORRESPONDEDTAMCAMPAGEMENT STANDAM (SIR)410.003.003.002 NA CORRESPONDEDTAMCAMPAGEMENT STANDAM (SIR)4.003.003.002 NA CORRESPONDEDTAMCAMPAGEMENT STANDAM (SIR)4.003.003.003.002 NA CORRESPONDEDTAMCAMPAGEMENT STANDAM (SIR)3.004.003.003.002 NA CORRESPONDEDTORTONTORTON4.003.003.003.002 NA CORRESPONDEDTORTON4.003.003.003.003.002 NA CORRESPONDEDTORTON4.003.003.003.003.002 NA CORRESPONDEDTORTON4.003.003.003.003.002 NA CORRESPONDEDTORTON4.003.003.003.003.002 NA CO	02 Dec 2022 - 02 Dec 2022	TIMECOM	EMPLOYEES PROVIDENT FUND BOARD [SSH]	-2,376	104,723	5.702
Commander	01 Dec 2022 - 01 Dec 2022	TIMECOM	EMPLOYEES PROVIDENT FUND BOARD [SSH]	-2,325	107,098	5.831
December 2019Matter 1980Concept 2019Control 1980Control 1980 </td <td>02 Dec 2022 - 02 Dec 2022</td> <td>TIMECOM</td> <td></td> <td>-86</td> <td>106,002</td> <td>5.772</td>	02 Dec 2022 - 02 Dec 2022	TIMECOM		-86	106,002	5.772
1979年	30 Nov 2022 - 30 Nov 2022	TIMECOM		31	109 423	5 958
Commerce of the control of the cont						
CHORD CORRESPONDEDMAYEMPLOYMENT PURB DEMORPHISH PROBREMAN AND PERSAMAN PERSAM				-		
COMPOSITION DESCRIPTION OF THE PROPRESSION OF THE PROP						
Money control of the						
CONDEROZZEOURO DEROZZEOURO MARTINAMEZ DER AMERICAN MARTINAMEZ						
COMPOREDIZED TORSIDEDCHANNER PRIMERY DIRECTORM. COMPORED BY COMPOREDCARREST PRIMERY DIRECTORCARREST PRIMERY BY COMPOREDCARREST PRIMERY BY COMPORED <td></td> <td></td> <td></td> <td></td> <td></td> <td></td>						
ODDE-2002-07-08-08-0202 TSHIM VANAKEPI (DRICKIO) COL. 25.797 22.935 ODDE-2002-08-08-0202 TSHIM VANAKEPA (DRICKIO) 500 20,799 22.935 ODDE-2002-08-08-0202 TSHIM VANAKEPA (DRICKIO) 500 20,799 23.935 ODDE-2002-07-08-0202 TSHIM VANAKERA (DRICKIO) 500 30,799 23.935 ODDE-2002-06-08-0202 TSHIM VANAKERA (DRICKIO) 500 32,799 23.935 ODDE-2002-06-08-0202 TSHIM VANAKERA (DRICKIO) 500 32,799 23.737 ODDE-2002-06-08-0202 TSHIM VANAKERA (DRICKIO) 500 32,799 23.737 ODDE-2002-06-08-0202 TSHIM VANAKERA (DRICKIO) 100,083 12,194-60 30.922 ODDE-2002-06-08-0202 TSHIM ANAKERA (DRICKIO) 100,083 12,194-60 30.922 ODDE-2002-06-08-0202 TSHIM ANAKERA (LEGIN) (SISH) 100,083 12,194-00 30.922 ODDE-2002-06-08-0202 TSHIM ANAKERA (LEGIN) (SISH) 100,083 12,194-00						
CORRESTRATE TSM TAMAK PRISERIO CROWN CORRESTRATION 20.00						
ODD CONTRIBUTION						
ODD DEC 2022-17 DEC 2022 TSH TAM AK PRENISHI (TO) 500. 202-09 23.89 OD DEC 2022-17 DEC 2022 TSH TAM AK PRENIDUCIO 500. 22.979 23.89 OD DEC 2022-16 DEC 2022 TSH TAM AK PRENIDUCIO 500. 22.979 23.29 OD DEC 2022-16 DEC 2022 TSH TAM AK PRENIDUCIO 500. 22.797 22.737 OD DEC 2022-16 DEC 2022 TSH TAM AK PRENIDUCIO 500. 22.797 22.73 OD DEC 2022-16 DEC 2022 TSH TAM AK PRENISHI 600. 22.799 22.79 OD DEC 2022-16 DEC 2022 TWL AKT AK PRENISHISHI 600. 22.790 22.79 OD DEC 2022-16 DEC 2022 TWL AKT AK PER INDRIVEDICOJ 600. 10.803 12.1040 30.802 OD DEC 2022-16 DEC 2022 TWL ONTO TAM WELLAN ISBHI 200.0 10.003 10.003 10.003 10.003 10.003 10.003 10.003 10.003 10.003 10.003 10.003 10.003 10.003 10.003 10.003 10.003 <td< td=""><td></td><td></td><td></td><td></td><td></td><td></td></td<>						
ODD 2012 TSHIM TAMAK PRIJECTOR 500.00 201,000						
ODD-E2022-06 Dec. 2022 TSH TAN ANK PEN [SISH] 50 Dec. 2022-06 Dec. 2022 TSH TAN ANK PEN [SISH] 50 Dec. 2022-06 Dec. 2022 TSH TAN ANK PEN [SISH] 50 Dec. 2022-06 Dec. 2022 TSH TAN ANK PEN [SISH] 50 Dec. 2022-06 Dec. 2022 TSH TAN ANK PEN [SISH] 50 Dec. 2022-06 Dec. 2022 32.790 23.797 G2 Dec. 2022-06 Dec. 2022 TSH TAN ANK PEN [SISH] 50 Dec. 2022-06 Dec. 2022 TSH TAN ANK PEN [SISH] 50 Dec. 2022-06 Dec. 2022 TSW MISS TAN LEE CHIN [SISH] 100.055 121,946.0 30.082 G2 Dec. 2022-02 Dec. 2022 TSW MISS TAN LEE CHIN [SISH] 100.055 121,946.0 30.082 G2 Dec. 2022-12 Dec. 2022 TSW MISS TAN LEE CHIN [SISH] 100.055 121,946.0 30.082 G2 Dec. 2022-12 Dec. 2022 TSW TSW TSW CANTAL LEE CHIN [SISH] 100.000 121,946.0 30.082 G3 Dec. 2022-12 Dec. 2022 UNIW MISS TAN LEE CHIN [SISH] 100.000 121,948.0 30.082 G3 Dec. 2022-10 Dec. 2022 UNIW MISS TAN LEE CHIN [SISH] 379 135.00 13.16						
Company						
1985 1986 1987 1988 1988 1989						
05 Dec 2002 - 05 Dec	06 Dec 2022 - 06 Dec 2022	TSH	TAN AIK PEN [DIR/CEO]	500	328,799	23.823
00 Dec 2002 - 02 Dec 2002 - 02 Dec 2002 - 03 M. TAM AM FEN [SISH] 50 Dec 2002 - 03 Dec 2002 - 03 M. AM STAM LECT ONN [SISH] 100,000 - 100,000 - 120,000 - 1	05 Dec 2022 - 05 Dec 2022	TSH	TAN AIK PEN [SSH]	500	328,299	23.787
02 Dece 2022 - 02 Dece 2022 TWL MISS TAN LEE CHIN ISSHI] 108,083 1,219,468 30,882 02 Dece 2022 - 02 Dece 2022 TWL DATO TAN WELLAN JOINCEOJ 108,083 1,219,463 30,882 02 Dece 2022 - 02 Dece 2022 TWL DATO TAN WELLAN JOINCEOJ 108,083 1,219,463 30,882 02 Dece 2022 - 02 Dece 2022 TWL DATO TAN WELLAN JOINCEOJ 108,083 1,219,463 30,882 02 Dece 2022 - 02 Dece 2022 TWL TWL CAPITAL BERHAD JOSHI 108,083 180,883 180	05 Dec 2022 - 05 Dec 2022	TSH	TAN AIK PEN [DIR/CEO]	500	328,299	23.787
02 Dece 2022 - OZ Dece 2022 TWL DATO TAN WEI LAIN [DRIVCEO] 108,085 1,219,468 30,882 02 Dece 2022 - OZ Dece 2022 TWL MISS TAN LEE CHIN [DRIVCEO] 100,085 1,219,463 30,882 02 Dece 2022 - OZ Dece 2022 TWL TATO TAN WEI LAIN [SSH] 100,085 1,219,463 30,882 03 Dece 2022 - OZ Dece 2022 UEMS URUSHIATTA JAMAAH SON BHO [SSH] 2,000 319,409 6,316 04 Dece 2022 - OB Dece 2022 UMW EMPLOYEES PROVIDENT FUND BOARD [SSH] 379 135,100 115,64 05 Dece 2022 - OB Dece 2022 UMW EMPLOYEES PROVIDENT FUND BOARD [SSH] 379 135,100 115,64 05 Dece 2022 - OB Dece 2022 UMW EMPLOYEES PROVIDENT FUND BOARD [SSH] 381 135,473 15,849 05 Dece 2022 - OB Dece 2022 UMW EMPLOYEES PROVIDENT FUND BOARD [SSH] 46 14,462 15,252 05 Dece 2022 - OB Dece 2022 UMW EMPLOYEES PROVIDENT FUND BOARD [SSH] 45 134,644 11,524 05 Dece 2022 - OB Dece 2022 UMW EMPLOYEES PROVIDENT FUND BOARD [SSH] 45 134,644	02 Dec 2022 - 02 Dec 2022	TSH	TAN AIK PEN [SSH]	500	327,799	23.751
02 Dec 2002 - 02 Dec 2002 TWL MISS TAN LEE CHIN [DRIVCED] 108,055 1,219,468 30,882 02 Dec 2002 - 02 Dec 2002 TWL DATO TAN WEI LAN [SSH] 108,055 1,219,463 30,882 02 Dec 2002 - 02 Dec 2002 TWL TWC APITAL BERHAD [SSH] 108,055 160,853 30,883 06 Dec 2002 - 05 Dec 2002 UMW RUMBHAN LANDER BERHAD [SSH] 200 317,468 6,161 06 Dec 2002 - 05 Dec 2002 UMW RUMBHAN LANDER PERSARANA (DEPERADANKAN) (WWAP) 882 195,771 191,000 115,000 1	02 Dec 2022 - 02 Dec 2022	TWL	MISS TAN LEE CHIN [SSH]	108,053	1,219,463	30.882
02 Dec 2022 - 02 Dec 2022 TWL DATO TAN WEI LAN (SSH) 108,053 1,219,463 30,883 02 Dec 2022 - 02 Dec 2022 TWL TWL CAPITAL BERHAD (SSH) 108,053 108,053 30,883 03 Dec 2022 - 05 Dec 2022 UEMS UEMS UEMS HARTA JAMAAH SIND HO (SSH) 2,000 319,489 310 03 Dec 2022 - 05 Dec 2022 UMW KAMPIOLAN WANG PERSARAAN (DIPERBADANKAN) (KWAP) 24 10,489 8,493 05 Dec 2022 - 05 Dec 2022 UMW KAMPIOLAN WANG PERSARAAN (DIPERBADANKAN) (KWAP) 24 10,489 8,493 05 Dec 2022 - 05 Dec 2022 UMW KAMPIOLAN WANG PERSARAAN (DIPERBADANKAN) (KWAP) 36 10,413 8,466 05 Dec 2022 - 05 Dec 2022 UMW KAMPIOLAN WANG PERSARAAN (DIPERBADANKAN) (KWAP) 31 10,378 8,666 05 Dec 2022 - 05 Dec 2022 UMW KAMPIOLYEES PROVIDENT FUND BOARD (SSH) 45 134,628 11,524 05 Dec 2022 - 05 Dec 2022 UMW EMPLOYEES PROVIDENT FUND BOARD (SSH) 45 135,193 11,524 05 Dec 2022 - 05 Dec 2022 UMDEL EMPLOYEES PROVIDENT FUND BOARD (SSH) 45	02 Dec 2022 - 02 Dec 2022	TWL	DATO' TAN WEI LIAN [DIR/CEO]	108,053	1,219,463	30.882
OD DE 2022 - OZ DEC 2022 TWL TWL CAPITAL BERHAD (SSH) 108,693 108,093 30,803 06 Dec 2022 - OG Dec 2022 UEMS URUSHARTA JAMAAH SON GHD (SSH) 2,000 319,499 6,316 06 Dec 2022 - OG Dec 2022 UMW EMPLOYEES PROVIDENT FUND BOARD (SSH) 379 155,000 15,541 07 Dec 2022 - OG Dec 2022 UMW EMPLOYEES PROVIDENT FUND BOARD (SSH) 631 15,473 11,966 05 Dec 2022 - OG Dec 2022 UMW EMPLOYEES PROVIDENT FUND BOARD (SSH) 631 15,473 11,966 06 Dec 2022 - OG Dec 2022 UMW EMPLOYEES PROVIDENT FUND BOARD (SSH) 64 194,689 194,699 06 Dec 2022 - OG Dec 2022 UMW EMPLOYEES PROVIDENT FUND BOARD (SSH) 6 11,524 13,156 07 Dec 2022 - OG Dec 2022 UMW EMPLOYEES PROVIDENT FUND BOARD (SSH) 6 11,524 13,156 11,524 07 Dec 2022 - OG Dec 2022 UMW EMPLOYEES PROVIDENT FUND BOARD (SSH) 7 20,772 7,737 07 Dec 2022 - OG Dec 2022 UTDRUT EMPLOYEES PROVIDENT FUND BOARD (SSH) 7 25,772 <	02 Dec 2022 - 02 Dec 2022	TWL	MISS TAN LEE CHIN [DIR/CEO]	108,053	1,219,463	30.882
06 Dec 2022 - 06 Dec 2022 UEMS URUSHARTA JAMAAH SON BHD [SSH] 2,000 319,408 6.31 08 Dec 2022 - 08 Dec 2022 UMW EXIMPILAN WANG PERSARAAN (DIPERBADANKAN) (KWAP) 882 105,371 9.019 06 Dec 2022 - 07 Dec 2022 UMW EMPLOYEES PROVIDENT FUND BOARD [SSH] 3.79 135,100 11.564 07 Dec 2022 - 07 Dec 2022 UMW EMPLOYEES PROVIDENT FUND BOARD [SSH] 831 155,473 11.566 06 Dec 2022 - 05 Dec 2022 UMW EMPLOYEES PROVIDENT FUND BOARD [SSH] 831 155,473 11.566 06 Dec 2022 - 05 Dec 2022 UMW EMPLOYEES PROVIDENT FUND BOARD [SSH] 6 154,628 11.523 05 Dec 2022 - 05 Dec 2022 UMW EMPLOYEES PROVIDENT FUND BOARD [SSH] 6 153,693 11.524 07 Dec 2022 - 07 Dec 2022 UMW EMPLOYEES PROVIDENT FUND BOARD [SSH] 7 29,779 7,779 08 Dec 2022 - 08 Dec 2022 UTDRLT EMPLOYEES PROVIDENT FUND BOARD [SSH] 7 29,779 7,779 02 Dec 2022 - 09 Dec 2022 UTDRLT EMPLOYEES PROVIDENT FUND BOARD [SSH] 25 75,594 <t< td=""><td>02 Dec 2022 - 02 Dec 2022</td><td>TWL</td><td>DATO' TAN WEI LIAN [SSH]</td><td>108,053</td><td>1,219,463</td><td>30.882</td></t<>	02 Dec 2022 - 02 Dec 2022	TWL	DATO' TAN WEI LIAN [SSH]	108,053	1,219,463	30.882
Dec 2022 - 08 Dec 2022	02 Dec 2022 - 02 Dec 2022	TWL	TWL CAPITAL BERHAD [SSH]	108,053	108,053	30.883
See	06 Dec 2022 - 06 Dec 2022	UEMS	URUSHARTA JAMAAH SDN BHD [SSH]	2,000	319,498	6.316
06 Dec 2022 - 06 Dec 2022 UMW EMPLOYEES PROVIDENT FUND BOARD [SSH] -379 135,100 11.564 07 Dec 2022 - 07 Dec 2022 UMW KUNAPULAN WANG PERSARAAN (DIPERBADANKAN) (KWAP) -24 104,489 8,943 05 Dec 2022 - 05 Dec 2022 UMW EMPLOYEES PROVIDENT FUND BOARD [SSH] 831 135,473 11.596 06 Dec 2022 - 06 Dec 2022 UMW KUNAPULAN WANG PERSARAAN (DIPERBADANKAN) (KWAP) 396 104,513 8,946 05 Dec 2022 - 05 Dec 2022 UMW EMPLOYEES PROVIDENT FUND BOARD [SSH] -6 134,628 11,523 05 Dec 2022 - 05 Dec 2022 UMW EMPLOYEES PROVIDENT FUND BOARD [SSH] -5 134,634 11,524 30 Nov 2022 - 30 Nov 2022 UMW EMPLOYEES PROVIDENT FUND BOARD [SSH] -5 13,689 135,199 11,569 06 Dec 2022 - 02 Dec 2022 UTDFLT EMPLOYEES PROVIDENT FUND BOARD [SSH] -7 29,779 7,736 02 Dec 2022 - 03 Dec 2022 UWC EMPLOYEES PROVIDENT FUND BOARD [SSH] -25 75,594 6,864 01 Dec 2022 - 05 Dec 2022 UWC EMPLOYEES PROVIDENT FUND BOARD [SSH] -2	08 Dec 2022 - 08 Dec 2022	UMW		882	105,371	9.019
OF Dec 2022 - 07 Dec 2022	06 Dec 2022 06 Dec 2022	1.15.4547		270	125 100	11 564
SSH4						
Color Colo	07 Dec 2022 - 07 Dec 2022	OMW		-24	104,489	0.943
SISH SISH SIMPLOYEES PROVIDENT FUND BOARD [SSH -6 134,628 11,523 15 10 10 10 10 10 10 10	05 Dec 2022 - 05 Dec 2022	UMW	EMPLOYEES PROVIDENT FUND BOARD [SSH]	831	135,473	11.596
Dec 2022 - 02 Dec 2022	06 Dec 2022 - 06 Dec 2022	UMW		936	104,513	8.946
S Dec 2022 - O Dec 2022	00 D = 0000 00 D = 0000	115.4547			104600	11 500
SSH						
30 Nov 2022 - 30 Nov 2022	05 Dec 2022 - 05 Dec 2022	UMW		-31	103,578	8.866
CF CF CF CF CF CF CF CF	01 Dec 2022 - 01 Dec 2022	UMW	EMPLOYEES PROVIDENT FUND BOARD [SSH]	-525	134,634	11.524
02 Dec 2022 - O2 Dec 2022 UTDPLT EMPLOYEES PROVIDENT FUND BOARD [SSH] 45 29,772 7,178 02 Dec 2022 - O2 Dec 2022 UWC EMPLOYEES PROVIDENT FUND BOARD [SSH] 225 75,594 6,664 01 Dec 2022 - O1 Dec 2022 UWC EMPLOYEES PROVIDENT FUND BOARD [SSH] -118 75,254 6,833 30 Nov 2022 - 30 Nov 2022 UWC EMPLOYEES PROVIDENT FUND BOARD [SSH] -279 75,335 6,84 01 Dec 2022 - 01 Dec 2022 VS EMPLOYEES PROVIDENT FUND BOARD [SSH] 700 208,998 5,446 08 Dec 2022 - 08 Dec 2022 WANGZNO MR HUI CHING CHI [DIR/CEO] 12 95,332 60.12 06 Dec 2022 - 08 Dec 2022 WANGZNO MR HUI CHING CHI [SSH] 19 95,320 60.11 07 Dec 2022 - 07 Dec 2022 WANGZNO MR HUI CHING CHI [DIR/CEO] 19 95,320 60.11 07 Dec 2022 - 07 Dec 2022 WANGZNO MR HUI CHING CHI [DIR/CEO] 19 95,320 60.11 07 Dec 2022 - 07 Dec 2022 WIDAD WIDAD WID	30 Nov 2022 - 30 Nov 2022	UMW	EMPLOYEES PROVIDENT FUND BOARD [SSH]		135,159	11.569
02 Dec 2022 - 02 Dec 2022 UWC EMPLOYEES PROVIDENT FUND BOARD [SSH] 225 75,594 6.864 01 Dec 2022 - 01 Dec 2022 UWC EMPLOYEES PROVIDENT FUND BOARD [SSH] -118 75,254 6.833 30 Nov 2022 - 30 Nov 2022 UWC EMPLOYEES PROVIDENT FUND BOARD [SSH] -279 75,335 6.84 01 Dec 2022 - 01 Dec 2022 VS EMPLOYEES PROVIDENT FUND BOARD [SSH] 700 208,998 5.446 08 Dec 2022 - 08 Dec 2022 WANGZNG MR HUI CHING CHI [DIR/CEQ] 12 95,332 60.12 06 Dec 2022 - 06 Dec 2022 WANGZNG MR HUI CHING CHI [SSH] 19 95,320 60.11 06 Dec 2022 - 07 Dec 2022 WANGZNG MR HUI CHING CHI [DIR/CEQ] 19 95,320 60.11 07 Dec 2022 - 07 Dec 2022 WIDAD WIDAD	06 Dec 2022 - 06 Dec 2022	UTDPLT	EMPLOYEES PROVIDENT FUND BOARD [SSH]		29,779	7.179
10 Dec 2022 - 01 Dec 2022 UWC	02 Dec 2022 - 02 Dec 2022	UTDPLT	EMPLOYEES PROVIDENT FUND BOARD [SSH]	45	29,772	7.178
20 Nov 2022 - 30 Nov 2022 UWC	02 Dec 2022 - 02 Dec 2022	UWC	EMPLOYEES PROVIDENT FUND BOARD [SSH]	225	75,594	6.864
10 Dec 2022 - 01 Dec 2022 WANGZNG MR HUI CHING CHI [DIR/CEO] 12 95.332 60.12	01 Dec 2022 - 01 Dec 2022	UWC	EMPLOYEES PROVIDENT FUND BOARD [SSH]	-118	75,254	6.833
08 Dec 2022 - 08 Dec 2022 WANGZNG MR HUI CHING CHI [DIR/CEO] 12 95,332 60.12 08 Dec 2022 - 08 Dec 2022 WANGZNG MR HUI CHING CHI [SSH] 12 95,332 60.12 06 Dec 2022 - 06 Dec 2022 WANGZNG MR HUI CHING CHI [SSH] 19 95,320 60.11 06 Dec 2022 - 06 Dec 2022 WANGZNG MR HUI CHING CHI [DIR/CEO] 19 95,320 60.11 07 Dec 2022 - 07 Dec 2022 WIDAD WIDAD BUSINESS GROUP SDN. BHD. [SSH] -4,000 1,235,392 44.883 06 Dec 2022 - 07 Dec 2022 WIDAD TAN SRI MUHAMMAD IKMAL OPAT BIN ABDULLAH [SSH] -5,461 1,402,357 50.948 01 Dec 2022 - 01 Dec 2022 WIDAD TAN SRI MUHAMMAD IKMAL OPAT BIN ABDULLAH [SSH] 11,100 1,407,818 51.147 02 Dec 2022 - 02 Dec 2022 WONG MADAM YONG KWEE LIAN [SSH] 10 59,427 23.775 06 Dec 2022 - 05 Dec 2022 WPRTS EMPLOYEES PROVIDENT FUND BOARD [SSH] 16 295,546 8.667 05 Dec 2022 - 05 Dec 2022 WPRTS EMPLOYEES PROVIDENT FUND BOARD [SSH] 16 235,824 6.916 <td>30 Nov 2022 - 30 Nov 2022</td> <td>UWC</td> <td>EMPLOYEES PROVIDENT FUND BOARD [SSH]</td> <td>-279</td> <td>75,335</td> <td>6.84</td>	30 Nov 2022 - 30 Nov 2022	UWC	EMPLOYEES PROVIDENT FUND BOARD [SSH]	-279	75,335	6.84
88 Dec 2022 - 08 Dec 2022 WANGZNG MR HUI CHING CHI [DIR/CEO] 12 95,332 60.12 08 Dec 2022 - 08 Dec 2022 WANGZNG MR HUI CHING CHI [SSH] 12 95,332 60.12 06 Dec 2022 - 06 Dec 2022 WANGZNG MR HUI CHING CHI [SSH] 19 95,320 60.11 06 Dec 2022 - 06 Dec 2022 WANGZNG MR HUI CHING CHI [DIR/CEO] 19 95,320 60.11 07 Dec 2022 - 07 Dec 2022 WIDAD WIDAD BUSINESS GROUP SDN. BHD. [SSH] -4,000 1,235,392 44.883 06 Dec 2022 - 07 Dec 2022 WIDAD TAN SRI MUHAMMAD IKMAL OPAT BIN ABDULLAH [SSH] -5,461 1,402,357 50.948 01 Dec 2022 - 01 Dec 2022 WIDAD TAN SRI MUHAMMAD IKMAL OPAT BIN ABDULLAH [SSH] 11,100 1,407,818 51.147 02 Dec 2022 - 02 Dec 2022 WONG MADAM YONG KWEE LIAN [SSH] 10 59,427 23.775 06 Dec 2022 - 05 Dec 2022 WPRTS EMPLOYEES PROVIDENT FUND BOARD [SSH] 16 295,462 8.667 05 Dec 2022 - 05 Dec 2022 WPRTS EMPLOYEES PROVIDENT FUND BOARD [SSH] 165 235,824 6.916 <td>01 Dec 2022 - 01 Dec 2022</td> <td>VS</td> <td>EMPLOYEES PROVIDENT FUND BOARD [SSH]</td> <td>700</td> <td>208,998</td> <td>5.446</td>	01 Dec 2022 - 01 Dec 2022	VS	EMPLOYEES PROVIDENT FUND BOARD [SSH]	700	208,998	5.446
08 Dec 2022 - 08 Dec 2022 WANGZNG MR HUI CHING CHI [SSH] 12 95,332 60.12 06 Dec 2022 - 06 Dec 2022 WANGZNG MR HUI CHING CHI [SSH] 19 95,320 60.11 06 Dec 2022 - 06 Dec 2022 WANGZNG MR HUI CHING CHI [DIR/CEO] 19 95,320 60.11 07 Dec 2022 - 07 Dec 2022 WIDAD WIDAD BUSINESS GROUP SDN. BHD. [SSH] -4,000 1,235,392 44.883 06 Dec 2022 - 07 Dec 2022 WIDAD TAN SRI MUHAMMAD IKMAL OPAT BIN ABDULLAH [SSH] -5,461 1,402,357 50.948 01 Dec 2022 - 01 Dec 2022 WIDAD TAN SRI MUHAMMAD IKMAL OPAT BIN ABDULLAH [SSH] 11,100 1,407,818 51.147 02 Dec 2022 - 02 Dec 2022 WONG MADAM YONG KWEE LIAN [SSH] 100 59,427 23.775 06 Dec 2022 - 06 Dec 2022 WPRTS EMPLOYEES PROVIDENT FUND BOARD [SSH] 84 295,546 8.667 05 Dec 2022 - 01 Dec 2022 WPRTS EMPLOYEES PROVIDENT FUND BOARD [SSH] 23 295,446 8.665 01 Dec 2022 - 02 Dec 2022 WPRTS KUMPULAN WANG PERSARAN (DIPERBADANKAN) [SSH] -165 235,824		WANGZNG		12	95,332	60.12
06 Dec 2022 - 06 Dec 2022 WANGZNG MR HUI CHING CHI [SSH] 19 95,320 60.11 06 Dec 2022 - 06 Dec 2022 WANGZNG MR HUI CHING CHI [DIR/CEO] 19 95,320 60.11 07 Dec 2022 - 07 Dec 2022 WIDAD WIDAD BUSINESS GROUP SDN. BHD. [SSH] -4,000 1,235,392 44.883 06 Dec 2022 - 07 Dec 2022 WIDAD TAN SRI MUHAMMAD IKMAL OPAT BIN ABDULLAH [SSH] -5,461 1,402,357 50.948 01 Dec 2022 - 01 Dec 2022 WIDAD TAN SRI MUHAMMAD IKMAL OPAT BIN ABDULLAH [SSH] 11,100 1,407,818 51.147 02 Dec 2022 - 02 Dec 2022 WONG MADAM YONG KWEE LIAN [SSH] 100 59,427 23.775 06 Dec 2022 - 06 Dec 2022 WPRTS EMPLOYEES PROVIDENT FUND BOARD [SSH] 84 295,546 8.667 05 Dec 2022 - 05 Dec 2022 WPRTS EMPLOYEES PROVIDENT FUND BOARD [SSH] 16 295,446 8.665 01 Dec 2022 - 01 Dec 2022 WPRTS KUMPULAN WANG PERSARAAN (DIPERBADANKAN) [SSH] -165 235,824 6.916 24 Nov 2022 - 05 Dec 2022 YBS DATO PAHAMIN AB RAJAB [DIR/CEO] -3,505 995						
06 Dec 2022 - 06 Dec 2022 WANGZNG MR HUI CHING CHI [DIR/CEO] 19 95,320 60.11 07 Dec 2022 - 07 Dec 2022 WIDAD WIDAD BUSINESS GROUP SDN. BHD. [SSH] -4,000 1,235,392 44.883 06 Dec 2022 - 07 Dec 2022 WIDAD TAN SRI MUHAMMAD IKMAL OPAT BIN ABDULLAH [SSH] -5,461 1,402,357 50.948 01 Dec 2022 - 01 Dec 2022 WIDAD TAN SRI MUHAMMAD IKMAL OPAT BIN ABDULLAH [SSH] 11,100 1,407,818 51.147 02 Dec 2022 - 02 Dec 2022 WONG MADAM YONG KWEE LIAN [SSH] 100 59,427 23.775 06 Dec 2022 - 06 Dec 2022 WPRTS EMPLOYEES PROVIDENT FUND BOARD [SSH] 84 295,546 8.667 05 Dec 2022 - 05 Dec 2022 WPRTS EMPLOYEES PROVIDENT FUND BOARD [SSH] 16 295,462 8.665 01 Dec 2022 - 01 Dec 2022 WPRTS EMPLOYEES PROVIDENT FUND BOARD [SSH] 23 295,446 8.664 02 Dec 2022 - 02 Dec 2022 WPRTS KUMPULAN WANG PERSARAAN (DIPERBADANKAN) [SSH] -165 235,824 6.916 24 Nov 2022 - 05 Dec 2022 YBS DATO PAHAMIN AB RAJAB [DIR/CEO] -3,505						
07 Dec 2022 - 07 Dec 2022 WIDAD WIDAD BUSINESS GROUP SDN. BHD. [SSH] -4,000 1,235,392 44.883 06 Dec 2022 - 07 Dec 2022 WIDAD TAN SRI MUHAMMAD IKMAL OPAT BIN ABDULLAH [SSH] -5,461 1,402,357 50.948 01 Dec 2022 - 01 Dec 2022 WIDAD TAN SRI MUHAMMAD IKMAL OPAT BIN ABDULLAH [SSH] 11,100 1,407,818 51.147 02 Dec 2022 - 02 Dec 2022 WONG MADAM YONG KWEE LIAN [SSH] 100 59,427 23.775 06 Dec 2022 - 05 Dec 2022 WPRTS EMPLOYEES PROVIDENT FUND BOARD [SSH] 84 295,546 8.667 05 Dec 2022 - 05 Dec 2022 WPRTS EMPLOYEES PROVIDENT FUND BOARD [SSH] 16 295,462 8.665 01 Dec 2022 - 01 Dec 2022 WPRTS EMPLOYEES PROVIDENT FUND BOARD [SSH] 23 295,446 8.664 02 Dec 2022 - 02 Dec 2022 WPRTS KUMPULAN WANG PERSARAAN (DIPERBADANKAN) [SSH] -165 235,824 6.916 24 Nov 2022 - 05 Dec 2022 YBS DATO PAHAMIN AB RAJAB [DIR/CEO] -3,505 995 0.395 06 Dec 2022 - 06 Dec 2022 YINSON EMPLOYEES PROVIDENT FUND BOARD [SSH] 2,00						
06 Dec 2022 - 07 Dec 2022 WIDAD TAN SRI MUHAMMAD IKMAL OPAT BIN ABDULLAH [SSH] -5,461 1,402,357 50.948 01 Dec 2022 - 01 Dec 2022 WIDAD TAN SRI MUHAMMAD IKMAL OPAT BIN ABDULLAH [SSH] 11,100 1,407,818 51.147 02 Dec 2022 - 02 Dec 2022 WONG MADAM YONG KWEE LIAN [SSH] 100 59,427 23.775 06 Dec 2022 - 06 Dec 2022 WPRTS EMPLOYEES PROVIDENT FUND BOARD [SSH] 84 295,546 8.667 05 Dec 2022 - 05 Dec 2022 WPRTS EMPLOYEES PROVIDENT FUND BOARD [SSH] 16 295,462 8.665 01 Dec 2022 - 01 Dec 2022 WPRTS EMPLOYEES PROVIDENT FUND BOARD [SSH] 23 295,446 8.665 02 Dec 2022 - 02 Dec 2022 WPRTS KUMPULAN WANG PERSARAAN (DIPERBADANKAN) [SSH] -165 235,824 6.916 24 Nov 2022 - 05 Dec 2022 YINSON EMPLOYEES PROVIDENT FUND BOARD [SSH] 2,000 497,792 17.191 05 Dec 2022 - 05 Dec 2022 YINSON EMPLOYEES PROVIDENT FUND BOARD [SSH] 65 495,792 17.113 02 Dec 2022 - 06 Dec 2022 YINSON EMPLOYEES PROVIDENT FUND BOARD [SSH] <						
01 Dec 2022 - 01 Dec 2022 WIDAD TAN SRI MUHAMMAD IKMAL OPAT BIN ABDULLAH [SSH] 11,100 1,407,818 51.147 02 Dec 2022 - 02 Dec 2022 WONG MADAM YONG KWEE LIAN [SSH] 100 59,427 23.775 06 Dec 2022 - 06 Dec 2022 WPRTS EMPLOYEES PROVIDENT FUND BOARD [SSH] 84 295,546 8.667 05 Dec 2022 - 05 Dec 2022 WPRTS EMPLOYEES PROVIDENT FUND BOARD [SSH] 16 295,462 8.665 01 Dec 2022 - 01 Dec 2022 WPRTS EMPLOYEES PROVIDENT FUND BOARD [SSH] 23 295,446 8.664 02 Dec 2022 - 02 Dec 2022 WPRTS KUMPULAN WANG PERSARAAN (DIPERBADANKAN) [SSH] -165 235,824 6.916 24 Nov 2022 - 05 Dec 2022 YISS DATO PAHAMIN AB RAJAB [DIR/CEO] -3,505 995 0.395 06 Dec 2022 - 06 Dec 2022 YINSON EMPLOYEES PROVIDENT FUND BOARD [SSH] 2,000 497,792 17.119 05 Dec 2022 - 05 Dec 2022 YINSON EMPLOYEES PROVIDENT FUND BOARD [SSH] 65 495,792 17.113 02 Dec 2022 - 06 Dec 2022 YOCB CHEW HON KEONG [DIR/CEO] 250 84,250				· ·		
02 Dec 2022 - 02 Dec 2022 WONG MADAM YONG KWEE LIAN [SSH] 100 59,427 23.775 06 Dec 2022 - 06 Dec 2022 WPRTS EMPLOYEES PROVIDENT FUND BOARD [SSH] 84 295,546 8.667 05 Dec 2022 - 05 Dec 2022 WPRTS EMPLOYEES PROVIDENT FUND BOARD [SSH] 16 295,462 8.665 01 Dec 2022 - 01 Dec 2022 WPRTS EMPLOYEES PROVIDENT FUND BOARD [SSH] 23 295,446 8.664 02 Dec 2022 - 02 Dec 2022 WPRTS KUMPULAN WANG PERSARAAN (DIPERBADANKAN) [SSH] -165 235,824 6.916 24 Nov 2022 - 05 Dec 2022 YBS DATO PAHAMIN AB RAJAB [DIR/CEO] -3,505 995 0.395 06 Dec 2022 - 06 Dec 2022 YINSON EMPLOYEES PROVIDENT FUND BOARD [SSH] 2,000 497,792 17.191 05 Dec 2022 - 05 Dec 2022 YINSON EMPLOYEES PROVIDENT FUND BOARD [SSH] 65 495,792 17.113 02 Dec 2022 - 06 Dec 2022 YINSON EMPLOYEES PROVIDENT FUND BOARD [SSH] 1,000 495,727 17.109 06 Dec 2022 - 06 Dec 2022 YOCB CHEW HON KEONG [DIR/CEO] 250 84,250 53						
06 Dec 2022 - 06 Dec 2022 WPRTS EMPLOYEES PROVIDENT FUND BOARD [SSH] 84 295,546 8.667 05 Dec 2022 - 05 Dec 2022 WPRTS EMPLOYEES PROVIDENT FUND BOARD [SSH] 16 295,462 8.665 01 Dec 2022 - 01 Dec 2022 WPRTS EMPLOYEES PROVIDENT FUND BOARD [SSH] 23 295,446 8.664 02 Dec 2022 - 02 Dec 2022 WPRTS KUMPULAN WANG PERSARAAN (DIPERBADANKAN) [SSH] -165 235,824 6.916 24 Nov 2022 - 05 Dec 2022 YBS DATO PAHAMIN AB RAJAB [DIR/CEO] -3,505 995 0.395 06 Dec 2022 - 06 Dec 2022 YINSON EMPLOYEES PROVIDENT FUND BOARD [SSH] 2,000 497,792 17.191 05 Dec 2022 - 05 Dec 2022 YINSON EMPLOYEES PROVIDENT FUND BOARD [SSH] 65 495,792 17.113 02 Dec 2022 - 02 Dec 2022 YINSON EMPLOYEES PROVIDENT FUND BOARD [SSH] 1,000 495,727 17.109 06 Dec 2022 - 06 Dec 2022 YOCB CHEW HON KEONG [DIR/CEO] 250 84,250 53.104 06 Dec 2022 - 06 Dec 2022 YOCB MR CHEW HON KEONG [SSH] 250 250 53.104 </td <td></td> <td></td> <td></td> <td>· ·</td> <td></td> <td></td>				· ·		
05 Dec 2022 - 05 Dec 2022 WPRTS EMPLOYEES PROVIDENT FUND BOARD [SSH] 16 295,462 8.665 01 Dec 2022 - 01 Dec 2022 WPRTS EMPLOYEES PROVIDENT FUND BOARD [SSH] 23 295,446 8.664 02 Dec 2022 - 02 Dec 2022 WPRTS KUMPULAN WANG PERSARAAN (DIPERBADANKAN) [SSH] -165 235,824 6.916 24 Nov 2022 - 05 Dec 2022 YBS DATO PAHAMIN AB RAJAB [DIR/CEO] -3,505 995 0.395 06 Dec 2022 - 06 Dec 2022 YINSON EMPLOYEES PROVIDENT FUND BOARD [SSH] 2,000 497,792 17.119 05 Dec 2022 - 05 Dec 2022 YINSON EMPLOYEES PROVIDENT FUND BOARD [SSH] 65 495,792 17.113 02 Dec 2022 - 02 Dec 2022 YINSON EMPLOYEES PROVIDENT FUND BOARD [SSH] 1,000 495,727 17.109 06 Dec 2022 - 06 Dec 2022 YINSON EMPLOYEES PROVIDENT FUND BOARD [SSH] 1,000 495,727 17.109 06 Dec 2022 - 06 Dec 2022 YOCB CHEW HON KEONG [DIR/CEO] 250 84,250 53.104 06 Dec 2022 - 06 Dec 2022 YOCB MR CHEW HON KEONG [SSH] 250 250 53.						
01 Dec 2022 - 01 Dec 2022 WPRTS EMPLOYEES PROVIDENT FUND BOARD [SSH] 23 295,446 8.664 02 Dec 2022 - 02 Dec 2022 WPRTS KUMPULAN WANG PERSARAAN (DIPERBADANKAN) [SSH] -165 235,824 6.916 24 Nov 2022 - 05 Dec 2022 YBS DATO PAHAMIN AB RAJAB [DIR/CEO] -3,505 995 0.395 06 Dec 2022 - 06 Dec 2022 YINSON EMPLOYEES PROVIDENT FUND BOARD [SSH] 2,000 497,792 17.191 05 Dec 2022 - 05 Dec 2022 YINSON EMPLOYEES PROVIDENT FUND BOARD [SSH] 65 495,792 17.113 02 Dec 2022 - 02 Dec 2022 YINSON EMPLOYEES PROVIDENT FUND BOARD [SSH] 1,000 495,727 17.109 06 Dec 2022 - 06 Dec 2022 YOCB CHEW HON KEONG [DIR/CEO] 250 84,250 53.104 06 Dec 2022 - 06 Dec 2022 YOCB MR CHEW HON KEONG [SSH] 250 250 53.104 06 Dec 2022 - 06 Dec 2022 YOCB MR CHEW HON FOONG [SSH] 250 250 53.104 06 Dec 2022 - 06 Dec 2022 YOCB MR CHEW HON FOONG [SSH] 250 250 53.104 <						
02 Dec 2022 - 02 Dec 2022 WPRTS KUMPULAN WANG PERSARAAN (DIPERBADANKAN) [SSH] -165 235,824 6,916 24 Nov 2022 - 05 Dec 2022 YBS DATO PAHAMIN AB RAJAB [DIR/CEO] -3,505 995 0,395 06 Dec 2022 - 06 Dec 2022 YINSON EMPLOYEES PROVIDENT FUND BOARD [SSH] 2,000 497,792 17,191 05 Dec 2022 - 05 Dec 2022 YINSON EMPLOYEES PROVIDENT FUND BOARD [SSH] 65 495,792 17,113 02 Dec 2022 - 02 Dec 2022 YINSON EMPLOYEES PROVIDENT FUND BOARD [SSH] 1,000 495,727 17,109 06 Dec 2022 - 06 Dec 2022 YOCB CHEW HON KEONG [DIR/CEO] 250 84,250 53,104 06 Dec 2022 - 06 Dec 2022 YOCB MR CHEW HON KEONG [SSH] 250 250 53,104 06 Dec 2022 - 06 Dec 2022 YOCB MR CHEW HON FOONG [SSH] 250 250 53,104 06 Dec 2022 - 06 Dec 2022 YOCB MR CHEW HON YOONG [SSH] 250 250 53,104 06 Dec 2022 - 06 Dec 2022 YOCB MR CHEW HON YOONG [SSH] 250 250 53,104						
24 Nov 2022 - 05 Dec 2022 YBS DATO PAHAMIN AB RAJAB [DIR/CEO] -3,505 995 0.395 06 Dec 2022 - 06 Dec 2022 YINSON EMPLOYEES PROVIDENT FUND BOARD [SSH] 2,000 497,792 17.191 05 Dec 2022 - 05 Dec 2022 YINSON EMPLOYEES PROVIDENT FUND BOARD [SSH] 65 495,792 17.113 02 Dec 2022 - 02 Dec 2022 YINSON EMPLOYEES PROVIDENT FUND BOARD [SSH] 1,000 495,727 17.109 06 Dec 2022 - 06 Dec 2022 YOCB CHEW HON KEONG [DIR/CEO] 250 84,250 53.104 06 Dec 2022 - 06 Dec 2022 YOCB MR CHEW HON KEONG [SSH] 250 250 53.104 06 Dec 2022 - 06 Dec 2022 YOCB MR CHEW HON KEONG [SSH] 250 250 53.104 06 Dec 2022 - 06 Dec 2022 YOCB MR CHEW HON FOONG [SSH] 250 250 53.104 06 Dec 2022 - 06 Dec 2022 YOCB MR CHEW HON YOONG [SSH] 250 250 53.104						
06 Dec 2022 - 06 Dec 2022 YINSON EMPLOYEES PROVIDENT FUND BOARD [SSH] 2,000 497,792 17.191 05 Dec 2022 - 05 Dec 2022 YINSON EMPLOYEES PROVIDENT FUND BOARD [SSH] 65 495,792 17.113 02 Dec 2022 - 02 Dec 2022 YINSON EMPLOYEES PROVIDENT FUND BOARD [SSH] 1,000 495,727 17.109 06 Dec 2022 - 06 Dec 2022 YOCB CHEW HON KEONG [DIR/CEO] 250 84,250 53.104 06 Dec 2022 - 06 Dec 2022 YOCB MR CHEW HON FOONG [DIR/CEO] 250 84,250 53.104 06 Dec 2022 - 06 Dec 2022 YOCB MR CHEW HON KEONG [SSH] 250 250 53.104 06 Dec 2022 - 06 Dec 2022 YOCB MR CHEW HON FOONG [SSH] 250 250 53.104 06 Dec 2022 - 06 Dec 2022 YOCB MR CHEW HON YOONG [SSH] 250 250 53.104 06 Dec 2022 - 06 Dec 2022 YOCB MR CHEW HON YOONG [SSH] 230 230 53.091						
05 Dec 2022 - 05 Dec 2022 YINSON EMPLOYEES PROVIDENT FUND BOARD [SSH] 65 495,792 17.113 02 Dec 2022 - 02 Dec 2022 YINSON EMPLOYEES PROVIDENT FUND BOARD [SSH] 1,000 495,727 17.109 06 Dec 2022 - 06 Dec 2022 YOCB CHEW HON KEONG [DIR/CEO] 250 84,250 53.104 06 Dec 2022 - 06 Dec 2022 YOCB MR CHEW HON FOONG [DIR/CEO] 250 84,250 53.104 06 Dec 2022 - 06 Dec 2022 YOCB MR CHEW HON KEONG [SSH] 250 250 53.104 06 Dec 2022 - 06 Dec 2022 YOCB MR CHEW HON FOONG [SSH] 250 250 53.104 06 Dec 2022 - 06 Dec 2022 YOCB MR CHEW HON FOONG [SSH] 250 250 53.104 06 Dec 2022 - 06 Dec 2022 YOCB MR CHEW HON YOONG [SSH] 230 230 53.091				· ·		
02 Dec 2022 - 02 Dec 2022 YINSON EMPLOYEES PROVIDENT FUND BOARD [SSH] 1,000 495,727 17.109 06 Dec 2022 - 06 Dec 2022 YOCB CHEW HON KEONG [DIR/CEO] 250 84,250 53.104 06 Dec 2022 - 06 Dec 2022 YOCB MR CHEW HON FOONG [DIR/CEO] 250 84,250 53.104 06 Dec 2022 - 06 Dec 2022 YOCB MR CHEW HON KEONG [SSH] 250 250 53.104 06 Dec 2022 - 06 Dec 2022 YOCB MR CHEW HON FOONG [SSH] 250 250 53.104 06 Dec 2022 - 06 Dec 2022 YOCB MR CHEW HON YOONG [SSH] 230 230 53.091						
06 Dec 2022 - 06 Dec 2022 YOCB CHEW HON KEONG [DIR/CEO] 250 84,250 53.104 06 Dec 2022 - 06 Dec 2022 YOCB MR CHEW HON FOONG [DIR/CEO] 250 84,250 53.104 06 Dec 2022 - 06 Dec 2022 YOCB MR CHEW HON KEONG [SSH] 250 250 53.104 06 Dec 2022 - 06 Dec 2022 YOCB MR CHEW HON FOONG [SSH] 250 250 53.104 06 Dec 2022 - 06 Dec 2022 YOCB MR CHEW HON YOONG [SSH] 230 230 53.091						
06 Dec 2022 - 06 Dec 2022 YOCB MR CHEW HON FOONG [DIR/CEO] 250 84,250 53.104 06 Dec 2022 - 06 Dec 2022 YOCB MR CHEW HON KEONG [SSH] 250 250 53.104 06 Dec 2022 - 06 Dec 2022 YOCB MR CHEW HON FOONG [SSH] 250 250 53.104 06 Dec 2022 - 06 Dec 2022 YOCB MR CHEW HON YOONG [SSH] 230 230 53.091						
06 Dec 2022 - 06 Dec 2022 YOCB MR CHEW HON KEONG [SSH] 250 250 53.104 06 Dec 2022 - 06 Dec 2022 YOCB MR CHEW HON FOONG [SSH] 250 250 53.104 06 Dec 2022 - 06 Dec 2022 YOCB MR CHEW HON YOONG [SSH] 230 230 53.091			<u> </u>			
06 Dec 2022 - 06 Dec 2022 YOCB MR CHEW HON FOONG [SSH] 250 250 53.104 06 Dec 2022 - 06 Dec 2022 YOCB MR CHEW HON YOONG [SSH] 230 230 53.091						
06 Dec 2022 - 06 Dec 2022 YOCB MR CHEW HON YOONG [SSH] 230 230 53.091		YOCB	MR CHEW HON KEONG [SSH]	250	250	53.104
	06 Dec 2022 - 06 Dec 2022	YOCB		250	250	53.104
30 Nov 2022 - 01 Dec 2022 YOCB MR YEOH CHONG KENG [DIR/CEO] 21 175 0.11	06 Dec 2022 - 06 Dec 2022	YOCB	MR CHEW HON YOONG [SSH]	230	230	53.091
	30 Nov 2022 - 01 Dec 2022	YOCB	MR YEOH CHONG KENG [DIR/CEO]	21	175	0.11



AFFIN BANK BERHAD (AFFIN)

- DISPOSAL OF 21.00% (I)**EQUITY INTEREST** IN AXA AFFIN LIFE **INSURANCE BERHAD;**
- (II) DISPOSAL OF **APPROXIMATELY 2.95% EQUITY INTEREST IN AXA AFFIN GENERAL INSURANCE BERHAD; AND**
- (III) PROPOSED ACQUISITION BY AAGI OF CERTAIN **ASSETS AND LIABILITIES** OF MPI GENERALI **INSURANS BERHAD VIA** A BUSINESS TRANSFER TO AAGI



(COLLECTIVELY REFERRED TO AS THE "PROPOSALS")

Following the completion of the AALI disposal and AAGI disposal, on behalf of the Board of Directors of Affin Bank Berhad (AFFIN), Affin Hwang Investment Bank Berhad wishes to announce that Affin had on 9 December 2022 entered into a business transfer agreement (BTA) with Generali Asia N.V., MPI Generali Insurans Berhad (MPIG) and Axa Affin General Insurance Berhad (AGGI) for the Proposed Merger. The Proposed Merger will result in a dilution of Affin's shareholding in AAGI from 47.00% to 30.00% in the enlarged AAGI.

The Proposed Merger is undertaken as part of the Proposals. Please refer to the announcement dated 18 May 2022 for further details of the Proposed Merger.



EXECUTION OF JOINT VENTURE AGREEMENTS OF CAPITAL A'S INVESTMENT OF 51% SHAREHOLDING VIA AIRASIA AVIATION **GROUP LIMITED (FORMERLY** KNOWN AS AIRASIA



AVIATION LIMITED), A WHOLLY OWNED SUBSIDIARY OF CAPITAL A, TO ESTABLISH A LOW-COST CARRIER IN CAMBODIA

The Board of Directors of Capital A Berhad (CAPITALA) wishes to announce that the Company, through its wholly-owned subsidiary, Airasia Aviation Group Limited, has on 9th December 2022 executed the following agreements with the purpose of forging a joint venture with Sivilai Asia Co., Ltd to establish a low-cost airline in the Kingdom of Cambodia based on the successful AirAsia business model:

- 1. A Share Subscription Agreement for AAAGL to invest 51% and Sivilai Asia to invest the remaining 49% of the issued and paid-up capital of a Cambodian joint venture company to be incorporated under the name AirAsia (Cambodia) Co., Ltd' or similar name approved by the relevant Governmental Authorities ("AirAsia Cambodia"); and
- 2. A Shareholders Agreement with Sivilai Asia to operate, if permitted by the relevant Governmental Authorities, low-cost passenger air transportation and ancillary services on domestic routes in Cambodia and on international routes. The agreement records rights and obligations of each party relating to the operation and management as well as their shareholding in AirAsia Cambodia.



On behalf of Kejuruteraan Asastera Berhad (KAB), Kenanga IB wishes to announce that Bursa Securities has, vide its letter dated 14 December 2022, resolved to grant KAB an extension of time until 1 March 2023

to comply with Paragraph 9.33(1)(b) of the Listing Requirements in relation to the issuance of the circular for the Proposed Acquisition by Kab Energy Holdings Sdn Bhd, a wholly-owned subsidiary of KAB, of 100% equity interest in PT Inpola Mitra Elektrindo. The approval for the extension of time is subject to the condition that Kenanga IB re-submits the revised draft circular to Bursa Securities for clearance prior to printing.



REACH ENERGY BERHAD

- (I) PROPOSED DEBT SETTLEMENT; AND
- (II) PROPOSED EXEMPTION

On behalf of the Board of Directors of Reach Energy Berhad (REB), HLIB wishes to announce that REB has been informed by SRL on 12 December 2022 that it has obtained the approval of MOE vide its letter dated 8 December 2022, for the transfer of the subsoil use rights resulting from the issuance of the Settlement Shares contemplated under the Proposed Debt Settlement.



CONSOLIDATION OF TM'S BUSINESS IN MALAYSIA TO STRENGTHEN FIXED MOBILE CONVERGENCE LEADERSHIP AND IMPROVE **OPERATIONAL EFFICIENCY**

Telekom Malaysia Berhad (TM) today announced an internal reorganisation which involves the transfer of its business in Malaysia to a single operating entity named TM Technology Services Sdn

Bhd. The internal reorganisation is anticipated to complete by 31 December 2023. The reorganisation - which includes Unifi, TM One and TM Wholesale, among others - marks the next phase of the Group's transformation to be the enabler of a digital Malaysia, and to further improve its operational efficiencies, streamline processes and simplify customer touchpoints to provide a more seamless customer experience. Incorporating its diverse businesses under TM Tech will also reinforce TM's Fixed-Mobile Convergence leadership, offering integrated fixed broadband, mobile services, data services, digital content and innovative solutions to communities, businesses and the Government.

Group CEO, Imri Mokhtar said, "As digital lifestyles, increasing competition and stakeholder expectations reshape the industry, consolidating these businesses into one operating entity will allow us to serve our diverse customer segments better and deliver their needs more quickly. Consolidating our suite of connectivity and digital offerings will also enable us to easily tap into the right combination of solutions to meet the unique needs of individual lifestyles and businesses. Furthermore, this reorganisation aligns us to industry best practices and will improve TM's competitive edge among Malaysian and international Telcos and digital players, as we continue to pursue our aspiration of becoming a leading human-centred TechCo," he added.

Under TM Tech, consumers will continue to enjoy the fastest and widest all-in-one connectivity and digital content. Enterprises and the public sector will also benefit from TM's digital and smart solutions, including cloud and data centres, cybersecurity and smart industry offerings. The operating entity will also continue to champion TM's nation-building efforts in expanding and modernising the country's fibre network, data centres and submarine cable systems. TM Tech will be led by TM's existing senior management team and will bring together its diverse talents under a single company, encouraging greater agility and crossfunctional collaboration to improve service quality.

Imri explained, "Our Warga TM will remain the execution engine for TM and the country's digital transformation. While our workforce will be realigned to this single operating entity, employee functions, entitlements and benefits will remain unchanged." Similarly, all of TM's partnerships, vendor and service agreements will remain in effect.

Telekom Malaysia Berhad will now serve as an investment holding company for this operating entity, with all other subsidiaries within the Group to remain status quo. "Beyond TM's own growth, this reorganisation strengthens our role in advancing the country's digital transformation and to serve our customers in a more cohesive manner. While it marks a new milestone in our continuous transformation, we remain anchored to our purpose of enabling digital inclusion, opportunities and progress for all," Imri concluded.

On behalf of Telekom Malaysia Berhad (TM), CIMB Investment Bank Berhad wishes to clarify that the Proposed Internal Reorganisation is not subject to the approval of the shareholders of TM.



PROPOSED ACQUISITION BY MTRUSTEE BERHAD, ON BEHALF OF CAPITALAND MALAYSIA TRUST (CLMT), OF TWO (2) CONTIGUOUS PARCELS OF FREEHOLD LAND AND INDUSTRIAL



PROPERTIES ERECTED THEREON LOCATED WITHIN KAWASAN PERUSAHAAN VALDOR, SUNGAI JAWI, PULAU PINANG, MALAYSIA FROM INGENIEUR EPCM SDN. BHD.



The Board of Capitaland Malaysia Trust wishes to announce that the parties agreed for the balance of the Purchase Price to be released to the Vendor within 14 days from the date of presentation of the memorandum of transfer and for completion of the Proposed Acquisition to occur upon the release of the balance of the Purchase Price to the Vendor. The balance of the Purchase Price has been released to the Vendor today and the Proposed Acquisition has been completed.

Upcoming PO								
NAME OF COMPANY	OFFER	PERIOD	ISSUE PRICE	LISTING	DATE OF			
	OPENING	CLOSING	(Per Ordinary Share)	SOUGHT	LISTING			
NATIONGATE HOLDINGS BERHAD	12 Dec 2022	30 Dec 2022	RM0.38	ACE MARKET	12 Jan 2023			
DS SIGMA HOLDINGS BERHAD	13 Dec 2022	21 Dec 2022	RM0.55	ACE MARKET	06 Jan 2023			
L&P GLOBAL BERHAD	13 Dec 2022	19 Dec 2022	RM0.30	ACE MARKET	03 Jan 2023			

Disclaimer: The information in the Investor Relations page is extracted from individual companies' announcements in www.bursamalaysia.com. The information on this page is provided as a service to readers. We assume no liability for damages resulting from or arising out of the use of such information. Whilst every effort is made to ensure accuracy, the information presented has been simplified for your reading pleasure. Readers are advised to read the original and complete filings on the Bursa Malaysia website at https://www.bursamalaysia.com/market_information/announcements/company_announcement



ShareInvestor is a technology based company with a focus on Internet media and we have operations in Malaysia, Singapore and Thailand.

We are the market leader in providing a combination of market data, analysis and news on various platforms to traders and investors.

Our websites include <u>www.shareinvestor.com</u> and <u>www.bursastation.com</u>. More information about our products and services can be found at www.shareinvestorholdings.com

We're looking for Drupal Developers who will be in charge of front-end development and backend/module development. This role requires expertise in PHP, HTML, CSS, JS, and an eye for design aesthetics. The candidates should be familiar and have a passion working with content management systems.

Interested candidates are encouraged to apply with full resume, present and expected salary and a recent photograph. Please send these to hr.my@shareinvestor.com for processing. ShareInvestor regrets that only shortlisted candidates shall be notified.

Drupal Developers (2 vacancies)

Job Responsibilities:

- Active participation in all UI / UX decisions
- Contribute actively to the continuous development and maintenance of development projects
- Enhance Drupal development quality
- Provide solutions to issues and suggestions for improvements.
- Designing and implementing new features to the system
- Ensuring optimal performance

Required Skills:

- At least 3 years of Drupal Theming and Front-End Development experience
- Proficient in PHP, HTML5/XHTML, CSS, Javascript, jQuery, AJAX, XML, Json
- Good Diploma/Degree in Computer Science/Computer Engineering.
- Experience working with Drupal's main modules, such as CTools, Views, Rules, Webform, and so on
- Ability to create custom Drupal modules
- Strong troubleshooting skills to fix bugs

Benefits:

- Career & growth opportunities
- Interesting projects
- Medical Insurance
- Incentives

Ruby on Rails Developer (1 vacancy)

Job Responsibilities:

- Develop quality web-based software modules on schedule with a focus on Ruby and Ruby on Rails applications.
- Explore and utilize the latest web-based technologies.
- Document design specifications, logic concepts and module description.
- Maintain and enhance existing web-based applications.

Required Skills:

- Experience in web-based programming/scripting is essential. Candidate must be able to explain clearly technical aspects of his/her past experiences and projects.
- Passion for programming and desire to learn new languages like Go.
- Good Diploma/Degree in Computer Science/Computer Engineering.
- · Able to work well in a team and be able to follow documentation and coding standards.
- Knowledge in any of the following would be an added advantage
 - Ruby and Ruby on Rails Framework
 - Javascript and jQuery library
 - Go
 - Perl

Application Developer (C++/STL) (1 vacancy)

Job Responsibilities

- Deliver quality software modules on schedule.
- Document design specifications, conceptions, module description.
- Maintain and enhance existing applications.

Required Skills:

- Passion for programming and desire to learn.
- Good Diploma/Degree in Computer Science/Computer Engineering.
- Skills in C++ is essential.
- Experience with Visual Studio, networking stack and Golang would be an advantage.
- Proactive, resourceful and self-motivated with strong analytical skills.
- Good interpersonal, written and communication skills.
- Able to work with little supervision.



Job Responsibilities

- Conceptualise and create visual artwork for inhouse publications, promotional posters, web banners, social media posts, infographics, and other marketing collaterals
- Understand creative directions and objectives
- Experienced in desktop publishing
- Meticulous with housekeeping and good organisational skills to manage design assets

Required Skills

- Diploma / Degree in Advertising/Visual Communications, Graphic Design or equivalent
- Minimum 2 years of Designer experience
- Highly proficient with Adobe CC apps (Adobe InDesign, Illustrator, Photoshop, etc) and Microsoft Office software
- Proven experience in graphic design with a strong portfolio
- Video production and web design experience will be an advantage



Job Responsibilities

- Assist MarCom Manager in all marketing undertakings
- Coordinating with all relevant parties to ensure timely delivery of projects
- Manage social media assets and digital marketing campaigns
- Execution of online & on-ground events

Required Skills

- Graduate with Degree/Diploma in any Marketing disciplines.
- Minimum 1 year experience
- Excellent command of English and BM, both written and spoken.
- Familiar with digital platforms. (Google, Facebook, YouTube, LinkedIn, Instagram, WhatsApp and Telegram).

Interested candidates are encouraged to apply with full resume, present and expected salary and a recent photograph. Please send these to hr.my@shareinvestor.com for processing. ShareInvestor regrets that only shortlisted candidates shall be notified.