A Weekly e-Publication by SHAREINVESTOR.com



- O3 LEADERBOARD
- 05 SHARIAH HOT STOCKS
- **06** COMPANY SPOTLIGHT
- O8 SHARIAH MOMENTUM UP STOCKS
- 10 NON SHARIAH HOT STOCKS
- 12 UP TRENDING STOCKS

- 14 VALUE STOCKS
- 15 GROWTH STOCKS
- 16 DIVIDEND STOCKS
- 17 BROKERS' CALL
- 18 LONG COMPANIES
- 24 MARKET SENTIMENTS

- 31 REGIONAL MARKETS
- 32 FROM THE OBSERVER
- 35 INSIDER ACTIVITY
- 39 INVESTOR RELATIONS
- 42 CAREERS AT SHAREINVESTOR



Invest with Knowledge

CORPORATE

Managing Director (Malaysia) & Publisher **Edward Stanislaus**

edward@shareinvestor.com

SALES & MARKETING

Director

Elizabeth Tan

elizabeth.tan@shareinvestor.com

Online IR, Ads & Sponsorship Sales Manager

Letticia Wong

letticia.wong@shareinvestor.com

Sharon Lee

sharon.lee@shareinvestor.com

MARKET DATA ANALYTICS

(marketdata.my@shareinvestor.com)

Account Manager

Heidee Ahmad

heidee.ahmad@shareinvestor.com

Coordinator

Watie Nordin

watie.nordin@shareinvestor.com

MARKET DATA ANALYTICS & EDITORIAL

Market Data & Media Coordinator Silas Emmanuel Joseph

Market Data Analyst

Nickson Aw

Balqis Binti Mohd Azman

MARKETING COMMUNICATIONS

Marcomm Manager

Danny Ng

danny.ng@shareinvestor.com

Marcomm Executive

Farah Azwani

farah.azwani@shareinvestor.com

CREATIVE & DESIGN

Manager Andric See Asst. Manager Ivy Yap Web Developer Nurul Atigah Aiman Jasmin

Izwan Rusli

IT APPS

Amir Yusoff **Project Manager** Sr. Software Engineer Mohd. Qasem Software Engineer | Lian Kok Keong

FINANCE, ADMIN & HR

Shireen Goh Manager Sn. Accounts Executive | Jessie Ho Accounts Assistant | Ng Jin Yng

SHAREINVESTOR HOLDINGS

Chairman Patrick Daniel Christopher Lee **Group CEO Group COO** Lim Dau Hee **Group CFO Teo Siew May**



GIVE A MAN A FISH AND YOU FEED HIM FOR A DAY; TEACH A MAN TO FISH AND YOU FEED HIM FOR A LIFETIME



ShareInvestor Malaysia Sdn. Bhd. (200001023956) (526564-M)

Unit No. DF2-07-03A. Level 7,

Persoft Tower, 6B Persiaran Tropicana, 47410 Petaling Jaya, Selangor Darul Ehsan.

Hotline : 603 7803 1791 Mobile : 011 6343 8939

Website: www.ShareInvestor.com.my

www.ShareInvestorHoldings.com www.Facebook.com/ShareInvestorMalaysia

ADVERTISEMENT ENQUIRY

XTRA

A true icon lasts. A true icon evolves.

Since 2002, Okamura Contessa has set the standard for seating in office spaces around the world.

Contessa unites the flowing, organic lines and charm of the original with new engineering and functionality. With more color options for the mesh, fabric, and frame. All to meet the demands of the modern work style.

Contessa is the evolution of an icon — for the workplace of today, and of tomorrow.





















www.shareinvestor.com - market data at your fingertips



ShareInvestor WebPro (www.shareinvestor.com/my) Prices > Stock Prices > Bursa > click Stocks tab

- 1. mouse over Ranking > select Top Active > all Shariah stocks are denoted with an [S] > mouse over Column Layout > select Edit Customs > select Name > select Volume > select Last Done Price > Mouse Over Column Layout > select Custom
- 2. mouse over Ranking > select Top Turnover > all Shariah stocks are denoted with an [S] > mouse over Column Layout > select Edit Customs > select Name > select Last Done Price > select Value > Mouse Over Column Layout > select Custom
- 3. mouse over Ranking > select Top Gainers (Over 5 Trading Days) > mouse over Column Layout > select Edit Customs > select Name > select Last Done Price > select 5 Days Change > select 5 Days % Change > Mouse Over Column Layout > select Custom
- 4. mouse over Ranking > select Top Losers (Over 5 Trading
- 5. mouse over Ranking > select Top % Gainers (Over 5 Trading Days)
- 6. mouse over Ranking > select Top % Losers (Over 5 Trading

Shariah Top Actives (as at Yesterday)

Name	Price (RM)	Volume
MMAG [S]	0.025	1,820,673
TOPGLOV [S]	0.675	1,140,056
MYEG [S]	0.905	626,272
TWL [S]	0.040	507,454
CITAGLB [S]	0.275	448,898
INGENIEU [S]	0.105	440,251
HEXIND [S]	0.500	422,033
VELESTO [S]	0.120	410,429
HIBISCS [S]	0.980	336,856
DNEX [S]	0.795	267,028

Shariah Top Turnover (as at Yesterday

Charlan rep rameter (as at resteracy)					
Name	Price (RM)	Value (RM)			
TOPGLOV [S]	0.675	75,651,552			
MYEG [S]	0.905	56,206,263			
GAMUDA [S]	3.980	55,369,820			
PCHEM [S]	8.640	46,866,035			
HARTA [S]	1.800	36,469,780			
PMETAL [S]	4.400	36,203,838			
TM [S]	5.450	35,219,581			
HIBISCS [S]	0.980	33,067,108			
TIMECOM [S]	4.610	21,639,160			
DNEX [S]	0.795	21,034,160			

Top Gainers (over 5 Trading days as at Yesterday)

Name	Price (RM)	Change (RM)
IMASPRO	5.680	+0.710
HEXTECH	4.870	+0.640
HLBANK	20.800	+0.520
CHINTEK	8.540	+0.430
BKAWAN	20.400	+0.400
PMETAL	4.400	+0.400
PMBTECH	4.130	+0.330
F&N	21.800	+0.300
SOP	2.480	+0.280
PCHEM	8.640	+0.250

Top % Gainers (over 5 Trading days as at Yesterday

Name	Price (RM)	Change (%)
SRIDGE	0.140	+64.71
AT	0.015	+50.00
FSBM	0.300	+39.53
DOLPHIN	0.020	+33.33
EDUSPEC	0.020	+33.33
JOE	0.020	+33.33
PASUKGB	0.020	+33.33
SMI	0.290	+28.89
RL	0.440	+27.54
KANGER	0.050	+25.00

Top Losers (over 5 Trading days as at Yesterday)

Name	Price (RM)	Change (RM)
NESTLE	130.500	-1.400
HARISON	5.980	-0.330
AJI	11.220	-0.300
MPI	28.520	-0.280
UTDPLT	14.080	-0.280
CFM	1.670	-0.260
KESM	6.510	-0.240
BIPORT	5.000	-0.210
PPB	16.000	-0.200
ORIENT	6.460	-0.180

Top % Losers (over 5 Trading days as at Yesterday)

Name	Price (RM)	Change (%)
SCABLE	0.050	-52.38
AEM	0.010	-50.00
CAP	0.005	-50.00
NEXGRAM	0.005	-50.00
HONGSENG	0.225	-37.50
DOLMITE	0.010	-33.33
MMAG	0.025	-28.57
AIM	0.070	-26.32
IMPIANA	0.015	-25.00
LKL	0.030	-25.00

Disclaimer: The information on this page is provided as a service to readers. It does not constitute financial advice and/or any investment recommendations. Past performance is not indicative of future

YOUR BOATING JOURNEY START HERE A HOUSE



Our vision is to introduce a boating lifestyle affordable to everyone through a collaborative boating community

For more info +60 11-2670 8721

jasmine.on@theboatshopasia.com

KUALA LUMPUR PENANG

f TBSAMalaysia
tbsa_malaysia

www.theboatshopasia.com





Price & Volume Distribution Charts (as at Yesterday)

Technical Analysis

DEFINITION: Shariah compliant stocks with Technical Analysis showing 5-days & 10-days Moving Average Price below Yesterday's Close over past 3 days and with Volume Spike.

CHART GUIDE: Volume Distribution Chart is a statistical interpretation of the current sentiment on each stock in graphical format. The highest bar categorized as >150k is likely to be traded by institutions or super dealers, while the lowest bar categorized as <15k usually represents retail investors. "Buy Up" refers to more buyers snatching up the lots queued at selling price. "Sell Down" refers to sellers selling their shares to the buying queue





ShareInvestor WebPro > Screener > Market Screener (FA &

TA)>select BURSA>add criteria

- > click Add Critaria
- Technical Analysis Conditions tab select (i) Moving Average Below Close (ii) Volume Spike
- Fundamental Analysis Conditions tab >select (iii) Revenue
 Prices & Other Conditions tab > select (iv) Is Shariah Compliant
- Prices & Other Conditions tab > select (iv) Is Shariah Complian
 Technical Analysis Conditions tab select (v) Moving Average
- Prices & Other Conditions tab > select (vi) Last Done Price
- Technical Analysis Conditions tab select (vii) Moving Average Below Close

B. Conditions (Criteria Filters)

- Moving Average Below Close select (MA) type (5) below close price for type (3) days
- 2. Volume Spike Volume type (1) greater than type (5) days average 3. Revenue ("000) select (more than) type (1) for the past select (1)
- 3. Revenue ("000) select (more than) type (1) for the past select (1) financial year(s)
- 4. Is Shariah Compliant select Yes
- 5. Moving Average Below Close select (MA) type (10) below close price for type (3) days
- 6. Last Done Price select (more than) type (0.3)
- 7. Moving Average Below Close select (EMA) type (5) below close price for type (3) days
- > click Save Template > Create New Template type (Shariah Hot Stocks) > click Create
- > click Save Template as > select Shariah Hot Stocks >
- > click Screen Now (may take a few minutes)
- > Sort By: Select (Vol) Select (Desc)
- > Mouse over stock name > Charts > click C² Charts or Volume Distribution

TOP GLOVE CORPORATION BERHAD (7113)

C² Chart



Analysis 🕦



MY E.G. SERVICES BERHAD (0138)

C² Chart





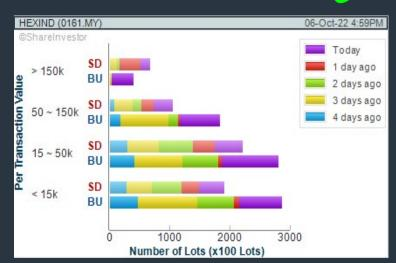


HEXTAR INDUSTRIES BERHAD (0161)

C² Chart



Analysis 🕦



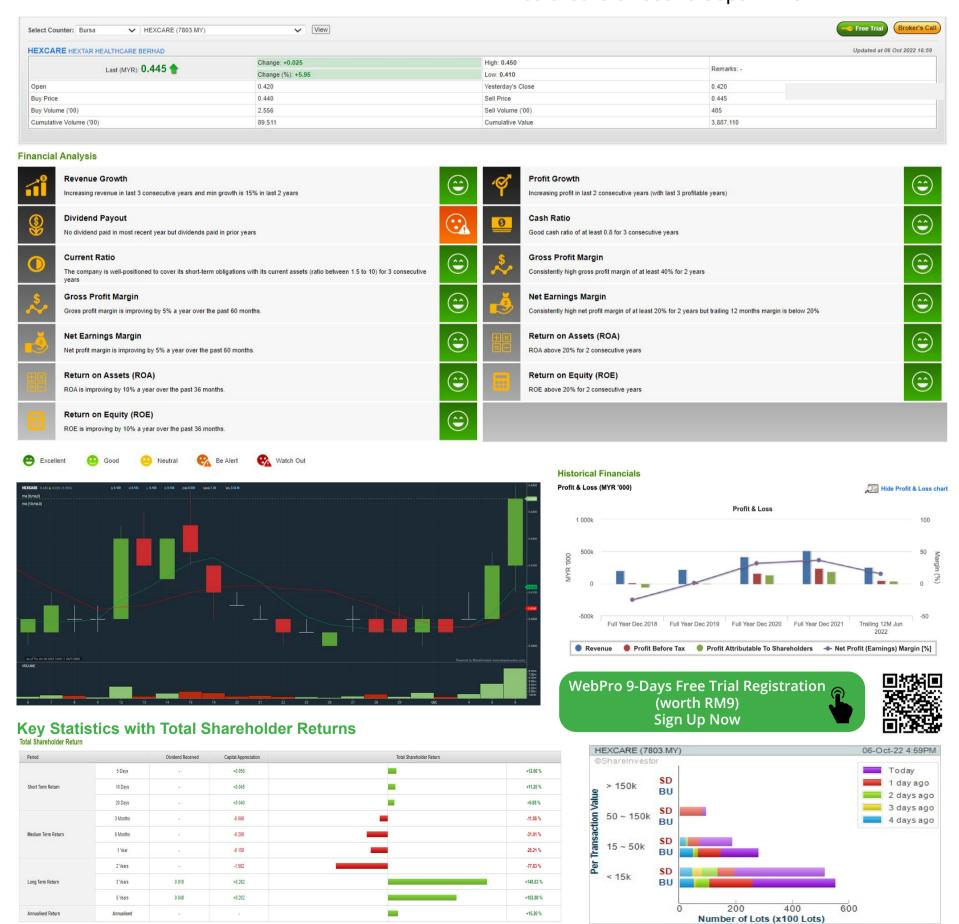
Disclaimer: The information on this page is provided as a service to readers. It does not constitute financial advice and/or any investment recommendations. Past performance is not indicative of future results. We assume no liability for damages resulting from or arising out of the use of such information. It would be best if you did your own research to make your personal investment decisions wisely or consult a licenced investment advisor.

COMPANY BACKGROUND

Hextar Healthcare Berhad (formerly known as Rubberex Corporation Berhad) is engaged in the manufacturing and sales of natural disposable and synthetic rubber gloves. The company offers safety gloves, nitrile gloves, household rubber gloves, as well as disposable vinyl and nitrile gloves for industrial and professional applications. The company has operations in in Malaysia, Europe, North and South America, and Asia. Europe contributes to the vast majority of the total revenue.



Rubberex to trade under new name of Hextar Healthcare effective Sept 29 2022.



Disclaimer: The information on this page is provided as a service to readers. It does not constitute financial advice and/or any investment recommendations. Past performance is not indicative of future results. We assume no liability for damages resulting from or arising out of the use of such information. It would be best if you did your own research to make your personal investment decisions wisely or consult a licenced investment advisor.

FRIDAY OCT 07, 2022 Invest | 7

PURNELL

ABSOLUTE SAPPHIRE

Purnell Asia

Tel.: +65.9817.3378

Email: sales.sg@purnellwatches.com

Purnell_Official

www.purnellwatches.com



Invest

Price & Volume Distribution Charts (as at Yesterday)

Technical Analysis

DEFINITION: Shariah compliant stocks with Technical Analysis showing Bullish Momentum and Price Uptrend. The share price closed at the highest price yesterday. The typical price was higher than the previous day's typical price.

CHART GUIDE: Volume Distribution Chart is a statistical interpretation of the current sentiment on each stock in graphical format. The highest bar categorized as >150k is likely to be traded by institutions or super dealers, while the lowest bar categorized as <15k usually represents retail investors. "Buy Up" refers to more buyers snatching up the lots queued at selling price. "Sell Down" refers to sellers selling their shares to the buying queue.

SHAREINVESTOR **WEBPR** step-by-step GUIDE ShareInvestor WebPro > Screener > Market Screener (FA &

TA)>select BURSA>add criteria

A. Criteria

- Fundamental Analysis Conditions tab >select (i) Revenue Technical Analysis Conditions tab select (ii) Average Volume
- Prices & Other Conditions tab > select (iii) Last Done Price
- Prices & Other Conditions tab > select (iii) Is Shariah Compliant
- Technical Analysis Conditions tab select (v) RSI Overbought · Technical Analysis Conditions tab select (vi) Moving Average
- · Technical Analysis Conditions tab select (vii) CCI Overbought
- **B. Conditions (Criteria Filters)**
- 1. Revenue ("000) select (more than) type (1) for the past select (1) financial year(s)
- 2. Average Volume type (1) days average volume greater than type
- 3. Last Done Price select (more than) type (0.3)
- 4. Is Shariah Compliant select Yes 5. RSI Overbought select RSI 1 above 99 for 1 days
- 6. Moving Average Below Close select (MA) type (10) below close
- 7. CCI Overbought select CCI (2) above (0) for (1) days
- > click Save Template > Create New Template type (Shariah Momentum Up Stocks) > click Create
- click Save Template as > select Shariah Momentum Up Stocks > click Save
- > click Screen Now (may take a few minutes)

Sort By: Select (Vol) Select (Desc) Mouse over stock name > Charts > click C2 Charts tab

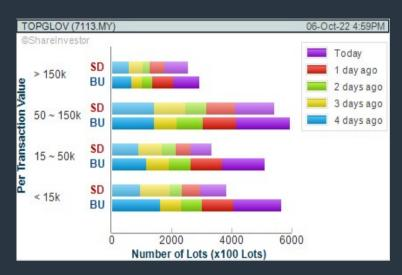
or Volume Distribution

TOP GLOVE CORPORATION BERHAD (7113)

C² Chart



Analysis



MY E.G. SERVICES BERHAD (0138)







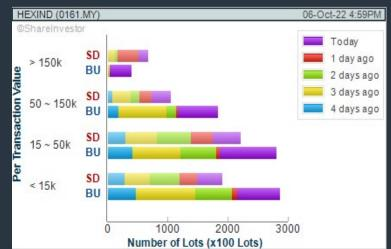


HEXTAR INDUSTRIES BERHAD (0161)

C² Chart







Disclaimer: The information on this page is provided as a service to readers. It does not constitute financial advice and/or any investment recommendations. Past performance is not indicative of future results. We assume no liability for damages resulting from or arising out of the use of such information. It would be best if you did your own research to make your personal investment decisions







3rd ANNUAL MALAYSIAN REIT FORUM 2022

M-REITs & The Road Ahead

TUESDAY, 18 OCTOBER 2022, 8:30 AM PAVILION HOTEL KUALA LUMPUR

The Malaysian REIT Managers Association (MRMA) is excited to bring back Malaysia's much awaited REIT forum in 2022, which we invite the CEOs and various industry experts to tackle interesting topics! Here's what you can expect from this exciting event!

- Overview of Malaysia's Economic Landscape in 2023
- The Impact of a Global Recession on the Southeast Asian Economies
- · ESG and what it means for REITs
- Meet the M-REITs: C-suite management of various REITs sharing insights and views on their current and future outlook
- Networking Session Meet and engage with the M-REITs' CEO

By attending this forum, participants will have better understanding of the M-REIT landscape and find out what's in store. Join us now to meet and engage with the CEOs of M-REITs and various industry experts to tackle these questions! Mark your calendar!

- 10 CPE Points for eligible participants
- Tickets are available at RM500 per seat
- Register at https://mrma.my/forum 2022

Azhar Mohd Zabidi Bursa Malaysia **Berhad**



Suhaimi Ilias Maybank **Investment Bank Berhad**



Douglas McWilliams



Centre for Economics & **Business Research (CEBR)**





STEPHEN HAGGER



ESTHER AN







PHANG OY CHENG



RAJA AMIR SHAH RAJA AZWA



SHARIZAN BIN ROSELY



SHARIFAH BINTI BAKAR ALI



FOO GEE JEN Chairman CBRE-WTW



Chief Executive Officer
IGB REIT Management Sdn Bhd
Sentral REIT Management Sdn



DEREK TEH WAN WEI



BIN MOHD ZIHIM





HERMEYNEY



YM RAJA NAZIRIN SHAH BIN RAJA MOHAMAD



PREVINDRAN SINGHE





DATO JEFFREY NG



MOHAMED IQBAL







Chief Executive Officer Axis REIT Managers Berhad



AMY WONG



ZARINA HALIM



PLATINUM SPONSORS











GOLD SPONSORS





ATRIUM













SILVER SPONSORS































SHAREINVESTOR*



SUPPORTED BY

YTL HOSPITALITY REIT



Price & Volume Distribution Charts (as at Yesterday)

Technical Analysis

DEFINITION: Stocks with Technical Analysis showing 5-days & 10-days Moving Average Price below Close over past 1 days and with Volume Spike

CHART GUIDE: Volume Distribution Chart is a statistical interpretation of the current sentiment on each stock in graphical format. The highest bar categorized as >150k is likely to be traded by institutions or super dealers, while the lowest bar categorized as <15k usually represents retail investors. "Buy Up" refers to more buyers snatching up the lots queued at selling price. "Sell Down" refers to sellers selling their shares to the buying queue.

SHAREINVESTOR **WEBPR** step-by-step **GUIDE** ShareInvestor WebPro > Screener > Market Screener (FA & TA) > select BURSA > add criteria

- > click Add Criteria
- Technical Analysis Conditions tab select (i) Moving Average Below Close (ii) Volume Spike
- · Fundamental Ánalysis Conditions tab >select (iii) Revenue Prices & Other Conditions tab > select (iv) Is Shariah Compliant
- Technical Analysis Conditions tab select (v) Moving Average Relow Close
- Prices & Other Conditions tab > select (vi) Last Done Price
- Technical Analysis Conditions tab select (vii) Moving Average

B. Conditions (Criteria Filters)

- . Moving Average Below Close select (MA) type (5) below close price for type (3) days
- 2. Volume Spike Volume type (1) greater than type (5) days average
- 3. Revenue ("000) select (more than) type (1) for the past select (1) financial year(s)
- 4. Is Shariah Compliant select NO
- 5. Moving Average Below Close select (MA) type (10) below close
- 6. Last Done Price select (more than) type (0.3)
 7. Moving Average Below Close select (EMA) type (5) below close price for type (1) days
- > click Save Template > Create New Template type (Non-Shariah Hot Stocks) > click Create
- click Save Template as > select Non-Shariah Hot Stocks > click Save
- Sort By: Select (Vol.) Select (Desc.)

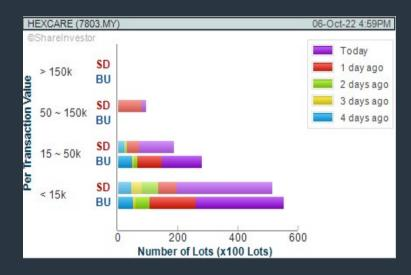
Mouse over stock name > Charts > click C2 Charts tab

HEXTAR HEALTHCARE BERHAD (7803)

C² Chart

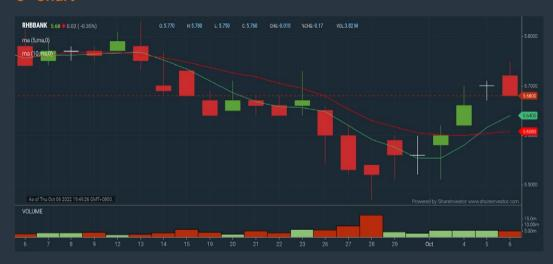


Analysis

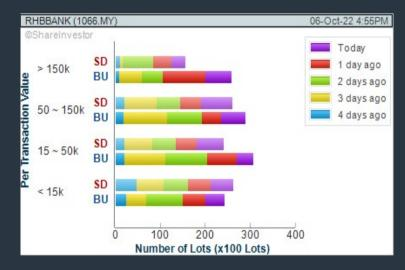


RHB BANK BERHAD (1066)

C² Chart





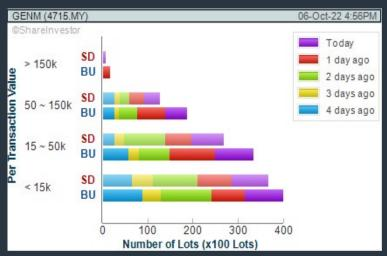


GENTING MALAYSIA BERHAD (4715)

C² Chart







Disclaimer: The information on this page is provided as a service to readers. It does not constitute financial advice and/or any investment recommendations. Past performance is not indicative of future

bulthaup takes care of the details so that you can enjoy a harmonious environment.





XTRA

XTRA FURNITURE SDN BHD
The Gardens Mall, Mid Valley City
2nd flr unit 236 + 237
E: kitchen@xtrafurniture.com, xtrafurniture.com/bulthaup
fb.com/bulthaupmalaysia





Price & Volume Distribution Charts (Over 5 trading days as at Yesterday)

Technical Analysis

DEFINITION: Stocks with Technical Analysis showing Bullish Momentum and Price Uptrend

CHART GUIDE: Volume Distribution Chart is a statistical interpretation of the current sentiment on each stock in graphical format. The highest bar categorized as >150k is likely to be traded by institutions or super dealers, while the lowest bar categorized as <15k usually represents retail investors. "Buy Up" refers to more buyers snatching up the lots queued at selling price. "Sell Down" refers to sellers selling their shares to the buying queue.

SHAREINVESTOR **WEBPR** step-by-step

ShareInvestor WebPro > Screener > Market Screener (FA & TA) > select BURSA > add criteria

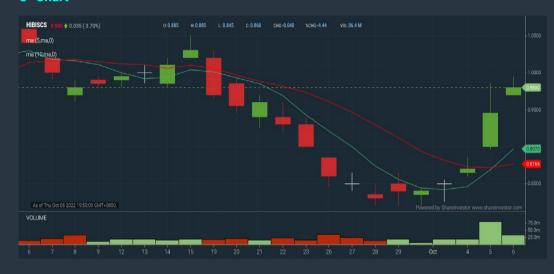
- > click Add Criteria
- Fundamental Analysis Conditions tab >select (i) Revenue
- · Technical Analysis Conditions tab select (ii) Moving Average
- Technical Analysis Conditions tab select (iii) Average Volume
- Prices & Other Conditions tab > select (iv) Last Done Price Technical Analysis Conditions tab select (v) Moving Average
- Technical Analysis Conditions tab select (v) Moving Average

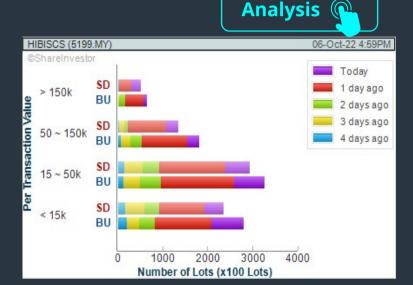
B. Conditions

- 1. Revenue select (more than) type (1) for the past select (1) financial
- 2. Moving Average Below Close select (MA) type (20) below close price for type (1) days
- 3. Average Volume type (5) days average volume type (10000) lots 4. Last Done Price - select (more than) type (0.3)
- 5. Moving Average Below Close select (MA) type (10) below close
- 6. Moving Average Bullish Crossover select (MA) type (5) crossed above select (MA) type (10)
- > click Save Template > Create New Template type (Non-Shariah Up-Trending Stocks) > click Create Click Save Template As > select Non-Shariah Up Trending
- > click Screen Now (may take a few minutes) Sort By: Select (Vol) Select (Desc)
- Mouse over stock name > Charts > click C2 Charts tab

HIBISCUS PETROLEUM BERHAD (5199)

C² Chart



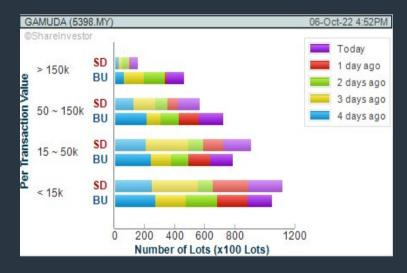


GAMUDA BERHAD (5398)

C² Chart





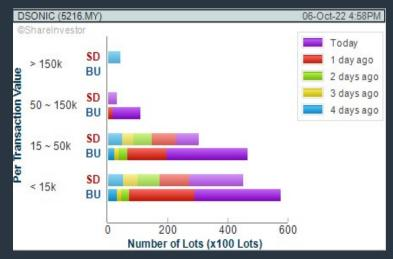


DATASONIC GROUP BERHAD (5216)

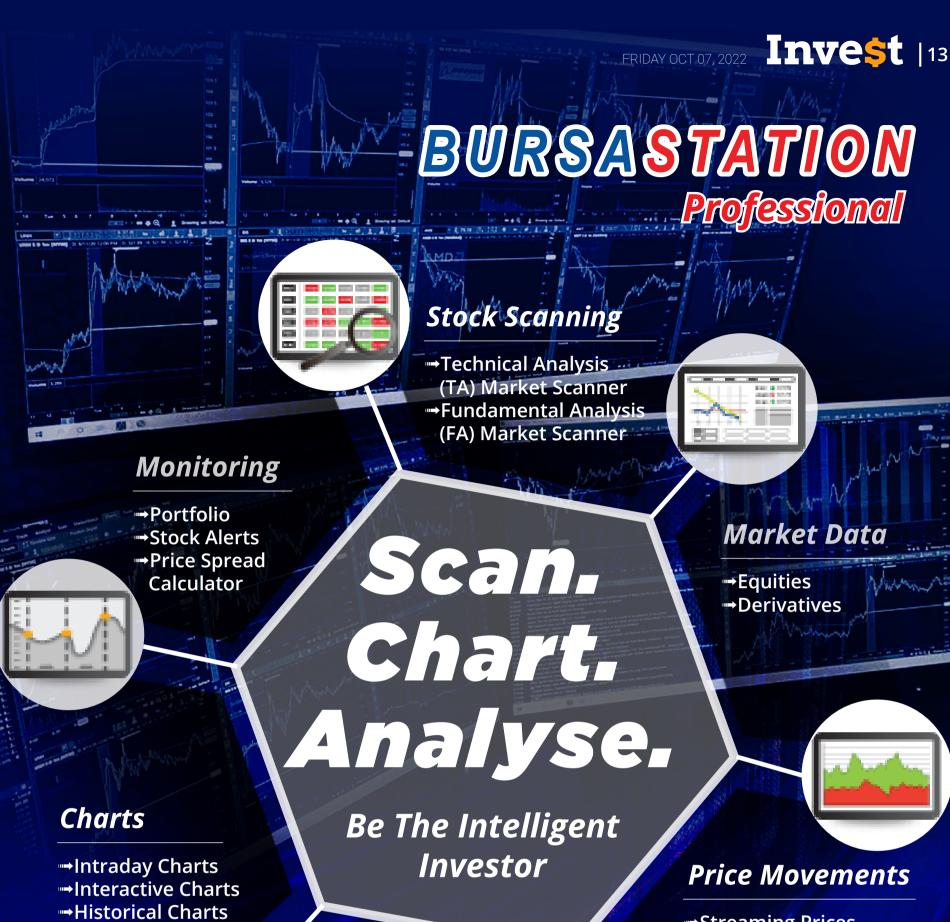
C² Chart







Disclaimer: The information on this page is provided as a service to readers. It does not constitute financial advice and/or any investment recommendations. Past performance is not indicative of future



→Volume Distribution Charts



Fundamentals

- **→** Factsheets
- **→** Financials
- **→**Insider Trades



- **→**Streaming Prices
- **™**Time & Sales
- Trade Summary Matrix
- **→Quote Movements**
- →5 Levels Market Depth
- → Historical Price Download

Brought to you as a collaborative effort by ShareInvestor and Bursa Malaysia, BursaStation Professional is designed with you, the user, in mind, as a user-friendly yet full of powerful features that will appeal to investors/traders who need instant access to fundamental, technical, and trading data, anytime, anywhere. **BursaStation Professional** is a state-of-the-art Stock Market Tracker with Charting Software that places in your hands the power to make better investment decisions.

CLICK HERE TO START YOUR 14-DAYS FREE TRIAL



Price & Total Shareholder Return (as at Yesterday)

Fundamental Analysis

DEFINITION: Share price of a company trading at a lower price as compared to its fundamentals (FA) such as financial performance and dividend, allowing it to be attractive to value investors.

CHART GUIDE: Total Shareholder Return (TSR) combines share price appreciation and dividend distributions paid to show the total return to the shareholder expressed as a percentage.



ShareInvestor WebPro > Screener > Market Screener (FA & TA) > select BURSA > add criteria

- > click Add Criteria
- Fundamental Analysis Conditions tab (i) Price Earnings Ratio
- · Fundamental Analysis Conditions tab >select (ii) CAGR of Net Earn-
- Fundamental Analysis Conditions tab >select (iii) Net Debt To Equity Fundamental Analysis Conditions tab >select (iv) Return On Equity

B. Conditions

- 1. Price Earnings Ratio select (less than) type (15) times now 2. CAGR of Net Earnings - select (more than) type (10) % for the
- past type (3) financial year(s) 3. Net Debt To Equity - select (less than) type (1) for the past
- select (1) financial year(s)
- 4. Return On Equity (ROE) select (more than) type (10) % for the past select (1) financial year(s)
- > click Save Template > Create New Template type (Value Stock) > click Create
- > click Save Template as > select Value Companies > click Save
- > click Screen Now (may take a few minutes)
- > Mouse over stock name > Factsheet > looking for
- Total Shareholder Return

THREE-A RESOURCES BERHAD (0012)

C² Chart



Analysis

3A (0012.MY)						
Period		Dividend Received	Capital Appreciation	1	Total Shareholder Return	
	5 Days	*	+0.015			+1.71 %
Short Term Return	10 Days		-0.010	1		-1.11 %
	20 Days	*	-0.040			-4.30 %
	3 Months		+0.030			+3.49 %
Medium Term Return	6 Months	*	-0.050	_		-5.32 %
	1 Year	0.030	-0.087	_		-5.83 %
	2 Years	0.052	+0.076			+15.72 %
Long Term Return	3 Years	0.072	+0.096			+21.16 %
	5 Years	0.110	-0.231			-10.79 %
Annualised Return	Annualised					-2.26 %

AGESON BERHAD (7145)

C² Chart





AGES (7145.MY)						
Period		Dividend Received	Capital Appreciation	Total Shareholder Return		
	5 Days		-0.055	-	-14.67 %	
Short Term Return	10 Days		-0.005		-1.54 %	
	20 Days		-0.070	_	-17.95 %	
	3 Months		+0.095		+42.22 %	
Medium Term Return	6 Months		-0.116	_	-26.61 %	
	1 Year		-0.769		-70.62 %	
	2 Years		-1.786		-84.81 %	
Long Term Return	3 Years	in the	-1.205		-79.02 %	
	5 Years		-1.786		-84.81 %	
Annualised Return	Annualised				-31.40 %	

ANCOM NYLEX BERHAD (4758)

C² Chart





ANCOMNY (4	1758.MY)				
Period		Dividend Received	Capital Appreciation	Total Shareholder Return	
	5 Days	*			IAI
Short Term Return	10 Days		-0.010		-1.02 %
	20 Days		+0.020		+2.11 %
	3 Months		+0.100	ı	+11.49 %
Medium Term Return	6 Months		-0.317	•	-24.63 %
	1 Year	-	+0.093	ı	+10.60 %
	2 Years		+0.718		+284.92 %
Long Term Return	3 Years		+0.820		+546.67 %
	5 Years		+0.763		+368.60 %
Annualised Return	Annualised			•	+36.19 %

Disclaimer: The information on this page is provided as a service to readers. It does not constitute financial advice and/or any investment recommendations. Past performance is not indicative of future



Price & Total Shareholder Return (as at Yesterday)

Fundamental Analysis

DEFINITION: Company revenue is growing and making good quality of earnings with positive Free Cash Flow.

CHART GUIDE: Total Shareholder Return (TSR) combines share price appreciation and distributions paid to show the total return to the shareholder expressed as a percentage.



ShareInvestor WebPro > Screener > Market Screener (FA & TA) > select BURSA > add criteria

- A.Criteria
- 1.Fundamental Analysis Conditions tab >select (i) Free Cash Flow, (ii) Revenue Growth, (iii) Gross Profit (Earnings) Margin, (iv) Quality of Earnings, (v) Total Shareholder Returns,
- > click Add Criteria
- 2. Fundamental Analysis Conditions tab > select (vi) Total Shareholder Returns
- > click Add Criteria

B.Conditions (Criteria Filters)

- 1.Free Cash Flow select (more than) type (1) for the past select (1) financial year(s)
- 2. Revenue Growth select (more than) type (1) for the past select (1) financial year(s)
- 3.Gross Profit (Earnings) Margin select (more than) type (30) % for the past select (1) financial year(s)
- 4.Quality of Earnings select (more than) type (1) for the past select (1) financial year(s) 5.Total Shareholder Return - - select (more than) type (5) % for the
- past select (3) financial year(s) 6.Total Shareholder Return – select (more than) type (5) % for the past select (5) financial year(s)
- > click Save Template > Create New Template type (Growth Companies) > click Create
- > click Save Template as > select Growth Companies > click Save
- > click Screen Now (may take a few minutes)
- > Sort By: Select (Revenue Growth) Select (Desc)
- > Mouse over stock name > Factsheet > looking for **Total Shareholder Return**

Analysis

DAGANG NEXCHANGE BERHAD (4456)



			0 11 1	T	
Period		Dividend Received	Capital Appreciation	Total Shareholder Return	
	5 Days	10.8	+0.025	ı	+3.25 %
Short Term Return	10 Days		-0.010		-1.24 %
	20 Days		-0.030		-3.64 %
	3 Months		+0.040		+5.30 %
Medium Term Return	6 Months	0.006	-0.305	•	-27.18 9
Return	1 Year	0.006	+0.055	l l	+8.24 %
	2 Years	0.006	+0.615		+345.00
Long Term Return	3 Years	0.006	+0.530		+202.26
	5 Years	0.011	+0.310		+66.19
Annualised Return	Annualised		2		+10.69

HIBISCUS PETROLEUM BERHAD (5199)





Period		Dividend Received	Capital Appreciation	Total Shareholder Return	
	5 Days	(+)	+0.150	_	+18.07 %
Short Term Return	10 Days		+0.020	1	+2.08 %
	20 Days	141	-0.020		-2.00 %
	3 Months	(4)	+0.055		+5.95 %
Medium Term Return	6 Months	0.010	-0.260	_	-20.16 9
Return	1 Year	0.020	+0.205		+29.03
	2 Years	0.025	+0.475		+99.01
Long Term Return	3 Years	0.025	+0.055	•	+8.65 %
	5 Years	0.025	+0.250		+37.67
Annualised Return	Annualised	121	120	•	+6.60 %

INNOPRISE PLANTATIONS BERHAD (6262)







INNO (6262.MY)						
Period		Dividend Received	Capital Appreciation	Total Shareholder Return		
	5 Days	(*)	+0.080	•	+6.02 %	
Short Term Return	10 Days	-	-0.030		-2.08 %	
	20 Days	0.070	-0.180	1	-6.92 %	
	3 Months	0.070	+0.180	•	+20.33 %	
Medium Term Return	6 Months	0.130	-0.400	•	-14.92 %	
Return	1 Year	0.250	+0.140	—	+30.71 %	
	2 Years	0.390	+0.421		+82.00 %	
Long Term Return	3 Years	0.435	+0.799		+201.96 %	
	5 Years	0.475	+0.227		+59.34 %	
Annualised Return	Annualised	120	10	•	+9.77 %	



Price & Total Shareholder Return (as at Yesterday)

Fundamental Analysis

DEFINITION: Company is paying out dividend with low or moderate leverage.

CHART GUIDE: Total Shareholder Return (TSR) combines share price appreciation and distributions paid to show the total return to the shareholder expressed as a percentage.





ShareInvestor WebPro > Screener > Market Screener (FA & TA) > select BURSA > add criteria

A. Criteria

- > click Add Criteria
- Fundamental Analysis Conditions tab >select (i) Dividend Yield Fundamental Analysis Conditions tab >select (ii) Dividend Payout
- (Historical) Fundamental Analysis Conditions tab >select (iii) Total Debt To
- Fundamental Analysis Conditions tab >select (iv) Total Share-
- holder Returns
 Fundamental Analysis Conditions tab >select (v) Total Share-
- holder Returns Fundamental Analysis Conditions tab / >select (vi) CAGR of Dividend Per Share
- Fundamental Analysis Conditions tab >select (vii) CAGR of Dividend Per Share

B. Conditions (Criteria Filters)

- 1. Dividend Yield select (more than) type (1) % for the past select (1)
- 2. Dividend Payout (Historical) select (between) type (0.5) to type (1) times for the past select (1) financial year(s)
- 3. Total Debt to Equity select (less than) type (1) for the past select
- 4. Total Shareholder Return - select (more than) type (5) % for the past select (3) financial year(s)
- 5. Total Shareholder Return - select (more than) type (5) % for the
- past select (5) financial year(s)
- (30) % for the past select (5) financial year(s)
 7. CAGR of Dividend Per Share – select (more than) type (1) % for the past select (5) financial year(s)
- > click Save Template > Create New Template type (Dividend Companies) > click Create
- > click Save Template as > select Dividend Companies >
- > click Screen Now (may take a few minutes)
- > Sort By: Select (Dividend Yield) Select (Desc)
- > Mouse over stock name > Factsheet > looking for Total Shareholder Return

Analysis

ORIENTAL HOLDINGS BERHAD (4006)

C² Chart



DRIENT (4006.MY)					
Period		Dividend Capital Received Appreciation		Total Shareholder Return	
	5 Days	(4)	-0.230	•	-3.44 %
Short Term Return	10 Days		-0.560	-	-7.98 %
	20 Days		-0.540	_	-7.71 %
	3 Months	120	+0.440	_	+7.31 %
Medium Term Return	6 Months	0.100	+0.180	-	+4.46 %
Return	1 Year	0.400	+1.350		+34.25 %
	2 Years	0.600	+1.319		+37.33 %
Long Term Return	3 Years	0.900	+0.107		+15.85 %
	5 Years	1.700	+0.467		+36.16 %
Annualised	Annualised				+6.37 %

UNITED PLANTATIONS BERHAD (2089)

C² Chart





Period		Dividend Received	Capital Appreciation	Total Shareholder	Return
	5 Days	-	-0.220		-1.54 %
Short Term Return	10 Days	-	-0.620		-4.22 %
	20 Days		-1.120	•	-7.37 %
	3 Months	-	+0.200	1	+1.44 %
Medium Term Return	6 Months	0.850	-1.431		-3.75 %
Return	1 Year	1.150	+0.130		+9.18 %
	2 Years	2.000	+0.156		+15.48
Long Term Return	3 Years	3.350	+2.618		+52.07
	5 Years	6.250	+2.506		+75.65
Annualised Return	Annualised	12	2	_	+11.93

MATRIX CONCEPTS HOLDINGS BERHAD (5236)

C² Chart





MATRIX (5236.MY)					
Period		Dividend Received	Capital Appreciation	Total Shareholder R	leturn
	5 Days	12	-0.070	•	-4.64 %
Short Term Return	10 Days		-0.160	-	-10.00 %
	20 Days	0.030	-0.140		-6.96 %
	3 Months	0.030	-0.060	ı	-2.00 %
Medium Term Return	6 Months	0.068	-0.127		-3.77 %
Return	1 Year	0.135	+0.067		+14.71 %
	2 Years	0.275	+0.333		+54.92 %
Long Term Return	3 Years	0.380	+0.180		+44.44 %
	5 Years	0.640	-0.031		+41.40 %
Annualised Return	Annualised	12	2		+7.17 %

BROKERS' CALL

FRIDAY OCT 07, 2022 Invest | 17

Week: 30 September - 06 October 2022



APEX	See More	Call	Target Price	Release Date
Aurelius Technologies Berhad (5302)		BUY	RM2.21	30 Sep 2022
AMINVESTMENT BANK	See More	Call	Target Price	Release Date
MISC Berhad (3816)		BUY	RM7.99	3 Oct 2022
Kim Loong Resources Berhad (5027)		HOLD	RM1.65	4 Oct 2022
Hibiscus Petroleum Berhad (5199)		BUY	RM1.30	5 Oct 2022
BIMB SECURITIES SDN BHD	See More	Call	Target Price	Release Date
MISC Berhad (3816)		BUY	RM7.85	3 Oct 2022
Digi.Com Berhad (6947)		BUY	RM4.00	4 Oct 2022
Hup Seng Industries Berhad (5024)		HOLD	RM0.69	5 Oct 2022
CGS CIMB	See More	Call	Target Price	Release Date
Gamuda Berhad (5398)		ADD	RM4.75	30 Sep 2022
KENANGA	See More	Call	Target Price	Release Date
Petronas Dagangan Berhad (5681)		MARKET PERFORM	RM22.25	3 Oct 2022
Bursa Malaysia Berhad (1818)		MARKET PERFORM	RM6.50	5 Oct 2022
OCK Group Berhad (0172)		OUTPERFORM	RM0.95	6 Oct 2022
MALACCA SECURITIES SDN B	HD See More	Call	Target Price	Release Date
Econpile Holdings Berhad (5253)		SELL	RM0.15	5 Oct 2022
MIDF	See More	Call	Target Price	Release Date
CJ Century Logistics Holdings Berhad (71	17)	BUY	RM0.98	30 Sep 2022
Inari Amertron Berhad (0166)		BUY	RM3.53	5 Oct 2022
UOB KAYHIAN	See More	Call	Target Price	Release Date
Reservoir Link Energy Berhad (0219)		BUY	RM0.475	3 Oct 2022
Carlsberg Brewery Malaysia Berhad (2836	5)	BUY	RM27.60	4 Oct 2022
Coraza Integrated Technology Berhad (02	40)	BUY	RM1.10	5 Oct 2022
DIGI.COM Berhad (6947)		BUY	RM4.14	5 Oct 2022

FRIDAY OCT 07, 2022

Invest | 18

DEFINITION: Top 10 stocks with Technical Analysis plus Pattern Matching by 60 pre-defined indicators by the system showing a higher probability of bullish sentiment on the share price.



ShareInvestor WebPro > Screener > Predefined TA Screens > select market BURSA > Most Long Signals > click Scan Results or mouse over each company



HARN LEN CORPORATION BERHAD (7501.MY)

HARNLEN

Price updated at 06 Oct 2022 16:59

Last: 1.880	Change: +0.050	Volume: 57,277	
Last: 1.00U	Change (%): +2.73	Range: 1.820 - 1.920	

TA Scanner Results based on historical data up to 06 Oct 2022

Condition	Signal	Explanation
Bollinger Band: Bullish Long Term Volatility Breakout and Trending	Long	1. Close price above upper bollinger band(33,1). 2. Volume above average volume(50). 3. Average volume(50) is above 300,000.
Bollinger Band: Bullish Short Term Volatility Breakout and Trending	Long	1. Close price above upper bollinger band(33,1). 2. Volume above average volume(10). 3. Average volume(10) is above 300,000.
Bollinger Band: High Above Upper Bollinger Band	Neutral	1. High above upper bollinger band(20,2). 2. Average volume(5) is above 100,000.
Donchian Channels: High Above Upper Donchian Channels	Long	High crossed above the upper Donchian Channel (14,4)
MACD: Bullish MACD Crossover	Long	1. MACD(12,26) diff line crossed above the MACD(12,26) signal line. 2. MACD Histogram(12,26) is above 0.
Parabolic SAR: Bearish Parabolic SAR Reversal	Neutral	Parabolic SAR 1 day ago above close price 1 day ago for the last 5 days. 2. Parabolic SAR below close price
Price: New 52 Week High	Long	1. Stock reach a new 52 week high. 2. Average volume(30) is above 50000.
Volume: 10 Days large value Sell Down trade	Short	1. 150K value Sell Down greater than Buy Up by 20% for 10 days. 2. 50K-100K value Sell Down greater than Buy Up by 20% for 10 days. 3. Average volume(10) is above 1000000



KEJURUTERAAN ASASTERA BERHAD (0193.MY)

KAB

Price updated at 06 Oct 2022 16:59

L + 0 165	Change: -	Volume: 110,116
Last: 0.465	Change (%): -	Range: 0.465 - 0.475

TA Scanner Results based on historical data up to 06 Oct 2022

Condition	Signal	Explanation
Bollinger Band: Bearish Upper Bollinger Band Resistance	Short	1. High 1 day ago above upper bollinger band(20,2). 2. Close below close 1 day ago. 3. Average volume(5) is above 100,000.
Bollinger Band: High Above Neutra Upper Bollinger Band		1. High above upper bollinger band(20,2). 2. Average volume(5) is above 100,000.
Candlestick: Bearish Harami	Short	Bearish: Harami
Price: New 52 Week High	Long	1. Stock reach a new 52 week high. 2. Average volume(30) is above 50000.
Volume: 10 Days large value Buy Up trade	Long	1. 150K value Buy Up greater than Sell Down by 20% for 10 days. 2. 50K-100K value Buy Up greater than Sell Down by 20% for 10 days. 3. Average volume(10) is above 1000000
Volume: 5 Days large value Buy Up trade	Long	1. 150K value Buy Up greater than Sell Down by 20% for 5 days. 2. 50K-100K value Buy Up greater than Sell Down by 20% for 5 days. 3. Average volume(10) is above 1000000
Volume: Consecutive Days Of Increasing Average Volume	Long	1. Average Volume(20) has been increasing over the last 2 weeks. 2. Average volume(20) is above 100000
Williams %R: Bearish Williams %R	Short	1. Williams %R(26) between 0 and -20. 2. Average volume(5) is above 100,000.

Disclaimer

The information on this page is provided as a service to readers. It does not constitute financial advice and/or any investment recommendations. Past performance is not indicative of future results. We assume no liability for damages resulting from or arising out of the use of such information. It would be best if you did your own research to make your personal investment decisions wisely or consult a licenced investment advisor.

Mi

SILVER RIDGE HOLDINGS BERHAD (0129.MY)

SRIDGE

Price updated at 06 Oct 2022 16:58

Last: 0.140	Change: +0.025	Volume: 48,327
Last: U. 14U	Change (%): +21.74	Range: 0.115 - 0.140

TA Scanner Results based on historical data up to 06 Oct 2022

Condition	Signal	Explanation
Bollinger Band: Bullish Short Term Volatility Breakout and Trending	Long	 Close price above upper bollinger band(33,1). Volume above average volume(10). Average volume(10) is above 300,000.
Bollinger Band: High Above Upper Bollinger Band	Neutral	1. High above upper bollinger band(20,2). 2. Average volume(5) is above 100,000.
DM: Bullish Directional Movement	Long	-DI(14) crossed below +DI(14)
Donchian Channels: High Above Upper Donchian Channels	Long	High crossed above the upper Donchian Channel(14,4)
RSI: Short Term RSI 50 Bullish Crossover	Long	1. RSI(20) crossed above 50 within the last 1 day and RSI(20) 1 day ago below 50 for the last 5 days. 2. Volume above average volume(125). 3. Average volume(5) is above 100,000.
Volume: Volume Spike	Long	1. Volume is more than 500% above average volume(10). 2. Volume above 200000. 3. Close price above 0.10
Williams %R: Bearish Williams %R	Short	1. Williams %R(26) between 0 and -20. 2. Average volume(5) is above 100,000.



TIME DOTCOM BERHAD (5031.MY)

TIMECOM

Price updated at 06 Oct 2022 16:59

Last: 4.610	Change: +0.070	Volume: 46,951
Last: 4.010	Change (%): +1.54	Range: 4.500 - 4.670

TA Scanner Results based on historical data up to 06 Oct 2022

· · · · · · · · · · · · · · · · · · ·				
Condition	Signal	Explanation		
Bollinger Band: Bullish Lower Bollinger Band Support	Long	1. Low 1 day ago below lower bollinger band(20,2). 2. Close above close 1 day ago. 3. Average volume(5) is above 100,000.		
MA: Short Term Bullish Moving Average Crossover	Long	MA(10) crossed above MA(15) within the last 1 day.		
Volume: 10 Days large value Buy Up trade	Long	1. 150K value Buy Up greater than Sell Down by 20% for 10 days. 2. 50K-100K value Buy Up greater than Sell Down by 20% for 10 days. 3. Average volume(10) is above 1000000		
Volume: 5 Days large value Buy Up trade	Long	1. 150K value Buy Up greater than Sell Down by 20% for 5 days. 2. 50K-100K value Buy Up greater than Sell Down by 20% for 5 days. 3. Average volume(10) is above 1000000		
Williams %R: Bullish Williams %R	Long	1. Williams %R(26) between -80 and -100. 2. Average volume(5) is above 100,000.		

¥ i

COCOALAND HOLDINGS BERHAD (7205.MY)

COCOLND

Price updated at 06 Oct 2022 16:44

Last: 1.490	Change: -	Volume: 1,325
Last: 1.490	Change (%): -	Range: 1.480 - 1.490

TA Scanner Results based on historical data up to 06 Oct 2022

Condition	Signal	Explanation
Bollinger Band: Bullish Long Term Volatility Breakout and Trending	Long	1. Close price above upper bollinger band(33,1). 2. Volume above average volume(50). 3. Average volume(50) is above 300,000.
Bollinger Band: Bullish Short Term Volatility Breakout and Trending	Long	1. Close price above upper bollinger band(33,1). 2. Volume above average volume(10). 3. Average volume(10) is above 300,000.
Bollinger Band: High Above Upper Bollinger Band	Neutral	1. High above upper bollinger band(20,2). 2. Average volume(5) is above 100,000.
MACD: Bullish MACD Crossover	Long	1. MACD(12,26) diff line crossed above the MACD(12,26) signal line. 2. MACD Histogram(12,26) is above 0.
Price: New 52 Week High	Long	1. Stock reach a new 52 week high. 2. Average volume(30) is above 50000.



FAST ENERGY HOLDINGS BERHAD (0084.MY)

FAST

Price updated at 06 Oct 2022 16:56

Change: -0.005 Volume: 4,289
Change (%): -2.63 Range: 0.175 - 0.190

TA Scanner Results based on historical data up to 06 Oct 2022

Condition	Signal	Explanation
Condition	Signal	Explanation
DM: Bullish Directional Movement	Long	-DI(14) crossed below +DI(14)
MA: Bullish Price Crossover	Long	1. Close price crossed above MA(40) within the last 1 day. 2. Previous day close price is below the MA(10) for the last 5 days
MACD: Bullish MACD Crossover	Long	1. MACD(12,26) diff line crossed above the MACD(12,26) signal line. 2. MACD Histogram(12,26) is above 0.
RSI: Short Term RSI 50 Bullish Crossover	Long	1. RSI(20) crossed above 50 within the last 1 day and RSI(20) 1 day ago below 50 for the last 5 days. 2. Volume above average volume(125). 3. Average volume(5) is above 100,000.
Stochastic: Fast Stochastic Buy Signal	Long	1. Fast Stochastic(15,5) %K crossed above 20. 2. Fast Stochastic(15,5) %K 1 day ago was below 20 for the last 5 days. 3. Average volume(30) is above 50000
Volume: Consecutive Days Of Increasing Average Volume	Long	1. Average Volume(20) has been increasing over the last 2 weeks. 2. Average volume(20) is above 100000



PJBUMI BERHAD (7163.MY)

PJBUMI

Price updated at 06 Oct 2022 16:58

Last: 0.420	Change: +0.005	Volume: 4,860
Last: 0.420	Change (%): +1.20	Range: 0.405 - 0.425

TA Scanner Results based on historical data up to 06 Oct 2022

Condition	Signal	Explanation
Bollinger Band: Bullish Long Term Volatility Breakout and Trending	Long	1. Close price above upper bollinger band(33,1). 2. Volume above average volume(50). 3. Average volume(50) is above 300,000.
Bollinger Band: Bullish Short Term Volatility Breakout and Trending	Long	1. Close price above upper bollinger band(33,1). 2. Volume above average volume(10). 3. Average volume(10) is above 300,000.
Bollinger Band: High Above Upper Bollinger Band	Neutral	1. High above upper bollinger band(20,2). 2. Average volume(5) is above 100,000.
Candlestick: Bullish Engulfing	Long	Bullish: Engulfing
Donchian Channels: High Above Upper Donchian Channels	Long	High crossed above the upper Donchian Channel(14,4)
MACD: Bullish MACD Crossover	Long	1. MACD(12,26) diff line crossed above the MACD(12,26) signal line. 2. MACD Histogram(12,26) is above 0.
Williams %R: Bearish Williams %R	Short	1. Williams %R(26) between 0 and -20. 2. Average volume(5) is above 100,000.



KANGER INTERNATIONAL BERHAD (0170.MY)

KANGER

Price updated at 06 Oct 2022 16:50

Last: 0.050	Change: +0.005	Volume: 12,371
Last: U.U3U	Change (%): +11.11	Range: 0.040 - 0.050

TA Scanner Results based on historical data up to 06 Oct 2022

Condition	Signal	Explanation
Bollinger Band: High Above Upper Bollinger Band	Neutral	1. High above upper bollinger band(20,2). 2. Average volume(5) is above 100,000.
DM: Bullish Directional Movement	Long	-DI(14) crossed below +DI(14)
Donchian Channels: High Above Upper Donchian Channels	Long	High crossed above the upper Donchian Channel(14,4)



HIBISCS

Price updated at 06 Oct 2022 16:59

Last: 0.980	Change: +0.035	Volume: 336,856
Last: U.96U	Change (%): +3.70	Range: 0.970 - 0.995

TA Scanner Results based on historical data up to 06 Oct 2022

TA Scarrier Results based of Historical data up to 00 Oct 2022		
Condition	Signal	Explanation
DM: Bullish Directional Movement	Long	-DI(14) crossed below +DI(14)
MA: Bullish Price Crossover	Long	1. Close price crossed above MA(40) within the last 1 day. 2. Previous day close price is below the MA(10) for the last 5 days
Parabolic SAR: Bearish Parabolic SAR Reversal	Neutral	Parabolic SAR 1 day ago above close price day ago for the last 5 days. 2. Parabolic SAR below close price
RSI: Short Term RSI 50 Bullish Crossover	Long	1. RSI(20) crossed above 50 within the last 1 day and RSI(20) 1 day ago below 50 for the last 5 days. 2. Volume above average volume(125). 3. Average volume(5) is above 100,000.
Volume: 5 Days large value Buy Up trade	Long	1. 150K value Buy Up greater than Sell Down by 20% for 5 days. 2. 50K-100K value Buy Up greater than Sell Down by 20% for 5 days. 3. Average volume(10) is above 1000000



JOE HOLDING BERHAD (7096.MY)

JOE

Price updated at 06 Oct 2022 15:18

0.000	Change: -	Volume: -
Last: 0.020	Change (%): -	Range: 0.020 - 0.020

TA Scanner Results based on historical data up to 06 Oct 2022

Condition	Signal	Explanation
Bollinger Band: Bullish Long Term Volatility Breakout and Trending	Long	1. Close price above upper bollinger band(33,1). 2. Volume above average volume(50). 3. Average volume(50) is above 300,000.
Bollinger Band: Bullish Short Term Volatility Breakout and Trending	Long	1. Close price above upper bollinger band(33,1). 2. Volume above average volume(10). 3. Average volume(10) is above 300,000.
DM: Bullish Directional Movement	Long	-DI(14) crossed below +DI(14)
MA: Short Term Bullish Moving Average Crossover	Long	MA(10) crossed above MA(15) within the last 1 day.
MACD: Bullish MACD Crossover	Long	1. MACD(12,26) diff line crossed above the MACD(12,26) signal line. 2. MACD Histogram(12,26) is above 0.
Parabolic SAR: Bearish Parabolic SAR Reversal	Neutral	Parabolic SAR 1 day ago above close price 1 day ago for the last 5 days. 2. Parabolic SAR below close price
RSI: Short Term RSI 50 Bullish Crossover	Long	1. RSI(20) crossed above 50 within the last 1 day and RSI(20) 1 day ago below 50 for the last 5 days. 2. Volume above average volume(125). 3. Average volume(5) is above 100,000.

Disclaimer:

The information on this page is provided as a service to readers. It does not constitute financial advice and/or any investment recommendations. Past performance is not indicative of future results. We assume no liability for damages resulting from or arising out of the use of such information. It would be best if you did your own research to make your personal investment decisions wisely or consult a licenced investment advisor.

Condition	Signal	Explanation
MA: Short Term Bullish Moving Average Crossover	Long	MA(10) crossed above MA(15) within the last 1 day.
RSI: Short Term RSI 50 Bullish Crossover	Long	1. RSI(20) crossed above 50 within the last 1 day and RSI(20) 1 day ago below 50 for the last 5 days. 2. Volume above average volume(125). 3. Average volume(5) is above 100,000.
Price: New 52 Week Low	Short	Stock reach a new 52 week low. Average volume(30) is above 50000.
Williams %R: Bullish Williams %R	Long	1. Williams %R(26) between -80 and -100. 2. Average volume(5) is above 100,000.





hen it comes to investing, you can either do it yourself (DIY) or you can rely on a professional.

The DIY approach requires you to take the time to study each investment asset and search for a brokerage firm or platform that will allow you to build your own portfolio.

However, the DIY approach can be very time-consuming. It also comes with increased responsibilities and worries. On your own, you will be more sensitive to shifts in the market and you may feel pressured into buying or selling the wrong asset at the wrong time, which can lead to heavy investment losses.

Additionally, certain investment products may be out of your reach. You may also be required to put up more capital than you are comfortable with.

The second option, relying on a professional, offers a safer investment experience. For investing in Unit Trusts, this means engaging the services of a Unit Trust Consultant, or a professional fund manager at a Unit Trust Management Company (UTMC) or at a funds distributor, such as at an Institutional Unit Trust Adviser (IUTA) or Corporate Unit Trust Adviser (CUTA).

WHAT CAN A CONSULTANT DO FOR YOU?

Generally, Unit Trust Consultants are there to assist the investor/client in establishing his/her investment objectives and to propose **Unit Trust products** that are suitable to the investor/client based on his/her risk appetite. Additionally, Consultants are



expected to provide prompt, efficient and continuous service to their investors/clients.

In short, Consultants have the necessary skills, relevant experience and dedicated resources to help you with your Unit Trust investments. They can help guide you towards your financial goals by helping you choose the right funds that suit your needs.

In addition, they can introduce investors to Unit Trusts that invest in assets/ options that would otherwise not be accessible to an average DIY investor, vastly increasing your investment opportunities.

If you feel any hesitation about placing your trust - and your money in the hands of another person, you can rest assured that legitimate Consultants are bound by FIMM's Code of Ethics.

A good Consultant should have the following characteristics: honesty and integrity, professionalism, acting in the best interest of investors, deal with investors in good faith, comply with all requirements, avoid any conflicts of interest, provide accurate, timely and adequate information, and maintain investor confidentiality.

All these are meant to ensure that the Consultants' ultimate duty is to help you reach your financial goals in the best way possible. Similar requirements are also applicable to the Private Retirement Scheme (PRS) Consultants.



THE BENEFITS OF CHOOSING A CONSULTANT

First-time investors, or those who have a particular financial goal in mind, would especially benefit from the advice that a Consultant can provide. The Consultant's job is to educate you and help guide you along your investment journey.

A Consultant can also deliver a more personal touch, especially for investors that are new to or less familiar with Unit Trusts and Private Retirement Scheme (PRS).

Investors can engage a Consultant via the UTMC, IUTA, CUTA or even search for one themselves on the internet or through social media.



However, it is important to keep in mind that all Unit Trust and PRS Consultants are required to be registered with FIMM prior to them being able to market and distribute Unit Trusts and PRS. And it is easy to find out if your Consultant is legitimate.

By visiting FIMM's website, anyone can check if a Consultant is authorised by FIMM or not. All he/she has to do is search the Consultant's name or registration number. Additionally, anyone can

reach out to FIMM - just send an email to info@fimm.com.my to make enquiries or to complaints@fimm.com.my to lodge a complaint.

This allows you to have a safety net while you embark on your investment journey. It also assures you that all your interests are safeguarded.

BRING CONFIDENCE TO INVESTORS

There are various channels to buy Unit Trusts, and investors who feel that they do not need advice may choose the DIY option without having to pay a sales charge or advisory fee.

One of the most common reasons for people not wanting to engage a Consultant has to do with the increasing amount of freely-available investment information over the internet.

Nonetheless, Consultants can provide a wealth of resources that investors doing DIY may lack. As investors become more aware of personal wealth management, continuous efforts in upskilling Consultants in advisory (goal-based investing) and client servicing (after-sales service) will add value and bring confidence to investors.

Regarding the issue of costs, in the form of consultant fees, it should be noted that all fees are clearly disclosed in the funds' offering documents (i.e. prospectus), which is lodged with the Securities Commission Malaysia. Consultants cannot simply charge any fee that is not disclosed in the offering documents.

Furthermore, ongoing after-sales services from Consultants can also help investors achieve their financial goals by monitoring and keeping the investor informed of their progress, and reviewing the investment portfolio regularly and recommending changes where necessary.

THE FINAL WORD

Ultimately, the decision on how you wish to proceed with your investment is in your hands. Nonetheless, you must understand your investment objective and equip yourself with basic investment knowledge before you start investing.

Visit <u>www.fimm.com.my</u> for more information on Unit Trusts and Unit Trust Consultants.



MARKET CONDITION REMAINS ORDERLY AMID HIGHT VOLATILITY

ccording to Bank Negara Malaysia in its Financial Stability Review Report for 1H2022, businesses continued to show improvement in their financial performance in the first half of 2022 (1H2022) in line with the full resumption of economic activities and reopening of international borders. However recovery remains uneven and slower in certain economic sub-sectors. But overall business loan impairments remain low at 1.1% of total banking system loans. The share of business loans with higher credit risk has continued to decline to 14.4% of total business loans, in line with the gradual improvement in business conditions.

The share of SME (small and medium enterprise) loans under repayment assistance has halved to 13.1% of total SME loans (or 2.3% of total loans from the banking system and development financial institutions). SMEs that have exited repayment assistance programmes have largely been able to resume their loan repayments. Businesses



are expected to face continued headwinds, including tightening global financial conditions and exchange rate developments. However, additional business defaults under simulated severe stress scenarios are expected to remain manageable.

MARKET REMAINS ORDERLY AMID STRONGER US **DOLLAR:**

The combination of aggressive policy rate hikes in the US, the military conflict in Ukraine and more moderate global growth outlook had affected most major and emerging market currencies, including the ringgit. Year-to-date, the ringgit has depreciated by 8.6% against the US dollar. Against other major trade partners, the ringgit has remained broadly stable as reflected in the marginal appreciation of 0.2% in the Nominal Effective Exchange Rate. Notwithstanding the depreciation in the ringgit against the US dollar, adjustments in the onshore foreign exchange (FX) market have remained orderly, with the one-month USD/MYR implied volatility averaging at 4.2%, below recent historical averages (2021: 4.3%; 2015-2019 average: 6.5%). Trading volumes in the domestic FX market have also remained healthy, with the onshore trading volume averaging US\$13.3 billion daily (2021: US\$11.2 billion). These conditions are expected to ensure that the domestic FX markets will continue to support businesses and market participants in managing their FX exposures.

HOUSEHOLD DEBT-TO-GDP AT PRE-PANDEMIC LEVEL:

Malaysia's ratio of household debt-to-GDP has reverted closer to prepandemic levels at 84.5% as banks continue to maintain prudent lending standards amid a sustained recovery in household lending. The share of household debt under repayment assistance has declined significantly from 18.8% in December 2021 to 2.4% as of June 2022, with a lower share of household debt reported by banks to be of higher credit risk. Household impairment and delinquency ratios increased marginally but continue to remain low and within expectations at 1.2%



and 0.6%, respectively. The share of household loans classified by banks as exhibiting higher credit risk (Stage 2 loans) has continued to decline to 7.9% (December 2021: 8.5%). It is expected to decline further over the course of the year as more borrowers that have exited repayment assistance programmes complete a minimum 'observation' period of loan servicing. Banks have also set aside sufficient provisioning buffers against these risks.

FINANCIAL SYSTEM WELL-POSITIONED TO **WITHSTAND SHOCKS:**

The domestic financial system remains well-positioned to withstand shocks and support economic recovery. The strong buffers of banks, insurers and takaful operators will continue to preserve the resilience of financial institutions against potential unexpected losses. Assuming additional severe shocks applied on top of banks' stress test, postshock aggregate capital ratios as at end-2023 remain comfortably above regulatory minimum levels at 15.4% for banks and 209% for insurers and takaful operators. This will enable them to continue supporting households' and businesses' financing and protection needs as economic activities resume. The funding position of the banking system remained strong in 1H2022, with a healthy aggregate liquidity coverage ratio (LCR) of 148.3% and net stable funding ratio (NSFR) of 118.5%, which supported lending activities. Banking system deposits recorded steady growth (6.6%; 2015-2019 average: 4.4%), mainly driven by business deposits in line with the recovery in economic activities.

While the overall profitability of insurance and takaful funds declined in 1H2022, driven by weaker investment performance of life insurance and family takaful funds, for life insurance and family takaful funds, excess income over outgo was negative in 1H2022. The decline was driven by net unrealised losses from bond and equity investments, amid higher bond yields and weaker performance of global and domestic equities during the period. In contrast, income from underwriting activity improved on the back of the medical and health segment which has been a major contributor to new business growth.

STRONG CYBER DEFENCE OF FINANCIAL **INSTITUTIONS REMAINS A PRIORITY:**

Financial institutions are directing significant resources to maintain strong cyber defences and technology risk controls. Financial institutions are also required to implement additional countermeasures against online banking fraud. In parallel, BNM is coordinating efforts with the industry, Royal Malaysian Police (RMP), and the Malaysian Communications and Multimedia Commission (MCMC) to further improve fraud incident response and recovery efforts and educate the public on using digital financial services safely.

US DOLLAR OVER-RELIANCE NEEDS RETHINK – FINANCE MINISTER

According to Finance Minister Tengku Datuk Seri Zafrul Abdul Aziz, it may be time to think of solutions out of an over-reliance on the US dollar as the main global reserve currency of countries. While clarifying he did not mean abandoning the greenback for another currency, he explained the reliance on the US dollar has caused countries, namely Asian economies, to be at the mercy of decisions and market fluctuations occurring continents away. Malaysia remains committed to the global financial architecture as it exists, but sooner or later, these are questions smaller trading nations must consider, uncomfortable as they may be. He was speaking in his closing speech at the Khazanah Megatrends Forum 2022.

With its 4.7 billion population, Asia is arguably the dynamo of global economic growth, now and in the future. Much of the commodities needed to make the leap to the so-called 'digital' and 'green' economies are to be found on our turf. The unique position of the US dollar as the reserve currency of the world means that the greenback often appreciates in uncertain times. Thus, a currency's (non-dollar) position versus the greenback - especially in the short term - is hardly a



yardstick of the state of the economy. A world where key countries can adversely affect the growth trajectories of others, including Malaysia, is unsustainable. Certain policies may benefit one superpower domestically, but they must not end up hurting others and potentially jeopardising global prosperity.

He suggested the creation of a viable International Monetary Cooperation Mechanism to ensure financial systems are not only effective and fair, but also consider the unique needs of small, emerging and developing countries equitably. This has been done before since the 80s with the Plaza Accords to stabilise the US dollar against the Japanese yen and the German mark. More recently this was done during the Global Financial Crisis in 2008. Here, central banks in developed countries had coordinated to prevent financial contagion from spreading to the rest of the world. And at the onset of the Covid-19 pandemic, the Global Financial Safety Net provided ample financing to quickly stabilise the global financial markets and contain the economic crisis. Existing institutions such as the Bank of International Settlements and International Organisation of Securities Commissions also had an important role in aiding developing countries and emerging economies. Meanwhile, despite the alarming fall in the ringgit at the moment, the local currency may return to being based on its economic fundamentals. This is given the strong demand for its goods and services. The ringgit has contracted against the dollar, but this has been more manageable relative to our regional peers and key trading partners.

Meanwhile it was important for Malaysia to ensure its food and energy security needs are secure amid the likely "perfect storm" for the global economy ahead. We must insulate our food and energy security from rising production and price volatility amid geopolitical conflicts, supply chain disruptions, deglobalisation movements and climate change. Given the heightened global geopolitical tensions, we must seriously consider investing in building a strong Asean-wide supply chain. This is especially for food and energy security. This could also be done by capitalising on the Asean trading bloc to invest in building strong Asean supply chains in critical industries. If Asean policymakers can



coordinate and work closely together, we can identify critical industries where we can scale up and enhance to be a critical part of the global supply chain. This will benefit not just our individual economies, but also serve as a mitigating strategy against calamities such as the pandemic, and geopolitical tensions happening in other parts of the world.

Touching on Budget 2023 to be announced on October 7, he said that it will be forward-looking and people inclusive. It will be pro-investment, development, environment, empowerment; and most importantly, prorakyat.

GLOBAL WOES CAST SHADOW OVER ASEAN+3 GROWTH - AMRO

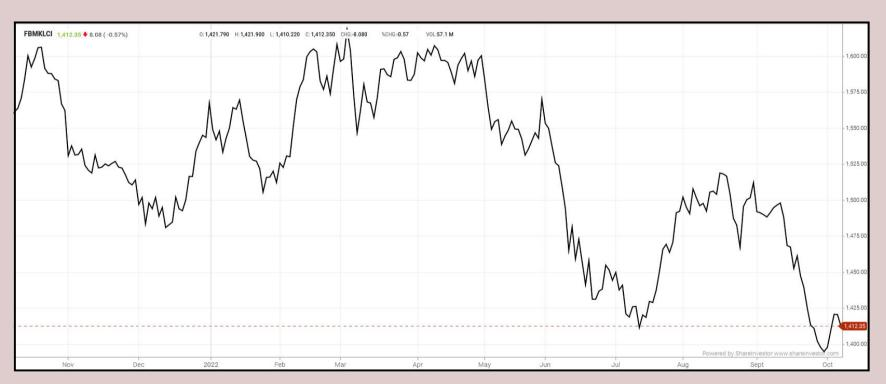
According to the ASEAN+3 Macroeconomic Research Office (AMRO) Chief Economist Hoe Ee Khor, AMRO has revised downwards its shortterm growth forecast for the ASEAN+3 region. The continuing strict dynamic zero-COVID policy and real estate sector weakness in China and potential recessions in the United States and the euro area are weighing on the region's outlook. In its October Update, AMRO forecasts the ASE-AN+3 region to grow by 3.7 percent this year—down from the 4.3 percent growth projected in July reflecting mainly weaker growth in Plus-3 economies. The ASEAN region is expected to grow strongly by 5.3 percent. The region's inflation rate for 2022 is now projected to be 6.2 percent—a full percentage point higher than previously forecast. Growth is expected to increase to 4.6 percent in 2023 as China's economy picks up, with inflation moderating to about 3.4 percent.

The prolonged war in Ukraine is deepening Europe's energy crisis, pushing it closer to recession. In the United States, aggressive monetary tightening to fight persistently high inflation is intensifying fears of a hard landing. A simultaneous economic slowdown in the United States and euro area, in conjunction with tightening global financial conditions, would have negative spillover effects for the region through trade and financial channels.

In ASEAN+3, inflation is accelerating. Food and fuel prices remain elevated despite recent easing in key global commodity benchmarks. Subsidy cuts in some economies and depreciating currencies have also pushed prices higher. Central banks in the region are raising policy interest rates to safeguard price stability and support their currencies. However, the pace of monetary tightening has generally been more measured and gradual than in the United States and the euro area. AMRO's assessment are found in the latest quarterly update of its flagship report, the ASEAN+3 Regional Economic Outlook (AREO). The next update will be published in January 2023.

EYE ON THE MARKETS

This week, on Friday (070ct), the Ringgit opened at 4.6480 against the USD from 4.644 on Monday (030ct). Meanwhile, the Ringgit was 3.2521 to the Sing Dollar on Friday (070ct). On Monday (03Oct), the FBM KLCI opened at 1393.70. As at Friday (070ct) 10:00am, the FBM KLCI is up 18.58 points for the week at 1412.28. Over in US, the overnight Dow Jones Industrial Average closed down 346.93 points (-1.15%) to 29,926.94 whilst the NASDAQ shed 75.33 points (-0.68%) to 11,073.31.



KLCI 1 Year Chart

Invest |31

Over 5 trading days



- ShareInvestor WebPro (www.shareinvestor.com/my)
- Price > Stock Prices
 Select Market: NASDAQ / NYSE / IDX / SET / HKEX / SGX (One bourse at a time)
 select Stocks Tab

4. select Ranking Top Gainers or Top Losers (Over 5 Trading Days)
5. Mouse over Column Layout > select Edit Customs > select Name > select Last Done Price > select 5 Days Change > select 52 Weeks High > select 52 Weeks Low > Mouse Over Column Layout > select Custom

NASDAQ (USD)

Top Gainers					
Name	Last Done	Change Over 5 Days	52 Weeks High	52 Weeks Low	
MERCADOLIBRE INC	929.180	+99.500	1,711.020	600.685	
BOOKING HOLDINGS INC	1,709.730	+66.520	2,715.660	1,626.220	
FIRST CITIZENS BANCSHARES INC NRTH	843.460	+52.700	947.710	598.010	
AMERCO	556.590	+47.370	769.900	447.920	
ASML HOLDING NV EUR0.09 NY REGISTRY SHS 2012	462.140	+46.790	881.120	412.670	

Top Losers				
Name	Last Done	Change Over 5 Days	52 Weeks High	52 Weeks Low
TESLA INC	238.130	-30.080	414.497	206.857
ENPHASE ENERGY INC	257.450	-20.390	324.840	113.400
SOLAREDGE TECHNOLOGIES INC	220.270	-15.290	389.710	200.860
SBA COMMUNICATIONS CORP	268.020	-14.250	391.150	280.920
ULTA BEAUTY INC	392.080	-12.680	451.300	330.799

NYSE (USD)

l op Gainers					
Name	Last Done	Change Over 5 Days	52 Weeks High	52 Weeks Low	
BERKSHIRE HATHAWAY INC	416,300.000	+9600.000	544,389.260	395,202.250	
NVR INC	4,311.130	+323.970	5,982.445	3,576.010	
TEXAS PACIFIC LAND CORPORATION	2,024.540	+246.840	2,023.960	946.290	
METTLER-TOLEDO INTERNATIONAL INC	1,203.180	+106.300	1,714.750	1,081.670	
AUTOZONE INC	2,215.880	+73.950	2,362.240	1,649.590	

Top Losers				
Name	Last Done	Change Over 5 Days	52 Weeks High	52 Weeks Low
BIOHAVEN LTD	13.180	-138.350	152.560	7.100
AMERICAN TOWER CORP	203.070	-11.630	294.400	202.780
FAIR ISAAC CORP	413.820	-11.020	531.030	340.480
ESSEX PROPERTY TRUST INC	228.690	-9.970	363.360	234.560
RENAISSANCERE HOLDINGS LTD	135.840	-9.470	174.545	124.180

IDX (Rupiah)

Top Gamers					
Name	Last Done	Change Over 5 Days	52 Weeks High	52 Weeks Low	
INDO TAMBANGRAYA MEGAH TBK.	43,300.000	+1800.000	45,250.000	19,025.000	
BAYAN RESOURCES TBK.	67,300.000	+1300.000	85,000.000	23,500.000	
INDO KORDSA TBK.	9,350.000	+1050.000	13,750.000	6,075.000	
NFC INDONESIA TBK.	12,950.000	+950.000	12,975.000	4,460.000	
TIGARAKSA SATRIA TBK.	7,725.000	+625.000	9,550.000	6,875.000	

Top Losers					
Name	Last Done	Change Over 5 Days	52 Weeks High	52 Weeks Low	
SOLUSI TUNAS PRATAMA TBK.	38,675.000	-2,900.000	70,975.000	14,700.000	
TELEFAST INDONESIA TBK.	3,850.000	-1,650.000	5,900.000	2,620.000	
LINK NET TBK.	3,220.000	-900.000	4,770.000	3,160.000	
BATAVIA PROSPERINDO INTERNASIONAL TBK.	10,675.000	-825.000	11,500.000	4,650.000	
HEXINDO ADIPERKASA TBK.	6,200.000	-775.000	7,650.000	3,830.000	

SET (Thai Baht)

Top Gainers					
Name	Last Done	Change Over 5 Days	52 Weeks High	52 Weeks Low	
DELTA	700.000	+40.000	708.000	287.000	
ВН	233.000	+9.000	237.000	132.500	
PTTEP	170.000	+9.000	178.500	113.000	
NSI	182.000	+8.500	186.000	79.000	
TNL	36.000	+7.250	38.500	15.600	

Top Losers					
Name	Last Done	Change Over 5 Days	52 Weeks High	52 Weeks Low	
INSURE	214.000	-89.000	700.000	22.000	
OHTL	426.000	-12.000	468.000	316.000	
ADVANC	186.500	-9.000	242.000	185.000	
SFP	122.000	-8.000	162.000	106.000	
JTS	62.000	-5.000	594.000	47.000	

HKEX (HKD)

Top Gainers					
Name	Last Done	Change Over 5 Days	52 Weeks High	52 Weeks Low	
TRIP COM GROUP LTD	240.800	+28.400	261.200	123.300	
CHINA TOURISM GROUP DUTY FREE CORP	206.600	+23.000	218.000	120.000	
YUM CHINA HOLDINGS INC	395.000	+16.600	478.200	281.000	
HONG KONG EXCHANGES & CLEARING	284.400	+14.800	495.000	263.000	
PRUDENTIAL	83.650	+10.250	160.500	72.850	

Top Losers				
Name	Last Done	Change Over 5 Days	52 Weeks High	52 Weeks Low
JIA YAO HOLDINGS LTD	0.215	-11.845	12.060	0.180
ZHEJIANG LEAPMOTOR TECHNOLOGY CO	24.100	-7.800	41.000	22.950
IMPERIUM TECHNOLOGY GROUP LTD	7.480	-7.040	34.700	6.800
NIO INC	125.100	-5.800	199.200	100.800
BRILLIANCE CHINA AUTOMOTIVE HLDGS	2.260	-5.040	7.300	2.100

SGX (SGD)

Top Gainers				
Name	Last Done	Change Over 5 Days	52 Weeks High	52 Weeks Low
JMH USD	52.700	+1.200	62.100	49.500
DBS	33.590	+0.660	37.490	29.450
UOB	26.660	+0.530	33.330	25.470
VENTURE	16.910	+0.510	19.520	16.240
AZEUS	7.150	+0.450	10.060	5.180

Top Losers				
Name	Last Done	Change Over 5 Days	52 Weeks High	52 Weeks Low
LION-OSPL CHINA L CNY	7.694	-0.780	9.960	7.694
NIO INC. USD OV	16.000	-0.720	25.350	14.200
UOI	6.480	-0.380	7.170	6.480
CORTINA	3.760	-0.240	4.827	2.770
GREAT EASTERN	18.740	-0.220	22.150	18.420

Disclaimer: The information on this page is provided as a service to readers. It does not constitute financial advice and/or any investment recommendations. Past performance is not indicative of future results. We assume no liability for damages resulting from or arising out of the use of such information. It would be best if you did your own research to make your personal investment decisions wisely or consult a licenced investment advisor.

A QUICK GLIMPSE INTO BUDGET 2023



Devanesan Evanson

Chief Executive Officer, Minority **Shareholders Watch** Group

s the 15th General Election (GE15) looms, the tabling of Budget 2023 on 7 October will be closely watched and monitored by all. Faced with the threat of increasing inflationary pressures, as well as the impending election, the government must find ways to strike a balance between ensuring people's wellbeing and economic sustainability. The Budget is expected to be focusing on improving Malaysian's income and social protection, while beefing up the nation's resilience against future shocks and consolidating the government's fiscal position.

A PEOPLE-FRIENDLY BUDGET

In view of current political dynamics and impending election, economists largely expect the Budget 2023 to be people-friendly in the form of prioritising the issue of rising cost of living, especially when headline inflation has started to trend higher. This means the government will likely continue dishing out cash assistances to low income households and bonuses for



civil servants, amid current inflationary pressure. Malaysia's inflation, measured by the consumer price index (CPI), increased 4.7% year-onyear (y-o-y) in August 2022. Notably, August 2022's CPI marked the sixth consecutive month of y-o-y increase since March 2022, as the inflation gauge steadily crept up over the past few months. CPI grew 4.4% in July, 3.4% in June, 2.8% in May, 2.3% in April, and 2.2% in March. As it is, the Producer Price Index (PPI) has also seen a double-digit increase in 1H 2022, attributed to the build-up of cost-push factors such as the persistent uptrend in input costs and distortion from global supply chain disruptions as well as rising global commodity prices.

While Budget 2023 is likely to be market-friendly, the quantum of handouts and pump priming initiatives might be tempered by a shrinking fiscal headroom, arising from higher government operating expenditure and rising fuel subsidy bill. On top of that, the global economic outlook is murky and uncertain as the world might edge towards a recession next year amidst looming geopolitical risks. Commenting on the country's fiscal condition, Finance Minister Tengku Datuk Seri Zafrul Abdul Aziz previously said Malaysia still has some fiscal space to manage the challenges of price pressures given that the country's debt to gross domestic product (GDP) ratio was at 60%. He said although the statutory debt ceiling limit has been increased to 65% of GDP from 60% previously, the government remained steadfast in capping the fiscal deficit target at 6.0% of GDP.

GST TO MAKE A COMEBACK?

The debate on the re-introduction of goods and services tax (GST) was reignited when Prime Minister Ismail Sabri said the government is studying the possibility of reintroducing the tax as part of the major fiscal reforms to strengthen the country's collection capacity, despite the negative perception surrounding the GST. A broad-based consumption tax like GST will definitely contribute to the country's coffer, but the idea of re-introducing GST in an inflationary environment might not necessarily be a good idea, as rightly pointed out by The World Bank. Instead, the Bank believes our government would wait for the right time to launch major revenue reform initiatives such as the GST.

Although the GST is not expected to be re-introduced in Budget 2023, Maybank IB Research foresees the government to begin conveying a message to consumers and businesses on the needs for GST in 2024 or after GE15. In a note dated 25 September 2022, the research house also expects the government to make a transition to 'targeted' from 'blanket' fuel subsidy next year. A prolonged absence of GST would raise the prospect of taxation on wealth and capital gains in the future, adding to Budget 2022's proposed reinstatement of taxation on foreign source income, which is now postponed until 31 December 2026.

Should the GST make a comeback in Budget 2023, Ernst & Young Tax Consultants Sdn Bhd (EY) expects the government to consider a rate of between 4% and 6% following a stringent assessment of the potential revenue that it could collect to support its spending. EY stresses that the GST rate must be reasonable and not burdensome to taxpayers and consumers. In addition, the implementation and compliance of the tax regime should be simplified with minimal disruption to businesses.

This article appeared in the The Observer, a weekly newsletter published by The Minority Shareholders Watch Group (MSWG) and reproduced here with their permission. Do follow MSWG's Twitter account at @MSWGMalaysia and share your thought on their tweets from time to time.



INSIDER ACTIVITY

FRIDAY OCT 07, 2022 **Invest** | 35

DEFINITION: Insider Activity shows the trades made by substantial shareholders or directors of the company. Purchases by the directors and company share buyback may indicate the share price is undervalued and brings confidence to the price trend of the share price.



ShareInvestor WebPro > Fundamental > Insider Trades > click Search tab > Select Bursa > click Stock name > scroll up and leave at <Select Counter> Type Date Range for Announcement Date > click Search

Notice Period is 25 Se	ptember -01	October 2022

Effective Change Date	Stock Name	Buyer/ Seller Name [Classification]	Bought / (Sold) ['000]	No. of Shares After Trade ['000]	
			Total	Total	% Held
28 Sep 2022 - 29 Sep 2022	3A	MR TEO KWEE HOCK [SSH]	394	40,860	8.355
23 Sep 2022 - 26 Sep 2022	ЗА	MR TEO KWEE HOCK [SSH]	-2,193	40,466	8.275
22 Sep 2022 - 22 Sep 2022	3A	PRUDENTIAL PLC [SSH]	800	28,368	5.8
27 Sep 2022 - 27 Sep 2022	ABMB	EMPLOYEES PROVIDENT FUND BOARD [SSH]	210	153,548	9.918
23 Sep 2022 - 23 Sep 2022	ABMB	EMPLOYEES PROVIDENT FUND BOARD [SSH]	-204	153,337	9.905
22 Sep 2022 - 22 Sep 2022	ABMB	EMPLOYEES PROVIDENT FUND BOARD [SSH]	150	153,542	9.918
21 Sep 2022 - 21 Sep 2022	ABMB	EMPLOYEES PROVIDENT FUND BOARD [SSH]	-405	153,392	9.908
22 Sep 2022 - 26 Sep 2022	ADVENTA	MISS KWEK SIEW LENG [DIR/CEO]	154	500	0.327
27 Sep 2022 - 27 Sep 2022	AEON	EMPLOYEES PROVIDENT FUND BOARD [SSH]	18	146,483	10.433
26 Sep 2022 - 26 Sep 2022	AEON	EMPLOYEES PROVIDENT FUND BOARD [SSH]	-115	146,465	10.432
23 Sep 2022 - 23 Sep 2022	AEON	EMPLOYEES PROVIDENT FUND BOARD [SSH]	-317	146,580	10.44
22 Sep 2022 - 22 Sep 2022	AEON	EMPLOYEES PROVIDENT FUND BOARD [SSH]	-857	146,897	10.463
26 Sep 2022 - 26 Sep 2022	AHEALTH	DR KEE KIRK CHIN [SSH]	23	202,484	42.402
26 Sep 2022 - 26 Sep 2022	AHEALTH	DR KEE KIRK CHIN [DIR/CEO]	23	202,484	42.402
26 Sep 2022 - 26 Sep 2022	AHEALTH	MR KEE KIRK CHUEN [DIR/CEO]	23	198,140	41.492
26 Sep 2022 - 26 Sep 2022	AHEALTH	MR KEE KIRK CHUEN [SSH]	23	198,140	41.492
26 Sep 2022 - 26 Sep 2022 26 Sep 2022 - 26 Sep 2022	AHEALTH	MR KEE TAH PENG @ HEE TECK PENG [SSH]	23	197,202	41.492
		MADAM YANG LIEW FANG [SSH]	23		41.296
26 Sep 2022 - 26 Sep 2022	AHEALTH		23	197,202 197,202	41.296
26 Sep 2022 - 26 Sep 2022	AHEALTH	APEX HOLDINGS (PTE) LTD [SSH]		7 1	
26 Sep 2022 - 26 Sep 2022	AHEALTH	DR KEE LOO [SSH]	23	197,202	41.296
26 Sep 2022 - 26 Sep 2022	AHEALTH	XEPA HOLDINGS PTE LTD [SSH]	23	197,202	41.296
26 Sep 2022 - 26 Sep 2022	AHEALTH	XEPA HOLDINGS SDN. BHD. [SSH]	23	194,611	40.753
26 Sep 2022 - 26 Sep 2022	AIRPORT	EMPLOYEES PROVIDENT FUND BOARD [SSH]	200	258,783	15.597
21 Sep 2022 - 21 Sep 2022	AIRPORT	EMPLOYEES PROVIDENT FUND BOARD [SSH]	200	258,583	15.585
28 Sep 2022 - 28 Sep 2022	ALCOM	MR YEOH JIN HOE ("YJH") [DIR/CEO]	1,105	43,637	32.484
28 Sep 2022 - 28 Sep 2022	ALCOM	TOWERPACK SDN. BHD. [SSH]	1,105	43,637	32.484
28 Sep 2022 - 28 Sep 2022	ALCOM	MR YEOH JIN HOE ("YJH") [SSH]	1,105	43,637	32.484
26 Sep 2022 - 26 Sep 2022	ALLIANZ	EMPLOYEES PROVIDENT FUND BOARD [SSH]	25	12,749	7.164
23 Sep 2022 - 23 Sep 2022	ALLIANZ	EMPLOYEES PROVIDENT FUND BOARD [SSH]	3	12,724	7.15
22 Sep 2022 - 22 Sep 2022	ALLIANZ	EMPLOYEES PROVIDENT FUND BOARD [SSH]	62	12,721	7.148
27 Sep 2022 - 27 Sep 2022	AMBANK	EMPLOYEES PROVIDENT FUND BOARD [SSH]	282	360,642	10.89
26 Sep 2022 - 26 Sep 2022	AMBANK	EMPLOYEES PROVIDENT FUND BOARD [SSH]	1,538	360,360	10.881
23 Sep 2022 - 23 Sep 2022	AMBANK	EMPLOYEES PROVIDENT FUND BOARD [SSH]	312	358,822	10.835
22 Sep 2022 - 22 Sep 2022	AMBANK	EMPLOYEES PROVIDENT FUND BOARD [SSH]	1,730	358,510	10.825
21 Sep 2022 - 21 Sep 2022	AMBANK	EMPLOYEES PROVIDENT FUND BOARD [SSH]	999	356,780	10.773
23 Sep 2022 - 26 Sep 2022	AME	MR LIM YOOK KIM [DIR/CEO]	100	120,534	18.814
23 Sep 2022 - 26 Sep 2022	AME	MR LIM YOOK KIM [SSH]	100	120,534	18.814
23 Sep 2022 - 26 Sep 2022	AME	MR LEE CHAI [SSH]	100	119,382	18.634
23 Sep 2022 - 26 Sep 2022	AME	MR LEE CHAI [DIR/CEO]	100	119,382	18.634
23 Sep 2022 - 26 Sep 2022	AME	MR KANG AH CHEE [DIR/CEO]	100	118,072	18.43
23 Sep 2022 - 26 Sep 2022	AME	MR KANG AH CHEE [SSH]	100	118,072	18.43
23 Sep 2022 - 26 Sep 2022	AME	MR LEE SAI BOON [DIR/CEO]	100	43,168	6.738
23 Sep 2022 - 26 Sep 2022	AME	MR LEE SAI BOON [SSH]	100	43,168	6.738
23 Sep 2022 - 23 Sep 2022	AME	MR CHANG TIAN KWANG [DIR/CEO]	30	330	0.052
27 Sep 2022 - 28 Sep 2022	AMEDIA	MR OH TEIK KENG [DIR/CEO]	300	700	0.224
23 Sep 2022 - 23 Sep 2022	AMEREIT	QUEK LENG CHYE [SSH]	64	29,363	5.65
23 Sep 2022 - 23 Sep 2022	AMEREIT	HONG LEONG ASSURANCE BERHAD [SSH]	64	57,270	11.02
23 Sep 2022 - 23 Sep 2022 23 Sep 2022 - 23 Sep 2022	AMEREIT	KWEK HOLDINGS PTE LTD [SSH]	64	29,363	5.65
23 Sep 2022 - 23 Sep 2022 23 Sep 2022 - 23 Sep 2022	AMEREIT	MITSUI SUMITOMO INSURANCE COMPANY LIMITED [SSH]	64	29,363	5.65
23 Sep 2022 - 23 Sep 2022 23 Sep 2022 - 23 Sep 2022	AMEREIT	HL HOLDINGS SDN BHD [SSH]	64	29,363	5.65
23 Sep 2022 - 23 Sep 2022	AMEREIT	HONG LEONG COMPANY (MALAYSIA) BERHAD [SSH]	64	29,363	5.65
23 Sep 2022 - 23 Sep 2022	AMEREIT	HONG LEONG COMPANY (MALAYSIA) BERHAD [SSH]	64	29,363	5.65
23 Sep 2022 - 23 Sep 2022	AMEREIT	GUOLINE CAPITAL ASSETS LIMITED [SSH]	64	29,363	5.65
23 Sep 2022 - 23 Sep 2022	AMEREIT	HLA HOLDINGS SDN BHD [SSH]	64	29,363	5.65
23 Sep 2022 - 23 Sep 2022	AMEREIT	TAN SRI QUEK LENG CHAN [SSH]	64	29,363	5.65
23 Sep 2022 - 23 Sep 2022	AMEREIT	GUOCO GROUP LIMITED [SSH]	64	29,363	5.65
23 Sep 2022 - 23 Sep 2022	AMEREIT	GUOLINE OVERSEAS LIMITED [SSH]	64	29,363	5.65
23 Sep 2022 - 23 Sep 2022	AMEREIT	HONG LEONG INVESTMENT HOLDINGS PTE. LTD. [SSH]	64	29,363	5.65
23 Sep 2022 - 23 Sep 2022	AMEREIT	HONG REALTY (PRIVATE) LIMITED [SSH]	64	29,363	5.65
23 Sep 2022 - 23 Sep 2022	AMEREIT	DAVOS INVESTMENT HOLDINGS PRIVATE LIMITED [SSH]	64	29,363	5.65
23 Sep 2022 - 23 Sep 2022	AMEREIT	KWEK LENG BENG [SSH]	64	29,363	5.65
23 Sep 2022 - 23 Sep 2022	AMEREIT	KWEK LENG KEE [SSH]	64	29,363	5.65
22 Sep 2022 - 22 Sep 2022	AMEREIT	KWEK HOLDINGS PTE LTD [SSH]	198	29,299	5.63
22 Sep 2022 - 22 Sep 2022	AMEREIT	KWEK LENG BENG [SSH]	198	29,299	5.63
22 Sep 2022 - 22 Sep 2022	AMEREIT	HONG LEONG ASSURANCE BERHAD [SSH]	198	57,143	10.98

HONG LEONG FINANCIAL GROUP BERHAD [SSH]

Notice Period is 25 Septe	mber -01 O	ctober 2022			
Effective Change Date	Stock	Buyer/ Seller Name [Classification]	Bought / (Sold) ['000]	No. of Shares After Trade ['000]	
	Name		Total	Total	% Held
22 Sep 2022 - 22 Sep 2022	AMEREIT	HONG LEONG INVESTMENT HOLDINGS PTE. LTD. [SSH]	198	29,299	5.63
22 Sep 2022 - 22 Sep 2022	AMEREIT	DAVOS INVESTMENT HOLDINGS PRIVATE LIMITED [SSH]	198	29,299	5.63
22 Sep 2022 - 22 Sep 2022	AMEREIT	QUEK LENG CHYE [SSH]	198	29,299	5.63
22 Sep 2022 - 22 Sep 2022	AMEREIT	KWEK LENG KEE [SSH]	198	29,299	5.63
22 Sep 2022 - 22 Sep 2022	AMEREIT	HONG REALTY (PRIVATE) LIMITED [SSH]	198	29,299	5.63
22 Sep 2022 - 22 Sep 2022	AMEREIT	HONG LEONG COMPANY (MALAYSIA) BERHAD [SSH]	198	29,299	5.63
22 Sep 2022 - 22 Sep 2022	AMEREIT	GUOLINE CAPITAL ASSETS LIMITED [SSH]	198	29,299	5.63
22 Sep 2022 - 22 Sep 2022	AMEREIT	GUOLINE OVERSEAS LIMITED [SSH]	198	29,299	5.63
22 Sep 2022 - 22 Sep 2022	AMEREIT	GUOCO GROUP LIMITED [SSH]	198	29,299	5.63
22 Sep 2022 - 22 Sep 2022	AMEREIT	MITSUI SUMITOMO INSURANCE COMPANY LIMITED [SSH]	198	29,299	5.63
22 Sep 2022 - 22 Sep 2022	AMEREIT	HLA HOLDINGS SDN BHD [SSH]	198	29,299	5.63
22 Sep 2022 - 22 Sep 2022	AMEREIT	TAN SRI QUEK LENG CHAN [SSH]	198	29,299	5.63
22 Sep 2022 - 22 Sep 2022	AMEREIT	HL HOLDINGS SDN BHD [SSH]	198	29,299	5.63
21 Sep 2022 - 21 Sep 2022	AMEREIT	KWEK LENG BENG [SSH]	1,826	29,101	5.6
21 Sep 2022 - 21 Sep 2022	AMEREIT	KWEK HOLDINGS PTE LTD [SSH]	1,826	29,101	5.6
20 Sep 2022 - 20 Sep 2022	AMEREIT	KWEK LENG BENG [SSH]	27,275	27,275	5.25
20 Sep 2022 - 20 Sep 2022	AMEREIT	KWEK HOLDINGS PTE LTD [SSH]	27,275	27,275	5.25
23 Sep 2022 - 26 Sep 2022	ANCOMNY	DATO SIEW KA WEI [DIR/CEO]	33	190,190	21.804
23 Sep 2022 - 26 Sep 2022	ANCOMNY	DATO' SIEW KA WEI [SSH]	33	190,190	21.804
28 Sep 2022 - 28 Sep 2022	APM	DATO' TAN HENG CHEW [DIR/CEO]	20	104,375	53.391
28 Sep 2022 - 28 Sep 2022	APM	DATO' TAN HENG CHEW [SIN/GEO]	20	96,371	49.296
23 Sep 2022 - 23 Sep 2022	APM	EMPLOYEES PROVIDENT FUND BOARD [SSH]	-67	10,456	5.349
	APM		-150		
22 Sep 2022 - 22 Sep 2022	APM	EMPLOYEES PROVIDENT FUND BOARD [SSH] DATO' TAN HENG CHEW [DIR/CEO]	40	10,523	5.383
22 Sep 2022 - 23 Sep 2022					
22 Sep 2022 - 23 Sep 2022	APM	DATO' TAN HENG CHEW [SSH]	40	96,351	49.286
27 Sep 2022 - 27 Sep 2022	ASTRO	EMPLOYEES PROVIDENT FUND BOARD ("EPF") [SSH]	-2,700	320,393	6.144
26 Sep 2022 - 26 Sep 2022	ASTRO	EMPLOYEES PROVIDENT FUND BOARD ("EPF") [SSH]	-1,116	323,093	6.196
23 Sep 2022 - 23 Sep 2022	ASTRO	EMPLOYEES PROVIDENT FUND BOARD ("EPF") [SSH]	-367	324,209	6.217
22 Sep 2022 - 22 Sep 2022	ASTRO	EMPLOYEES PROVIDENT FUND BOARD ("EPF") [SSH]	-95	324,575	6.224
21 Sep 2022 - 21 Sep 2022	ASTRO	EMPLOYEES PROVIDENT FUND BOARD ("EPF") [SSH]	-1,257	324,671	6.226
15 Aug 2022 - 15 Aug 2022	ATRIUM	QUEK LENG CHYE [SSH]	20,872	20,872	8.5
26 Sep 2022 - 26 Sep 2022	AXREIT	EMPLOYEES PROVIDENT FUND BOARD [SSH]	-0.7	264,586	16.123
29 Sep 2022 - 29 Sep 2022	BAUTO	KUMPULAN WANG PERSARAAN (DIPERBADANKAN) [SSH]	-101	59,095	5.088
28 Sep 2022 - 28 Sep 2022	BAUTO	PRUDENTIAL PLC [SSH]	30	63,807	5.493
27 Sep 2022 - 27 Sep 2022	BAUTO	EMPLOYEES PROVIDENT FUND BOARD [SSH]	-2,549	207,498	17.863
27 Sep 2022 - 27 Sep 2022	BAUTO	PRUDENTIAL PLC [SSH]	200	63,777	5.49
26 Sep 2022 - 26 Sep 2022	BAUTO	EMPLOYEES PROVIDENT FUND BOARD [SSH]	-1,000	210,047	18.083
26 Sep 2022 - 27 Sep 2022	BAUTO	DATO' AMER HAMZAH BIN AHMAD [SSH]	250	173,217	14.913
26 Sep 2022 - 27 Sep 2022	BAUTO	DATO' SRI YEOH CHOON SAN [SSH]	250	172,304	14.834
26 Sep 2022 - 27 Sep 2022	BAUTO	DATO' SRI YEOH CHOON SAN [DIR/CEO]	250	172,304	14.834
26 Sep 2022 - 27 Sep 2022	BAUTO	DATO' LEE KOK CHUAN [DIR/CEO]	250	172,299	14.834
26 Sep 2022 - 27 Sep 2022	BAUTO	DATO' LEE KOK CHUAN [SSH]	250	172,299	14.834
26 Sep 2022 - 27 Sep 2022	BAUTO	DYNAMIC MILESTONE SDN BHD [SSH]	250	168,773	14.53
23 Sep 2022 - 23 Sep 2022	BAUTO	EMPLOYEES PROVIDENT FUND BOARD [SSH]	-805	211,047	18.169
22 Sep 2022 - 22 Sep 2022	BAUTO	EMPLOYEES PROVIDENT FUND BOARD [SSH]	-500	211,852	18.238
23 Sep 2022 - 23 Sep 2022	BAUTO	DATO' AMER HAMZAH BIN AHMAD [SSH]	50	172,967	14.891
23 Sep 2022 - 23 Sep 2022	BAUTO	DATO' SRI YEOH CHOON SAN [SSH]	50	172,054	14.812
23 Sep 2022 - 23 Sep 2022	BAUTO	DATO' SRI YEOH CHOON SAN [DIR/CEO]	50	172,054	14.812
23 Sep 2022 - 23 Sep 2022	BAUTO	DATO' LEE KOK CHUAN [DIR/CEO]	50	172,049	14.812
23 Sep 2022 - 23 Sep 2022	BAUTO	DATO' LEE KOK CHUAN [SSH]	50	172,049	14.812
23 Sep 2022 - 23 Sep 2022	BAUTO	DYNAMIC MILESTONE SDN BHD [SSH]	50	168,523	14.508
22 Sep 2022 - 22 Sep 2022	BAUTO	PRUDENTIAL PLC [SSH]	200	63,577	5.473
21 Sep 2022 - 21 Sep 2022	BAUTO	EMPLOYEES PROVIDENT FUND BOARD [SSH]	-66	212,352	18.281
27 Sep 2022 - 27 Sep 2022	BIMB	EMPLOYEES PROVIDENT FUND BOARD [SSH]	332	298,277	13.839
26 Sep 2022 - 26 Sep 2022	ВІМВ	EMPLOYEES PROVIDENT FUND BOARD [SSH]	500	297,945	13.824
23 Sep 2022 - 23 Sep 2022	BIMB	EMPLOYEES PROVIDENT FUND BOARD [SSH]	-79	297,445	13.801
22 Sep 2022 - 22 Sep 2022	BIMB	EMPLOYEES PROVIDENT FUND BOARD [SSH]	63	297,524	13.804
21 Sep 2022 - 21 Sep 2022	вімв	EMPLOYEES PROVIDENT FUND BOARD [SSH]	39	297,461	13.802
27 Sep 2022 - 27 Sep 2022	BINTAI	ENCIK NOOR AZRI BIN NOOR AZERAI [DIR/CEO]	100	11,400	1.336
27 Sep 2022 - 28 Sep 2022	BJCORP	TAN SRI DATO' SERI VINCENT TAN CHEE YIOUN [DIR/CEO]	1,319	1,963,490	35.43
27 Sep 2022 - 28 Sep 2022	BJCORP	TAN SRI DATO' SERI VINCENT TAN CHEE YIOUN [SSH]	1,319	1,936,221	34.938
23 Sep 2022 - 26 Sep 2022	BJCORP	TAN SRI DATO' SERI VINCENT TAN CHEE YIOUN [DIR/CEO]	600	1,962,171	35.406
23 Sep 2022 - 26 Sep 2022	BJCORP	TAN SRI DATO' SERI VINCENT TAN CHEE YIOUN [SSH]	600	1,934,902	34.914
27 Sep 2022 - 27 Sep 2022	BJFOOD	TAN SRI DATO' SERI VINCENT TAN CHEE YIOUN [SSH]	-180	963,783	54.94
23 Sep 2022 - 23 Sep 2022	BJFOOD	TAN SRI DATO' SERI VINCENT TAN CHEE YIOUN [SSH]	-14,800	963,963	54.95

TAN SRI DATO' SERI VINCENT TAN CHEE VIOLIN [SSH]

Disclaimer: The Information in Insider Activity is extracted from www.shareinvestor.com/fundamental/insider_trades. The information on this page is provided as a service to readers. It does not constitute financial advice and/or any investment recommendations. We assume no liability for damages resulting from or arising out of the use of such information. Whilst every effort is made to ensure accuracy, the information presented is not the official record of shareholder filings. Readers are advised to read the original filings on the Bursa Malaysia website at www.bursamalaysia.com

28 Sep 2022 - 28 Sep 2022

BJLAND

198

29,299







4,069,831 82.712

StromWatch Asia Tele: +65.9817.3378 Email: II.stromasia@gmail.com WWW.STROMWATCH.SWISS

-30,200

Notice Period is 25 Septe	mher -01 O	ectoher 2022				Notice Period is 25 Septe	mher -01 0	October 2022		/	
Notice remod is 25 septe	iniber or o		Bought	No. of S	hares	Notice Ferrou is 25 Septe	iniber or o				hares
	Stock		/ (Sold)	After T	rade		Stock		/ (Sold)	After T	Γrade
Effective Change Date	Name	Buyer/ Seller Name [Classification]	[000]	['00	_	Effective Change Date	Name	Buyer/ Seller Name [Classification]	[000]	['00	-
			Total	Total	% Held				Total	Total	% Held
28 Sep 2022 - 28 Sep 2022	BONIA	MR CHIANG SANG SEM [DIR/CEO]	8	145,130	72.205	23 Sep 2022 - 23 Sep 2022	F&N	EMPLOYEES PROVIDENT FUND BOARD [SSH]	2	48,570	13.242
28 Sep 2022 - 28 Sep 2022	BONIA	DATO' SRI CHIANG FONG SENG [DIR/CEO]	8	5,993	2.982	22 Sep 2022 - 22 Sep 2022	F&N	EMPLOYEES PROVIDENT FUND BOARD [SSH]	-75	48,568	13.242
26 Sep 2022 - 26 Sep 2022	BONIA	MR CHIANG SANG SEM [DIR/CEO]	30	145,122	72.201	28 Sep 2022 - 29 Sep 2022	FAJAR	DATUK SERI LAU KUAN KAM [DIR/CEO]	168	35,720	4.816
26 Sep 2022 - 26 Sep 2022	BONIA	DATO' SRI CHIANG FONG SENG [DIR/CEO]	30	5,985	2.977	26 Sep 2022 - 26 Sep 2022	FAJAR	DATUK SERI LAU KUAN KAM [DIR/CEO]	100	35,551	4.794
26 Sep 2022 - 26 Sep 2022	BORNOIL	JANE BINTI RANJAH [SSH]	-23,000	515,826	5.585	27 Sep 2022 - 27 Sep 2022	FFB	EMPLOYEES PROVIDENT FUND BOARD [SSH]	78	113,426	6.105
26 Sep 2022 - 26 Sep 2022	BORNOIL	AA DAMAI SENTRAL SDN BHD [SSH]	-23,000	515,826	5.585	26 Sep 2022 - 26 Sep 2022	FFB	EMPLOYEES PROVIDENT FUND BOARD [SSH]	-1,000	113,348	6.101
26 Sep 2022 - 26 Sep 2022	BORNOIL	DATO AWANG BIN AHMAD @ AWANG ARIFFIN [SSH]	-23,000	515,826	5.585	23 Sep 2022 - 23 Sep 2022	FFB	EMPLOYEES PROVIDENT FUND BOARD [SSH]	-1,886	114,348	6.154
26 Sep 2022 - 26 Sep 2022	BORNOIL	MT 23 RESOURCES LTD [SSH]	-23,000	515,826	5.585	22 Sep 2022 - 22 Sep 2022	FFB	EMPLOYEES PROVIDENT FUND BOARD [SSH]	-731	116,233	6.256
21 Sep 2022 - 21 Sep 2022	BURSA	EMPLOYEES PROVIDENT FUND BOARD [SSH]	35	79,565	9.831	27 Sep 2022 - 27 Sep 2022	GAMUDA	EMPLOYEES PROVIDENT FUND BOARD (EPF BOARD) [SSH]	-2,082	367,905	14.2
22 Sep 2022 - 22 Sep 2022	CAREPLS	MADAM YEW YEE PENG [DIR/CEO]	56,528	60,528	10.571	26 Sep 2022 - 26 Sep 2022	GAMUDA	EMPLOYEES PROVIDENT FUND BOARD (EPF BOARD) [SSH]	-689	369,987	14.28
22 Sep 2022 - 22 Sep 2022	CAREPLS	MADAM CHAN PEK HARN @ CHAN WAI HAR [SSH]	56,528	34,595	6.041	23 Sep 2022 - 23 Sep 2022	GAMUDA	EMPLOYEES PROVIDENT FUND BOARD (EPF BOARD) [SSH]	-206	370,675	14.31
22 Sep 2022 - 22 Sep 2022	CAREPLS	MR YEW NIENG CHOON [DIR/CEO]	56,528	34,595	6.041	22 Sep 2022 - 22 Sep 2022	GAMUDA	EMPLOYEES PROVIDENT FUND BOARD (EPF BOARD) [SSH]	-396	370,881	14.31
22 Sep 2022 - 22 Sep 2022	CAREPLS	MR YEW NIENG CHOON [SSH]	56,528	34,595	6.041	23 Sep 2022 - 23 Sep 2022	GAMUDA	KUMPULAN WANG PERSARAAN (DIPERBADANKAN) [KWAP]	-756	190,261	7.34
27 Sep 2022 - 29 Sep 2022	CBIP	DATUK LIM CHAI BENG [SSH]	1,751	184,599	38.623	20 00 7 20 20 20 20 20 20 20 20 20 20 20 20 20		[SSH]		,	
27 Sep 2022 - 29 Sep 2022	CBIP	DATUK LIM CHAI BENG [DIR/CEO]	1,751	184,599	38.623	21 Sep 2022 - 21 Sep 2022	GAMUDA	EMPLOYEES PROVIDENT FUND BOARD (EPF BOARD) [SSH]	-680	371,277	14.33
27 Sep 2022 - 27 Sep 2022	CCK-WA	MR LAU LIONG KII [DIR/CEO]	-23	20,958	6.645	27 Sep 2022 - 27 Sep 2022	GBGAQRS	EMPLOYEES PROVIDENT FUND BOARD [SSH]	100	29,784	5.487
30 Sep 2022 - 30 Sep 2022	CFM	DATO' SRI DR PANG CHOW HUAT [SSH]	200	133,386	56.76	23 Sep 2022 - 23 Sep 2022	GBGAQRS	EMPLOYEES PROVIDENT FUND BOARD [SSH]	100	29,684	5.469
26 Sep 2022 - 26 Sep 2022	CFM		4,920	17,212		23 Sep 2022 - 23 Sep 2022	GENP	EMPLOYEES PROVIDENT FUND BOARD [SSH]	-2	112,110	12.496
		CITA REALITI SDN. BHD. [SSH]	-	-	7.324	22 Sep 2022 - 22 Sep 2022	GENP	EMPLOYEES PROVIDENT FUND BOARD [SSH]	-70	112,112	12.496
27 Sep 2022 - 27 Sep 2022	CFM	CITA REALITI SDN. BHD. [SSH]	-200	12,292	5.231	28 Sep 2022 - 28 Sep 2022	GUH	DATUK SERI KENNETH H'NG BAK TEE [DIR/CEO]	183	3,524	1.258
26 Sep 2022 - 26 Sep 2022	CFM	CITA REALITI SDN. BHD. [SSH]	1,350	12,492	5.316	30 Sep 2022 - 30 Sep 2022	HCK-WA	DATO' DIONG TAK CHONG @ TIONG TAK CHONG [DIR/CEO]	9,800	23,018	12.872
26 Sep 2022 - 27 Sep 2022	CHINHIN	DATUK SERI CHIAU BENG TEIK JP [DIR/CEO]	7,000	935,008	52.843	26 Sep 2022 - 26 Sep 2022	HCK-WA	TAN SRI HII CHII KOK [DIR/CEO]	-11,200	71,538	40.007
26 Sep 2022 - 27 Sep 2022	CHINHIN	DATUK SERI CHIAU BENG TEIK JP [SSH]	7,000	935,008	52.843	27 Sep 2022 - 27 Sep 2022	HLBANK	EMPLOYEES PROVIDENT FUND BOARD [SSH]	266	198,049	9.491
29 Sep 2022 - 29 Sep 2022	CIMB	KUMPULAN WANG PERSARAAN (DIPERBADANKAN) [SSH]	1,000	712,099	6.8	26 Sep 2022 - 26 Sep 2022	HLBANK	EMPLOYEES PROVIDENT FUND BOARD [SSH]	657	197,783	9.479
27 Sep 2022 - 27 Sep 2022	CIMB	EMPLOYEES PROVIDENT FUND BOARD [SSH]	1,000	1,506,089	14.38	23 Sep 2022 - 23 Sep 2022	HLBANK	EMPLOYEES PROVIDENT FUND BOARD [SSH]	1,000	197,127	9.447
28 Sep 2022 - 28 Sep 2022	CIMB	KUMPULAN WANG PERSARAAN (DIPERBADANKAN) [SSH]	1,770	711,099	6.79	22 Sep 2022 - 22 Sep 2022	HLBANK	EMPLOYEES PROVIDENT FUND BOARD [SSH]	1,081	196,127	9.399
26 Sep 2022 - 26 Sep 2022	CIMB	EMPLOYEES PROVIDENT FUND BOARD [SSH]	3,046	1,514,667	14.46	30 Sep 2022 - 30 Sep 2022	HUBLINE	DATO RICHARD WEE LIANG HUAT @ RICHARD WEE LIANG	-16,300	1,010,973	23.566
27 Sep 2022 - 27 Sep 2022	CIMB	KUMPULAN WANG PERSARAAN (DIPERBADANKAN) [SSH]	20	709,329	6.78	00 00p 2022	Joenac	CHIAT [SSH]	. 5,000	.,510,973	20.000
23 Sep 2022 - 23 Sep 2022	CIMB	EMPLOYEES PROVIDENT FUND BOARD [SSH]	2,479	1,511,621	14.43	30 Sep 2022 - 30 Sep 2022	HUBLINE	DATO RICHARD WEE LIANG HUAT @ RICHARD WEE LIANG	-16,300	1,010,973	23.566
26 Sep 2022 - 26 Sep 2022	CIMB	KUMPULAN WANG PERSARAAN (DIPERBADANKAN) [SSH]	77	709,310	6.78	00.0	18.50	CHIAT [DIR/CEO]		4.50	CT :
23 Sep 2022 - 23 Sep 2022	CIMB	KUMPULAN WANG PERSARAAN (DIPERBADANKAN) [SSH]	-180	709,233	6.77	30 Sep 2022 - 30 Sep 2022	HUBLINE	BNDM INCORPORATED HOLDINGS SDN. BHD. [SSH]	-16,300	1,010,901	23.564
22 Sep 2022 - 22 Sep 2022	CIMB	EMPLOYEES PROVIDENT FUND BOARD [SSH]	-21,575	1,509,142	14.41	28 Sep 2022 - 28 Sep 2022	HUBLINE	MR ROYSTON LING ING DING [DIR/CEO]	15,000	120,290	2.804
22 Sep 2022 - 22 Sep 2022	CIMB	KUMPULAN WANG PERSARAAN (DIPERBADANKAN) [SSH]	1,500	709,413	6.78	28 Sep 2022 - 28 Sep 2022	HUBLINE	MISS KATRINA LING SHIEK NGEE [DIR/CEO]	15,000	120,290	2.804
21 Sep 2022 - 21 Sep 2022	CIMB	EMPLOYEES PROVIDENT FUND BOARD [SSH]	2,918	1,530,717	14.61	28 Sep 2022 - 28 Sep 2022	HUBLINE	DENNIS LING LI KUANG [DIR/CEO]	15,000	120,290	2.804
20 Sep 2022 - 20 Sep 2022	CIMB	EMPLOYEES PROVIDENT FUND BOARD [SSH]	-1,424	1,527,799	14.59	26 Sep 2022 - 28 Sep 2022	IBHD-PA	TAN SRI LIM KIM HONG [SSH]	139	602,365	83.611
27 Sep 2022 - 27 Sep 2022	CLMT	EMPLOYEES PROVIDENT FUND BOARD [SSH]	396	302,089	13.715	26 Sep 2022 - 28 Sep 2022	IBHD-PA	TAN SRI LIM KIM HONG [DIR/CEO]	139	602,365	83.611
27 Sep 2022 - 27 Sep 2022	CNERGEN	MISS ALWIZAH AL-YAFII BINTI AHMAD KAMAL [DIR/CEO]	-150	120	0.024	27 Sep 2022 - 27 Sep 2022	IGBREIT	EMPLOYEES PROVIDENT FUND BOARD ("EPF BOARD") [SSH]	213	413,497	11.54
26 Sep 2022 - 27 Sep 2022	CNOUHUA	MR CHIN KUAN HAOK @ CHEN KOH FOOK [SSH]	1,165	81,554	12.209	29 Sep 2022 - 29 Sep 2022	IGBREIT	ELIZABETH TAN HUI NING [DIR/CEO]	50	4,754	0.133
29 Sep 2022 - 29 Sep 2022	CYPARK	MR CHUNG CHEE YANG [SSH]	500	55,000	9.341	26 Sep 2022 - 26 Sep 2022	IGBREIT	EMPLOYEES PROVIDENT FUND BOARD ("EPF BOARD") [SSH]	87	413,284	11.534
28 Sep 2022 - 28 Sep 2022	CYPARK	MR CHUNG CHEE YANG [SSH]	1,000	54,500	9.256	27 Sep 2022 - 27 Sep 2022	IHH	EMPLOYEES PROVIDENT FUND BOARD [SSH]	1,432	855,045	9.71
27 Sep 2022 - 27 Sep 2022	CYPARK	MR CHUNG CHEE YANG [SSH]	1,100	53,500	9.086	26 Sep 2022 - 26 Sep 2022	IHH	EMPLOYEES PROVIDENT FUND BOARD [SSH]	520	853,613	9.693
			1,400			23 Sep 2022 - 23 Sep 2022	IHH	EMPLOYEES PROVIDENT FUND BOARD [SSH]	620	853,094	9.688
26 Sep 2022 - 26 Sep 2022	CYPARK	MR CHUNG CHEE YANG [SSH]		52,400	8.899	22 Sep 2022 - 22 Sep 2022	IHH	EMPLOYEES PROVIDENT FUND BOARD [SSH]	891	852,474	9.681
23 Sep 2022 - 23 Sep 2022	CYPARK	MR CHUNG CHEE YANG [SSH]	738	51,000	8.661	21 Sep 2022 - 21 Sep 2022	IHH	EMPLOYEES PROVIDENT FUND BOARD [SSH]	1,683	851,583	9.67
22 Sep 2022 - 22 Sep 2022	D&O	YEOW SEE YUEN [DIR/CEO]	-12	5,701	0.461	27 Sep 2022 - 27 Sep 2022	IJM	URUSHARTA JAMAAH SDN BHD [SSH]	38	216,260	6.14
27 Sep 2022 - 27 Sep 2022	DAYANG	URUSHARTA JAMAAH SDN. BHD. [SSH]	-1,500	64,716	5.59	21 Sep 2022 - 21 Sep 2022	IJM	URUSHARTA JAMAAH SDN BHD [SSH]	45	216,221	6.136
26 Sep 2022 - 26 Sep 2022	DAYANG	URUSHARTA JAMAAH SDN. BHD. [SSH]	-1,200	66,216	5.719	27 Sep 2022 - 27 Sep 2022	INARI	EMPLOYEES PROVIDENT FUND BOARD [SSH]	621	337,468	9.048
23 Sep 2022 - 23 Sep 2022	DAYANG	URUSHARTA JAMAAH SDN. BHD. [SSH]	-1,000	67,416	5.82	27 Sep 2022 - 27 Sep 2022	INARI	DATO' WONG GIAN KUI [DIR/CEO]	-100	50	0.001
22 Sep 2022 - 22 Sep 2022	DAYANG	URUSHARTA JAMAAH SDN. BHD. [SSH]	-1,300	68,416	5.909	26 Sep 2022 - 26 Sep 2022	INARI	EMPLOYEES PROVIDENT FUND BOARD [SSH]	235,047	336,847	9.032
21 Sep 2022 - 21 Sep 2022	DAYANG	URUSHARTA JAMAAH SDN. BHD. [SSH]	-1,000	69,716	6.022		INARI		-		8.958
26 Sep 2022 - 26 Sep 2022	DIGI	EMPLOYEES PROVIDENT FUND BOARD [SSH]	-1,000	1,151,044	14.804	23 Sep 2022 - 23 Sep 2022 26 Sep 2022 - 26 Sep 2022	INARI	EMPLOYEES PROVIDENT FUND BOARD [SSH] KUMPULAN WANG PERSARAAN (DIPERBADANKAN) [SSH]	1,103 -290	334,097 350,463	9.434
28 Sep 2022 - 28 Sep 2022	DLADY	AMANAHRAYA TRUSTEES BERHAD - AMANAH SAHAM BUMIPUTERA [SSH]	3	5,027	7.855						
28 Sep 2022 - 28 Sep 2022	DPHARMA	PERMODALAN NASIONAL BERHAD [SSH]	500	405,597	42.594	21 Sep 2022 - 21 Sep 2022	INARI	EMPLOYEES PROVIDENT FUND BOARD [SSH]	230	332,994	8.968
			500	405,597		28 Sep 2022 - 28 Sep 2022	INNATURE	PRUDENTIAL PLC [SSH]	414	37,827	5.359
28 Sep 2022 - 28 Sep 2022	DPHARMA	YAYASAN PELABURAN BUMIPUTRA [SSH]			42.594	27 Sep 2022 - 27 Sep 2022	INNATURE	PRUDENTIAL PLC [SSH]	2,277	37,413	5.3
23 Sep 2022 - 23 Sep 2022	DPHARMA	EMPLOYEES PROVIDENT FUND BOARD [SSH]	-26	91,725	9.633	27 Sep 2022 - 27 Sep 2022	IOICORP	EMPLOYEES PROVIDENT FUND BOARD [SSH]	-1,646	647,558	10.424
23 Sep 2022 - 23 Sep 2022	DPHARMA	PERMODALAN NASIONAL BERHAD [SSH]	900	405,097	42.541	26 Sep 2022 - 26 Sep 2022	IOICORP	EMPLOYEES PROVIDENT FUND BOARD [SSH]	-54	649,204	10.45
23 Sep 2022 - 23 Sep 2022	DPHARMA	YAYASAN PELABURAN BUMIPUTRA [SSH]	900	405,097	42.541	23 Sep 2022 - 23 Sep 2022	IOICORP	EMPLOYEES PROVIDENT FUND BOARD [SSH]	-1,310	649,258	10.451
22 Sep 2022 - 22 Sep 2022	DPHARMA	EMPLOYEES PROVIDENT FUND BOARD [SSH]	-220	91,751	9.635	22 Sep 2022 - 22 Sep 2022	IOICORP	EMPLOYEES PROVIDENT FUND BOARD [SSH]	-1,000	650,568	10.472
22 Sep 2022 - 22 Sep 2022	DPHARMA	PERMODALAN NASIONAL BERHAD [SSH]	200	404,197	42.447	21 Sep 2022 - 21 Sep 2022	IOICORP	EMPLOYEES PROVIDENT FUND BOARD [SSH]	451	651,568	10.488
22 Sep 2022 - 22 Sep 2022	DPHARMA	YAYASAN PELABURAN BUMIPUTRA [SSH]	200	404,197	42.447	22 Sep 2022 - 23 Sep 2022	IOIPG	MR LEE YEOW SENG [SSH]	568	3,686,362	66.95
23 Sep 2022 - 23 Sep 2022	DRBHCOM	EMPLOYEES PROVIDENT FUND BOARD [SSH]	-616	204,183	10.562	22 Sep 2022 - 23 Sep 2022	IOIPG	MR LEE YEOW SENG [DIR/CEO]	568	3,686,362	66.95
22 Sep 2022 - 22 Sep 2022	DRBHCOM	EMPLOYEES PROVIDENT FUND BOARD [SSH]	-500	204,799	10.594	23 Sep 2022 - 23 Sep 2022	JADEM	DATO SRI CHONG WEI CHUAN [DIR/CEO]	-100	8,743	2.088
28 Sep 2022 - 28 Sep 2022	DSONIC	MR CHEW CHI HONG [SSH]	15,000	145,092	5.073	27 Sep 2022 - 27 Sep 2022	JAG	DATO' NG AIK KEE [SSH]	2,000	151,241	25.435
23 Sep 2022 - 23 Sep 2022	DSONIC	URUSHARTA JAMAAH SDN. BHD. [SSH]	1,685	261,852	9.153	22 Sep 2022 - 22 Sep 2022	JAG	DATO' NG AIK KEE [SSH]	1,000	149,241	25.098
28 Sep 2022 - 28 Sep 2022	ECOFIRS	DATO' TIONG KWING HEE [DIR/CEO]	3,000	78,842	6.742	22 Sep 2022 - 22 Sep 2022	JAG	DATIN TAN SIEW CHING [DIR/CEO]	-1,000	25,611	4.307
28 Sep 2022 - 28 Sep 2022	ECOFIRS	DATO' TIONG KWING HEE [SSH]	3,000	78,842	6.742	29 Sep 2022 - 29 Sep 2022	JIANKUN	MADAM TEH HOOI TYUNG [SSH]	25,000	25,000	8.507
26 Sep 2022 - 27 Sep 2022	ECOFIRS	MR TAN YOU TIONG [SSH]	1,930	164,824	14.096	29 Sep 2022 - 29 Sep 2022	JIANKUN	DATO YONG CHONG LONG [SSH]	24,000	24,000	8.166
26 Sep 2022 - 27 Sep 2022	ECOFIRS	MADAM YEOH SIOK CHOO [SSH]	1,930	81,824	6.998	30 Sep 2022 - 30 Sep 2022	KAREX	MADAM GOH YIN [SSH]	-20,000	140,413	13.329
27 Sep 2022 - 27 Sep 2022	ECONBHD	EMPLOYEES PROVIDENT FUND BOARD [SSH]	213	122,878	8.669	30 Sep 2022 - 30 Sep 2022	KAREX	MADAM GOH YEN YEN [DIR/CEO]	-20,000	133,523	12.675
22 Sep 2022 - 22 Sep 2022	ECONBHD	EMPLOYEES PROVIDENT FUND BOARD [SSH]	400	122,665	8.654	30 Sep 2022 - 30 Sep 2022	KAREX	MADAM GOH YEN YEN [SSH]	-20,000	133,523	12.675
21 Sep 2022 - 21 Sep 2022	ECONBHD	EMPLOYEES PROVIDENT FUND BOARD [SSH]	2,000	122,265	8.625	23 Sep 2022 - 23 Sep 2022	KAREX	MADAM GOH AI NOI [SSH]	373	210,874	20.017
27 Sep 2022 - 27 Sep 2022	EIB	MR WONG CHOI ONG [SSH]	-81	167,045	49.13	23 Sep 2022 - 23 Sep 2022	KAREX	MADAM GOH AI NOI [SSH]	373	210,874	20.017
27 Sep 2022 - 27 Sep 2022	EIB	MR WONG CHOI ONG [DIR/CEO]	-81	167,045	49.13	26 Sep 2022 - 26 Sep 2022	KERJAYA	EMPLOYEES PROVIDENT FUND BOARD [SSH]	34	89,804	7.121
27 Sep 2022 - 27 Sep 2022	EIG	MR RODERICK CHIENG NGEE KAI [SSH]	7	164,183	69.22	22 Sep 2022 - 22 Sep 2022	KERJAYA	EMPLOYEES PROVIDENT FUND BOARD [SSH]	525	89,770	7.119
27 Sep 2022 - 27 Sep 2022	EIG	MR RODERICK CHIENG NGEE KAI [DIR/CEO]	7	164,183	69.22	28 Sep 2022 - 29 Sep 2022	KFIMA	BHR ENTERPRISE SDN BHD [SSH]	50	150,077	53.175
27 Sep 2022 - 27 Sep 2022	EIG	MR BRIAN CHIENG NGEE WEN [DIR/CEO]	7	163,681	69.01	27 Sep 2022 - 29 Sep 2022	KFIMA	DR ROSHAYATI BINTI BASIR [SSH]	74	170,732	60.493
27 Sep 2022 - 27 Sep 2022	EIG	MR BRIAN CHIENG NGEE WEN [SSH]	7	163,681	69.01	27 Sep 2022 - 29 Sep 2022 27 Sep 2022 - 29 Sep 2022	KFIMA	PUAN ROZANA ZETI BINTI BASIR [DIR/CEO]	74	170,732	60.493
27 Sep 2022 - 27 Sep 2022	EIG	MISS JANET CHIENG LING MIN [DIR/CEO]	7	161,803	68.21	27 Sep 2022 - 29 Sep 2022 27 Sep 2022 - 29 Sep 2022	KFIMA	DATIN ROZILAWATI BINTI HAJI BASIR [DIR/CEO]	74	170,732	60.493
27 Sep 2022 - 27 Sep 2022 27 Sep 2022 - 27 Sep 2022	EIG	MISS JANET CHIENG LING MIN [SIN CEO]	7	161,803	68.21				74		
27 Sep 2022 - 27 Sep 2022 27 Sep 2022 - 27 Sep 2022	EIG	MR CHIENG ING HUONG [DIR/CEO]	7	161,483	68.08	27 Sep 2022 - 29 Sep 2022	KFIMA	PUAN ROZANA ZETI BINTI BASIR [SSH]		170,732	60.493
			7			27 Sep 2022 - 27 Sep 2022	KFIMA	SUBUR RAHMAT SDN BHD [SSH]	25	20,655	7.318
27 Sep 2022 - 27 Sep 2022	EIG	MR CHIENG ING HUONG [SSH]		161,483	68.08	26 Sep 2022 - 27 Sep 2022	KFIMA	PUAN ROZANA ZETI BINTI BASIR [DIR/CEO]	90	170,482	60.405
27 Sep 2022 - 27 Sep 2022	EIG	PROVIDENCE CAPITAL SDN BHD [SSH]	7	161,483	68.08	26 Sep 2022 - 27 Sep 2022	KFIMA	DR ROSHAYATI BINTI BASIR [SSH]	90	170,482	60.405
21 Jun 2022 - 22 Jun 2022	EMETALL	MR GOH TING HONG [SSH]	-482	23,091	8.349	26 Sep 2022 - 27 Sep 2022	KFIMA	PUAN ROZANA ZETI BINTI BASIR [SSH]	90	170,482	60.405
21 Jun 2022 - 22 Jun 2022	EMETALL	GRAND EAST METAL (KULIM) SDN. BHD. [SSH]	-482	23,071	8.342	26 Sep 2022 - 27 Sep 2022	KFIMA	DATIN ROZILAWATI BINTI HAJI BASIR [DIR/CEO]	90	170,482	60.405
21 Jun 2022 - 22 Jun 2022	EMETALL	MR WONG CHIN WAH [SSH]	-482	23,071	8.342	26 Sep 2022 - 27 Sep 2022	KFIMA	BHR ENTERPRISE SDN BHD [SSH]	90	150,028	53.158
21 Jun 2022 - 22 Jun 2022	EMETALL	MR PUAH WENG KHIM [SSH]	-482	23,071	8.342	22 Sep 2022 - 23 Sep 2022	KFIMA	DR ROSHAYATI BINTI BASIR [SSH]	6	170,392	60.373
26 Sep 2022 - 26 Sep 2022	ENGKAH	MR EWE ENG KAH [SSH]	100	55,773	47.22	22 Sep 2022 - 23 Sep 2022	KFIMA	DATIN ROZILAWATI BINTI HAJI BASIR [DIR/CEO]	6	170,392	60.373
26 Sep 2022 - 26 Sep 2022	ENGKAH	MR EWE ENG KAH [DIR/CEO]	100	55,773	47.22	22 Sep 2022 - 23 Sep 2022	KFIMA	PUAN ROZANA ZETI BINTI BASIR [DIR/CEO]	6	170,392	60.374
	ENGKAH	MADAM NEOH LAY HWA [SSH]	100	55,773	47.22	22 Sep 2022 - 23 Sep 2022	KFIMA	PUAN ROZANA ZETI BINTI BASIR [SSH]	6	170,392	60.374

Notice Period is 25 Septe	mber -01 O	ctober 2022				Notice Period is 25 Septe	mbe <u>r –01 O</u>	ctober 2022			
			Bought	No. of S						No. of S	
Effective Change Date	Stock	Buyer/ Seller Name [Classification]	/ (Sold) ['000]	After T ['00		Effective Change Date	Stock	Buyer/ Seller Name [Classification]	/ (Sold) ['000]	After T ['00	
Effective change bate	Name	buyer/ selici Name [classification]	Total	Total	%	Effective change bate	Name	bayer/ Selier Name [classification]	Total	Total	%
					Held						Held
22 Sep 2022 - 23 Sep 2022	KFIMA	BHR ENTERPRISE SDN BHD [SSH]	6	149,937	53.126	26 Sep 2022 - 28 Sep 2022	NCT	DATO' SRI YAP NGAN CHOY [DIR/CEO]	287	599,257	56.281
28 Sep 2022 - 28 Sep 2022	KHIND	CHENG PING KEAT [DIR/CEO]	83	23,137	55.037	26 Sep 2022 - 28 Sep 2022	NCT	DATO' YAP FOOK CHOY [DIR/CEO]	287	597,337	56.101
28 Sep 2022 - 28 Sep 2022	KHIND	MR CHENG PING KEAT [SSH]	83	20,892	49.696	26 Sep 2022 - 28 Sep 2022	NCT	DATO' YAP FOOK CHOY [SSH]	287	597,337	56.101
26 Sep 2022 - 28 Sep 2022	KKB	DATO SRI KHO KAK BENG [DIR/CEO]	18	117,815	40.805	26 Sep 2022 - 28 Sep 2022	NCT	YBG YAP CONSOLIDATED SDN. BHD. [SSH]	287	592,550	55.651
26 Sep 2022 - 28 Sep 2022 26 Sep 2022 - 28 Sep 2022	KKB	DATO SRI KHO KAK BENG [SSH]	18	117,327	40.636	23 Sep 2022 - 26 Sep 2022	NCT	DATO: SRI YAP NGAN CHOY [DIR/CEO]	-4,610	598,970	56.254
26 Sep 2022 - 28 Sep 2022 26 Sep 2022 - 28 Sep 2022	KKB	MADAM KHO POH LIN [DIR/CEO] MR KHO POK TONG [DIR/CEO]	18	113,486	39.306 39.17	23 Sep 2022 - 26 Sep 2022 23 Sep 2022 - 26 Sep 2022	NCT	DATO' SRI YAP NGAN CHOY [SSH] DATO' YAP FOOK CHOY [DIR/CEO]	-4,610 -4,610	598,970 597,050	56.254 56.074
26 Sep 2022 - 28 Sep 2022	KKB	MR KHO POK TONG [SSH]	18	113,093	39.17	23 Sep 2022 - 26 Sep 2022	NCT	DATO YAP FOOK CHOY [SSH]	-4,610	597,050	56.074
26 Sep 2022 - 28 Sep 2022	KKB	MADAM KHO POH LIN [SSH]	18	112,886	39.098	23 Sep 2022 - 26 Sep 2022	NCT	YBG YAP CONSOLIDATED SDN. BHD. [SSH]	-4,610	592,264	55.624
26 Sep 2022 - 28 Sep 2022	ККВ	DATIN SRI LIEW MOI FAH [SSH]	18	112,564	38.987	27 Sep 2022 - 27 Sep 2022	NESTCON	MR ONG YONG CHUAN [DIR/CEO]	165	64,846	9.873
26 Sep 2022 - 28 Sep 2022	ККВ	MADAM KHO POH JOO [SSH]	18	112,460	38.951	27 Sep 2022 - 27 Sep 2022	NESTLE	EMPLOYEES PROVIDENT FUND BOARD [SSH]	-30	21,041	8.973
26 Sep 2022 - 28 Sep 2022	KKB	KHO KAK BENG HOLDING COMPANY SDN. BHD. [SSH]	18	112,268	38.884	26 Sep 2022 - 26 Sep 2022	NESTLE	EMPLOYEES PROVIDENT FUND BOARD [SSH]	26	21,071	8.985
27 Sep 2022 - 27 Sep 2022	KLK	EMPLOYEES PROVIDENT FUND BOARD [SSH]	-148	111,260	10.319	23 Sep 2022 - 23 Sep 2022	NESTLE	EMPLOYEES PROVIDENT FUND BOARD [SSH]	-8	21,045	8.974
26 Sep 2022 - 26 Sep 2022	KLK	EMPLOYEES PROVIDENT FUND BOARD [SSH]	707	111,408	10.333	22 Sep 2022 - 22 Sep 2022	NESTLE	EMPLOYEES PROVIDENT FUND BOARD [SSH]	-28	21,053	8.978
23 Sep 2022 - 23 Sep 2022	KLK	EMPLOYEES PROVIDENT FUND BOARD [SSH]	182	110,701	10.268	27 Sep 2022 - 27 Sep 2022	NGGB	DATO' GAN KONG HIOK [SSH]	200	154,604	19.726
22 Sep 2022 - 22 Sep 2022	KLK	EMPLOYEES PROVIDENT FUND BOARD [SSH]	-68	110,519	10.251	29 Sep 2022 - 29 Sep 2022	NIHSIN	MISS KHOO WUAN RU [DIR/CEO]	500	96,203	18.27
28 Sep 2022 - 28 Sep 2022	KOSSAN	MR LIM KUANG YONG [SSH]	422	1,242,936	48.712	29 Sep 2022 - 29 Sep 2022	NIHSIN	MR KHOO CHEE KONG [SSH]	500	95,253	18.09
28 Sep 2022 - 29 Sep 2022	KSSC	MR YAP CHEE KHENG [DIR/CEO]	465	11,746	9.064	26 Sep 2022 - 26 Sep 2022	NIHSIN	MISS KHOO WUAN RU [DIR/CEO]	500	95,703	18.158
28 Sep 2022 - 29 Sep 2022	KSSC	MR YAP CHEE KHENG [SSH]	465	11,746	9.064	26 Sep 2022 - 26 Sep 2022	NIHSIN	MR KHOO CHEE KONG [SSH]	500	94,753	17.978
28 Sep 2022 - 28 Sep 2022	KSSC	DR LIM PANG KIAM [SSH]	18	11,272	8.698	23 Sep 2022 - 27 Sep 2022	NWP	DATO' SRI KEE SOON LING [SSH]	-820	44,002	7.957
26 Sep 2022 - 26 Sep 2022	KSSC	MR YAP CHEE KHENG [DIR/CEO]	201	11,282	8.705	21 Sep 2022 - 21 Sep 2022	оск	EMPLOYEES PROVIDENT FUND BOARD [SSH]	-500	65,967	6.256
26 Sep 2022 - 26 Sep 2022	KSSC	MR YAP CHEE KHENG [SSH]	201	11,282	8.705	26 Sep 2022 - 28 Sep 2022	OCNCASH	MR TAN SIEW CHIN [SSH]	60	138,281	53.022
26 Sep 2022 - 27 Sep 2022	KSSC	DR LIM PANG KIAM [SSH]	177	11,254	8.684	26 Sep 2022 - 28 Sep 2022	OCNCASH	MR TAN SIEW CHIN [DIR/CEO]	60	138,281	53.022
23 Sep 2022 - 23 Sep 2022	KSSC	DR LIM PANG KIAM [SSH]	96	11,078	8.548	26 Sep 2022 - 28 Sep 2022	OCNCASH	MISS CHEN LEE CHEW [SSH]	60	138,281	53.022
23 Sep 2022 - 23 Sep 2022	LBS	DATO' LIM MOOI PANG [DIR/CEO]	50	5,673	0.364	27 Sep 2022 - 27 Sep 2022	ORIENT	EMPLOYEE PROVIDENT FUND BOARD [SSH]	-52	55,473	8.942
21 Sep 2022 - 21 Sep 2022	LBS	TAN SRI DATO' SRI LIM HOCK SAN JP [DIR/CEO]	120	598,442	38.402	23 Sep 2022 - 23 Sep 2022	ORIENT	DATUK LOH KIAN CHONG [DIR/CEO]	-18,000	361,212	58.226
21 Sep 2022 - 21 Sep 2022	LBS	TAN SRI DATO' SRI LIM HOCK SAN JP [SSH]	120	593,689	38.097	23 Sep 2022 - 23 Sep 2022	ORIENT	DATUK LOH KIAN CHONG [SSH]	18,000	361,212	58.226
22 Sep 2022 - 22 Sep 2022	LGMS	UBS AG [SSH]	-3,677	22,828	5.006	23 Sep 2022 - 23 Sep 2022	ORIENT	BOON SIEW SDN. BHD. [SSH]	-9,000	345,334	55.667
22 Sep 2022 - 22 Sep 2022	LGMS	UBS GROUP AG [SSH]	-3,677	22,828	5.006	28 Sep 2022 - 29 Sep 2022	PARAMON	MR CHEW SUN TEONG [DIR/CEO]	-407	945	0.545
26 Sep 2022 - 26 Sep 2022	LITRAK	PUAN NAZLI BINTI MOHD KHIR JOHARI [DIR/CEO]	-20	10	0.002	27 Sep 2022 - 27 Sep 2022	PARAMON	MR CHEW SUN TEONG [DIR/CEO]	40	10,178	1.637
22 Sep 2022 - 22 Sep 2022	MAGNA	MISS TAN CHIN YEN [DIR/CEO]	4,100	10,432	2.598	26 Sep 2022 - 26 Sep 2022	PARLO	MR YAP FU FAH [SSH]	-492	24,354	5.19
29 Sep 2022 - 29 Sep 2022	MAGNI	MR TAN POAY SENG [DIR/CEO]	100	106,388	24.54	26 Sep 2022 - 26 Sep 2022	PARLO	YAN FOONG SDN. BHD. [SSH]	-492	24,354	5.19
26 Sep 2022 - 26 Sep 2022	MAGNI	MR TAN POAY SENG [DIR/CEO]	200	106,288	24.52	27 Sep 2022 - 27 Sep 2022	PBBANK	EMPLOYEES PROVIDENT FUND BOARD [SSH]	491	2,845,795	14.66
28 Sep 2022 - 28 Sep 2022	MALPAC	MR LIM HONG LIANG [DIR/CEO]	45	19,255	25.674	26 Sep 2022 - 26 Sep 2022	PBBANK	EMPLOYEES PROVIDENT FUND BOARD [SSH]	7,152	2,845,304	14.66
28 Sep 2022 - 28 Sep 2022	MALPAC	MR LIM HONG LIANG [SSH]	45	19,255	25.674	23 Sep 2022 - 23 Sep 2022	PBBANK	EMPLOYEES PROVIDENT FUND BOARD [SSH]	5,314	2,838,152	14.62
27 Sep 2022 - 28 Sep 2022	MATANG	MR ANG KIAN YOU [SSH]	1,000	193,580	8.102	22 Sep 2022 - 22 Sep 2022	PBBANK	EMPLOYEES PROVIDENT FUND BOARD [SSH]	-953	2,832,838	14.59
26 Sep 2022 - 26 Sep 2022 23 Sep 2022 - 23 Sep 2022	MAXIS MAXIS	EMPLOYEES PROVIDENT FUND BOARD ('EPF BOARD') [SSH] EMPLOYEES PROVIDENT FUND BOARD ('EPF BOARD') [SSH]	55	928,031	11.852	21 Sep 2022 - 21 Sep 2022 27 Sep 2022 - 27 Sep 2022	PBBANK	EMPLOYEES PROVIDENT FUND BOARD [SSH] EMPLOYEES PROVIDENT FUND BOARD ("EPF BOARD") [SSH]	-52,100 1,575	2,833,790	14.6 8.254
21 Sep 2022 - 21 Sep 2022	MAXIS	EMPLOYEES PROVIDENT FUND BOARD ('EPF BOARD') [SSH]	-54	927,926	11.85	26 Sep 2022 - 26 Sep 2022	PCHEM	EMPLOYEES PROVIDENT FUND BOARD ("EPF BOARD") [SSH]	4,120	658,705	8.234
28 Sep 2022 - 28 Sep 2022	MAYBANK	AMANAHRAYA TRUSTEES BERHAD - AMANAH SAHAM	2,981	3,889,870	32.48	23 Sep 2022 - 23 Sep 2022	PCHEM	EMPLOYEES PROVIDENT FUND BOARD ("EPF BOARD") [SSH]	2,743	654,586	8.182
26 Sep 2022 - 26 Sep 2022	WATDAIN	BUMIPUTERA [SSH]	2,901	3,009,070	32.46	22 Sep 2022 - 22 Sep 2022	PCHEM	EMPLOYEES PROVIDENT FUND BOARD (EPF BOARD') [SSH]	-36,500	651,842	8.148
27 Sep 2022 - 27 Sep 2022	MAYBANK	EMPLOYEES PROVIDENT FUND BOARD [SSH]	-1,458	1,553,420	12.971	21 Sep 2022 - 21 Sep 2022	PCHEM	EMPLOYEES PROVIDENT FUND BOARD ("EPF BOARD") [SSH]	1,434	688,342	8.604
27 Sep 2022 - 27 Sep 2022	MAYBANK	AMANAHRAYA TRUSTEES BERHAD - AMANAH SAHAM BUMIPUTERA [SSH]	1,019	3,886,889	32.455	26 Sep 2022 - 28 Sep 2022	PELIKAN	MR LOO HOOI KEAT [DIR/CEO]	630	104,447	17.315
26 Sep 2022 - 26 Sep 2022	MAYBANK	EMPLOYEES PROVIDENT FUND BOARD [SSH]	3,147	1,554,878	12.983	26 Sep 2022 - 28 Sep 2022	PELIKAN	MR LOO HOOI KEAT [SSH]	630	104,308	17.292
23 Sep 2022 - 23 Sep 2022	MAYBANK	EMPLOYEES PROVIDENT FUND BOARD [SSH]	3,186	1,551,731	12.957	23 Sep 2022 - 23 Sep 2022	PESTECH	MR LIM PAY CHUAN [DIR/CEO]	335	191,542	19.455
22 Sep 2022 - 22 Sep 2022	MAYBANK	EMPLOYEES PROVIDENT FUND BOARD [SSH]	6,000	1,548,545	12.93	23 Sep 2022 - 23 Sep 2022	PESTECH	MR LIM PAY CHUAN [SSH]	335	191,542	19.455
22 Sep 2022 - 22 Sep 2022	MAYBANK	AMANAHRAYA TRUSTEES BERHAD - AMANAH SAHAM	66	3,885,870	32.463	27 Sep 2022 - 27 Sep 2022	PETDAG	EMPLOYEES PROVIDENT FUND BOARD ("EPF BOARD") [SSH]	-93	117,185	11.796
		BUMIPUTERA [SSH]		.,,		27 Sep 2022 - 27 Sep 2022	PETGAS	EMPLOYEES PROVIDENT FUND BOARD [SSH]	-413	285,195	14.413
21 Sep 2022 - 21 Sep 2022	MAYBANK	EMPLOYEES PROVIDENT FUND BOARD [SSH]	5,802	1,542,545	12.887	26 Sep 2022 - 26 Sep 2022	PETGAS	EMPLOYEES PROVIDENT FUND BOARD [SSH]	-193	285,608	14.434
26 Sep 2022 - 26 Sep 2022	MBMR	EMPLOYEES PROVIDENT FUND BOARD [SSH]	-0.2	38,592	9.873	23 Sep 2022 - 23 Sep 2022	PETGAS	EMPLOYEES PROVIDENT FUND BOARD [SSH]	-50	285,801	14.444
23 Sep 2022 - 23 Sep 2022	MBMR	EMPLOYEES PROVIDENT FUND BOARD [SSH]	-348	38,592	9.873	22 Sep 2022 - 22 Sep 2022	PETGAS	EMPLOYEES PROVIDENT FUND BOARD [SSH]	9,750	285,851	14.446
21 Sep 2022 - 21 Sep 2022	MBMR	EMPLOYEES PROVIDENT FUND BOARD [SSH]	-20	38,940	9.962	28 Sep 2022 - 28 Sep 2022	PGB	MR KONG TECK FONG [SSH]	1,260	173,210	28.661
30 Sep 2022 - 30 Sep 2022	MFCB	MR GOH NAN KIOH [SSH]	25	316,315	33.462	28 Sep 2022 - 28 Sep 2022	POHKONG	MADAM LIM MEE HWA [SSH]	300	26,650	6.495
30 Sep 2022 - 30 Sep 2022	MFCB MFCB	MR GOH NAN KIOH [DIR/CEO]	25 25	316,315	33.462	28 Sep 2022 - 28 Sep 2022	POHKONG	MR YEO SENG CHONG [SSH]	300	26,650	6.494
30 Sep 2022 - 30 Sep 2022 30 Sep 2022 - 30 Sep 2022	MFCB	CAMASIA LIMITED [SSH] CAM PROPERTY (MALAYSIA) SDN BHD [SSH]	25	201,502	21.316	28 Sep 2022 - 28 Sep 2022	POHKONG	YEOMAN CAPITAL MANAGEMENT PTE LTD [SSH]	300	22,400	5.459
	MFCB		25	200,017	21.159	28 Sep 2022 - 28 Sep 2022	POHKONG	YEOMAN 3-RIGHTS VALUE ASIA FUND VCC [SSH]	300	21,375	5.209
30 Sep 2022 - 30 Sep 2022 30 Sep 2022 - 30 Sep 2022	MFCB	LAJU RIANG SDN BHD [SSH] RUBBER THREAD INDUSTRIES (M) SDN BERHAD [SSH]	25	200,017	21.159	27 Sep 2022 - 27 Sep 2022	PPB	EMPLOYEES PROVIDENT FUND BOARD [SSH]	-393	149,050	10.477
27 Sep 2022 - 27 Sep 2022	MICROLN	MONTEIRO GERARD CLAIR [DIR/CEO]	788	33,700	3.153	26 Sep 2022 - 26 Sep 2022	PPB	EMPLOYEES PROVIDENT FUND BOARD [SSH]	-466	149,443	10.505
27 Sep 2022 - 27 Sep 2022 27 Sep 2022 - 27 Sep 2022	MICROLN	TAN SRI MAZLAN BIN LAZIM [DIR/CEO]	300	1,400	0.131	23 Sep 2022 - 23 Sep 2022	PPB	EMPLOYEES PROVIDENT FUND BOARD [SSH]	-181	149,909	10.538
27 Sep 2022 - 29 Sep 2022	MIECO	DATO' SRI NG AH CHAI [DIR/CEO]	15,500	620,422	62.042	22 Sep 2022 - 22 Sep 2022	PPB	EMPLOYEES PROVIDENT FUND BOARD [SSH]	-876	150,810	10.55
27 Sep 2022 - 29 Sep 2022	MIECO	DATO' SRI NG AH CHAI [SSH]	15,500	620,422	62.042	30 Sep 2022 - 30 Sep 2022	PTRANS	DATO' CHEONG PEAK SOOI [DIR/CEO]	1,309	10,024	1.434
26 Sep 2022 - 26 Sep 2022	MISC	EMPLOYEES PROVIDENT FUND BOARD [SSH]	350	569,958	12.77	29 Sep 2022 - 29 Sep 2022 28 Sep 2022 - 28 Sep 2022	PTRANS PTRANS	DATO' CHEONG PEAK SOOI [DIR/CEO] DATO' CHEONG PEAK SOOI [DIR/CEO]	338 1,574	8,715 8,376	1.247
23 Sep 2022 - 23 Sep 2022	MISC	EMPLOYEES PROVIDENT FUND BOARD [SSH]	-88	569,608	12.76	28 Sep 2022 - 28 Sep 2022 26 Sep 2022 - 26 Sep 2022	QL	EMPLOYEES PROVIDENT FUND BOARD [SSH]	-591	128,779	1.198 5.292
26 Sep 2022 - 26 Sep 2022	MISC	KUMPULAN WANG PERSARAAN (DIPERBADANKAN) (KWAP)	200	240,361	5.38	26 Sep 2022 - 26 Sep 2022 23 Sep 2022 - 23 Sep 2022	QL QL	EMPLOYEES PROVIDENT FUND BOARD [SSH] EMPLOYEES PROVIDENT FUND BOARD [SSH]	-591 -427	128,779	5.292
00.0 0000	Maa	[SSH]	0.5	F60.633	10.74	23 Sep 2022 - 23 Sep 2022 22 Sep 2022 - 22 Sep 2022	QL	EMPLOYEES PROVIDENT FUND BOARD [SSH]	-2,947	129,371	5.333
22 Sep 2022 - 22 Sep 2022	MISC	EMPLOYEES PROVIDENT FUND BOARD [SSH]	-25	569,696	12.76	21 Sep 2022 - 21 Sep 2022	QL	EMPLOYEES PROVIDENT FUND BOARD [SSH]	-636	132,745	5.455
21 Sep 2022 - 21 Sep 2022	MISC	EMPLOYEES PROVIDENT FUND BOARD [SSH]	88	569,721	12.76	28 Sep 2022 - 28 Sep 2022	RCECAP	TAN SRI AZMAN HASHIM [SSH]	90	428,668	58.531
28 Sep 2022 - 28 Sep 2022	MPHBCAP	TAN SRI DATO' SURIN UPATKOON [SSH]	37	262,153	36.665	28 Sep 2022 - 28 Sep 2022	RCECAP	CLEAR GOAL SDN BHD [SSH]	90	393,272	53.698
28 Sep 2022 - 28 Sep 2022 28 Sep 2022 - 28 Sep 2022	MPHBCAP MPHBCAP	TAN SRI DATO' SURIN UPATKOON [DIR/CEO] CASI MANAGEMENT SDN BHD [SSH]	37	262,153 231,116	36.665	28 Sep 2022 - 28 Sep 2022	RCECAP	CEMPAKA EMPAYAR SDN BHD [SSH]	90	393,272	53.698
28 Sep 2022 - 28 Sep 2022 26 Sep 2022 - 27 Sep 2022	MPHBCAP	TAN SRI DATO' SURIN UPATKOON [SSH]	49	262,116	36.66	28 Sep 2022 - 28 Sep 2022	RCECAP	AMCORP GROUP BERHAD [SSH]	90	393,272	53.698
26 Sep 2022 - 27 Sep 2022 26 Sep 2022 - 27 Sep 2022	MPHBCAP	TAN SRI DATO SURIN UPATKOON [DIR/CEO]	49	262,116	36.66	26 Sep 2022 - 26 Sep 2022	RCECAP	TAN SRI AZMAN HASHIM [SSH]	163	428,578	58.519
26 Sep 2022 - 27 Sep 2022 26 Sep 2022 - 27 Sep 2022	MPHBCAP	CASI MANAGEMENT SDN BHD [SSH]	49	231,079	32.319	26 Sep 2022 - 26 Sep 2022	RCECAP	CLEAR GOAL SDN BHD [SSH]	163	393,182	53.685
22 Sep 2022 - 23 Sep 2022	MPHBCAP	TAN SRI DATO' SURIN UPATKOON [SSH]	113	262,067	36.653	26 Sep 2022 - 26 Sep 2022	RCECAP	CEMPAKA EMPAYAR SDN BHD [SSH]	163	393,182	53.685
22 Sep 2022 - 23 Sep 2022 22 Sep 2022 - 23 Sep 2022	MPHBCAP	TAN SRI DATO SURIN UPATKOON [DIR/CEO]	113	262,067	36.653	26 Sep 2022 - 26 Sep 2022	RCECAP	AMCORP GROUP BERHAD [SSH]	163	393,182	53.685
22 Sep 2022 - 23 Sep 2022	MPHBCAP	CASI MANAGEMENT SDN BHD [SSH]	113	231,030	32.312	22 Sep 2022 - 22 Sep 2022	RCECAP	TAN SRI AZMAN HASHIM [SSH]	77	428,415	58.496
21 Sep 2022 - 21 Sep 2022	МРНВСАР	TAN SRI DATO' SURIN UPATKOON [DIR/CEO]	33	261,954	36.637	22 Sep 2022 - 22 Sep 2022	RCECAP	CLEAR GOAL SDN BHD [SSH]	77	393,019	53.663
21 Sep 2022 - 21 Sep 2022	МРНВСАР	TAN SRI DATO' SURIN UPATKOON [SSH]	33	261,954	36.637	22 Sep 2022 - 22 Sep 2022	RCECAP	AMCORP GROUP BERHAD [SSH]	77	393,019	53.663
21 Sep 2022 - 21 Sep 2022	MPHBCAP	CASI MANAGEMENT SDN BHD [SSH]	33	230,917	32.296	22 Sep 2022 - 22 Sep 2022	RCECAP	CEMPAKA EMPAYAR SDN BHD [SSH]	77	393,019	53.663
29 Sep 2022 - 29 Sep 2022	MYEG	KUMPULAN WANG PERSARAAN (DIPERBADANKAN) [SSH]	2,000	521,249	7.003	29 Sep 2022 - 29 Sep 2022	RHBBANK	KUMPULAN WANG PERSARAAN (DIPERBADANKAN) [SSH]	-122	224,486	5.33
28 Sep 2022 - 28 Sep 2022	MYEG	KUMPULAN WANG PERSARAAN (DIPERBADANKAN) [SSH]	2,000	519,249	6.976	27 Sep 2022 - 27 Sep 2022	RHBBANK	EMPLOYEES PROVIDENT FUND BOARD [SSH]	-37,038	1,716,999	40.764
27 Sep 2022 - 27 Sep 2022	MYEG	KUMPULAN WANG PERSARAAN (DIPERBADANKAN) [SSH]	-5,197	517,249	6.949	28 Sep 2022 - 28 Sep 2022	RHBBANK	KUMPULAN WANG PERSARAAN (DIPERBADANKAN) [SSH]	519	224,608	5.333
26 Sep 2022 - 26 Sep 2022	MYEG	KUMPULAN WANG PERSARAAN (DIPERBADANKAN) [SSH]	628	522,446	7.018	26 Sep 2022 - 26 Sep 2022	RHBBANK	EMPLOYEES PROVIDENT FUND BOARD [SSH]	1,005	1,754,037	41.643
22 Sep 2022 - 22 Sep 2022	MYNEWS	ABERDEEN ASSET MANAGEMENT PLC [SSH]	-260	34,135	5.004	27 Sep 2022 - 27 Sep 2022	RHBBANK	KUMPULAN WANG PERSARAAN (DIPERBADANKAN) [SSH]	1,032	224,089	5.32
22 Sep 2022 - 22 Sep 2022	MYNEWS	ABRDN PLC (FORMERLY KNOWN AS STANDARD LIFE ABER-	-260	34,135	5.004	23 Sep 2022 - 23 Sep 2022	RHBBANK	EMPLOYEES PROVIDENT FUND BOARD [SSH]	1,360	1,753,032	41.619
22 Can 2022 22 Can	MANAGERIC	DEEN PLC) [SSH]	260	24.105	E 004	26 Sep 2022 - 26 Sep 2022	RHBBANK	KUMPULAN WANG PERSARAAN (DIPERBADANKAN) [SSH]	-180	223,057	5.296
22 Sep 2022 - 22 Sep 2022	MYNEWS	ABRDN MALAYSIA SDN BHD (FORMERLY KNOWN AS ABER- DEEN STANDARD INVESTMENTS (MALAYSIA) SDN BHD) [SSH]	-260	34,135	5.004	22 Sep 2022 - 22 Sep 2022	RHBBANK	EMPLOYEES PROVIDENT FUND BOARD [SSH]	-750	1,751,672	41.587
26 Sep 2022 - 28 Sep 2022	NCT	DATO' SRI YAP NGAN CHOY [SSH]	287	599,257	56.281	23 Sep 2022 - 23 Sep 2022	RHBBANK	KUMPULAN WANG PERSARAAN (DIPERBADANKAN) [SSH]	-113	223,237	5.3



ProcessorResidual processorAppeara of the processorAppearation to the processorAppearation	Notice Period is 25 Septe	mber -01 O	ctober 2022			
ProblemProblemJonesJonesJonesJones14 (1972)15 (1972)3 (1972)3 (1972)3 (1972)3 (1972)3 (1972)15 (1972)15 (1972)3 (1972)3 (1972)3 (1972)3 (1972)3 (1972)15 (1972)15 (1972)3 (1972)3 (1972)3 (1972)3 (1972)3 (1972)15 (1972)15 (1972)3 (1972)3 (1972)3 (1972)3 (1972)3 (1972)15 (1972)15 (1972)3 (1972)3 (1972)3 (1972)3 (1972)3 (1972)15 (1972)15 (1972)3 (1972)3 (1972)3 (1972)3 (1972)3 (1972)15 (1972)15 (1972)3 (1972)3 (1972)3 (1972)3 (1972)3 (1972)3 (1972)15 (1972)15 (1972)3 (1972)3 (1972)3 (1972)3 (1972)3 (1972)3 (1972)3 (1972)15 (1972)15 (1972)3 (1972)3 (1972)3 (1972)3 (1972)3 (1972)3 (1972)3 (1972)3 (1972)3 (1972)15 (1972)15 (1972)3 (1972) <th> </th> <th></th> <th></th> <th>Bought</th> <th>No. of S</th> <th>hares</th>				Bought	No. of S	hares
Pers	Effective Change Date	Stock	Purer/Saller Name (Classification)			
NameNameNameNameNameNameNameHancelly Street Control170100100NameNameMarchand170100100NameNameMarchand170100100NameNameMarchand100100100NameNameMarchand100100100NameNameMarchand100100100NameName100100100100100NameName100100100100100NameName100100100100100100NameName100100100100100100NameName100100100100100100NameName100100100100100100NameName100100100100100100NameName100100100100100100NameName100100100100100100100NameName100100100100100100100100NameName100100100100100100100100100NameName100100100100100100100100100100NameName100 <td>Effective Change Date</td> <td>Name</td> <td>Buyer/ Selier Name [Classification]</td> <td></td> <td></td> <td>_</td>	Effective Change Date	Name	Buyer/ Selier Name [Classification]			_
Same Dougle 1969-2019Serent Montane Serent Montane Seren				Total	Total	
Description of the component of the compo	21 Sep 2022 - 21 Sep 2022	RHBBANK	EMPLOYEES PROVIDENT FUND BOARD [SSH]	-3,000	1,752,422	41.605
Property and the property of t	26 Sep 2022 - 26 Sep 2022	SAPIND	MR KOH KOK HOOI [SSH]	57	5,485	7.536
28000000000000000000000000000000000000	23 Sep 2022 - 23 Sep 2022	SAPIND	MR KOH KOK HOOI [SSH]	120	5,428	7.458
Sephenology (1999)CHART PART OF THE PAR	22 Sep 2022 - 22 Sep 2022	SHANG	ABERDEEN ASSET MANAGEMENT PLC [SSH]	-21	32,710	7.434
Post Comment Co	22 Sep 2022 - 22 Sep 2022	SHANG			32,710	7.434
	22 San 2022 - 22 San 2022	SHANG			26.216	5 958
TOP IMPRIMEDIATE PROPRIES PROVIDED PROVIDE	22 3ep 2022 - 22 3ep 2022	SHANG			20,210	3.936
2009 0000000000000000000000000000000000	28 Sep 2022 - 28 Sep 2022	SIME		6,474	2,705,000	39.721
PORT PRINCED BY THE PRINCES STATEMENT STATE	07.0 0000 07.0 0000	CIME		1 000	670.040	0.070
1969 1969						
Sign Per 2012 - Sign Per 2013 - Sign Pe	27 Sep 2022 - 27 Sep 2022	SIME		1,474	2,098,520	39.020
1989 1279-1289 2019SIMPLE STREEMED STREEM	26 Sep 2022 - 26 Sep 2022	SIME	EMPLOYEES PROVIDENT FUND BOARD [SSH]	3,000	674,151	9.9
Commerce of the Commerce of State of TechnologiesCommerce of State of TechnologiesCommerce of State of TechnologiesCommerce of State of State of TechnologiesCommerce of State of State of TechnologiesCommerce of State of S	23 Sep 2022 - 23 Sep 2022	SIME	EMPLOYEES PROVIDENT FUND BOARD [SSH]	3,000	671,151	9.856
Compound 1000 Marmoni (Minchia) Minchia) Minchia Minch	22 Sep 2022 - 22 Sep 2022	SIME	EMPLOYEES PROVIDENT FUND BOARD [SSH]	1,209	668,151	9.812
SSS 0000000000000000000000000000000000	21 Sep 2022 - 21 Sep 2022	SIME	EMPLOYEES PROVIDENT FUND BOARD [SSH]	4,000	666,942	9.794
250 (1980) 2017 (1980) 2017 (1980) 2018 (1980) 2019 (19	27 Sep 2022 - 27 Sep 2022	SIMEPROP	EMPLOYEES PROVIDENT FUND BOARD [SSH]	2,180	619,601	9.11
SPS PREZIONER OR SPREMEKARMELAN MANDE PERSANAM (PERSANAM PORT PERSANAM POR	29 Sep 2022 - 29 Sep 2022	SKPRES	KUMPULAN WANG PERSARAAN (DIPERBADANKAN) [SSH]	150	130,699	8.365
		SKPRES		-1.000	130.549	8.356
Sep 2007-19 beg 2002-10 GOOD BOTTO SERICIPAS DESCRIPTION PRINCIPATION PRINCIPA			, , , , , , , , , , , , , , , , , , , ,			
May Depart of the protocol of the proto						
2019 CONTRIBUTION OF THE PRESENCE OF T						
2009 DESCRIPTIONS ASSESSMENT SERVICES SERVI						
369 SERVER 2007 2017 58 99 2022 10 SIRCE ADMINISTRATION (SIGN) 2,000 1 2,000 1 1	28 Sep 2022 - 28 Sep 2022	SNC	MR ERIC SOW YONG SHING [SSH]	2,000	23,843	10.289
1969 1972 1989 2022 2019 2022	28 Sep 2022 - 28 Sep 2022	SNC	MISS EMILY SOW MEI CHET [SSH]	2,000	23,843	10.289
95 Sept 2002 22 7 Sep 2022 30 SPD MARK MERDANIONAL PEET DISNOS 150 SPD MARK MERDANIONAL PEED DISNOS	28 Sep 2022 - 28 Sep 2022	SNC	MR EDWARD SOW YUEN SENG [SSH]	2,000	23,843	10.289
Per	28 Sep 2022 - 28 Sep 2022	SNC	DATIN SRI CHU KIM GUEK [SSH]	2,000	23,843	10.289
35 Sept 2200 22 20 500 220 20 0000000 000000000	27 Sep 2022 - 27 Sep 2022	SOP	AGAPE INTERNATIONAL PTE LTD [DIR/CEO]	5,310	98,910	11.11
95 SET IMEDITAL PROPRIET PROVIDENT FLAND BOARD SIRGH 50 MICH 1999 (1992) 61 MICH 2009 (1992)						
25 Sep 2022 27 Sep 2022 1 SANNAY SEP 2012 28 SEP 2022 20 SANNAY DEPARTS PROVIDENT FUND BOARD SSHI 2014 40,000		SPSETIA				5.449
Separation Sep						
23 23 23 23 24 24 24 25 25 25 25 25						
25 26 26 27 28 28 28 28 28 28 28						
21 Sep 2022-21 Sep 2022 SAMMAY MARCOVERS PROVIDENT FUND BOADD [SS] 407.54 407.54 3.8 28 Sep 2022-22 Sep 2022 SWERNITAD LOYONG BUDI HEA [DIRECTO] 55 67.38 31.32 28 Sep 2022-22 Sep 2022 SWERNITAD LOYONG BUDI HEA [DIRECTO] 155 67.88 31.32 28 Sep 2022-22 Sep 2022 TORIGORA ANY SON DATE (SEP) 155 67.483 31.32 28 Sep 2022-27 Sep 2022 TORIGORA ANY SED ATTAK SERI TAN KEAN BOORI [SS] 377 144.47 15.22 28 Sep 2022-27 Sep 2022 TANION DATA SED ATTAK SERI TAN KEAN BOORI [SS] 41 1400 19.08 28 Sep 2022-29 Sep 2022 TANION DATA SED ATTAK SERI TAN KEAN BOORI [SS] 41 1400 19.08 19.08 28 Sep 2022-29 Sep 2022 TANION DATUM AMARA BEDIL HAMBER SIRH HAIR SERVIN [SS] 60 150,255 30.00 28 Sep 2022-29 Sep 2022-21 TANION DATUM AMARA BEDIL HAMBER SIRH HAIR SERVIN [SS] 60 150,255 30.00 28 Sep 2022-29 Sep 2022-22 TANION DATUM ON SERVIN (SS EP) (SS EP) (SS EP) 40 150,255 </td <td></td> <td></td> <td></td> <td></td> <td></td> <td></td>						
28 Sep 2022 22 Sep 2022 23 Sep 2022 30 SWEATH DATO WORK SUD HEA [BIRT COLOR 10] 55 0 87.38 1 31.32 1 25 2 25 20 2022 27 Sep 2022 30 SWEATH DATO WORK SUD HEA [BIRT COLOR 10] 55 0 87.38 1 31.33 1 25 Sep 2022 27 Sep 2022 30 SWEATH DATO WORK SUD HEA [BIRT COLOR 10] 55 0 87.38 1 31.33 1 25 Sep 2022 27 Sep 2022 1 75 CALL 20 4 74 MINE DATO WORK SUD HEA [BIRT COLOR 10] 57 0 1 44.475 1 31.33 1 25 Sep 2022 27 Sep 2022 1 75 CALL 20 4 74 MINE DATO WORK SUD HEA [SIRT] 4 1 4 4 14.00 1 31.33 1 31	22 Sep 2022 - 22 Sep 2022	SUNWAY	EMPLOYEES PROVIDENT FUND BOARD [SSH]	227		8.31
20 2012 21 22 23 23 23 23 23	21 Sep 2022 - 21 Sep 2022	SUNWAY	EMPLOYEES PROVIDENT FUND BOARD [SSH]	500	407,546	8.34
27 Sep 2022 - 27 Sep 2022 SWOPLIT DATO WONG KUO HEA (BIRCEO) 185 87.483 31.33 33	28 Sep 2022 - 28 Sep 2022	SWKPLNT	DATO WONG KUO HEA [DIR/CEO]	55	87,538	31.372
27 Sep 2002 - 77 Sep 2002	28 Sep 2022 - 28 Sep 2022	SWKPLNT	DATO WONG KUO HEA [SSH]	55	87,538	31.372
27 28 2022 - 27 28 29 2022 75 2022 7	27 Sep 2022 - 27 Sep 2022	SWKPLNT	DATO WONG KUO HEA [DIR/CEO]	155	87,483	31.353
27 28 2022 - 27 28 29 2022 75 2022 7	27 Sep 2022 - 27 Sep 2022	SWKPLNT	DATO WONG KUO HEA [SSH]	155	87,483	31.353
27 Sup 2022 - 27 Sup 2022 77 Sup 2024 77 Sup 2024 77 Sup 2022 - 28 Sup 2022 - 28 Sup 2022 77 Sup 202	27 Sep 2022 - 27 Sep 2022	T7GLOBAL	TAN SRI DATUK SERI TAN KEAN SOON [SSH]	377	144,475	19.532
23 Sep 2002-26 Sep 20022 TAGE T						
23 Sep 2022 - 26 Sep 2022						
20 Sep 2022 - 20 Sep 2022						
29 Sep 2022 - 29 Sep 2022						
29 Sep 2022 - 29 Sep 2022 TAANN DATO WONG KUO HEA [SH] -94 128,333 29.14 29 Sep 2022 - 29 Sep 20222 TAANN DATO WONG KUO HEA [SH] -94 128,333 29.14 27 Sep 2022 - 27 Sep 2022 TAANN DATO WONG KUO HEA [SH] 200 132,257 30.026 27 Sep 2022 - 27 Sep 2022 TAANN DATO WONG KUO HEA [SH] 200 128,447 29.161 26 Sep 2022 - 28 Sep 2022 TAANN DATO WONG KUO HEA [DIR/CEO] 100 132,657 29.981 25 Sep 2022 - 28 Sep 2022 TAANN DATO WONG KUO HEA [DIR/CEO] 80 131,957 29.981 23 Sep 2022 - 28 Sep 2022 TAANN DATO WONG KUO HEA [SH] 60 128,447 29.093 23 Sep 2022 - 28 Sep 2022 TARI DATO SIR ADDREW LIME ENG GUAN [DIR/CEO] 392 199,407 52.554 28 Sep 2022 - 28 Sep 2022 TARI DATO SIR ADDREW LIME ENG GUAN [SH] 210 198,924 52.427 28 Sep 2022 - 28 Sep 2022 TARI DATO SIR ADDREW LIME ENG GUAN [SH] 210 194,399 51.245 28 Sep 2022 - 28 Sep 2022 <td>29 Sep 2022 - 29 Sep 2022</td> <td>TAANN</td> <td>DATUK AMAR ABDUL HAMED BIN HAJI SEPAWI [SSH]</td> <td>6</td> <td>150,053</td> <td>34.066</td>	29 Sep 2022 - 29 Sep 2022	TAANN	DATUK AMAR ABDUL HAMED BIN HAJI SEPAWI [SSH]	6	150,053	34.066
29 Sep 2022 - 29 Sep 2022 TAANN DATO WONG KUO HEA ISSH	29 Sep 2022 - 29 Sep 2022	TAANN	DATUK AMAR ABDUL HAMED BIN HAJI SEPAWI [DIR/CEO]	6	150,053	34.066
27 Sep 2022 - 27 Sep 2022 TAANN DATO WONG KUO HEA [DIRI/CEO] 20 132,257 30,026 27 Sep 2022 - 27 Sep 2022 TAANN DATO WONG KUO HEA [SISH] 20 128,447 29,161 28 Sep 2022 - 28 Sep 2022 TAANN DATO WONG KUO HEA [SISH] 100 132,657 29,958 28 Sep 2022 - 28 Sep 2022 TAANN DATO WONG KUO HEA [SISH] 100 128,447 29,116 28 Sep 2022 - 28 Sep 2022 TAANN DATO WONG KUO HEA [SISH] 80 128,147 29,958 28 Sep 2022 - 28 Sep 2022 TAAI DATO WONG KUO HEA [SISH] 80 128,147 29,958 28 Sep 2022 - 28 Sep 2022 TAFI DATO SIR ANDREW LIME RIG GUAN [ISH] 392 199,407 52,554 28 Sep 2022 - 28 Sep 2022 TAFI DATO SIR WONG SZE CHIEN [ISHCPC] 210 198,924 52,427 28 Sep 2022 - 28 Sep 2022 TAFI DATO SIR WONG SZE CHIEN [ISHCPC] 210 198,924 52,427 28 Sep 2022 - 28 Sep 2022 TAFI DATO SIR ALDREW LIME RIG GUAN [ISHCPC] 210 194,399 51,234 28 Sep 2022 - 28	29 Sep 2022 - 29 Sep 2022	TAANN	DATO WONG KUO HEA [DIR/CEO]	-94	132,163	30.005
27 Sep 2022 - 27 Sep 2022 TAANN DATO WONG KUO HEA ISSHI] 100 132.057 29.81 26 Sep 2022 - 26 Sep 2022 TAANN DATO WONG KUO HEA [DIR/CEO] 100 132.057 29.81 26 Sep 2022 - 26 Sep 2022 TAANN DATO WONG KUO HEA [DIR/CEO] 100 128.247 29.11 27 Sep 2022 - 28 Sep 2022 TAANN DATO WONG KUO HEA [DIR/CEO] 80 1319.57 29.88 28 Sep 2022 - 28 Sep 2022 TAANN DATO WONG KUO HEA [SINI] 80 128.147 29.093 28 Sep 2022 - 28 Sep 2022 TAANN DATO WONG KUO HEA [SINI] 80 128.147 29.093 28 Sep 2022 - 28 Sep 2022 TAAN DATO WONG KUO HEA [SINI] 80 199.407 52.554 28 Sep 2022 - 28 Sep 2022 TAAI DATO SINI KONG SZE CHIEN [DIR/CEO] 392 199.407 52.554 28 Sep 2022 - 28 Sep 2022 TAAI DATO SINI KONG SZE CHIEN [SINI] 392 199.407 52.542 28 Sep 2022 - 28 Sep 2022 TAAI DATO SINI KONG SZE CHIEN [SINI] 210 198.924 52.427 28 Sep 2022 - 28 Sep 2022 TAAI DATO SINI KONG SZE CHIEN [SINI] 210 198.924 52.427 28 Sep 2022 - 28 Sep 2022 TAAI DATO SINI KONG SZE CHIEN [SINI] 210 194.399 51.234 28 Sep 2022 - 28 Sep 2022 TAAI DATO SINI KONG SZE CHIEN [SINI] 210 194.399 51.234 28 Sep 2022 - 28 Sep 2022 TAAI DATO SINI KALAN BINI AZMI [BIR/CEO] 210 194.399 51.234 28 Sep 2022 - 28 Sep 2022 TAAI DATO SINI AZMA BINI AZMI [BIR/CEO] 210 194.399 51.234 28 Sep 2022 - 28 Sep 2022 TAAI DATO SINI KALAN BINI AZMI [BIR/CEO] 210 199.015 52.451 28 Sep 2022 - 28 Sep 2022 TAAI DATO SINI KALAN BINI AZMI [BIR/CEO] 210 199.015 52.451 28 Sep 2022 - 27 Sep 2022 TAAI DATO SINI KANDEW LIMENG GUAN [BIR/CEO] 210 198.734 52.322 28 Sep 2022 - 27 Sep 2022 TAAI DATO SINI KONG SZE CHIEN [SINI] 100 198.714 52.372 28 Sep 2022 - 27 Sep 2022 TAAI DATO SINI KONG SZE CHIEN [SINI] 100 198.714 52.372 28 Sep 2022 - 27 Sep 2022 TAAI DATO SINI KONG SZE CHIEN [SINI] 100 198.714 52.372 28 Sep 2022 - 27 Sep 2022 TAAI DATO SINI KONG SZE CHIEN [SINI] 100 198.714 52.372 28 Sep 2022 - 27 Sep 2022 TAAI DATO SINI KONG SZE CHIEN [SINI] 100 198.714 52.372 28 Sep 2022 - 27 Sep 2022 TAAI DATO SINI KONG SZE CHIEN [SINI] 100 198.714 52.372 28 Sep 2022 - 27 Sep 2022 TAAI DATO SINI KONG SZE CHIEN [SINI] 100 198.714 52.372 28 Sep 2022 -	29 Sep 2022 - 29 Sep 2022	TAANN	DATO WONG KUO HEA [SSH]	-94	128,353	29.14
26 Sep 2022 - 26 Sep 2022 TAANN DATO WONG KUO HEA [DIR/CEO] 100 132,057 29,981 26 Sep 2022 - 26 Sep 2022 - TAANN DATO WONG KUO HEA [SISH] 100 128,247 29,16 23 Sep 2022 - 23 Sep 2022 - TAANN DATO WONG KUO HEA [SISH] 80 131,957 29,993 28 Sep 2022 - 28 Sep 2022 - TAANN DATO WONG KUO HEA [SISH] 80 131,957 29,993 28 Sep 2022 - 28 Sep 2022 - TAARI DATO 'SRI ANDREW LIM ENG GUAN [SISH] 392 199,407 52,54 28 Sep 2022 - 28 Sep 2022 - TAFI DATO 'SRI WONG SZE CHIEN [SISH] 210 198,924 52,427 28 Sep 2022 - 28 Sep 2022 - TAFI DATO 'SRI WONG SZE CHIEN [SISH] 210 194,399 51,234 28 Sep 2022 - 28 Sep 2022 - TAFI DATO 'SRI WONG SZE CHIEN [SISH] 210 194,399 51,234 28 Sep 2022 - 28 Sep 2022 - TAFI DATO 'SRI AZLAN BIN AZMI [SINHO] 210 194,399 51,234 26 Sep 2022 - 27 Sep 2022 - TAFI DATO 'SRI WALD SINHONG SZE CHIEN [SISH] 211 199,015 52,451 26 Sep 2022 - 27 Sep 2022 - TAFI DATO 'SRI WONG SZE CHIEN [SISH] 100 198,714	27 Sep 2022 - 27 Sep 2022	TAANN	DATO WONG KUO HEA [DIR/CEO]	200	132,257	30.026
26 Sep 2022 - 26 Sep 2022 TAANN DATO WONG KUD HEA [SSH] 100 128,247 29,116 23 Sep 2022 - 23 Sep 2022 TAANN DATO WONG KUD HEA [SIRCEO] 80 131,957 29,98 23 Sep 2022 - 23 Sep 2022 TAANN DATO WONG KUD HEA [SISH] 80 128,147 29,094 28 Sep 2022 - 28 Sep 2022 TAFI DATO' SRI ANDREW LIME ENG GUAN [DIR/CEO] 392 199,407 52,554 28 Sep 2022 - 28 Sep 2022 TAFI DATO' SRI WONG SZE CHIEN [DIR/CEO] 210 199,924 52,427 28 Sep 2022 - 28 Sep 2022 TAFI DATO' SRI WONG SZE CHIEN [DIR/CEO] 210 199,924 52,427 28 Sep 2022 - 28 Sep 2022 TAFI DATO' SRI WONG SZE CHIEN [DIR/CEO] 210 194,399 51,234 28 Sep 2022 - 28 Sep 2022 TAFI DATO' SRI ANDREW LIM ENG GUAN [DIR/CEO] 211 199,015 52,451 26 Sep 2022 - 27 Sep 2022 TAFI DATO' SRI ANDREW LIM ENG GUAN [SISH] 211 199,015 52,451 26 Sep 2022 - 27 Sep 2022 TAFI DATO' SRI WONG SZE CHIEN [DIR/CEO] 210 194,399 51,234	27 Sep 2022 - 27 Sep 2022	TAANN	DATO WONG KUO HEA [SSH]	200	128,447	29.161
26 Sep 2022 - 26 Sep 2022 TAANN DATO WONG KUO HEA [SSH] 100 182,477 29,116 23 Sep 2022 - 23 Sep 2022 TAANN DATO WONG KUO HEA [DIR/CEO] 80 131,957 29,98 23 Sep 2022 - 23 Sep 2022 TAANN DATO WONG KUO HEA [ISIN] 80 128,147 29,094 28 Sep 2022 - 28 Sep 2022 TAFI DATO' SRI ANDREW LIME GIG GUAN [ISIN] 392 199,407 52,54 28 Sep 2022 - 28 Sep 2022 TAFI DATO' SRI WONG SZE CHIEN [DIR/CEO] 210 199,924 52,427 28 Sep 2022 - 28 Sep 2022 TAFI DATO' SRI WONG SZE CHIEN [DIR/CEO] 210 199,924 52,427 28 Sep 2022 - 28 Sep 2022 TAFI DATO' SRI ANDREW LIME ENG GUAN [SISH] 210 194,399 51,244 28 Sep 2022 - 28 Sep 2022 TAFI DATO' SRI ANDREW LIME ENG GUAN [SISH] 210 194,399 51,244 28 Sep 2022 - 28 Sep 2022 TAFI DATO' SRI ANDREW LIME ENG GUAN [SISH] 211 199,015 52,451 26 Sep 2022 - 27 Sep 2022 TAFI DATO' SRI WONG SZE CHIEN [DIR/CEO] 100 196,714 52,372	26 Sep 2022 - 26 Sep 2022	TAANN	DATO WONG KUO HEA [DIR/CEO]	100	132,057	29.981
23 Sep 2022 - 23 Sep 2022 TAANN DATO WONG KUD HEA [DIR/CEO] 80 131,957 29 595 23 Sep 2022 - 28 Sep 2022 TAANN DATO WONG KUD HEA [SH] 80 128,147 29.093 28 Sep 2022 - 28 Sep 2022 TAFI DATO 'SRI ANDREW LIM ENG GUAN [DIR/CEO] 392 199,407 25.554 28 Sep 2022 - 28 Sep 2022 TAFI DATO 'SRI WONG SZE CHIEN [DIR/CEO] 210 198,924 52.427 28 Sep 2022 - 28 Sep 2022 TAFI DATO 'SRI WONG SZE CHIEN [SH] 210 194,399 51.234 28 Sep 2022 - 28 Sep 2022 TAFI DATO 'SRI AZLAN BIN AZMI [DIR/CEO] 210 194,399 51.234 28 Sep 2022 - 28 Sep 2022 TAFI DATO 'SRI AZLAN BIN AZMI [DIR/CEO] 211 199,015 52.451 26 Sep 2022 - 27 Sep 2022 TAFI DATO 'SRI ANDREW LIM ENG GUAN [DIR/CEO] 211 199,015 52.451 26 Sep 2022 - 27 Sep 2022 TAFI DATO 'SRI WONG SZE CHIEN [SH] 100 198,714 52.372 26 Sep 2022 - 27 Sep 2022 TAFI DATO 'SRI WONG SZE CHIEN [DIR/CEO] 100 190,001 52.451	26 Sep 2022 - 26 Sep 2022	TAANN	DATO WONG KUO HEA [SSH]	100	128,247	29.116
23 Sep 2022 - 28 Sep 2022 TAFI						
28 Sep 2022 - 28 Sep 2022 TAFI DATO SRI ANDREW LIM ENG GUAN [DIR/CEO] 392 199,407 52 554 28 Sep 2022 - 28 Sep 2022 TAFI DATO SRI ANDREW LIM ENG GUAN [SSH] 392 199,407 52 554 28 Sep 2022 - 28 Sep 2022 TAFI DATO SRI WONG SZE CHIEN [ISH] 210 198,924 52 427 28 Sep 2022 - 28 Sep 2022 TAFI DATO SRI AZLAN BIN AZMI [ISH] 210 194,399 51 234 28 Sep 2022 - 28 Sep 2022 TAFI DATO SRI AZLAN BIN AZMI [DIR/CEO] 210 194,399 51 234 28 Sep 2022 - 28 Sep 2022 TAFI DATO SRI AZLAN BIN AZMI [DIR/CEO] 211 199,015 52 451 26 Sep 2022 - 28 Sep 2022 TAFI DATO SRI ANDREW LIM ENG GUAN [SH] 211 199,015 52 451 26 Sep 2022 - 27 Sep 2022 TAFI DATO SRI WONG SZE CHIEN [SH] 100 198,714 52 372 26 Sep 2022 - 27 Sep 2022 TAKAPIL EMPLOYEES PROVIDENT FUND BOARD [SH] 100 198,714 52 372 27 Sep 2022 - 27 Sep 2022 TAKAPIL EMPLOYEES PROVIDENT FUND BOARD [SH] 65 100,433 11 996						
28 Sep 2022 - 28 Sep 2022 TAFI DATO SRI ANDREW LIM ENG GUAN [SSH] 392 19,407 \$2,55 28 Sep 2022 - 28 Sep 2022 TAFI DATO SRI WONG SZE CHEN [IDRICEO] 210 198,924 \$2,427 28 Sep 2022 - 28 Sep 2022 TAFI DATO SRI WONG SZE CHEN [ISSH] 210 198,924 \$2,427 28 Sep 2022 - 28 Sep 2022 TAFI DATO SRI AZLAN BIN AZMI [ISSH] 210 194,399 \$1,234 28 Sep 2022 - 28 Sep 2022 TAFI DATO SRI AZLAN BIN AZMI [IDRICEO] 211 199,015 \$2,451 26 Sep 2022 - 28 Sep 2022 TAFI DATO SRI ANDREW LIM ENG GUAN [ISKH] 211 199,015 \$2,451 26 Sep 2022 - 27 Sep 2022 TAFI DATO SRI WONG SZE CHEN [ISKH] 100 198,714 \$2,372 26 Sep 2022 - 27 Sep 2022 TAFI DATO SRI WONG SZE CHEN [DIR/CEO] 100 198,714 \$2,372 26 Sep 2022 - 27 Sep 2022 TAKAFUL EMPLOYEES PROVIDENT FUND BOARD [SSH] 344 100,727 12,03 27 Sep 2022 - 28 Sep 2022 TAKAFUL EMPLOYEES PROVIDENT FUND BOARD [SSH] 35 100,438 11,989 </td <td></td> <td></td> <td></td> <td></td> <td></td> <td></td>						
28 Sep 2022 - 28 Sep 2022 TAFI DATO'SRI WONG SZE CHIEN [DIR/CEO] 210 198,924 52.427 28 Sep 2022 - 28 Sep 2022 TAFI DATO'SRI WONG SZE CHIEN [SSH] 210 198,924 52.427 28 Sep 2022 - 28 Sep 2022 TAFI DATO'SRI AZLAN BIN AZMI [BIRCEO] 210 194,399 51.234 28 Sep 2022 - 28 Sep 2022 TAFI DATO'SRI AZLAN BIN AZMI [BIRCEO] 211 199,015 52.451 26 Sep 2022 - 26 Sep 2022 TAFI DATO'SRI ANDREW LIM ENG GUAN [SSH] 211 199,015 52.451 26 Sep 2022 - 27 Sep 2022 TAFI DATO'SRI WONG SZE CHIEN [SSH] 100 198,714 52.372 26 Sep 2022 - 27 Sep 2022 TAFI DATO'SRI WONG SZE CHIEN [SSH] 100 198,714 52.372 26 Sep 2022 - 27 Sep 2022 TAFI DATO'SRI WONG SZE CHIEN [SSH] 100 100 198,714 52.372 26 Sep 2022 - 27 Sep 2022 TAKAFUL EMPLOYEES PROVIDENT FUND BOARD [SSH] 344 100,727 12.03 23 Sep 2022 - 27 Sep 2022 TAKAFUL EMPLOYEES PROVIDENT FUND BOARD [SSH] 65 100,438 11						
28 Sep 2022 - 28 Sep 2022 TAFI DATO'SRI WONG SZE CHIEN [SSH] 210 198,924 52.22 28 Sep 2022 - 28 Sep 2022 TAFI DATO'SRI AZLAN BIN AZMI [SSH] 210 194,399 51.234 28 Sep 2022 - 28 Sep 2022 TAFI DATO'SRI AZLAN BIN AZMI [DIR/CEO] 210 194,399 51.234 26 Sep 2022 - 26 Sep 2022 TAFI DATO'SRI ANDREW LIM ENG GUAN [SSH] 211 199,015 52.451 26 Sep 2022 - 27 Sep 2022 TAFI DATO'SRI MONG SZE CHIEN [DIR/CEO] 100 198,714 52.372 26 Sep 2022 - 27 Sep 2022 TAFI DATO'SRI WONG SZE CHIEN [DIR/CEO] 100 198,714 52.372 26 Sep 2022 - 27 Sep 2022 TAFI DATO'SRI WONG SZE CHIEN [DIR/CEO] 700 1,000 0.264 27 Sep 2022 - 28 Sep 2022 TAKAFUL EMPLOYEES PROVIDENT FUND BOARD [SSH] 344 100,727 120.3 28 Sep 2022 - 28 Sep 2022 TAKAFUL EMPLOYEES PROVIDENT FUND BOARD [SSH] 65 100,433 11.986 21 Sep 2022 - 28 Sep 2022 TAKAFUL EMPLOYEES PROVIDENT FUND BOARD [SSH] 65 100,433 11.986						
28 Sep 2022 - 28 Sep 2022 TAFI DATO'SRI AZLAN BIN AZMI [SIN-I] 210 194,399 51.234 28 Sep 2022 - 28 Sep 2022 TAFI DATO'SRI AZLAN BIN AZMI [DIR/CEO] 210 194,399 51.234 26 Sep 2022 - 26 Sep 2022 TAFI DATO'SRI ANDREW LIM ENG GUAN [ISI-I] 211 199.015 52.451 26 Sep 2022 - 27 Sep 2022 TAFI DATO'SRI MORE WILM ENG GUAN [ISI-I] 101 198,714 52.372 26 Sep 2022 - 27 Sep 2022 TAFI DATO'SRI WONG SZE CHIEN [DIR/CEO] 100 198,714 52.372 26 Sep 2022 - 27 Sep 2022 TAFI DATO'SRI WONG SZE CHIEN [DIR/CEO] 100 198,714 52.372 26 Sep 2022 - 27 Sep 2022 TAKAFUL EMPLOYEES PROVIDENT FUND BOARD [SH-I] 344 100,727 12.03 23 Sep 2022 - 27 Sep 2022 TAKAFUL EMPLOYEES PROVIDENT FUND BOARD [SH-I] 66 100,433 11.996 21 Sep 2022 - 27 Sep 2022 TAKAFUL EMPLOYEES PROVIDENT FUND BOARD [SH-I] 55 100,433 11.996 21 Sep 2022 - 28 Sep 2022 TAKAFUL EMPLOYEES PROVIDENT FUND BOARD [SH-I] 25 100,433						
28 Sep 2022 - 28 Sep 2022 TAFI DATO' SRI AZLAN BIN AZMI [DIR/CEO] 210 194,399 51.234 26 Sep 2022 - 26 Sep 2022 TAFI DATO' SRI ANDREW LIM ENG GUAN [DIR/CEO] 211 199,015 52.451 26 Sep 2022 - 27 Sep 2022 TAFI DATO' SRI WONG SZE CHIEN [SSH] 100 198,714 52.372 26 Sep 2022 - 27 Sep 2022 TAFI DATO' SRI WONG SZE CHIEN [SSH] 100 198,714 52.372 26 Sep 2022 - 27 Sep 2022 TAFI DATO' SRI WONG SZE CHIEN [DIR/CEO] 100 198,714 52.372 26 Sep 2022 - 26 Sep 2022 TAFI DATO' SRI WONG SZE CHIEN [DIR/CEO] 700 1,000 0.264 27 Sep 2022 - 27 Sep 2022 TAKAFUL EMPLOYEES PROVIDENT FUND BOARD [SSH] 344 100,727 12.03 23 Sep 2022 - 23 Sep 2022 TAKAFUL EMPLOYEES PROVIDENT FUND BOARD [SSH] 65 100,443 11.996 21 Sep 2022 - 23 Sep 2022 TALWAK LEMBGAD TABUNG HAJI [SSH] 235 100,378 11.936 21 Sep 2022 - 23 Sep 2022 TALWAK LEMBGAD TABUNG HAJI [SSH] 25 155,500 7.794 <td>28 Sep 2022 - 28 Sep 2022</td> <td>TAFI</td> <td>DATO' SRI WONG SZE CHIEN [SSH]</td> <td>210</td> <td>198,924</td> <td>52.427</td>	28 Sep 2022 - 28 Sep 2022	TAFI	DATO' SRI WONG SZE CHIEN [SSH]	210	198,924	52.427
26 Sep 2022 - 26 Sep 2022 TAFI DATO' SRI ANDREW LIM ENG GUAN [DIR/CEO] 211 199,015 52.451 26 Sep 2022 - 27 Sep 2022 TAFI DATO' SRI ANDREW LIM ENG GUAN [SSH] 211 199,015 52.451 26 Sep 2022 - 27 Sep 2022 TAFI DATO' SRI WONG SZE CHIEN [ISRH] 100 198,714 52.372 26 Sep 2022 - 27 Sep 2022 TAFI DATO' SRI WONG SZE CHIEN [DIR/CEO] 100 198,714 52.372 26 Sep 2022 - 27 Sep 2022 TAK DATO' SRI WONG SZE CHIEN [DIR/CEO] 700 1,000 1	28 Sep 2022 - 28 Sep 2022	TAFI	DATO' SRI AZLAN BIN AZMI [SSH]	210	194,399	51.234
26 Sep 2022 - 26 Sep 2022 TAFI DATO'SRI ANDREW LIM ENG GUAN [SSH] 211 199,015 52.451 26 Sep 2022 - 27 Sep 2022 TAFI DATO'SRI WONG SZE CHIEN [SSH] 100 198,714 52.372 26 Sep 2022 - 27 Sep 2022 TAFI DATO'SRI WONG SZE CHIEN [DIR/CEO] 100 198,714 52.372 26 Sep 2022 - 26 Sep 2022 TAFI DATO'SRI WONG SZE CHIEN [DIR/CEO] 700 1,000 0.264 27 Sep 2022 - 27 Sep 2022 TAKAFUL EMPLOYEES PROVIDENT FUND BOARD [SSH] 344 100,727 12.03 33 Sep 2022 - 23 Sep 2022 TAKAFUL EMPLOYEES PROVIDENT FUND BOARD [SSH] 60 100,338 11.996 21 Sep 2022 - 21 Sep 2022 TAKAFUL EMPLOYEES PROVIDENT FUND BOARD [SSH] 65 100,443 11.996 21 Sep 2022 - 21 Sep 2022 TAKAFUL EMPLOYEES PROVIDENT FUND BOARD [SSH] 235 100,378 11.988 23 Sep 2022 - 22 Sep 2022 TALIWRK LEMBAGA TABUNG HAJ [ISSH] 292 155,300 7.704 24 Sep 2022 - 29 Sep 2022 TCHONG DATO'(TAN HENG CHEW [DIR/CEO] 31 322,949 49,523 <td>28 Sep 2022 - 28 Sep 2022</td> <td>TAFI</td> <td>DATO' SRI AZLAN BIN AZMI [DIR/CEO]</td> <td>210</td> <td>194,399</td> <td>51.234</td>	28 Sep 2022 - 28 Sep 2022	TAFI	DATO' SRI AZLAN BIN AZMI [DIR/CEO]	210	194,399	51.234
26 Sep 2022 - 27 Sep 2022 TAFI DATO' SRI WONG SZE CHIEN [SSH] 100 198,714 52.372 26 Sep 2022 - 27 Sep 2022 TAFI DATO' SRI WONG SZE CHIEN [DIR/CEO] 100 198,714 52.372 26 Sep 2022 - 26 Sep 2022 TAFI DATO' SRI ONG CHEE KEAN [DIR/CEO] 700 1,000 0.264 27 Sep 2022 - 27 Sep 2022 TAKAFUL EMPLOYEES PROVIDENT FUND BOARD [SSH] 344 100,727 12.03 23 Sep 2022 - 23 Sep 2022 TAKAFUL EMPLOYEES PROVIDENT FUND BOARD [SSH] 66 100,433 11.989 21 Sep 2022 - 21 Sep 2022 TAKAFUL EMPLOYEES PROVIDENT FUND BOARD [SSH] 65 100,443 11.996 21 Sep 2022 - 22 Sep 2022 TAKAFUL EMPLOYEES PROVIDENT FUND BOARD [SSH] 235 100,378 11.988 23 Sep 2022 - 23 Sep 2022 TALIWIRK LEMBAGA TABUNG HAJI [SSH] 292 155,300 7.701 28 Sep 2022 - 29 Sep 2022 TCHONG DATO' (AR) KHOR SWEE WAH @ KOH BEE LENG [DIR/CEO] 31 322,949 49.523 28 Sep 2022 - 29 Sep 2022 TCHONG DATO' TAN HENG CHEW [SSH] 31 307,367	26 Sep 2022 - 26 Sep 2022	TAFI	DATO' SRI ANDREW LIM ENG GUAN [DIR/CEO]	211	199,015	52.451
26 Sep 2022 - 27 Sep 2022 TAFI DATO' SRI WONG SZE CHIEN [DIR/CEO] 100 198,714 52.372 26 Sep 2022 - 26 Sep 2022 TAFI DATO' SRI ONG CHEE KEAN [DIR/CEO] 700 1,000 0.264 27 Sep 2022 - 27 Sep 2022 TAKAFUL EMPLOYEES PROVIDENT FUND BOARD [SSH] 344 100,727 12.03 23 Sep 2022 - 23 Sep 2022 TAKAFUL EMPLOYEES PROVIDENT FUND BOARD [SSH] -60 100,333 11.989 21 Sep 2022 - 22 Sep 2022 TAKAFUL EMPLOYEES PROVIDENT FUND BOARD [SSH] -65 100,443 11.996 21 Sep 2022 - 23 Sep 2022 TAKAFUL EMPLOYEES PROVIDENT FUND BOARD [SSH] -25 100,378 11.989 21 Sep 2022 - 23 Sep 2022 TALIWRK LEMBAGA TABUNG HAJI [SSH] -5 155,500 7.704 22 Sep 2022 - 29 Sep 2022 TCHONG DATO' (DR) KHOR SWEE WAH @ KOH BEE LENG [DIR/CEO] 31 322,949 49.523 28 Sep 2022 - 29 Sep 2022 TCHONG DATO' TAN HENG CHEW [SSH] 31 307,367 47.134 22 Sep 2022 - 29 Sep 2022 TGUAN DATO' TAN HENG CHEW [SSH] 31 307,367	26 Sep 2022 - 26 Sep 2022	TAFI	DATO' SRI ANDREW LIM ENG GUAN [SSH]	211	199,015	52.451
26 Sep 2022 - 26 Sep 2022 TAFI DATO' SRI ONG CHEE KEAN [DIR/CEO] 700 1,000 0.264 27 Sep 2022 - 27 Sep 2022 TAKAFUL EMPLOYEES PROVIDENT FUND BOARD [SSH] 344 100,727 12.03 23 Sep 2022 - 23 Sep 2022 TAKAFUL EMPLOYEES PROVIDENT FUND BOARD [SSH] 60 100,383 11.989 22 Sep 2022 - 22 Sep 2022 TAKAFUL EMPLOYEES PROVIDENT FUND BOARD [SSH] 65 100,443 11.986 21 Sep 2022 - 21 Sep 2022 TAKAFUL EMPLOYEES PROVIDENT FUND BOARD [SSH] 235 100,378 11.988 23 Sep 2022 - 23 Sep 2022 TALIWRK LEMBAGA TABUNG HAJI [SSH] -292 155,300 7.704 22 Sep 2022 - 29 Sep 2022 TCHONG DATO' (RO) KHOR SWEE WAH @ KOH BEE LENG [DIR/CEO] 31 322,949 49.523 28 Sep 2022 - 29 Sep 2022 TCHONG DATO' TAN HENG CHEW [DIR/CEO] 31 322,949 49.523 28 Sep 2022 - 29 Sep 2022 TGUAN DATO' TAN HENG CHEW [DIR/CEO] -72 4,242 1.091 22 Sep 2022 - 28 Sep 2022 TGUAN DATO' TAN HENG CHEW [DIR/CEO] -72 4,242	26 Sep 2022 - 27 Sep 2022	TAFI	DATO' SRI WONG SZE CHIEN [SSH]	100	198,714	52.372
26 Sep 2022 - 26 Sep 2022 TAFI DATO' SRI ONG CHEE KEAN [DIR/CEO] 700 1,000 0.264 27 Sep 2022 - 27 Sep 2022 TAKAFUL EMPLOYEES PROVIDENT FUND BOARD [SSH] 344 100,727 12.03 23 Sep 2022 - 23 Sep 2022 TAKAFUL EMPLOYEES PROVIDENT FUND BOARD [SSH] 60 100,383 11.989 22 Sep 2022 - 22 Sep 2022 TAKAFUL EMPLOYEES PROVIDENT FUND BOARD [SSH] 65 100,443 11.986 21 Sep 2022 - 21 Sep 2022 TAKAFUL EMPLOYEES PROVIDENT FUND BOARD [SSH] 235 100,378 11.988 23 Sep 2022 - 23 Sep 2022 TALIWRK LEMBAGA TABUNG HAJI [SSH] -292 155,300 7.704 22 Sep 2022 - 29 Sep 2022 TCHONG DATO' (RO) KHOR SWEE WAH @ KOH BEE LENG [DIR/CEO] 31 322,949 49.523 28 Sep 2022 - 29 Sep 2022 TCHONG DATO' TAN HENG CHEW [DIR/CEO] 31 322,949 49.523 28 Sep 2022 - 29 Sep 2022 TGUAN DATO' TAN HENG CHEW [DIR/CEO] -72 4,242 1.091 22 Sep 2022 - 28 Sep 2022 TGUAN DATO' TAN HENG CHEW [DIR/CEO] -72 4,242		TAFI		100		52.372
27 Sep 2022- 27 Sep 2022 TAKAFUL EMPLOYEES PROVIDENT FUND BOARD [SSH] 344 100,727 12.03 23 Sep 2022- 23 Sep 2022 TAKAFUL EMPLOYEES PROVIDENT FUND BOARD [SSH] -60 100,383 11,989 22 Sep 2022- 22 Sep 2022 TAKAFUL EMPLOYEES PROVIDENT FUND BOARD [SSH] 65 100,443 11,986 23 Sep 2022- 23 Sep 2022 TAKAFUL EMPLOYEES PROVIDENT FUND BOARD [SSH] 235 100,378 11,988 23 Sep 2022- 23 Sep 2022 TALIWRK LEMBAGA TABUNG HAJI [SSH] -5 155,500 7,704 22 Sep 2022- 29 Sep 2022 TCHONG DATO' (DR) KHOR SWEE WAH @ KOH BEE LENG [DIR/CEO] 31 322,949 49.523 28 Sep 2022- 29 Sep 2022 TCHONG DATO' TAN HENG CHEW [SIR] 31 307,367 47.134 22 Sep 2022- 29 Sep 2022 TCHONG DATO' TAN HENG CHEW [SSH] 31 307,367 47.134 22 Sep 2022- 29 Sep 2022 TGUAN DATUK ANG POON KEINI [DIR/CEO] -72 4,242 1.091 22 Sep 2022- 25 Sep 2022 TIMECOM KUMPULAN WANG PERSARAAN (DIPERBADANKAN) ("KWAP") -150 100,652						
23 Sep 2022- 23 Sep 2022 TAKAFUL EMPLOYEES PROVIDENT FUND BOARD [SSH] -60 100,383 11,989 22 Sep 2022- 22 Sep 2022 TAKAFUL EMPLOYEES PROVIDENT FUND BOARD [SSH] 65 100,443 11,996 21 Sep 2022- 21 Sep 2022 TAKAFUL EMPLOYEES PROVIDENT FUND BOARD [SSH] 235 100,378 11,988 23 Sep 2022- 23 Sep 2022 TALIWRK LEMBAGA TABUNG HAJI [SSH] -92 155,300 7.704 22 Sep 2022- 29 Sep 2022 TALIWRK LEMBAGA TABUNG HAJI [SSH] -5 155,592 7.719 28 Sep 2022- 29 Sep 2022 TCHONG DATO' (DR) KHOR SWEE WAH @ KOH BEE LENG [DIR/CEO] 31 322,949 49.523 28 Sep 2022- 29 Sep 2022 TCHONG DATO' TAN HENG CHEW [SIH] 31 307,367 47.134 22 Sep 2022- 29 Sep 2022 TCHONG DATO' TAN HENG CHEW [SSH] 31 307,367 47.134 22 Sep 2022- 23 Sep 2022 TGUAN DATO' ANG POON KHIM [DIR/CEO] -72 4,242 1.091 22 Sep 2022- 27 Sep 2022 TIMECOM KUMPULAN WANG PERSARAAN (DIPERBADANKAN) ("KWAP") -150 100,652 5.48 </td <td></td> <td></td> <td></td> <td></td> <td></td> <td></td>						
22 Sep 2022 - 22 Sep 2022 TAKAFUL EMPLOYEES PROVIDENT FUND BOARD [SSH] 65 100,443 11.996 21 Sep 2022 - 21 Sep 2022 TAKAFUL EMPLOYEES PROVIDENT FUND BOARD [SSH] 235 100,378 11.988 23 Sep 2022 - 23 Sep 2022 TALIWRK LEMBAGA TABUNG HAJI [SSH] -292 155,300 7.704 22 Sep 2022 - 22 Sep 2022 TALIWRK LEMBAGA TABUNG HAJI [SSH] -5 155,592 7.719 28 Sep 2022 - 29 Sep 2022 TCHONG DATO' (OR) KHOR SWEE WAH @ KOH BEE LENG [DIR/CEO] 31 322,949 49.523 28 Sep 2022 - 29 Sep 2022 TCHONG DATO' TAN HENG CHEW [DIR/CEO] 31 307,367 47.134 22 Sep 2022 - 29 Sep 2022 TCHONG DATO' TAN HENG CHEW [SSH] 31 307,367 47.134 22 Sep 2022 - 23 Sep 2022 TGUAN DATO' AND POON KHIM [DIR/CEO] -72 4,242 1.091 27 Sep 2022 - 27 Sep 2022 TIMECOM EMPLOYEES PROVIDENT FUND BOARD [SSH] -2,379 158,884 8.651 28 Sep 2022 - 28 Sep 2022 TIMECOM EMPLOYEES PROVIDENT FUND BOARD [SSH] -4,632 161,263 <td< td=""><td></td><td></td><td></td><td></td><td></td><td></td></td<>						
21 Sep 2022 - 21 Sep 2022 TAKAFUL EMPLOYEES PROVIDENT FUND BOARD [SSH] 235 100,378 11988 23 Sep 2022 - 23 Sep 2022 TALIWRK LEMBAGA TABUNG HAJI [SSH] -292 155,300 7.704 22 Sep 2022 - 22 Sep 2022 TALIWRK LEMBAGA TABUNG HAJI [SSH] -5 155,592 7.719 28 Sep 2022 - 29 Sep 2022 TCHONG DATO' (DR) KHOR SWEE WAH @ KOH BEE LENG [DIR/CEO] 31 322,949 49.523 28 Sep 2022 - 29 Sep 2022 TCHONG DATO' TAN HENG CHEW [DIR/CEO] 31 322,949 49.523 28 Sep 2022 - 29 Sep 2022 TCHONG DATO' TAN HENG CHEW [SSH] 31 307,367 47.134 22 Sep 2022 - 23 Sep 2022 TGUAN DATU' KANG POON SEONG [DIR/CEO] -72 4,242 1.091 22 Sep 2022 - 22 Sep 2022 TGUAN DATO' ANG POON KHIM [DIR/CEO] -12 3.921 1.008 27 Sep 2022 - 27 Sep 2022 TIMECOM EMPLOYEES PROVIDENT FUND BOARD [SSH] -2,379 158,884 8.651 28 Sep 2022 - 28 Sep 2022 TIMECOM KUMPULAN WANG PERSARAAN (DIPERBADANKAN) ("KWAP") -150 100,652 5.48 27 Sep 2022 - 27 Sep 2022 TIMECOM EMPLOY						
23 Sep 2022 - 23 Sep 2022 TALIWRK LEMBAGA TABUNG HAJI [SSH] -292 155,300 7.704 22 Sep 2022 - 22 Sep 2022 TALIWRK LEMBAGA TABUNG HAJI [SSH] -5 155,592 7.719 28 Sep 2022 - 29 Sep 2022 TCHONG DATO' (DR) KHOR SWEE WAH @ KOH BEE LENG [DIR/CEO] 31 322,949 49.523 28 Sep 2022 - 29 Sep 2022 TCHONG DATO' TAN HENG CHEW [DIR/CEO] 31 322,949 49.523 28 Sep 2022 - 29 Sep 2022 TCHONG DATO' TAN HENG CHEW [SSH] 31 307,367 47.134 22 Sep 2022 - 23 Sep 2022 TGUAN DATUK ANG POON SEONG [DIR/CEO] -72 4,242 1.091 22 Sep 2022 - 22 Sep 2022 TGUAN DATO' ANG POON KHIM [DIR/CEO] -12 3.921 1.008 27 Sep 2022 - 27 Sep 2022 TIMECOM EMPLOYEES PROVIDENT FUND BOARD [SSH] -2,379 158,884 8.651 28 Sep 2022 - 28 Sep 2022 TIMECOM EMPLOYEES PROVIDENT FUND BOARD [SSH] -4,632 161,263 8.781 27 Sep 2022 - 27 Sep 2022 TIMECOM EMPLOYEES PROVIDENT FUND BOARD [SSH] -1,837 165,895 9.033 </td <td></td> <td></td> <td></td> <td></td> <td></td> <td></td>						
22 Sep 2022 - 22 Sep 2022 TALIWRK LEMBAGA TABUNG HAJI [SSH] -5 155,592 7.719 28 Sep 2022 - 29 Sep 2022 TCHONG DATO' (DR) KHOR SWEE WAH @ KOH BEE LENG [DIR/CEO] 31 322,949 49.523 28 Sep 2022 - 29 Sep 2022 TCHONG DATO' TAN HENG CHEW [DIR/CEO] 31 322,949 49.523 28 Sep 2022 - 29 Sep 2022 TCHONG DATO' TAN HENG CHEW [SSH] 31 307,367 47.134 22 Sep 2022 - 23 Sep 2022 TGUAN DATUK ANG POON SEONG [DIR/CEO] -72 4,242 1.091 22 Sep 2022 - 22 Sep 2022 TGUAN DATO' ANG POON KHIM [DIR/CEO] -12 3,921 1.008 27 Sep 2022 - 27 Sep 2022 TIMECOM EMPLOYEES PROVIDENT FUND BOARD [SSH] -2,379 158,884 8.651 28 Sep 2022 - 28 Sep 2022 TIMECOM KUMPULAN WANG PERSARAAN (DIPERBADANKAN) ("KWAP") -150 100,652 5.48 27 Sep 2022 - 27 Sep 2022 TIMECOM KUMPULAN WANG PERSARAAN (DIPERBADANKAN) ("KWAP") -91 100,802 5.489 23 Sep 2022 - 23 Sep 2022 TIMECOM KUMPULAN WANG PERSARAAN (DIPERBADANKAN) ("KWAP") -59		-				
28 Sep 2022 - 29 Sep 2022 TCHONG DATO' (DR) KHOR SWEE WAH @ KOH BEE LENG [DIR/CEO] 31 322,949 49.523 28 Sep 2022 - 29 Sep 2022 TCHONG DATO' TAN HENG CHEW [DIR/CEO] 31 322,949 49.523 28 Sep 2022 - 29 Sep 2022 TCHONG DATO' TAN HENG CHEW [SSH] 31 307,367 47.134 22 Sep 2022 - 23 Sep 2022 TGUAN DATUK ANG POON SEONG [DIR/CEO] -72 4,242 1.091 22 Sep 2022 - 22 Sep 2022 TGUAN DATO' ANG POON KHIM [DIR/CEO] -12 3,921 1.008 27 Sep 2022 - 27 Sep 2022 TIMECOM EMPLOYEES PROVIDENT FUND BOARD [SSH] -2,379 158,884 8.651 28 Sep 2022 - 28 Sep 2022 TIMECOM KUMPULAN WANG PERSARAAN (DIPERBADANKAN) ("KWAP") -150 100,652 5.48 27 Sep 2022 - 27 Sep 2022 TIMECOM KUMPULAN WANG PERSARAAN (DIPERBADANKAN) ("KWAP") -91 100,802 5.489 23 Sep 2022 - 23 Sep 2022 TIMECOM KUMPULAN WANG PERSARAAN (DIPERBADANKAN) ("KWAP") -91 100,802 5.499 22 Sep 2022 - 23 Sep 2022 TIMECOM KUMPULAN WANG PERSARAAN (DIPERBADANKAN) ("KWAP")						
28 Sep 2022 - 29 Sep 2022 TCHONG DATO' TAN HENG CHEW [DIR/CEO] 31 322,949 49.523 28 Sep 2022 - 29 Sep 2022 TCHONG DATO' TAN HENG CHEW [SSH] 31 307,367 47.134 22 Sep 2022 - 23 Sep 2022 TGUAN DATUK ANG POON SEONG [DIR/CEO] -72 4,242 1.091 22 Sep 2022 - 22 Sep 2022 TGUAN DATO' ANG POON KHIM [DIR/CEO] -12 3,921 1.008 27 Sep 2022 - 27 Sep 2022 TIMECOM EMPLOYEES PROVIDENT FUND BOARD [SSH] -2,379 158,884 8.651 28 Sep 2022 - 28 Sep 2022 TIMECOM KUMPULAN WANG PERSARAAN (DIPERBADANKAN) ("KWAP") -150 100,652 5.48 26 Sep 2022 - 26 Sep 2022 TIMECOM KUMPULAN WANG PERSARAAN (DIPERBADANKAN) ("KWAP") -91 100,802 5.489 23 Sep 2022 - 27 Sep 2022 TIMECOM KUMPULAN WANG PERSARAAN (DIPERBADANKAN) ("KWAP") -91 100,802 5.489 23 Sep 2022 - 23 Sep 2022 TIMECOM KUMPULAN WANG PERSARAAN (DIPERBADANKAN) ("KWAP") -59 100,894 5.494 22 Sep 2022 - 26 Sep 2022 TIMECOM EMPLOYEES PROVIDENT FUND BOARD [SSH] 8						
28 Sep 2022 - 29 Sep 2022 TCHONG DATO'TAN HENG CHEW [SSH] 31 307,367 47,134 22 Sep 2022 - 23 Sep 2022 TGUAN DATUK ANG POON SEONG [DIR/CEO] -72 4,242 1.091 22 Sep 2022 - 22 Sep 2022 TGUAN DATO'ANG POON KHIM [DIR/CEO] -12 3,921 1.008 27 Sep 2022 - 27 Sep 2022 TIMECOM EMPLOYEES PROVIDENT FUND BOARD [SSH] -2,379 158,884 8.651 28 Sep 2022 - 28 Sep 2022 TIMECOM KUMPULAN WANG PERSARAAN (DIPERBADANKAN) ('KWAP') -150 100,652 5.48 26 Sep 2022 - 26 Sep 2022 TIMECOM EMPLOYEES PROVIDENT FUND BOARD [SSH] -4,632 161,263 8.781 27 Sep 2022 - 27 Sep 2022 TIMECOM KUMPULAN WANG PERSARAAN (DIPERBADANKAN) ('KWAP') -91 100,802 5.489 23 Sep 2022 - 23 Sep 2022 TIMECOM KUMPULAN WANG PERSARAAN (DIPERBADANKAN) ('KWAP') -91 100,802 5.494 22 Sep 2022 - 26 Sep 2022 TIMECOM KUMPULAN WANG PERSARAAN (DIPERBADANKAN) ('KWAP') -59 100,894 5.494 22 Sep 2022 - 25 Sep 2022 TIMECOM EMPLOYEES PROVIDENT FUND BOARD [SSH] 896 167,731 9.133 21 Sep 2022 - 27						
22 Sep 2022 - 23 Sep 2022 TGUAN DATUK ANG POON SEONG [DIR/CEO] -72 4,242 1.091 22 Sep 2022 - 22 Sep 2022 TGUAN DATO' ANG POON KHIM [DIR/CEO] -12 3,921 1.008 27 Sep 2022 - 27 Sep 2022 TIMECOM EMPLOYEES PROVIDENT FUND BOARD [SSH] -2,379 158,884 8.651 28 Sep 2022 - 28 Sep 2022 TIMECOM KUMPULAN WANG PERSARAAN (DIPERBADANKAN) ('KWAP') -150 100,652 5.48 26 Sep 2022 - 26 Sep 2022 TIMECOM EMPLOYEES PROVIDENT FUND BOARD [SSH] -4,632 161,263 8.781 27 Sep 2022 - 27 Sep 2022 TIMECOM KUMPULAN WANG PERSARAAN (DIPERBADANKAN) ("KWAP") -91 100,802 5.489 23 Sep 2022 - 23 Sep 2022 TIMECOM EMPLOYEES PROVIDENT FUND BOARD [SSH] -1,837 165,895 9.033 26 Sep 2022 - 26 Sep 2022 TIMECOM KUMPULAN WANG PERSARAAN (DIPERBADANKAN) ("KWAP") -59 100,894 5.494 22 Sep 2022 - 27 Sep 2022 TIMECOM EMPLOYEES PROVIDENT FUND BOARD [SSH] 896 167,731 9.133 21 Sep 2022 - 21 Sep 2022 TIMECOM EMPLOYEES PROVIDENT FUND BOARD [SSH] 686 166,836 9.084 29 Sep 2022						
22 Sep 2022 - 22 Sep 2022 TGUAN DATO' ANG POON KHIM [DIR/CEO] -12 3,921 1.008 27 Sep 2022 - 27 Sep 2022 TIMECOM EMPLOYEES PROVIDENT FUND BOARD [SSH] -2,379 158,884 8.651 28 Sep 2022 - 28 Sep 2022 TIMECOM KUMPULAN WANG PERSARAAN (DIPERBADANKAN) ("KWAP") -150 100,652 5.48 26 Sep 2022 - 26 Sep 2022 TIMECOM EMPLOYEES PROVIDENT FUND BOARD [SSH] -4,632 161,263 8.781 27 Sep 2022 - 27 Sep 2022 TIMECOM KUMPULAN WANG PERSARAAN (DIPERBADANKAN) ("KWAP") -91 100,802 5.489 23 Sep 2022 - 23 Sep 2022 TIMECOM EMPLOYEES PROVIDENT FUND BOARD [SSH] -1,837 165,895 9.033 26 Sep 2022 - 26 Sep 2022 TIMECOM KUMPULAN WANG PERSARAAN (DIPERBADANKAN) ("KWAP") -59 100,894 5.494 22 Sep 2022 - 22 Sep 2022 TIMECOM EMPLOYEES PROVIDENT FUND BOARD [SSH] 896 167,731 9.133 21 Sep 2022 - 21 Sep 2022 TIMECOM EMPLOYEES PROVIDENT FUND BOARD [SSH] 686 166,836 9.084 29 Sep 2022 - 29 Sep 2022 TM KUMPULAN WANG PERSARAAN (DIPERBADANKAN) [SSH] 480 388,108 10.247						
27 Sep 2022 - 27 Sep 2022 TIMECOM EMPLOYEES PROVIDENT FUND BOARD [SSH] -2,379 158,884 8.651 28 Sep 2022 - 28 Sep 2022 TIMECOM KUMPULAN WANG PERSARAAN (DIPERBADANKAN) ("KWAP") -150 100,652 5.48 26 Sep 2022 - 26 Sep 2022 TIMECOM EMPLOYEES PROVIDENT FUND BOARD [SSH] -4,632 161,263 8.781 27 Sep 2022 - 27 Sep 2022 TIMECOM KUMPULAN WANG PERSARAAN (DIPERBADANKAN) ("KWAP") -91 100,802 5.489 23 Sep 2022 - 23 Sep 2022 TIMECOM EMPLOYEES PROVIDENT FUND BOARD [SSH] -1,837 165,895 9.033 26 Sep 2022 - 26 Sep 2022 TIMECOM EMPLOYEES PROVIDENT FUND BOARD [SSH] -59 100,894 5.494 22 Sep 2022 - 22 Sep 2022 TIMECOM EMPLOYEES PROVIDENT FUND BOARD [SSH] 896 167,731 9.133 21 Sep 2022 - 21 Sep 2022 TIMECOM EMPLOYEES PROVIDENT FUND BOARD [SSH] 686 166,836 9.084 29 Sep 2022 - 29 Sep 2022 TM KUMPULAN WANG PERSARAAN (DIPERBADANKAN) [SSH] 480 388,108 10.247 27 Sep 2022 - 27 Sep 2022 TM EMPLOYEE PROVIDENT FUND BOARD (EPF BOARD) [SSH] 1,350 661,566 17,466 <tr< td=""><td></td><td></td><td></td><td></td><td></td><td></td></tr<>						
28 Sep 2022 - 28 Sep 2022 TIMECOM KUMPULAN WANG PERSARAAN (DIPERBADANKAN) ("KWAP") -150 100,652 5.48 26 Sep 2022 - 26 Sep 2022 TIMECOM EMPLOYEES PROVIDENT FUND BOARD [SSH] -4,632 161,263 8.781 27 Sep 2022 - 27 Sep 2022 TIMECOM KUMPULAN WANG PERSARAAN (DIPERBADANKAN) ("KWAP") -91 100,802 5.489 23 Sep 2022 - 23 Sep 2022 TIMECOM EMPLOYEES PROVIDENT FUND BOARD [SSH] -1,837 165,895 9.033 26 Sep 2022 - 26 Sep 2022 TIMECOM KUMPULAN WANG PERSARAAN (DIPERBADANKAN) ("KWAP") -59 100,894 5.494 22 Sep 2022 - 22 Sep 2022 TIMECOM EMPLOYEES PROVIDENT FUND BOARD [SSH] 896 167,731 9.133 21 Sep 2022 - 21 Sep 2022 TIMECOM EMPLOYEES PROVIDENT FUND BOARD [SSH] 686 166,836 9.084 29 Sep 2022 - 29 Sep 2022 TM KUMPULAN WANG PERSARAAN (DIPERBADANKAN) [SSH] 480 388,108 10.247 27 Sep 2022 - 27 Sep 2022 TM EMPLOYEE PROVIDENT FUND BOARD (EPF BOARD) [SSH] 1,350 661,566 17.466 26 Sep 2022 - 27 Sep 2022 TM EMPLOYEE PROVI						
[SSH] 26 Sep 2022 - 26 Sep 2022 TIMECOM EMPLOYEES PROVIDENT FUND BOARD [SSH] -4,632 161,263 8.781 27 Sep 2022 - 27 Sep 2022 TIMECOM KUMPULAN WANG PERSARAAN (DIPERBADANKAN) ("KWAP") -91 100,802 5.489 23 Sep 2022 - 23 Sep 2022 TIMECOM EMPLOYEES PROVIDENT FUND BOARD [SSH] -1,837 165,895 9.033 26 Sep 2022 - 26 Sep 2022 TIMECOM KUMPULAN WANG PERSARAAN (DIPERBADANKAN) ("KWAP") -59 100,894 5.494 22 Sep 2022 - 22 Sep 2022 TIMECOM EMPLOYEES PROVIDENT FUND BOARD [SSH] 896 167,731 9.133 21 Sep 2022 - 21 Sep 2022 TIMECOM EMPLOYEES PROVIDENT FUND BOARD [SSH] 686 166,836 9.084 29 Sep 2022 - 29 Sep 2022 TIMECOM EMPLOYEES PROVIDENT FUND BOARD [SSH] 480 388,108 10.247 27 Sep 2022 - 27 Sep 2022 TM KUMPULAN WANG PERSARAAN (DIPERBADANKAN) [SSH] 1,350 661,566 17,466 26 Sep 2022 - 26 Sep 2022 TM EMPLOYEE PROVIDENT FUND BOARD (EPF BOARD) [SSH] 3,231 660,215 17,431 27 Sep 2022 - 27 Sep 2022 TM EMPLOYEE PROVIDENT FUND BOARD (EPF BOARD) [SSH] 3,231 660,215 17,431 27 Sep 2022 - 27 Sep 2022 TM EMPLOYEE PROVIDENT FUND BOARD (EPF BOARD) [SSH] 3,231 660,215 17,431 27 Sep 2022 - 27 Sep 2022 TM KUMPULAN WANG PERSARAAN (DIPERBADANKAN) [SSH] 900 387,627 10.234						
26 Sep 2022 - 26 Sep 2022 TIMECOM EMPLOYEES PROVIDENT FUND BOARD [SSH] -4,632 161,263 8.781 27 Sep 2022 - 27 Sep 2022 TIMECOM KUMPULAN WANG PERSARAAN (DIPERBADANKAN) ("KWAP") -91 100,802 5.489 23 Sep 2022 - 23 Sep 2022 TIMECOM EMPLOYEES PROVIDENT FUND BOARD [SSH] -1,837 165,895 9.033 26 Sep 2022 - 26 Sep 2022 TIMECOM KUMPULAN WANG PERSARAAN (DIPERBADANKAN) ("KWAP") -59 100,894 5.494 12 Sep 2022 - 22 Sep 2022 TIMECOM EMPLOYEES PROVIDENT FUND BOARD [SSH] 896 167,731 9.133 21 Sep 2022 - 21 Sep 2022 TIMECOM EMPLOYEES PROVIDENT FUND BOARD [SSH] 686 166,836 9.084 29 Sep 2022 - 29 Sep 2022 TM KUMPULAN WANG PERSARAAN (DIPERBADANKAN) [SSH] 480 388,108 10.247 27 Sep 2022 - 27 Sep 2022 TM EMPLOYEE PROVIDENT FUND BOARD (EPF BOARD) [SSH] 1,350 661,566 17.466 26 Sep 2022 - 26 Sep 2022 TM EMPLOYEE PROVIDENT FUND BOARD (EPF BOARD) [SSH] 3231 660,215 17.431 27 Sep 2022 - 27 Sep 2022 TM KUMPULAN WANG PERS	28 Sep 2022 - 28 Sep 2022	TIMECOM		-150	100,652	5.48
27 Sep 2022 - 27 Sep 2022 TIMECOM KUMPULAN WANG PERSARAAN (DIPERBADANKAN) ("KWAP") -91 100,802 5.489 23 Sep 2022 - 23 Sep 2022 TIMECOM EMPLOYEES PROVIDENT FUND BOARD [SSH] -1,837 165,895 9.033 26 Sep 2022 - 26 Sep 2022 TIMECOM KUMPULAN WANG PERSARAAN (DIPERBADANKAN) ("KWAP") -59 100,894 5.494 22 Sep 2022 - 22 Sep 2022 TIMECOM EMPLOYEES PROVIDENT FUND BOARD [SSH] 896 167,731 9.133 21 Sep 2022 - 21 Sep 2022 TIMECOM EMPLOYEES PROVIDENT FUND BOARD [SSH] 686 166,836 9.084 29 Sep 2022 - 29 Sep 2022 TM KUMPULAN WANG PERSARAAN (DIPERBADANKAN) [SSH] 480 388,108 10.247 27 Sep 2022 - 27 Sep 2022 TM EMPLOYEE PROVIDENT FUND BOARD (EPF BOARD) [SSH] 1,350 661,566 17.466 26 Sep 2022 - 26 Sep 2022 TM EMPLOYEE PROVIDENT FUND BOARD (EPF BOARD) [SSH] 3,231 660,215 17.431 27 Sep 2022 - 27 Sep 2022 TM KUMPULAN WANG PERSARAAN (DIPERBADANKAN) [SSH] -900 387,627 10.234	26 Sep 2022 - 26 Sep 2022	TIMECOM		-4.632	161 262	8 781
[SSH] [SSH] -1,837 165,895 9.033 26 Sep 2022 - 26 Sep 2022 TIMECOM KUMPULAN WANG PERSARAAN (DIPERBADANKAN) ("KWAP") -59 100,894 5.494 22 Sep 2022 - 22 Sep 2022 TIMECOM EMPLOYEES PROVIDENT FUND BOARD [SSH] 896 167,731 9.133 21 Sep 2022 - 21 Sep 2022 TIMECOM EMPLOYEES PROVIDENT FUND BOARD [SSH] 686 166,836 9.084 29 Sep 2022 - 29 Sep 2022 TM KUMPULAN WANG PERSARAAN (DIPERBADANKAN) [SSH] 480 388,108 10.247 27 Sep 2022 - 27 Sep 2022 TM EMPLOYEE PROVIDENT FUND BOARD (EPF BOARD) [SSH] 1,350 661,566 17.466 26 Sep 2022 - 26 Sep 2022 TM EMPLOYEE PROVIDENT FUND BOARD (EPF BOARD) [SSH] 3,231 660,215 17.431 27 Sep 2022 - 27 Sep 2022 TM KUMPULAN WANG PERSARAAN (DIPERBADANKAN) [SSH] -900 387,627 10.234						
23 Sep 2022 - 23 Sep 2022 TIMECOM EMPLOYEES PROVIDENT FUND BOARD [SSH] -1,837 165,895 9.033 26 Sep 2022 - 26 Sep 2022 TIMECOM KUMPULAN WANG PERSARAAN (DIPERBADANKAN) ("KWAP") -59 100,894 5.494 22 Sep 2022 - 22 Sep 2022 TIMECOM EMPLOYEES PROVIDENT FUND BOARD [SSH] 896 167,731 9.133 21 Sep 2022 - 21 Sep 2022 TIMECOM EMPLOYEES PROVIDENT FUND BOARD [SSH] 686 166,836 9.084 29 Sep 2022 - 29 Sep 2022 TM KUMPULAN WANG PERSARAAN (DIPERBADANKAN) [SSH] 480 388,108 10.247 27 Sep 2022 - 27 Sep 2022 TM EMPLOYEE PROVIDENT FUND BOARD (EPF BOARD) [SSH] 1,350 661,566 17.466 26 Sep 2022 - 26 Sep 2022 TM EMPLOYEE PROVIDENT FUND BOARD (EPF BOARD) [SSH] 3,231 660,215 17.431 27 Sep 2022 - 27 Sep 2022 TM KUMPULAN WANG PERSARAAN (DIPERBADANKAN) [SSH] -900 387,627 10.234	27 Sep 2022 - 27 Sep 2022	THVIECUM		-91	100,802	5.469
26 Sep 2022 - 26 Sep 2022 TIMECOM KUMPULAN WANG PERSARAAN (DIPERBADANKAN) ("KWAP") -59 100,894 5.494 22 Sep 2022 - 22 Sep 2022 TIMECOM EMPLOYEES PROVIDENT FUND BOARD [SSH] 896 167,731 9.133 21 Sep 2022 - 21 Sep 2022 TIMECOM EMPLOYEES PROVIDENT FUND BOARD [SSH] 686 166,836 9.084 29 Sep 2022 - 29 Sep 2022 TM KUMPULAN WANG PERSARAAN (DIPERBADANKAN) [SSH] 480 388,108 10.247 27 Sep 2022 - 27 Sep 2022 TM EMPLOYEE PROVIDENT FUND BOARD (EPF BOARD) [SSH] 1,350 661,566 17.466 26 Sep 2022 - 26 Sep 2022 TM EMPLOYEE PROVIDENT FUND BOARD (EPF BOARD) [SSH] 3,231 660,215 17.431 27 Sep 2022 - 27 Sep 2022 TM KUMPULAN WANG PERSARAAN (DIPERBADANKAN) [SSH] -900 387,627 10.234	23 Sep 2022 - 23 Sep 2022	TIMECOM	EMPLOYEES PROVIDENT FUND BOARD [SSH]	-1,837	165,895	9.033
22 Sep 2022 - 22 Sep 2022 TIMECOM EMPLOYEES PROVIDENT FUND BOARD [SSH] 896 167,731 9.133 21 Sep 2022 - 21 Sep 2022 TIMECOM EMPLOYEES PROVIDENT FUND BOARD [SSH] 686 166,836 9.084 29 Sep 2022 - 29 Sep 2022 TM KUMPULAN WANG PERSARAAN (DIPERBADANKAN) [SSH] 480 388,108 10.247 27 Sep 2022 - 27 Sep 2022 TM EMPLOYEE PROVIDENT FUND BOARD (EPF BOARD) [SSH] 1,350 661,566 17.466 26 Sep 2022 - 26 Sep 2022 TM EMPLOYEE PROVIDENT FUND BOARD (EPF BOARD) [SSH] 3,231 660,215 17.431 27 Sep 2022 - 27 Sep 2022 TM KUMPULAN WANG PERSARAAN (DIPERBADANKAN) [SSH] -900 387,627 10.234			KUMPULAN WANG PERSARAAN (DIPERBADANKAN) ("KWAP")	-59		
21 Sep 2022 - 21 Sep 2022 TIMECOM EMPLOYEES PROVIDENT FUND BOARD [SSH] 686 166,836 9.084 29 Sep 2022 - 29 Sep 2022 TM KUMPULAN WANG PERSARAAN (DIPERBADANKAN) [SSH] 480 388,108 10.247 27 Sep 2022 - 27 Sep 2022 TM EMPLOYEE PROVIDENT FUND BOARD (EPF BOARD) [SSH] 1,350 661,566 17.466 26 Sep 2022 - 26 Sep 2022 TM EMPLOYEE PROVIDENT FUND BOARD (EPF BOARD) [SSH] 3,231 660,215 17.431 27 Sep 2022 - 27 Sep 2022 TM KUMPULAN WANG PERSARAAN (DIPERBADANKAN) [SSH] -900 387,627 10.234						
29 Sep 2022 - 29 Sep 2022 TM KUMPULAN WANG PERSARAAN (DIPERBADANKAN) [SSH] 480 388,108 10.247 27 Sep 2022 - 27 Sep 2022 TM EMPLOYEE PROVIDENT FUND BOARD (EPF BOARD) [SSH] 1,350 661,566 17.466 26 Sep 2022 - 26 Sep 2022 TM EMPLOYEE PROVIDENT FUND BOARD (EPF BOARD) [SSH] 3,231 660,215 17.431 27 Sep 2022 - 27 Sep 2022 TM KUMPULAN WANG PERSARAAN (DIPERBADANKAN) [SSH] -900 387,627 10.234	22 Sep 2022 - 22 Sep 2022	TIMECOM	EMPLOYEES PROVIDENT FUND BOARD [SSH]	896	167,731	9.133
27 Sep 2022 - 27 Sep 2022 TM EMPLOYEE PROVIDENT FUND BOARD (EPF BOARD) [SSH] 1,350 661,566 17.466 26 Sep 2022 - 26 Sep 2022 TM EMPLOYEE PROVIDENT FUND BOARD (EPF BOARD) [SSH] 3,231 660,215 17.431 27 Sep 2022 - 27 Sep 2022 TM KUMPULAN WANG PERSARAAN (DIPERBADANKAN) [SSH] -900 387,627 10.234	21 Sep 2022 - 21 Sep 2022	TIMECOM		686	166,836	9.084
26 Sep 2022 - 26 Sep 2022 TM EMPLOYEE PROVIDENT FUND BOARD (EPF BOARD) [SSH] 3,231 660,215 17.431 27 Sep 2022 - 27 Sep 2022 TM KUMPULAN WANG PERSARAAN (DIPERBADANKAN) [SSH] -900 387,627 10.234	29 Sep 2022 - 29 Sep 2022	TM	KUMPULAN WANG PERSARAAN (DIPERBADANKAN) [SSH]	480	388,108	10.247
27 Sep 2022 - 27 Sep 2022 TM KUMPULAN WANG PERSARAAN (DIPERBADANKAN) [SSH] -900 387,627 10.234	27 Sep 2022 - 27 Sep 2022	TM	EMPLOYEE PROVIDENT FUND BOARD (EPF BOARD) [SSH]	1,350	661,566	17.466
	26 Sep 2022 - 26 Sep 2022	TM	EMPLOYEE PROVIDENT FUND BOARD (EPF BOARD) [SSH]	3,231	660,215	17.431
Disalaimer: The Information is Insider Astricts is outcosted from which the second sec	27 Sep 2022 - 27 Sep 2022	TM	KUMPULAN WANG PERSARAAN (DIPERBADANKAN) [SSH]	-900	387,627	10.234
	Diceleiment The laf	in Indial	tivity is sytrostal from which have in the first	ntol/ir-i-l	trades T	o infe

Notice Period is 25 Septe	mber –01 O	ctober 2022					
Effective Change Date Stock Name Buyer/ Seller Name [Classification]			Bought / (Sold) ['000]	After T	No. of Shares After Trade ['000]		
	Nume		Total	Total	% Held		
23 Sep 2022 - 23 Sep 2022	TM	EMPLOYEE PROVIDENT FUND BOARD (EPF BOARD) [SSH]	-36,684	656,984	17.345		
26 Sep 2022 - 26 Sep 2022	TM	KUMPULAN WANG PERSARAAN (DIPERBADANKAN) [SSH]	-772	388,528	10.258		
22 Sep 2022 - 22 Sep 2022	ТМ	EMPLOYEE PROVIDENT FUND BOARD (EPF BOARD) [SSH]	-2,370	693,668	18.314		
23 Sep 2022 - 23 Sep 2022	TM	KUMPULAN WANG PERSARAAN (DIPERBADANKAN) [SSH]	3,848	389,300	10.278		
21 Sep 2022 - 21 Sep 2022	ТМ	EMPLOYEE PROVIDENT FUND BOARD (EPF BOARD) [SSH]	375	696,038	18.376		
27 Sep 2022 - 29 Sep 2022	TOPGLOV	TAN SRI DR LIM WEE CHAI [DIR/CEO]	5,400	2,905,035	36.281		
27 Sep 2022 - 29 Sep 2022	TOPGLOV	TAN SRI DR LIM WEE CHAI [SSH]	5,400	2,905,035	36.281		
27 Sep 2022 - 29 Sep 2022	TOPGLOV	PUAN SRI TONG SIEW BEE [SSH]	5,400	2,905,035	36.281		
27 Sep 2022 - 29 Sep 2022	TOPGLOV	MR LIM HOOI SIN [SSH]	5,400	2,904,835	36.278		
27 Sep 2022 - 29 Sep 2022	TOPGLOV	MR LIM HOOI SIN [DIR/CEO]	5,400	2,904,835	36.278		
27 Sep 2022 - 29 Sep 2022	TOPGLOV	MR LIM JIN FENG [SSH]	5,400	2,804,973	35.03		
22 Sep 2022 - 22 Sep 2022	TOPGLOV	PUAN SRI TONG SIEW BEE [SSH]	1,500	2,899,635	36.213		
22 Sep 2022 - 22 Sep 2022	TOPGLOV	TAN SRI DR LIM WEE CHAI [DIR/CEO]	1,500	2,899,635	36.213		
22 Sep 2022 - 22 Sep 2022	TOPGLOV	TAN SRI DR LIM WEE CHAI [SSH]	1,500	2,899,635	36.213		
22 Sep 2022 - 22 Sep 2022	TOPGLOV	MR LIM HOOI SIN [SSH]	1,500	2,899,435	36.211		
22 Sep 2022 - 22 Sep 2022	TOPGLOV	MR LIM HOOI SIN [DIR/CEO]	1,500	2,899,435	36.211		
22 Sep 2022 - 22 Sep 2022	TOPGLOV	MR LIM JIN FENG [SSH]	1,500	2,799,573	34.963		
22 Sep 2022 - 22 Sep 2022	TOPGLOV	DR NGO GET PING [DIR/CEO]	230	770	0.01		
28 Sep 2022 - 29 Sep 2022	TRC	DATO RICHARD KHOO TENG SAN [DIR/CEO]	60	10,905	2.314		
26 Sep 2022 - 27 Sep 2022 22 Sep 2022 - 23 Sep 2022	TRIMODE	DATO RICHARD KHOO TENG SAN [DIR/CEO]	40 15	10,845	2.301		
	TRIMODE	DATO' HEW HAN SENG [DIR/CEO]	15	117,338	70.686		
22 Sep 2022 - 23 Sep 2022 30 Sep 2022 - 30 Sep 2022	TSH	DATO' HEW HAN SENG [SSH] TAN AIK PEN [DIR/CEO]	500	117,338 307,799	70.686		
29 Sep 2022 - 29 Sep 2022	TSH	TAN AIK PEN [DIR/CEO] TAN AIK PEN [SSH]	500	307,799	22.265		
29 Sep 2022 - 29 Sep 2022 29 Sep 2022 - 29 Sep 2022	TSH	TAN AIK PEN [SSH] TAN AIK PEN [DIR/CEO]	500	307,299	22.265		
28 Sep 2022 - 28 Sep 2022	TSH	TAN AIK PEN [DIR/CEO] TAN AIK PEN [SSH]	500	307,299	22.205		
28 Sep 2022 - 28 Sep 2022	TSH	TAN AIK PEN [DIR/CEO]	500	306,799	22.229		
27 Sep 2022 - 27 Sep 2022	TSH	TAN AIK PEN [SIKH]	500	306,799	22.193		
27 Sep 2022 - 27 Sep 2022	TSH	TAN AIK PEN [GSFI]	500	306,299	22.193		
26 Sep 2022 - 26 Sep 2022	TSH	TAN AIK PEN [SIKH]	500	305,799	22.193		
26 Sep 2022 - 26 Sep 2022	TSH	TAN AIK PEN [GSFI] TAN AIK PEN [DIR/CEO]	500	305,799	22.157		
23 Sep 2022 - 23 Sep 2022	TSH	TAN AIK PEN [SSH]	500	305,299	22.12		
28 Sep 2022 - 28 Sep 2022	UCHITEC	PRUDENTIAL PLC [SSH]	17	22,915	5.05		
22 Sep 2022 - 22 Sep 2022	UCHITEC	PRUDENTIAL PLC [SSH]	194	22,898	5.05		
28 Sep 2022 - 28 Sep 2022	ULICORP	PRUDENTIAL PLC [SSH]	31	11,250	5.165		
28 Sep 2022 - 28 Sep 2022	ULICORP	EASTSPRING INVESTMENTS BERHAD [SSH]	31	11,250	5.165		
26 Sep 2022 - 26 Sep 2022	ULICORP	PRUDENTIAL PLC [SSH]	120	11,219	5.151		
26 Sep 2022 - 26 Sep 2022	ULICORP	EASTSPRING INVESTMENTS BERHAD [SSH]	120	11,219	5.151		
22 Sep 2022 - 22 Sep 2022	ULICORP	EASTSPRING INVESTMENTS BERHAD [SSH]	215	11,099	5.09		
22 Sep 2022 - 22 Sep 2022	ULICORP	PRUDENTIAL PLC [SSH]	215	11,099	5.09		
22 Sep 2022 - 22 Sep 2022	UMW	EMPLOYEES PROVIDENT FUND BOARD [SSH]	-106	146,091	12.505		
21 Sep 2022 - 21 Sep 2022	UMW	EMPLOYEES PROVIDENT FUND BOARD [SSH]	162	146,196	12.514		
27 Sep 2022 - 27 Sep 2022	UTDPLT	EMPLOYEES PROVIDENT FUND BOARD [SSH]	69	36,842	8.882		
27 Sep 2022 - 27 Sep 2022	UTDPLT	DATO' MOHAMAD NASIR BIN AB. LATIF [DIR/CEO]	2	45	0.011		
26 Sep 2022 - 26 Sep 2022	UTDPLT	EMPLOYEES PROVIDENT FUND BOARD [SSH]	-136	36,766	8.864		
23 Sep 2022 - 23 Sep 2022	UTDPLT	EMPLOYEES PROVIDENT FUND BOARD [SSH]	-40	36,902	8.897		
22 Sep 2022 - 22 Sep 2022	UTDPLT	EMPLOYEES PROVIDENT FUND BOARD [SSH]	-8	36,937	8.905		
26 Sep 2022 - 26 Sep 2022	UWC	EMPLOYEES PROVIDENT FUND BOARD [SSH]	-453	76,471	6.943		
29 Sep 2022 - 29 Sep 2022	VS	KUMPULAN WANG PERSARAAAN [SSH]	229	330,901	8.624		
29 Sep 2022 - 30 Sep 2022	VS	MR BEH CHERN WEI [DIR/CEO]	-2,249	121,451	3.165		
27 Sep 2022 - 27 Sep 2022	VSTECS	MR FOO LEK CHOONG [SSH]	43,479	44,093	12.366		
27 Sep 2022 - 27 Sep 2022	VSTECS	MADAM FOO TEEN WYNE [SSH]	43,479	43,479	12.194		
29 Sep 2022 - 29 Sep 2022	VS-WB	MR BEH CHERN WEI [DIR/CEO]	-800	32,790	4.309		
28 Sep 2022 - 29 Sep 2022	WIDAD	TAN SRI MUHAMMAD IKMAL OPAT BIN ABDULLAH [SSH]	-16,207	1,411,098	51.266		
28 Sep 2022 - 28 Sep 2022	WIDAD	WIDAD BUSINESS GROUP SDN. BHD. [SSH]	-7,115	1,256,422	45.647		
26 Sep 2022 - 26 Sep 2022	WIDAD	TAN SRI MUHAMMAD IKMAL OPAT BIN ABDULLAH [SSH]	1,631	1,427,305	51.855		
29 Sep 2022 - 29 Sep 2022	WPRTS	KUMPULAN WANG PERSARAAN (DIPERBADANKAN) [SSH]		00:			
27 Sep 2022 - 27 Sep 2022	MIDOT		154	234,856	6.887		
	WPRTS	EMPLOYEES PROVIDENT FUND BOARD [SSH]	612	292,065	8.565		
28 Sep 2022 - 28 Sep 2022	WPRTS	EMPLOYEES PROVIDENT FUND BOARD [SSH] KUMPULAN WANG PERSARAAN (DIPERBADANKAN) [SSH]	612 326	292,065 234,702	8.565 6.882		
28 Sep 2022 - 28 Sep 2022 26 Sep 2022 - 26 Sep 2022	WPRTS WPRTS	EMPLOYEES PROVIDENT FUND BOARD [SSH] KUMPULAN WANG PERSARAAN (DIPERBADANKAN) [SSH] EMPLOYEES PROVIDENT FUND BOARD [SSH]	612 326 28	292,065 234,702 291,453	8.565 6.882 8.547		
28 Sep 2022 - 28 Sep 2022 26 Sep 2022 - 26 Sep 2022 27 Sep 2022 - 27 Sep 2022	WPRTS WPRTS	EMPLOYEES PROVIDENT FUND BOARD [SSH] KUMPULAN WANG PERSARAAN (DIPERBADANKAN) [SSH] EMPLOYEES PROVIDENT FUND BOARD [SSH] KUMPULAN WANG PERSARAAN (DIPERBADANKAN) [SSH]	612 326 28 37	292,065 234,702 291,453 234,376	8.565 6.882 8.547 6.873		
28 Sep 2022 - 28 Sep 2022 26 Sep 2022 - 26 Sep 2022 27 Sep 2022 - 27 Sep 2022 23 Sep 2022 - 23 Sep 2022	WPRTS WPRTS WPRTS WPRTS	EMPLOYEES PROVIDENT FUND BOARD [SSH] KUMPULAN WANG PERSARAAN (DIPERBADANKAN) [SSH] EMPLOYEES PROVIDENT FUND BOARD [SSH] KUMPULAN WANG PERSARAAN (DIPERBADANKAN) [SSH] EMPLOYEES PROVIDENT FUND BOARD [SSH]	612 326 28 37 188	292,065 234,702 291,453 234,376 291,425	8.565 6.882 8.547 6.873 8.546		
28 Sep 2022 - 28 Sep 2022 26 Sep 2022 - 26 Sep 2022 27 Sep 2022 - 27 Sep 2022 23 Sep 2022 - 23 Sep 2022 26 Sep 2022 - 26 Sep 2022	WPRTS WPRTS	EMPLOYEES PROVIDENT FUND BOARD [SSH] KUMPULAN WANG PERSARAAN (DIPERBADANKAN) [SSH] EMPLOYEES PROVIDENT FUND BOARD [SSH] KUMPULAN WANG PERSARAAN (DIPERBADANKAN) [SSH]	612 326 28 37	292,065 234,702 291,453 234,376	8.565 6.882 8.547 6.873		
28 Sep 2022 - 28 Sep 2022 26 Sep 2022 - 26 Sep 2022 27 Sep 2022 - 27 Sep 2022 23 Sep 2022 - 23 Sep 2022	WPRTS WPRTS WPRTS WPRTS WPRTS	EMPLOYEES PROVIDENT FUND BOARD [SSH] KUMPULAN WANG PERSARAAN (DIPERBADANKAN) [SSH] EMPLOYEES PROVIDENT FUND BOARD [SSH] KUMPULAN WANG PERSARAAN (DIPERBADANKAN) [SSH] EMPLOYEES PROVIDENT FUND BOARD [SSH] KUMPULAN WANG PERSARAAN (DIPERBADANKAN) [SSH]	612 326 28 37 188 252	292,065 234,702 291,453 234,376 291,425 234,339	8.565 6.882 8.547 6.873 8.546 6.872		
28 Sep 2022 - 28 Sep 2022 26 Sep 2022 - 26 Sep 2022 27 Sep 2022 - 27 Sep 2022 23 Sep 2022 - 23 Sep 2022 26 Sep 2022 - 26 Sep 2022 22 Sep 2022 - 22 Sep 2022	WPRTS WPRTS WPRTS WPRTS WPRTS WPRTS	EMPLOYEES PROVIDENT FUND BOARD [SSH] KUMPULAN WANG PERSARAAN (DIPERBADANKAN) [SSH] EMPLOYEES PROVIDENT FUND BOARD [SSH] KUMPULAN WANG PERSARAAN (DIPERBADANKAN) [SSH] EMPLOYEES PROVIDENT FUND BOARD [SSH] KUMPULAN WANG PERSARAAN (DIPERBADANKAN) [SSH] EMPLOYEES PROVIDENT FUND BOARD [SSH]	612 326 28 37 188 252 382	292,065 234,702 291,453 234,376 291,425 234,339 291,238	8.565 6.882 8.547 6.873 8.546 6.872 8.541		
28 Sep 2022 - 28 Sep 2022 26 Sep 2022 - 26 Sep 2022 27 Sep 2022 - 27 Sep 2022 23 Sep 2022 - 23 Sep 2022 26 Sep 2022 - 26 Sep 2022 22 Sep 2022 - 22 Sep 2022 21 Sep 2022 - 21 Sep 2022	WPRTS WPRTS WPRTS WPRTS WPRTS WPRTS WPRTS WPRTS	EMPLOYEES PROVIDENT FUND BOARD [SSH] KUMPULAN WANG PERSARAAN (DIPERBADANKAN) [SSH] EMPLOYEES PROVIDENT FUND BOARD [SSH] KUMPULAN WANG PERSARAAN (DIPERBADANKAN) [SSH] EMPLOYEES PROVIDENT FUND BOARD [SSH] KUMPULAN WANG PERSARAAN (DIPERBADANKAN) [SSH] EMPLOYEES PROVIDENT FUND BOARD [SSH] EMPLOYEES PROVIDENT FUND BOARD [SSH]	612 326 28 37 188 252 382 66	292,065 234,702 291,453 234,376 291,425 234,339 291,238 290,855	8.565 6.882 8.547 6.873 8.546 6.872 8.541 8.529		
28 Sep 2022 - 28 Sep 2022 26 Sep 2022 - 26 Sep 2022 27 Sep 2022 - 27 Sep 2022 23 Sep 2022 - 23 Sep 2022 26 Sep 2022 - 26 Sep 2022 22 Sep 2022 - 22 Sep 2022 21 Sep 2022 - 21 Sep 2022 26 Sep 2022 - 26 Sep 2022 26 Sep 2022 - 26 Sep 2022	WPRTS	EMPLOYEES PROVIDENT FUND BOARD [SSH] KUMPULAN WANG PERSARAAN (DIPERBADANKAN) [SSH] EMPLOYEES PROVIDENT FUND BOARD [SSH] KUMPULAN WANG PERSARAAN (DIPERBADANKAN) [SSH] EMPLOYEES PROVIDENT FUND BOARD [SSH] KUMPULAN WANG PERSARAAN (DIPERBADANKAN) [SSH] EMPLOYEES PROVIDENT FUND BOARD [SSH] EMPLOYEES PROVIDENT FUND BOARD [SSH] MR LIM HONG HIN [DIR/CEO]	612 326 28 37 188 252 382 66 50	292,065 234,702 291,453 234,376 291,425 234,339 291,238 290,855 350	8.565 6.882 8.547 6.873 8.546 6.872 8.541 8.529 0.075		
28 Sep 2022 - 28 Sep 2022 26 Sep 2022 - 26 Sep 2022 27 Sep 2022 - 27 Sep 2022 23 Sep 2022 - 23 Sep 2022 26 Sep 2022 - 26 Sep 2022 22 Sep 2022 - 22 Sep 2022 21 Sep 2022 - 21 Sep 2022 26 Sep 2022 - 26 Sep 2022 28 Sep 2022 - 26 Sep 2022 28 Sep 2022 - 28 Sep 2022	WPRTS WPRTS WPRTS WPRTS WPRTS WPRTS WPRTS WPRTS WPRTS WYRTS WYRTS WYRTS WYRTS	EMPLOYEES PROVIDENT FUND BOARD [SSH] KUMPULAN WANG PERSARAAN (DIPERBADANKAN) [SSH] EMPLOYEES PROVIDENT FUND BOARD [SSH] KUMPULAN WANG PERSARAAN (DIPERBADANKAN) [SSH] EMPLOYEES PROVIDENT FUND BOARD [SSH] KUMPULAN WANG PERSARAAN (DIPERBADANKAN) [SSH] EMPLOYEES PROVIDENT FUND BOARD [SSH] EMPLOYEES PROVIDENT FUND BOARD [SSH] MR LIM HONG HIN [DIR/CEO] MR NG MIN LIN [DIR/CEO]	612 326 28 37 188 252 382 66 50 490	292,065 234,702 291,453 234,376 291,425 234,339 291,238 290,855 350 38,811	8.565 6.882 8.547 6.873 8.546 6.872 8.541 8.529 0.075		
28 Sep 2022 - 28 Sep 2022 26 Sep 2022 - 26 Sep 2022 27 Sep 2022 - 27 Sep 2022 23 Sep 2022 - 23 Sep 2022 26 Sep 2022 - 26 Sep 2022 22 Sep 2022 - 22 Sep 2022 21 Sep 2022 - 21 Sep 2022 26 Sep 2022 - 26 Sep 2022 28 Sep 2022 - 26 Sep 2022 28 Sep 2022 - 28 Sep 2022 28 Sep 2022 - 28 Sep 2022	WPRTS WPRTS WPRTS WPRTS WPRTS WPRTS WPRTS WPRTS WPRTS WYPRTS WTK XL XL	EMPLOYEES PROVIDENT FUND BOARD [SSH] KUMPULAN WANG PERSARAAN (DIPERBADANKAN) [SSH] EMPLOYEES PROVIDENT FUND BOARD [SSH] KUMPULAN WANG PERSARAAN (DIPERBADANKAN) [SSH] EMPLOYEES PROVIDENT FUND BOARD [SSH] KUMPULAN WANG PERSARAAN (DIPERBADANKAN) [SSH] EMPLOYEES PROVIDENT FUND BOARD [SSH] EMPLOYEES PROVIDENT FUND BOARD [SSH] MR LIM HONG HIN [DIR/CEO] MR NG MIN LIN [DIR/CEO]	612 326 28 37 188 252 382 66 50 490	292,065 234,702 291,453 234,376 291,425 234,339 291,238 290,855 350 38,811 38,811	8.565 6.882 8.547 6.873 8.546 6.872 8.541 8.529 0.075 17.82		
28 Sep 2022 - 28 Sep 2022 26 Sep 2022 - 26 Sep 2022 27 Sep 2022 - 27 Sep 2022 23 Sep 2022 - 23 Sep 2022 26 Sep 2022 - 26 Sep 2022 22 Sep 2022 - 22 Sep 2022 21 Sep 2022 - 21 Sep 2022 26 Sep 2022 - 26 Sep 2022 28 Sep 2022 - 26 Sep 2022 28 Sep 2022 - 28 Sep 2022 28 Sep 2022 - 28 Sep 2022 27 Sep 2022 - 27 Sep 2022	WPRTS WPRTS WPRTS WPRTS WPRTS WPRTS WPRTS WPRTS WYPRTS WTK XL YINSON	EMPLOYEES PROVIDENT FUND BOARD [SSH] KUMPULAN WANG PERSARAAN (DIPERBADANKAN) [SSH] EMPLOYEES PROVIDENT FUND BOARD [SSH] KUMPULAN WANG PERSARAAN (DIPERBADANKAN) [SSH] EMPLOYEES PROVIDENT FUND BOARD [SSH] KUMPULAN WANG PERSARAAN (DIPERBADANKAN) [SSH] EMPLOYEES PROVIDENT FUND BOARD [SSH] EMPLOYEES PROVIDENT FUND BOARD [SSH] MR LIM HONG HIN [DIR/CEO] MR NG MIN LIN [SSH] EMPLOYEES PROVIDENT FUND BOARD [SSH]	612 326 28 37 188 252 382 66 50 490 490 -3,000	292,065 234,702 291,453 234,376 291,425 234,339 291,238 290,855 350 38,811 38,811 483,762	8.565 6.882 8.547 6.873 8.546 6.872 8.541 8.529 0.075 17.82 17.82		
28 Sep 2022 - 28 Sep 2022 26 Sep 2022 - 27 Sep 2022 27 Sep 2022 - 27 Sep 2022 28 Sep 2022 - 23 Sep 2022 22 Sep 2022 - 26 Sep 2022 21 Sep 2022 - 21 Sep 2022 26 Sep 2022 - 21 Sep 2022 28 Sep 2022 - 26 Sep 2022 28 Sep 2022 - 28 Sep 2022 27 Sep 2022 - 28 Sep 2022 28 Sep 2022 - 28 Sep 2022 27 Sep 2022 - 27 Sep 2022 26 Sep 2022 - 27 Sep 2022 26 Sep 2022 - 26 Sep 2022 26 Sep 2022 - 26 Sep 2022	WPRTS WPRTS WPRTS WPRTS WPRTS WPRTS WPRTS WPRTS WYPRTS WTK XL XL YINSON YINSON	EMPLOYEES PROVIDENT FUND BOARD [SSH] KUMPULAN WANG PERSARAAN (DIPERBADANKAN) [SSH] EMPLOYEES PROVIDENT FUND BOARD [SSH] KUMPULAN WANG PERSARAAN (DIPERBADANKAN) [SSH] EMPLOYEES PROVIDENT FUND BOARD [SSH] KUMPULAN WANG PERSARAAN (DIPERBADANKAN) [SSH] EMPLOYEES PROVIDENT FUND BOARD [SSH] EMPLOYEES PROVIDENT FUND BOARD [SSH] MR LIM HONG HIN [DIR/CEO] MR NG MIN LIN [DIR/CEO] MR NG MIN LIN [SSH] EMPLOYEES PROVIDENT FUND BOARD [SSH] EMPLOYEES PROVIDENT FUND BOARD [SSH]	612 326 28 37 188 252 382 66 50 490 490 -3,000 -790	292,065 234,702 291,453 234,376 291,425 234,339 291,238 290,855 350 38,811 38,811 483,762 486,762	8.565 6.882 8.547 6.873 8.546 6.872 8.541 8.529 0.075 17.82 16.666 16.765		
28 Sep 2022 - 28 Sep 2022 26 Sep 2022 - 27 Sep 2022 27 Sep 2022 - 27 Sep 2022 28 Sep 2022 - 23 Sep 2022 22 Sep 2022 - 26 Sep 2022 21 Sep 2022 - 21 Sep 2022 26 Sep 2022 - 21 Sep 2022 28 Sep 2022 - 26 Sep 2022 28 Sep 2022 - 28 Sep 2022 27 Sep 2022 - 27 Sep 2022 27 Sep 2022 - 27 Sep 2022 26 Sep 2022 - 27 Sep 2022 27 Sep 2022 - 27 Sep 2022	WPRTS WPRTS WPRTS WPRTS WPRTS WPRTS WPRTS WPRTS WYRTS WTK XL YINSON YINSON	EMPLOYEES PROVIDENT FUND BOARD [SSH] KUMPULAN WANG PERSARAAN (DIPERBADANKAN) [SSH] EMPLOYEES PROVIDENT FUND BOARD [SSH] KUMPULAN WANG PERSARAAN (DIPERBADANKAN) [SSH] EMPLOYEES PROVIDENT FUND BOARD [SSH] KUMPULAN WANG PERSARAAN (DIPERBADANKAN) [SSH] EMPLOYEES PROVIDENT FUND BOARD [SSH] EMPLOYEES PROVIDENT FUND BOARD [SSH] MR LIM HONG HIN [DIR/CEO] MR NG MIN LIN [DIR/CEO] MR NG MIN LIN [SSH] EMPLOYEES PROVIDENT FUND BOARD [SSH] EMPLOYEES PROVIDENT FUND BOARD [SSH] EMPLOYEES PROVIDENT FUND BOARD [SSH] KUMPULAN WANG PERSARAAN (DIPERBADANKAN) [SSH]	612 326 28 37 188 252 382 66 50 490 490 -3,000 -790 384	292,065 234,702 291,453 234,376 291,425 234,339 291,238 290,855 350 38,811 483,762 486,762 216,798	8.565 6.882 8.547 6.873 8.546 6.872 8.541 8.529 0.075 17.82 16.666 16.765 7.469		
28 Sep 2022 - 28 Sep 2022 26 Sep 2022 - 27 Sep 2022 27 Sep 2022 - 27 Sep 2022 28 Sep 2022 - 23 Sep 2022 22 Sep 2022 - 26 Sep 2022 21 Sep 2022 - 21 Sep 2022 26 Sep 2022 - 21 Sep 2022 28 Sep 2022 - 26 Sep 2022 28 Sep 2022 - 28 Sep 2022 27 Sep 2022 - 28 Sep 2022 27 Sep 2022 - 27 Sep 2022 23 Sep 2022 - 27 Sep 2022 23 Sep 2022 - 23 Sep 2022	WPRTS WPRTS WPRTS WPRTS WPRTS WPRTS WPRTS WYPRTS WYNTS WYINSON YINSON YINSON YINSON	EMPLOYEES PROVIDENT FUND BOARD [SSH] KUMPULAN WANG PERSARAAN (DIPERBADANKAN) [SSH] EMPLOYEES PROVIDENT FUND BOARD [SSH] KUMPULAN WANG PERSARAAN (DIPERBADANKAN) [SSH] EMPLOYEES PROVIDENT FUND BOARD [SSH] KUMPULAN WANG PERSARAAN (DIPERBADANKAN) [SSH] EMPLOYEES PROVIDENT FUND BOARD [SSH] EMPLOYEES PROVIDENT FUND BOARD [SSH] MR LIM HONG HIN [DIR/CEO] MR NG MIN LIN [DIR/CEO] MR NG MIN LIN [SISH] EMPLOYEES PROVIDENT FUND BOARD [SSH] EMPLOYEES PROVIDENT FUND BOARD [SSH] KUMPULAN WANG PERSARAAN (DIPERBADANKAN) [SSH] EMPLOYEES PROVIDENT FUND BOARD [SSH]	612 326 28 37 188 252 382 66 50 490 -3,000 -790 384 -500	292,065 234,702 291,453 234,376 291,425 234,339 291,238 290,855 350 38,811 483,762 486,762 216,798 487,552	8.565 6.882 8.547 6.873 8.546 6.872 8.541 8.529 0.075 17.82 16.666 16.765 7.469		
28 Sep 2022 - 28 Sep 2022 26 Sep 2022 - 27 Sep 2022 27 Sep 2022 - 27 Sep 2022 28 Sep 2022 - 23 Sep 2022 22 Sep 2022 - 26 Sep 2022 21 Sep 2022 - 21 Sep 2022 26 Sep 2022 - 21 Sep 2022 28 Sep 2022 - 26 Sep 2022 28 Sep 2022 - 28 Sep 2022 27 Sep 2022 - 28 Sep 2022 27 Sep 2022 - 27 Sep 2022 23 Sep 2022 - 23 Sep 2022 24 Sep 2022 - 25 Sep 2022 25 Sep 2022 - 26 Sep 2022 26 Sep 2022 - 26 Sep 2022	WPRTS WPRTS WPRTS WPRTS WPRTS WPRTS WPRTS WYPRTS WYNTS WYINSON YINSON YINSON YINSON YINSON YINSON	EMPLOYEES PROVIDENT FUND BOARD [SSH] KUMPULAN WANG PERSARAAN (DIPERBADANKAN) [SSH] EMPLOYEES PROVIDENT FUND BOARD [SSH] KUMPULAN WANG PERSARAAN (DIPERBADANKAN) [SSH] EMPLOYEES PROVIDENT FUND BOARD [SSH] KUMPULAN WANG PERSARAAN (DIPERBADANKAN) [SSH] EMPLOYEES PROVIDENT FUND BOARD [SSH] EMPLOYEES PROVIDENT FUND BOARD [SSH] MR LIM HONG HIN [DIR/CEO] MR NG MIN LIN [DIR/CEO] MR NG MIN LIN [SISH] EMPLOYEES PROVIDENT FUND BOARD [SSH] EMPLOYEES PROVIDENT FUND BOARD [SSH] KUMPULAN WANG PERSARAAN (DIPERBADANKAN) [SSH] EMPLOYEES PROVIDENT FUND BOARD [SSH] KUMPULAN WANG PERSARAAN (DIPERBADANKAN) [SSH]	612 326 28 37 188 252 382 66 50 490 -3,000 -790 384 -500 400	292,065 234,702 291,453 234,376 291,425 234,339 291,238 290,855 350 38,811 483,762 486,762 216,798 487,552 216,414	8.565 6.882 8.547 6.873 8.546 6.872 8.541 8.529 0.075 17.82 16.666 16.765 7.469 16.79		
28 Sep 2022 - 28 Sep 2022 26 Sep 2022 - 27 Sep 2022 27 Sep 2022 - 27 Sep 2022 28 Sep 2022 - 23 Sep 2022 22 Sep 2022 - 26 Sep 2022 21 Sep 2022 - 21 Sep 2022 26 Sep 2022 - 21 Sep 2022 28 Sep 2022 - 26 Sep 2022 28 Sep 2022 - 28 Sep 2022 27 Sep 2022 - 28 Sep 2022 27 Sep 2022 - 27 Sep 2022 23 Sep 2022 - 23 Sep 2022 24 Sep 2022 - 25 Sep 2022 25 Sep 2022 - 26 Sep 2022 26 Sep 2022 - 26 Sep 2022 22 Sep 2022 - 22 Sep 2022	WPRTS WPRTS WPRTS WPRTS WPRTS WPRTS WPRTS WYPRTS WYNTS WYINSON YINSON YINSON YINSON YINSON YINSON YINSON YINSON	EMPLOYEES PROVIDENT FUND BOARD [SSH] KUMPULAN WANG PERSARAAN (DIPERBADANKAN) [SSH] EMPLOYEES PROVIDENT FUND BOARD [SSH] KUMPULAN WANG PERSARAAN (DIPERBADANKAN) [SSH] EMPLOYEES PROVIDENT FUND BOARD [SSH] KUMPULAN WANG PERSARAAN (DIPERBADANKAN) [SSH] EMPLOYEES PROVIDENT FUND BOARD [SSH] EMPLOYEES PROVIDENT FUND BOARD [SSH] MR LIM HONG HIN [DIR/CEO] MR NG MIN LIN [SIR/CEO] MR NG MIN LIN [SSH] EMPLOYEES PROVIDENT FUND BOARD [SSH] KUMPULAN WANG PERSARAAN (DIPERBADANKAN) [SSH] EMPLOYEES PROVIDENT FUND BOARD [SSH] KUMPULAN WANG PERSARAAN (DIPERBADANKAN) [SSH] EMPLOYEES PROVIDENT FUND BOARD [SSH]	612 326 28 37 188 252 382 66 50 490 -3,000 -790 384 -500 400 -500	292,065 234,702 291,453 234,376 291,425 234,339 291,238 290,855 350 38,811 483,762 486,762 216,798 487,552 216,414 488,052	8.565 6.882 8.547 6.873 8.546 6.872 8.541 8.529 0.075 17.82 16.666 16.765 7.469 16.79 7.454		
28 Sep 2022 - 28 Sep 2022 26 Sep 2022 - 27 Sep 2022 27 Sep 2022 - 27 Sep 2022 28 Sep 2022 - 26 Sep 2022 22 Sep 2022 - 26 Sep 2022 21 Sep 2022 - 21 Sep 2022 26 Sep 2022 - 21 Sep 2022 28 Sep 2022 - 26 Sep 2022 28 Sep 2022 - 28 Sep 2022 27 Sep 2022 - 28 Sep 2022 27 Sep 2022 - 27 Sep 2022 26 Sep 2022 - 27 Sep 2022 27 Sep 2022 - 27 Sep 2022 27 Sep 2022 - 27 Sep 2022 28 Sep 2022 - 27 Sep 2022 29 Sep 2022 - 27 Sep 2022 20 Sep 2022 - 23 Sep 2022 22 Sep 2022 - 26 Sep 2022 22 Sep 2022 - 22 Sep 2022 22 Sep 2022 - 26 Sep 2022 22 Sep 2022 - 26 Sep 2022	WPRTS WPRTS WPRTS WPRTS WPRTS WPRTS WPRTS WYNTS WYNTS WYNTS WYNTS WTK XL YINSON YINSON YINSON YINSON YINSON YINSON YINSON YINSON YKGI	EMPLOYEES PROVIDENT FUND BOARD [SSH] KUMPULAN WANG PERSARAAN (DIPERBADANKAN) [SSH] EMPLOYEES PROVIDENT FUND BOARD [SSH] KUMPULAN WANG PERSARAAN (DIPERBADANKAN) [SSH] EMPLOYEES PROVIDENT FUND BOARD [SSH] KUMPULAN WANG PERSARAAN (DIPERBADANKAN) [SSH] EMPLOYEES PROVIDENT FUND BOARD [SSH] EMPLOYEES PROVIDENT FUND BOARD [SSH] MR LIM HONG HIN [DIR/CEO] MR NG MIN LIN [DIR/CEO] MR NG MIN LIN [SISH] EMPLOYEES PROVIDENT FUND BOARD [SSH] EMPLOYEES PROVIDENT FUND BOARD [SSH] KUMPULAN WANG PERSARAAN (DIPERBADANKAN) [SSH] EMPLOYEES PROVIDENT FUND BOARD [SSH] KUMPULAN WANG PERSARAAN (DIPERBADANKAN) [SSH] EMPLOYEES PROVIDENT FUND BOARD [SSH] KUMPULAN WANG PERSARAAN (DIPERBADANKAN) [SSH] EMPLOYEES PROVIDENT FUND BOARD [SSH] KUMPULAN WANG PERSARAAN (DIPERBADANKAN) [SSH] EMPLOYEES PROVIDENT FUND BOARD [SSH] EMPLOYEES PROVIDENT FUND BOARD [SSH]	612 326 28 37 188 252 382 66 50 490 -3,000 -790 384 -500 400 -500 402	292,065 234,702 291,453 234,376 291,425 234,339 291,238 290,855 350 38,811 483,762 486,762 216,798 487,552 216,414 488,052 103,534	8.565 6.882 8.547 6.873 8.546 6.872 8.541 8.529 0.075 17.82 16.666 16.765 7.469 16.79 7.454 16.807 23.018		
28 Sep 2022 - 28 Sep 2022 26 Sep 2022 - 27 Sep 2022 - 27 Sep 2022 - 22 Sep 2022 - 22 Sep 2022 - 23 Sep 2022 - 24 Sep 2022 - 25 Sep 2022 - 25 Sep 2022 - 26 Sep 2022 - 26 Sep 2022 - 26 Sep 2022 - 28 Sep 2022 - 27 Sep 2022 - 28 Sep 2022 - 28 Sep 2022 - 26 Sep 2022 - 26 Sep 2022 - 26 Sep 2022 - 22 Sep 2022 - 26 S	WPRTS WPRTS WPRTS WPRTS WPRTS WPRTS WPRTS WPRTS WYIK XL XL YINSON YINSON YINSON YINSON YINSON YINSON YINSON YINSON YKGI YKGI	EMPLOYEES PROVIDENT FUND BOARD [SSH] KUMPULAN WANG PERSARAAN (DIPERBADANKAN) [SSH] EMPLOYEES PROVIDENT FUND BOARD [SSH] KUMPULAN WANG PERSARAAN (DIPERBADANKAN) [SSH] EMPLOYEES PROVIDENT FUND BOARD [SSH] KUMPULAN WANG PERSARAAN (DIPERBADANKAN) [SSH] EMPLOYEES PROVIDENT FUND BOARD [SSH] EMPLOYEES PROVIDENT FUND BOARD [SSH] MR LIM HONG HIN [DIR/CEO] MR NG MIN LIN [SIR/CEO] MR NG MIN LIN [SSH] EMPLOYEES PROVIDENT FUND BOARD [SSH] EMPLOYEES PROVIDENT FUND BOARD [SSH] KUMPULAN WANG PERSARAAN (DIPERBADANKAN) [SSH] EMPLOYEES PROVIDENT FUND BOARD [SSH] KUMPULAN WANG PERSARAAN (DIPERBADANKAN) [SSH] EMPLOYEES PROVIDENT FUND BOARD [SSH] KUMPULAN WANG PERSARAAN (DIPERBADANKAN) [SSH] EMPLOYEES PROVIDENT FUND BOARD [SSH] KUMPULAN WANG PERSARAAN (DIPERBADANKAN) [SSH] EMPLOYEES PROVIDENT FUND BOARD [SSH] MC CHRISTOPHER HII LU THIAN [DIR/CEO]	612 326 28 37 188 252 382 66 50 490 -3,000 -790 384 -500 400 -500 402 402	292,065 234,702 291,453 234,376 291,425 234,339 291,238 290,855 350 38,811 483,762 486,762 216,798 487,552 216,414 488,052 103,534 95,322	8.565 6.882 8.547 6.873 8.546 6.872 8.541 8.529 0.075 17.82 16.666 16.765 7.469 16.79 7.454 16.807 23.018 21.192		
28 Sep 2022 - 28 Sep 2022 26 Sep 2022 - 27 Sep 2022 27 Sep 2022 - 27 Sep 2022 28 Sep 2022 - 26 Sep 2022 22 Sep 2022 - 26 Sep 2022 21 Sep 2022 - 21 Sep 2022 26 Sep 2022 - 21 Sep 2022 28 Sep 2022 - 26 Sep 2022 28 Sep 2022 - 28 Sep 2022 27 Sep 2022 - 28 Sep 2022 27 Sep 2022 - 27 Sep 2022 22 Sep 2022 - 26 Sep 2022	WPRTS WPRTS WPRTS WPRTS WPRTS WPRTS WPRTS WPRTS WYIK XL XL YINSON YINSON YINSON YINSON YINSON YINSON YINSON YKGI YKGI YKGI	EMPLOYEES PROVIDENT FUND BOARD [SSH] KUMPULAN WANG PERSARAAN (DIPERBADANKAN) [SSH] EMPLOYEES PROVIDENT FUND BOARD [SSH] KUMPULAN WANG PERSARAAN (DIPERBADANKAN) [SSH] EMPLOYEES PROVIDENT FUND BOARD [SSH] KUMPULAN WANG PERSARAAN (DIPERBADANKAN) [SSH] EMPLOYEES PROVIDENT FUND BOARD [SSH] EMPLOYEES PROVIDENT FUND BOARD [SSH] MR LIM HONG HIN [DIR/CEO] MR NG MIN LIN [SIR/CEO] MR NG MIN LIN [SISH] EMPLOYEES PROVIDENT FUND BOARD [SSH] DATO' SRI VICTOR HII LU THIAN [DIR/CEO] MR CHRISTOPHER HII LU MING [DIR/CEO]	612 326 28 37 188 252 382 66 50 490 -3,000 -790 384 -500 400 -500 402 402 402	292,065 234,702 291,453 234,376 291,425 291,238 290,855 350 38,811 483,762 486,762 216,798 487,552 216,414 488,052 103,534 95,322 87,129	8.565 6.882 8.547 6.873 8.546 6.872 8.541 8.529 0.075 17.82 16.666 16.765 7.469 16.79 7.454 16.807 23.018 21.192		
28 Sep 2022 - 28 Sep 2022 26 Sep 2022 - 27 Sep 2022 27 Sep 2022 - 27 Sep 2022 28 Sep 2022 - 26 Sep 2022 22 Sep 2022 - 22 Sep 2022 21 Sep 2022 - 21 Sep 2022 22 Sep 2022 - 25 Sep 2022 28 Sep 2022 - 26 Sep 2022 28 Sep 2022 - 28 Sep 2022 27 Sep 2022 - 28 Sep 2022 27 Sep 2022 - 27 Sep 2022 22 Sep 2022 - 26 Sep 2022	WPRTS WPRTS WPRTS WPRTS WPRTS WPRTS WPRTS WPRTS WYIK XL XL YINSON YINSON YINSON YINSON YINSON YINSON YKGI YKGI YKGI YKGI	EMPLOYEES PROVIDENT FUND BOARD [SSH] KUMPULAN WANG PERSARAAN (DIPERBADANKAN) [SSH] EMPLOYEES PROVIDENT FUND BOARD [SSH] KUMPULAN WANG PERSARAAN (DIPERBADANKAN) [SSH] EMPLOYEES PROVIDENT FUND BOARD [SSH] KUMPULAN WANG PERSARAAN (DIPERBADANKAN) [SSH] EMPLOYEES PROVIDENT FUND BOARD [SSH] EMPLOYEES PROVIDENT FUND BOARD [SSH] MR LIM HONG HIN [DIR/CEO] MR NG MIN LIN [SIR/CEO] MR NG MIN LIN [SISH] EMPLOYEES PROVIDENT FUND BOARD [SSH] EMPLOYEES PROVIDENT FUND BOARD [SSH] EMPLOYEES PROVIDENT FUND BOARD [SSH] KUMPULAN WANG PERSARAAN (DIPERBADANKAN) [SSH] EMPLOYEES PROVIDENT FUND BOARD [SSH] KUMPULAN WANG PERSARAAN (DIPERBADANKAN) [SSH] EMPLOYEES PROVIDENT FUND BOARD [SSH] KUMPULAN WANG PERSARAAN (DIPERBADANKAN) [SSH] EMPLOYEES PROVIDENT FUND BOARD [SSH] ATO' SRI VICTOR HII LU THIAN [DIR/CEO] MR CHRISTOPHER HII LU MING [DIR/CEO] DATUK SERI DR HII WI SING [SSH]	612 326 28 37 188 252 382 66 50 490 -3,000 -790 384 -500 400 -500 402 402 402 402	292,065 234,702 291,453 234,376 291,425 234,339 290,855 350 38,811 483,762 486,762 216,798 487,552 216,414 488,052 103,534 95,322 87,129 68,124	8.565 6.882 8.547 6.873 8.546 6.872 8.541 8.529 0.075 17.82 16.666 16.765 7.469 16.79 7.454 16.807 23.018 21.192 19.371		
28 Sep 2022 - 28 Sep 2022 26 Sep 2022 - 27 Sep 2022 23 Sep 2022 - 27 Sep 2022 24 Sep 2022 - 26 Sep 2022 25 Sep 2022 - 26 Sep 2022 25 Sep 2022 - 27 Sep 2022 26 Sep 2022 - 27 Sep 2022 27 Sep 2022 - 27 Sep 2022 28 Sep 2022 - 28 Sep 2022 28 Sep 2022 - 28 Sep 2022 27 Sep 2022 - 27 Sep 2022 28 Sep 2022 - 26 Sep 2022 29 Sep 2022 - 26 Sep 2022 20 Sep 2022 - 26 Sep 2022 22 Sep 2022 - 26 Sep 2022	WPRTS WPRTS WPRTS WPRTS WPRTS WPRTS WPRTS WPRTS WYIK XL XL YINSON YINSON YINSON YINSON YINSON YKGI YKGI YKGI YKGI YKGI YKGI	EMPLOYEES PROVIDENT FUND BOARD [SSH] KUMPULAN WANG PERSARAAN (DIPERBADANKAN) [SSH] EMPLOYEES PROVIDENT FUND BOARD [SSH] KUMPULAN WANG PERSARAAN (DIPERBADANKAN) [SSH] EMPLOYEES PROVIDENT FUND BOARD [SSH] KUMPULAN WANG PERSARAAN (DIPERBADANKAN) [SSH] EMPLOYEES PROVIDENT FUND BOARD [SSH] EMPLOYEES PROVIDENT FUND BOARD [SSH] MR LIM HONG HIN [DIR/CEO] MR NG MIN LIN [SIR/CEO] MR NG MIN LIN [SISH] EMPLOYEES PROVIDENT FUND BOARD [SSH] EMPLOYEES PROVIDENT FUND BOARD [SSH] EMPLOYEES PROVIDENT FUND BOARD [SSH] KUMPULAN WANG PERSARAAN (DIPERBADANKAN) [SSH] EMPLOYEES PROVIDENT FUND BOARD [SSH] KUMPULAN WANG PERSARAAN (DIPERBADANKAN) [SSH] EMPLOYEES PROVIDENT FUND BOARD [SSH] COMPULAN WANG PERSARAAN (DIPERBADANKAN) [SSH] EMPLOYEES PROVIDENT FUND BOARD [SSH] DATO' SRI VICTOR HII LU THIAN [DIR/CEO] DATUK SERI DR HII WI SING [SSH] DATO' SRI VICTOR HII LU THIAN [SSH] DATUK IR MICHAEL HII EE SING [SSH]	612 326 28 37 188 252 382 66 50 490 -3,000 -790 384 -500 400 -500 402 402 402 402 402	292,065 234,702 291,453 234,376 291,425 234,339 290,855 350 38,811 483,762 486,762 216,798 487,552 216,414 488,052 103,534 95,322 87,129 68,124 66,026	8.565 6.882 8.547 6.873 8.546 6.872 8.541 8.529 0.075 17.82 16.666 16.765 7.469 16.79 7.454 16.807 23.018 21.192 19.371 15.146 14.68		
28 Sep 2022 - 28 Sep 2022 26 Sep 2022 - 27 Sep 2022 27 Sep 2022 - 27 Sep 2022 28 Sep 2022 - 26 Sep 2022 28 Sep 2022 - 26 Sep 2022 21 Sep 2022 - 21 Sep 2022 21 Sep 2022 - 21 Sep 2022 28 Sep 2022 - 26 Sep 2022 28 Sep 2022 - 28 Sep 2022 27 Sep 2022 - 28 Sep 2022 27 Sep 2022 - 27 Sep 2022 28 Sep 2022 - 26 Sep 2022 29 Sep 2022 - 27 Sep 2022 20 Sep 2022 - 26 Sep 2022 22 Sep 2022 - 26 Sep 2022	WPRTS WPRTS WPRTS WPRTS WPRTS WPRTS WPRTS WPRTS WYIK XL XL YINSON YINSON YINSON YINSON YINSON YKGI YKGI YKGI YKGI YKGI YKGI YKGI YKGI	EMPLOYEES PROVIDENT FUND BOARD [SSH] KUMPULAN WANG PERSARAAN (DIPERBADANKAN) [SSH] EMPLOYEES PROVIDENT FUND BOARD [SSH] KUMPULAN WANG PERSARAAN (DIPERBADANKAN) [SSH] EMPLOYEES PROVIDENT FUND BOARD [SSH] KUMPULAN WANG PERSARAAN (DIPERBADANKAN) [SSH] EMPLOYEES PROVIDENT FUND BOARD [SSH] EMPLOYEES PROVIDENT FUND BOARD [SSH] MR LIM HONG HIN [DIR/CEO] MR NG MIN LIN [SIR/CEO] MR NG MIN LIN [SISH] EMPLOYEES PROVIDENT FUND BOARD [SSH] KUMPULAN WANG PERSARAAN (DIPERBADANKAN) [SSH] EMPLOYEES PROVIDENT FUND BOARD [SSH] KUMPULAN WANG PERSARAAN (DIPERBADANKAN) [SSH] EMPLOYEES PROVIDENT FUND BOARD [SSH] DATO' SRI VICTOR HII LU THIAN [DIR/CEO] MR CHRISTOPHER HII LU MING [DIR/CEO] DATUK SERI DR HII WI SING [SSH] DATO' SRI VICTOR HII LU THIAN [SSH] DATO' HII NGO SING [SSH]	612 326 28 37 188 252 382 66 50 490 -3,000 -790 384 -500 400 -500 402 402 402 402 402 402 402 4	292,065 234,702 291,453 234,376 291,425 234,339 290,855 350 38,811 483,762 486,762 216,798 487,552 216,414 488,052 103,534 95,322 87,129 68,124 66,026 60,852	8.565 6.882 8.547 6.873 8.546 6.872 8.541 8.529 0.075 17.82 16.666 16.765 7.469 16.79 7.454 16.807 23.018 21.192 19.371 15.146 14.68 13.529		
28 Sep 2022 - 28 Sep 2022 26 Sep 2022 - 26 Sep 2022 27 Sep 2022 - 27 Sep 2022 28 Sep 2022 - 25 Sep 2022 28 Sep 2022 - 26 Sep 2022 21 Sep 2022 - 27 Sep 2022 21 Sep 2022 - 27 Sep 2022 22 Sep 2022 - 28 Sep 2022 28 Sep 2022 - 28 Sep 2022 28 Sep 2022 - 28 Sep 2022 27 Sep 2022 - 27 Sep 2022 28 Sep 2022 - 26 Sep 2022 29 Sep 2022 - 26 Sep 2022 20 Sep 2022 - 26 Sep 2022 22 Sep 2022 - 26 Sep 2022	WPRTS WPRTS WPRTS WPRTS WPRTS WPRTS WPRTS WPRTS WTK XL XL YINSON YINSON YINSON YINSON YINSON YKGI YKGI YKGI YKGI YKGI YKGI YKGI YKGI	EMPLOYEES PROVIDENT FUND BOARD [SSH] KUMPULAN WANG PERSARAAN (DIPERBADANKAN) [SSH] EMPLOYEES PROVIDENT FUND BOARD [SSH] KUMPULAN WANG PERSARAAN (DIPERBADANKAN) [SSH] EMPLOYEES PROVIDENT FUND BOARD [SSH] KUMPULAN WANG PERSARAAN (DIPERBADANKAN) [SSH] EMPLOYEES PROVIDENT FUND BOARD [SSH] EMPLOYEES PROVIDENT FUND BOARD [SSH] EMPLOYEES PROVIDENT FUND BOARD [SSH] MR LIM HONG HIN [DIR/CEO] MR NG MIN LIN [SSH] EMPLOYEES PROVIDENT FUND BOARD [SSH] DATO' SRI VICTOR HII LU THIAN [DIR/CEO] MR CHRISTOPHER HII LU MING [DIR/CEO] DATUK SERI DR HII WI SING [SSH] DATO' SRI VICTOR HII LU THIAN [SSH] DATO' HII NGO SING [SSH] MR ALEXANDER HII LU KWONG [SSH]	612 326 28 37 188 252 382 66 50 490 -3,000 -790 384 -500 402 402 402 402 402 402 402 4	292,065 234,702 291,453 234,376 291,425 234,339 290,855 350 38,811 483,762 486,762 216,798 487,552 216,414 488,052 103,534 95,322 87,129 68,124 66,026 60,852 60,751	8.565 6.882 8.547 6.873 8.546 6.872 8.541 8.529 0.075 17.82 16.666 16.765 7.469 16.79 7.454 16.807 23.018 21.192 19.371 15.146 14.68 13.529 13.507		
28 Sep 2022 - 28 Sep 2022 27 Sep 2022 - 27 Sep 2022 28 Sep 2022 - 27 Sep 2022 28 Sep 2022 - 27 Sep 2022 29 Sep 2022 - 27 Sep 2022 21 Sep 2022 - 27 Sep 2022 21 Sep 2022 - 27 Sep 2022 22 Sep 2022 - 28 Sep 2022 28 Sep 2022 - 28 Sep 2022 28 Sep 2022 - 28 Sep 2022 27 Sep 2022 - 27 Sep 2022 27 Sep 2022 - 27 Sep 2022 27 Sep 2022 - 27 Sep 2022 28 Sep 2022 - 26 Sep 2022 29 Sep 2022 - 27 Sep 2022 20 Sep 2022 - 27 Sep 2022 21 Sep 2022 - 26 Sep 2022 22 Sep 2022 - 26 Sep 2022	WPRTS WPRTS WPRTS WPRTS WPRTS WPRTS WPRTS WPRTS WTK XL XL YINSON YINSON YINSON YINSON YKGI YKGI YKGI YKGI YKGI YKGI YKGI YKGI	EMPLOYEES PROVIDENT FUND BOARD [SSH] KUMPULAN WANG PERSARAAN (DIPERBADANKAN) [SSH] EMPLOYEES PROVIDENT FUND BOARD [SSH] KUMPULAN WANG PERSARAAN (DIPERBADANKAN) [SSH] EMPLOYEES PROVIDENT FUND BOARD [SSH] KUMPULAN WANG PERSARAAN (DIPERBADANKAN) [SSH] EMPLOYEES PROVIDENT FUND BOARD [SSH] EMPLOYEES PROVIDENT FUND BOARD [SSH] MR LIM HONG HIN [DIR/CEO] MR NG MIN LIN [SSH] EMPLOYEES PROVIDENT FUND BOARD [SSH] DATO' SRI VICTOR HII LU THIAN [DIR/CEO] MR CHRISTOPHER HII LU MING [DIR/CEO] DATUK SERI DR HII WI SING [SSH] DATO' HII NGO SING [SSH] MR ALEXANDER HII LU KWONG [SSH] MR CHRISTOPHER HII LU KWONG [SSH] MR ALEXANDER HII LU KWONG [SSH]	612 326 28 37 188 252 382 66 50 490 -3,000 -790 384 -500 402 402 402 402 402 402 402 4	292,065 234,702 291,453 234,376 291,425 291,425 290,855 350 38,811 38,811 483,762 486,762 216,798 487,552 216,414 488,052 103,534 95,322 87,129 68,124 66,026 60,852 60,751 59,912	8.565 6.882 8.547 6.873 8.546 6.872 8.541 8.529 0.075 17.82 16.666 16.765 7.469 16.79 7.454 16.807 23.018 21.192 19.371 15.146 14.68 13.529 13.507		
28 Sep 2022 - 28 Sep 2022 26 Sep 2022 - 27 Sep 2022 27 Sep 2022 - 27 Sep 2022 28 Sep 2022 - 25 Sep 2022 21 Sep 2022 - 25 Sep 2022 22 Sep 2022 - 26 Sep 2022 28 Sep 2022 - 26 Sep 2022 28 Sep 2022 - 26 Sep 2022 28 Sep 2022 - 28 Sep 2022 27 Sep 2022 - 28 Sep 2022 27 Sep 2022 - 27 Sep 2022 26 Sep 2022 - 27 Sep 2022 27 Sep 2022 - 27 Sep 2022 27 Sep 2022 - 27 Sep 2022 28 Sep 2022 - 26 Sep 2022 22 Sep 2022 - 26 Sep 2022	WPRTS WPRTS WPRTS WPRTS WPRTS WPRTS WPRTS WPRTS WTK XL XL YINSON YINSON YINSON YINSON YKGI YKGI YKGI YKGI YKGI YKGI YKGI YKGI	EMPLOYEES PROVIDENT FUND BOARD [SSH] KUMPULAN WANG PERSARAAN (DIPERBADANKAN) [SSH] EMPLOYEES PROVIDENT FUND BOARD [SSH] KUMPULAN WANG PERSARAAN (DIPERBADANKAN) [SSH] EMPLOYEES PROVIDENT FUND BOARD [SSH] KUMPULAN WANG PERSARAAN (DIPERBADANKAN) [SSH] EMPLOYEES PROVIDENT FUND BOARD [SSH] EMPLOYEES PROVIDENT FUND BOARD [SSH] MR LIM HONG HIN [DIR/CEO] MR NG MIN LIN [SIR/CEO] MR NG MIN LIN [SSH] EMPLOYEES PROVIDENT FUND BOARD [SSH] KUMPULAN WANG PERSARAAN (DIPERBADANKAN) [SSH] EMPLOYEES PROVIDENT FUND BOARD [SSH] KUMPULAN WANG PERSARAAN (DIPERBADANKAN) [SSH] EMPLOYEES PROVIDENT FUND BOARD [SSH] DATO' SRI VICTOR HII LU THIAN [DIR/CEO] MR CHRISTOPHER HII LU MING [DIR/CEO] DATUK SERI DR HII WI SING [SSH] DATO' HII NGO SING [SSH] MR ALEXANDER HII LU KWONG [SSH] MR CHRISTOPHER HII LU KWONG [SSH] MR ARTHUR HII LU CHOON [SSH]	612 326 28 37 188 252 382 66 50 490 -3,000 -790 384 -500 402 402 402 402 402 402 402 4	292,065 234,702 291,453 234,376 291,425 291,425 290,855 350 38,811 38,811 483,762 486,762 216,798 487,552 216,414 488,052 103,534 95,322 87,129 68,124 66,026 60,852 60,751 59,912	8.565 6.882 8.547 6.873 8.546 6.872 8.541 8.529 0.075 17.82 16.666 16.765 7.469 16.79 7.454 16.807 23.018 21.192 19.371 15.146 14.68 13.529 13.507 13.32 13.225		
28 Sep 2022 - 28 Sep 2022 26 Sep 2022 - 26 Sep 2022 27 Sep 2022 - 27 Sep 2022 28 Sep 2022 - 25 Sep 2022 21 Sep 2022 - 25 Sep 2022 22 Sep 2022 - 26 Sep 2022 28 Sep 2022 - 26 Sep 2022 28 Sep 2022 - 28 Sep 2022 28 Sep 2022 - 28 Sep 2022 27 Sep 2022 - 28 Sep 2022 27 Sep 2022 - 27 Sep 2022 27 Sep 2022 - 27 Sep 2022 27 Sep 2022 - 27 Sep 2022 28 Sep 2022 - 26 Sep 2022 29 Sep 2022 - 26 Sep 2022 20 Sep 2022 - 26 Sep 2022 22 Sep 2022 - 26 Sep 2022	WPRTS WPRTS WPRTS WPRTS WPRTS WPRTS WPRTS WPRTS WPRTS WTK XL XL YINSON YINSON YINSON YINSON YKGI YKGI YKGI YKGI YKGI YKGI YKGI YKGI	EMPLOYEES PROVIDENT FUND BOARD [SSH] KUMPULAN WANG PERSARAAN (DIPERBADANKAN) [SSH] EMPLOYEES PROVIDENT FUND BOARD [SSH] KUMPULAN WANG PERSARAAN (DIPERBADANKAN) [SSH] EMPLOYEES PROVIDENT FUND BOARD [SSH] KUMPULAN WANG PERSARAAN (DIPERBADANKAN) [SSH] EMPLOYEES PROVIDENT FUND BOARD [SSH] EMPLOYEES PROVIDENT FUND BOARD [SSH] MR LIM HONG HIN [DIR/CEO] MR NG MIN LIN [SISH] EMPLOYEES PROVIDENT FUND BOARD [SSH] DATO' SRI VICTOR HII LU THIAN [DIR/CEO] DATUK SERI DR HII WI SING [SSH] DATO' SRI VICTOR HII LU THIAN [SSH] DATUK IR MICHAEL HII EE SING [SSH] MR ALEXANDER HII LU KWONG [SSH] MR ALEXANDER HII LU KWONG [SSH] MR ARTHUR HII LU CHOON [SSH] MR ARTHUR HII LU SHENG [SSH]	612 326 28 37 188 252 382 66 50 490 490 -3,000 -790 384 -500 402 402 402 402 402 402 402 4	292,065 234,702 291,453 234,376 291,425 291,425 291,238 290,855 350 38,811 38,811 483,762 486,762 216,798 487,552 216,414 488,052 103,534 95,322 87,129 68,124 66,026 60,852 60,751 59,912 59,481 55,312	8.565 6.882 8.547 6.873 8.546 6.872 8.541 8.529 0.075 17.82 16.666 16.765 7.469 16.79 7.454 16.807 23.018 21.192 19.371 15.146 14.68 13.529 13.527 13.32 13.225 12.297		
28 Sep 2022 - 28 Sep 2022 27 Sep 2022 - 25 Sep 2022 28 Sep 2022 - 25 Sep 2022 21 Sep 2022 - 25 Sep 2022 22 Sep 2022 - 25 Sep 2022 23 Sep 2022 - 25 Sep 2022 24 Sep 2022 - 25 Sep 2022 25 Sep 2022 - 26 Sep 2022 26 Sep 2022 - 26 Sep 2022 27 Sep 2022 - 27 Sep 2022 28 Sep 2022 - 28 Sep 2022 27 Sep 2022 - 27 Sep 2022 26 Sep 2022 - 27 Sep 2022 27 Sep 2022 - 27 Sep 2022 28 Sep 2022 - 26 Sep 2022 29 Sep 2022 - 26 Sep 2022 20 Sep 2022 - 26 Sep 2022 21 Sep 2022 - 26 Sep 2022 22 Sep 2022 - 26 Sep 2022 23 Sep 2022 - 26 Sep 2022 24 Sep 2022 - 26 Sep 2022 25 Sep 2022 - 26 Sep 2022 27 Sep 2022 - 27 Sep 2022 27 Sep 2022 - 27 Sep 2022	WPRTS WPRTS WPRTS WPRTS WPRTS WPRTS WPRTS WPRTS WTK XL XL YINSON YINSON YINSON YINSON YKGI YKGI YKGI YKGI YKGI YKGI YKGI YKGI	EMPLOYEES PROVIDENT FUND BOARD [SSH] KUMPULAN WANG PERSARAAN (DIPERBADANKAN) [SSH] EMPLOYEES PROVIDENT FUND BOARD [SSH] KUMPULAN WANG PERSARAAN (DIPERBADANKAN) [SSH] EMPLOYEES PROVIDENT FUND BOARD [SSH] KUMPULAN WANG PERSARAAN (DIPERBADANKAN) [SSH] EMPLOYEES PROVIDENT FUND BOARD [SSH] EMPLOYEES PROVIDENT FUND BOARD [SSH] MR LIM HONG HIN [DIR/CEO] MR NG MIN LIN [SSH] EMPLOYEES PROVIDENT FUND BOARD [SSH] DATO' SRI VICTOR HII LU THIAN [DIR/CEO] DATUK SERI DR HII WI SING [SSH] DATO' SRI VICTOR HII LU THIAN [SSH] DATUK IR MICHAEL HII EE SING [SSH] MR ALEXANDER HII LU KWONG [SSH] MR CHRISTOPHER HII LU KWONG [SSH] MR ARTHUR HII LU CHOON [SSH] MR FRANCIS HII LU SHENG [SSH] EMPLOYEES PROVIDENT FUND BOARD [SSH]	612 326 28 37 188 252 382 66 50 490 490 -3,000 -790 384 -500 402 402 402 402 402 402 402 4	292,065 234,702 291,453 234,376 291,425 291,425 291,238 290,855 350 38,811 38,811 483,762 486,762 216,798 487,552 216,414 488,052 103,534 95,322 87,129 68,124 66,026 60,852 60,751 59,912 59,481 55,312 627,561	8.565 6.882 8.547 6.873 8.546 6.872 8.541 8.529 0.075 17.82 16.666 16.765 7.469 16.79 7.454 16.807 23.018 21.192 19.371 15.146 14.68 13.529 13.507 13.32 13.225 12.297 5.724		



AXIATA GROUP BERHAD

Axiata Group Berhad (AXIATA) is pleased to announce that conditions precedent for Third Closing have been fulfilled following which transfer of 200 sites of Transferred Assets was completed on 3 October 2022 for the proposed acquisition of tower assets from Smart Communications, Inc and Digital Mobile Philippines, Inc.



CYPARK RESOURCES BERHAD

Further to the Company's announcement made on 30 June 2022, the Board of Directors of Cypark Resources Berhad (CRB) wishes to inform that the status of the MOU remains unchanged.



DIGI.COM BERHAD

On behalf of the Board of Directors of Digi.Com Berhad (DIGI), CIMB Investment Bank Berhad wishes to

announce that the application for the listing of and quotation for the Consideration Shares to be issued pursuant to the Proposed Merger had been submitted to Bursa Securities.



MALAYSIA BUILDING SOCIETY **BERHAD**

On behalf of the Board, AmInvestment Bank Berhad wishes to announce the exclusivity agreement between Malaysia Building Society Berhad (MBSB)

and Permodalan Nasional Berhad (PNB) had on even date agreed in writing to extend the Exclusivity Period to 5 January 2023.



MI TECHNOVATION **BERHAD**

The Board of Directors of Mi Technovation Berhad (MI) wishes to announce that the Company



will relocate its Corporate Headquarter to Singapore. The relocation is in line with the growth and expansion of the Company internationally, with Singapore offering a more strategic location to manage the Company's various Business Units (BU) globally.

The Penang facility will solely serve as the headquarter for the Semiconductor Equipment Business Unit (SEBU) while the Tainan facility will remain as the headquarter for the Semiconductor Material Business Unit (SMBU). The newly setup Semiconductor Solution Business Unit (SSBU) will have its headquarter in Singapore.

MI believes that moving forward, the relocation of the Company's Corporate Headquarter is in the Company's best interest as it will improve the efficiency of the corporate top management to manage the various BU globally.

The registered office and the principal place of business of the Company remain unchanged.



STEEL HAWK BERHAD

The Board of Directors of Steel Hawk Berhad (SKHAWK) wishes to announce that it has resolved to vary the utilisation of proceeds raised from the Placement in conjunction with the listing of the Company on the LEAP Market of Bursa Malaysia Securities Berhad. The Company

was listed on the LEAP Market of Bursa Securities on 29 October 2021.



TAN CHONG MOTOR **HOLDINGS BERHAD**

Board of Directors of Tan Chong Motor Holdings Berhad (TCMH) is pleased to announce the information in relation to the loans extended by TC Capital Resources Sdn. Bhd., a wholly-owned subsidiary of TCMH, in the ordinary course of

its business as a licensed money lender for the third quarter ended 30 September 2022. Provision of Financial Assistance pursuant to paragraph 8.23(1)(ii) of the Main **Market Listing Requirements** of Bursa Malaysia Securities Berhad.



Upcoming Po											
NAME OF COMPANY	OFFER	PERIOD	ISSUE PRICE	LISTING	DATE OF						
MAME OF COMEAN	OPENING	CLOSING	(Per Ordinary Share)	SOUGHT	LISTING						
COSMOS TECHNOLOGY INTERNATIONAL BERHAD	14 Sept 2022	22 Sept 2022	RM0.35	ACE MARKET	6 Oct 2022						
SUNVIEW GROUP BERHAD	23 Sept 2022	30 Sep 2022	RM0.29	ACE MARKET	17 Oct 2022						
BETAMEK BERHAD	28 Sep 2022	07 Oct 2022	RM0.50	ACE MARKET	26 Oct 2022						

ShareInvestor is a technology based company with a focus on Internet media and we have operations in Malaysia, Singapore and Thailand.

We are the market leader in providing a combination of market data, analysis and news on various platforms to traders and investors.

Our websites include <u>www.shareinvestor.com</u> and <u>www.bursastation.com</u>. More information about our products and services can be found at www.shareinvestorholdings.com

We're looking for Drupal Developers who will be in charge of front-end development and backend/module development. This role requires expertise in PHP, HTML, CSS, JS, and an eye for design aesthetics. The candidates should be familiar and have a passion working with content management systems.

Interested candidates are encouraged to apply with full resume, present and expected salary and a recent photograph. Please send these to hr.my@shareinvestor.com for processing. ShareInvestor regrets that only shortlisted candidates shall be notified.

Drupal Developers (2 vacancies)

Job Responsibilities:

- Active participation in all UI / UX decisions
- Contribute actively to the continuous development and maintenance of development projects
- Enhance Drupal development quality
- Provide solutions to issues and suggestions for improvements.
- Designing and implementing new features to the system
- Ensuring optimal performance

Required Skills:

- At least 3 years of Drupal Theming and Front-End Development experience
- Proficient in PHP, HTML5/XHTML, CSS, Javascript, jQuery, AJAX, XML, Json
- Good Diploma/Degree in Computer Science/Computer Engineering.
- Experience working with Drupal's main modules, such as CTools, Views, Rules, Webform, and so on
- Ability to create custom Drupal modules
- Strong troubleshooting skills to fix bugs

Benefits:

- Career & growth opportunities
- Interesting projects
- Medical Insurance
- Incentives

Ruby on Rails Developer (1 vacancy)

Job Responsibilities:

- Develop quality web-based software modules on schedule with a focus on Ruby and Ruby on Rails applications.
- Explore and utilize the latest web-based technologies.
- Document design specifications, logic concepts and module description.
- Maintain and enhance existing web-based applications.

Required Skills:

- Experience in web-based programming/scripting is essential. Candidate must be able to explain clearly technical aspects of his/her past experiences and projects.
- Passion for programming and desire to learn new languages like Go.
- Good Diploma/Degree in Computer Science/Computer Engineering.
- · Able to work well in a team and be able to follow documentation and coding standards.
- Knowledge in any of the following would be an added advantage
 - Ruby and Ruby on Rails Framework
 - Javascript and jQuery library
 - Go
 - Perl

Application Developer (C++/STL) (1 vacancy)

Job Responsibilities

- Deliver quality software modules on schedule.
- Document design specifications, conceptions, module description.
- Maintain and enhance existing applications.

Required Skills:

- Passion for programming and desire to learn.
- Good Diploma/Degree in Computer Science/Computer Engineering.
- Skills in C++ is essential.
- Experience with Visual Studio, networking stack and Golang would be an advantage.
- Proactive, resourceful and self-motivated with strong analytical skills.
- Good interpersonal, written and communication skills.
- Able to work with little supervision.

Graphic
Designer
(1 vacancy)

Job Responsibilities

- Conceptualise and create visual artwork for inhouse publications, promotional posters, web banners, social media posts, infographics, and other marketing collaterals
- Understand creative directions and objectives
- Experienced in desktop publishing
- Meticulous with housekeeping and good organisational skills to manage design assets

Required Skills

- Diploma / Degree in Advertising/Visual Communications, Graphic Design or equivalent
- Minimum 2 years of Designer experience
- Highly proficient with Adobe CC apps (Adobe InDesign, Illustrator, Photoshop, etc) and Microsoft Office software
- Proven experience in graphic design with a strong portfolio
- Video production and web design experience will be an advantage



Job Responsibilities

- Assist MarCom Manager in all marketing undertakings
- Coordinating with all relevant parties to ensure timely delivery of projects
- Manage social media assets and digital marketing campaigns
- Execution of online & on-ground events

Required Skills

- Graduate with Degree/Diploma in any Marketing disciplines.
- Minimum 1 year experience
- Excellent command of English and BM, both written and spoken.
- Familiar with digital platforms. (Google, Facebook, YouTube, LinkedIn, Instagram, WhatsApp and Telegram).

Interested candidates are encouraged to apply with full resume, present and expected salary and a recent photograph. Please send these to hr.my@shareinvestor.com for processing. ShareInvestor regrets that only shortlisted candidates shall be notified.