# Lintest

A free weekly e-Publication by SHAREINVESTOR.com





Increased interest in 02 **IPOs** 

> Consumer sentiments index rises to 10-quarter high in Q1 2021 - MIER

**BEHIND THE ACTION** 

FROM THE OBSERVER

08 **SHARIAH HOT STOCKS** 

SHARIAH MOMENTUM UP 15 LONG COMPANIES **STOCKS** 

**HOT STOCKS** 

<u>UP TRENDING STOCKS</u>

**GROWTH STOCKS** 

14 DIVIDEND STOCKS

16 INSIDER ACTIVITY

20 investor relations

21 REGIONAL MARKETS





Invest with Knowledge

#### **Corporate**

Managing Director (Malaysia) | Edward Stanislaus & Publisher edward@shareinvestor.com

#### **Sales & Marketing**

Director

| Elizabeth Tan

elizabeth.tan@shareinvestor.com

**Online IR** 

Manager

| Letticia Wong

letticia.wong@shareinvestor.com

**Advertising & Sponsorship Sales** 

Manager

| Sharon Lee sharon.lee@shareinvestor.com

#### Market Data Analytics: (marketdata.my@shareinvestor.com)

**Account Manager** 

| Heidee Ahmad heidee.ahmad@shareinvestor.com

Assistant Manager

| Foo Yong Jui yongjui.foo@shareinvestor.com

Coordinator

| Watie Nordin

#### **Market Data Analytics & Editorial**

Data Analyst Market Data & | Evelyn Yong

Media Coordinator

| Silas Emmanuel Joseph silas.ioseph@shareinvestor.com

#### **Marketing Communications**

Marcomm Manager

| Danny Ng

#### **Creative & Design**

Manager Asst. Manager Web Developer

| Andric See | Ivy Yap | Nurul Atiqah | Aiman Jasmin

| Izwan Rusli | Hamed Bohloul

#### **IT Apps**

Project Manager Sr. Software Engineer Software Engineer

| Amir Yusoff | Mohd. Qasem | Lian Kok Keong

#### Finance, Admin & HR

Manager

| Shireen Goh **Accounts Executive** | Jessie Ho

#### **Shareinvestor Holdings**

Chairman | Patrick Daniel **Group CEO** | Christopher Lee **Group COO** | Lim Dau Hee **Group CFO** | Teo Siew May



FOR A DAY; TEACH A MAN TO FISH AND YOU FEED HIM FOR A LIFETIME

**SI Portal.com Sdn Bhd** (200001023956) (526564-M) Unit No. DF2-07-03A. Level 7,

Persoft Tower, 6B Persiaran Tropicana, 47410 Petaling Jaya, Selangor Darul Ehsan.

Hotline : 603 7803 1791 Mobile : 011 6343 8939 : 603 7803 1792

Website: www.ShareInvestor.com.my www.ShareInvestorHoldings.com

www.Facebook.com/ShareInvestorMalaysia

# **ADVERTISEMENT ENQUIRY**

# **Increased** interest in IPOs

ccording to Maybank Investment Bank CEO Fad'l Mohamed, Malaysia's capital market activity is on track to improve in 2021, with fundraising across some sectors showing a return to pre-pandemic levels. The investment bank had observed increased interest from first-time issuers or initial public offerings (IPOs) across three categories in the equity market. They were companies that had benefited from the pandemic, such as gloves and healthcare-related firm, those that had weathered the pandemic well and shown resilience, such as finance and fintech-related firms and companies that were initially impacted by the pandemic but had recovered at a strongerthan-expected pace, such as logistics and selected real estate players. The trend from 2020 in terms of primary and secondary placements as well as block trades would continue, as issuers look to fund their recovery momentum and inorganic growth opportunities (in the case of primary placements) and large shareholders look to recycle capital via secondary placements or block trades. In the debt market, activity was expected to match those prior to the pandemic, although corporate fundraising was focused on refinancing and infrastructure, rather than new capacity-building. Malaysia's bond and sukuk markets have been widely tapped for infrastructure projects in recent years and the trend would likely continue into 2021. With the global movement towards clean energy and net zero emissions, there is increased demand and interest in green infrastructure. Maybank is the market leader in capital market large-scale solar photovoltaic projects, having arranged 54% of all solar sukuk issuances from 2017 to 2019. It also provided about RM2.7bil of financing to green energy projects. The recent awards for the fourth large-scale solar programme or LSS4 paved the way for more green financing and investment opportunities. Also active in the debt market are fundraisings by the financial industry sector, including capital-raising by banking groups amid the challenging credit environment. A fair share of maturities this year are expected to be refinanced as corporates are taking advantage of the relatively low interest rate environment to continue extending their liabilities, although the appeal has somewhat diminished over the past three months compared with 2020 where yields were at an all-time low. On mergers and acquisitions (M&As), heightened activity could be expected due to returning confidence to the market. Greater activity is seen in companies whose valuations have been impacted by challenges in 2020 but whose underlying business remains sound, especially in the retail sector. These are opportunities for shareholders to consolidate and reorganise their businesses. M&A is also likely to be driven by ongoing trends of private equity investors looking to monetise their investments and multinational corporations reviewing their scale of operations. The ongoing pandemic of the past 12 months has demonstrated the resilience of Malaysia's capital markets, which will continue to remain broad and deep to support capital raising activity. The successful completion of the RM1.5bil IPO by MR DIY Group (M) Bhd, which continued to see strong aftermarket performance with active participation from foreign institutional investors, and the strong bonds and sukuk volume of RM104bil seen in 2020 provided evidence of ample liquidity in the market. The low interest rate environment continued to support domestic liquidity, as did privatisation deals which put cash back in the hands of the minority investors. While bond yields have trended up sharply in the past three months, they were still lower than the average yield in the last 10 years. Funds are still available and growing as demand for sustainable returns remains strong. This corroborates with the just-released Securities Commission annual report, which highlighted that total funds invested in Malaysia by licensed fund management companies grew from RM620.1bil as at end 2019 to RM649.5bil at end 2020, despite the impact of the pandemic. Barring any unforeseen events such as another wave of infections, vaccine hiccups or political uncertainty, capital market

activity is expected to return to healthy levels as

**Consumer sentiments** index rises to 10-quarter high in Q1 2021 - MIER

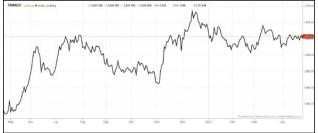
all sectors of the economy forge ahead to rebuild and recover.

#### MIER: Consumer sentiments index rises to 10-quarter high in Q1 2021

According to the Malaysian Institute of Economic Research (MIER) in its Q1 2021 Consumer Sentiments Survey Report, Malaysia's Consumer Sentiments Index (CSI) has increased by almost 14 points quarter-on-quarter (q-o-q) to reach a ten-quarter high of 98.9 points in the first quarter of 2021 (Q1 2021). However, the quarterly CSI is still below the 100-point threshold level of optimism, suggesting that while consumers are showing signs of settling down, they continue to remain conservative. The National Covid-19 Immunisation Programme which kicked off in Q1 2021, and recovery in both the domestic and global economies have likely alleviated consumer sentiments lately. On the improved CSI, consumers' financial and employment expectations for six months from now had also improved quarter-onquarter (q-o-q) and year-on-year. As consumer spending patterns are in line with the expectational component of the overall CSI, the increase in the reading bodes a favourable shift in spending patterns as consumers are somewhat positive about the economy and their financial outlook in the coming months. The report also showed that current finances had improved in Q1 2021, with 15 per cent of 1,002 households surveyed making this claim compared to 11 per cent in the last quarter. Better incomes also expected for Q2 2021, with 26 per cent of respondents looking forward to higher incomes soon. Hiring is also picking up in Q1 2021, with the current employment situation looking the most encouraging since Q4 2019. The proportion of respondents claiming that more jobs were available in Q1 2021 rose to 14 per cent - a five-quarter high; while those who opined that jobs were hard to come by during the quarter have dipped to a fivequarter low of 56 per cent. The report also showed that a higher number of respondents were jittery over higher prices, with 74 per cent expressing their concerns over the matter compared to 65 per cent in Q4 2020 and 57 per cent in Q1 2020. Consumers are planning to shop again in Q1 2021 following expectations of a pick-up in incomes and jobs soon. For the third consecutive quarter, home plans have continued to top the lists, with 14 per cent of respondents divulging plans to go house hunting soon, up from 13 per cent last quarter and nine per cent a year ago. The upcoming Hari Raya Aidilfitri celebrations in May and attractive interest rates offered by banks had likely contributed to consumers' shopping plans as well. With the outlook for home-related spending looking better this time, businesses may be able to trim their topheavy inventories as soon as they can in the short term. So long as households keep beating a slow tempo, they could help keep the economy treading slowly ahead, at least in the first half of 2021.

#### **Eye On The Markets**

This week, on Thursday (22Apr), the Ringgit was 4.1125 against the USD from 4.1243 on Monday (19Apr). Meanwhile, the Ringgit was 3.0959 to the Sing Dollar on Thursday (22Apr). On Monday (19Apr), the FBM KLCI opened at 1608.11. As at Friday (23Apr) 10:00am, the FBM KLCI is sideways for the week at 1607.37. Over in US, the overnight Dow Jones Industrial Average closed down 321.41 points (+0.94%) to 33,815.90 whilst the NASDAQ shed 131.81points (-0.94%) to 13,818.41.



KLCI 1 Year Chart

Special feature from IN VESTOR-ONE

# Singapore Companies with Dividend CAGR above 20% for the past 3 years

The Dividend Compound Annual Growth Rate (CAGR) measures the rate of growth in each company's dividends per share. It indicates the growth in dividend payout across a specific period. The growth in dividend payout is an important aspect because it highlights the company's ability to not only pay out a consistent level of dividend, but also a growing amount across a period. A dividend CAGR of 20% and above and dividend payout ratio below 1x demonstrates the capability of the company to grow its profits and cash balance steadily.



All data are accurate as of 15 April 2021.



For the past 3 financial years, Union Gas' Dividend CAGR stands at 44.70%. The growth in dividend was supported by the strong financial performance across the years and a slightly higher dividend payout ratio in FY2019 and FY2020.

Union Gas's share price is last traded at S\$0.815, with a market capitalization of S\$186.57 million.

Click here to find out more about the company profile and key statistics.



# SHENGSIONG (SGX: 0V8)

For the past 3 financial years, Sheng Siong's Dividend CAGR stands at 25.35%. As a beneficiary from COVID-19 pandemic, Sheng Siong's financial performance got an uplift in FY2020 and therefore we seen a corresponding 83% jump in its total dividend per share in the financial year.

Sheng Siong's share price is last traded at S\$1.55, with a market capitalization of S\$2.33 billion.

Click here to find out more about the company profile and key statistics.



3 RIVERSTONE HOLDINGS LIMITED

(SGX: AP4)

For the past 3 financial years, Riverstone's Dividend CAGR came in at an impressive 42.07%. This is largely due to the pandemic-led boom that resulted in a surge in sales revenue and net profits. Hence, there was a jump in gross dividends and the declaration of a special dividend in the last FY2020.

Riverstone's share price is last traded at S\$1.34, with a market capitalization of S\$1.98 billion.

Click here to find out more about the company profile and key statistics.



More investing ideas on SGX listed companies are available at Investor-One, click here to read.

Supported by Singapore Exchange and managed by ShareInvestor, Investor-One is a portal that provides content with a holistic approach to assess companies through a wide array of viewpoint.

Check out the preferred brokers to trade SGX listed companies



Presented by











Pankaj C Kumar

### Resurging Covid-19 Cases Dampens Sentiment

#### Markets

Despite nearly 950mil doses of vaccine rolledout globally across 170 nations so far, the unabated rise in number of cases this month as well as the mutating nature and multiple variants of the virus came back to haunt markets this week. With the current run rate of more than 748,000 cases per day this month, the number of daily cases on average is at record level and this worries markets as the recovery and growth theme, which has been factored into expectations, may be challenged.

#### Economy

Economic data released the past week remained strong. China's 1Q 2021 GDP growth of 18.3% y-o-y was a reflection of the postpandemic euphoria that global economies will be showing and this trend will be consistent either in the 1Q or the 2Q GDP quarters for most economies. For China, which took the brunt of the Covid-19 impact in the 1Q of 2020 itself, the significant bounce experience in 1Q this year is not totally unexpected. The strength of the Chinese economy is also helping the rest of the world with Japan and Singapore posting 16.1% and 17.6% rise in exports respectively. As expected, Indonesia left interest rate unchanged but surprisingly

lowered the nation's GDP forecast by 0.2% to between 4.1% and 5.1%. US economic data continued to surprise on the upside and the latest was the March retail posting a massive 9.8% y-o-y increase. March record retail sales figures are now more than 17% higher than the pre-pandemic level as consumers spend on fiscal stimulus cheques received.

Headliner for this week for Malaysia was the issuance of US Dollar-based Sustainability Sukuk via the issuance of US\$800mil 10-year and US\$500mil 30-year Trust Certificates. Both were competitively priced at 2.07% and 3.075%, which was 50bps and 80bps above the underlying US treasury rates respectively. Meanwhile, Malaysia's international reserves as at 15th April rose a near 3-year high at US\$109.3bil compared to US\$108.6bil a fortnight ago. Malaysia was also on the foreign direct investment radar as Microsoft unveiled plan to invest US\$1bil over the next 5 years to establish its first datacentre region in the country.

#### Corporate

Malayan Cement announced plans to raise fresh funds via private placement with the issuance of up to 85mil new shares worth some RM227mil in gross proceeds. Malaysia Airport meanwhile will invest some RM1.3bil to on a regeneration

development project in Subang Airport and transform the airport into an aviation hub. More land deals were announced this week and among them were Boustead's plan to sell a 6.59 acre site located at Jalan Cochrane, Kuala Lumpur, to Sunway for RM233.4mil or approximately RM813psf. As the 1Q earnings season kicked-off, Kossan Rubber was the first major company to announce their quarterly results. Coming in well above expectations, Kossan is the latest glove company to report quarterly earnings in excess of RM1bil.

#### **Equity**

In terms of equity markets performance, markets generally closed on a mixed note again this week with gains ranging from 0.1% and 1.9% while markets that closed lower were between similar range as well. On Bursa, thanks largely to resurging Covid-19 cases, the rally among glove stocks allowed the KLCI to close little changed on week to week basis. In terms of trading participation, local institutions net buying interest was again strongest for the period between 15th April and 21st April with net buying interest of RM197mil while local retail net buying interest stood at RM148.2mil. This leaves foreigners as net sellers valued at RM345.2mil.

Pankaj is a former CIO and Head of Research, presently focused on economic, market and corporate analyses. The views expressed here are entirely the writer's own.

#### Leaderboard

#### <u>www.shareinvestor.com</u> - market data at your fingertips



mouse over Ranking > select Top Active > all Shariah stocks are denoted with an [5] > mouse over Column Layout > select Edit Customs > select Name > select Volume > select Last Done

Price > Mouse Over Column Layout > select Custom

- mouse over Ranking > select Top Turnover > all Shariah stocks are denoted with an [S] > mouse over Column Layout > select Edit Customs > select Name > select Last Done Price > select Value > Mouse Over Column Layout > select Custom
   mouse over Ranking > select Top Gainers (Over 5 Trading Days) >
- mouse over Column Layout > select Edit Customs > select Name
- > select Last Done Price > select 5 Days Change > select 5 Days % Change > Mouse Over Column Layout > select Custom

  4. mouse over Ranking > select Top Losers (Over 5 Trading Days)

  5. mouse over Ranking > select Top % Gainers (Over 5 Trading Days)

  6. mouse over Ranking > select Top % Losers (Over 5 Trading Days)

#### **Shariah Top Actives**

Name	Price (RM)	Volume
UCREST [S]	0.415	4,676,438
KEYASIC [S]	0.195	4,635,032
GOCEAN [S]	0.045	2,143,795
RUBEREX [S]	1.420	1,823,125
TECHNAX [S]	0.145	1,743,230
LKL [S]	0.330	1,650,942
DNEX [S]	0.735	1,517,547
KTG [S]	0.245	1,374,392
JCY [S]	0.460	1,371,592
DATAPRP [S]	1.870	1,161,802

#### **Shariah Top Turnover**

Price (RM) Value (RM) DATAPRP [S] 1.870 273,158,999 SUPERMX [S] 5.770 267,805,764 **RUBEREX** [S] 1.420 263,762,807 TOPGLOV [S] 5.620 235,382,216 UCREST [S] 0.415 208,883,334 HARTA [S] 206,130,556 10.540 KOSSAN [S] 170.974.732 4.350 CAREPLS [S] 164,211,838 2.200 122,328,288 HLT [S] 1.120 DNEX [S] 115,520,958

#### **Top Gainers**

Name	Price (RM)	Change (RM)
TOCEAN	2.570	+1.390
DATAPRP	1.870	+0.680
SUPERMX	5.770	+0.670
KOSSAN	4.350	+0.550
HARTA	10.540	+0.540
BAT	14.260	+0.480
ADVENTA	1.390	+0.425
CIHLDG	2.610	+0.360
TIMECOM	13.960	+0.360
MPI	39.640	+0.340

Top % Gainers

(over 5 Trading days as at Ye	esterday)	
Name	Price (RM)	Change (%)
TOCEAN	2.570	+117.80
SANICHI	0.150	+82.93
DATAPRP	1.870	+57.14
SASBADI	0.230	+53.33
SEDANIA	0.225	+45.16
ADVENTA	1.390	+44.04
UCREST	0.415	+40.68
KEYASIC	0.195	+39.29
DAYA	0.020	+33.33
SNC	0.530	+32.50

**Top Losers** 

(over 5 Trading days as at Yo	esterday)	
Name	Price (RM)	Change (RM)
CARLSBG	22.800	-0.760
F&N	30.100	-0.700
NESTLE	135.700	-0.700
KLK	21.800	-0.600
AIRPORT	6.000	-0.430
PETDAG	19.760	-0.420
DLADY	35.300	-0.320
HAPSENG	8.090	-0.280
DPHARMA	2.610	-0.270
UNISEM	7.850	-0.250

**Top % Losers** 

Trading days as at Yesterday

Name	Price (RM)	Change (%)
FOCUS	0.115	-52.08
МСОМ	0.150	-46.43
MTOUCHE	0.165	-34.00
CRG	0.135	-25.00
EDUSPEC	0.015	-25.00
LFECORP	0.130	-21.21
COMPUGT	0.020	-20.00
TIGER	0.060	-20.00
TALAMT	0.025	-16.67
VSOLAR	0.025	-16.67

**Disclaimer:** The information on this page is provided as a service to readers. It does not constitute financial advice and/or any investment recommendations. Past performance is not indicative of future results. We assume no liability for damages resulting from or arising out of the use of such information. It would be best if you did your own research to make your personal investment decisions wisely or consult a licenced investment advisor

www.sunview.com.my

# GO SOLAR SAVE ELECTRICITY

#### SUNVIEW | DESIGNER OF A SOLAR POWERED FUTURE

We are a leading solar company in Malaysia with operation in ASEAN regions. We are proud to received the Asian GreenTech Fund (AGTF) from a private equity company, which focus development in sustainable energy industry through its financing frameworks to promote green technology in the country. Our services include consultancy, overseeing customers from engineering, procurement, construction, commissioning to financing. We are a TURNKEY system provider and our team has more than 200MW of experience in solar project.



#### **RESIDENTIAL PACKAGE**

The residential Solar PV System that installed on your rooftop provides a double cooling effect for your house. Let's switch to Solar Power System, convert sun rays to electricity and reduce your electricity bills up to 80%!



#### **COMMERCIAL & INDUSTRIAL PACKAGE**

Zero Capex Scheme help to achieve low operational cost and regain your initial investment when you switch to clean energy.





Reduce Bill











Solutions



Low Maintenance













Scan the QR code to get FREE Consultation





Devanesan Evanson Chief Executive Officer, Minority Shareholders Watch Group

## The return of the glove and PPE craze

IT all started during the height of the COVID-19 pandemic in 2020 with many non-healthcare public-listed companies joining the personal protection equipment (PPE) bandwagon as a mean to drum up their share price. Amid much fanfare – which somehow bear semblance to the dotcom era – these minnow companies rolled out impressive business plans and unfortunately not all materialized. This nevertheless caught many newbies and unsuspecting investors offguard; their joy was short-lived with the stock prices of many PPE aspirant stocks eventually regressed to pre-announcement level.

#### The emergence of PPE 2.0 players

While many of the first batch debutants have vanished into oblivion as the fly by night nature of their venture got better of them, the secondgeneration PPE (PPE 2.0) players – seem to be doing things by the book compared to their predecessors. This is judging from their clarity in the engineering, explanation and execution

of their business strategies. In fact, it will not be an overstatement to say that some of their business plans sounded both convincing and viable. In all fairness, the recent PPE proposals - as per their Bursa Malaysia filings and media statements – are very systematically drafted with details of how the PPE venture will be executed alongside their partners. In fact, they also showed conformity to regulatory requirements. Below are some recent new PPE ventures whose business details were made public via Bursa Malaysia filings /media statements:

Date of	Company	Business plan	Rationale	Value	Existing
announcement	Company		11411011410	74240	business
12 April 2021	Luster Industries Bhd*	Glovconcept Sdn Bhd - a 60%-owned subsidiary of Luster's 56%-owned subsidiary, Glovmaster Sdn Bhd, has entered into an agreement with American Nitrile LLC to provide EPCC services and technology solutions to construct glove production lines for the latter.  The first phase of work included the construction of 12 high speed nitrile glove production lines, with another 72 additional lines within the first 24 months of the Agreement.	This is in line with US administration's direction to reduce the dependency and reliance on imports of PPE which is seen as an essential tool to combat the spread of the COVID-19 pandemic	Based on the average cost of USD3.62 million to construct a glove production line, the construction of up to 84 production lines will generate approximately US\$304 million (or equivalent to RM1.25 billion) worth of work.	Manufacturing; property development and construction; gaming and leisure
8 April 2021	Iconic Worldwide Bhd**	Iconic Medicare Sdn Bhd, a wholly-owned subsidiary of Iconic Worldwide has entered into a MOU with Hong Kong-based Limmas Corporation Ltd for the sale and purchase of 1.2 billion Iconic Powder Free Nitrile Examination Gloves over a 12-month period. However, the company's manufacturing facility for gloves and face masks has only reached 70% completion – which is way ahead of schedule (although the group claimed that it has already started installation of its glove production machinery).	Offer new business opportunities that will expand its revenue base and enhance shareholders' value and reduce the reliance on existing business ventures	N/A	Tourism, property development and manufacturing of PPE
9 April 2021	Parlo Bhd	Entered into a MoU with a four-month validity period with PPE supplier SimplyK Sdn Bhd to explore a joint venture or acquisition of SimplyK on the back of potential rising demand for PPE in view of the ongoing COVID-19 pandemic.	N/A	N/A	Travel management and services group

<sup>\*</sup>Luster announced a diversification of the existing principal activities to include manufacturing, sales & distribution of gloves on 19 October 2020

Interestingly, with investors now wary of the PPE hype, there is lesser excitement in the air when a PLC announces its PPE venture. As such, the share price of Luster Industries, Iconic Worldwide and Parlo did not 'shoot up' upon when the three companies publicly announced their ventures.

#### Abidance of disclosure guidance

On 12 June 2020, Bursa Malaysia cautioned all listed companies to avoid using "exaggerated", "flamboyant" or "overstated" words in their disclosures on COVID-19-related investments to prevent unwarranted price movements. The disclosure guidance was issued in response to the increased COVID-19-related disclosures where PLCs were taking advantage of the business opportunities arising from the pandemic. These were observed by way of various memorandum of understanding, letter of intent and distributorship agreement by the companies seeking to manufacture PPE devices in the form of face masks, hand sanitisers, gloves, distribution of Covid-19 rapid diagnostic test kits, development/ distribution of health supplements, ventilators,

to name a few ventures. Stressing on the need to provide fair and accurate disclosure, Bursa Malaysia said that any disclosure on COVID-19 related investments should contain several material information to aid investors in making an informed investment decision. These include total capital and investment outlay, plans to bring the venture on-stream, impact on its profitability, relevant regulatory approval required, business risks or exposure and prospects of such investments. "Further, listed issuers should proactively monitor and provide regular updates on the COVID-19 related investments, in the event of any material development or on a periodic basis as required under the Main Market and Ace Market Listing Requirements," added the market regulator. In this regard, it seems that the majority of the PPE 2.0 players have taken heed of Bursa Malaysia's disclosure guidance - the ultimate aim of which is to ensure that the players deliver their part of the bargain to investors.

#### Once bitten, twice shy

However, investors and minority shareholders

alike are still advised to exercise diligence, for all that glitters may not be gold. They must not trust what they read/see on the surface; they must be able to read between the lines and make informed decisions. Some areas to consider include the company's financial strength, its performance track record and the reputation of the board and major shareholders. Likewise, they must refrain from blindly following the advice of the so-called investment gurus who are out to tempt them with the potential-yet-unviable ventures of the PPE 2.0 players. There is a good chance that these gurus could be wrong or worse still, working in cahoots with other market manipulators. It is best for investors to conduct their own research on the company that they wish to invest in. Whenever there is doubt on the validity of a claim, investors should take further initiative to verify the claims and apply a huge dose of common sense. Often enough when our instinct tells us that something is too good to be true, it is likely to be so.

It is uncanny how often our initial gut-feel is right.

<sup>\*\*</sup>Iconic Worldwide had on 10 June 2020 announced its proposal to venture into the manufacturing of face masks

# BURSASTATION



**BursaStation Professional** is a state-of-the-art Stock Market Tracker / Share Market Tracker cum Charting Software (Charting Tool) that places in your hands the power to make better investment decisions.

BursaStation is designed with you, the user, in mind, as a user-friendly yet full of powerful features that will appeal to investors/traders who need instant access to fundamental, technical, and trading data, via the Internet, anywhere, anytime.



**CLICK HERE for 14-Days FREE TRIAL** 



# **Other Key Features**





**Intraday Charts** 



Portfolio Management

**Patterns Recognition** 



**World Indices** 







Financial: Results



Stock Alerts



**Dynamic Data** Exchange

# **SHARIAH HOT STOCKS**

#### Price & Volume Distribution Charts (As at Yesterday)

**Technical Analysis** 

**Definition** 

Shariah compliant stocks with Technical Analysis showing the closing price Yesterday is higher than previous closing price and 5-days Moving Average Price with Volume Spike



Volume Distribution Chart is a statistical interpretation of the current sentiment on each stock in graphical format. The highest bar categorized as >150k is likely to be traded by institutions or super dealers, while the lowest bar categorized as <15k usually represents retail investors. "Buy Up" refers to more buyers snatching up the lots queued at selling price. "Sell Down" refers to sellers selling their shares to the buying queue





ShareInvestor WebPro > Screener > Market Screener (FA & TA) > select BURSA

- ndamental Analysis Conditions tab >select (i) Revenue Technical Analysis Conditions tab select (ii) Moving Average Below Close (iii) select ADX Trend (iv) select Bullish ADX +DI/-DI (v) select Volume Spike (vi)
- select RSI Overbought
  Prices & Other Conditions tab > select (vii) Is Shariah Compliant
- B.Conditions (Criteria Filters)
- B.Conditions (Criteria Filters)

  Revenue select (more than) type (1) for the past select (1) financial year(s)

  Moving Average Below Close select (MA) type (5) below close price for type (1) days

  ADX Trend ADX type (5) type (1) above type (20) for type (1) days

  Bullish ADX +DI/-DI ADX type (5) type (1): +DI above -DI

  Volume Spike Volume type (1) times greater than type (5) days average

  RSI Overbought RSI type (1) above (99) for (1) days

- Is Shariah Compliant select Yes

- > click Save Template > Create New Template type (Shariah Hot
- Stocks) > click Create
   click Save Template as > select Shariah Hot Stocks > click Save
   click Screen Now (may take a few minutes)
   Sort By: Select (Vol) Select (Desc)
   Moure agent take names (Bortes > click Interesting Chartes or

> Mouse over stock name > Charts > click Interactive Charts or Volume Distribution



**TECHNA-X BERHAD** (2739)







**JCY INTERNATIONAL BERHAD** (5161)

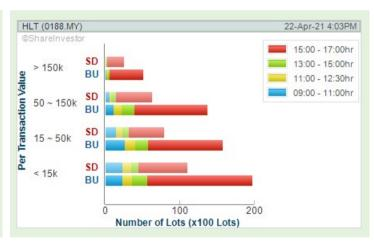






HLT **GLOBAL BERHAD** (0188)







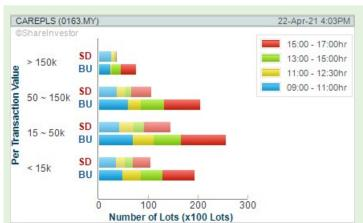






**CAREPLUS GROUP BERHAD** (0163)





Extraordinary moments happen on ordinary days. Let's set the stage for the extraordinary to happen every day.



# **XTRA**

XTRA FURNITURE SDN BHD
The Gardens Mall, Mid Valley City
Lot S-201A & (2nd flr centre escalator)
Lingkaran Syed Putra, 59200 Kuala Lumpur
Facebook @XTRAfurniture
Instagram @xtrafurnituremsia
www.malaysia.bulthaup.com



#### **SHARIAH MOMENTUM UP STOCKS**

#### Price & Volume Distribution Charts (As at Yesterday)

**Technical Analysis** 

Definition

Shariah compliant stocks with Technical Analysis showing Bullish Momentum and Price Uptrend. The share price closed at the highest price yesterday. Both the highest and lowest price were higher than the previous day's highest and lowest price.

**Chart Guide** 

Volume Distribution Chart is a statistical interpretation of the current sentiment on each stock in graphical format. The highest bar categorized as >150k is likely to be traded by institutions or super dealers, while the lowest bar categorized as <15k usually represents retail investors. "Buy Up" refers to more buyers snatching up the lots queued at selling price. "Sell Down" refers to sellers selling their shares to the buying queue.



ShareInvestor WebPro > Screener > Market Screener (FA & TA) > select BURSA >

- Numbers (ii) Select (ii) Sevenue

  Technical Analysis Conditions tab: select (ii) Stochastic Overbrought (iii) select
  Bullish ADX +DI/-DI (iv) select Average Volume (v) select RSI Overbought
  Prices & Other Conditions tab: select (vi) Last Done Price (vii) select Is Shariah

- Revenue select (more than) type (1) for the past select (1) financial year(s) Stochastic Overbrought FatSO type (1), type (1) above type (99) for type (1) days Bullish ADX+DI/-DI ADX Type (1), type (1): +DI above -DI Average Volume type (1) days average volume greater than type (1000) lots RSI Overbought RSI type (1) above (99) for (1) days Last Done Price select (more than) type (0.3)

- > click Save Template > Create New Template type (Shariah Momentum Up Stocks) > click Create
- > click Save Template as > select Shariah Momentum Up Stocks > click Save > click Screen Now (may take a few minutes)
- Sort By: Select (Vol) Select (Desc)
  Mouse over stock name > Charts > click Interactive Charts tab or

Volume Distribution



**PUNCAK NIAGA HOLDINGS BERHAD** (6807)

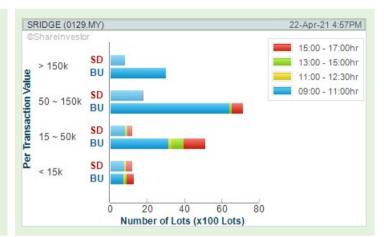


PUNCAK (6807.MY) 22-Apr-21 4:03PM 15:00 - 17:00hr SD 13:00 - 15:00hr > 150k BU 11:00 - 12:30hr 09:00 - 11:00hr SD Transaction 50 ~ 150k BU SD 15 ~ 50k BU SD < 15k BU 1000 1500 **Number of Lots** 



**SILVER RIDGE HOLDINGS BERHAD** (0129)

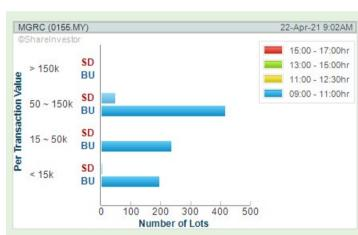






**MSIAN GENOMICS RES CENTRE BERHAD** (0155)

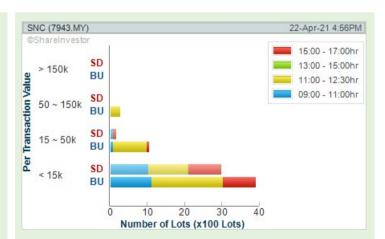






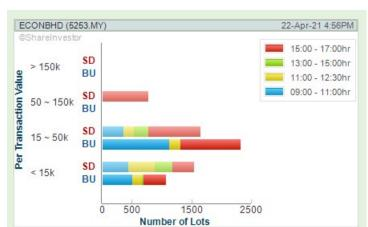
**SAND NISKO BERHAD** (7943)





**ECONPILE HOLDINGS BERHAD** (5253)







#### **HOT STOCKS**

#### **Price & Volume Distribution Charts** (Over 5 trading days As at Yesterday)

**Technical Analysis** 

**Definition** 

Non-Shariah compliant stocks with Technical Analysis showing the closing price Yesterday is higher than previous closing price and 5-days Moving Average Price with Volume Spike

**Chart Guide** 

Volume Distribution Chart is a statistical interpretation of the current sentiment on each stock in graphical format. The highest bar categorized as >150k is likely to be traded by institutions or super dealers, while the lowest bar categorized as <15k usually represents retail investors. "Buy Up" refers to more buyers snatching up the lots queued at selling price. "Sell Down" refers to sellers selling their shares to the buying queue.



ShareInvestor WebPro > Screener > Market Screener (FA & TA) > select

- Technical Analysis Conditions tab select (ii) Moving Average Below Close (iii) select Volume Spike (iv) select RSI Overbought Price & Other Conditions tab > select (v) Is Shariah Compliant
- - **B.Conditions**
  - B.Conditions

    Revenue select (more than) type (1) for the past select (1) financial year(s)

    Moving Average Below Close select (MA) type (5) below close price for type (1) days

    Volume Spike Volume type (1) times greater than type (5) days average

    RSI Overbought - RSI type (1) above (99) for (1) days

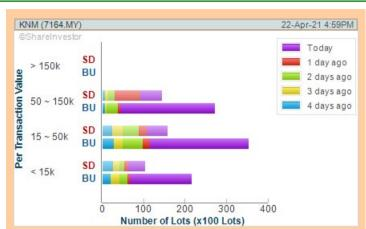
    Is Shariah Compliant select No

- > click Save Template > Create New Template type (Non-Shariah Hot Stocks) > click Create
  > click Save Template as > select Non-Shariah Hot Stocks > click Save
  > click Screen Now (may take a few minutes)
  > Sort By: Select (Vol) Select (Desc)
  > Mouse over stock name > Charts > click Interactive Charts tab or Volume



**KNM GROUP BERHAD** (7164)







**GREEN PACKET BERHAD** (0082)

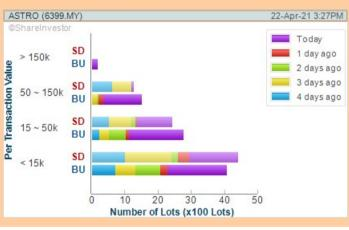






**ASTRO MALAYSIA HOLDINGS BERHAD** (6399)







**EDEN BERHAD** (7471)

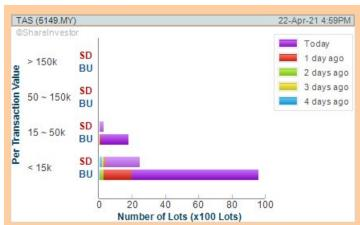






**TAS** 





#### **UP TRENDING STOCKS**

#### Price & Volume Distribution Charts (Over 5 trading days As at Yesterday)

**Technical Analysis** 

**Definition** 

Stocks with Technical Analysis showing Bullish Momentum and Price Uptrend.

**Chart Guide** 

Volume Distribution Chart is a statistical interpretation of the current sentiment on each stock in graphical format. The highest bar categorized as >150k is likely to be traded by institutions or super dealers, while the lowest bar categorized as <15k usually represents retail investors. "Buy Up" refers to more buyers snatching up the lots queued at selling price. "Sell Down" refers to sellers selling their shares to the buying queue.



- damental Analysis Conditions tab >select (i) Revenue Technical Analysis Conditions tab (ii) select Moving Average Below Close (iii) select Average Volume (iv) select Bullish ADX +DI/-DI (v) select ADX Trend Prices & Other Conditions tab: select (vi) Last Done Price

- Technical Analysis Conditions tab (vii) select Moving Average Below Close

- B. Conditions
  Revenue select (more than) type (1) for the past select (1) financial year(s)
  Moving Average Below Close select (MA) type (20) below close price for type (1) days
  Average Volume type (5) days average volume type (1000) lots
  Last Done Price select (more than) type (0.3)
  Moving Average Below Close select (MA) type (40) below close price for type (1) days
  Bullish ADX ADX type (20) type (1): +DI above -DI
  ADX Trend ADX type (20), type (1) above type (20) for type (1) days

- Sort By: Select (Vol) Select (Desc)
  Mouse over stock name > Charts > click Interactive Charts tab
  or Volume Distribution

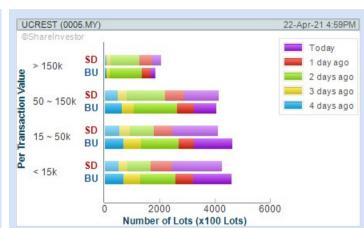
click Screen Now (may take a few minutes)

> click Save Template > Create New Template type (Non-Shariah Up-Trending Stocks) > click Create Click Save Template As > select Non-Shariah Up Trending Stocks > click Save



**UCREST BERHAD** (0005)

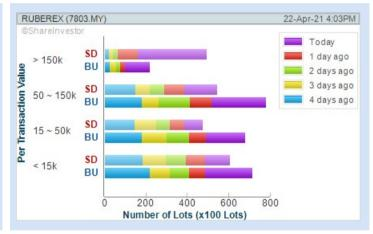






RUBBEREX **CORPORATION (M) BERHAD** (7803)

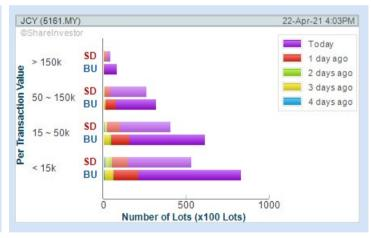






**JCY INTERNATIONAL BERHAD** (5161)

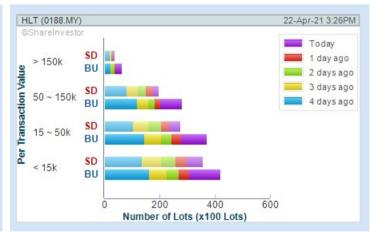






HLT **GLOBAL BERHAD** (0188)

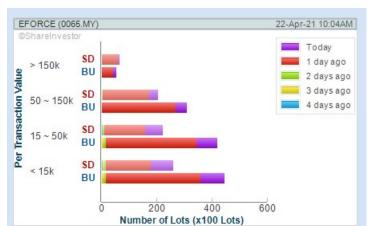






**EXCEL FORCE MSC BERHAD** (0065)





#### **GROWTH STOCKS**

#### Price & Total Shareholder Return (As at Yesterday)

**Fundamental Analysis** 

**Definition** 

A growth company is any company whose business generates significant positive cash flows or earnings which increase at significantly faster rates than the overall economy. A growth company tends to have very profitable reinvestment opportunities for its own retained earnings.

**Chart Guide** 

Total Shareholder Return (TSR) combines share price appreciation and dividends paid to show the total return to the shareholder expressed as a percentage.



- ShareInvestor WebPro > Screener > Market Screener (FA & TA) > select BURSA
- Fundamental Analysis Conditions tab > select (i) Free Cash Flow, (ii) Revenue Growth, (iii) Gross Profit (Earnings) Margin, (iv) Quality of Earnings, (v) Total Shareholder Returns,
- Fundamental Analysis Conditions tab >select (vi) Total Shareholder Returns > click Add Criteria

- Free Cash Flow select (more than) type (1) for the past select (1) financial year(s)
  Revenue Growth select (more than) type (1) for the past select (1) financial year(s)
  Gross Profit (Earnings) Margin select (more than) type (30) % for the past select (1) financial
- Quality of Earnings select (more than) type (1) for the past select (1) financial year(s)
  Quality of Earnings select (more than) type (5) % for the past select (3) financial year(s)
  Total Shareholder Return select (more than) type (5) % for the past select (5) financial year(s)
- > click Save Template > Create New Template type (Growth
- Companies) > click Create > click Save Template as > select Growth Companies > click

Save
 Save
 Save
 Sort By: Select (Revenue Growth) Select (Desc)
 Mouse over stock name > Factsheet > looking for Total Shareholder Return



**LAGENDA PROPERTIES BERHAD** (7179)



Period		Dividend Capital Received Appreciation		Total Shareholder Return	
	5 Days	×	-0.050		-3.27 %
Short Term Return	10 Days		-0.170		-10.30 %
	20 Days		-0.050		-3.27 %
Medium Term Return	3 Months	0.025	+0.060		+5.99 %
	6 Months	0.025	+0.610		+72.99 %
	1 Year	0.025	+0.855		+140.80 %
	2 Years	0.025	+0.730		+100.67 %
Long Term Return	3 Years	0.025	+0.605		+72.00 %
	5 Years	0.025	+0.647		+80.67 %
Annualised Return	Annualised				+12.56 %



**RUBBEREX CORPORATION (M) BERHAD** (7803)



Period		Dividend Capital Received Appreciation	Total Shareholder Return		
	5 Days		+0.210	1	+17.36 %
Short Term Return	10 Days		+0.330		+30.28 %
	20 Days		+0.310	1	+27.93 %
Madium Torm	3 Months		-0.200	1	-16.47 %
	6 Months		-1.220		-46.21 %
	1 Year		+0.987		+227.94 %
	2 Years	0.020	+1.265		+829.03 %
Long Term Return	3 Years	0.038	+1.230		+667.37 %
	5 Years	0.075	+1.155		+464.15 %
Annualised Return	Annualised				+41.34 %



**FOCUS DYNAMICS GROUP BERHAD** (0116)



Period		Dividend Capital Received Appreciation	Total Shareholder Return		
	5 Days	¥	-0.235		-67.14 %
Short Term Return	10 Days		-0.340		-74.73 %
	20 Days		-0.495	-	-81.15 %
Medium Term Return	3 Months	-	-0.495	•	-81.15 %
	6 Months		-0.705		-85.98 %
	1 Year		-0.063		-35.39 %
	2 Years		+0.073	_	+173.81 9
Long Term Return	3 Years		+0.065	-	+130.00
	5 Years		+0.104		+945.45
Annualised Return	Annualised				+59.90 %



**KOSSAN RUBBER INDUSTRIES BERHAD** 



Period		Dividend Received	Capital Appreciation	Total Shareholder Return	
	5 Days		+0.840	-	+23.93 %
Short Term Return	10 Days		+0 990	-	+29.46 %
	20 Days		+0.900	-	+26.09 %
Medium Term Return	3 Months	0.110	+0.318		+10.62 %
	6 Months	0.140	-2.814	_	-37.33 %
	1 Year	0.170	+1.712		+71.34 %
	2 Years	0.230	+2 520		+150.27 %
Long Term Return	3 Years	0.320	+2.747		+191.33 %
	5 Years	0.545	+2.784		+212.58 %
Annualised Return	Annualised			_	+25.60 %



**TOP GLOVE CORPORATION BERHAD** (7113)



TOPGLOV (71	13.MY)				
		Dividend Received	Capital Appreciation	Total Shareholder Return	
	5 Days	v	+0.490		+9.55 %
Short Term Return 10 Days	10 Days		+0.710	1	+14.46 %
	20 Days	-	+0.500	1	+9.77 %
Medium Term Return	3 Months	0.252	-0.520		-4.36 %
	6 Months	0.417	-3.260		-32.02 %
	1 Year	0.602	+3.337		+172.54 %
	2 Years	0.677	+4.020		+293.56 %
Long Term Return	3 Years	0.797	+4.118		+327.23 %
	5 Years	1.087	+4.770		+689.06 %
Annualised Return	Annualised				+51.15 %



#### **DIVIDEND STOCKS**

#### Price & Total Shareholder Return (As at Yesterday)

**Fundamental Analysis** 

#### **Definition**

A dividend company is any company that pays out regular dividends. It is usually a well-established company with a track record of distributing earnings back to shareholders.

Total Shareholder Return (TSR) combines share price appreciation and dividends paid to show the total return to the shareholder expressed



**Chart Guide** 

ShareInvestor WebPro > Screener > Market Screener (FA & TA) > select

- Fundamental Analysis Conditions tab > select (i) Dividend Yield, (ii) Dividend Payout, (iii) Total Debt To Equity, (iv) Total Shareholder Returns > click Add Criteria
- Fundamental Analysis Conditions tab >select (v) Total Shareholder Returns

as a percentage.

- Dividend Yield select (more than) type (5) % for the past select (1) financial year(s)
  Dividend Payout (Historical) select (more than) type (0.5) times for the past select (1)
- Total Debt To Equity select (less than) type (1) for the past select (1) financial year(s)
  Total Shareholder Return select (more than) type (5) % for the past select (3) financial
- year(s)
  Total Shareholder Return select (more than) type (5) % for the past select (5) financial
- > click Save Template > Create New Template type (Dividend Companies) > click Create > click Save Template as > select Dividend Companies >

- click Save > click Screen Now (may take a few minutes) > Sort By: Select (Dividend Yield) Select (Desc) > Mouse over stock name > Factsheet > looking for Total Shareholder Return



**ZHULIAN CORPORATION BERHAD** (5131)



Period		Dividend Capital Received Appreciation		Total Shareholder Return	
	5 Days		-0.020	1	-1.02 %
Short Term Return	10 Days		+0.030		+1.56 %
	20 Days	ů.	+0.160		+8.94 %
Medium Term Return	3 Months	0.080	+0.346	_	+26.48 %
	6 Months	0.110	+0.501		+42.17 %
	1 Year	0.170	+0.968		+115.89 %
	2 Years	0.290	+0.576		+63.03 %
Long Term Return	3 Years	0.390	+0.606		+74.11 %
	5 Years	0.525	+0.562		+78.31 %
Annualised Return	Annualised			-	+12.26 %



**TALIWORKS CORPORATION BERHAD** (8524)



Period		Dividend Received	Capital Appreciation	Total Shareholder Return	
	5 Days		-0.016	1	-1.78 %
Short Term Return	10 Days		-0.015		-1.78 %
	20 Days	©.	-0.020		-2.35 %
1	3 Months	0.017	+0.030	•	+5.88 %
Medium Term Return	6 Months	0.033	+0.005	1	+4.61 %
1 Ye	1 Year	0.066	+0.050	_	+14.87 %
	2 Years	0.131	-0.150		-1.94 %
Long Term Return	3 Years	0.183	+0.347		+109.73 %
5 Year	5 Years	0.323	+0.056		+48.97 %
Annualised Return	Annualised			•	+8.30 %



**FIMA CORPORATION BERHAD** (3107)



Period		Dividend Received	Capital Appreciation	Total Shareholder Retur	m
	5 Days		-0.060		-3.23 %
Short Term Return	10 Days		-0.020		-1.10 %
	20 Days		-0.040		-2.17 9
	3 Months	-	+0.050	1	+2.86 %
Medium Term Return	6 Months	0.050	+0.330		+25.85
	1 Year	0.125	+0.550		+54.00
	2 Years	0.250	-0.090	-	+8.47 %
Long Term Return	3 Years	0.375	-0.108	_	+13.99
	5 Years	0.600	-0.401	-	+9.04 %
Annualised Return	Annualised		2	1	+1.75 %



**PANASONIC MANUFACTURING MALAYSIA** 



Period		Dividend Received	Capital Appreciation	Total Shareholder Retur	п
	5 Days	*	-0.120		-0.38 %
Short Term Return	10 Days		+0.280	l I	+0.90 %
	20 Days		+0.540		+1.76 %
Medium Term Return 6 M	3 Months		+1.380	-	+4.58 %
	6 Months	0.150	+2.980		+10.98 %
	1 Year	1.980	+0.180	_	+6.90 %
	2 Years	4.240	-6.020	-	-4.75 %
Return	3 Years	6.720	-2.554		+12.24 9
	5 Years	9.280	+3.395		+45.13 %
Annualised Return	Annualised				+7.73 %



**BURSA MALAYSIA BERHAD** (1818)



BURSA (1818.	MY)				
Period		Dividend Received	Capital Appreciation	Total Shareholder Retu	urn
	5 Days	×	-0.200		-2.30 %
Keturn	10 Days		-0.350		-3.95 %
	20 Days	0	-0.430		-4.82 %
Medium Term Return	3 Months	1-	-0.280		-3.19 %
	6 Months	-	-0.350		-3.95 %
	1 Year	0.170	+2.760		+51.05 %
	2 Years	0.378	+1.570		+28.11 %
Long Term Return	3 Years	0.714	+1.363		+29.10 %
	5 Years	1.589	+2.925		+80.97 %
Annualised Return	Annualised		la .	_	+12.60 %



#### **Long Companies**



**ShareInvestor WebPro > Screener >** Predefined TA Screens > select market BURSA > Most Long Signals > click Scan Results or mouse over each company > Charts > click Interactive Charts for Price & Volume Distribution

#### **Definition**

Top 9 stocks with Technical Analysis plus Pattern Matching by 60 pre-defined indicators by the system showing a higher probability of bullish sentiment on the share price.



#### N2N CONNECT BERHAD (0108)

#### N<sub>2</sub>N

Price updated at 22 Apr 2021 16:59

Last: <b>0.770</b>	Change: -0.020	Volume: <b>28,143</b>
Last: <b>U. / / U</b>	Change (%): -2.53	Range: <b>0.755 - 0.790</b>

TA Scanner Results based on historical data up to 22 Apr 2021

Condition	Signal	Explanation
Bollinger Band: Bullish Long Term Volatility Breakout and Trending	Long	Close price above upper bollinger band(33,1).     Volume above average volume(50).     Average volume(50) is above 300,000.
Bollinger Band: Bullish Short Term Volatility Breakout and Trending	Long	Close price above upper bollinger band(33,1).     Volume above average volume(10).     Average volume(10) is above 300,000.
Bollinger Band: High Above Upper Bollinger Band	Neutral	High above upper bollinger band(20,2).     Average volume(5) is above 100,000.
DM: Bullish Directional Movement	Long	-DI(14) crossed below +DI(14)
Donchian Channels: High Above Upper Donchian Channels	Long	High crossed above the upper Donchian Channel(14,4)
RSI: Short Term RSI 50 Bullish Crossover	Long	RSI(20) crossed above 50 within the last 1 day and RSI(20) 1 day ago below 50 for the last 5 days.     Volume above average volume(125).     Average volume(5) is above 100,000.
Volume: Volume Spike	Long	1. Volume is more than 500% above average volume(10). 2. Volume above 200000. 3. Close price above 0.10
Williams %R: Bearish Williams %R	Short	1. Williams %R(26) between 0 and -20. 2. Average volume(5) is above 100,000.



#### MALAYAN FLOUR MILLS **BERHAD (3662)**

#### **MFLOUR**

Price updated at 22 Apr 2021 16:59

0 050	Change: -0.025	Volume: <b>39,893</b>
Last: <b>0.950</b>	Change (%): -2.56	Range: <b>0.950 - 0.985</b>

TA Scanner Results based on historical data up to 22 Apr 2021

Condition	Signal	Explanation
Bollinger Band: Bullish Long Term Volatility Breakout and Trending	Long	1. Close price above upper bollinger band(33,1). 2. Volume above average volume(50). 3. Average volume(50) is above 300,000.
Bollinger Band: Bullish Short Term Volatility Breakout and Trending	Long	Close price above upper bollinger band(33,1).     Volume above average volume(10).     Average volume(10) is above 300,000.
Candlestick: Bullish Engulfing	Long	Bullish: Engulfing
MACD: Bullish MACD Crossover	Long	MACD(12,26) diff line crossed above the MACD(12,26) signal line.     MACD Histogram(12,26) is above 0.
Volume: 10 Days large value Buy Up trade	Long	1. 150K value Buy Up greater than Sell Down by 20% for 10 days. 2. 50K-100K value Buy Up greater than Sell Down by 20% for 10 days. 3. Average volume(10) is above 1000000
Volume: 5 Days large value Buy Up trade	Long	1. 150K value Buy Up greater than Sell Down by 20% for 5 days. 2. 50K-100K value Buy Up greater than Sell Down by 20% for 5 days. 3. Average volume(10) is above 1000000
Williams %R: Bearish Williams %R	Short	1. Williams %R(26) between 0 and -20. 2. Average volume(5) is above 100,000.



### A-RANK BERHAD (7214)

#### **ARANK**

Price updated at 22 Apr 2021 16:54

. 0.670	Change: -0.025	Volume: <b>13,162</b>			
Last: <b>0.670</b>	Change (%): -3.60	Range: <b>0.670 - 0.710</b>			
TA Scanner Results based on historical data up to 22 Apr 2021					

Condition	Signal	Explanation	
Bollinger Band: Bullish Long Term Volatility Breakout and Trending	Long	Close price above upper bollinger band(33,1).     Volume above average volume(50).     Average volume(50) is above 300,000.	
Candlestick: Bullish Harami	Long	Bullish: Harami	
Parabolic SAR: Bullish Parabolic SAR Reversal	Neutral	Parabolic SAR 1 day ago below close price 1 day ago for the last 5 days.     Parabolic SAR above close price	
Volume: 10 Days large value Buy Up trade	Long	1. 150K value Buy Up greater than Sell Down by 20% for 10 days. 2. 50K-100K value Buy Up greater than Sell Down by 20% for 10 days. 3. Average volume(10) is above 1000000	
Volume: Consecutive Days Of Increasing Average Volume	Long	Average Volume(20) has been increasing over the last 2 weeks.     Average volume(20) is above 100000	



#### TAS OFFSHORE BERHAD (5149)

#### **TAS**

Price updated at 22 Apr 2021 16:59

0 270	Change: +0.010	Volume: <b>61,832</b>	
Last: <b>0.270</b>	Change (%): +3.85	Range: <b>0.250 - 0.280</b>	

TA Scanner Results based on historical data up to 22 Apr 2021

Condition	Signal	Explanation
Bollinger Band: Bullish Long Term Volatility Breakout and Trending	Long	Close price above upper bollinger band(33,1).     Volume above average volume(50).     Average volume(50) is above 300,000.
Bollinger Band: Bullish Short Term Volatility Breakout and Trending	Long	Close price above upper bollinger band(33,1).     Volume above average volume(10).     Average volume(10) is above 300,000.
Bollinger Band: High Above Upper Bollinger Band	Neutral	High above upper bollinger band(20,2).     Average volume(5) is above 100,000.
MA: Medium Term Bearish Moving Average Crossover	Short	MA(25) crossed below MA(50) within the last 1 day.
MA: Short Term Bullish Moving Average Crossover	Long	MA(10) crossed above MA(15) within the last 1 day.
MACD: Bullish MACD Crossover	Long	MACD(12,26) diff line crossed above the MACD(12,26) signal line.     MACD Histogram(12,26) is above 0.
Parabolic SAR: Bearish Parabolic SAR Reversal	Neutral	Parabolic SAR 1 day ago above close price 1 day ago for the last 5 days.     Parabolic SAR below close price
Volume: Volume Spike	Long	1. Volume is more than 500% above average volume(10). 2. Volume above 200000. 3. Close price above 0.10
Williams %R: Bearish Williams %R	Short	1. Williams %R(26) between 0 and -20. 2. Average volume(5) is above 100,000.



#### JCY INTERNATIONAL **BERHAD** (5161)

#### **JCY**

Price updated at 22 Apr 2021 16:59

Last: <b>0.460</b>	Change: +0.045	Volume: <b>1,371,592</b>
Last: <b>0.460</b>	Change (%): +10.84	Range: <b>0.420 - 0.480</b>

TA Scanner Results based on historical data up to 22 Apr 2021

Condition	Signal	Explanation
Bollinger Band: Bullish Long Term Volatility Breakout and Trending	Long	1. Close price above upper bollinger band(33,1). 2. Volume above average volume(50). 3. Average volume(50) is above 300,000.
Bollinger Band: Bullish Short Term Volatility Breakout and Trending	Long	Close price above upper bollinger band(33,1).     Volume above average volume(10).     Average volume(10) is above 300,000.
Bollinger Band: High Above Upper Bollinger Band	Neutral	High above upper bollinger band(20,2).     Average volume(5) is above 100,000.
CCI: Bearish CCI Overbought And Reversing	Short	1. CCI(26) above 100 and CCI(26) 1 day ago increasing for the last 3 days. 2. CCI(26) below CCI(26) 1 day ago
Donchian Channels: High Above Upper Donchian Channels	Long	High crossed above the upper Donchian Channel(14,4)
RSI: Short Term RSI 50 Bullish Crossover	Long	1. RSI(20) crossed above 50 within the last 1 day and RSI(20) 1 day ago below 50 for the last 5 days. 2. Volume above average volume(125). 3. Average volume(5) is above 100,000.
Volume: Volume Spike	Long	Volume is more than 500% above average volume(10).     Volume above 200000.     Close price above 0.10
Williams %R: Bearish Williams %R	Short	1. Williams %R(26) between 0 and -20. 2. Average volume(5) is above 100,000.



# PRG HOLDINGS BERHAD

#### **PRG**

Price updated at 22 Apr 2021 16:56

. 0.200	Change: -0.005	Volume: <b>16,972</b>
Last: <b>0.200</b>	Change (%): -2.44	Range: <b>0.195 - 0.205</b>
TA Scannor Posults has	ed on historical data un to 22 Au	or 2021

Condition	Signal	Explanation
Bollinger Band: Bullish Lower Bollinger Band Support	Long	Low 1 day ago below lower bollinger band(20,2).     Close above close 1 day ago.     Average volume(5) is above 100,000.
DM: Bullish Directional Movement	Long	-DI(14) crossed below +DI(14)
MACD: Bullish MACD Crossover	Long	MACD(12,26) diff line crossed above the MACD(12,26) signal line.     MACD Histogram(12,26) is above 0.
Williams %R: Bullish Williams %R	Long	1. Williams %R(26) between -80 and -100. 2. Average volume(5) is above 100,000.



#### CN ASIA CORPORATION BERHAD (7986)

#### **CNASIA**

Price updated at 22 Apr 2021 16:53

1 450	Change: -	Volume: <b>7,899</b>
Last: <b>1.450</b>	Change (%): -	Range: <b>1.420 - 1.470</b>

TA Scanner Results based on historical data up to 22 Apr 2021					
Condition	Signal	Explanation			
Bollinger Band: Bullish Lower Bollinger Band Support	Long	Low 1 day ago below lower bollinger band(20,2).     Close above close 1 day ago.     Average volume(5) is above 100,000.			
Bollinger Band: Low Below Lower Bollinger Band					
CCI: Bullish CCI Oversold And Reversing	Long	1. CCI(26) below -100 and CCI(26) 1 day ago decreasing for the last 3 days. 2. CCI(26) above CCI(26) 1 day ago			
Candlestick: Bullish Hammer	Days large Long 1. 150K value Buy Up greater than				
Volume: 10 Days large value Buy Up trade					
Volume: 5 Days large value Buy Up trade	Long	1. 150K value Buy Up greater than Sell Down by 20% for 5 days. 2. 50K-100K value Buy Up greater than Sell Down by 20% for 5 days. 3. Average volume(10) is above 1000000			



#### PINEAPPLE RESOURCES BERHAD (0006)

#### **PINEAPP**

Price updated at 22 Apr 2021 16:58

Last: <b>0.885</b>	Change: +0.045	Volume: 20,308
Last: <b>U.003</b>	Change (%): +5.36	Range: <b>0.840 - 1.100</b>

TA Scanner Results based on historical data up to 22 Apr 2021

Condition	Signal	Explanation
DM: Bullish Directional Movement	Long	-DI(14) crossed below +DI(14)
MA: Bullish Price Crossover	Long	Close price crossed above MA(40) within the last 1 day.     Previous day close price is below the MA(10) for the last 5 days
Parabolic SAR: Bearish Parabolic SAR Reversal	Neutral	Parabolic SAR 1 day ago above close price 1 day ago for the last 5 days.     Parabolic SAR below close price
RSI: Short Term RSI 50 Bullish Crossover	Long	1. RSI(20) crossed above 50 within the last 1 day and RSI(20) 1 day ago below 50 for the last 5 days. 2. Volume above average volume(125). 3. Average volume(5) is above 100,000.
Stochastic: Fast Stochastic Buy Signal	Long	1. Fast Stochastic(15,5) %K crossed above 20. 2. Fast Stochastic(15,5) %K 1 day ago was below 20 for the last 5 days. 3. Average volume(30) is above 50000
Volume: Volume Spike	Long	Volume is more than 500% above average volume(10).     Volume above 200000.     Close price above 0.10



#### LUXCHEM CORPORATION **BERHAD (5143)**

#### LUXCHEM

Price updated at 22 Apr 2021 16:59

0 020	Change: -	Volume: <b>118,887</b>
Last: <b>0.830</b>	Change (%): -	Range: <b>0.825 - 0.845</b>
TA Scanner Results bas	ed on historical data up to 22 Ar	or 2021

Condition	Signal	Explanation
Bollinger Band: Bullish Long Term Volatility Breakout and Trending	Long	Close price above upper bollinger band(33,1).     Volume above average volume(50).     Average volume(50) is above 300,000.
Bollinger Band: Bullish Short Term Volatility Breakout and Trending	Long	Close price above upper bollinger band(33,1).     Volume above average volume(10).     Average volume(10) is above 300,000.
Bollinger Band: High Above Upper Bollinger Band	Neutral	High above upper bollinger band(20,2).     Average volume(5) is above 100,000.
Candlestick: Bullish Engulfing	Illish Long Bullish: Engulfing	
MACD: Bullish MACD Crossover	Bullish MACD Long 1. MACD(12,26) diff line crossed abov	
Volume: 10 Days large value Buy Up trade	Long	1. 150K value Buy Up greater than Sell Down by 20% for 10 days. 2. 50K-100K value Buy Up greater than Sell Down by 20% for 10 days. 3. Average volume(10) is above 1000000
Volume: 5 Days large value Buy Up trade	Long	1. 150K value Buy Up greater than Sell Down by 20% for 5 days. 2. 50K-100K value Buy Up greater than Sell Down by 20% for 5 days.

**Disclaimer:** The information on this page is provided as a service to readers. It does not constitute financial advice and/or any investment recommendations. Past performance is not indicative of future results. We assume no liability for damages resulting from or arising out of the use of such information. It would be best if you did your own research to make your personal investment decisions wisely or consult a licenced investment advisor.

3. Average volume(10) is above 1000000

#### **Insider Activity**

#### **Definition**

Insider Activity shows the trades made by substantial shareholders or directors of the company. Purchases by the directors and company share buyback may indicate the share price is undervalued and brings confidence to the price trend of the share price.



**ShareInvestor WebPro** > Fundamental > Insider Trades > click Search tab > Select Bursa > **click Stock name** > scroll up and leave at <Select Counter> Type Date Range for Announcement Date > click Search

Notice Period is (11 A	pr 2021 - 17 /	Apr 2021)			
Effective Change Date	Stock	Buyer/ Seller Name [Classification]	Bought / (Sold) ['000]	No. of Sha Trade [	
	Name		Total	Total	% Held
12 Apr 2021 - 14 Apr 2021	ЗА	MR TEO KWEE HOCK [SSH]	337	49,061	10.008
08 Apr 2021 - 09 Apr 2021	3A	MR TEO KWEE HOCK [SSH]	62	48,724	9.939
08 Apr 2021 - 08 Apr 2021	ABMB	EMPLOYEES PROVIDENT FUND BOARD [SSH]	-122	213,707	13.804
07 Apr 2021 - 07 Apr 2021 14 Apr 2021 - 14 Apr 2021	ABMB ADVPKG	EMPLOYEES PROVIDENT FUND BOARD [SSH]  MR MAH SIEW SENG [DIR/CEO]	-151 150	213,830 438	13.812
13 Apr 2021 - 13 Apr 2021	AEON	EMPLOYEES PROVIDENT FUND BOARD [SSH]	-1,488	167,618	11.939
12 Apr 2021 - 12 Apr 2021	AEON	EMPLOYEES PROVIDENT FUND BOARD [SSH]	191	169,106	12.045
09 Apr 2021 - 09 Apr 2021	AEON	EMPLOYEES PROVIDENT FUND BOARD [SSH]	-466	168,915	12.031
08 Apr 2021 - 08 Apr 2021	AEON	EMPLOYEES PROVIDENT FUND BOARD [SSH]	-898	169,381	12.064
07 Apr 2021 - 07 Apr 2021	AEON	EMPLOYEES PROVIDENT FUND BOARD [SSH]	-2,295	170,279	12.128
14 Apr 2021 - 14 Apr 2021	AEONCR	STANDARD LIFE ABERDEEN PLC (REFER TO REMARKS) [SSH]	3	16,177	6.336
14 Apr 2021 - 14 Apr 2021	AEONCR	ABERDEEN ASSET MANAGEMENT PLC [SSH]	3	16,177	6.336
09 Apr 2021 - 09 Apr 2021 09 Apr 2021 - 09 Apr 2021	AEONCR AEONCR	STANDARD LIFE ABERDEEN PLC (REFER TO REMARKS) [SSH]  ABERDEEN ASSET MANAGEMENT PLC [SSH]	4	16,173 16,173	6.335 6.335
12 Apr 2021 - 12 Apr 2021	AIRPORT	EMPLOYEES PROVIDENT FUND BOARD [SSH]	256	238,626	14.382
08 Apr 2021 - 08 Apr 2021	AIRPORT	EMPLOYEES PROVIDENT FUND BOARD [SSH]	349	238,370	14.367
09 Apr 2021 - 09 Apr 2021	ALAQAR	EMPLOYEES PROVIDENT FUND BOARD [SSH]	12	80,731	
08 Apr 2021 - 08 Apr 2021	ALAQAR	EMPLOYEES PROVIDENT FUND BOARD [SSH]	153	80,719	
13 Apr 2021 - 13 Apr 2021	ALLIANZ	EMPLOYEES PROVIDENT FUND BOARD [SSH]	7	10,056	5.676
12 Apr 2021 - 12 Apr 2021	ALLIANZ	EMPLOYEES PROVIDENT FUND BOARD [SSH]	13	10,049	5.672
12 Apr 2021 - 12 Apr 2021	AMBANK	EMPLOYEES PROVIDENT FUND BOARD [SSH]	-335	323,008	9.764
13 Apr 2021 - 13 Apr 2021	AMWAY	EMPLOYEES PROVIDENT FUND BOARD [SSH]	-4	11,198	6.812
12 Apr 2021 - 12 Apr 2021	AMWAY	EMPLOYEES PROVIDENT FUND BOARD [SSH]	-6	11,202	6.814
09 Apr 2021 - 09 Apr 2021 13 Apr 2021 - 14 Apr 2021	ANCOM	EMPLOYEES PROVIDENT FUND BOARD [SSH]  DATO' SIEW KA WEI [SSH]	-6 194	11,208 52,463	6.818
13 Apr 2021 - 14 Apr 2021	ANCOM	DATO' SIEW KA WEI [DIR/CEO]	194	52,463	21.701
13 Apr 2021 - 14 Apr 2021	ANCOMLB	DATO' SIEW KA WEI [DIR/CEO]	-270	163,321	34.508
13 Apr 2021 - 14 Apr 2021	ANCOMLB	DATO' SIEW KA WEI [SSH]	-270	163,321	34.508
09 Apr 2021 - 12 Apr 2021	ANCOMLB	DATO' SIEW KA WEI [DIR/CEO]	-150	163,591	34.565
09 Apr 2021 - 12 Apr 2021	ANCOMLB	DATO' SIEW KA WEI [SSH]	-150	163,591	34.565
09 Apr 2021 - 09 Apr 2021	ANNJOO	MR LIM SENG QWEE [SSH]	-35	255,165	47.268
09 Apr 2021 - 12 Apr 2021	ANNJOO	DATUK KAMARUDIN BIN MD ALI [DIR/CEO]	-25	105	0.019
12 Apr 2021 - 14 Apr 2021	APM	DATO TAN HENG CHEW [DIR/CEO]	38	103,581	52.984
12 Apr 2021 - 14 Apr 2021	APM	DATO TAN HENG CHEW [SSH]	38 45	99,978	51.141 52.964
07 Apr 2021 - 09 Apr 2021 07 Apr 2021 - 09 Apr 2021	APM	DATO TAN HENG CHEW [DIR/CEO]  DATO TAN HENG CHEW [SSH]	45	103,542 99,939	51.121
13 Apr 2021 - 13 Apr 2021	ARANK	DR LEONG CHIK WENG [DIR/CEO]	280	280	0.163
12 Apr 2021 - 13 Apr 2021	ARANK	MR GAN CHOON SUN [DIR/CEO]	-150	322	0.187
12 Apr 2021 - 12 Apr 2021	ARANK	DR LEONG CHIK WENG [DIR/CEO]	-280		
08 Apr 2021 - 09 Apr 2021	ARANK	TUAN HAJI AHMED AZHAR BIN ABDULLAH [DIR/CEO]	-200	10	0.006
07 Apr 2021 - 08 Apr 2021	ARANK	MR GAN CHOON SUN [DIR/CEO]	-200	472	0.275
14 Apr 2021 - 14 Apr 2021	ASIAPLY	MR LIM TECK SENG [DIR/CEO]	50	750	0.094
13 Apr 2021 - 13 Apr 2021	ASTRO	EMPLOYEES PROVIDENT FUND BOARD ("EPF") [SSH]	-700	414,716	7.953
09 Apr 2021 - 09 Apr 2021	AXIATA	EMPLOYEES PROVIDENT FUND BOARD [SSH]  EMPLOYEES PROVIDENT FUND BOARD [SSH]	-4,854 324	1,575,325	17.174 14.766
12 Apr 2021 - 12 Apr 2021 09 Apr 2021 - 09 Apr 2021	AXREIT	EMPLOYEES PROVIDENT FUND BOARD [SSH]	121	213,586 213,262	14.766
08 Apr 2021 - 08 Apr 2021	AXREIT	EMPLOYEES PROVIDENT FUND BOARD [SSH]	0.6	213,141	14.735
14 Apr 2021 - 15 Apr 2021	BAUTO	DATO' AMER HAMZAH BIN AHMAD [SSH]	269	165,845	14.28
14 Apr 2021 - 15 Apr 2021	BAUTO	DATO' SRI YEOH CHOON SAN [SSH]	269	164,890	14.197
14 Apr 2021 - 15 Apr 2021	BAUTO	DATO' SRI YEOH CHOON SAN [DIR/CEO]	269	164,890	14.197
14 Apr 2021 - 15 Apr 2021	BAUTO	DATO' LEE KOK CHUAN [DIR/CEO]	269	163,042	14.038
14 Apr 2021 - 15 Apr 2021	BAUTO	DATO' LEE KOK CHUAN [SSH]	269	163,042	14.038
14 Apr 2021 - 15 Apr 2021	BAUTO	DYNAMIC MILESTONE SDN BHD [SSH]	269	161,401	13.897
09 Apr 2021 - 09 Apr 2021 09 Apr 2021 - 09 Apr 2021	BAUTO	DATO' AMER HAMZAH BIN AHMAD [SSH]  DATO' SRI YEOH CHOON SAN [DIR/CEO]	36 36	165,576 164,621	14.257 14.174
09 Apr 2021 - 09 Apr 2021	BAUTO	DATO' SRI YEOH CHOON SAN [DIR/CEO]  DATO' SRI YEOH CHOON SAN [SSH]	36	164,621	14.174
09 Apr 2021 - 09 Apr 2021	BAUTO	DATO' LEE KOK CHUAN [SSH]	36	162,774	14.015
09 Apr 2021 - 09 Apr 2021	BAUTO	DATO' LEE KOK CHUAN [DIR/CEO]	36	162,774	14.015
09 Apr 2021 - 09 Apr 2021	BAUTO	DYNAMIC MILESTONE SDN BHD [SSH]	36	161,132	13.874
07 Apr 2021 - 07 Apr 2021	BAUTO	EMPLOYEES PROVIDENT FUND BOARD [SSH]	658	236,109	20.329
12 Apr 2021 - 12 Apr 2021	вімв	EMPLOYEES PROVIDENT FUND BOARD [SSH]	-88	226,721	12.231
15 Apr 2021 - 15 Apr 2021	BJASSET	TAN SRI DATO' SERI VINCENT TAN CHEE YIOUN [SSH]	10,000	1,670,017	65.279
13 Apr 2021 - 14 Apr 2021	BJCORP	TAN SRI DATO' SERI VINCENT TAN CHEE YIOUN [DIR/CEO]	-4,700	2,454,112	49.062
13 Apr 2021 - 14 Apr 2021	BJCORP	TAN SRI DATO' SERI VINCENT TAN CHEE YIOUN [SSH]	-4,700	2,445,162	48.883
09 Apr 2021 - 09 Apr 2021 09 Apr 2021 - 09 Apr 2021	BJCORP BJCORP	TAN SRI DATO' SERI VINCENT TAN CHEE YIOUN [DIR/CEO]  TAN SRI DATO' SERI VINCENT TAN CHEE YIOUN [SSH]	-46,000 -46,000	2,458,812 2,449,862	49.156 48.977
09 Apr 2021 - 09 Apr 2021	BJCORP	DATO' SRI ROBIN TAN YEONG CHING [DIR/CEO]	-45,000	591,858	11.833
09 Apr 2021 - 09 Apr 2021	BJCORP	DATO' SRI ROBIN TAN YEONG CHING [SINCEO]	-45,000	591,853	11.833
09 Apr 2021 - 09 Apr 2021	BJCORP	HOTEL RESORT ENTERPRISE SDN BHD [SSH]	-45,000	589,311	11.781
14 Apr 2021 - 15 Apr 2021	BJFOOD	TAN SRI DATO' SERI VINCENT TAN CHEE YIOUN [SSH]	418	254,542	71.743
12 Apr 2021 - 13 Apr 2021	BJFOOD	TAN SRI DATO' SERI VINCENT TAN CHEE YIOUN [SSH]	350	254,124	71.625
08 Apr 2021 - 09 Apr 2021	BJFOOD	TAN SRI DATO' SERI VINCENT TAN CHEE YIOUN [SSH]	210	253,774	71.553
14 Apr 2021 - 14 Apr 2021	BJLAND	TAN SRI DATO' SERI VINCENT TAN CHEE YIOUN [SSH]	-3,669	4,242,102	86.213
14 Apr 2021 - 14 Apr 2021	BJLAND	BERJAYA CORPORATION BERHAD [SSH]	-3,669	3,868,922	78.628
14 Apr 2021 - 14 Apr 2021	BJLAND	BERJAYA GROUP BERHAD [SSH]	-3,669	3,479,703	70.719

	Stock		Bought / (Sold)	No. of Sha	
Effective Change Date	Name	Buyer/ Seller Name [Classification]	['000]	Trade	
14 Apr 2021 - 14 Apr 2021	BJLAND	JUARA SEJATI SDN BHD [SSH]	-3,669	1,697,641	% He
14 Apr 2021 - 14 Apr 2021	BJLAND	BIZURAI BIIAK SDN BHD [SSH]	-3,669	879,786	17.88
14 Apr 2021 - 14 Apr 2021	BJLAND	BERJAYA CAPITAL BERHAD [SSH]	-3,669	271,300	5.514
13 Apr 2021 - 13 Apr 2021	BJLAND	TAN SRI DATO' SERI VINCENT TAN CHEE YIOUN [SSH]	-100	4,245,771	86.28
13 Apr 2021 - 13 Apr 2021	BJLAND	BERJAYA CORPORATION BERHAD [SSH]	-100	3,872,591	78.70
13 Apr 2021 - 13 Apr 2021	BJLAND	BERJAYA GROUP BERHAD [SSH]	-100	3,483,372	70.79
13 Apr 2021 - 13 Apr 2021	BJLAND	JUARA SEJATI SDN BHD [SSH]	-100	1,701,310	34.57
13 Apr 2021 - 13 Apr 2021	BJLAND	BIZURAI BIJAK SDN BHD [SSH]	-100	883,455	17.95
13 Apr 2021 - 13 Apr 2021	BJLAND	BERJAYA CAPITAL BERHAD [SSH]	-100	274,969	5.588
09 Apr 2021 - 12 Apr 2021	BJLAND	TAN SRI DATO' SERI VINCENT TAN CHEE YIOUN [SSH]	-12,884	4,245,871	86.29
09 Apr 2021 - 12 Apr 2021	BJLAND	BERJAYA CORPORATION BERHAD [SSH]	-12,884	3,872,691	78.70
09 Apr 2021 - 09 Apr 2021	BJLAND	BERJAYA GROUP BERHAD [SSH]	-2,084	3,483,472	70.79
09 Apr 2021 - 09 Apr 2021	BJLAND	JUARA SEJATI SDN BHD [SSH]	-2,084	1,701,410	34.5
09 Apr 2021 - 09 Apr 2021	BJLAND	BIZURAI BIJAK SDN BHD [SSH]	-2,084	883,555	17.95
09 Apr 2021 - 09 Apr 2021	BJLAND	BERJAYA CAPITAL BERHAD [SSH]	-2,084	275,069	5.59
12 Apr 2021 - 13 Apr 2021	BONIA	MR CHIANG SANG SEM [DIR/CEO]	108	140,687	69.99
12 Apr 2021 - 13 Apr 2021	BONIA	DATO' SRI CHIANG FONG SENG [DIR/CEO]	108	5,200	2.58
14 Apr 2021 - 14 Apr 2021	BSTEAD	KUMPULAN WANG PERSARAAN (DIPERBADANKAN) [SSH]	-1,183	167,479	8.26
12 Apr 2021 - 12 Apr 2021	BSTEAD	KUMPULAN WANG PERSARAAN (DIPERBADANKAN) [SSH]	-131	168,661	8.32
09 Apr 2021 - 09 Apr 2021	BSTEAD	KUMPULAN WANG PERSARAAN (DIPERBADANKAN) [SSH]	-857	168,792	8.32
08 Apr 2021 - 08 Apr 2021	BSTEAD	KUMPULAN WANG PERSARAAN (DIPERBADANKAN) [SSH]	-1,015	169,649	8.37
13 Apr 2021 - 13 Apr 2021	BURSA	EMPLOYEES PROVIDENT FUND BOARD [SSH]	715	50,020	6.18
08 Apr 2021 - 08 Apr 2021	BURSA	EMPLOYEES PROVIDENT FUND BOARD [SSH]	450	49,305	6.09
07 Apr 2021 - 07 Apr 2021	BURSA	EMPLOYEES PROVIDENT FUND BOARD [SSH]	500	48,855	6.03
16 Apr 2021 - 16 Apr 2021	CAELY	DATO' CHUAH CHIN LAI [SSH]	3,000	33,656	15.3
6 Apr 2021 - 16 Apr 2021	CAELY	DATIN FONG NYOK YOON [DIR/CEO]	3,000	33,656	15.3
6 Apr 2021 - 16 Apr 2021	CAELY	DATIN FONG NYOK YOON [SSH]	3,000	33,656	15.3
6 Apr 2021 - 16 Apr 2021	CAELY	MR LIM CHEE PANG [DIR/CEO]	10	28	0.01
6 Apr 2021 - 16 Apr 2021	CAELY-WA	DATIN FONG NYOK YOON [DIR/CEO]	-3,000		
6 Apr 2021 - 16 Apr 2021	CAELY-WA	MR LIM CHEE PANG [DIR/CEO]	-10		_
4 Apr 2021 - 15 Apr 2021	CCB	JARDINE CYCLE & CARRIAGE LIMITED [SSH]	102	67,068	66.5
4 Apr 2021 - 15 Apr 2021	ССВ	JSH ASIAN HOLDINGS LIMITED [SSH]	102	67,068	66.5
4 Apr 2021 - 15 Apr 2021	ССВ	JARDINE MATHESON HOLDINGS LIMITED [SSH]	102	67,068	66.5
4 Apr 2021 - 15 Apr 2021	CCB	JMH INVESTMENTS LIMITED [SSH]	102	67,068	66.5
14 Apr 2021 - 15 Apr 2021	ССВ	JARDINE STRATEGIC SINGAPORE PTE LTD [SSH]	102	67,068	66.5
14 Apr 2021 - 15 Apr 2021	CCB	JARDINE STRATEGIC HOLDINGS LIMITED [SSH]	102	67,068	66.5
12 Apr 2021 - 12 Apr 2021	ССВ	JARDINE CYCLE & CARRIAGE LIMITED [SSH]	4	66,966	66.4
2 Apr 2021 - 12 Apr 2021	ССВ	JARDINE MATHESON HOLDINGS LIMITED [SSH]	4	66,966	66.
12 Apr 2021 - 12 Apr 2021	ССВ	JARDINE STRATEGIC SINGAPORE PTE LTD [SSH]	4	66,966	66.4
12 Apr 2021 - 12 Apr 2021	ССВ	JMH INVESTMENTS LIMITED [SSH]	4	66,966	66.4
2 Apr 2021 - 12 Apr 2021	ССВ	JARDINE STRATEGIC HOLDINGS LIMITED [SSH]	4	66,966	66.4
2 Apr 2021 - 12 Apr 2021	ССВ	JSH ASIAN HOLDINGS LIMITED [SSH]	4	66,966	66.
14 Apr 2021 - 14 Apr 2021	ССК	MR LAU LIONG KII [DIR/CEO]	-500	58,021	9.2
4 Apr 2021 - 14 Apr 2021	ССК	MR CHONG SHAW FUI [DIR/CEO]	-10	33,601	5.3
9 Apr 2021 - 09 Apr 2021	ССК	MR LAU LIONG KII [DIR/CEO]	-234	58,521	9.3
9 Apr 2021 - 09 Apr 2021	CCK-WA	MR LAU LIONG KII [DIR/CEO]	-500	23,079	7.3
3 Apr 2021 - 13 Apr 2021	CGB	MR CHEW HIAN TAT [SSH]	100	23,565	26.
5 Apr 2021 - 15 Apr 2021	СННВ	TAN SRI LEE KIM TIONG @ LEE KIM YEW [SSH]	290	178,257	65.
5 Apr 2021 - 15 Apr 2021	СННВ	TAN SRI LEE KIM TIONG @ LEE KIM YEW [DIR/CEO]	290	178,257	65.
4 Apr 2021 - 14 Apr 2021	СННВ	TAN SRI LEE KIM TIONG @ LEE KIM YEW [SSH]	286	177,967	65.
4 Apr 2021 - 14 Apr 2021	СННВ	TAN SRI LEE KIM TIONG @ LEE KIM YEW [DIR/CEO]	286	177,967	65.
2 Apr 2021 - 12 Apr 2021	СННВ	TAN SRI LEE KIM TIONG @ LEE KIM YEW [SSH]	124	177,681	64.
2 Apr 2021 - 12 Apr 2021	СННВ	TAN SRI LEE KIM TIONG @ LEE KIM YEW [DIR/CEO]	124	177,681	64.
3 Apr 2021 - 14 Apr 2021	CHINHIN	DATUK SERI CHIAU BENG TEIK JP [SSH]	-2,979	515,827	61.
3 Apr 2021 - 14 Apr 2021	CHINHIN	DATUK SERI CHIAU BENG TEIK JP [DIR/CEO]	-2,979	515,827	61.
8 Apr 2021 - 08 Apr 2021	CIMB	EMPLOYEES PROVIDENT FUND BOARD [SSH]	2,024	1,594,335	16.
8 Apr 2021 - 08 Apr 2021	CIMB	KUMPULAN WANG PERSARAAN (DIPERBADANKAN) [SSH]	341	674,903	6.8
06 Apr 2021 - 06 Apr 2021	CIMB	KUMPULAN WANG PERSARAAN (DIPERBADANKAN) [SSH]	54	676,562	6.8
2 Apr 2021 - 02 Apr 2021	CIMB	KHAZANAH NASIONAL BERHAD [SSH]	3,942	2,704,748	27.
3 Apr 2021 - 13 Apr 2021	CMSB	EMPLOYEES PROVIDENT FUND BOARD [SSH]	1,000	96,989	
2 Apr 2021 - 12 Apr 2021	CMSB	EMPLOYEES PROVIDENT FUND BOARD [SSH]	104	95,989	
9 Apr 2021 - 09 Apr 2021	CMSB	EMPLOYEES PROVIDENT FUND BOARD [SSH]	1,000	95,884	
8 Apr 2021 - 08 Apr 2021	CMSB	EMPLOYEES PROVIDENT FUND BOARD [SSH]	-200	94,884	
2 Apr 2021 - 14 Apr 2021	CRG	DATO' SRI CHIANG FONG YEE [DIR/CEO]	137	244,290	30.3
2 Apr 2021 - 14 Apr 2021	CRG	DATO' SRI CHIANG FONG YEE [SSH]	137	244,290	30.3
08 Apr 2021 - 12 Apr 2021	CRG	DATO' SRI CHIANG FONG YEE [DIR/CEO]	709	244,153	30.3
08 Apr 2021 - 12 Apr 2021	CRG	DATO' SRI CHIANG FONG YEE [SSH]	709	244,153	30.3
6 Apr 2021 - 16 Apr 2021	CUSCAPI	DATUK JAYAKUMAR A/L PANNEER SELVAM [DIR/CEO]	4,000	197,009	22.5
6 Apr 2021 - 16 Apr 2021	CUSCAPI	DATUK JAYAKUMAR A/L PANNEER SELVAM [SSH]	4,000	197,009	22.9
5 Apr 2021 - 15 Apr 2021	CUSCAPI	DATUK JAYAKUMAR A/L PANNEER SELVAM [DIR/CEO]	3,175	193,009	22.4
5 Apr 2021 - 15 Apr 2021	CUSCAPI	DATUK JAYAKUMAR A/L PANNEER SELVAM [SSH]	3,175	193,009	22.4
5 Apr 2021 - 15 Apr 2021	CUSCAPI	DATO' SHEAH KOK FAH [DIR/CEO]	-400	700	0.0
4 Apr 2021 - 14 Apr 2021	CUSCAPI	DATUK JAYAKUMAR A/L PANNEER SELVAM [DIR/CEO]	1,161	189,834	22.0
4 Apr 2021 - 14 Apr 2021	CUSCAPI	DATUK JAYAKUMAR A/L PANNEER SELVAM [SSH]	1,161	189,834	22.0
					1

**Disclaimer:** The Information in Insider Activity is extracted from <a href="www.shareinvestor.com/fundamental/insider trades">www.shareinvestor.com/fundamental/insider trades</a>. The information on this page is provided as a service to readers. It does not constitute financial advice and/or any investment recommendations. We assume no liability for damages resulting from or arising out of the use of such information. Whilst every effort is made to ensure accuracy, the information presented is not the official record of shareholder fillings. Readers are advised to read the original fillings on the Bursa Malaysia





Effective Change Date Stock Buye		Buyer/ Seller Name [Classification]	Bought / (Sold)	No. of Shares After Trade ['000]	
Lifective change bate	Name	buyer/ Jener Name [Classification]	['000] Total	Total	% Held
13 Apr 2021 - 13 Apr 2021	CUSCAPI	DATUK JAYAKUMAR A/L PANNEER SELVAM [DIR/CEO]	3,000	188,672	21.957
14 Apr 2021 - 14 Apr 2021 14 Apr 2021 - 14 Apr 2021	CYL	TAN SRI ABU TALIB BIN OTHMAN [SSH]  TAN SRI ABU TALIB BIN OTHMAN [DIR/CEO]	-102 -102	15,751 15,751	15.751 15.751
08 Apr 2021 - 08 Apr 2021	CYL	TAN SRI ABU TALIB BIN OTHMAN [SSH]	-106	15,853	15.853
08 Apr 2021 - 08 Apr 2021 12 Apr 2021 - 13 Apr 2021	CYL D&O	TAN SRI ABU TALIB BIN OTHMAN [DIR/CEO]  MR TAY KHENG CHIONG [DIR/CEO]	-106 136	15,853 22,899	15.853 1.954
15 Apr 2021 - 15 Apr 2021	DAIBOCI	SAMARANG UCITS - SAMARANG ASIAN PROSPERITY [SSH]	38	16,520	5.046
14 Apr 2021 - 14 Apr 2021	DAIBOCI	SAMARANG UCITS - SAMARANG ASIAN PROSPERITY [SSH]	30	16,481	5.034
13 Apr 2021 - 13 Apr 2021 12 Apr 2021 - 12 Apr 2021	DAIBOCI	SAMARANG UCITS - SAMARANG ASIAN PROSPERITY [SSH]  SAMARANG UCITS - SAMARANG ASIAN PROSPERITY [SSH]	22	16,451 16,429	5.025
09 Apr 2021 - 09 Apr 2021	DAIBOCI	SAMARANG UCITS - SAMARANG ASIAN PROSPERITY [SSH]	8	16,407	5.012
13 Apr 2021 - 13 Apr 2021	DIALOG	EMPLOYEES PROVIDENT FUND BOARD [SSH]	60	604,053	10.71
09 Apr 2021 - 09 Apr 2021 08 Apr 2021 - 08 Apr 2021	DIALOG	EMPLOYEES PROVIDENT FUND BOARD [SSH]  EMPLOYEES PROVIDENT FUND BOARD [SSH]	139 627	603,993	10.7
13 Apr 2021 - 13 Apr 2021	DIGI	EMPLOYEES PROVIDENT FUND BOARD [SSH]	69	1,153,971	14.842
12 Apr 2021 - 12 Apr 2021	DIGI	EMPLOYEES PROVIDENT FUND BOARD [SSH]	1,510	1,153,902	14.841
09 Apr 2021 - 09 Apr 2021 13 Apr 2021 - 14 Apr 2021	DIGI	EMPLOYEES PROVIDENT FUND BOARD [SSH]  TAN SRI ABD RAHMAN BIN MAMAT [DIR/CEO]	-11,585 153	1,152,392	0.006
12 Apr 2021 - 12 Apr 2021	DOLMITE	MR HUANG JEN SOONG [DIR/CEO]	80,760	256,084	43.346
12 Apr 2021 - 12 Apr 2021	DOLMITE	MR HUANG JEN SOONG [SSH]	80,760	256,084	43.346
12 Apr 2021 - 12 Apr 2021 12 Apr 2021 - 12 Apr 2021	DOLMITE	MADAM YAP KOON WAH [SSH]  BONG SIN CONSTRUCTION COMPANY SDN BERHAD [SSH]	50,000	150,465 150,065	25.469 25.401
12 Apr 2021 - 12 Apr 2021	DOLMITE	BONG SIN RUBBER ESTATES COMPANY SDN BERHAD [SSH]	50,000	138,240	23.399
12 Apr 2021 - 12 Apr 2021	DOLMITE	MR BALDESH SINGH A/L DALBARA SINGH [SSH]	68,529	68,530	11.6
12 Apr 2021 - 12 Apr 2021 12 Apr 2021 - 12 Apr 2021	DOLMITE	EUROWAY CONSTRUCTION SDN BHD [SSH]  ENCIK HARUN BIN IBRAHIM [SSH]	68,529 -28,495	68,529	11.6
12 Apr 2021 - 12 Apr 2021	DOLMITE	PENINSULAR CONCORD SDN BHD [SSH]	-28,495		
13 Apr 2021 - 13 Apr 2021	DPHARMA	PERMODALAN NASIONAL BERHAD [SSH]	428	337,066	47.741
13 Apr 2021 - 13 Apr 2021 12 Apr 2021 - 12 Apr 2021	DPHARMA DPHARMA	YAYASAN PELABURAN BUMIPUTRA [SSH] YAYASAN PELABURAN BUMIPUTRA [SSH]	762	337,066 336,638	47.741 47.681
12 Apr 2021 - 12 Apr 2021	DPHARMA	PERMODALAN NASIONAL BERHAD [SSH]	762	336,638	47.681
09 Apr 2021 - 09 Apr 2021	DPHARMA	EMPLOYEES PROVIDENT FUND BOARD [SSH]	-269	71,355	10.107
09 Apr 2021 - 09 Apr 2021 09 Apr 2021 - 09 Apr 2021	DPHARMA DPHARMA	PERMODALAN NASIONAL BERHAD [SSH]  YAYASAN PELABURAN BUMIPUTRA [SSH]	938	335,876 335,876	47.573 47.573
08 Apr 2021 - 08 Apr 2021	DPHARMA	EMPLOYEES PROVIDENT FUND BOARD [SSH]	-1,038	71,624	10.145
08 Apr 2021 - 08 Apr 2021	DPHARMA DPHARMA	PERMODALAN NASIONAL BERHAD [SSH]	1,500	334,937	47.44
08 Apr 2021 - 08 Apr 2021 07 Apr 2021 - 07 Apr 2021	DPHARMA DPHARMA	YAYASAN PELABURAN BUMIPUTRA [SSH]  EMPLOYEES PROVIDENT FUND BOARD [SSH]	1,500 -763	334,937 72,663	47.44 10.292
12 Apr 2021 - 12 Apr 2021	DRBHCOM	EMPLOYEES PROVIDENT FUND BOARD [SSH]	1,125	179,128	9.266
08 Apr 2021 - 08 Apr 2021	DSONIC	MR CHEW BEN BEN [SSH]	-9,000	500,700	17.357 8.019
07 Apr 2021 - 07 Apr 2021 12 Apr 2021 - 13 Apr 2021	E&O	URUSHARTA JAMAAH SDN. BHD. [SSH]  THE SWEET WATER ALLIANCE SDN BHD [SSH]	-2,495 -12,829	231,322 117,401	8.2
12 Apr 2021 - 13 Apr 2021	E&O	TAN SRI NIK AWANG @ WAN AZMI BIN WAN HAMZAH [SSH]	-12,829	117,401	8.2
12 Apr 2021 - 13 Apr 2021 12 Apr 2021 - 13 Apr 2021	E&O E&O	PUAN SRI NIK ANIDA BINTI NIK MANSHOR [SSH]  SWEETWATER SPV SDN BHD [SSH]	-12,829 -12,829	117,401	8.2
14 Apr 2021 - 14 Apr 2021	ECOWLD	DATO' LEONG KOK WAH [DIR/CEO]	-900	1,211,194	41.136
14 Apr 2021 - 14 Apr 2021	ECOWLD	DATO' LEONG KOK WAH [SSH]	-900	1,211,194	41.136
14 Apr 2021 - 14 Apr 2021 14 Apr 2021 - 14 Apr 2021	ECOWLD ECOWLD	TAN SRI ABDUL RASHID BIN ABDUL MANAF [SSH]  ECO WORLD DEVELOPMENT HOLDINGS SDN. BHD. [SSH]	-900 -900	241,275 241,275	8.194 8.194
14 Apr 2021 - 14 Apr 2021	ECOWLD	TAN SRI ABDUL RASHID BIN ABDUL MANAF [DIR/CEO]	-900	241,275	8.194
09 Apr 2021 - 09 Apr 2021	ECOWLD	DATO' LEONG KOK WAH [DIR/CEO]	-1,300	1,212,094	41.167
09 Apr 2021 - 09 Apr 2021 09 Apr 2021 - 09 Apr 2021	ECOWLD	DATO' LEONG KOK WAH [SSH]  TAN SRI ABDUL RASHID BIN ABDUL MANAF [SSH]	-1,300 -1,300	1,212,094 242,175	41.167 8.225
09 Apr 2021 - 09 Apr 2021	ECOWLD	ECO WORLD DEVELOPMENT HOLDINGS SDN. BHD. [SSH]	-1,300	242,175	8.225
09 Apr 2021 - 09 Apr 2021	ECOWLD	TAN SRI ABDUL RASHID BIN ABDUL MANAF [DIR/CEO]	-1,300	242,175	8.225
12 Apr 2021 - 12 Apr 2021 12 Apr 2021 - 12 Apr 2021	EFRAME	MR LIM CHIN HORNG [DIR/CEO]  MR LIM CHIN HORNG [SSH]		112,913	34.742 34.742
12 Apr 2021 - 12 Apr 2021	EFRAME	MADAM LIM SAW NEE [SSH]		108,392	33.351
12 Apr 2021 - 12 Apr 2021	EFRAME	MADAM LIM SAW NEE [DIR/CEO]		108,392	33.351
14 Apr 2021 - 15 Apr 2021 13 Apr 2021 - 13 Apr 2021	ELKDESA	MR CHIA MAK HOOI [DIR/CEO]  MR TEOH HOCK [email protected] HOCK CHAI [DIR/CEO]	-75 90	25 124,470	0.029 41.876
13 Apr 2021 - 13 Apr 2021	ELKDESA	MR TEOH HOCK CHAI @ TEW HOCK CHAI [SSH]	90	124,470	41.876
08 Apr 2021 - 08 Apr 2021	ELKDESA	MR TEOH HOCK CHAI @ TEW HOCK CHAI [SSH]	105	124,380	41.846
08 Apr 2021 - 08 Apr 2021 12 Apr 2021 - 12 Apr 2021	ELKDESA ENGKAH	MR TEOH HOCK [email protected] HOCK CHAI [DIR/CEO]  MADAM NEOH LAY HWA [SSH]	20,702	124,380 53,167	41.846 45.01
12 Apr 2021 - 12 Apr 2021	ENGKAH	MR EWE ENG KAH [DIR/CEO]	565	53,167	45.01
12 Apr 2021 - 12 Apr 2021	ENGKAH	MR EWE ENG KAH [SSH]	565	53,167	45.01
12 Apr 2021 - 12 Apr 2021 12 Apr 2021 - 12 Apr 2021	ENGKAH	MR EWE ENG KAH [DIR/CEO]  MR EWE ENG KAH [SSH]	20,702	52,602 52,602	45.01 45.01
12 Apr 2021 - 12 Apr 2021	ENGKAH	MADAM NEOH LAY HWA [SSH]	565	32,465	45.01
12 Apr 2021 - 12 Apr 2021	ENGKAH	MR TAN THIAM HOCK [SSH]	3,518	8,795	7.45
12 Apr 2021 - 12 Apr 2021 12 Apr 2021 - 12 Apr 2021	ENGKAH	MR EWE WEE TING [DIR/CEO]  MISS EWE WEI RU [DIR/CEO]	1,600	4,000	3.39
12 Apr 2021 - 12 Apr 2021	ENGKAH	MR ONG KIM NAM [DIR/CEO]	15	48	0.04
12 Apr 2021 - 12 Apr 2021	ENGKAH	ENCIK MUTTAQIN BIN OTHMAN [DIR/CEO]	13	33	0.03
12 Apr 2021 - 12 Apr 2021 15 Apr 2021 - 15 Apr 2021	ENGKAH	MR ONG KIM NAM [DIR/CEO]  DATIN YAP SENG KUAN [DIR/CEO]	736	110,011	25.212
15 Apr 2021 - 15 Apr 2021	ENGTEX	DATO' NG HOOK [SSH]	736	110,011	25.212
15 Apr 2021 - 15 Apr 2021	ENGTEX	DATIN YAP SENG KUAN [SSH]	736	110,011	25.212
15 Apr 2021 - 15 Apr 2021 13 Apr 2021 - 15 Apr 2021	ENRA	MR CHUA MING HUAT [SSH]	736 300	110,011	25.212 8.451
12 Apr 2021 - 12 Apr 2021	ENRA	LUMINOR PACIFIC FUND 1 LTD (IN MEMBERS' VOLUNTARY LIQUIDATION) [SSH]	-5,000		
09 Apr 2021 - 09 Apr 2021	ENRA	LUMINOR PACIFIC FUND 1 LTD (IN MEMBERS' VOLUNTARY LIQUIDATION)	-11,427	7,573	5.613
09 Apr 2021 - 09 Apr 2021	ENRA	[SSH]  AMIRA PROPERTIES SDN BHD (IN MEMBERS' VOLUNTARY LIQUIDATION)	-4,927		
		[SSH]			
09 Apr 2021 - 09 Apr 2021 15 Apr 2021 - 15 Apr 2021	ENRA ESCERAM	ACCENTVEST SDN BHD (IN MEMBERS' VOLUNTARY LIQUIDATION) [SSH]  MR TAN SAN KWANG [SSH]	-6,500 -18,100	28,900	6.008
15 Apr 2021 - 15 Apr 2021	ESCERAM	DATO' KAMAL YP TAN [DIR/CEO]	-18,100	28,900	6.008
13 Apr 2021 - 13 Apr 2021	ESCERAM	MR KHOO SIANG HSI @ KHOO CHEN NAN [DIR/CEO]	1,500	2,502	0.52
13 Apr 2021 - 13 Apr 2021 13 Apr 2021 - 14 Apr 2021	ESCERAM EURO	MR KHOO SIANG HSI @ KHOO CHEN NAN [DIR/CEO]  DATO' SRI LIM TECK BOON [DIR/CEO]	-1,500 2,800	566,374	70.629
13 Apr 2021 - 14 Apr 2021	EURO	DATO' SRI LIM TECK BOON [DINCEO]	2,800	566,374	70.629
25 Mar 2021 - 25 Mar 2021	EURO	DATO' SRI LIM TECK BOON [SSH]	-10,000	563,574	70.28
25 Mar 2021 - 25 Mar 2021 13 Apr 2021 - 13 Apr 2021	EURO F&N	DATO' SRI LIM TECK BOON [DIR/CEO]  EMPLOYEES PROVIDENT FUND BOARD [SSH]	-10,000 0.4	563,574 45,942	70.28 12.526
15 Apr 2021 - 15 Apr 2021	FAJAR	TAN SRI DATUK TA KIN YAN [SSH]	150	36,270	9.781
14 Apr 2021 - 14 Apr 2021	FOCUS	CREDIT SUISSE GROUP AG [SSH]	-23,730	459,623	7.3
13 Apr 2021 - 13 Apr 2021	FOCUS	CREDIT SUISSE GROUP AG [SSH]	-182	483,352	7.7
12 Apr 2021 - 12 Apr 2021 09 Apr 2021 - 09 Apr 2021	FOCUS	CREDIT SUISSE GROUP AG [SSH]  CREDIT SUISSE GROUP AG [SSH]	-320 767	483,535 483,854	7.7
08 Apr 2021 - 08 Apr 2021	FOCUS	CREDIT SUISSE GROUP AG [SSH]	-20,797	483,087	7.7
07 Apr 2021 - 07 Apr 2021	FOCUS	UBS GROUP AG [SSH]	-50,082		
07 Apr 2021 - 07 Apr 2021 07 Apr 2021 - 07 Apr 2021	FOCUS	UBS AG [SSH] UBS AG LONDON [SSH]	-50,082 -50,082		
13 Apr 2021 - 13 Apr 2021	GAMUDA	EMPLOYEES PROVIDENT FUND BOARD (EPF BOARD) [SSH]	-87	362,166	14.41
12 Apr 2021 - 12 Apr 2021	GAMUDA	EMPLOYEES PROVIDENT FUND BOARD (EPF BOARD) [SSH]	-342	362,253	14.41
12 Apr 2021 - 12 Apr 2021 07 Apr 2021 - 07 Apr 2021	GAMUDA GAMUDA	KUMPULAN WANG PERSARAAN (DIPERBADANKAN) [KWAP] [SSH]  EMPLOYEES PROVIDENT FUND BOARD (EPF BOARD) [SSH]	-35 -945	202,344 362,595	8.05 14.43
				,,,,,,	

	pr 2021 - 177	Apr 2021)	Bought	No. of Sha	res Aftei
Effective Change Date	Stock Name	Buyer/ Seller Name [Classification]	/ (Sold) ['000]	Trade	[000]
08 Apr 2021 - 08 Apr 2021	GCAP	MR LEE YEE LONG [SSH]	Total 82	<b>Total</b> 22,996	% Held 7.449
09 Apr 2021 - 09 Apr 2021	GDEX	MR TEONG TECK LEAN [SSH]	2,500 2,500	2,189,686	39.011
09 Apr 2021 - 09 Apr 2021 09 Apr 2021 - 09 Apr 2021	GDEX	MR TEONG TECK LEAN [DIR/CEO]  GD HOLDINGS INTERNATIONAL LIMITED [SSH]	2,500	2,189,686 634,832	39.011 11.31
13 Apr 2021 - 13 Apr 2021 12 Apr 2021 - 12 Apr 2021	GENP	EMPLOYEES PROVIDENT FUND BOARD [SSH]  EMPLOYEES PROVIDENT FUND BOARD [SSH]	321 92	117,704 117,383	13.119 13.083
09 Apr 2021 - 09 Apr 2021	GENP	EMPLOYEES PROVIDENT FUND BOARD [SSH]	649	117,290	13.073
08 Apr 2021 - 08 Apr 2021 07 Apr 2021 - 07 Apr 2021	GENP	EMPLOYEES PROVIDENT FUND BOARD [SSH]  EMPLOYEES PROVIDENT FUND BOARD [SSH]	810 362	116,641 115,832	13.001
13 Apr 2021 - 13 Apr 2021	GTRONIC	EMPLOYEES PROVIDENT FUND BOARD ("EPF BOARD") [SSH]	-6	120,942	
12 Apr 2021 - 12 Apr 2021 09 Apr 2021 - 09 Apr 2021	GTRONIC GTRONIC	EMPLOYEES PROVIDENT FUND BOARD ("EPF BOARD") [SSH]  EMPLOYEES PROVIDENT FUND BOARD ("EPF BOARD") [SSH]	-103 -140	120,948 121,051	
08 Apr 2021 - 08 Apr 2021 07 Apr 2021 - 07 Apr 2021	GTRONIC GTRONIC	EMPLOYEES PROVIDENT FUND BOARD ("EPF BOARD") [SSH] EMPLOYEES PROVIDENT FUND BOARD ("EPF BOARD") [SSH]	-200 -28	121,191	
16 Apr 2021 - 16 Apr 2021	GUOCO	HONG LEONG COMPANY (MALAYSIA) BERHAD [SSH]	-455,575	121,391	
16 Apr 2021 - 16 Apr 2021 15 Apr 2021 - 15 Apr 2021	GUOCO HAPSENG	HL HOLDINGS SDN BHD [SSH]  AN SOON UNITY INCORPORATED [SSH]	-455,575 280,676	280,676	11.27
15 Apr 2021 - 15 Apr 2021	HAPSENG	LEI SHING HONG INVESTMENT LTD [SSH]	-280,676	200/010	
12 Apr 2021 - 12 Apr 2021 12 Apr 2021 - 12 Apr 2021	HARNLEN	MR LOW QUEK KIONG [DIR/CEO]  MR LOW KOK YONG [SSH]	-9 -9	124,463 123,687	67.07 66.65
12 Apr 2021 - 12 Apr 2021	HARNLEN	MR LOW KOK YONG [DIR/CEO]	-9	123,687	66.65
12 Apr 2021 - 12 Apr 2021 12 Apr 2021 - 12 Apr 2021	HARNLEN	PUAN SRI DATIN CHAN PUI LEORN [SSH] PUAN SRI DATIN CHAN PUI LEORN [DIR/CEO]	-9 -9	123,677 123,677	66.64
12 Apr 2021 - 12 Apr 2021	HARNLEN	MR LOW QUEK KIONG [SSH]	-9	123,463	66.53
12 Apr 2021 - 12 Apr 2021 12 Apr 2021 - 12 Apr 2021	HARNLEN HARNLEN	MR LOW KOK YAOW [SSH] MR LOW KOK YAOW [DIR/CEO]	-9 -9	123,297 123,297	66.44 66.44
12 Apr 2021 - 12 Apr 2021	HARNLEN	MR LOW KWEK LEE [DIR/CEO]	-9 -9	118,312	63.76
12 Apr 2021 - 12 Apr 2021 12 Apr 2021 - 12 Apr 2021	HARNLEN HARNLEN	MR LOW KUECK SHIN [DIR/CEO]  MR LOW KUEK KONG [SSH]	-9	118,312 118,312	63.76 63.76
12 Apr 2021 - 12 Apr 2021	HARNLEN	MR LOW KUEK KONG [DIR/CEO]	-9 -9	118,312	63.76
12 Apr 2021 - 12 Apr 2021 12 Apr 2021 - 12 Apr 2021	HARNLEN HARNLEN	MR LOW KUECK SHIN [SSH] MR LOW KWEK LEE [SSH]	-9 -9	118,262 118,262	63.73 63.73
12 Apr 2021 - 12 Apr 2021 12 Apr 2021 - 12 Apr 2021	HARNLEN HARNLEN	TAN SRI DATO' LOW NAM HUI (DECEASED) [SSH] LNH ENTERPRISE SDN BHD [SSH]	-9 -9	117,762 49,611	63.48 26.74
13 Apr 2021 - 13 Apr 2021	HARTA	EMPLOYEES PROVIDENT FUND BOARD [SSH]	3,000	262,870	7.669
12 Apr 2021 - 12 Apr 2021 09 Apr 2021 - 09 Apr 2021	HARTA HARTA	EMPLOYEES PROVIDENT FUND BOARD [SSH] EMPLOYEES PROVIDENT FUND BOARD [SSH]	1,412	259,870 258,458	7.582 7.54
08 Apr 2021 - 08 Apr 2021	HARTA	EMPLOYEES PROVIDENT FUND BOARD [SSH]	-2,600	258,478	7.541
13 Apr 2021 - 13 Apr 2021 13 Apr 2021 - 13 Apr 2021	нск нск	HIICHIIKOK EQUITIES SDN BHD [SSH]  TAN SRI HII CHII KOK [SSH]	2,338 2,338	266,373 266,373	61.837 61.837
13 Apr 2021 - 13 Apr 2021	нск	TAN SRI HII CHII KOK [DIR/CEO]	2,338	266,373	61.837
13 Apr 2021 - 13 Apr 2021 13 Apr 2021 - 13 Apr 2021	нск	MR TOO CHING HOCK [SSH]  REXTER CAPITAL SDN BHD [SSH]	565 565	24,486 23,976	5.685 5.566
13 Apr 2021 - 13 Apr 2021	HCK-WA	TAN SRI HII CHII KOK [DIR/CEO]	-2,338	137,000	67.9
09 Apr 2021 - 09 Apr 2021 09 Apr 2021 - 09 Apr 2021	HHGROUP	DATO H'NG CHOON SENG [SSH]  DATO' H'NG CHOON SENG [DIR/CEO]	558 558	18,261 18,261	19.748 19.748
09 Apr 2021 - 09 Apr 2021	HHGROUP	MR GOH BOON LEONG [SSH]	252	9,681	10.469
09 Apr 2021 - 09 Apr 2021 16 Apr 2021 - 16 Apr 2021	HHGROUP	MR HO WHYE CHONG [DIR/CEO] HL HOLDINGS SDN BHD [SSH]	124 2,776	1,931 1,343,195	2.088 64.372
16 Apr 2021 - 16 Apr 2021	HLBANK	HONG LEONG COMPANY (MALAYSIA) BERHAD [SSH]	2,776	1,343,195	64.372
13 Apr 2021 - 13 Apr 2021 12 Apr 2021 - 12 Apr 2021	HLBANK	EMPLOYEES PROVIDENT FUND BOARD [SSH]  EMPLOYEES PROVIDENT FUND BOARD [SSH]	-211	217,859 217,577	10.441
09 Apr 2021 - 09 Apr 2021	HLBANK	EMPLOYEES PROVIDENT FUND BOARD [SSH]	137	217,788	10.437
08 Apr 2021 - 08 Apr 2021 07 Apr 2021 - 07 Apr 2021	HLBANK	EMPLOYEES PROVIDENT FUND BOARD [SSH]  EMPLOYEES PROVIDENT FUND BOARD [SSH]	150 -281	217,651	10.431
16 Apr 2021 - 16 Apr 2021	HLFG	HL HOLDINGS SDN BHD [SSH]	291,117	595,983	51.937
16 Apr 2021 - 16 Apr 2021 13 Apr 2021 - 14 Apr 2021	HUFG	HONG LEONG COMPANY (MALAYSIA) BERHAD [SSH]  DATO' SRI THONG KOK KHEE [SSH]	291,117 700	595,983 70,548	51.937 14.256
13 Apr 2021 - 14 Apr 2021	HOHUP	DATO' SRI THONG KOK KHEE [DIR/CEO]	700	70,548	14.256
13 Apr 2021 - 14 Apr 2021 09 Apr 2021 - 09 Apr 2021	НОНИР	INSAS BERHAD [SSH] DATO' SRI THONG KOK KHEE [DIR/CEO]	700 200	70,495 69,848	14.245 14.115
09 Apr 2021 - 09 Apr 2021	HOHUP	DATO' SRI THONG KOK KHEE [SSH]	200	69,848	14.115
09 Apr 2021 - 09 Apr 2021 15 Apr 2021 - 15 Apr 2021	HOHUP	INSAS BERHAD [SSH] DATO YU CHEE HOE [DIR/CEO]	105	69,795 343,480	14.104 62.506
15 Apr 2021 - 15 Apr 2021	HSL	DATO YU CHEE HOE [SSH]	105	22,212	62.506
13 Apr 2021 - 14 Apr 2021 13 Apr 2021 - 14 Apr 2021	HSL	DATO YU CHEE HOE [DIR/CEO]  DATO YU CHEE HOE [SSH]	52 52	343,375 22,108	62.487 62.487
09 Apr 2021 - 12 Apr 2021	HSL	DATO YU CHEE HOE [CIR/CEO]	42	343,323	62.478
09 Apr 2021 - 12 Apr 2021 12 Apr 2021 - 12 Apr 2021	HSL HSSEB	DATO YU CHEE HOE [SSH] VICTECH SOLUTIONS SDN BHD [SSH]	42 16,000	22,056 108,209	62.478 21.822
12 Apr 2021 - 12 Apr 2021 12 Apr 2021 - 12 Apr 2021	HSSEB HSSEB	TAN SRI IR. KUNASINGAM A/L V.SITTAMPALAM [DIR/CEO]  TAN SRI IR. KUNASINGAM A/L V.SITTAMPALAM [SSH]	16,000 16,000	108,209 108,209	21.822
12 Apr 2021 - 12 Apr 2021 14 Apr 2021 - 14 Apr 2021	IBHD	SUMUR VENTURES SDN BHD [SSH]	3,673	720,805	63.473
14 Apr 2021 - 14 Apr 2021 13 Apr 2021 - 14 Apr 2021	IBHD IBHD	SUMURWANG SDN BHD [SSH]  TAN SRI LIM KIM HONG [DIR/CEO]	3,673 4,137	635,215 748,147	55.935 65.881
13 Apr 2021 - 14 Apr 2021	IBHD	TAN SRI LIM KIM HONG [SSH]	4,137	748,147	65.881
09 Apr 2021 - 09 Apr 2021 09 Apr 2021 - 09 Apr 2021	IBHD IBHD	TAN SRI LIM KIM HONG [SSH]  TAN SRI LIM KIM HONG [DIR/CEO]	247	744,010 744,010	66.513 66.513
12 Apr 2021 - 14 Apr 2021	IBHD-PA	TAN SRI LIM KIM HONG [SSH]	670	584,831	81.037
12 Apr 2021 - 14 Apr 2021 12 Apr 2021 - 14 Apr 2021	IBHD-PA IBHD-PA	TAN SRI LIM KIM HONG [DIR/CEO] SUMUR VENTURES SDN BHD [SSH]	670 510	584,831 566,582	78.037 78.508
12 Apr 2021 - 14 Apr 2021	IBHD-PA	SUMURWANG SDN BHD [SSH]	510	498,255	69.04
09 Apr 2021 - 09 Apr 2021 09 Apr 2021 - 09 Apr 2021	IBHD-PA IBHD-PA	TAN SRI LIM KIM HONG [SSH]  TAN SRI LIM KIM HONG [DIR/CEO]	222	584,161 584,161	79.079 79.079
09 Apr 2021 - 09 Apr 2021	IBHD-PA	SUMUR VENTURES SDN BHD [SSH]	222	566,072	76.63
09 Apr 2021 - 09 Apr 2021 13 Apr 2021 - 13 Apr 2021	IBHD-PA IGBREIT	SUMURWANG SDN BHD [SSH]  EMPLOYEES PROVIDENT FUND BOARD ("EPF BOARD") [SSH]	222	497,745 371,479	67.38 10.423
14 Apr 2021 - 14 Apr 2021	IGBREIT	KUMPULAN WANG PERSARAAN (DIPERBADANKAN) [SSH]	160	266,127	7.467
13 Apr 2021 - 13 Apr 2021 12 Apr 2021 - 12 Apr 2021	IGBREIT	KUMPULAN WANG PERSARAAN (DIPERBADANKAN) [SSH]  EMPLOYEES PROVIDENT FUND BOARD ("EPF BOARD") [SSH]	66 40	265,967 371,245	7.463 10.417
09 Apr 2021 - 09 Apr 2021	IGBREIT	EMPLOYEES PROVIDENT FUND BOARD ("EPF BOARD") [SSH]	-65	371,205	10.415
12 Apr 2021 - 12 Apr 2021 08 Apr 2021 - 08 Apr 2021	IGBREIT	KUMPULAN WANG PERSARAAN (DIPERBADANKAN) [SSH]  EMPLOYEES PROVIDENT FUND BOARD ("EPF BOARD") [SSH]	728	265,902 371,270	7.461
09 Apr 2021 - 09 Apr 2021	IGBREIT	KUMPULAN WANG PERSARAAN (DIPERBADANKAN) [SSH]	11	265,880	7.46
08 Apr 2021 - 08 Apr 2021 07 Apr 2021 - 07 Apr 2021	IGBREIT	KUMPULAN WANG PERSARAAN (DIPERBADANKAN) [SSH]  EMPLOYEES PROVIDENT FUND BOARD ("EPF BOARD") [SSH]	119	265,869 370,543	7.46 10.397
13 Apr 2021 - 13 Apr 2021	IHH	EMPLOYEES PROVIDENT FUND BOARD [SSH]	219	870,707	9.918
12 Apr 2021 - 12 Apr 2021 09 Apr 2021 - 09 Apr 2021	IHH	EMPLOYEES PROVIDENT FUND BOARD [SSH]  EMPLOYEES PROVIDENT FUND BOARD [SSH]	300	870,488 870,278	9.915
08 Apr 2021 - 08 Apr 2021	IHH	EMPLOYEES PROVIDENT FUND BOARD [SSH]	103	869,978	9.91
07 Apr 2021 - 07 Apr 2021 13 Apr 2021 - 13 Apr 2021	IHH	EMPLOYEES PROVIDENT FUND BOARD [SSH]  EMPLOYEES PROVIDENT FUND BOARD [SSH]	756	869,875 606,420	9.909 16.771
14 Apr 2021 - 14 Apr 2021	IJM	KUMPULAN WANG PERSARAAN (DIPERBADANKAN) [SSH]	324	335,962	9.292
13 Apr 2021 - 13 Apr 2021 12 Apr 2021 - 12 Apr 2021	IJM IJM	KUMPULAN WANG PERSARAAN (DIPERBADANKAN) [SSH]  EMPLOYEES PROVIDENT FUND BOARD [SSH]	383 92	335,638 605,664	9.283 16.751
12 Apr 2021 - 12 Apr 2021	IJM	KUMPULAN WANG PERSARAAN (DIPERBADANKAN) [SSH]	220	335,255	9.272
08 Apr 2021 - 08 Apr 2021	IJM	EMPLOYEES PROVIDENT FUND BOARD [SSH]	-157	605,572	16.748

Notice Period is (11 A	pr 2021 - 17 <i>i</i>	Apr 2021)			
Effective Change Date	Stock	Buyer/ Seller Name [Classification]	Bought / (Sold) ['000]	No. of Sha Trade	
J	Name	7	Total	Total	% Held
08 Apr 2021 - 08 Apr 2021 07 Apr 2021 - 07 Apr 2021	IJМ	TAN SRI DATO' TAN BOON SENG @ KRISHNAN [DIR/CEO]  EMPLOYEES PROVIDENT FUND BOARD [SSH]	-2,000	7,465 605,728	0.207 16.752
13 Apr 2021 - 13 Apr 2021	INARI	EMPLOYEES PROVIDENT FUND BOARD [SSH]	-134	307,801	9.211
13 Apr 2021 - 13 Apr 2021 09 Apr 2021 - 09 Apr 2021	INARI	KUMPULAN WANG PERSARAAN (DIPERBADANKAN) [SSH] EMPLOYEES PROVIDENT FUND BOARD [SSH]	-111	345,617 307,935	9.215
08 Apr 2021 - 08 Apr 2021 09 Apr 2021 - 09 Apr 2021	INARI	EMPLOYEES PROVIDENT FUND BOARD [SSH]  KUMPULAN WANG PERSARAAN (DIPERBADANKAN) [SSH]	-45 -845	308,046 345,437	9.219
08 Apr 2021 - 08 Apr 2021	INARI	KUMPULAN WANG PERSARAAN (DIPERBADANKAN) [SSH]	-311	346,283	10.363
07 Apr 2021 - 07 Apr 2021 12 Apr 2021 - 12 Apr 2021	INARI	EMPLOYEES PROVIDENT FUND BOARD [SSH]  EMPLOYEES PROVIDENT FUND BOARD [SSH]	1,304	308,092 829,637	9.22
08 Apr 2021 - 08 Apr 2021	IOICORP	EMPLOYEES PROVIDENT FUND BOARD [SSH]	396	829,454	13.245
14 Apr 2021 - 14 Apr 2021 09 Apr 2021 - 09 Apr 2021	IPMUDA IPMUDA	MR TEH FOO HOCK [DIR/CEO]  MR TEH FOO HOCK [DIR/CEO]	-3 -8	532 535	0.524
09 Apr 2021 - 09 Apr 2021	ITRONIC	BLUEMOUNT INVESTMENT FUND SPC [SSH]	-29,654	20.467	44.000
08 Apr 2021 - 08 Apr 2021 12 Apr 2021 - 14 Apr 2021	ITRONIC KAB	MR LUK TUNG LAM [SSH] KINGTON TONG KUM LOONG [SSH]	1,390	28,167 154,791	9.149
12 Apr 2021 - 13 Apr 2021 08 Apr 2021 - 08 Apr 2021	KAB KAB	MR YOONG KAH YIN [DIR/CEO]  GAT SUCCESS (M) SDN BHD [SSH]	-260 80,240	23,886 180,540	1.412 10.671
08 Apr 2021 - 08 Apr 2021	KAB	MADAM CHERRY ANNE TONG CHUN LING [SSH]	80,240	180,540	10.671
08 Apr 2021 - 08 Apr 2021 08 Apr 2021 - 09 Apr 2021	KAB KAB	EVEREST PAVILION SDN BHD [SSH]  KINGTON TONG KUM LOONG [SSH]	80,240 69,221	180,540 153,401	10.671 9.067
08 Apr 2021 - 08 Apr 2021	КАВ	FAITH CHOW POH TEN [SSH]	63,316	146,961	8.686
08 Apr 2021 - 08 Apr 2021 08 Apr 2021 - 09 Apr 2021	KAB KAB	MR CHOONG GAIK SENG [DIR/CEO]  MR YOONG KAH YIN [DIR/CEO]	18,472 10,636	41,562 24,146	2.457 1.427
08 Apr 2021 - 08 Apr 2021	КАВ	DATIN CHAN PEY KHENG [DIR/CEO]	4,184	9,415	0.556
08 Apr 2021 - 08 Apr 2021 07 Apr 2021 - 09 Apr 2021	KAB	MR GOH KOK BOON [DIR/CEO]  DATO' LAI KENG ONN [DIR/CEO]	289,636	1,354 651,491	0.08 38.508
07 Apr 2021 - 09 Apr 2021	KAB	DATO LAI KENG ONN [SSH]	289,636	651,491	38.508
09 Apr 2021 - 09 Apr 2021 09 Apr 2021 - 09 Apr 2021	KEN	DATO' TAN BOON KANG [SSH]  DATO' TAN BOON KANG [DIR/CEO]	1,179 1,179	92,252 92,252	51.441 51.441
09 Apr 2021 - 09 Apr 2021	KEN	TO' PUAN LAU PEK KUAN [SSH]	1,179	92,252	51.441
12 Apr 2021 - 12 Apr 2021 12 Apr 2021 - 12 Apr 2021	KIPREIT	DATO' CHEW LAK SEONG [SSH]  DATO' CHEW LAK SEONG [DIR/CEO]	4,500 4,500	117,330 117,330	23.22
12 Apr 2021 - 12 Apr 2021	KIPREIT	DATO' ONG KOOK LIONG ISSHI	-4,500 -4,500	102,365	20.259
12 Apr 2021 - 12 Apr 2021 07 Apr 2021 - 07 Apr 2021	KIPREIT	DATO' ONG KOOK LIONG [SSH] EMPLOYEES PROVIDENT FUND BOARD [SSH]	-4,500 87	102,365 175,198	20.259 9.704
07 Apr 2021 - 07 Apr 2021 13 Apr 2021 - 13 Apr 2021	KLCC	EMPLOYEES PROVIDENT FUND BOARD [SSH] EMPLOYEES PROVIDENT FUND BOARD [SSH]	87 950	175,198 162,672	9.704 15.082
12 Apr 2021 - 12 Apr 2021	KLK	EMPLOYEES PROVIDENT FUND BOARD [SSH]	41	161,722	14.994
09 Apr 2021 - 09 Apr 2021 08 Apr 2021 - 08 Apr 2021	KLK	EMPLOYEES PROVIDENT FUND BOARD [SSH] EMPLOYEES PROVIDENT FUND BOARD [SSH]	525 27	161,681 161,156	14.991 14.942
08 Apr 2021 - 08 Apr 2021	KLK	AMANAHRAYA TRUSTEES BERHAD - AMANAH SAHAM BUMIPUTERA [SSH]	-12	64,653	5.994
07 Apr 2021 - 07 Apr 2021 09 Apr 2021 - 09 Apr 2021	KLK	EMPLOYEES PROVIDENT FUND BOARD [SSH]  YM TENGKU EZUAN ISMARA BIN TENGKU NUN AHMAD [DIR/CEO]	27 50	161,129 200	14.939 0.042
09 Apr 2021 - 09 Apr 2021	KOSSAN	EMPLOYEES PROVIDENT FUND BOARD [SSH]	779	233,943	9.168
13 Apr 2021 - 13 Apr 2021 12 Apr 2021 - 12 Apr 2021	KPJ KPJ	EMPLOYEES PROVIDENT FUND BOARD [SSH]  EMPLOYEES PROVIDENT FUND BOARD [SSH]	-20 343	605,347 605,367	
09 Apr 2021 - 09 Apr 2021	KPJ	EMPLOYEES PROVIDENT FUND BOARD [SSH]	-756	605,024	
08 Apr 2021 - 08 Apr 2021 07 Apr 2021 - 07 Apr 2021	KPJ KPJ	EMPLOYEES PROVIDENT FUND BOARD [SSH]  EMPLOYEES PROVIDENT FUND BOARD [SSH]	-528 344	605,779 606,307	
13 Apr 2021 - 13 Apr 2021	KPPROP	MR TEE ENG SENG [SSH]	50,000	225,650	56.392
13 Apr 2021 - 13 Apr 2021 13 Apr 2021 - 13 Apr 2021	KPPROP KPPROP	DATIN TOH SIEW CHUON [DIR/CEO]  JAVAWANA SDN BHD [SSH]	50,000	225,650 225,650	56.392 56.392
13 Apr 2021 - 13 Apr 2021	KPPROP	DATUK TEE ENG HO [SSH]	50,000	225,650	56.392
13 Apr 2021 - 13 Apr 2021 13 Apr 2021 - 13 Apr 2021	KPPROP	DATIN TOH SIEW CHUON [SSH]  MR TEE ENG SENG [DIR/CEO]	50,000	225,650 225,650	56.392 56.392
09 Apr 2021 - 09 Apr 2021	KPPROP	MR TEE ENG SENG [SSH]	-26,000	175,650	50.165
09 Apr 2021 - 09 Apr 2021 09 Apr 2021 - 09 Apr 2021	KPPROP KPPROP	DATIN TOH SIEW CHUON [SSH]  MR TEE ENG SENG [DIR/CEO]	-26,000 -26,000	175,650 175,650	50.165 50.165
09 Apr 2021 - 09 Apr 2021	KPPROP	DATUK TEE ENG HO [SSH]	-26,000	175,650	50.165
09 Apr 2021 - 09 Apr 2021 09 Apr 2021 - 09 Apr 2021	KPPROP KPPROP	JAVAWANA SDN BHD [SSH] DATIN TOH SIEW CHUON [DIR/CEO]	-26,000 -26,000	175,650 175,650	50.165 50.165
13 Apr 2021 - 13 Apr 2021	KPSCB	MR KOH POH SENG [SSH]	50	67,656	45.767
12 Apr 2021 - 12 Apr 2021 12 Apr 2021 - 12 Apr 2021	KSENG	DATO' HO CHENG CHONG @ HO KIAN HOCK [SSH]  DATO' HO CHENG CHONG @ HO KIAN HOCK [DIR/CEO]	119	127,179 127,179	35.396 35.396
12 Apr 2021 - 12 Apr 2021	KSENG	MR HO KIM SWEE @ HO KIAN GUAN [SSH]	119 119	126,675	35.256
12 Apr 2021 - 12 Apr 2021 12 Apr 2021 - 12 Apr 2021	KSENG	MR HO KIM SWEE @ HO KIAN GUAN [DIR/CEO] HO YEOW KOON & SONS PTE LTD [SSH]	119	126,675 79,467	35.256 22.117
09 Apr 2021 - 09 Apr 2021 09 Apr 2021 - 09 Apr 2021	KSENG	DATO' HO CHENG CHONG @ HO KIAN HOCK [SSH]  DATO' HO CHENG CHONG @ HO KIAN HOCK [DIR/CEO]	30	127,060 127,060	35.363 35.363
09 Apr 2021 - 09 Apr 2021	KSENG	MR HO KIM SWEE @ HO KIAN GUAN [SSH]	30	126,556	35.223
09 Apr 2021 - 09 Apr 2021 09 Apr 2021 - 09 Apr 2021	KSENG	MR HO KIM SWEE @ HO KIAN GUAN [DIR/CEO]  HO YEOW KOON & SONS PTE LTD [SSH]	30	126,556 79,348	35.223 22.084
12 Apr 2021 - 13 Apr 2021	күм	DATO' LIM KHENG YEW [SSH]	500	55,150	36.793
12 Apr 2021 - 13 Apr 2021 12 Apr 2021 - 13 Apr 2021	KYM KYM	DATO LIM KHENG YEW [DIR/CEO]  MR LIM TZE THEAN [SSH]	500	55,150 16,150	36.793 10.774
12 Apr 2021 - 13 Apr 2021	күм	MR LIM TZE THEAN [DIR/CEO]	500	16,150	10.774
13 Apr 2021 - 14 Apr 2021 13 Apr 2021 - 14 Apr 2021	LBICAP	DATIN LOW WEE CHIN [DIR/CEO]  MR RAYMOND NG YEW FOONG [DIR/CEO]	39	287	0.73
13 Apr 2021 - 14 Apr 2021	LBICAP	DATO' NG CHIN HENG [DIR/CEO]	39	287	0.73
09 Apr 2021 - 12 Apr 2021 09 Apr 2021 - 12 Apr 2021	LBICAP	DATO' NG CHIN HENG [DIR/CEO]  DATIN LOW WEE CHIN [DIR/CEO]	148	248	0.63
09 Apr 2021 - 12 Apr 2021	LBICAP	MR RAYMOND NG YEW FOONG [DIR/CEO]	148	248	0.63
12 Apr 2021 - 12 Apr 2021 14 Apr 2021 - 14 Apr 2021	LIIHEN	DATO' LAU ENG GUANG [DIR/CEO]  CHUA LEE SENG [DIR/CEO]	-234	63,687 77,213	1.744 42.896
14 Apr 2021 - 14 Apr 2021	LIIHEN	CHUA LEE SENG [SSH]	-234	77,213	42.896
13 Apr 2021 - 13 Apr 2021 13 Apr 2021 - 13 Apr 2021	LIIHEN	TAN BEE ENG [DIR/CEO] TAN BEE ENG [SSH]	-60 -60	77,501 77,501	43.056 43.056
13 Apr 2021 - 13 Apr 2021 08 Apr 2021 - 08 Apr 2021	LITRAK	EMPLOYEES PROVIDENT FUND BOARD [SSH]	4	33,286	6.247
08 Apr 2021 - 08 Apr 2021 16 Apr 2021 - 16 Apr 2021	MAG	EMPLOYEES PROVIDENT FUND BOARD [SSH]  MR NG MIN LIN [DIR/CEO]	163 400	33,281 63,096	6.246 8.393
16 Apr 2021 - 16 Apr 2021 12 Apr 2021 - 12 Apr 2021	MAG MASTEEL	MR NG MIN LIN [SSH]  DATO' SRI TAI HEAN LENG @ TEK HEAN LENG [SSH]	400 950	63,096 141,643	8.393 31.425
12 Apr 2021 - 12 Apr 2021 12 Apr 2021 - 12 Apr 2021	MASTEEL	DATO' SRI TAI HEAN LENG @ TEK HEAN LENG [SSH]  DATO' SRI TAI HEAN LENG @ TEK HEAN LENG [DIR/CEO]	950	141,643	31.425
14 Apr 2021 - 14 Apr 2021 14 Apr 2021 - 14 Apr 2021	MAYBANK MAYBANK	AMANAHRAYA TRUSTEES BERHAD - AMANAH SAHAM BUMIPUTERA [SSH]  KUMPULAN WANG PERSARAAN (DIPERBADANKAN) ("KWAP") [SSH]	-1,322 152	3,997,720 575,474	35.025 5.041
14 Apr 2021 - 14 Apr 2021 13 Apr 2021 - 13 Apr 2021	MAYBANK	AMANAHRAYA TRUSTEES BERHAD - AMANAH SAHAM BUMIPUTERA [SSH]	-415	3,999,041	35.036
09 Apr 2021 - 09 Apr 2021 09 Apr 2021 - 09 Apr 2021	MAYBANK MAYBANK	PERMODALAN NASIONAL BERHAD [SSH] YAYASAN PELABURAN BUMIPUTRA ("YPB") [SSH]	-300 -300	826,646 826,646	7.242 7.242
08 Apr 2021 - 08 Apr 2021	MAYBANK	PERMODALAN NASIONAL BERHAD [SSH]	-500	826,946	7.242
08 Apr 2021 - 08 Apr 2021 12 Apr 2021 - 14 Apr 2021	MAYBANK MAYBULK	YAYASAN PELABURAN BUMIPUTRA ("YPB") [SSH] BANK PEMBANGUNAN MALAYSIA BERHAD [SSH]	-500 -10,000	826,946 87,000	7.245 8.7
08 Apr 2021 - 09 Apr 2021	MAYBULK	BANK PEMBANGUNAN MALATSIA BERHAD [SSH] BANK PEMBANGUNAN MALAYSIA BERHAD [SSH]	-10,000	97,000	9.7
13 Apr 2021 - 13 Apr 2021 12 Apr 2021 - 12 Apr 2021	MBMR MBMR	EMPLOYEES PROVIDENT FUND BOARD [SSH]  EMPLOYEES PROVIDENT FUND BOARD [SSH]	-5 -90	34,189 34,194	8.746 8.748
09 Apr 2021 - 09 Apr 2021	MBMR	EMPLOYEES PROVIDENT FUND BOARD [SSH]	-607	34,283	8.771
08 Apr 2021 - 08 Apr 2021 12 Apr 2021 - 12 Apr 2021	MBMR MEDIA	EMPLOYEES PROVIDENT FUND BOARD [SSH]  MORGAN STANLEY [SSH]	-13 -516	34,890 142,085	8.926 12.81
	251		3.3	2,303	. 2.31

Effective Change Date	Stock Name	Buyer/ Seller Name [Classification]	Bought /(Sold) ['000]	No. of Sha Trade	[000]
14 Apr 2021 - 14 Apr 2021	MEGASUN	MR WONG KIM PAU [SSH]	-1,000	<b>Total</b> 50,320	% Hel
09 Apr 2021 - 09 Apr 2021	MEGASUN	MR WONG KIM PAU [SSH]	36,320 140	51,320	10.696
14 Apr 2021 - 14 Apr 2021 14 Apr 2021 - 15 Apr 2021	MERIDIAN MICROLN	DATO TIONG KWING HEE [SSH]  OMESTI HOLDINGS BERHAD [SSH]	546	30,152 126,441	52.402
14 Apr 2021 - 15 Apr 2021	MICROLN	OMESTI BERHAD [SSH]	546	126,441	52.402
14 Apr 2021 - 14 Apr 2021 12 Apr 2021 - 13 Apr 2021	MICROLN	MR MONTEIRO GERARD CLAIR [DIR/CEO]  OMESTI BERHAD [SSH]	374	6,492 125,895	2.69 52.176
12 Apr 2021 - 13 Apr 2021	MICROLN	OMESTI HOLDINGS BERHAD [SSH]	374	125,895	52.176
02 Apr 2021 - 02 Apr 2021 02 Apr 2021 - 02 Apr 2021	MICROLN	OMESTI HOLDINGS BERHAD [SSH] OMESTI BERHAD [SSH]	292	125521 125521	52.021 52.021
13 Apr 2021 - 14 Apr 2021	MINDA	DATO' ABD AZIZ BIN SHEIKH FADZIR [SSH]	-88,000	113,765	8.606
13 Apr 2021 - 14 Apr 2021	MINDA	DAYATAHAN SDN BHD (FORMERLY KNOWN AS PRIMABLANCA SDN BHD) [SSH]	-88,000	112,000	8.473
14 Apr 2021 - 14 Apr 2021	MINETEC	DATO AWANG DAUD BIN AWANG PUTERA [DIR/CEO]	1,500 1,500	312,225	26.793
14 Apr 2021 - 14 Apr 2021 13 Apr 2021 - 13 Apr 2021	MINETEC	DATO' AWANG DAUD BIN AWANG PUTERA [SSH]  DATO' AWANG DAUD BIN AWANG PUTERA [DIR/CEO]	2,950	312,225 310,725	26.664
13 Apr 2021 - 13 Apr 2021	MINETEC	DATO' AWANG DAUD BIN AWANG PUTERA [SSH]	2,950	310,725	26.664
12 Apr 2021 - 12 Apr 2021 12 Apr 2021 - 12 Apr 2021	MINETEC	DATO' AWANG DAUD BIN AWANG PUTERA [DIR/CEO]  DATO' AWANG DAUD BIN AWANG PUTERA [SSH]	1,753	307,775	26.411
14 Apr 2021 - 14 Apr 2021	MISC	KUMPULAN WANG PERSARAAN (DIPERBADANKAN) (KWAP) [SSH]	150	224,240	5.02
12 Apr 2021 - 12 Apr 2021	MISC	EMPLOYEES PROVIDENT FUND BOARD [SSH]	409	494,768 494,359	11.08
09 Apr 2021 - 09 Apr 2021 12 Apr 2021 - 12 Apr 2021	MISC	EMPLOYEES PROVIDENT FUND BOARD [SSH]  KUMPULAN WANG PERSARAAN (DIPERBADANKAN) (KWAP) [SSH]	-1,671 206	224,090	5.02
08 Apr 2021 - 08 Apr 2021	MISC	EMPLOYEES PROVIDENT FUND BOARD [SSH]	-1,262	496,030	11.11
09 Apr 2021 - 09 Apr 2021 07 Apr 2021 - 07 Apr 2021	MISC	KUMPULAN WANG PERSARAAN (DIPERBADANKAN) (KWAP) [SSH]  EMPLOYEES PROVIDENT FUND BOARD [SSH]	-1,500	223,884 497,292	5.02
15 Apr 2021 - 15 Apr 2021	MSNIAGA	SHAPADU CAPITAL SDN. BHD. [SSH]	10	13,980	23.146
09 Apr 2021 - 09 Apr 2021	MUDA	DATUK WIRA LIM CHIUN CHEONG [DIR/CEO]	65	127,826	41.904
09 Apr 2021 - 09 Apr 2021 09 Apr 2021 - 09 Apr 2021	MUDA	DATUK WIRA LIM CHIUN CHEONG [SSH] PUAN SRI TEOW SOOK INN @ TEO AH KIANG [SSH]	65 65	127,826 127,826	41.90
09 Apr 2021 - 09 Apr 2021	MUDA	TAN SRI LIM GUAN TEIK [DIR/CEO]	65	127,826	41.903
09 Apr 2021 - 09 Apr 2021	MUDA	TAN SRI LIM GUAN TEIK [SSH]	65	127,826	41.903
12 Apr 2021 - 12 Apr 2021 08 Apr 2021 - 09 Apr 2021	MUHIBAH	FIL LIMITED AND PANDANUS PARTNERS L.P. [SSH] FIL LIMITED AND PANDANUS PARTNERS L.P. [SSH]	171 552	42,669 42,498	8.826 8.791
09 Apr 2021 - 09 Apr 2021	MYEG	EMPLOYEES PROVIDENT FUND BOARD [SSH]	1,143	266,288	7.371
08 Apr 2021 - 08 Apr 2021	MYEG MYEG	EMPLOYEES PROVIDENT FUND BOARD [SSH]  KUMPULAN WANG PERSARAAN (DIPERBADANKAN) [SSH]	1,255 -72	265,145 227,270	7.339 6.29
09 Apr 2021 - 09 Apr 2021 13 Apr 2021 - 13 Apr 2021	NESTLE	EMPLOYEES PROVIDENT FUND BOARD [SSH]	30	20,448	8.72
12 Apr 2021 - 12 Apr 2021	NESTLE	EMPLOYEES PROVIDENT FUND BOARD [SSH]	-23	20,418	8.707
09 Apr 2021 - 09 Apr 2021 08 Apr 2021 - 08 Apr 2021	NESTLE NESTLE	EMPLOYEES PROVIDENT FUND BOARD [SSH]  EMPLOYEES PROVIDENT FUND BOARD [SSH]	-6 26	20,441	8.717 8.72
07 Apr 2021 - 07 Apr 2021	NESTLE	EMPLOYEES PROVIDENT FUND BOARD [SSH]	26	20,422	8.709
12 Apr 2021 - 13 Apr 2021	NGGB	DATO' GAN KONG HIOK [SSH]	450	114,112	16.678
07 Apr 2021 - 08 Apr 2021 12 Apr 2021 - 12 Apr 2021	NGGB	DATO' GAN KONG HIOK [SSH]  MR TAN VEI TECK [SSH]	23,886	113,662 23,886	16.61° 5.033
14 Apr 2021 - 14 Apr 2021	OMESTI-PB	DATO' MAH SIEW KWOK [DIR/CEO]	164	20,189	18.96
12 Apr 2021 - 13 Apr 2021	OMESTI-PB	DATO' JAGANATH DEREK STEVEN SABAPATHY [DIR/CEO]	-250	524	0.492
09 Apr 2021 - 09 Apr 2021 12 Apr 2021 - 13 Apr 2021	OMESTI-PB OMESTI-WC	DATO' MAH SIEW KWOK [DIR/CEO]  DATO' JAGANATH DEREK STEVEN SABAPATHY [DIR/CEO]	1,300	20,024 3,106	18.812
15 Apr 2021 - 15 Apr 2021	ORIENT	DATUK LOH KIAN CHONG [DIR/CEO]	100	361,002	58.192
15 Apr 2021 - 15 Apr 2021	ORIENT	DATUK LOH KIAN CHONG [SSH]	100	361,002	58.192
12 Apr 2021 - 12 Apr 2021 09 Apr 2021 - 09 Apr 2021	ORIENT	EMPLOYEE PROVIDENT FUND BOARD [SSH]  EMPLOYEE PROVIDENT FUND BOARD [SSH]	-14 -32	60,410	9.738
08 Apr 2021 - 08 Apr 2021	ORIENT	EMPLOYEE PROVIDENT FUND BOARD [SSH]	-32	60,456	9.745
12 Apr 2021 - 13 Apr 2021 13 Apr 2021 - 13 Apr 2021	PA PADINI	MR TAN SENG KIAT [DIR/CEO]	-500 204	2,000	0.651 5.816
12 Apr 2021 - 12 Apr 2021	PADINI	EMPLOYEES PROVIDENT FUND BOARD [SSH]  EMPLOYEES PROVIDENT FUND BOARD [SSH]	352	38,263 38,059	5.785
08 Apr 2021 - 08 Apr 2021	PANAMY	MR KENJI KAMADA [DIR/CEO]	1	1	
09 Apr 2021 - 09 Apr 2021 08 Apr 2021 - 08 Apr 2021	PANTECH PANTECH	EMPLOYEES PROVIDENT FUND BOARD [SSH]  EMPLOYEES PROVIDENT FUND BOARD [SSH]	-811 -1,340	38,014	5.064
07 Apr 2021 - 07 Apr 2021	PANTECH	EMPLOYEES PROVIDENT FUND BOARD [SSH]	-1,420	39,354	5.242
13 Apr 2021 - 13 Apr 2021	PBBANK	EMPLOYEES PROVIDENT FUND BOARD [SSH]	58	2,865,690	14.76
12 Apr 2021 - 12 Apr 2021 08 Apr 2021 - 08 Apr 2021	PBBANK PBBANK	EMPLOYEES PROVIDENT FUND BOARD [SSH]  EMPLOYEES PROVIDENT FUND BOARD [SSH]	-220 1,677	2,865,631 2,865,851	14.76
07 Apr 2021 - 07 Apr 2021	PBBANK	EMPLOYEES PROVIDENT FUND BOARD [SSH]	-3,035	2,864,174	14.76
15 Apr 2021 - 15 Apr 2021	PCCS	MADAM TAN KWEE KEE [SSH]	200	98,046	46.06
15 Apr 2021 - 15 Apr 2021 15 Apr 2021 - 15 Apr 2021	PCCS	MR CHAN CHOO SING [DIR/CEO]  MR CHAN CHOO SING [SSH]	200	98,046 98,046	46.068
12 Apr 2021 - 12 Apr 2021	PCHEM	EMPLOYEES PROVIDENT FUND BOARD ("EPF BOARD") [SSH]	200	662,997	8.287
99 Apr 2021 - 09 Apr 2021	PCHEM	EMPLOYEES PROVIDENT FUND BOARD ("EPF BOARD") [SSH]	58 250	662,797	8.285
3 Apr 2021 - 08 Apr 2021 3 Apr 2021 - 13 Apr 2021	PCHEM PETDAG	EMPLOYEES PROVIDENT FUND BOARD ("EPF BOARD") [SSH] EMPLOYEES PROVIDENT FUND BOARD [SSH]	50	662,738 108,730	8.284 10.94
2 Apr 2021 - 12 Apr 2021	PETDAG	EMPLOYEES PROVIDENT FUND BOARD [SSH]	53	108,680	10.94
9 Apr 2021 - 09 Apr 2021 3 Apr 2021 - 13 Apr 2021	PETDAG PETGAS	EMPLOYEES PROVIDENT FUND BOARD [SSH]  EMPLOYEES PROVIDENT FUND BOARD ("EPF BOARD") [SSH]	62 179	108,628 256,687	10.93
2 Apr 2021 - 12 Apr 2021	PETGAS	EMPLOYEES PROVIDENT FUND BOARD ("EPF BOARD") [SSH]	195	256,508	12.97
9 Apr 2021 - 09 Apr 2021	PETGAS	EMPLOYEES PROVIDENT FUND BOARD ("EPF BOARD") [SSH]	126	256,313	12.95
8 Apr 2021 - 08 Apr 2021 8 Apr 2021 - 08 Apr 2021	PETGAS PETGAS	EMPLOYEES PROVIDENT FUND BOARD ("EPF BOARD") [SSH]  KUMPULAN WANG PERSARAAN (DIPERBADANKAN) (KWAP) [SSH]	800 60	256,187 209,960	12.94
9 Apr 2021 - 09 Apr 2021	PMETAL	PUAN SRI DATIN KHOO EE PHENG [SSH]	-5,400	1,572,981	38.95
9 Apr 2021 - 09 Apr 2021 9 Apr 2021 - 09 Apr 2021	PMETAL	TAN SRI DATO' KOON POH KEONG [DIR/CEO]	-5,400 -5,400	1,572,981	38.95 38.95
9 Apr 2021 - 09 Apr 2021 9 Apr 2021 - 09 Apr 2021	PMETAL PMETAL	TAN SRI DATO' KOON POH KEONG [SSH]  APLHA MILESTONE SDN BHD [SSH]	-5,400 -5,400	1,572,981 910,803	38.95 22.55
9 Apr 2021 - 09 Apr 2021	PMETAL	MR KOON POH MING [SSH]	-3,000	343,077	8.496
9 Apr 2021 - 09 Apr 2021 9 Apr 2021 - 09 Apr 2021	PMETAL PMETAL	MADAM ONG SOO FAN [SSH]  MR KOON POH MING [DIR/CEO]	-3,000 -3,000	343,077 343,077	8.496 8.496
9 Apr 2021 - 09 Apr 2021	PMETAL	MR KOON POH WENG [DIR/CEO]	-1,000	260,391	6.448
9 Apr 2021 - 09 Apr 2021	PMETAL	MR KOON POH WENG [SSH]	-1,000	260,391	6.448
9 Apr 2021 - 09 Apr 2021 9 Apr 2021 - 09 Apr 2021	PMETAL PMETAL	MADAM CHAN POH CHOO [SSH]  DATO' KOON POH TAT [DIR/CEO]	-1,000 -3,000	260,391 131,404	6.448 3.254
9 Apr 2021 - 09 Apr 2021	PMETAL	MR KOON POH KONG [DIR/CEO]	-1,000	95,281	2.359
3 Apr 2021 - 13 Apr 2021 2 Apr 2021 - 12 Apr 2021	PPB PPB	EMPLOYEES PROVIDENT FUND BOARD [SSH]	85	166,886	11.73
2 Apr 2021 - 12 Apr 2021 9 Apr 2021 - 09 Apr 2021	PPB PPB	EMPLOYEES PROVIDENT FUND BOARD [SSH]  EMPLOYEES PROVIDENT FUND BOARD [SSH]	98 156	166,801 166,703	11.72
8 Apr 2021 - 08 Apr 2021	PPB	EMPLOYEES PROVIDENT FUND BOARD [SSH]	105	166,548	11.70
7 Apr 2021 - 07 Apr 2021	PPB	EMPLOYEES PROVIDENT FUND BOARD [SSH]	-267 -10	166,442	11.7
4 Apr 2021 - 14 Apr 2021 2 Apr 2021 - 12 Apr 2021	PRESTAR PRESTAR	TUAN HAJI FADZLULLAH SHUHAIMI BIN SALLEH [DIR/CEO]  ENCIK MD NAHAR BIN NOORDIN [DIR/CEO]	-10	80	0.041
5 Apr 2021 - 15 Apr 2021	PRG	MR JI HAITAO [DIR/CEO]	500	1,417	0.33
4 Apr 2021 - 14 Apr 2021	PRIVA	PUAN HAIDA SHENNY BINTI HAZRI [DIR/CEO]	130	838	0.136
9 Apr 2021 - 12 Apr 2021 3 Apr 2021 - 13 Apr 2021	PRIVA PWF	DATO' MOHAMED SHARIL BIN MOHAMED TARMIZI [DIR/CEO]  DATO SERI TAN BOON PIN @ TAN AH BAH [SSH]	900 -658	11,900 3,026	1.938 6.91
3 Apr 2021 - 13 Apr 2021	PWF	TROPICAL CONSOLIDATED CORPORATION SDN BHD [SSH]	-658	3,026	6.91
3 Apr 2021 - 13 Apr 2021 8 Apr 2021 - 08 Apr 2021	PWF	TROPICAL TC BOY SDN BHD [SSH]  KUMPULAN WANG PERSARAAN (DIPERBADANKAN) [SSH]	-658 -42	3,026 27,172	6.91
3 Apr 2021 - 08 Apr 2021	QL	EMPLOYEES PROVIDENT FUND BOARD [SSH]	3	199,915	8.215
		EMPLOYEES PROVIDENT FUND BOARD [SSH]	1.45	100.012	8.214
2 Apr 2021 - 12 Apr 2021 2 Apr 2021 - 12 Apr 2021	QL QL	MR CHEAH JUW TECK [DIR/CEO]	-39	199,912 6,711	0.276



Notice Period is (11 Apr 2021 - 17 Apr 2021)		Bought /(Sold)	No. of Shares After		
Effective Change Date	Stock Name	Buyer/ Seller Name [Classification]	['000]	Trade   Total	['000] % Held
07 Apr 2021 - 07 Apr 2021	QL	EMPLOYEES PROVIDENT FUND BOARD [SSH]	-148	199,772	8.209
09 Apr 2021 - 09 Apr 2021 09 Apr 2021 - 09 Apr 2021	RGTBHD RGTBHD	SEE HAN LIONG [SSH] SEE TECK WAH [SSH]	-1,200 -1,200	96,699	14.829
13 Apr 2021 - 13 Apr 2021	RHBBANK	EMPLOYEES PROVIDENT FUND BOARD [SSH]	1,496	1,659,363	41.38
14 Apr 2021 - 14 Apr 2021 12 Apr 2021 - 12 Apr 2021	RHBBANK	KUMPULAN WANG PERSARAAN (DIPERBADANKAN) [SSH]  EMPLOYEES PROVIDENT FUND BOARD [SSH]	-116	245,275 1,657,867	6.117 41.343
09 Apr 2021 - 09 Apr 2021	RHBBANK	EMPLOYEES PROVIDENT FUND BOARD [SSH]	-128	1,657,984	41.346
08 Apr 2021 - 08 Apr 2021 08 Apr 2021 - 08 Apr 2021	RHBBANK	EMPLOYEES PROVIDENT FUND BOARD [SSH]  KUMPULAN WANG PERSARAAN (DIPERBADANKAN) [SSH]	-788 120	1,658,112 245,237	41.349 6.116
07 Apr 2021 - 07 Apr 2021	RHBBANK	EMPLOYEES PROVIDENT FUND BOARD [SSH]	-800	1,658,900	41.369
16 Apr 2021 - 16 Apr 2021 16 Apr 2021 - 16 Apr 2021	RHONEMA RHONEMA	DR LIM BAN KEONG [SSH]  DR LIM BAN KEONG [DIR/CEO]	25 25	100,815	50.192
14 Apr 2021 - 16 Apr 2021	RL	MR THIEN CHIET CHAI [DIR/CEO]	-4,150	23,128	8.115
14 Apr 2021 - 16 Apr 2021 12 Apr 2021 - 12 Apr 2021	RL SAPIND	MR THIEN CHIET CHAI [SSH]  MR KOH KOK HOOI [SSH]	-4,150 10	23,128 4,308	8.115 5.919
12 Apr 2021 - 12 Apr 2021	SCIB	ENCIK ROSLAND BIN OTHMAN [SSH]	-1,000	36,304	7.401
12 Apr 2021 - 12 Apr 2021 08 Apr 2021 - 08 Apr 2021	SCIB SCIB	ENCIK ROSLAND BIN OTHMAN [DIR/CEO]  ENCIK ROSLAND BIN OTHMAN [DIR/CEO]	-1,000 -1,000	36,304 37,304	7.401 7.604
08 Apr 2021 - 08 Apr 2021	SCIB	ENCIK ROSLAND BIN OTHMAN [SSH]	-1,000	37,304	7.604
14 Apr 2021 - 14 Apr 2021 13 Apr 2021 - 13 Apr 2021	SCICOM	DATO' JAGANATH DEREK STEVEN SABAPATHY [SSH]  DATO' JAGANATH DEREK STEVEN SABAPATHY [SSH]	-25 -100	18,074 18,099	5.085
12 Apr 2021 - 12 Apr 2021	SCICOM	DATO' JAGANATH DEREK STEVEN SABAPATHY [SSH]	-50	18,199	5.12
12 Apr 2021 - 14 Apr 2021 12 Apr 2021 - 14 Apr 2021	SCIENTX	MR LIM PENG JIN [DIR/CEO]  MR LIM PENG JIN [SSH]	1,017	871,333 871,241	56.194 56.188
12 Apr 2021 - 14 Apr 2021	SCIENTX	MR LIM PENG CHEONG [DIR/CEO]	1,017	824,599	53.179
12 Apr 2021 - 14 Apr 2021 12 Apr 2021 - 14 Apr 2021	SCIENTX SCIENTX	MR LIM PENG CHEONG [SSH] SCIENTEX INFINITY SDN BHD [SSH]	1,017	817,490 687,521	52.721 44.339
09 Apr 2021 - 09 Apr 2021	SCIENTX	MR LIM PENG JIN [DIR/CEO]	753	870,316	56.128
09 Apr 2021 - 09 Apr 2021	SCIENTX	MR LIM PENG CHEONG (DIRICEO)	753	870,224	56.122
09 Apr 2021 - 09 Apr 2021 09 Apr 2021 - 09 Apr 2021	SCIENTX SCIENTX	MR LIM PENG CHEONG [DIR/CEO] MR LIM PENG CHEONG [SSH]	1,232	823,582 816,473	53.114 52.655
12 Apr 2021 - 12 Apr 2021	SCOPE	MR YONG LOONG CHEN [DIR/CEO]	-513	102.555	25.22
13 Apr 2021 - 13 Apr 2021 13 Apr 2021 - 13 Apr 2021	SDS	MR TAN KIM SENG [SSH]  MR TAN KIM SENG [DIR/CEO]	-500 -500	102,592 102,592	25.28 25.28
13 Apr 2021 - 13 Apr 2021	SDS	MR TAN KIM CHAI [SSH]	-500	102,187	25.181
13 Apr 2021 - 13 Apr 2021 12 Apr 2021 - 12 Apr 2021	SDS	MR TAN KIM CHAI [DIR/CEO]  MR TAN YONG THYE [SSH]	-500 -100	102,187 20,790	25.181 5.123
09 Apr 2021 - 09 Apr 2021	SDS	DATO' ALBERT DING CHOO EARN [DIR/CEO]	-200	70	0.017
09 Apr 2021 - 09 Apr 2021	SERBADK SERBADK	EMPLOYEES PROVIDENT FUND BOARD [SSH]  EMPLOYEES PROVIDENT FUND BOARD [SSH]	213 900	374,939 374,727	10.107
08 Apr 2021 - 08 Apr 2021 07 Apr 2021 - 07 Apr 2021	SERBADK	KUMPULAN WANG PERSARAAN [SSH]	-830	192,885	5.2
06 Apr 2021 - 06 Apr 2021	SERBADK	EMPLOYEES PROVIDENT FUND BOARD [SSH]	-427	373,827	10.077
09 Apr 2021 - 09 Apr 2021 14 Apr 2021 - 14 Apr 2021	SIGN	DATO' CHOOI YOEY SUN [DIR/CEO]  KUMPULAN WANG PERSARAAN (DIPERBADANKAN) [SSH]	-7,213 -57	160 465,272	0.062 6.84
13 Apr 2021 - 14 Apr 2021	SIME	AMANAHRAYA TRUSTEES BERHAD - AMANAH SAHAM BUMIPUTERA [SSH]	-466	2,847,034	41.853
12 Apr 2021 - 12 Apr 2021 09 Apr 2021 - 09 Apr 2021	SIME	KUMPULAN WANG PERSARAAN (DIPERBADANKAN) [SSH]  AMANAHRAYA TRUSTEES BERHAD - AMANAH SAHAM BUMIPUTERA [SSH]	190 -3,026	465,329 2,847,500	6.84 41.859
09 Apr 2021 - 09 Apr 2021	SIME	KUMPULAN WANG PERSARAAN (DIPERBADANKAN) [SSH]	1,000	465,139	6.838
08 Apr 2021 - 08 Apr 2021	SIME	AMANAHRAYA TRUSTEES BERHAD - AMANAH SAHAM BUMIPUTERA [SSH]	-1,974	2,850,526	41.904
08 Apr 2021 - 08 Apr 2021 08 Apr 2021 - 09 Apr 2021	SIME	KUMPULAN WANG PERSARAAN (DIPERBADANKAN) [SSH]  EMPLOYEES PROVIDENT FUND BOARD [SSH]	-1,450 1,593	464,139 1,160,242	6.823 16.853
06 Apr 2021 - 07 Apr 2021	SIMEPLT	EMPLOYEES PROVIDENT FUND BOARD [SSH]	1,654	1,158,649	16.83
13 Apr 2021 - 13 Apr 2021 09 Apr 2021 - 09 Apr 2021	SIMEPROP	EMPLOYEES PROVIDENT FUND BOARD [SSH]  EMPLOYEES PROVIDENT FUND BOARD [SSH]	-1,000 -553	655,696 656,696	9.642 9.657
08 Apr 2021 - 08 Apr 2021	SIMEPROP	EMPLOYEES PROVIDENT FUND BOARD [SSH]	-201	657,248	9.665
07 Apr 2021 - 07 Apr 2021	SIMEPROP	EMPLOYEES PROVIDENT FUND BOARD [SSH]	-2,028 -200	657,450	9.668 15.481
13 Apr 2021 - 13 Apr 2021 13 Apr 2021 - 13 Apr 2021	SJC	DATO' SRI ANNE TEO [DIR/CEO] DATO' SRI ANNE TEO [SSH]	-200	6,275 6,275	15.481
12 Apr 2021 - 12 Apr 2021	SJC	DATO'SRI ANNE TEO [SSH]	-355	6,475	15.974
12 Apr 2021 - 12 Apr 2021 09 Apr 2021 - 09 Apr 2021	SJC	DATO' SRI ANNE TEO [DIR/CEO] DATO' SRI ANNE TEO [SSH]	-355 -825	6,475 6,830	15.974 16.85
09 Apr 2021 - 09 Apr 2021	SJC	DATO' SRI ANNE TEO [DIR/CEO]	-825	6,830	16.85
09 Apr 2021 - 09 Apr 2021 09 Apr 2021 - 09 Apr 2021	SJC	DATO' SRI ANNE TEO [DIR/CEO]  DATO' SRI ANNE TEO [SSH]	-850 -850	6,805 6,805	16.788 16.788
08 Apr 2021 - 08 Apr 2021	SJC	DATO' SRI ANNE TEO [DIR/CEO]	-850	7,655	18.885
08 Apr 2021 - 08 Apr 2021 14 Apr 2021 - 14 Apr 2021	SJC SKPRES	DATO' SRI ANNE TEO [SSH]  KUMPULAN WANG PERSARAAN (DIPERBADANKAN) [SSH]	-850 -900	7,655 120,956	18.885 9.677
09 Apr 2021 - 09 Apr 2021	SKPRES	KUMPULAN WANG PERSARAAN (DIPERBADANKAN) [SSH]	200	121,856	9.749
13 Apr 2021 - 13 Apr 2021 13 Apr 2021 - 13 Apr 2021	SLVEST	MR CHIAU HAW CHOON [SSH] MR CHIAU HAW CHOON [DIR/CEO]		166,962 166,962	26.337 26.337
13 Apr 2021 - 13 Apr 2021	SLVEST	DIVINE INVENTIONS SDN. BHD. [SSH]	-7,500	159,462	25.154
13 Apr 2021 - 13 Apr 2021	SLVEST	DATIN SERI WONG MEE LENG [SSH]	-7,500	159,462	25.154
13 Apr 2021 - 13 Apr 2021 13 Apr 2021 - 13 Apr 2021	SLVEST	DATUK SERI CHIAU BENG TEIK JP [SSH]  PP CHIN HIN REALTY SDN. BHD. [SSH]	-7,500 -7,500	159,462 159,462	25.154 25.154
13 Apr 2021 - 13 Apr 2021	SMILE	DATO DR WONG RUEN YUAN [SSH]	-3,000	137,663	54.977
13 Apr 2021 - 13 Apr 2021 13 Apr 2021 - 13 Apr 2021	SMILE	DATO DR WONG RUEN YUAN [DIR/CEO]  DATIN WONG CHIEN YUE [SSH]	-3,000 -3,000	137,663 137,184	54.977 47.635
13 Apr 2021 - 13 Apr 2021	SMILE	DATIN WONG CHIEN YUE [DIR/CEO]	-3,000	119,281	47.635
15 Apr 2021 - 15 Apr 2021 15 Apr 2021 - 15 Apr 2021	SNTORIA SNTORIA	DATO GAN KIM LEONG [DIR/CEO]  DATO GAN KIM LEONG [SSH]	17	298,641 298,641	53.551 53.551
16 Apr 2021 - 16 Apr 2021	SPRING-WA	MADAM KWAN CHIAN POH [DIR/CEO]	-6,977	111,672	67.162
16 Apr 2021 - 16 Apr 2021 13 Apr 2021 - 13 Apr 2021	SPRING-WA SPSETIA	MR LIM KOK ENG [DIR/CEO]  EMPLOYEES PROVIDENT FUND BOARD [SSH]	-6,977 -1,000	111,672 254,103	67.162 6.264
12 Apr 2021 - 12 Apr 2021	SPSETIA	EMPLOYEES PROVIDENT FUND BOARD [SSH] EMPLOYEES PROVIDENT FUND BOARD [SSH]	-660	254,103	6.288
09 Apr 2021 - 09 Apr 2021	SPSETIA	EMPLOYEES PROVIDENT FUND BOARD [SSH]	-139	255,764	6.305
08 Apr 2021 - 08 Apr 2021 07 Apr 2021 - 07 Apr 2021	SPSETIA SPSETIA	EMPLOYEES PROVIDENT FUND BOARD [SSH] EMPLOYEES PROVIDENT FUND BOARD [SSH]	-3,237 -582	255,902 259,140	6.308 6.388
14 Apr 2021 - 14 Apr 2021	SRIDGE	MR JONATHAN CHONG TEIK CHEH [SSH]	-500	12,222	7.216
09 Apr 2021 - 09 Apr 2021 08 Apr 2021 - 08 Apr 2021	SUNREIT	ANG TUN YOUNG [SSH] EMPLOYEES PROVIDENT FUND BOARD [SSH]	700 -217	52,608 518,584	6.738 15.14
13 Apr 2021 - 13 Apr 2021	SUNWAY	EMPLOYEES PROVIDENT FUND BOARD [SSH]	-1,066	461,559	9.44
12 Apr 2021 - 12 Apr 2021 09 Apr 2021 - 09 Apr 2021	SUNWAY	EMPLOYEES PROVIDENT FUND BOARD [SSH]  EMPLOYEES PROVIDENT FUND BOARD [SSH]	-1,059 -484	462,625 463,684	9.46 9.48
08 Apr 2021 - 09 Apr 2021 08 Apr 2021 - 08 Apr 2021	SUNWAY	EMPLOYEES PROVIDENT FUND BOARD [SSH] EMPLOYEES PROVIDENT FUND BOARD [SSH]	-605	464,168	9.48
07 Apr 2021 - 07 Apr 2021	SUNWAY	EMPLOYEES PROVIDENT FUND BOARD [SSH]	-717	464,773	9.51
09 Apr 2021 - 09 Apr 2021 09 Apr 2021 - 09 Apr 2021	SYF	DATO' SRI NG AH CHAI [SSH] DATO' SRI NG AH CHAI [DIR/CEO]	-43,000 -43,000	202,196	35.543 35.543
14 Apr 2021 - 14 Apr 2021	SYMLIFE	TAN SRI MOHAMED AZMAN BIN YAHYA [SSH]	-10,000	135,927	21.529
14 Apr 2021 - 14 Apr 2021 12 Apr 2021 - 12 Apr 2021	SYSCORP SYSCORP	MR LING CHIONG SIENG [SSH] MR LING CHIONG SIENG [SSH]	-287 -400	670,973 671,260	55.914 55.938
13 Apr 2021 - 13 Apr 2021	TAANN	EMPLOYEES PROVIDENT FUND BOARD [SSH]	82	36,785	8.351
12 Apr 2021 - 12 Apr 2021	TAANN	EMPLOYEES PROVIDENT FUND BOARD [SSH]	73	36,703	8.332
13 Apr 2021 - 13 Apr 2021 12 Apr 2021 - 12 Apr 2021	TAFI	CHUA LEE SENG [SSH]  EMPLOYEES PROVIDENT FUND BOARD [SSH]	-100 30	4,193 43,806	5.414
09 Apr 2021 - 09 Apr 2021	TAKAFUL	EMPLOYEES PROVIDENT FUND BOARD [SSH]	265	43,776	5.239
08 Apr 2021 - 08 Apr 2021 07 Apr 2021 - 07 Apr 2021	TAKAFUL TAKAFUL	EMPLOYEES PROVIDENT FUND BOARD [SSH]  EMPLOYEES PROVIDENT FUND BOARD [SSH]	99	43,511 43,412	5.207 5.195
14 Apr 2021 - 15 Apr 2021	TAMBUN	MR TEH KIAK SENG [DIR/CEO]	380	191,489	44.05
14 Apr 2021 - 15 Apr 2021	TAMBUN	MR TEH KIAK SENG [SSH]	380	191,489	0.000
15 Apr 2021 - 15 Apr 2021 15 Apr 2021 - 15 Apr 2021	TASCO TASCO	MR LEE CHECK POH [SSH]  REAL FORTUNE PORTFOLIO SDN. BHD. [SSH]	500	79,144 79,144	9.893 9.893
,,,,,,,,,,,,,,,,,,,,,,,,,,,,,,,,,,,,,,,					

	Stock		Bought / (Sold)	No. of Sha	
Effective Change Date	Name	Buyer/ Seller Name [Classification]	[000]	Trade Total	['000]
15 Apr 2021 - 15 Apr 2021	TASCO	MR LEE CHECK POH [DIR/CEO]	Total 500	79,144	9.893
16 Apr 2021 - 16 Apr 2021	TAWIN	MR LIM AIK GEE [SSH]	-40,863	39,137	4.607
16 Apr 2021 - 16 Apr 2021 16 Apr 2021 - 16 Apr 2021	TAWIN	TRILLION OSCAR SDN. BHD. [SSH] TRILLION OSCAR SDN. BHD. [SSH]	-40,863 -40,863	31,137	3.665
16 Apr 2021 - 16 Apr 2021	TAWIN	MR LIM AIK GEE [SSH]	-40,863		
14 Apr 2021 - 14 Apr 2021	TAWIN	DATO' SRI NGU TIENG UNG JP [DIR/CEO]	50,928	154,238	19.34
14 Apr 2021 - 14 Apr 2021	TAWIN	DATO/ SRI NGU TIENG UNG JP [SSH]	50,928	154,238	19.34
14 Apr 2021 - 14 Apr 2021 14 Apr 2021 - 14 Apr 2021	TAWIN	DATO' YEO BOON LEONG JP [SSH]  DATO' YEO BOON LEONG JP [DIR/CEO]	50,928 50,928	149,741 149,741	19.65
14 Apr 2021 - 14 Apr 2021	TAWIN	MR TAN POO CHUAN [SSH]	50,928	86,641	10.86
14 Apr 2021 - 14 Apr 2021	TAWIN	TRIAD CAPITAL SDN. BHD. [SSH]	50,928	86,641	10.86
14 Apr 2021 - 14 Apr 2021 14 Apr 2021 - 14 Apr 2021	TAWIN	MR TAN POO CHUAN [DIR/CEO]  DATO' YEO BOON LEONG JP [DIR/CEO]	-61,315	86,641	10.86
14 Apr 2021 - 14 Apr 2021	TAWIN	DATO' SRI NGU TIENG UNG JP [DIR/CEO]	-50,928		
14 Apr 2021 - 14 Apr 2021	TAWIN	MR TAN POO CHUAN [DIR/CEO]	-50,928		
09 Apr 2021 - 09 Apr 2021 09 Apr 2021 - 09 Apr 2021	TAWIN	DATO' YEO BOON LEONG JP [SSH]  DATO' YEO BOON LEONG JP [DIR/CEO]	500	98,814 98,814	12.39
09 Apr 2021 - 09 Apr 2021	TAWIN	ASIA POLY HOLDINGS BERHAD [SSH]	500	56,100	7.037
12 Apr 2021 - 14 Apr 2021	TCHONG	DATO' (DR) KHOR SWEE WAH @ KOH BEE LENG [DIR/CEO]	194	322,138	49.39
12 Apr 2021 - 14 Apr 2021 12 Apr 2021 - 14 Apr 2021	TCHONG	DATO' TAN HENG CHEW [DIR/CEO]  DATO' TAN HENG CHEW [SSH]	194	322,138 307,578	49.39
07 Apr 2021 - 09 Apr 2021	TCHONG	DATO TAN HENG CHEW [DIR/CEO]	76	321,944	49.36
07 Apr 2021 - 09 Apr 2021	TCHONG	DATO' (DR) KHOR SWEE WAH @ KOH BEE LENG [DIR/CEO]	76	321,944	49.36
07 Apr 2021 - 09 Apr 2021	TCHONG	DATO' TAN HENG CHEW [SSH]	76	307,384	47.13
15 Apr 2021 - 15 Apr 2021 13 Apr 2021 - 13 Apr 2021	TCS	MR OOI GUAN HOE [DIR/CEO]  MR OOI GUAN HOE [DIR/CEO]	50	450 350	0.25
13 Apr 2021 - 15 Apr 2021	TIMECOM	MR PATRICK CORSO [SSH]	-181	178,878	29.5
13 Apr 2021 - 15 Apr 2021	TIMECOM	MR PATRICK CORSO [DIR/CEO]	-181	178,878	29.58
13 Apr 2021 - 13 Apr 2021 12 Apr 2021 - 12 Apr 2021	TIMECOM	KUMPULAN WANG PERSARAAN (DIPERBADANKAN) ("KWAP") [SSH]  EMPLOYEES PROVIDENT FUND BOARD [SSH]	-110 34	34,074 70,608	5.635
09 Apr 2021 - 09 Apr 2021	TIMECOM	EMPLOYEES PROVIDENT FUND BOARD [SSH]	-43	70,608	11.6
12 Apr 2021 - 12 Apr 2021	TIMECOM	KUMPULAN WANG PERSARAAN (DIPERBADANKAN) ("KWAP") [SSH]	-45	34,183	5.65
08 Apr 2021 - 08 Apr 2021	TIMECOM	EMPLOYEES PROVIDENT FUND BOARD [SSH]	-6	70,617	11.6
09 Apr 2021 - 09 Apr 2021 07 Apr 2021 - 07 Apr 2021	TIMECOM	KUMPULAN WANG PERSARAAN (DIPERBADANKAN) ("KWAP") [SSH]  EMPLOYEES PROVIDENT FUND BOARD [SSH]	298 -45	34,228 70,623	11.6
12 Apr 2021 - 12 Apr 2021	TIMWELL	MADAM AGNES SOEI-TIN LAMEY [DIR/CEO]	10	6,018	6.75
12 Apr 2021 - 12 Apr 2021	TIMWELL	MADAM AGNES SOEI-TIN LAMEY [SSH]	10	6,018	6.75
15 Apr 2021 - 15 Apr 2021 13 Apr 2021 - 13 Apr 2021	TM	KHAZANAH NASIONAL BERHAD [SSH]  EMPLOYEE PROVIDENT FUND BOARD (EPF BOARD) [SSH]	-53,800 1,353	758,726 666,567	17.6
15 May 2020 - 15 May 2020	TM	KHAZANAH NASIONAL BERHAD [SSH]	-53,800	758,726	20.1
14 Apr 2021 - 14 Apr 2021	TM	KUMPULAN WANG PERSARAAN (DIPERBADANKAN) [SSH]	9	341,463	9.04
13 Apr 2021 - 13 Apr 2021 12 Apr 2021 - 12 Apr 2021	TM	KUMPULAN WANG PERSARAAN (DIPERBADANKAN) [SSH]	-2,078 879	341,455	9.04
09 Apr 2021 - 09 Apr 2021	TM	EMPLOYEE PROVIDENT FUND BOARD (EPF BOARD) [SSH]  EMPLOYEE PROVIDENT FUND BOARD (EPF BOARD) [SSH]	891	665,214 664,335	17.6
12 Apr 2021 - 12 Apr 2021	TM	KUMPULAN WANG PERSARAAN (DIPERBADANKAN) [SSH]	-1,265	343,533	9.10
09 Apr 2021 - 09 Apr 2021	TM	KUMPULAN WANG PERSARAAN (DIPERBADANKAN) [SSH]	240	344,798	9.13
08 Apr 2021 - 08 Apr 2021 07 Apr 2021 - 07 Apr 2021	TM	EMPLOYEE PROVIDENT FUND BOARD (EPF BOARD) [SSH]  EMPLOYEE PROVIDENT FUND BOARD (EPF BOARD) [SSH]	2,553	663,444 660,891	17.5
16 Mar 2021 - 16 Mar 2021	TNLOGIS	MR CHANG CHU SHIEN [DIR/CEO]	100	1,950	0.37
13 Apr 2021 - 13 Apr 2021	TNLOGIS	MR CHANG CHU SHIEN [DIR/CEO]	50	1,850	0.36
09 Apr 2021 - 09 Apr 2021 09 Apr 2021 - 09 Apr 2021	TOPGLOV	PUAN SRI TONG SIEW BEE [SSH] PUAN SRI TONG SIEW BEE [DIR/CEO]		2,827,048	35.3
09 Apr 2021 - 09 Apr 2021	TOPGLOV	TAN SRI DR LIM WEE CHAI [SSH]		2,827,048	35.3
09 Apr 2021 - 09 Apr 2021	TOPGLOV	TAN SRI DR LIM WEE CHAI [DIR/CEO]		2,827,048	35.3
09 Apr 2021 - 09 Apr 2021	TOPGLOV	MR LIM HOOI SIN [DIR/CEO]		2,826,848	35.3
09 Apr 2021 - 09 Apr 2021 09 Apr 2021 - 09 Apr 2021	TOPGLOV	MR LIM HOOI SIN [SSH]  MR LIM JIN FENG [SSH]	12,000	2,826,848	35.3
09 Apr 2021 - 09 Apr 2021	TOPGLOV	DATUK NORIPAH BINTI KAMSO [DIR/CEO]	15	125	0.00
14 Apr 2021 - 14 Apr 2021	TSH	TAN AIK PEN [SSH]	400	218,749	15.8
14 Apr 2021 - 14 Apr 2021 13 Apr 2021 - 13 Apr 2021	TSH	TAN AIK PEN [DIR/CEO]  TAN AIK PEN [SSH]	400	218,749 218,349	15.8
13 Apr 2021 - 13 Apr 2021	TSH	TAN AIK PEN [DIR/CEO]	400	218,349	15.8
12 Apr 2021 - 12 Apr 2021	TSH	TAN AIK PEN [SSH]	500	217,949	15.7
12 Apr 2021 - 12 Apr 2021	TSH	TAN AIK PEN [DIR/CEO]	500	217,949	15.7
09 Apr 2021 - 09 Apr 2021 14 Apr 2021 - 14 Apr 2021	TSH UMSNGB	TAN AIK PEN [SSH]  MR DEE KOK YONG [DIR/CEO]	300 13	217,449	0.06
14 Apr 2021 - 14 Apr 2021	UMW	AMANAHRAYA TRUSTEES BERHAD-AMANAH SAHAM BUMIPUTERA [SSH]	-891	503,163	43.0
13 Apr 2021 - 13 Apr 2021	UMW	EMPLOYEES PROVIDENT FUND BOARD [SSH]	300	152,128	13.0
14 Apr 2021 - 14 Apr 2021	UMW	KUMPULAN WANG PERSARAAN (DIPERBADANKAN) (KWAP) [SSH]  AMANAHRAYA TRUSTEES BERHAD-AMANAH SAHAM BUMIPUTERA ISSHI	968	95,750 504,053	8.19 43.1
13 Apr 2021 - 13 Apr 2021 13 Apr 2021 - 13 Apr 2021	UMW	AMANAHRAYA TRUSTEES BERHAD-AMANAH SAHAM BUMIPUTERA [SSH]  KUMPULAN WANG PERSARAAN (DIPERBADANKAN) (KWAP) [SSH]	150	504,053 94,782	8.11
12 Apr 2021 - 12 Apr 2021	UMW	EMPLOYEES PROVIDENT FUND BOARD [SSH]	82	151,828	12.9
09 Apr 2021 - 09 Apr 2021	UMW	EMPLOYEES PROVIDENT FUND BOARD [SSH]	200	151,746	12.9
12 Apr 2021 - 12 Apr 2021 08 Apr 2021 - 08 Apr 2021	UMW	KUMPULAN WANG PERSARAAN (DIPERBADANKAN) (KWAP) [SSH]  EMPLOYEES PROVIDENT FUND BOARD [SSH]	70	94,632 151,546	8.1 12.9
09 Apr 2021 - 09 Apr 2021	UMW	KUMPULAN WANG PERSARAAN (DIPERBADANKAN) (KWAP) [SSH]	180	94,562	8.09
08 Apr 2021 - 08 Apr 2021	UMW	KUMPULAN WANG PERSARAAN (DIPERBADANKAN) (KWAP) [SSH]	520	94,382	8.07
13 Apr 2021 - 13 Apr 2021	UTDPLT	EMPLOYEES PROVIDENT FUND BOARD [SSH]	-109 -65	55,353 55,463	13.3
12 Apr 2021 - 12 Apr 2021 09 Apr 2021 - 09 Apr 2021	UTDPLT	EMPLOYEES PROVIDENT FUND BOARD [SSH]  EMPLOYEES PROVIDENT FUND BOARD [SSH]	-65 -5	55,463 55,528	13.3
08 Apr 2021 - 08 Apr 2021	UTDPLT	EMPLOYEES PROVIDENT FUND BOARD [SSH]	-108	55,533	13.3
07 Apr 2021 - 07 Apr 2021	UTDPLT	EMPLOYEES PROVIDENT FUND BOARD [SSH]	-70	55,641	13.4
13 Apr 2021 - 15 Apr 2021 14 Apr 2021 - 14 Apr 2021	VS VS	DATO' CHANG LIK SEAN [DIR/CEO]  KUMPULAN WANG PERSARAAN [SSH]	-1,000	200 166,515	0.01 8.84
13 Apr 2021 - 13 Apr 2021	VS	KUMPULAN WANG PERSARAAN [SSH]	-2,000	167,515	8.89
13 Apr 2021 - 15 Apr 2021	VS	DATO' CHANG LIK SEAN [DIR/CEO]	250	250	0.01
12 Apr 2021 - 12 Apr 2021 09 Apr 2021 - 09 Apr 2021	VS VS	KUMPULAN WANG PERSARAAN [SSH]  KUMPULAN WANG PERSARAAN [SSH]	-1,000 -251	169,515 170,515	9.00
08 Apr 2021 - 08 Apr 2021	VS	KUMPULAN WANG PERSARAAN [SSH]	-1,000	170,766	9.07
14 Apr 2021 - 14 Apr 2021	WONG	MR YONG LOY HUAT [DIR/CEO]	-115	21,906	19.9
14 Apr 2021 - 14 Apr 2021	WONG	MR YONG LOV HUAT [DIR/CEO]	-115	21,906	19.9
12 Apr 2021 - 12 Apr 2021 12 Apr 2021 - 12 Apr 2021	WONG	MR YONG LOY HUAT [DIR/CEO]  MR YONG LOY HUAT [SSH]	-120 -120	22,021	20.0
13 Apr 2021 - 13 Apr 2021	WPRTS	EMPLOYEES PROVIDENT FUND BOARD [SSH]	239	224,414	6.58
13 Apr 2021 - 13 Apr 2021	WPRTS	KUMPULAN WANG PERSARAAN (DIPERBADANKAN) [SSH]	500	190,088	5.57
12 Apr 2021 - 12 Apr 2021	WPRTS WTHORSE	EMPLOYEES PROVIDENT FUND BOARD [SSH]  URUSHARTA JAMAAH SDN. BHD. [SSH]	170 -367	224,175 17,871	7.84
12 Apr 2021 - 12 Apr 2021 09 Apr 2021 - 09 Apr 2021	WTHORSE	URUSHARTA JAMAAH SDN. BHD. [SSH]	-36/	17,871	8.00
12 Apr 2021 - 13 Apr 2021	WZSATU	MR ONG LEE VENG @ ONG CHUAN HENG [SSH]	-3,934	30,000	5.86
12 Apr 2021 - 12 Apr 2021	YBS	MUSHARAKA TECH VENTURE SDN BHD [SSH]	-500	24,500	9.99
09 Apr 2021 - 09 Apr 2021 13 Apr 2021 - 13 Apr 2021	YBS	MUSHARAKA TECH VENTURE SDN BHD [SSH]  EMPLOYEES PROVIDENT FUND BOARD [SSH]	-224 500	25,000 163,389	10.2
13 Apr 2021 - 13 Apr 2021 12 Apr 2021 - 12 Apr 2021	YINSON	EMPLOYEES PROVIDENT FUND BOARD [SSH]  EMPLOYEES PROVIDENT FUND BOARD [SSH]	270	162,889	15.3
09 Apr 2021 - 09 Apr 2021	YINSON	EMPLOYEES PROVIDENT FUND BOARD [SSH]	500	162,619	15.2
12 Apr 2021 - 12 Apr 2021	YINSON	KUMPULAN WANG PERSARAAN (DIPERBADANKAN) [SSH]	-54	104,607	9.81
08 Apr 2021 - 08 Apr 2021 09 Apr 2021 - 09 Apr 2021	YINSON	EMPLOYEES PROVIDENT FUND BOARD [SSH]  KUMPULAN WANG PERSARAAN (DIPERBADANKAN) [SSH]	300 -483	162,119 104,661	9.82
07 Apr 2021 - 07 Apr 2021	YINSON	EMPLOYEES PROVIDENT FUND BOARD [SSH]	286	161,819	15.1
					38.6



#### **Boustead Holdings Berhad**

The Board of Boustead Holdings Berhad (BSTEAD) is pleased to announce that on 19 April 2021, the Company entered a Memorandum of Understanding with Next Generation Oil Sdn Bhd. Next Gen is the A-MAP technology owner and the largest commercial algae plantation owner and cultivator in the world. Next Gen has the capacity and knowledge to scale up the plantation to produce Crude Algae Oil and has ready markets for the uptake of the Crude Algae Oil produced by Next Gen. Having cultivated a new plantation method with a potential of high yielding results



and returns from their plantations, Next Gen is exploring opportunities to increase the plantation to large scale plantation within Malaysia. The purpose of the MOU is to strengthen, promote and develop the partnership co-operation between BHB and Next Gen on the basis of equality and mutual benefit.



#### CapitaLand Malaysia Mall Trust

CapitaLand Malaysia Mall REIT Management Sdn. Bhd, the manager of CapitaLand Malaysia Mall Trust (CMMT), announced a net property income (NPI) of RM24.9 million for the quarter ended 31 March 2021 (1Q 2021), 36.7% lower than the same period last year. This mainly reflected the effect of the nationwide Movement Control Order (MCO) that was reintroduced in January 2021 to contain the spread of COVID-19. Distributable income for 1Q 2021 was RM7.6 million and distribution per unit (DPU) was 0.36 sen.





#### **HSS Engineers** Berhad

HSS Engineers Berhad (HSSEB) wishes to announce that, HSS Integrated Sdn Bhd, an associate of HEB, has accepted

a "Surat Setuju Terima" from the Government of Malaysia appointing HSSI for "Project Management Consultant Bagi Fasa 1 Projek Lebuhraya Pan Borneo Sabah". Contract value is at RM 144,905,300.00. Contract duration is 63 months and the date of commencement was on 1st April 2021. The Contract is expected to contribute positively to the revenue, earnings and net assets of HEB Group for financial years ending 31 December 2021 to 31 December 2026. The Contract will not have any impact on the share capital and/or shareholding structure of HEB.



#### KKB Engineering Berhad

The Board of Directors of KKB Engineering Berhad (KKB) is pleased to announce that the first and final single tier dividend of 4 sen per ordinary share. Ex-date is on 24th May 2021, entitlement date is on 25th May 2021 for financial year end 31st Dec 2020.





#### **KLCC REIT Management** Sdn Bhd

The Board of Directors of KLCC REIT Management Sdn Bhd (KLCC REIT) is pleased to announce that the resolution set out in

the Notice of 8th AGM of KLCC REIT dated 19 March 2021, was duly passed with the required votes cast by the unitholders of KLCC REIT on a poll via Remote Participation and Voting at https://tiih.online. The 8th AGM of KLCC REIT was held concurrently with the 18th AGM of KLCC Property Holdings Berhad on 22 April 2021. Result of the poll was validated by the appointed Independent Scrutineer, BDO Consulting Sdn Bhd.



#### **Over 5 trading days**



ShareInvestor WebPro (www.shareinvestor.com/my)

1. Price > Stock Prices

2. Select Market: NASDAQ / NYSE / IDX / SET / HKEX / SGX (One bourse at a time)

3. select Stocks Tab

4. select Ranking Top Gainers or Top Losers (Over 5 Trading Days)

5. Mouse over Column Layout > select Edit Customs > select Name > select Last Done Price > select 5 Days Change > select 52 Weeks High > select 52 Weeks Low > Mouse Over Column Layout > select Custom

#### NASDAQ (USD)

Top Gainers						
Name	Last Done	Change Over 5 Days	52 Weeks High	52 Weeks Low		
INTUITIVE SURGICAL INC	859.660	+54.940	826.810	488.000		
POOL CORPORATION	410.460	+36.030	401.290	183.020		
SOLAREDGE TECHNOLOGIES INC	274.700	+18.680	377.000	85.690		
SHOCKWAVE MEDICAL INC	158.310	+18.310	146.070	34.820		
IDEXX LABORATORIES INC	546.260	+17.800	573.990	256.425		

Top Losers				
Name	Last Done	Change Over 5 Days	52 Weeks High	52 Weeks Low
MICROSTRATEGY	598.200	-141.950	1,315.000	109.640
BOOKING HOLDINGS INC	2,347.050	-86.160	2,489.410	1,303.250
AMAZON COM INC	3,309.040	-90.400	3,552.250	2,256.380
NVIDIA CORP	594.010	-51.480	648.566	267.110
NETFLIX INC	508.780	-40.440	593.288	393.600

#### NYSE (USD)

#### **Top Gainers**

Name	Last Done	Change Over 5 Days	52 Weeks High	52 Weeks Low
CABLE ONE INC	1,852.470	+48.380	2,326.800	1,680.000
RH	654.360	+39.610	663.210	122.642
METTLER-TOLEDO INTERNATIONAL INC	1,301.560	+39.600	1,314.280	661.320
KANSAS CITY SOUTHERN	296.580	+37.940	299.700	122.350
WHITE MOUNTAINS INSURANCE GROUP	1,199.750	+36.420	1,267.520	752.100

#### **Top Losers**

Name	Last Done	Change Over 5 Days	52 Weeks High	52 Weeks Low
BERKSHIRE HATHAWAY INC	405,901.000	-3,349.000	410,748.010	250,926.020
SHOPIFY INC	1,096.640	-111.700	1,499.750	595.030
TEXAS PACIFIC LAND CORPORATION	1,467.000	-107.180	1,710.500	427.690
CHIPOTLE MEXICAN GRILL	1,480.000	-62.390	1,579.520	834.178
HAEMONETICS CORP	67.700	-50.860	142.110	66.273

#### IDX (Rupiah)

Тор	Gainers
-----	---------

Name	Last Done	Change Over 5 Days	52 Weeks High	52 Weeks Low
JEMBO CABLE COMPANY TBK.	7,775.000	+1275.000	7,000.000	4,810.000
TIGARAKSA SATRIA TBK.	9,150.000	+1100.000	10,200.000	4,900.000
PERDANA BANGUN PUSAKA TBK	1,265.000	+845.000	630.000	274.000
LINK NET TBK.	4,100.000	+790.000	4,250.000	1,755.000
INDO KORDSA TBK.	5,325.000	+775.000	7,425.000	3,950.000

#### **Top Losers**

•				
Name	Last Done	Change Over 5 Days	52 Weeks High	52 Weeks Low
SOLUSI TUNAS PRATAMA TBK.	6,200.000	-700.000	4,850.000	2,800.000
BANK MASPION INDONESIA TBK.	1,630.000	-580.000	2,510.000	230.000
ASTRA AGRO LESTARI TBK.	9,475.000	-500.000	13,350.000	5,375.000
CHANDRA ASRI PETROCHEMICAL TBK.	10,275.000	-500.000	11,350.000	6,275.000
SEMEN INDONESIA (PERSERO) TBK.	10,325.000	-500.000	13,000.000	6,575.000

#### SET (Thai Baht)

#### **Top Gainers**

Name	Last Done	Change Over 5 Days	52 Weeks High	52 Weeks Low
SCC	430.000	+24.000	436.000	320.000
AEONTS	232.000	+16.000	276.000	95.750
DELTA	381.000	+14.000	838.000	38.750
BFIT	44.000	+11.750	50.250	24.300
ALUCON	194.500	+11.500	196.000	125.000

#### **Top Losers**

Name	Last Done	Change Over 5 Days	52 Weeks High	52 Weeks Low
OHTL	324.000	-26.000	500.000	308.000
TOPP	199.000	-21.000	232.000	158.000
METCO	307.000	-11.000	340.000	121.000
GYT	241.000	-8.000	249.000	191.000
CHOTI	69.000	-4.000	78.750	59.000

#### HKEX (HKD)

#### **Top Gainers**

Top Camers				
Name	Last Done	Change Over 5 Days	52 Weeks High	52 Weeks Low
CANSINOBIO-B	330.400	+58.600	450.000	140.000
OOIL	134.000	+26.900	153.000	30.100
IRICO NEWEN-NEW	23.950	+22.700	56.000	1.250
ASM PACIFIC	122.900	+21.500	130.400	68.700
SUNNY OPTICAL	196.300	+16.000	241.800	101.100

Top Losers				
Name	Last Done	Change Over 5 Days	52 Weeks High	52 Weeks Low
ZAI LAB-SB	1,237.000	-41.000	1,509.000	602.000
YUM CHINA-S	455.200	-12.800	506.000	385.600
BABA-SW	221.400	-12.400	309.400	186.900

174.400

291.400

199.600

422.800

-9.600

-9.600

173.900

226.000

#### SGX (SGD)

#### **Top Gainers**

- P				
Name	Last Done	Change Over 5 Days	52 Weeks High	52 Weeks Low
SGX	10.530	+0.270	10.640	7.960
AEI^	1.460	+0.210	1.000	0.605
SEMBCORP IND	2.180	+0.200	2.240	0.685
DAIRYFARM USD	4.340	+0.160	5.170	3.720
NANOFILM	5.280	+0.160	5.500	2.750

#### **Top Losers**

**AUTOHOME-S** 

JD-SW

1 op 2000.0				
Name	Last Done	Change Over 5 Days	52 Weeks High	52 Weeks Low
JMH USD	63.940	-0.430	68.880	37.370
SIA	5.050	-0.290	5.780	3.200
VENTURE	20.230	-0.260	21.210	15.010
SATS	4.100	-0.180	4.590	2.600
SHANGHAI TURBO	0.650	-0.150	1.000	0.400