# Invest

A free weekly e-Publication by SHAREINVESTOR.com

FRIDAY 16 JULY 2021



- O2 CLIMATE CONCERNS NOW AN INEVITABLE PART OF BUSINESS
- 04 LEADERBOARD
- 06 BEHIND THE ACTION
- 08 FROM THE OBSERVER

- 10 SHARIAH HOT STOCKS
- 11 CAREERS AT SHAREINVESTOR
- 12 SHARIAH MOMENTUM UP STOCKS
- 13 нот этоскэ
- 14 UP TRENDING STOCKS

- 15 GROWTH STOCKS
- 16 DIVIDEND STOCKS
- 17 LONG COMPANIES
- 18 INSIDER ACTIVITY
- 22 INVESTOR RELATIONS
- 23 REGIONAL MARKETS

AUREO
GALLERY

JUSARTBANK

GOLD ART

your alternative investment asset

PLAY

Explore Your Options →



Invest with Knowledge

#### **Corporate**

Managing Director (Malaysia) | Edward Stanislaus & Publisher edward@shareinvestor.com

#### **Sales & Marketing**

Director

| Elizabeth Tan

elizabeth.tan@shareinvestor.com

**Online IR** Manager

| Letticia Wong

letticia.wong@shareinvestor.com

**Advertising & Sponsorship Sales** 

Manager

| Sharon Lee sharon.lee@shareinvestor.com

#### Market Data Analytics: (marketdata.my@shareinvestor.com)

**Account Manager** 

| Heidee Ahmad

heidee.ahmad@shareinvestor.com Assistant Manager

| Foo Yong Jui yongjui.foo@shareinvestor.com

Coordinator | Watie Nordin

#### **Market Data Analytics & Editorial**

Data Analyst Market Data & | Evelyn Yong

Media Coordinator

| Silas Emmanuel Joseph silas.ioseph@shareinvestor.com

#### **Marketing Communications** Marcomm Manager

| Danny Ng

#### **Creative & Design**

Manager Asst. Manager Web Developer | Andric See | Ivy Yap | Nurul Atiqah

| Aiman Jasmin | Izwan Rusli | Hamed Bohloul

#### **IT Apps**

Project Manager Sr. Software Engineer Software Engineer

| Amir Yusoff | Mohd. Qasem | Lian Kok Keong

#### Finance, Admin & HR

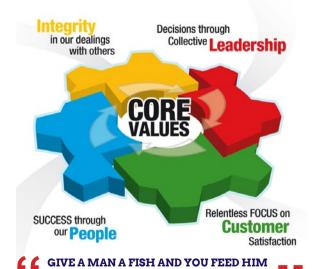
Manager

| Shireen Goh

**Accounts Executive** | Jessie Ho

#### **Shareinvestor Holdings**

Chairman | Patrick Daniel **Group CEO** | Christopher Lee | Lim Dau Hee **Group COO Group CFO** | Teo Siew May



FOR A DAY; TEACH A MAN TO FISH AND YOU FEED HIM FOR A LIFETIME

**SI Portal.com Sdn Bhd** (200001023956) (526564-M) Unit No. DF2-07-03A. Level 7, Persoft Tower, 6B Persiaran Tropicana,

47410 Petaling Jaya, Selangor Darul Ehsan.

Hotline : 603 7803 1791 Mobile : 011 6343 8939 : 603 7803 1792

Website: www.ShareInvestor.com.my www.ShareInvestorHoldings.com www.Facebook.com/ShareInvestorMalaysia

**ADVERTISEMENT ENQUIRY** 

## Climate concerns now an inevitable part of business

ccording to Climate Governance Malaysia founding member Datin Seri Sunita Rajakumar, addressing climate change is set to be part of doing business as concerns from investors, governments and regulators grow. Businesses need to be responsible and accountable because allocators of capital - bankers, investors and insurers - need this level of transparency as they are deciding where the capital is going. The first step for business to address is by establishing climate disclosure and reporting. In a presentation "Auditors role in understanding climate change" during the Governance in Audit virtual forum organised by the Institute of Internal Auditors Malaysia, she said that absence of such information in the annual report will be taken as a proxy to the quality of management and board. Domestically, Bank Negara Malaysia's stance on the issue is clear as it outlined climate change is far reaching in breadth and magnitude - foreseeable and irreversible - there is a need to act now. In a taxonomy published on April 30, 2020, it stated that there is a clear link between physical risk drivers and systemic risk on the financial system, and the regulator can map out how exactly this is going to be affected. One of the things recognised is carbon pricing, a classic market failure in which the cost of pollution is borne by society at large globally but the profits accrue to the polluters. Pricing this pollutant is going to be important but the government needs to create an enabling environment. In regard to carbon pricing, the European Union announced on Wednesday that it will introduce a border carbon tax to imports into the customs union as part of its ambitions to be carbon neutral by 2050. The region does not want to be accused of outsourcing its climate ambitions to countries that have zero controls. The carbon pricing approach is not limited to governments alone, as global reinsurer Swiss Re has introduced an internal carbon levy of US\$100 per tonne in 2021 which will be increased to US\$200 per tonne by 2030. The levy will fund compensation of residual operational emissions through highquality carbon removal projects. Its group CEO Christian Mumenthaler was quoted as saying that the move is proof of its climate action component of the company's sustainability strategy and underscores its belief that leading companies can and must propel climate protection beyond mere compliance with current regulations. This move as an indicator to ascertain whether a business is still profitable with the changing climate. This is why shadow pricing is important, as it establishes how resilient you are to the inevitable price of carbon. In a report assessing climate change impact of 48 countries by Swiss Re, Malaysia was second last in terms of climate resilience. as it is vulnerable to extreme weather events and has a low adaptive capacity. On a baseline scenario of a 2-2.6°C temperature rise, the report found Malaysia, Thailand and the Philippines would lose 33-36% of GDP by 2048, as a result from the growing adverse impacts such as reductions in labour and agricultural productivity. Another way of

looking at this is our sovereign ratings is going

to be affected, and the estimation is at least six notches of downgrade, which will affect our cost of funding and weaken the currency. It is important for Malaysia to make headways into addressing climate change as it is a trading nation which exports close to 70% of its GDP to countries such as European Union, China, Japan and South Korea which have declared their ambitions to have net zero carbon emission by 2050 and 2060 in the case of China. Given that these countries are trying to reduce their own carbon footprint, businesses and sectors that are trying to export need to manage their carbon footprint or might not be buyers for their goods. Meanwhile, being at the forefront in climate and sustainability will provide a competitive edge over those lagging behind in the climate issue.

#### **Bursa Anywhere app now features eRights** service

According to chief executive officer Datuk Muhamad Umar Swift, Bursa Malaysia has introduced a new service on its Bursa Anywhere mobile application (app), enabling investors to subscribe for rights issue electronically (eRights). The exchange said the new eRights service offers a convenient method for depositors to apply and make payment for rights issue electronically on the Bursa Anywhere app. Physical rights subscription forms and a trip to the bank or post office for payments are no longer necessary with eRights. With the new feature in place, the exchange envisaged a significant reduction in the risk of a rights securities application being misplaced or delayed during the course of postal delivery services. Any refund arising from the excess share applications would be credited directly into the investor's bank account, instead of having to wait for the refund cheques which was sent via post previously. Bursa Anywhere is a mobile app that aims to provide investors ease of accessibility in managing their central depository system (CDS) accounts remotely. Besides the eRights service, the app also facilitates CDS account openings, e-dividend subscriptions and reactivation of dormant and inactive accounts. The Bursa Anywhere app has garnered over 190,000 downloads since its release in June 2019.

#### **Eye On The Markets**

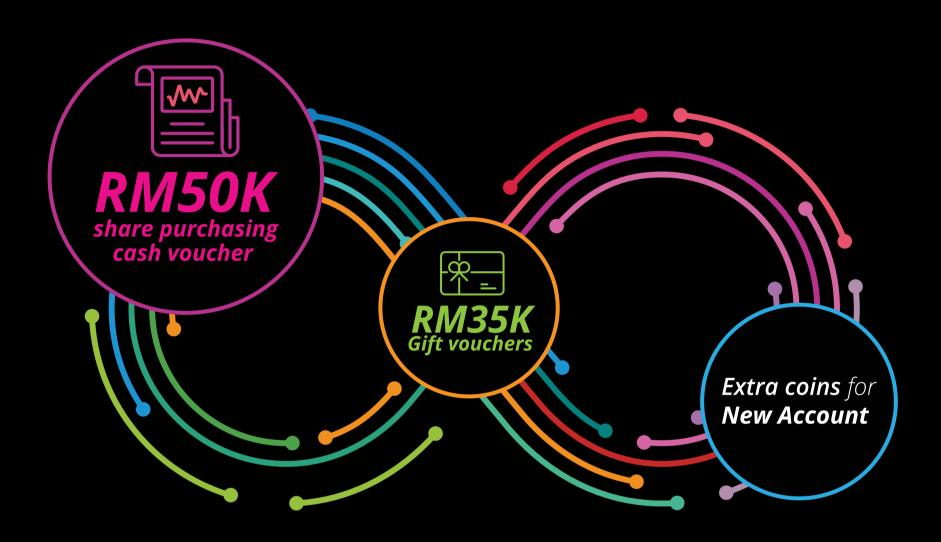
This week, on Thursday (15July), the Ringgit was 4.1980 against the USD from 4.1870 on Monday (12July). Meanwhile, the Ringgit was 3.1008 to the Sing Dollar on Thursday (15July). On Monday (12July), the FBM KLCI opened at 1522.23. As at Friday (16July) 10:00am, the FBM KLCI is down 9.30 points for the week at 1512.93. Over in US, the overnight Dow Jones Industrial Average closed up 53.79 points (+0.15%) to 34,987.02 whilst the NASDAQ shed 101.80 points (-0.70%) to 14,543.10.



KLCI 1 Year Chart







# Infinite Revvara 12 April – 15 October 2021

Earn coins to unlock rewards.

<sup>\*</sup>Terms and conditions apply.



#### Leaderboard

#### www.shareinvestor.com - market data at your fingertips



#### ShareInvestor WebPro (www.shareinvestor.com/my)

- mouse over Ranking > select Top Active > all Shariah stocks are denoted with an [S] > mouse over Column Layout > select Edit Customs > select Name > select Volume > select Last Done Price > Mouse Over Column Layout > select Custom
- mouse over Ranking > select Top Turnover > all Shariah stocks are denoted with an [S] > mouse over Column Layout > select Edit Customs > select Name > select Last Done Price > select Value > Mouse Over Column Layout > select Custom
   mouse over Ranking > select Top Gainers (Over 5 Trading Days) > mouse over Column Layout > select Edit Customs > select Name
- > select Last Done Price > select 5 Days Change > select 5 Days % Change > Mouse Over Column Layout > select Custom

  4. mouse over Ranking > select Top Losers (Over 5 Trading Days)

  5. mouse over Ranking > select Top % Gainers (Over 5 Trading Days)
- 6. mouse over Ranking > select Top % Losers (Over 5 Trading Days)

#### **Shariah Top Actives**

Name	Price (RM)	Volume
SERBADK [S]	0.455	725,933
LKL [S]	0.320	497,017
CAREPLS [S]	1.970	409,395
PASUKGB [S]	0.155	408,769
SAUDEE [S]	0.255	274,622
SCIB [S]	0.735	145,948
YBS [S]	0.495	577,773
MERIDIAN [S]	0.180	16,715
AT [S]	0.065	22,702
MPAY [S]	0.235	39,371

#### **Shariah Top Turnover**

Name	Price (RM)	Value (RM)
CAREPLS [S]	1.970	81,249,374
SERBADK [S]	0.450	32,823,242
TOPGLOV [S]	4.030	54,354,177
SUPERMX [S]	3.430	51,689,363
ADVENTA [S]	1.820	37,729,475
SCIB [S]	0.735	10,729,409
HARTA [S]	7.430	14,173,176
LKL [S]	0.315	15,875,622
HONGSENG [S]	1.410	8,115,745
RUBEREX [S]	0.910	11,616,549

#### **Top Gainers**

5 Trading days as at Yesterday)

Name	Price (RM)	Change (RM)
MPI	42.380	+2.580
GENETEC	18.200	+1.200
VITROX	15.960	+0.840
HARTA	7.640	+0.660
KESM	11.580	+0.660
UMS	2.640	+0.580
TGL	2.660	+0.460
ADVENTA	1.820	+0.450
SUPERMX	3.500	+0.440
HLIND	9.310	+0.420

#### **Top % Gainers**

r 5 Trading days as at Yesterday)

Name	Price (RM)	Change (%)
LAMBO	0.015	+50.00
PWORTH	0.015	+50.00
HONGSENG	1.320	+46.67
YBS	0.475	+43.94
HEXTAR	1.280	+34.03
EDUSPEC	0.020	+33.33
QUALITY	1.320	+33.33
ADVENTA	1.820	+32.85
SCNWOLF	0.395	+31.67
AEM	0.065	+30.00

#### **Top Losers**

(over 5 Trading days as at Yesterday)

Name	Price (RM)	Change (RM)
HEIM	22.000	-0.500
PANAMY	32.440	-0.460
ASDION	0.270	-0.445
CARLSBG	21.100	-0.400
GENP	6.660	-0.340
HLBANK	18.360	-0.300
SIMEPLT	3.560	-0.290
Y&G	1.360	-0.290
WIDETEC	3.930	-0.270
AEONCR	12.000	-0.180

#### **Top % Losers**

5 Trading days as at Yesterday)

(Over 3 Hading days as at re	esterday)	
Name	Price (RM)	Change (%)
ASDION	0.270	-62.24
PASUKGB	0.195	-35.00
РНВ	0.015	-25.00
VIZIONE	0.135	-20.59
Y&G	1.360	-17.58
STELLA	0.980	-15.52
PDZ	0.030	-14.29
TRIVE	0.060	-14.29
BARAKAH	0.065	-13.33
IQZAN	0.065	-13.33

Disclaimer: The information on this page is provided as a service to readers. It does not constitute financial advice and/or any investment recommendations. Past performance is not indicative of future results. We assume no liability for damages resulting from or arising out of the use of such information. It would be best if you did your own research to make your personal investment decisions wisely or consult a licenced investment advisor.



C<sup>2</sup> Chart is WebPro's new feature-packed technical analysis tool for the modern stock investor





#### Over 100 Indicators

Select your preferred indicators to best suit your technical strategies



#### **Drawing Tools**

Multiple drawing tools to easily identify chart patterns



#### **Events Indicators**

Key events can be pinned onto your charts for a better overview



#### **Compare Tool**

Conveniently compare multiple stock prices at the same time



## **Historical Data**

Extract price data from over 30 years



## **Over 10 Chart Styles**

Various charts to suit your preferred style



### No App Needed

Access your charts from any computer or mobile



#### Easy Zoom

Intuitive zooming function on charts

# Deep Dive into a Precision Components Manufacturer offering 5% Dividend Yield



All data are accurate as of 7 July 2021.

#### Corporate Profile



Established in 1978 as a partnership fabricating injection moulds and manufacturing plastic injection parts, Fu Yu Corporation Limited ("Fu Yu") has since grown to become a listed corporation with global presence. It is now one of the largest manufacturers and suppliers of

**FU YU CORPORATION LIMITED** of the largest manufacturers and suppliers of high-precision injection moulds and plastic parts in Asia. Currently, Fu Yu have 8 manufacturing plants in Singapore, Malaysia and China.

Taking a vertically integrated approach towards greater profitability, its operations make a complete range from design to fabrication to assembly, and include secondary processes such as silk screening, pad printing, ultrasonic welding, heatstaking and spray painting. The markets we serve include the information technology, telecommunications, automotive, medical, electronic and electrical appliance and water filtration in home appliance sectors.

#### **Key Statistics**

PS (SGD) a	0.02246	Trailing EPS (SGD) <sup>e</sup>	0.02246	NAV (SGD) b	0.2288
eE a	13.580	Trailing PE f	13.578	Price / NAV b	1.3330
Dividend (SGD) d	0.016000	Cash In Hand (SGD) <sup>9</sup>	0.1414	Issued & Paid-up Shares <sup>0</sup>	752,995,000
Dividend Yield (%) d	5.246	Price / Cash In Hand <sup>9</sup>	2.157	Treasury Shares h	
Beta - 75 Days <sup>l</sup>	0.805	R-Squared - 75 Days(%) <sup>j</sup>	8.50	Market Cap (M)	229.663
Beta - 500 Days <sup>i</sup>	0.719	R-Squared - 500 Days (%)	14.20	Enterprise Value (M)	130.245
Piotroski F Score	8	Exchange Code	F13	Par Value ( SGD )	n.a.
52 Weeks Volatility (%)	20.4204	6-Month VWAP	0.283	Free Float (%)	83.5

Source: ShareInvestor WebPro

#### **Technical Analysis**



Source: ShareInvestor C2 Chart

Based on the weekly chart, its share price managed to find a *relative strong support of around \$\$0.23* in October 2020. Since then, it has managed to bounce up from the support. This can also be confirmed from the various weekly bullish candle stick, MACD line above the signal line and its share price were able to stay above the 20-Day Moving Average.

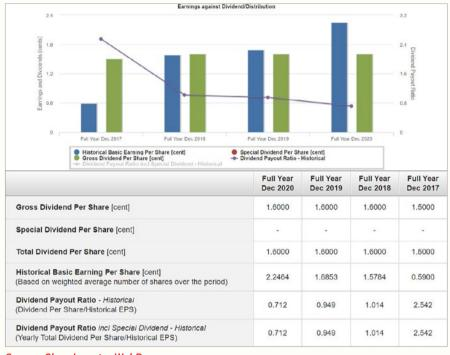
Subsequently, its share price continued its positive upward trend between November 2020 and January 2021, as its share price continued to trade near the upper limit of the Bollinger Band.

Meanwhile, Fu Yu experienced a surge in trading volume for the week on 18<sup>th</sup> January 2021. The huge run up in volume was mainly due to the change in ownership, where the co-founders have sold a 29.8 per cent stake, amounting to 224.4 million shares in the company, to local fund management firm, Pilgrim Partners Asia. However, *the weekly candlestick shows a strong price rejection at the top as the novelty of the news wear off*.

Following the transaction, Fu Yu's share price continued its uptrend *till early* May where it had a minor correction. It subsequently went into a consolidation phase but still trades slightly above the 20 Day Moving Average.

The next resistance will be around \$\$0.32, which is the recent high for its share price. On the other hand, investors will have to take note if its share price breached the 20 Day moving average, which is around \$\$0.305. This could indicate a possible downtrend.

#### Dividend



#### Source: ShareInvestor WebPro

Fu Yu's total dividend per share remained stable across the years. For FY2017, its total dividend came in at 1.5 Singapore cents and has since risen by 6.67% year-on-year to 1.6 Singapore cents in FY2018.

For FY2019 and FY2020, they kept its total dividend per share unchanged at 1.6 Singapore cents, even as its earnings continue to improve across the years.

With the improvement in its bottom line, its dividend payout ratio was on a declining trend for the past few financial years. For FY2017, its dividend payout ratio was **at an unsustainable high** of 254% and has since improved to 71.2% in FY2020. This shows that the management is keen on distributing majority of the earnings to reward shareholders.

#### **Overview**

Despite the declining trend in its revenue across the years, Fu Yu has been able to grow its bottom line through the improvement in its efficiency and *reduction of operating* costs. With that, the company was able to pay out a steady amount of dividends to shareholders across the years.

In terms of outlook, Fu Yu is working on initiatives to better manage costs and increase operational efficiency through automation which will help to mitigate the potential effects from a slowdown in the business environment.

Meanwhile, the *current redevelopment project* is presently scheduled for completion by the end of 2021, barring any unforeseen circumstances including but not limited to any changes in government measures due to the COVID-19 situation. The purpose of the above redevelopment project is to expand and strengthen its manufacturing operations in Singapore.

More investing ideas on SGX listed companies are available at Investor-One, click here to read.

Supported by Singapore Exchange and managed by ShareInvestor, Investor-One is a portal that provides content with a holistic approach to assess companies through a wide array of viewpoint.

Check out the preferred brokers to trade SGX listed companies













Pankaj C Kumar

## Positive Data, But Momentum Easing

#### **Markets**

The Federal Reserve Chair's dovish comments to the House Financial Services Committee saw investors taking a positive view on financial markets. Comments by Jerome Powell that it is still too soon to scale back the central bank's aggressive support for the US economy while acknowledging that inflation has risen faster than expected, was enough for markets to consider that the much talked about tapering still has a relatively long runway. Powell also stressed that while officials expect high inflation to be temporary, they would react if inflation turned out to be persistently and materially above their 2% target. Meanwhile, locally, several trade groups from various chambers of commerce have called on the government to better handle the current Covid-19 protocols as communication on Standard Operating Procedures (SOPs) remained unclear and not targeted. The group also highlighted that they are rethinking their investment decisions in Malaysia. On issues related to forced labour and human trafficking, as highlighted by a report from the US recently, the Human Resources Ministry expressed its desire to work with the US authorities in addressing the issues of concern and enhance and increase the level of enforcement.

#### Economy

The key economic news of the week was the US June inflation data. Both the headline and core inflation for the month came in well above expectations, rising by 5.4% y-o-y and 4.5% y-o-y respectively. This was the sharpest increase in US inflation data in nearly 30 years. Headline Producer Price Index (PPI) also jumped, as the June data rose by 7.3% y-o-y. Key 2Q 2021 GDP data were released this week with both China and Singapore showing strength in numbers but falling short of expectations. Chinese 2Q GDP, which expanded by 7.9% y-o-y, fell short of the market forecast of an 8.1% gain, while Singapore's corresponding data, which came in at 14.3% y-o-y increase, was below the consensus estimate of a 14.8% gain. Meanwhile, Chinese exports for June showed continued strength in external trade as exports rose by 32.2% y-o-y while imports expanded by 36.7% y-o-y, both beating market expectations. Other June economic data points were also relatively strong as fixed investments grew by 12.6% y-o-y, industrial output expanded by 8.3% y-o-y, while retail sales surged 12.1% y-o-y.

Locally, the Minister of Finance commented that Malaysia is looking to revise the current GDP estimate to around 4%. Malaysia is also looking to raise the debt ceiling to 65% from the current 60% while the fiscal deficit may widen to between 6.5-7% from the earlier estimate of 6%. On the same matter, the Malaysian Rating Corporation (MARC) lowered their GDP forecast for Malaysia to 3.9% from the earlier estimate of 5.1%.

In economic news, a slew of data was released the past week. Industrial Production Index (IPI) surged 26% y-o-y for May on the back of the low base effect last year. The strong gains were mainly driven by the manufacturing index, which jumped 29.8% while mining grew by 20.7% y-o-y. Other data showed that the May 2021 manufacturing sales grew by 37.2% y-o-y to reach RM122.7bil, while the sales value of wholesale and retail trade for May 2021 expanded by 28.3% y-o-y to RM108.3bil. The breakdown shows wholesale trade itself expanded by 31.2% y-o-y to reach RM53.4bil while retail sales jumped 17.3% y-o-y to RM43.3bil. For the plantation sector, palm oil statistics saw inventories rising 2.8% to 1.61mil metric tonnes (MT) against the preceding month's total of 1.57mil MT, as production rose by 2.2% while exports jumped 11.8% to 1.42mil MT. Malaysia also released statistics in relation to wages and salaries for 2020, which showed both mean and median wages declined by 9% and 15.6% to RM2,933 per month and RM2,062 per month respectively.

#### Corporate

The joint venture company between WCT Holdings and China Communications Construction Company, in which WCT owns a 60% stake, will undertake the expansion of the Sapangar Bay Container Port in Kota Kinabalu for RM899.8mil. In another corporate development related to WCT, the company has entered into a Settlement Agreement for the Dubai Racecourse contract dispute whereby it will receive 65% of the court-awarded amount from the disputing party, amounting to RM828.2mil or approximately 59 sen per share. 38.5% of the settlement amount will be made this month while the balance 61.5% of the settlement amount will be paid out over twelve equal quarterly payments commencing in October 2021.

IWH CREC Sdn. Bhd. (IWHC), which is the joint venture of 60:40 between Iskandar

Waterfront Holdings SB (IWH) and China Railway Engineering Corporation (M) SB, and the Ministry of Finance (MoF) have mutually agreed to terminate the proposed acquisition of a 60% interest in Bandar Malaysia by IWHC for RM7.4bil. IWHC is expected to receive a refund of RM1.54bil from the termination. Likewise, Ekovest, which had earlier entered into a Heads of Agreement with IWH for a proposed investment in Bandar Malaysia via a joint venture, is now deemed null and void. AirAsia (AA) Group has proposed to raise as much as RM1.02bil via a renounceable rights issue of 7-year Redeemable Convertible Unsecured Islamic Debt Securities (RCUIDS) of RM0.75 each on the basis of 2 RCUIDS with 1 free warrant for every 6 AA shares held. The RCUIDS are convertible anytime to ordinary AA shares on the basis of 1 for 1 and carry a profit rate of 8% per annum. The redemption feature of the hybrid security suggests that AA will redeem 25% of the RCUIDs every year from the 4th year onwards. Meanwhile, Pelikan, which announced asset disposal last week, has declared a special dividend of 20 sen per share, amounting to RM120.6mil.

#### **Equity**

Global equity markets closed generally firmer with gains of between 0.1% and 3.1%. Two indices were down by 0.1% each, i.e. the NASDAQ Composite and Australia's S&P/ASX200, while the Philippines Stock Exchange PSEi fell by 2.8% week-on-week. Shares on Bursa Malaysia were firmer this week on light bargain hunting. The KLCI gained 12.11 pts week-on-week to close 1,520.82 pts on Thursday.

For the week ended July 14th, local institutions emerged as the largest net buyers with an inflow of RM226mil, followed by the retail net buying inflow of RM122.6mil. That left the foreigners as net sellers, this time with an outflow of RM348.6mil.

#### **Eye On Week Ahead**

The focus will be on US June retail sales data with the market expecting a drop of 0.4% m-o-m. Next week, the market's attention will be on US housing starts and existing home sales, which are expected at 1.57mil and 5.8mil annualised rate respectively.





**BursaStation Professional** is a state-of-the-art Stock Market Tracker / Share Market Tracker cum Charting Software (Charting Tool) that places in your hands the power to make better investment decisions.

BursaStation is designed with you, the user, in mind, as a user-friendly yet full of powerful features that will appeal to investors/traders who need instant access to fundamental, technical, and trading data, via the Internet, anywhere, anytime.



## **Other Key Features**





Intraday Charts



Portfolio Management



**World Indices** 



Bursa news



Financial; Results



Stock Alerts



Dynamic Data Exchange



Devanesan Evanson

<u>Chief Executive Officer, Minority Shareholders Watch Group</u>

# Serba Dinamik – Some progress while awaiting other significant developments

#### 1. The Special Independent Review (SIR)

Serba Dinamik Holdings Berhad has recently appointed Ernst & Young Consulting Sdn Bhd (EY) to conduct the Special Independent Review (SIR) to assess the accuracy and veracity of the matters raised by the resigning external auditor, Messrs KPMG PLT (KPMG). This is a step closer to resolving the issues highlighted by KPMG. The minority shareholders are expecting two announcements - one on the indicative date for the finalization of the SIR Report and the other, of the findings in the Report. Serba Dinamik must liaise with EY to arrive at the indicative date when the Report is expected to be finalized. This date should be announced as soon as possible. It should not take too long for the Company to announce an indicative date as it is presumed that EY has the cooperation of the outgoing auditor, and this cooperation would provide EY with some visibility on the indicative date. The findings in the SIR Report must also be announced promptly to shareholders.

#### 2. The Appointment of New Auditors

With the resignation of KPMG as the statutory auditor for Serba Dinamik, the Company is in the process of identifying a new auditor. As announced on 6 July, Serba Dinamik had already submitted Request of Proposal for Provision of External Audit to international audit firms. The Company has also requested a meeting with Suruhanjaya Syarikat Malaysia (SSM) for a consultation in relation to the appointment of external auditors pursuant to Section 272 of the Companies Act 2016. Section 272 states that if a public company

fails to appoint an auditor, the Registrar may appoint an auditor upon the application in writing by any member of the company. Serba Dinamik has announced that it targets to appoint the new auditor by end July 2021 and will make immediate announcement upon the finalization of appointment of the new auditor.

In May 2021, Serba Dinamik changed its financial year end from 31 December 2020 to 30 June 2021. The appointment of the new auditor, in a timely manner, is essential for Serba Dinamik to meet the looming 31 October 2021 financial reporting deadline for its 18-month financial period ended 30 June 2021. That deadline is less than 4 months away. To-date, 2 weeks have lapsed since the resignation of KPMG. Hopefully, the SIR Report, which should be completed well before the 31 October reporting deadline, will facilitate the timeliness of concluding the statutory audit. The statutory audit is an important shareholder protection process under the Companies Act 2016. It is the independent opinion of an independent party, the auditor, directed to the shareholders, on the truth and fairness of the financial statements. Not meeting the timeline for the audited financial statements will be perceived by minority shareholders as a huge red flag. Time is of essence.

## 3. The Appointment of New Independent Directors (IDs) on the Board

On 25 June, five IDs resigned. Four IDs resigned citing differences in opinion over

the Company's decision to take legal action against KPMG while another ID resigned citing "personal commitment". Within two weeks, on 7 July, the Company appointed two new IDs. They are former Bursa official, Puan Siti Zaleha Sulaiman and ex-police officer, Datuk Seri Haji Mohamed Farid Abu Hassan. With these new appointments, Serba Dinamik's Board now comprises four IDs, constituting 50% of total board composition. With that, it has applied Practice 4.1 of Malaysian Code on Corporate Governance which states at least half of the board comprises independent directors.

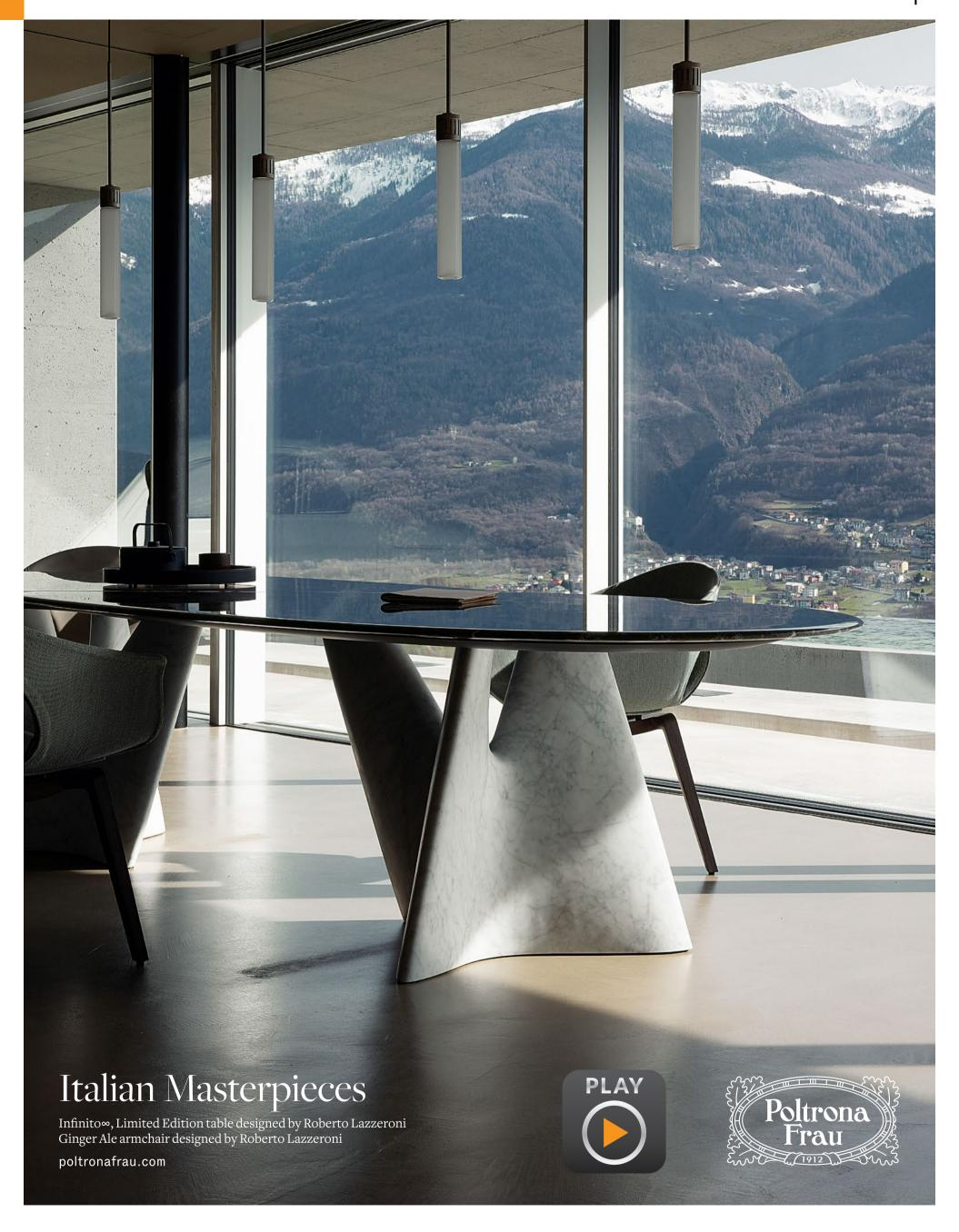
#### **Conclusion**

It is good that the SIR has been appointed and the independent directors composition at the Board level has been replenished. What minority shareholders are now looking forward to are:

- the announcement of an indicative date when the SIR Report will be finalized
- the announcement of the findings in the SIR Report as soon as they are available
- the announcement of the audited financial statements before the deadline of 31 October 2021

This article appeared in the The Observer, a weekly newsletter published by The Minority Shareholders Watch Group (MSWG) and reproduced here with their permission. Do follow MSWG's Twitter account at @MSWGMalaysia and share your thought on their tweets from time to time.







#### **SHARIAH HOT STOCKS**

#### Price & Volume Distribution Charts (As at Yesterday)



**Definition** 

Shariah compliant stocks with Technical Analysis showing the closing price Yesterday is higher than previous closing price and 5-days Moving Average Price with Volume Spike



Volume Distribution Chart is a statistical interpretation of the current sentiment on each stock in graphical format. The highest bar categorized as >150k is likely to be traded by institutions or super dealers, while the lowest bar categorized as <15k usually represents retail investors. "Buy Up" refers to more buyers snatching up the lots queued at selling price. "Sell Down" refers to sellers selling their shares to the buying queue





ShareInvestor WebPro > Screener > Market Screener (FA & TA) > select BURSA

ndamental Analysis Conditions tab >select (i) Revenue Technical Analysis Conditions tab select (ii) Moving Average Below Close (iii) select ADX Trend (iv) select Bullish ADX +DI/-DI (v) select Volume Spike (vi)

select RSI Overbought
Prices & Other Conditions tab > select (vii) Is Shariah Compliant

B.Conditions (Criteria Filters)

- B.Conditions (Criteria Filters)

  Revenue select (more than) type (1) for the past select (1) financial year(s)

  Moving Average Below Close select (MA) type (5) below close price for type (1) days

  ADX Trend ADX type (5) type (1) above type (20) for type (1) days

  Bullish ADX +DI/-DI ADX type (5) type (1): +DI above -DI

  Volume Spike Volume type (1) times greater than type (5) days average

  RSI Overbought RSI type (1) above (99) for (1) days

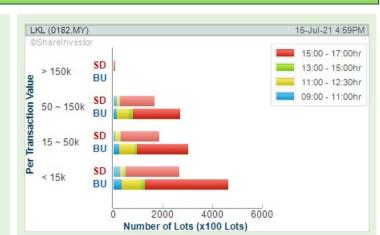
- Is Shariah Compliant select Yes

- > click Save Template > Create New Template type (Shariah Hot
- > click Screen Now (may take a few minutes) > Sort By: Select (Vol) Select (Desc)
- > Mouse over stock name > Charts > click Interactive Charts or

**LKL INTERNATIONAL BERHAD** (0182)

Analysis 🍙







**CAREPLUS GROUP BERHAD** (0163)

**Analysis** @



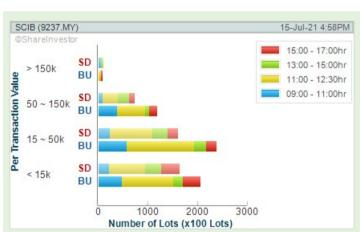




**SARAWAK CONSOLIDATED INDUSTRIES BERHAD** (9237)

Analysis 🙉



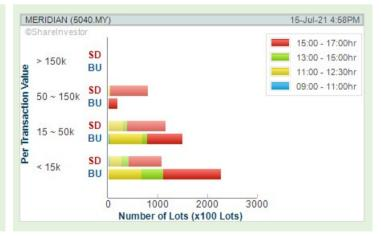




**MERIDIAN BERHAD** (5040)

Analysis @



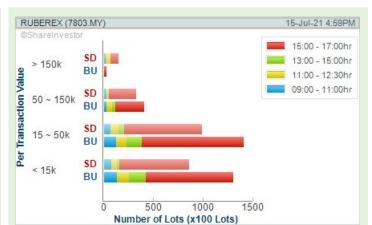




**RUBBEREX CORPORATION (M) BERHAD** (7803)

Analysis 🙉





ShareInvestor is a technology based company with a focus on Internet media and we have operations in Malaysia, Singapore and Thailand. We are the market leader in providing a combination of market data, analysis and news on various platforms to traders and investors.

Our websites include <u>www.shareinvestor.com</u> and <u>www.bursastation.com</u>. More information about our products and services can be found at <u>www.shareinvestorholdings.com</u>

We are looking for Developers to join our team, in a challenging, yet fun and fulfilling environment. The successful applicants will leverage on the latest Internet technologies to help create financial applications and platforms for investors, listed companies and financial institutions. Fresh graduates are welcome to apply.

Interested candidates are encouraged to apply with full resume, present and expected salary and a recent photograph. Please send these to <a href="https://nr.my@shareinvestor.com">hr.my@shareinvestor.com</a> for processing. ShareInvestor regrets that only shortlisted candidates shall be notified.

# Ruby on Rails Developer

# Application Developer (C++/STL)

# PHP Developer

#### **Responsibilities:**

- Develop quality web-based software modules on schedule with a focus on Ruby and Ruby on Rails applications.
- Explore and utilize the latest web-based technologies.
- Document design specifications, logic concepts and module description.
- · Maintain and enhance existing web-based applications.

#### **Requirements:**

- Experience in web-based programming/scripting is essential. Candidate must be able to explain clearly technical aspects of his/her past experiences and projects.
- · Passion for programming and desire to learn new languages like Go.
- Good Diploma/Degree in Computer Science/Computer Engineering.
- Able to work well in a team and be able to follow documentation and coding standards.
- Knowledge in any of the following would be an added advantage
  - Ruby and Ruby on Rails Framework
  - Javascript and jQuery library
  - Go
  - Perl

#### Responsibilities:

- Deliver quality software modules on schedule.
- Document design specifications, conceptions, module description.
- · Maintain and enhance existing applications.

#### Requirements:

- Passion for programming and desire to learn.
- Good Diploma/Degree in Computer Science/Computer Engineering.
- Skills in C++ is essential.
- Experience with Visual Studio, networking stack and Golang would be an advantage.
- · Proactive, resourceful and self-motivated with strong analytical skills.
- Good interpersonal, written and communication skills.
- Able to work with little supervision.

#### Responsibilities:

- Develop web applications in PHP
- Work with Front-End Developers for integration with visuals.
- Perform R&D work based on new ideas and concepts for future requirements and enhancement.
- Use JSON and REST API's for integration
- Advise and consult on technical queries on web development.
- · Present ideas and concepts internally and be creative to propose and deliver solutions
- Provide support and maintenance for all related projects.
- Be actively involved in internal discussions, brainstorm-sessions, and other meetings.

#### Requirements:

- Bachelor's Degree/Diploma in Computer Science; Information Technology or equivalent.
- Minimum 3-5 years of experience working with at least one of the following PHP based frameworks: Drupal, Symfony, WordPress
- Experience with Drupal, AWS & Containerisation (Docker, GitLab, Podman) strongly preferred.
- Proven experience developing custom modules or framework extensions
- Very comfortable integrating with 3rd party APIs
- Strong skills in PHP, MySQL, BootStrap, HTML, CSS, Javascript/Jquery.
- Excellent communication skills to support healthy relationships with teammates and clients
- Good problem solving capabilities
- Able to showcase PHP projects which the candidate has implemented before.
- Familiar with secure coding practices

#### **SHARIAH MOMENTUM UP STOCKS**

#### Price & Volume Distribution Charts (As at Yesterday)

**Technical Analysis** 

**Definition** 

Shariah compliant stocks with Technical Analysis showing Bullish Momentum and Price Uptrend. The share price closed at the highest price yesterday. Both the highest and lowest price were higher than the previous day's highest and lowest price.

**Chart Guide** 

Volume Distribution Chart is a statistical interpretation of the current sentiment on each stock in graphical format. The highest bar categorized as >150k is likely to be traded by institutions or super dealers, while the lowest bar categorized as <15k usually represents retail investors. "Buy Up" refers to more buyers snatching up the lots queued at selling price. "Sell Down" refers to sellers selling their shares to the buying queue.





ShareInvestor WebPro > Screener > Market Screener (FA & TA) > select BURSA >

- . Criteria
  Fundamental Analysis Conditions tab: select (i)Revenue
  Technical Analysis Conditions tab: select (ii) Stochastic Overbrought (iii) select
  Bullish ADX +DI/-DI (iv) select Average Volume (v) select RSI Overbought
  Prices & Other Conditions tab: select (vi) Last Done Price (vii) select Is Shariah

- B. Conditions
- Revenue select (more than) type (1) for the past select (1) financial year(s)

  Stochastic Overbrought FatSO type (1), type (1) above type (99) for type (1) days

  Bullish ADX+DI/-DI ADX Type (1), type (1): +DI above -DI

  Average Volume type (1) days average volume greater than type (1000) lots

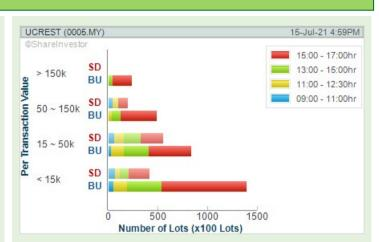
  RSI Overbought RSI type (1) above (99) for (1) days

  Last Done Price select (more than) type (0.3)

- > click Save Template > Create New Template type (Shariah Momentum Up Stocks) > click Create
- > click Save Template as > select Shariah Momentum Up Stocks >
- click Save > click Screen Now (may take a few minutes)
- Sort By: Select (Vol) Select (Desc)
  Mouse over stock name > Charts > click Interactive Charts tab or
- Volume Distribution

**UCREST BERHAD** (0005)Analysis @



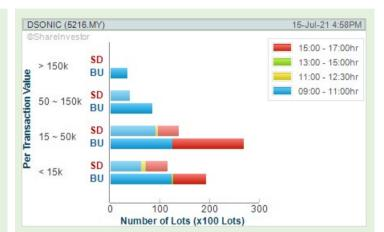




**DATASONIC GROUP BERHAD** (5216)





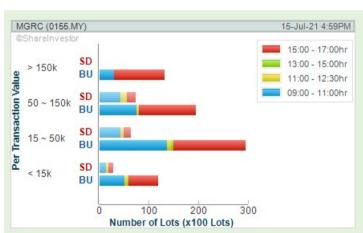




**MSIAN GENOMICS RES CENTRE BERHAD** (0155)

Analysis @



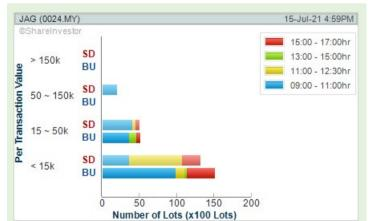




(0024)

**Analysis** 



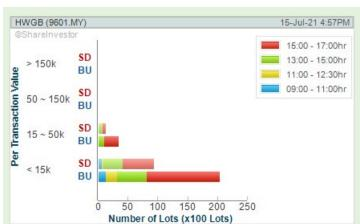




**HO WAH GENTING** (9601)

Analysis





**HOT STOCKS** 

#### **Price & Volume Distribution Charts** (Over 5 trading days As at Yesterday)

**Technical Analysis** 

**Definition** 

Non-Shariah compliant stocks with Technical Analysis showing the closing price Yesterday is higher than previous closing price and 5-days Moving Average Price with Volume Spike



**Chart Guide** 

Volume Distribution Chart is a statistical interpretation of the current sentiment on each stock in graphical format. The highest bar categorized as >150k is likely to be traded by institutions or super dealers, while the lowest bar categorized as <15k usually represents retail investors. "Buy Up" refers to more buyers snatching up the lots queued at selling price. "Sell Down" refers to sellers selling their shares to the buying queue.



ShareInvestor WebPro > Screener > Market Screener (FA & TA) > select

- Technical Analysis Conditions tab select (ii) Moving Average Below Close (iii) select Volume Spike (iv) select RSI Overbought Price & Other Conditions tab > select (v) Is Shariah Compliant
- > click Add Criteria **B.Conditions**

JCORP (3396.MY) 48ms

- B.Conditions

  Revenue select (more than) type (1) for the past select (1) financial year(s)

  Moving Average Below Close select (MA) type (5) below close price for type (1) days

  Volume Spike Volume type (1) times greater than type (5) days average

  RSI Overbought - RSI type (1) above (99) for (1) days

  Is Shariah Compliant select No

- > click Save Template > Create New Template type (Non-Shariah Hot

- Stocks) > click Create

  > click Save Template as > select Non-Shariah Hot Stocks > click Save

  > click Screen Now (may take a few minutes)

  > Sort By: Select (Vol) Select (Desc)

  Mouse over stock name > Charts > click Interactive Charts tab or Volume



**BERJAYA CORPORATION BERHAD** (3395)

Analysis @

0.280 BJLAND (4219.MY) 46m

BJCORP (3395.MY) 15-Jul-21 4:59PM Today SD 1 day ago > 150k BU 2 days ago 3 days ago SD **Transaction** 50 ~ 150k 4 days ago SD 15 ~ 50k BU Per SD < 15k BU 500 1000 1500 Number of Lots (x100 Lots)



**BERJAYA LAND BERHAD** (4219)

Analysis (

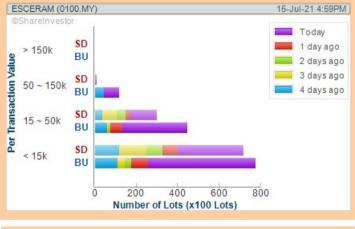
0.300 1000 21Jan Feb ESCERAM (0100.MY) 78ms





ES **CERAMICS TECHNOLOGY BERHAD** (0100)

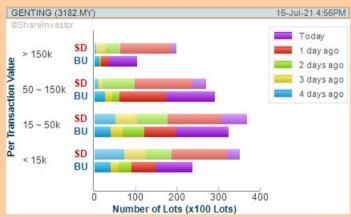
Analysis 🙉



**GENTING BERHAD** (3182)

**Analysis** @

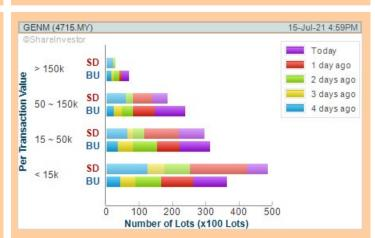
4,81



**GENTING MALAYSIA BERHAD** (4715)

**Analysis** 





#### **UP TRENDING STOCKS**

#### Price & Volume Distribution Charts (Over 5 trading days As at Yesterday)

**Technical Analysis** 

**Definition** 

Stocks with Technical Analysis showing Bullish Momentum and Price Uptrend.



Volume Distribution Chart is a statistical interpretation of the current sentiment on each stock in graphical format. The highest bar categorized as >150k is likely to be traded by institutions or super dealers, while the lowest bar categorized as <15k usually represents retail investors. "Buy Up" refers to more buyers snatching up the lots queued at selling price. "Sell Down" refers to sellers selling their shares to the buying queue.






- ntal Analysis Conditions tab >select (i) Revenue Technical Analysis Conditions tab (ii) select Moving Average Below Close (iii) select Average Volume (iv) select Bullish ADX +DI/-DI (v) select ADX Trend Prices & Other Conditions tab: select (vi) Last Done Price

- Technical Analysis Conditions tab (vii) select Moving Average Below Close
- > click Add Criteria

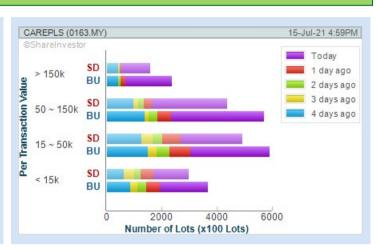
- B. Conditions
  Revenue select (more than) type (1) for the past select (1) financial year(s)
  Moving Average Below Close select (MA) type (20) below close price for type (1) days
  Average Volume type (5) days average volume type (1000) lots
  Last Done Price select (more than) type (0.3)
  Moving Average Below Close select (MA) type (40) below close price for type (1) days
  Bullish ADX ADX type (20) type (1): +DI above -DI
  ADX Trend ADX type (20), type (1) above type (20) for type (1) days

- Stocks > click Save > click Screen Now (may take a few minutes) Sort By: Select (Vol) Select (Desc) Mouse over stock name > Charts > click Interactive Charts tab or Volume Distribution

> click Save Template > Create New Template type (Non-Shariah Up-Trending Stocks) > click Create
Click Save Template As > select Non-Shariah Up Trending
Stocks > click Save

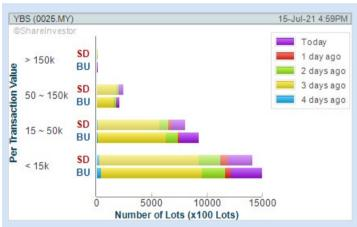


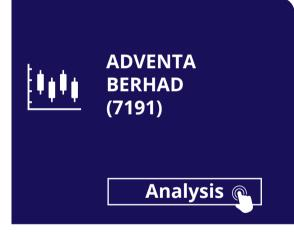




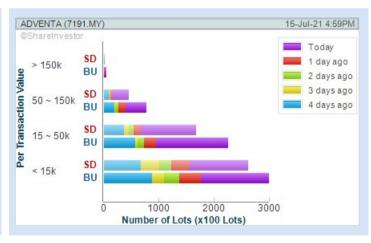






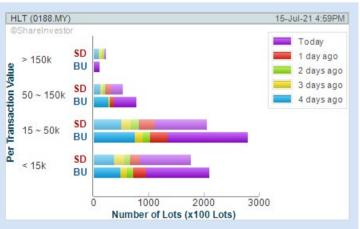


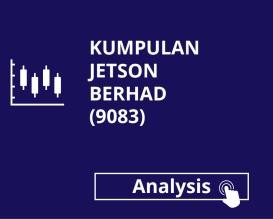




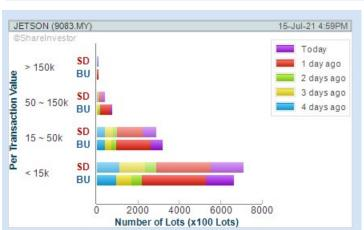












#### **GROWTH STOCKS**

#### Price & Total Shareholder Return (As at Yesterday)

**Fundamental Analysis** 

**Definition** 

A growth company is any company whose business generates significant positive cash flows or earnings which increase at significantly faster rates than the overall economy. A growth company tends to have very profitable reinvestment opportunities for its own retained earnings.



**Chart Guide** 

Total Shareholder Return (TSR) combines share price appreciation and dividends paid to show the total return to the shareholder expressed as a percentage.



ShareInvestor WebPro > Screener > Market Screener (FA & TA) > select BURSA

- Fundamental Analysis Conditions tab > select (i) Free Cash Flow, (ii) Revenue Growth, (iii) Gross Profit (Earnings) Margin, (iv) Quality of Earnings, (v) Total Shareholder Returns,
- ental Analysis Conditions tab >select (vi) Total Shareholder Returns

- Free Cash Flow select (more than) type (1) for the past select (1) financial year(s)
  Revenue Growth select (more than) type (1) for the past select (1) financial year(s)
  Gross Profit (Earnings) Margin select (more than) type (30) % for the past select (1) financial
- year(s)
  Quality of Earnings select (more than) type (1) for the past select (1) financial year(s)
  Total Shareholder Return select (more than) type (5) % for the past select (3) financial year(s)
  Total Shareholder Return select (more than) type (5) % for the past select (5) financial year(s)

- > click Save Template > Create New Template type (Growth Companies) > click Create > click Save Template as > select Growth Companies > click

- Save

  > click Screen Now (may take a few minutes)

  > Sort By: Select (Revenue Growth) Select (Desc)

  > Mouse over stock name > Factsheet > looking for Total Shareholder Return









**HARTALEGA HOLDINGS BERHAD** (5168)





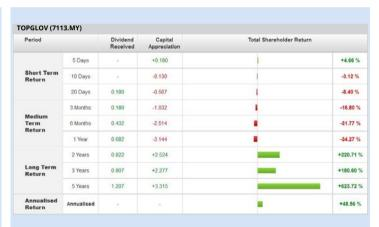
Period		Dividend Received	Capital Appreciation	Total Shareholder Return	
	5 Days	×	+0.580	1	+8.22 %
Short Term Return	10 Days		+0.290	1	+3.95 %
	20 Days	(a)	-0.690	1	-8.28 %
2500	3 Months	0.177	-1.830		-17.46 %
Medium Term Return	6 Months	0.274	-5.360	-	-39.12 %
Keturn	1 Year	0.333	-7.960	_	-48.89 %
	2 Years	0.409	+2.480	_	+55.99 %
Long Term Return	3 Years	0.494	+1.470	_	+31.83 %
	5 Years	0.694	+5.525		+294.04
Annualised Return	Annualised			_	+31.56 %



**TOP GLOVE CORPORATION BERHAD** (7113)









**SUPERMAX CORPORATION BERHAD** (7106)





Period		Dividend Received	Capital Appreciation	Total Shareholder Re	eturn
	5 Days	W.	+0.400	1	+12.90 %
Short Term Return	10 Days		+0.200		+6.06 %
	20 Days	×	-0.200		-5.41 %
	3 Months	0.130	-0.974	1	-18.86 %
Medium Term Return	6 Months	0.168	-3.416		-46.96 %
retui ii	1 Year	0.168	-3.824		-49.92 %
	2 Years	0.168	+2.712		+365.48 %
Long Term Return	3 Years	0.203	+2.413		+240.66 5
	5 Years	0.318	+2.984		+639.92 %
Annualised Return	Annualised	×		•	+49.22 %





Period		Dividend Capital Received Appreciation		Total Shareholder Return	
	5 Days		+0.020	1	+2.06 %
Short Term Return	10 Days		+0.025	1	+2.59 %
	20 Days	0.020	-0.040		-1.94 %
Medium	3 Months	0.020	-0.080		-5.61 %
	6 Months	0.060	-0.140		-7.08 %
Notal II	1 Year	0.105	+0.250		+47.97
	2 Years	0.115	+0.310	_	+62.50
Long Term Return	3 Years	0.115	+0.200		+39.87
	5 Years	0.185	+0.390		+95.83 1
Annualised Return	Annualised	-		_	+14.39

**DIVIDEND STOCKS** 

#### Price & Total Shareholder Return (As at Yesterday)

**Fundamental Analysis** 

**Definition** 

A dividend company is any company that pays out regular dividends. It is usually a well-established company with a track record of distributing earnings back to shareholders.

**Chart Guide** 

Total Shareholder Return (TSR) combines share price appreciation and dividends paid to show the total return to the shareholder expressed as a percentage.







ShareInvestor WebPro > Screener > Market Screener (FA & TA) > select

- Fundamental Analysis Conditions tab > select (i) Dividend Yield, (ii) Dividend Payout, (iii) Total Debt To Equity, (iv) Total Shareholder Returns > click Add Criteria
- · Fundamental Analysis Conditions tab >select (v) Total Shareholder Returns
- Dividend Yield select (more than) type (5) % for the past select (1) financial year(s)
  Dividend Payout (Historical) select (more than) type (0.5) times for the past select (1)
- Total Debt To Equity select (less than) type (1) for the past select (1) financial year(s)
  Total Shareholder Return select (more than) type (5) % for the past select (3) financial
- year(s) Total Shareholder Return select (more than) type (5) % for the past select (5) financial
- > click Save Template > Create New Template type (Dividend Companies) > click Create > click Save Template as > select Dividend Companies >

- click Save > click Screen Now (may take a few minutes) > Sort By: Select (Dividend Yield) Select (Desc) > Mouse over stock name > Factsheet > looking for Total Shareholder Return







Period		Dividend Capital Received Appreciation		Total Shareholder Return	
	5 Days	9	-0.020	1	-1.05 %
Short Term Return	10 Days		-0.010		-0.53 %
	20 Days	*	-		
Medium	3 Months	0.030	-0.090		-3.05 %
	6 Months	0.110	+0.343		+29.47 9
	1 Year	0.170	+0.625		+63.35
	2 Years	0.300	+0.516		+59.82 %
Long Term Return	3 Years	0.400	+0.526		+68.39 *
	5 Years	0.540	+0.613		+91.00
Annualised Return	Annualised				+13.82 5



**TALIWORKS CORPORATION BERHAD** (8524)

Analysis 🙉







**SARAWAK PLANTATION BERHAD** (5135)

Analysis 🙉



Period		Dividend Received	Capital Appreciation	Total Shareholder Re	turn
	5 Days	×	-0.130	-	-5.73 %
Short Term Return	10 Days	-	+0.010		+0.47 %
	20 Days		-0.170	-	-7.36 %
	3 Months	0.050	-0.180	-	-5.60 %
Medium Term Return	6 Months	0.050	-0.110		-2.67 %
Keturii	1 Year	0.100	+0.550		+40.88 9
	2 Years	0.150	+0.590		+47.74 9
Long Term Return	3 Years	0.200	+0.590		+60.97 %
	5 Years	0.250	+0.300		+29.89 %
Annualised Return	Annualised	*		-	+5.37 %



**BURSA MALAYSIA** (1818)

**Analysis** @



Period		Dividend Received	Capital Appreciation	Total Shareholder Re	turn
	5 Days	(e)	-0.180	1	-2.30 %
Short Term Return	10 Days		-0.290		-3.66 %
	20 Days		-0.420		-5.21 %
Medium Term Return	3 Months	-	-1.060	-	-12.18 %
	6 Months	22	-0.690		-8.28 %
	1 Year	0.170	-0.710		-6.47 %
Long Term Return	2 Years	0.378	+0.680	_	+15.20 %
	3 Years	0.714	-0.061		+8.48 %
	5 Years	1.589	+1.851		+59.42 %
Annualised Return	Annualised	-	g.	-	+9.78 %



**INNOPRISE PLANTATIONS BERHAD** (6262)





INO (6262.M	IY)				
Period		Dividend Received	Capital Appreciation	Total Shareholder R	eturn
	5 Days	*	+0.020	1	+2.06 %
Short Term Return	10 Days		+0.025	1	+2.59 %
	20 Days	0.020	-0.040	1	-1.94 %
	3 Months	0.020	-0.080		-5.61 %
Medium Term Return	6 Months	0.060	-0.140	•	-7.08 %
	1 Year	0.105	+0.250		+47.97 %
	2 Years	0.115	+0.310		+62.50 %
Long Term Return	3 Years	0.115	+0.200		+39.87 %
	5 Years	0.185	+0.390		+95.83 %
Annualised Return	Annualised				+14.39 %

**Long Companies** 



company > Charts > click Interactive Charts for Price & Volume Distribution

#### **Definition**

Top 9 stocks with Technical Analysis plus Pattern Matching by 60 pre-defined indicators by the system showing a higher probability of bullish sentiment on the share price.



#### D&OGREEN **TECHNOLOGIES BERHAD** (7204)

#### **D&O**

Price updated at 15 Jul 2021 16:59

. E 100	Change: -0.110	Volume: <b>71,892</b>
Last: <b>5.100</b>	Change (%): -2.11	Range: <b>5.030 - 5.260</b>

TA Scanner Results based on historical data up to 15 Jul 2021

Condition	Signal	Explanation
Bollinger Band: Bullish Long Term Volatility Breakout and Trending	Long	Close price above upper bollinger band(33,1).     Volume above average volume(50).     Average volume(50) is above 300,000.
Bollinger Band: Bullish Short Term Volatility Breakout and Trending	Long	Close price above upper bollinger band(33,1).     Volume above average volume(10).     Average volume(10) is above 300,000.
Bollinger Band: High Above Upper Bollinger Band	Neutral	High above upper bollinger band(20,2).     Average volume(5) is above 100,000.
Donchian Channels: High Above Upper Donchian Channels	Long	High crossed above the upper Donchian Channel(14,4)
MACD: Bullish MACD Crossover	Long	MACD(12,26) diff line crossed above the MACD(12,26) signal line.     MACD Histogram(12,26) is above 0.
Price: New 52 Week High	Long	1. Stock reach a new 52 week high. 2. Average volume(30) is above 50000.
Volume: 10 Days large value Buy Up trade	Long	1. 150K value Buy Up greater than Sell Down by 20% for 10 days. 2. 50K-100K value Buy Up greater than Sell Down by 20% for 10 days. 3. Average volume(10) is above 1000000
Volume: 5 Days large value Buy Up trade	Long	1. 150K value Buy Up greater than Sell Down by 20% for 5 days. 2. 50K-100K value Buy Up greater than Sell Down by 20% for 5 days. 3. Average volume(10) is above 1000000



## FITTERS DIVERSIFIED BERHAD (9318)

#### **FITTERS**

Price updated at 15 Jul 2021 16:59

0.250	Change: -0.010	Volume: <b>253,789</b>		
Last: <b>0.350</b>	Change (%): -2.78	Range: <b>0.335 - 0.365</b>		
7.6				

TA Scanner Results based on historical data up to 15 Jul 2021

Condition	Signal	Explanation
Bollinger Band: Bullish Long Term Volatility Breakout and Trending	Long	Close price above upper bollinger band(33,1).     Volume above average volume(50).     Average volume(50) is above 300,000.
Bollinger Band: Bullish Short Term Volatility Breakout and Trending	Long	Close price above upper bollinger band(33,1).     Volume above average volume(10).     Average volume(10) is above 300,000.
Bollinger Band: High Above Upper Bollinger Band	Neutral	High above upper bollinger band(20,2).     Average volume(5) is above 100,000.
Donchian Channels: High Above Upper Donchian Channels	Long	High crossed above the upper Donchian Channel(14,4)
MA: Short Term Bullish Moving Average Crossover	Long	MA(10) crossed above MA(15) within the last 1 day.
MACD: Bullish MACD Crossover	Long	1. MACD(12,26) diff line crossed above the MACD(12,26) signal line. 2. MACD Histogram(12,26) is above 0.
Parabolic SAR: Bearish Parabolic SAR Reversal	Neutral	Parabolic SAR 1 day ago above close price 1 day ago for the last 5 days.     Parabolic SAR below close price
Williams %R: Bearish Williams %R	Short	1. Williams %R(26) between 0 and -20. 2. Average volume(5) is above 100,000.



#### SOLARVEST HOLDINGS BERHAD (0215)

#### **SLVEST**

Price updated at 15 Jul 2021 16:59

1 120	Change: +0.010	Volume: <b>70,631</b>			
Last: <b>1.120</b>	Change (%): +0.90	Range: <b>1.080 - 1.150</b>			
TA Scanner Results based on historical data up to 15 Jul 2021					

In the same based of this conear data up to 15 jul 2021			
Condition	Signal	Explanation	
Candlestick: Bullish Engulfing	Long	Bullish: Engulfing	
Stochastic: Fast Stochastic Buy Signal	Long	1. Fast Stochastic(15,5) %K crossed above 20. 2. Fast Stochastic(15,5) %K 1 day ago was below 20 for the last 5 days. 3. Average volume(30) is above 50000	
Volume: 10 Days large value Buy Up trade	Long	1. 150K value Buy Up greater than Sell Down by 20% for 10 days. 2. 50K-100K value Buy Up greater than Sell Down by 20% for 10 days. 3. Average volume(10) is above 1000000	
Volume: 5 Days large value Buy Up trade	Long	1. 150K value Buy Up greater than Sell Down by 20% for 5 days. 2. 50K-100K value Buy Up greater than Sell Down by 20% for 5 days. 3. Average volume(10) is above 1000000	



#### SAND NISKO CAPITAL **BERHAD (7943)**

#### **SNC**

Price updated at 15 Jul 2021 16:59

Last: <b>1.390</b>	Change: +0.080	Volume: <b>118,586</b>
Last: 1.390	Change (%): +6.11	Range: <b>1.240 - 1.440</b>

TA Scanner Results based on historical data up to 15 Jul 2021

Condition	Signal	Explanation
Bollinger Band: Bullish Long Term Volatility Breakout and Trending	Long	Close price above upper bollinger band(33,1).     Volume above average volume(50).     Average volume(50) is above 300,000.
Bollinger Band: Bullish Short Term Volatility Breakout and Trending	Long	Close price above upper bollinger band(33,1).     Volume above average volume(10).     Average volume(10) is above 300,000.
Bollinger Band: High Above Upper Bollinger Band	Neutral	1. High above upper bollinger band(20,2). 2. Average volume(5) is above 100,000.
Donchian Channels: High Above Upper Donchian Channels	Long	High crossed above the upper Donchian Channel(14,4)
MA: Short Term Bullish Moving Average Crossover	Long	MA(10) crossed above MA(15) within the last 1 day.
Price: New 52 Week High	Long	1. Stock reach a new 52 week high. 2. Average volume(30) is above 50000.
Williams %R: Bearish Williams %R	Short	1. Williams %R(26) between 0 and -20. 2. Average volume(5) is above 100,000.



#### OVERSEA ENTERPRISE BERHAD (0153)

#### **OVERSEA**

Price updated at 15 Jul 2021 16:58

0 115	Change: +0.005	Volume: <b>5,722</b>
Last: <b>0.115</b>	Change (%): +4.55	Range: <b>0.110 - 0.115</b>

TA Scanner Results based on historical data up to 15 Jul 2021

Condition	Signal	Explanation
Bollinger Band: Bullish Long Term Volatility Breakout and Trending	Long	1. Close price above upper bollinger band(33,1). 2. Volume above average volume(50). 3. Average volume(50) is above 300,000.
Bollinger Band: Bullish Short Term Volatility Breakout and Trending	Long	Close price above upper bollinger band(33,1).     Volume above average volume(10).     Average volume(10) is above 300,000.
Bollinger Band: High Above Upper Bollinger Band	Neutral	"1. High above upper bollinger band(20,2). 2. Average volume(5) is above 100,000."
Donchian Channels: High Above Upper Donchian Channels	Long	High crossed above the upper Donchian Channel(14,4)
RSI: Short Term RSI 50 Bullish Crossover	Long	RSI(20) crossed above 50 within the last 1 day and RSI(20) 1 day ago below 50 for the last 5 days.     Volume above average volume(125).     Average volume(5) is above 100,000.
Volume: Volume Spike	Long	Volume is more than 500% above average volume(10).     Volume above 200000.     Close price above 0.10



#### **INARI AMERTRON BERHAD (0166)**

#### INARI

Price updated at 15 Jul 2021 16:59

Last: <b>3.200</b>	Change: -0.040	Volume: <b>62,327</b>
Last: <b>3.200</b>	Change (%): -1.23	Range: <b>3.190 - 3.270</b>

TA Scanner Results based on historical data up to 15 Jul 2021

Condition	Signal	Explanation
Bollinger Band: Bullish Long Term Volatility Breakout and Trending	Long	Close price above upper bollinger band(33,1).     Volume above average volume(50).     Average volume(50) is above 300,000.
Bollinger Band: Bullish Short Term Volatility Breakout and Trending	Long	Close price above upper bollinger band(33,1).     Volume above average volume(10).     Average volume(10) is above 300,000.
DM: Bullish Directional Movement	Long	-DI(14) crossed below +DI(14)
MA: Medium Term Bullish Moving Average Crossover	Long	MA(25) crossed above MA(50) within the last 1 day.
MACD: Bullish MACD Crossover	Long	1. MACD(12,26) diff line crossed above the MACD(12,26) signal line. 2. MACD Histogram(12,26) is above 0.
Parabolic SAR: Bearish Parabolic SAR Reversal	Neutral	Parabolic SAR 1 day ago above close price 1 day ago for the last 5 days.     Parabolic SAR below close price
RSI: Short Term RSI 50 Bullish Crossover	Long	1. RSI(20) crossed above 50 within the last 1 day and RSI(20) 1 day ago below 50 for the last 5 days. 2. Volume above average volume(125). 3. Average volume(5) is above 100,000.

Disclaimer: The information on this page is provided as a service to readers. It does not constitute financial advice and/or any investment recommendations. Past performance is not indicative of future results. We assume no liability for damages resulting from or arising out of the use of such information. It would be best if you did your own research to make your personal investment decisions wisely or consult a licenced investment advisor.



#### **BAHVEST**

Price updated at 15 Jul 2021 16:45

0 445	Change: -0.015	Volume: <b>15,591</b>
Last: <b>0.445</b>	Change (%): -3.26	Range: <b>0.425 - 0.465</b>

TA Scanner Results based on historical data up to 15 Jul 2021

Condition	Signal	Explanation
Bollinger Band: Bullish Long Term Volatility Breakout and Trending	Long	Close price above upper bollinger band(33,1).     Volume above average volume(50).     Average volume(50) is above 300,000.
Bollinger Band: Bullish Short Term Volatility Breakout and Trending	Long	Close price above upper bollinger band(33,1).     Volume above average volume(10).     Average volume(10) is above 300,000.
Bollinger Band: High Above Upper Bollinger Band	Neutral	High above upper bollinger band(20,2).     Average volume(5) is above 100,000.
CCI: Bearish CCI Overbought And Reversing	Short	1. CCl(26) above 100 and CCl(26) 1 day ago increasing for the last 3 days. 2. CCl(26) below CCl(26) 1 day ago
DM: Bullish Directional Movement	Long	-DI(14) crossed below +DI(14)
Donchian Channels: High Above Upper Donchian Channels	Long	High crossed above the upper Donchian Channel(14,4)
RSI: Short Term RSI 50 Bullish Crossover	Long	RSI(20) crossed above 50 within the last 1 day and RSI(20) 1 day ago below 50 for the last 5 days.     Volume above average volume(125).     Average volume(5) is above 100,000.
Williams %R: Bearish Williams %R	Short	1. Williams %R(26) between 0 and -20. 2. Average volume(5) is above 100,000.



#### SBC CORPORATION **BERHAD (5207)**

#### **SBCCORP**

Price updated at 15 Jul 2021 16:59

Last: <b>0.400</b>	Change: +0.010	Volume: <b>11,892</b>	
Last: <b>0.400</b>	Change (%): +2.56	Range: <b>0.400 - 0.420</b>	

TA Scanner Results based on historical data up to 15 Jul 2021

Condition	Signal	Explanation
Bollinger Band: High Above Upper Bollinger Band	Neutral	High above upper bollinger band(20,2).     Average volume(5) is above 100,000.
DM: Bullish Directional Movement	Long	-DI(14) crossed below +DI(14)
Donchian Channels: High Above Upper Donchian Channels	Long	High crossed above the upper Donchian Channel(14,4)
MACD: Bullish MACD Crossover	Long	MACD(12,26) diff line crossed above the MACD(12,26) signal line.     MACD Histogram(12,26) is above 0.
Parabolic SAR: Bearish Parabolic SAR Reversal	Neutral	Parabolic SAR 1 day ago above close price 1 day ago for the last 5 days.     Parabolic SAR below close price
Volume: Volume Spike	Long	1. Volume is more than 500% above average volume(10). 2. Volume above 200000. 3. Close price above 0.10



#### WCT HOLDINGS BERHAD (9679)

#### WCT

Price updated at 15 Jul 2021 16:59

0 545	Change: -0.005	Volume: <b>126,717</b>
Last: <b>0.545</b>	Change (%): -0.91	Range: <b>0.540 - 0.575</b>

TA Scanner Results based on hi	storical dat	a up to 15 Jul 2021
Condition	Signal	Explanation
Bollinger Band: Bullish Long Term Volatility Breakout and Trending	Long	Close price above upper bollinger band(33,1).     Volume above average volume(50).     Average volume(50) is above 300,000.
Bollinger Band: Bullish Short Term Volatility Breakout and Trending	Long	Close price above upper bollinger band(33,1).     Volume above average volume(10).     Average volume(10) is above 300,000.
Bollinger Band: High Above Upper Bollinger Band	Neutral	High above upper bollinger band(20,2).     Average volume(5) is above 100,000.
Candlestick: Indecision Doji	Neutral	Indecision: Doji
DM: Bullish Directional Movement	Long	-DI(14) crossed below +DI(14)
MACD: Bullish MACD Crossover	Long	MACD(12,26) diff line crossed above the MACD(12,26) signal line.     MACD Histogram(12,26) is above 0.
Parabolic SAR: Bearish Parabolic SAR Reversal	Neutral	Parabolic SAR 1 day ago above close price 1 day ago for the last 5 days.     Parabolic SAR below close price
Volume: 10 Days large value Buy Up trade	Long	1. 150K value Buy Up greater than Sell Down by 20% for 10 days.     2. 50K-100K value Buy Up greater than Sell Down by 20% for 10 days.     3. Average volume(10) is above 1000000
Volume: 5 Days large value Buy Up trade	Long	1. 150K value Buy Up greater than Sell Down by 20% for 5 days.     2. 50K-100K value Buy Up greater than Sell Down by 20% for 5 days.     3. Average volume(10) is above 1000000
Volume: Volume Spike	Long	Volume is more than 500% above average volume(10).     Volume above 200000.     Close price above 0.10

**Insider Activity** 

## Sign Up for Inve\$t

#### Definition

02 Jul 2021 - 02 Jul 2021 BJCORP

Insider Activity shows the trades made by substantial shareholders or directors of the company. Purchases by the directors and company share buyback may indicate the share price is undervalued and brings confidence to the price trend of the share price.



**ShareInvestor WebPro** > Fundamental > Insider Trades > click Search tab > Select Bursa > **click Stock name** > scroll up and leave at <Select Counter> Type Date Range for Announcement Date > click Search

Notice Period is (04 Ju	ıly 2021 - 10 Jı	uly 2021)			-
			Bought / (Sold)	No. of Sha	
Effective Change Date	Stock Name	Buyer/ Seller Name [Classification]	['000]	Trade	
05 Jul 2021 - 07 Jul 2021	3A	MR TEO KWEE HOCK [SSH]	Total 246	Total 51,207	% Held 10.445
06 Jul 2021 - 06 Jul 2021	AEON	EMPLOYEES PROVIDENT FUND BOARD [SSH]	-114	155,041	11.043
05 Jul 2021 - 05 Jul 2021	AEON	EMPLOYEES PROVIDENT FUND BOARD [SSH]	-1,185	155,156	11.051
02 Jul 2021 - 02 Jul 2021	AEON	EMPLOYEES PROVIDENT FUND BOARD [SSH]	-97	156,341	11.135
01 Jul 2021 - 01 Jul 2021	AEON	EMPLOYEES PROVIDENT FUND BOARD [SSH]	-228	156,438	11.142
07 Jul 2021 - 07 Jul 2021	AEONCR	ABRDN PLC (FORMERLY KNOWN AS STANDARD LIFE ABERDEEN PLC) [SSH]	-175	15,358	6.016
07 Jul 2021 - 07 Jul 2021	AEONCR	ABERDEEN ASSET MANAGEMENT PLC [SSH]	-175	15,358	6.016
06 Jul 2021 - 06 Jul 2021 06 Jul 2021 - 06 Jul 2021	AEONCR AEONCR	ABRDN PLC (FORMERLY KNOWN AS STANDARD LIFE ABERDEEN PLC) [SSH]  ABERDEEN ASSET MANAGEMENT PLC [SSH]	-6 -6	15,533 15,533	6.084
05 Jul 2021 - 05 Jul 2021	AEONCR	ABRDN PLC (FORMERLY KNOWN AS STANDARD LIFE ABERDEEN PLC) [SSH]	-9	15,539	6.086
05 Jul 2021 - 05 Jul 2021	AEONCR	ABERDEEN ASSET MANAGEMENT PLC [SSH]	-9	15,539	6.086
05 Jul 2021 - 06 Jul 2021	AFFIN	LEMBAGA TABUNG ANGKATAN TENTERA [SSH]	-1,040	747,097	
01 Jul 2021 - 02 Jul 2021	AFFIN	LEMBAGA TABUNG ANGKATAN TENTERA [SSH]	-1,020	748,136	
01 Jul 2021 - 02 Jul 2021	AFFIN	LEMBAGA TABUNG ANGKATAN TENTERA [SSH]	-1,020	748,136	
08 Jul 2021 - 08 Jul 2021	AIRPORT	KUMPULAN WANG PERSARAAN (DIPERBADANKAN) [SSH]	-126	93,452	5.633
06 Jul 2021 - 06 Jul 2021	AIRPORT	EMPLOYEES PROVIDENT FUND BOARD [SSH]	243	248,319	14.966
05 Jul 2021 - 05 Jul 2021	AIRPORT	EMPLOYEES PROVIDENT FUND BOARD [SSH]	72	248,076	14.952
07 Jun 2021 - 07 Jun 2021	AIRPORT	KUMPULAN WANG PERSARAAN (DIPERBADANKAN) [SSH]	-167	93,578	5.64
02 Jul 2021 - 02 Jul 2021 01 Jul 2021 - 01 Jul 2021	AIRPORT	EMPLOYEES PROVIDENT FUND BOARD [SSH]  EMPLOYEES PROVIDENT FUND BOARD [SSH]	304	248,003	14.947
30 Jun 2021 - 30 Jun 2021	AIRPORT	EMPLOYEES PROVIDENT FUND BOARD [33H]  EMPLOYEES PROVIDENT FUND BOARD [35H]	270	247,773	14.915
07 Jul 2021 - 07 Jul 2021	AJIYA	DATO DR MOHD AMINUDDIN BIN MOHD ROUSE [DIR/CEO]	-40		
06 Jul 2021 - 06 Jul 2021	ALAQAR	EMPLOYEES PROVIDENT FUND BOARD [SSH]	7	81,743	
05 Jul 2021 - 05 Jul 2021	ALAQAR	EMPLOYEES PROVIDENT FUND BOARD [SSH]	93	81,736	
02 Jul 2021 - 02 Jul 2021	ALAQAR	EMPLOYEES PROVIDENT FUND BOARD [SSH]	7	81,643	
01 Jul 2021 - 01 Jul 2021	ALAQAR	EMPLOYEES PROVIDENT FUND BOARD [SSH]	6	81,636	
30 Jun 2021 - 30 Jun 2021	ALAQAR	EMPLOYEES PROVIDENT FUND BOARD [SSH]	89	81,630	
06 Jul 2021 - 06 Jul 2021	ALLIANZ	EMPLOYEES PROVIDENT FUND BOARD [SSH]	2	10,662	6.007
05 Jul 2021 - 05 Jul 2021	ALLIANZ	EMPLOYEES PROVIDENT FUND BOARD [SSH]	9	10,661	6.006
06 Jul 2021 - 06 Jul 2021	ANCOM	DATO'SIEW KA WEI [SSH]	21	52,866	21.659
06 Jul 2021 - 06 Jul 2021	ANCOM	DATO SIEW KA WEI [DIR/CEO]	21	52,866	21.659
07 Jul 2021 - 07 Jul 2021 06 Jul 2021 - 06 Jul 2021	ANCOM	CHAN THYE SENG [DIR/CEO]  CHAN THYE SENG [DIR/CEO]	-30 -165	10,659	17.8 17.85
01 Jul 2021 - 02 Jul 2021	APM	DATO TAN HENG CHEW [DIR/CEO]	20	103,617	53.003
01 Jul 2021 - 02 Jul 2021	APM	DATO TAN HENG CHEW [SSH]	20	100,014	51.16
05 Jul 2021 - 05 Jul 2021	APPASIA	DATUK WIRA RAHADIAN MAHMUD BIN MOHAMMAD KHALIL [DIR/CEO]	4,500	4,500	0.404
07 Jul 2021 - 07 Jul 2021	ARANK	MR TAN WAN LAY [DIR/CEO]	1,200	3,440	30.482
07 Jul 2021 - 07 Jul 2021	ARANK	MR GAN CHOON SUN [DIR/CEO]	1,000	1,740	15.418
07 Jul 2021 - 07 Jul 2021	ARANK	DATUK LEOW CHONG HOWA [DIR/CEO]	100	380	3.367
07 Jul 2021 - 07 Jul 2021	ARANK	MR WONG TZE KAI [DIR/CEO]	100	380	3.367
07 Jul 2021 - 07 Jul 2021	ARANK	DATO' SHAHRIR BIN ABDUL JALIL [DIR/CEO]	100	100	0.886
07 Jul 2021 - 07 Jul 2021	ARANK	MISS LEOW VINZIE [DIR/CEO]	100	100	0.886
07 Jul 2021 - 07 Jul 2021	ARANK	DR LEONG CHIK WENG [DIR/CEO]	100	100	0.886
07 Jul 2021 - 07 Jul 2021 02 Jul 2021 - 02 Jul 2021	ASTRO	TUAN HAJI AHMED AZHAR BIN ABDULLAH [DIR/CEO]  EMPLOYEES PROVIDENT FUND BOARD ("EPF") [SSH]	-1,000	380,480	7.297
01 Jul 2021 - 01 Jul 2021	ASTRO	EMPLOYEES PROVIDENT FUND BOARD ("EPF") [SSH]	-2,000	381,480	7.316
30 Jun 2021 - 30 Jun 2021	ASTRO	EMPLOYEES PROVIDENT FUND BOARD ("EPF") [SSH]	-2,000	383,480	7.354
07 Jul 2021 - 07 Jul 2021	AT	MR MAK SIEW WEI [DIR/CEO]	30,000	413,646	9.5
07 Jul 2021 - 07 Jul 2021	AT	MR MAK SIEW WEI [SSH]	30,000	413,646	9.5
05 Jul 2021 - 05 Jul 2021	AT	MR MAK SIEW WEI [DIR/CEO]	164,999		
02 Jul 2021 - 02 Jul 2021	AT	MR MAK SIEW WEI [SSH]	35,000	383,646	8.872
02 Jul 2021 - 02 Jul 2021	AT	MR MAK SIEW WEI [DIR/CEO]	35,000	383,646	8.872
06 Jul 2021 - 06 Jul 2021	AXIATA	EMPLOYEES PROVIDENT FUND BOARD [SSH]	-596	1,570,311	17.119
05 Jul 2021 - 05 Jul 2021 02 Jul 2021 - 02 Jul 2021	AXIATA	EMPLOYEES PROVIDENT FUND BOARD [SSH]  EMPLOYEES PROVIDENT FUND BOARD [SSH]	-55 -388	1,570,908 1,570,963	17.126 17.126
01 Jul 2021 - 02 Jul 2021	AXIATA	EMPLOYEES PROVIDENT FUND BOARD [SSH]  EMPLOYEES PROVIDENT FUND BOARD [SSH]	-157	1,570,963	17.126
06 Jul 2021 - 06 Jul 2021	AXREIT	EMPLOYEES PROVIDENT FUND BOARD [SSH]	7	217,973	15.069
05 Jul 2021 - 05 Jul 2021	AXREIT	EMPLOYEES PROVIDENT FUND BOARD [SSH]	150	217,966	15.069
02 Jul 2021 - 02 Jul 2021	AXREIT	LEMBAGA TABUNG HAJI [SSH]	54	74,679	5.163
01 Jul 2021 - 01 Jul 2021	AXREIT	EMPLOYEES PROVIDENT FUND BOARD [SSH]	25	217,816	15.058
02 Jul 2021 - 02 Jul 2021	AXREIT	KUMPULAN WANG PERSARAAN (DIPERBADANKAN) [SSH]	69	174,480	12.063
01 Jul 2021 - 01 Jul 2021	AXREIT	LEMBAGA TABUNG HAJI [SSH]	171	74,625	5.159
30 Jun 2021 - 30 Jun 2021	AXREIT	EMPLOYEES PROVIDENT FUND BOARD [SSH]	136	217,791	15.057
06 Jul 2021 - 06 Jul 2021	BAUTO	EMPLOYEES PROVIDENT FUND BOARD [SSH]	-306	239,104	20.587
05 Jul 2021 - 07 Jul 2021	BAUTO	DATO: SRI VEOLI CHOON SAN (SSH)	140	170,080	14.644
05 Jul 2021 - 07 Jul 2021	BAUTO	DATO' SRI YEOH CHOON SAN [SSH]	140	169,125	14.561 14.561
05 Jul 2021 - 07 Jul 2021 05 Jul 2021 - 07 Jul 2021	BAUTO	DATO' SRI YEOH CHOON SAN [DIR/CEO]  DATO' LEE KOK CHUAN [SSH]	140	169,125 167,587	14.561
05 Jul 2021 - 07 Jul 2021	BAUTO	DATO LEE KOK CHUAN [DIR/CEO]	140	167,587	14.429
05 Jul 2021 - 07 Jul 2021	BAUTO	DYNAMIC MILESTONE SDN BHD [SSH]	140	165,636	14.261
05 Jul 2021 - 05 Jul 2021	BAUTO	PRUDENTIAL PLC [SSH]	27	58,274	5.017
02 Jul 2021 - 02 Jul 2021	BAUTO	EMPLOYEES PROVIDENT FUND BOARD [SSH]	-98	239,410	20.613
	BAUTO	EMPLOYEES PROVIDENT FUND BOARD [SSH]	-52	239,507	20.622
01 Jul 2021 - 01 Jul 2021	Brio i o				
01 Jul 2021 - 01 Jul 2021 30 Jun 2021 - 30 Jun 2021	BAUTO	EMPLOYEES PROVIDENT FUND BOARD [SSH]	-85	239,559	20.626
		EMPLOYEES PROVIDENT FUND BOARD [SSH]  MR KOO HOONG KWAN [DIR/CEO]  ENCIK ABDUL JALIL BIN ABDUL RASHEED [DIR/CEO]	-85 -195 2,000	239,559	20.626 3.649

TAN SRI DATO' SERI VINCENT TAN CHEE YIOUN [DIR/CEO]

	uly 2021 - 10 Ju		Bought	No. of Sha	res Af
Effective Change Date	Stock Name	Buyer/ Seller Name [Classification]	/ (Sold) ['000]	Trade	
			Total	Total	% н
02 Jul 2021 - 02 Jul 2021	BJCORP	TAN SRI DATO' SERI VINCENT TAN CHEE YIOUN [SSH]	5,000	2,503,386	48.9
02 Jul 2021 - 02 Jul 2021	BJCORP	ENCIK ABDUL JALIL BIN ABDUL RASHEED [DIR/CEO]	3,000	184,571	3.60
07 Jul 2021 - 08 Jul 2021	BJCORP-LD	TAN SRI DATO' SERI VINCENT TAN CHEE YIOUN [DIR/CEO]	-148	221,706	44.9
05 Jul 2021 - 06 Jul 2021	BJCORP-LD	TAN SRI DATO' SERI VINCENT TAN CHEE YIOUN [DIR/CEO]	-500	221,855	45.00
01 Jul 2021 - 02 Jul 2021	BJCORP-LD	TAN SRI DATO' SERI VINCENT TAN CHEE YIOUN [DIR/CEO]	-800	222,355	45.10
01 Jul 2021 - 01 Jul 2021	BJFOOD	MR SYDNEY LAWRANCE QUAYS [DIR/CEO]	-13	528	0.14
02 Jul 2021 - 02 Jul 2021	вјтото	TAN SRI DATO' SERI VINCENT TAN CHEE YIOUN [SSH]	-300	667,144	49.7
05 Jul 2021 - 07 Jul 2021	BONIA	MR CHIANG SANG SEM [DIR/CEO]	23	143,905	71.5
05 Jul 2021 - 07 Jul 2021	BONIA	MR CHIANG SANG SEM [SSH]	23	130,923	65.1
02 Jul 2021 - 02 Jul 2021	BONIA	MR CHIANG SANG SEM [DIR/CEO]	37	143,882	71.5
02 Jul 2021 - 02 Jul 2021	BONIA	MR CHIANG SANG SEM [SSH]	37	130,900	65.1
05 Jul 2021 - 05 Jul 2021	BRAHIMS	DATO' SERI IBRAHIM BIN HAJI AHMAD [DIR/CEO]	17,720	75,973	24.7
5 Jul 2021 - 05 Jul 2021	BRAHIMS	DATO' SERI IBRAHIM BIN HAJI AHMAD [SSH]	17,720	75,973	24.7
7 Jul 2021 - 07 Jul 2021	BSTEAD	KUMPULAN WANG PERSARAAN (DIPERBADANKAN) [SSH]	-2,000	157,122	7.75
16 Jul 2021 - 06 Jul 2021	BSTEAD	KUMPULAN WANG PERSARAAN (DIPERBADANKAN) [SSH]	-1,000	159,122	7.85
8 Jul 2021 - 08 Jul 2021	BURSA	KUMPULAN WANG PERSARAAN (DIPERBADANKAN) [SSH]	26	90,650	11.3
6 Jul 2021 - 06 Jul 2021	BURSA	EMPLOYEES PROVIDENT FUND BOARD [SSH]	300	59,704	7.3
			200	-	+
5 Jul 2021 - 05 Jul 2021	BURSA	EMPLOYEES PROVIDENT FUND BOARD [SSH]		59,404	7.3
6 Jul 2021 - 06 Jul 2021	BURSA	KUMPULAN WANG PERSARAAN (DIPERBADANKAN) [SSH]	35	90,624	11.
2 Jul 2021 - 02 Jul 2021	BURSA	EMPLOYEES PROVIDENT FUND BOARD [SSH]	300	59,204	7.3
0 Jun 2021 - 30 Jun 2021	BURSA	EMPLOYEES PROVIDENT FUND BOARD [SSH]	268	58,904	7.2
7 Jul 2021 - 08 Jul 2021	CAELY	DATO' WIRA NG CHUN HAU [SSH]	299	63,124	24.
7 Jul 2021 - 08 Jul 2021	CAELY	DATO' WIRA NG CHUN HAU [DIR/CEO]	299	63,124	24.
2 Jul 2021 - 02 Jul 2021	CAELY	DATO' WIRA NG CHUN HAU [DIR/CEO]	20	62,824	24.
2 Jul 2021 - 02 Jul 2021	CAELY	DATO' WIRA NG CHUN HAU [SSH]	20	62,824	24.
8 Jul 2021 - 08 Jul 2021	СННВ	TAN SRI LEE KIM TIONG @ LEE KIM YEW [SSH]	23	179,110	65.
8 Jul 2021 - 08 Jul 2021	СННВ	TAN SRI LEE KIM TIONG @ LEE KIM YEW [DIR/CEO]	23	179,110	65.
7 Jul 2021 - 07 Jul 2021	СННВ	TAN SRI LEE KIM TIONG @ LEE KIM YEW [SSH]	26	179,087	65.
7 Jul 2021 - 07 Jul 2021	СННВ	TAN SRI LEE KIM TIONG @ LEE KIM YEW [DIR/CEO]	26	179,087	65.
16 Jul 2021 - 06 Jul 2021	СННВ	TAN SRI LEE KIM TIONG @ LEE KIM YEW [SSH]	19	179,061	65.
6 Jul 2021 - 06 Jul 2021	СННВ	TAN SRI LEE KIM TIONG @ LEE KIM YEW [DIR/CEO]	19	179,061	65.
5 Jul 2021 - 05 Jul 2021	СННВ	TAN SRI LEE KIM TIONG @ LEE KIM YEW [DIR/CEO]	9	179,042	65.
					+
15 Jul 2021 - 05 Jul 2021	СННВ	TAN SRI LEE KIM TIONG @ LEE KIM YEW [SSH]	9	179,042	65.
2 Jul 2021 - 02 Jul 2021	СННВ	TAN SRI LEE KIM TIONG @ LEE KIM YEW [SSH]	3	179,034	65.
02 Jul 2021 - 02 Jul 2021	СННВ	TAN SRI LEE KIM TIONG @ LEE KIM YEW [DIR/CEO]	3	179,034	65.
19 Jul 2021 - 09 Jul 2021	CHINHIN	MR CHIAU HAW CHOON [DIR/CEO]	-2,000	347,118	41.
99 Jul 2021 - 09 Jul 2021	CHINHIN	MR CHIAU HAW CHOON [SSH]	-2,000	347,118	41.
06 Jul 2021 - 09 Jul 2021	CHINHIN	DATUK SERI CHIAU BENG TEIK JP [DIR/CEO]	-7,368	466,086	55.
06 Jul 2021 - 09 Jul 2021	CHINHIN	DATUK SERI CHIAU BENG TEIK JP [SSH]	-7,368	466,086	55.
02 Jul 2021 - 02 Jul 2021	CIMB	EMPLOYEES PROVIDENT FUND BOARD [SSH]	-2,396	1,539,526	15.
01 Jul 2021 - 01 Jul 2021	CIMB	EMPLOYEES PROVIDENT FUND BOARD [SSH]	-2,754	1,541,922	15.4
01 Jul 2021 - 01 Jul 2021	CIMB	KUMPULAN WANG PERSARAAN (DIPERBADANKAN) [SSH]	65	668,278	6.6
80 Jun 2021 - 30 Jun 2021	CIMB	EMPLOYEES PROVIDENT FUND BOARD [SSH]	448	1,544,676	15.
29 Jun 2021 - 29 Jun 2021	CIMB	EMPLOYEES PROVIDENT FUND BOARD [SSH]	1,279	1,544,228	15.
28 Jun 2021 - 28 Jun 2021	CIMB	EMPLOYEES PROVIDENT FUND BOARD [SSH]	-3,000	1,542,949	15.
25 Jun 2021 - 25 Jun 2021	CIMB	EMPLOYEES PROVIDENT FUND BOARD [SSH]	-6,000	1,545,949	15.
05 Jul 2021 - 05 Jul 2021	CMMT	EMPLOYEES PROVIDENT FUND BOARD [SSH]	42	286,428	13.
02 Jul 2021 - 03 Jul 2021					+
· · · · · · · · · · · · · · · · · · ·	CMMT	EMPLOYEES PROVIDENT FUND BOARD [SSH]	52	286,386	13.
0 Jun 2021 - 30 Jun 2021	CMMT	EMPLOYEES PROVIDENT FUND BOARD [SSH]	37	286,334	13.
0 Jun 2021 - 30 Jun 2021	CMSB	LEMBAGA TABUNG HAJI [SSH]	-200	83,045	
5 Jul 2021 - 07 Jul 2021	CRG	DATO' SRI CHIANG FONG YEE [DIR/CEO]	24	247,898	30.
5 Jul 2021 - 07 Jul 2021	CRG	DATO' SRI CHIANG FONG YEE [SSH]	24	247,898	30.
19 Jul 2021 - 09 Jul 2021	CVIEW	PUAN SADIAH BINTI SULEIMAN [SSH]	-140	17,583	17.
9 Jul 2021 - 09 Jul 2021	CVIEW	ENCIK MUNAWIR BIN KHADRI [SSH]	-140	7,550	7.5
9 Jul 2021 - 09 Jul 2021	CVIEW	NEOASAS TEKNIK SDN. BHD. [SSH]	-140	7,550	7.5
7 Jul 2021 - 07 Jul 2021	CVIEW	PUAN SADIAH BINTI SULEIMAN [SSH]	-190	17,723	17.
7 Jul 2021 - 07 Jul 2021	CVIEW	ENCIK MUNAWIR BIN KHADRI [SSH]	-190	7,690	7.6
7 Jul 2021 - 07 Jul 2021	CVIEW	NEOASAS TEKNIK SDN. BHD. [SSH]	-190	7,690	7.6
5 Jul 2021 - 07 Jul 2021	D&O	MR JESPER BJOERN MADSEN [DIR/CEO]	-340	580	0.0
02 Jul 2021 - 06 Jul 2021	D&O	MR YEOW SEE YUEN [DIR/CEO]	550	5,337	0.4
02 Jul 2021 - 02 Jul 2021	DESTINI	DATO' ROZABIL @ ROZAMUJIB BIN ABDUL RAHMAN [SSH]	1,000	316,527	20.
02 Jul 2021 - 02 Jul 2021	DESTINI	DATO' ROZABIL @ ROZAMUJIB BIN ABDUL RAHMAN [DIR/CEO]	1,000	316,527	20.
18 Jul 2021 - 08 Jul 2021	DIALOG	KUMPULAN WANG PERSARAAN (DIPERBADANKAN) [SSH]	1,353	519,121	9.2
5 Jul 2021 - 05 Jul 2021	DIALOG	EMPLOYEES PROVIDENT FUND BOARD [SSH]	1,875	656,716	11.
16 Jul 2021 - 06 Jul 2021	DIALOG	KUMPULAN WANG PERSARAAN (DIPERBADANKAN) [SSH]	730	517,768	9.1
12 Jul 2021 - 02 Jul 2021	DIALOG	EMPLOYEES PROVIDENT FUND BOARD [SSH]	1,300	654,840	11.
					+
11 Jul 2021 - 01 Jul 2021	DIALOG	EMPLOYEES PROVIDENT FUND BOARD [SSH]	1,050	653,540	11.
2 Jul 2021 - 02 Jul 2021	DIALOG	KUMPULAN WANG PERSARAAN (DIPERBADANKAN) [SSH]	584	517,038	9.1
0 Jun 2021 - 30 Jun 2021	DIALOG	EMPLOYEES PROVIDENT FUND BOARD [SSH]	1,400	652,490	11.
1 Jun 2021 - 01 Jun 2021	DIGISTA	MEJAR (K) DATUK WIRA LEE WAH CHONG [SSH]	69,280	277,778	26.
1 Jun 2021 - 01 Jun 2021	DIGISTA	MEJAR (K) DATUK WIRA LEE WAH CHONG [DIR/CEO]	69,280	277,778	26.
1 Jun 2021 - 01 Jun 2021	DIGISTA	LWC CAPITAL SDN. BHD. [SSH]	69,280	277,121	26.
15 Jul 2021 - 05 Jul 2021	DPHARMA	EMPLOYEES PROVIDENT FUND BOARD [SSH]	-250	58,386	8.2
1 Jul 2021 - 01 Jul 2021	DPHARMA	EMPLOYEES PROVIDENT FUND BOARD [SSH]	-291	58,636	8.3
2 Jul 2021 - 02 Jul 2021	DRBHCOM	EMPLOYEES PROVIDENT FUND BOARD [SSH]	108	186,193	9.6
	DRBHCOM	EMPLOYEES PROVIDENT FUND BOARD [SSH]			9.6
1 Jul 2021 - 01 Jul 2021			100	186,086	9.5

**Disclaimer:** The Information in Insider Activity is extracted from <a href="https://www.shareinvestor.com/fundamental/insider trades">www.shareinvestor.com/fundamental/insider trades</a>. The information on this page is provided as a service to readers. It does not constitute financial advice and/or any investment recommendations. We assume no liability for damages resulting from or arising out of the use of such information. Whilst every effort is made to ensure accuracy, the information presented is not the official record of shareholder filings. Readers are advised to read the original filings on the Bursa Malaysia website at www.bursamalaysia.com

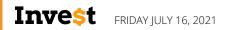
5,000 2,518,335 49.248





	ıly 2021 - 10 Ju		Bought / (Sold)	No. of Sha	
Effective Change Date	Stock Name	Buyer/ Seller Name [Classification]	['000]	Trade Total	['000] % Held
06 Jul 2021 - 06 Jul 2021	DSONIC	MR CHEW BEN BEN [SSH]		500,700	17.357
01 Jul 2021 - 01 Jul 2021 30 Jun 2021 - 30 Jun 2021	DSONIC	ENCIK SAFIAN BIN MOHD YUNUS [DIR/CEO] URUSHARTA JAMAAH SDN. BHD. [SSH]	-30,000 400	112,500 239,096	8.288
05 Jul 2021 - 05 Jul 2021 02 Jul 2021 - 02 Jul 2021	DUFU	WONG SER YIAN [SSH] WONG SER YIAN [SSH]	-10 -5	26,781	5.137 5.139
05 Jul 2021 - 05 Jul 2021 05 Jul 2021 - 05 Jul 2021	E&O E&O	DATUK TEE ENG HO [DIR/CEO]  MR TEE ENG SENG [SSH]	181	712,660 712,376	49.79 49.77
05 Jul 2021 - 05 Jul 2021	E&O	DATUK TEE ENG HO [SSH]	181	712,376	49.77
05 Jul 2021 - 05 Jul 2021 05 Jul 2021 - 05 Jul 2021	E&O	DATIN TOH SIEW CHUON [SSH]  AMAZING PARADE SDN BHD [SSH]	181	569,234 568,950	39.77 39.75
01 Jul 2021 - 01 Jul 2021 01 Jul 2021 - 01 Jul 2021	E&O E&O	DATUK TEE ENG HO [DIR/CEO]  MR TEE ENG SENG [SSH]	480	712,479 712,195	49.78 49.76
01 Jul 2021 - 01 Jul 2021	E&O	DATUK TEE ENG HO [SSH]	480	712,195	49.76
01 Jul 2021 - 01 Jul 2021 01 Jul 2021 - 01 Jul 2021	E&O E&O	DATIN TOH SIEW CHUON [SSH]  AMAZING PARADE SDN BHD [SSH]	480	569,053 568,769	39.76 39.74
02 Jul 2021 - 02 Jul 2021 02 Jul 2021 - 02 Jul 2021	EATECH ECOFIRS	DATUK DATO' ABDUL HAK BIN MD. AMIN [SSH]  DATO' TIONG KWING HEE [DIR/CEO]	-900 -5,400	132,233	15.614
02 Jul 2021 - 02 Jul 2021	ECOFIRS	DATO' TIONG KWING HEE [SSH]	-5,400	132,233	15.614
06 Jul 2021 - 06 Jul 2021 06 Jul 2021 - 06 Jul 2021	ECOWLD ECOWLD	DATO' LEONG KOK WAH [DIR/CEO]  DATO' LEONG KOK WAH [SSH]	-200	1,208,194	41.034
06 Jul 2021 - 06 Jul 2021 06 Jul 2021 - 06 Jul 2021	ECOWLD ECOWLD	TAN SRI DATO' SRI LIEW KEE SIN [SSH]  TAN SRI DATO' SRI LIEW KEE SIN [DIR/CEO]	200	434,638 434,638	14.761
06 Jul 2021 - 06 Jul 2021	ECOWLD	TAN SRI ABDUL RASHID BIN ABDUL MANAF [DIR/CEO]	-200	238,275	8.093
06 Jul 2021 - 06 Jul 2021 06 Jul 2021 - 06 Jul 2021	ECOWLD ECOWLD	ECO WORLD DEVELOPMENT HOLDINGS SDN. BHD. [SSH]  TAN SRI ABDUL RASHID BIN ABDUL MANAF [SSH]	-200 -200	238,275 238,275	8.093 8.093
06 Jul 2021 - 06 Jul 2021 02 Jul 2021 - 02 Jul 2021	ECOWLD ECOWLD	PUAN SRI DATIN SRI HOW TENG [SSH]  DATO' LEONG KOK WAH [SSH]	200 -400	157,650 1,208,394	5.354
02 Jul 2021 - 02 Jul 2021	ECOWLD	DATO' LEONG KOK WAH [DIR/CEO]	-400	1,208,394	41.041
02 Jul 2021 - 02 Jul 2021 02 Jul 2021 - 02 Jul 2021	ECOWLD ECOWLD	TAN SRI DATO' SRI LIEW KEE SIN [DIR/CEO]  TAN SRI DATO' SRI LIEW KEE SIN [SSH]	300	434,438 434,438	14.754
02 Jul 2021 - 02 Jul 2021 02 Jul 2021 - 02 Jul 2021	ECOWLD ECOWLD	ECO WORLD DEVELOPMENT HOLDINGS SDN. BHD. [SSH] TAN SRI ABDUL RASHID BIN ABDUL MANAF [SSH]	-400 -400	238,475	8.099 8.099
02 Jul 2021 - 02 Jul 2021	ECOWLD	TAN SRI ABDUL RASHID BIN ABDUL MANAF [DIR/CEO]	-400	238,475	8.099
02 Jul 2021 - 02 Jul 2021 08 Jul 2021 - 08 Jul 2021	ECOWLD ESCERAM	PUAN SRI DATIN SRI HOW TENG TENG [SSH]  MR TAN SAN KWANG [SSH]	300 -25,000	157,450	5.347
06 Jul 2021 - 06 Jul 2021	F&N F&N	EMPLOYEES PROVIDENT FUND BOARD [SSH]	45	46,969	12.806
05 Jul 2021 - 05 Jul 2021 02 Jul 2021 - 02 Jul 2021	F&N F&N	EMPLOYEES PROVIDENT FUND BOARD [SSH] EMPLOYEES PROVIDENT FUND BOARD [SSH]	13	46,924 46,911	12.794
01 Jul 2021 - 01 Jul 2021 30 Jun 2021 - 30 Jun 2021	F&N F&N	EMPLOYEES PROVIDENT FUND BOARD [SSH] EMPLOYEES PROVIDENT FUND BOARD [SSH]	16 97	46,907 46,891	12.789 12.785
07 Jul 2021 - 08 Jul 2021	FARLIM	FARLIM HOLDING SDN. BHD. [SSH]	-90	70,042	45.772
05 Jul 2021 - 05 Jul 2021 01 Jul 2021 - 02 Jul 2021	FARLIM FARLIM	FARLIM HOLDING SDN. BHD. [SSH] FARLIM HOLDING SDN. BHD. [SSH]	-5 -36	70,132 70,137	45.83 45.834
05 Jul 2021 - 05 Jul 2021 05 Jul 2021 - 05 Jul 2021	FSBM	MISS TAN WAN YEN [DIR/CEO] MISS TAN WAN YEN [SSH]	-680 -680	21,505 21,505	15.336 15.336
02 Jul 2021 - 02 Jul 2021	GBGAQRS	DATUK KAMARUDIN BIN MD. ALI [DIR/CEO]	10	404	0.074
30 Jun 2021 - 30 Jun 2021 02 Jul 2021 - 02 Jul 2021	GBGAQRS GCAP	EMPLOYEES PROVIDENT FUND BOARD [SSH]  DATUK YAP YEE PING [DIR/CEO]	100	38,039 12,179	7.008 3.79
02 Jul 2021 - 02 Jul 2021 06 Jul 2021 - 06 Jul 2021	GCAP GENETEC	MR LEE YEE LONG [SSH] MR CHEN KHAI VOON [SSH]	300 86	26,400 9,229	8.232 18.298
05 Jul 2021 - 05 Jul 2021	GENP	EMPLOYEES PROVIDENT FUND BOARD [SSH]	-65	124,092	13.831
01 Jul 2021 - 01 Jul 2021 01 Jul 2021 - 01 Jul 2021	GFM GFM	MR ASHOK VIRENDRA SHAH [DIR/CEO]  ENCIK ZAINAL ARIFIN BIN KHALID [DIR/CEO]	30	60	0.011
01 Jul 2021 - 01 Jul 2021	GFM	MR YONG HEE KONG [DIR/CEO]	30	60	0.011
09 Jul 2021 - 09 Jul 2021 07 Jul 2021 - 07 Jul 2021	GIIB	MR YEE WEI MENG [SSH] MR YEE WEI MENG [SSH]	-1	62,446 62,447	17.206
06 Jul 2021 - 06 Jul 2021 05 Jul 2021 - 05 Jul 2021	GIIB	MR YEE WEI MENG [SSH] MR YEE WEI MENG [SSH]	-1	62,448 62,449	17.206 17.207
08 Jul 2021 - 08 Jul 2021	GTRONIC	LEMBAGA TABUNG HAJI [SSH]	389	37,531	
07 Jul 2021 - 07 Jul 2021 05 Jul 2021 - 05 Jul 2021	GTRONIC GTRONIC	LEMBAGA TABUNG HAJI [SSH] EMPLOYEES PROVIDENT FUND BOARD ("EPF BOARD") [SSH]	-886	37,142 126,494	
05 Jul 2021 - 06 Jul 2021 02 Jul 2021 - 02 Jul 2021	GTRONIC GTRONIC	LEMBAGA TABUNG HAJI [SSH] EMPLOYEES PROVIDENT FUND BOARD ("EPF BOARD") [SSH]	850 -209	36,879 127,379	
02 Jul 2021 - 02 Jul 2021	GTRONIC	LEMBAGA TABUNG HAJI [SSH]	500	36,029	
01 Jul 2021 - 01 Jul 2021 30 Jun 2021 - 01 Jul 2021	GTRONIC GTRONIC	EMPLOYEES PROVIDENT FUND BOARD ("EPF BOARD") [SSH]  LEMBAGA TABUNG HAJI [SSH]	-196 1,000	127,588 35,529	
06 Jul 2021 - 06 Jul 2021	HAIO	MADAM TAN KENG SONG [SSH]	2,885	77,884	25.953
06 Jul 2021 - 06 Jul 2021 06 Jul 2021 - 06 Jul 2021	HAIO	MR TAN KAI HEE [DIR/CEO] MR TAN KENG KANG [DIR/CEO]	2,856 2,856	77,121 77,121	25.698 25.698
06 Jul 2021 - 06 Jul 2021 06 Jul 2021 - 06 Jul 2021	HAIO HAIO	MADAM PHAN VAN DENH [SSH]  MR TAN KENG KANG [SSH]	2,856 2,856	77,121 77,121	25.698 25.698
06 Jul 2021 - 06 Jul 2021	HAIO	MR TAN KAI HEE [SSH]	2,856	77,121	25.698
06 Jul 2021 - 06 Jul 2021 06 Jul 2021 - 06 Jul 2021	HAIO	AKINTAN SDN BHD [SSH] MR CHIA KUO WUI [DIR/CEO]	904 53	24,396 1,434	8.129 0.478
06 Jul 2021 - 06 Jul 2021 06 Jul 2021 - 06 Jul 2021	HAIO HAIO	MR HEW VON KIN [DIR/CEO] MR TAN KIM SIONG [DIR/CEO]	15	417 62	0.139
06 Jul 2021 - 06 Jul 2021	HAIO	MR SOON ENG SING [DIR/CEO]	2	52	0.017
07 Jul 2021 - 07 Jul 2021 30 Jun 2021 - 30 Jun 2021	HARTA HARTA	MR KUAN KAM PENG [SSH] EMPLOYEES PROVIDENT FUND BOARD [SSH]	50 150	1,268,471 262,082	37.007 7.646
08 Jul 2021 - 08 Jul 2021	HHGROUP	MR HO WHYE CHONG [DIR/CEO]	30	4,388	3.162
07 Jul 2021 - 07 Jul 2021 05 Jul 2021 - 05 Jul 2021	HHGROUP	MR HO WHYE CHONG [DIR/CEO] MR GOH BOON LEONG [SSH]	1,000	4,358 19,069	3.141 13.746
05 Jul 2021 - 05 Jul 2021 05 Jul 2021 - 05 Jul 2021	HHGROUP	MR LIM ENG YAT [SSH] POLARGAS SDN. BHD. [SSH]	40	9,865 9,865	7.111 7.111
02 Jul 2021 - 02 Jul 2021	HHGROUP	POLARGAS SDN. BHD. [SSH]	14	9,825	7.083
02 Jul 2021 - 02 Jul 2021 06 Jul 2021 - 06 Jul 2021	HHGROUP HLBANK	MR LIM ENG YAT [SSH] EMPLOYEES PROVIDENT FUND BOARD [SSH]	31	9,825 213,797	7.083 10.246
05 Jul 2021 - 05 Jul 2021 02 Jul 2021 - 02 Jul 2021	HLBANK HLBANK	EMPLOYEES PROVIDENT FUND BOARD [SSH]  EMPLOYEES PROVIDENT FUND BOARD [SSH]	183 -320	213,767 213,584	10.245
01 Jul 2021 - 01 Jul 2021	HLBANK	EMPLOYEES PROVIDENT FUND BOARD [SSH]	13	213,904	10.251
30 Jun 2021 - 30 Jun 2021 06 Jul 2021 - 07 Jul 2021	HLBANK HSL	EMPLOYEES PROVIDENT FUND BOARD [SSH]  MADAM TANG SING NGIIK [SSH]	437 868	213,891 9,035	10.251 60.108
02 Jul 2021 - 05 Jul 2021 02 Jul 2021 - 02 Jul 2021	HSL IBHD	MADAM TANG SING NGIIK [SSH]  TAN SRI LIM KIM HONG [SSH]	5,638	8,166 769,151	59.95 67.703
02 Jul 2021 - 02 Jul 2021	IBHD	TAN SRI LIM KIM HONG [DIR/CEO]	400	769,151	67.703
02 Jul 2021 - 02 Jul 2021 02 Jul 2021 - 02 Jul 2021	IBHD IBHD	SUMUR VENTURES SDN BHD [SSH] SUMURWANG SDN BHD [SSH]	400	735,577 649,987	64.748 57.214
07 Jul 2021 - 07 Jul 2021	IBHD-PA	TAN SRI LIM KIM HONG [SSH]	2	593,316	82.264
07 Jul 2021 - 07 Jul 2021 07 Jul 2021 - 07 Jul 2021	IBHD-PA	TAN SRI LIM KIM HONG [DIR/CEO] SUMUR VENTURES SDN BHD [SSH]	2	593,316 571,114	79.186
07 Jul 2021 - 07 Jul 2021 01 Jul 2021 - 01 Jul 2021	IBHD-PA IBHD-PA	SUMURWANG SDN BHD [SSH] TAN SRI LIM KIM HONG [DIR/CEO]	990	502,787 593,314	69.712 82.264
01 Jul 2021 - 01 Jul 2021	IBHD-PA	TAN SRI LIM KIM HONG [SSH]	990	593,314	82.264
01 Jul 2021 - 01 Jul 2021 01 Jul 2021 - 01 Jul 2021	IBHD-PA	SUMUR VENTURES SDN BHD [SSH] SUMURWANG SDN BHD [SSH]	700 700	571,112 502,784	79.186 69.712
02 Jul 2021 - 02 Jul 2021 06 Jul 2021 - 06 Jul 2021	ICON ICTZONE	DATO' SRI HADIAN BIN HASHIM [DIR/CEO]  MR LIM KOK KWANG [DIR/CEO]	2,260	76,760 1,050	2.84
02 Jul 2021 - 02 Jul 2021	IGBB	DATO' SERI ROBERT TAN CHUNG MENG [DIR/CEO]	25	268,422	29.88
02 Jul 2021 - 02 Jul 2021	IGBB	DATO' SERI ROBERT TAN CHUNG MENG [SSH]	25	268,422	29.88
02 Jul 2021 - 02 Jul 2021	IGBB	MISS PAULINE TAN SUAT MING [SSH]	25	263,547	29.338

Iotice Period is (04 Ju	Stock Name	Buyer/ Seller Name [Classification]	Bought / (Sold)	No. of Sha Trade	
nective change bate	Stock Name	Buyer Seller Name [classification]	['000] Total	Total	% H
2 Jul 2021 - 02 Jul 2021	IGBB IGBB	WAH SEONG (MALAYA) TRADING CO SDN BHD [SSH]	25	175,075	19.48
9 Jun 2021 - 02 Jul 2021 6 Jul 2021 - 06 Jul 2021	IGBREIT	TAN CHIN NAM SDN BHD [SSH]  EMPLOYEES PROVIDENT FUND BOARD ("EPF BOARD") [SSH]	25 153	434,155 372,778	48.32 10.45
7 Jul 2021 - 07 Jul 2021	IGBREIT	KUMPULAN WANG PERSARAAN (DIPERBADANKAN) [SSH]	-69	268,772	7.535
5 Jul 2021 - 05 Jul 2021 2 Jul 2021 - 02 Jul 2021	IGBREIT	EMPLOYEES PROVIDENT FUND BOARD ("EPF BOARD") [SSH]  EMPLOYEES PROVIDENT FUND BOARD ("EPF BOARD") [SSH]	38	372,625 372,604	10.44
6 Jul 2021 - 06 Jul 2021	IGBREIT	DATO SERI ROBERT TAN CHUNG MENG [DIR/CEO]	477	1,932,107	54.17
6 Jul 2021 - 06 Jul 2021 1 Jul 2021 - 01 Jul 2021	IGBREIT IGBREIT	DATO SERI ROBERT TAN CHUNG MENG [SSH]  EMPLOYEES PROVIDENT FUND BOARD ("EPF BOARD") [SSH]	477 59	1,932,107 372,565	54.17 10.44
0 Jun 2021 - 30 Jun 2021	IGBREIT	EMPLOYEES PROVIDENT FUND BOARD ("EPF BOARD") [SSH]	18	372,506	10.44
6 Jul 2021 - 06 Jul 2021	IHH	EMPLOYEES PROVIDENT FUND BOARD [SSH]	-505	842,621	9.59
5 Jul 2021 - 05 Jul 2021 2 Jul 2021 - 02 Jul 2021	IHH	EMPLOYEES PROVIDENT FUND BOARD [SSH]  EMPLOYEES PROVIDENT FUND BOARD [SSH]	-202 -9	843,126 843,328	9.60
8 Jul 2021 - 08 Jul 2021	IJM	KUMPULAN WANG PERSARAAN (DIPERBADANKAN) [SSH]	754	335,689	9.31
5 Jul 2021 - 05 Jul 2021 6 Jul 2021 - 06 Jul 2021	IJМ	URUSHARTA JAMAAH SDN BHD [SSH]  KUMPULAN WANG PERSARAAN (DIPERBADANKAN) [SSH]	-1,800 631	218,708 334,935	9.28
5 Jul 2021 - 05 Jul 2021	IJM	KUMPULAN WANG PERSARAAN (DIPERBADANKAN) [SSH]	417	334,304	9.26
5 Jul 2021 - 05 Jul 2021	IJM	TAN SRI DATO' TAN BOON SENG @ KRISHNAN [DIR/CEO]	100	8,015	0.22
1 Jul 2021 - 01 Jul 2021 0 Jun 2021 - 30 Jun 2021	IJM	URUSHARTA JAMAAH SDN BHD [SSH] URUSHARTA JAMAAH SDN BHD [SSH]	-1,651 255	220,507	6.11
5 Jul 2021 - 05 Jul 2021	IMPIANA	CIMB COMMERCE TRUSTEE BERHAD [SSH]			
8 Jul 2021 - 08 Jul 2021 6 Jul 2021 - 06 Jul 2021	INARI	KUMPULAN WANG PERSARAAN (DIPERBADANKAN) [SSH]  EMPLOYEES PROVIDENT FUND BOARD [SSH]	-598	340,179 275,929	10.1 8.24
7 Jul 2021 - 07 Jul 2021	INARI	KUMPULAN WANG PERSARAAN (DIPERBADANKAN) [SSH]	22	339,952	10.1
5 Jul 2021 - 05 Jul 2021	INARI	EMPLOYEES PROVIDENT FUND BOARD [SSH]	-2,000	276,528	8.26
5 Jul 2021 - 06 Jul 2021 5 Jul 2021 - 05 Jul 2021	INARI	KUMPULAN WANG PERSARAAN (DIPERBADANKAN) [SSH]  MR FOO KOK SIEW [DIR/CEO]	-80	339,930	10.1
0 Jun 2021 - 30 Jun 2021	INARI	EMPLOYEES PROVIDENT FUND BOARD [SSH]	145	278,528	8.32
5 Jul 2021 - 05 Jul 2021	IOIPG	EMPLOYEES PROVIDENT FUND BOARD [SSH]	120	450,820	8.18
6 Jul 2021 - 06 Jul 2021 0 Jun 2021 - 30 Jun 2021	IREKA	ENCIK MOHD HASNUL ISMAR BIN MOHD ISMAIL [DIR/CEO]  EXEMPT AN FOR KENANGA INVESTORS BERHAD [SSH]	-2,283 55,930	5,574 55,930	2.98
0 Jun 2021 - 30 Jun 2021	IREKA	DATUK LAI VOON HON [DIR/CEO]	-21,671	51,850	27.7
0 Jun 2021 - 30 Jun 2021	IREKA	LIW YOKE YIN [SSH]	-21,671	51,850 51,850	27.7
0 Jun 2021 - 30 Jun 2021 0 Jun 2021 - 30 Jun 2021	IREKA	DATUK LAI VOON HON [SSH] LAI VOON HUEY [DIR/CEO]	-21,671 -21,671	51,850 51,841	27.7
0 Jun 2021 - 30 Jun 2021	IREKA	DATUK LAI SIEW WAH [DIR/CEO]	-21,671	51,832	27.7
0 Jun 2021 - 30 Jun 2021 0 Jun 2021 - 30 Jun 2021	IREKA IREKA	LAI VOON WAI [SSH]  LAI VOON KEAT [SSH]	-21,671 -21,671	51,832 51,832	27.7
0 Jun 2021 - 30 Jun 2021 0 Jun 2021 - 30 Jun 2021	IREKA	DATUK LAI SIEW WAH [SSH]	-21,671	51,832	27.7
0 Jun 2021 - 30 Jun 2021	IREKA	IDEAL LAND HOLDINGS SDN BHD [SSH]	-21,671	51,832	27.7
0 Jun 2021 - 30 Jun 2021 0 Jun 2021 - 30 Jun 2021	IREKA IREKA	DATUK LAI JAAT KONG @ LAI FOOT KONG [DIR/CEO]  MAGNIPACT RESOURCES SDN BHD [SSH]	-9,000 -23,097		
0 Jun 2021 - 30 Jun 2021	IREKA	GREEN RIVERVALE HOLDINGS SDN BHD [SSH]	-23,097		
0 Jun 2021 - 30 Jun 2021	IREKA	LAI MAN MOI [SSH]	-25,258		
0 Jun 2021 - 30 Jun 2021 2 Jul 2021 - 02 Jul 2021	IREKA	CHAN SOO HAR @ CHAN KAY CHONG [SSH]  DR POH SOON SIM [DIR/CEO]	-23,097 500	388,590	12.8
2 Jul 2021 - 02 Jul 2021	IRIS	DR POH SOON SIM [SSH]	500	388,590	12.8
0 May 2021 - 10 May 2021	ITRONIC	DATUK CHU BOON TIONG [SSH]			
7 Jul 2021 - 08 Jul 2021 6 Jul 2021 - 06 Jul 2021	JFTECH-WA	DATO' PHILIP CHAN HON KEONG [DIR/CEO]  MR KOAY KAH EE [DIR/CEO]	-400 -250	17 550	0.00
1 Jul 2021 - 02 Jul 2021	JHM	DATO' TAN KING SENG [SSH]	3,200	190,202	34.1
1 Jul 2021 - 02 Jul 2021	JHM	DATO' TAN KING SENG [DIR/CEO]	3,200	190,202	34.1
1 Jul 2021 - 02 Jul 2021 1 Jul 2021 - 02 Jul 2021	JHM	MR CHEAH CHOON GHEE [SSH]  MR CHEAH CHOON GHEE [DIR/CEO]	-3,000 -3,000	73,271 73,271	13.1
1 Jul 2021 - 02 Jul 2021	JHM	MR ONG HOCK SEONG [SSH]	-3,000	67,510	12.1
1 Jul 2021 - 02 Jul 2021	JHM	NOBLE MATTERS SDN. BHD. [SSH]	-3,000	67,441	12.0
5 Jul 2021 - 06 Jul 2021 5 Jul 2021 - 07 Jul 2021	JIANKUN	DATO' IR LIM SIANG CHAI [DIR/CEO] KINGTON TONG KUM LOONG [SSH]	-3,905	2,000 160,089	9.46
1 Jul 2021 - 02 Jul 2021	KAB	KINGTON TONG KUM LOONG [SSH]	96	163,994	9.69
5 Jul 2021 - 06 Jul 2021	KFIMA KGB	DATO' ROSMAN BIN ABDULLAH [DIR/CEO]  ABRDN PLC (FORMERLY KNOWN AS STANDARD LIFE ABERDEEN PLC) [SSH]	-20 -1,965	170	0.06
6 Jul 2021 - 06 Jul 2021 6 Jul 2021 - 06 Jul 2021	KGB	ABERDEEN ASSET MANAGEMENT PLC [SSH]	-1,965		
5 Jul 2021 - 05 Jul 2021	KGB	ABRDN PLC (FORMERLY KNOWN AS STANDARD LIFE ABERDEEN PLC) [SSH]	-1,612	33,505	5.21
5 Jul 2021 - 05 Jul 2021 5 Jul 2021 - 05 Jul 2021	KGB	ABERDEEN ASSET MANAGEMENT PLC [SSH]  ABERDEEN STANDARD INVESTMENTS (MALAYSIA) SDN. BHD. [SSH]	-1,612 -1,442	33,505	5.21
5 Jul 2021 - 05 Jul 2021	KGB	EMPLOYEES PROVIDENT FUND BOARD [SSH]	-804		
2 Jul 2021 - 02 Jul 2021	KGB	MR GAN HUNG KENG [SSH]	70,052	140,103	21.7
2 Jul 2021 - 02 Jul 2021 2 Jul 2021 - 02 Jul 2021	KGB	MR GAN HUNG KENG [DIR/CEO]  MR ONG WENG LEONG [DIR/CEO]	70,052 69,899	140,103	21.7
2 Jul 2021 - 02 Jul 2021	KGB	MR ONG WENG LEONG [SSH]	69,899	139,799	21.7
2 Jul 2021 - 02 Jul 2021	KGB	MR SOH TONG HWA [SSH]	69,647	139,293	21.6
2 Jul 2021 - 02 Jul 2021 2 Jul 2021 - 02 Jul 2021	KGB	MR SOH TONG HWA [DIR/CEO]  MR HU KEQIN [SSH]	69,647 67,703	139,293 135,407	21.6
2 Jul 2021 - 02 Jul 2021	KGB	MR CHAM TECK KUANG [SSH]	67,703	135,407	21.0
2 Jul 2021 - 02 Jul 2021	KGB	PALACE STAR SDN. BHD. [SSH] MR. CHAM TECK KLIANG [DIR/CEO]	67,703	135,407	21.0
2 Jul 2021 - 02 Jul 2021 2 Jul 2021 - 02 Jul 2021	KGB	MR CHAM TECK KUANG [DIR/CEO]  MR HU KEQIN [DIR/CEO]	67,703 67,703	135,407 135,407	21.0
2 Jul 2021 - 02 Jul 2021	KGB	FORTUNE DRAGON HOLDING INC. [SSH]	19,818	39,635	6.16
2 Jul 2021 - 02 Jul 2021 2 Jul 2021 - 02 Jul 2021	KGB	SUN LEAD INTERNATIONAL LIMITED [SSH]  LIEN HWA INDUSTRIAL HOLDINGS CORP. [SSH]	19,818 19,818	39,635 39,635	6.16
2 Jul 2021 - 02 Jul 2021	KGB	ABERDEEN ASSET MANAGEMENT PLC [SSH]	17,532	35,117	5.46
2 Jul 2021 - 02 Jul 2021	KGB	ABERDEEN ASSET MANAGEMENT PLC [SSH]	-53	35,117	5.46
2 Jul 2021 - 02 Jul 2021 2 Jul 2021 - 02 Jul 2021	KGB	ABRDN PLC (FORMERLY KNOWN AS STANDARD LIFE ABERDEEN PLC) [SSH]  ABRDN PLC (FORMERLY KNOWN AS STANDARD LIFE ABERDEEN PLC) [SSH]	-53 17,532	35,117 35,117	5.46
2 Jul 2021 - 02 Jul 2021	KGB	ABERDEEN STANDARD INVESTMENTS (MALAYSIA) SDN. BHD. [SSH]	16,758	33,542	5.21
2 Jul 2021 - 02 Jul 2021	KGB	ABERDEEN STANDARD INVESTMENTS (MALAYSIA) SDN. BHD. [SSH]	-27	33,542	5.21
2 Jul 2021 - 02 Jul 2021 2 Jul 2021 - 02 Jul 2021	KGB	SOO YUIT WENG [DIR/CEO]  TAN CHUAN YONG [DIR/CEO]	232	1,284 463	0.2
2 Jul 2021 - 02 Jul 2021	KGB	MR CHAN THIAN KIAT [DIR/CEO]	108	217	0.03
2 Jul 2021 - 02 Jul 2021 0 Jun 2021 - 30 Jun 2021	KGB KGB	VICE ADMIRAL (RETIRED) DATUK HAJI JAMIL BIN HAJI OSMAN [DIR/CEO]  EMPLOYEES PROVIDENT FUND BOARD [SSH]	91	80 16,294	5.06
5 Jul 2021 - 30 Jun 2021	KIALIM	DATUK NG YENG KENG [SSH]	-131	30,017	48.4
5 Jul 2021 - 05 Jul 2021	KIALIM	DATUK NG YENG KENG [DIR/CEO]	-131	30,017	48.4
5 Jul 2021 - 05 Jul 2021		MISS GOH MAY LEE [SSH]	-131	29,100 12,887	20.8
5 Jul 2021 - 05 Jul 2021 5 Jul 2021 - 05 Jul 2021	KIALIM	KIA LIM TIMBER TRADING SDN, BHD, ISSHI	-131	-,	20.8
5 Jul 2021 - 05 Jul 2021 5 Jul 2021 - 05 Jul 2021 5 Jul 2021 - 05 Jul 2021	KIALIM KIALIM	KIA LIM TIMBER TRADING SDN. BHD. [SSH] MR NG CHIN KANG [DIR/CEO]	-131 -131	12,887	
5 Jul 2021 - 05 Jul 2021 5 Jul 2021 - 05 Jul 2021	KIALIM KIALIM KIALIM	MR NG CHIN KANG [DIR/CEO] MR NG CHIN KANG [SSH]	-131 -131	12,887	20.8
5 Jul 2021 - 05 Jul 2021 5 Jul 2021 - 05 Jul 2021 5 Jul 2021 - 05 Jul 2021 6 Jul 2021 - 05 Jul 2021 5 Jul 2021 - 05 Jul 2021 5 Jul 2021 - 05 Jul 2021	KIALIM KIALIM KIALIM	MR NG CHIN KANG [DIR/CEO] MR NG CHIN KANG [SSH] NG HOO TEE HOLDINGS SDN. BHD. [SSH]	-131 -131 -131	12,887 5,823	20.8 9.40
5 Jul 2021 - 05 Jul 2021 5 Jul 2021 - 05 Jul 2021	KIALIM KIALIM KIALIM	MR NG CHIN KANG [DIR/CEO] MR NG CHIN KANG [SSH]	-131 -131	12,887	9.40 48.6
5 jul 2021 - 05 jul 2021 5 jul 2021 - 05 jul 2021 5 jul 2021 - 05 jul 2021 6 jul 2021 - 05 jul 2021	KIALIM KIALIM KIALIM KIALIM KIALIM KIALIM KIALIM KIALIM KIALIM	MR NG CHIN KANG [DIR/CEO]  MR NG CHIN KANG [SSH]  NG HOO TEE HOLDINGS SDN. BHD. [SSH]  DATUK NG YENG KENG [DIR/CEO]  DATUK NG YENG KENG [SSH]  MISS GOH MAY LEE [SSH]	-131 -131 -131 -31 -31	12,887 5,823 30,117 30,117 29,200	20.8 9.40 48.6 48.6 47.1
5 jul 2021 - 05 jul 2021 5 jul 2021 - 05 jul 2021	KIALIM	MR NG CHIN KANG [DIR/CEO]  MR NG CHIN KANG [SSH]  NG HOO TEE HOLDINGS SDN. BHD. [SSH]  DATUK NG YENG KENG [DIR/CEO]  DATUK NG YENG KENG [SSH]  MISS GOH MAY LEE [SSH]  MR NG CHIN KANG [DIR/CEO]	-131 -131 -131 -31 -31 -31 -31	12,887 5,823 30,117 30,117 29,200 12,987	20.8 9.40 48.6 48.6 47.1 20.9
5 jul 2021 - 05 jul 2021 5 jul 2021 - 05 jul 2021 5 jul 2021 - 05 jul 2021 6 jul 2021 - 05 jul 2021	KIALIM KIALIM KIALIM KIALIM KIALIM KIALIM KIALIM KIALIM KIALIM	MR NG CHIN KANG [DIR/CEO]  MR NG CHIN KANG [SSH]  NG HOO TEE HOLDINGS SDN. BHD. [SSH]  DATUK NG YENG KENG [DIR/CEO]  DATUK NG YENG KENG [SSH]  MISS GOH MAY LEE [SSH]	-131 -131 -131 -31 -31	12,887 5,823 30,117 30,117 29,200	+
5 jul 2021 - 05 jul 2021	KIALIM	MR NG CHIN KANG [DIR/CEO]  MR NG CHIN KANG [SSH]  NG HOO TEE HOLDINGS SDN. BHD. [SSH]  DATUK NG YENG KENG [DIR/CEO]  DATUK NG YENG KENG [SSH]  MISS GOH MAY LEE [SSH]  MR NG CHIN KANG [DIR/CEO]  KIA LIM TIMBER TRADING SDN. BHD. [SSH]  MR NG CHIN KANG [SSH]  NG HOO TEE HOLDINGS SDN. BHD. [SSH]	-131 -131 -131 -31 -31 -31 -31 -31 -31 -	12,887 5,823 30,117 30,117 29,200 12,987 12,987 12,987 5,923	20.8 9.40 48.6 48.6 47.1 20.9 20.9 20.9 9.56
5 jul 2021 - 05 jul 2021	KIALIM KKALIM KKB	MR NG CHIN KANG [DIR/CEO]  MR NG CHIN KANG [SSH]  NG HOO TEE HOLDINGS SDN. BHD. [SSH]  DATUK NG YENG KENG [DIR/CEO]  DATUK NG YENG KENG [SSH]  MISS GOH MAY LEE [SSH]  MR NG CHIN KANG [DIR/CEO]  KIA LIM TIMBER TRADING SDN. BHD. [SSH]  MR NG CHIN KANG [SSH]  NG HOO TEE HOLDINGS SDN. BHD. [SSH]  MR KHO POK TONG [SSH]	-131 -131 -131 -31 -31 -31 -31 -3	12,887 5,823 30,117 30,117 29,200 12,987 12,987 12,987 5,923 111,763	20.8 9.40 48.6 48.6 47.1 20.9 20.9 20.9 9.56 43.3
5 jul 2021 - 05 jul 2021 5 jul 2021 - 05 jul 2021	KIALIM	MR NG CHIN KANG [DIR/CEO]  MR NG CHIN KANG [SSH]  NG HOO TEE HOLDINGS SDN. BHD. [SSH]  DATUK NG YENG KENG [DIR/CEO]  DATUK NG YENG KENG [SSH]  MISS GOH MAY LEE [SSH]  MR NG CHIN KANG [DIR/CEO]  KIA LIM TIMBER TRADING SDN. BHD. [SSH]  MR NG CHIN KANG [SSH]  NG HOO TEE HOLDINGS SDN. BHD. [SSH]	-131 -131 -131 -31 -31 -31 -31 -31 -31 -	12,887 5,823 30,117 30,117 29,200 12,987 12,987 12,987 5,923	20.8 9.40 48.6 48.6 47.1 20.9 20.9 20.9 9.56
5 jul 2021 - 05 jul 2021	KIALIM KKALIM KKALIM KKALIM KKB	MR NG CHIN KANG [DIR/CEO]  MR NG CHIN KANG [SSH]  NG HOO TEE HOLDINGS SDN. BHD. [SSH]  DATUK NG YENG KENG [DIR/CEO]  DATUK NG YENG KENG [SSH]  MISS GOH MAY LEE [SSH]  MR NG CHIN KANG [DIR/CEO]  KIA LIM TIMBER TRADING SDN. BHD. [SSH]  MR NG CHIN KANG [SSH]  NG HOO TEE HOLDINGS SDN. BHD. [SSH]  MR KHO POK TONG [SSH]  MR KHO POK TONG [DIR/CEO]	-131 -131 -131 -31 -31 -31 -31 -3	12,887 5,823 30,117 30,117 29,200 12,987 12,987 12,987 5,923 111,763 111,763	20.8 9.40 48.6 47.1 20.9 20.9 9.56 43.3 43.3



ffective Change Bate	Stock Name	Buyer/ Seller Name [Classification]	Bought / (Sold)	No. of Sha Trade	
Effective Change Date	Stock Name	Buyer/ Seller Name [Classification]	[′000] Total	Total	% He
01 Jul 2021 - 01 Jul 2021	KLCC	EMPLOYEES PROVIDENT FUND BOARD [SSH]	69	177,318	9.822
30 Jun 2021 - 30 Jun 2021 30 Jun 2021 - 30 Jun 2021	KLCC	EMPLOYEES PROVIDENT FUND BOARD [SSH]  EMPLOYEES PROVIDENT FUND BOARD [SSH]	133	177,250 177,250	9.818 9.818
07 Jul 2021 - 08 Jul 2021 07 Jul 2021 - 08 Jul 2021	KLK	DATO' LEE HAU HIAN [SSH] DATO' LEE HAU HIAN [DIR/CEO]	224	510,281 510,281	47.32
07 Jul 2021 - 08 Jul 2021 07 Jul 2021 - 08 Jul 2021	KLK	TAN SRI DATO' SERI LEE OI HIAN [SSH]	224	510,269	47.32
07 Jul 2021 - 08 Jul 2021 07 Jul 2021 - 08 Jul 2021	KLK	TAN SRI DATO' SERI LEE OI HIAN [DIR/CEO]	224	510,269 510,196	47.32
07 Jul 2021 - 08 Jul 2021	KLK	GRATEFUL BLESSINGS INC. [SSH] GRATEFUL BLESSINGS FOUNDATION [SSH]	224	510,196	47.31
77 Jul 2021 - 08 Jul 2021	KLK	CUBIC CRYSTAL CORPORATION [SSH]	224	510,196	47.31 47.31
07 Jul 2021 - 08 Jul 2021 07 Jul 2021 - 08 Jul 2021	KLK	DI-YI SDN BHD [SSH] HIGH QUEST HOLDINGS SDN BHD [SSH]	224	510,196 510,196	47.31
07 Jul 2021 - 08 Jul 2021 07 Jul 2021 - 08 Jul 2021	KLK	HIGH QUEST ANSTALT [SSH] WAN HIN INVESTMENTS SDN BERHAD [SSH]	224	510,196 510,174	47.31 47.31
07 Jul 2021 - 08 Jul 2021	KLK	BATU KAWAN BERHAD [SSH]	224	509,718	47.27
30 Jun 2021 - 30 Jun 2021 02 Jul 2021 - 05 Jul 2021	KLK	EMPLOYEES PROVIDENT FUND BOARD [SSH]  EMPLOYEES PROVIDENT FUND BOARD [SSH]	197 -480	164,781 223,251	15.28 8.749
30 Jun 2021 - 30 Jun 2021	KOSSAN	EMPLOYEES PROVIDENT FUND BOARD [SSH]	-0.5	223,731	8.768
06 Jul 2021 - 06 Jul 2021 02 Jul 2021 - 02 Jul 2021	KPJ KPJ	EMPLOYEES PROVIDENT FUND BOARD [SSH]	-376 -2,500	605,194	
30 Jun 2021 - 30 Jun 2021	KPJ	EMPLOYEES PROVIDENT FUND BOARD [SSH]  EMPLOYEES PROVIDENT FUND BOARD [SSH]	-880	605,570	
12 Jul 2021 - 02 Jul 2021	KPOWER	DATO' DR IR. TS. MOHD ABDUL KARIM BIN ABDULLAH [SSH]	-1,300	132,788	29.35
02 Jul 2021 - 02 Jul 2021 02 Jul 2021 - 02 Jul 2021	KPOWER KPOWER	ENCIK MUSTAKIM BIN MAT NUN [SSH]  ENCIK MUSTAKIM BIN MAT NUN [DIR/CEO]	1,100	77,715 77,715	17.18
12 Jul 2021 - 02 Jul 2021	KPOWER	GRAND DEAL VISION SDN. BHD [SSH]	550	71,123	15.72
12 Jul 2021 - 02 Jul 2021 12 Jul 2021 - 02 Jul 2021	KPOWER	CIK SARAH AZREEN BINTI ABDUL SAMAT [SSH]  CIK SARAH AZREEN BINTI ABDUL SAMAT [DIR/CEO]	550 550	71,123 71,123	15.72
0 Jun 2021 - 30 Jun 2021	KPOWER	DATO' DR IR. TS. MOHD ABDUL KARIM BIN ABDULLAH [SSH]	-5,000	134,088	29.64
60 Jun 2021 - 02 Jul 2021	KPOWER KSENG	DATO' DR IR. TS. MOHD ABDUL KARIM BIN ABDULLAH [DIR/CEO]	-6,300 20	132,788 127,955	29.35 35.61
95 Jul 2021 - 05 Jul 2021 95 Jul 2021 - 05 Jul 2021	KSENG	DATO' HO CHENG CHONG @ HO KIAN HOCK [DIR/CEO]	20	127,955	35.61
5 Jul 2021 - 05 Jul 2021	KSENG	MR HO KIM SWEE @ HO KIAN GUAN [SSH]	20	127,451	35.47
5 Jul 2021 - 05 Jul 2021 5 Jul 2021 - 05 Jul 2021	KSENG	MR HO KIM SWEE @ HO KIAN GUAN [DIR/CEO] HO YEOW KOON & SONS PTE LTD [SSH]	20	127,451 80,243	35.47 22.33
7 Jul 2021 - 08 Jul 2021	LBICAP	MR RAYMOND NG YEW FOONG [DIR/CEO]	116	58,844	55.96
7 Jul 2021 - 08 Jul 2021 7 Jul 2021 - 08 Jul 2021	LBICAP	DATIN LOW WEE CHIN [DIR/CEO]  DATO' NG CHIN HENG [DIR/CEO]	116 116	58,844 58,844	55.96 55.96
7 Jul 2021 - 08 Jul 2021 7 Jul 2021 - 08 Jul 2021	LBICAP	MR RAYMONG NG YEW FOONG [SSH]	116	58,844	55.96
7 Jul 2021 - 08 Jul 2021	LBICAP LBICAP	DATIN LOW WEE CHIN [DIR/CEO]	116 116	58,844	55.96 55.96
7 Jul 2021 - 08 Jul 2021 7 Jul 2021 - 08 Jul 2021	LBICAP	DATO' NG CHIN HENG [DIR/CEO] MISS NG POOI MUN [SSH]	116	58,844 57,694	54.87
7 Jul 2021 - 08 Jul 2021	LBICAP	DATIN CHAN LAI HAR [SSH]	116	57,444	54.63
7 Jul 2021 - 08 Jul 2021 7 Jul 2021 - 08 Jul 2021	LBICAP	MISS NG POOI YEE [SSH]  DATO' NG TIONG SENG [SSH]	116	57,444 57,444	54.63 54.63
7 Jul 2021 - 08 Jul 2021	LBICAP	MISS NG POOI CHENG [SSH]	116	57,444	54.63
7 Jul 2021 - 08 Jul 2021	LBICAP	NG TIONG SENG CORPORATION SDN. BHD. [SSH]	116	17,416	16.56
2 Jul 2021 - 02 Jul 2021 6 Jul 2021 - 06 Jul 2021	M3TECH	DATO' LAU ENG GUANG [DIR/CEO]  XOX (HONG KONG) LIMITED [SSH]	41,383	63,687 104,831	1.744
5 Jul 2021 - 05 Jul 2021	МЗТЕСН	XOX (HONG KONG) LIMITED [SSH]	42,000	178,880	16.43
2 Jul 2021 - 05 Jul 2021 6 Jul 2021 - 06 Jul 2021	M3TECH M3TECH	XOX BHD. [SSH]  MR CHEW SHIN YONG MARK [SSH]	106,500 41,383	178,880 49,708	20.01 5.563
6 Jul 2021 - 06 Jul 2021	МЗТЕСН	MR CHEW SHIN YONG MARK [DIR/CEO]	41,383	49,708	5.563
5 Jul 2021 - 07 Jul 2021	MALTON	TAN SRI LIM SIEW CHOON [DIR/CEO]	262	219,260	41.51
5 Jul 2021 - 07 Jul 2021 1 Jul 2021 - 02 Jul 2021	MALTON MALTON	TAN SRI LIM SIEW CHOON [SSH]  TAN SRI LIM SIEW CHOON [SSH]	262 307	219,260 218,998	41.46
1 Jul 2021 - 02 Jul 2021	MALTON	TAN SRI LIM SIEW CHOON [DIR/CEO]	307	218,998	41.46
1 Jul 2021 - 01 Jul 2021 0 Jun 2021 - 30 Jun 2021	MATRIX	EMPLOYEES PROVIDENT FUND BOARD [SSH]  EMPLOYEES PROVIDENT FUND BOARD [SSH]	300	83,599 83,569	10.02
6 Jul 2021 - 06 Jul 2021	MAYBANK	EMPLOYEES PROVIDENT FUND BOARD [SSH]	1,936	1,674,512	14.32
5 Jul 2021 - 05 Jul 2021 2 Jul 2021 - 02 Jul 2021	MAYBANK MAYBANK	EMPLOYEES PROVIDENT FUND BOARD [SSH]  EMPLOYEES PROVIDENT FUND BOARD [SSH]	2,000 1,188	1,672,576 1,670,576	14.30
1 Jul 2021 - 01 Jul 2021	MAYBANK	EMPLOYEES PROVIDENT FUND BOARD [SSH]	1,499	1,669,387	14.27
0 Jun 2021 - 30 Jun 2021	MAYBANK	EMPLOYEES PROVIDENT FUND BOARD [SSH]	4,000	1,667,889	14.26
5 Jul 2021 - 05 Jul 2021 5 Jul 2021 - 05 Jul 2021	MENANG MENANG	DATO' LEE CHIN HWA [SSH]  MR LEE MIN HUAT [DIR/CEO]	8	41,164 18,481	8.561 3.843
2 Jul 2021 - 02 Jul 2021	MERIDIAN	DATO TIONG KWING HEE [SSH]	12,000	45,102	5.986
5 Jul 2021 - 06 Jul 2021 6 Jul 2021 - 06 Jul 2021	MFCB MFLOUR	MR JESPER BJORN MADSEN [DIR/CEO]  TUN ARSHAD BIN AYUB [DIR/CEO]	-65 -30	535 3,265	0.06 2.39
5 Jul 2021 - 05 Jul 2021	MFLOUR	TUN ARSHAD BIN AYUB [DIR/CEO]	2	12,996	11.83
8 Jun 2021 - 30 Jun 2021 8 Jun 2021 - 29 Jun 2021	MFLOUR MFLOUR	TUN ARSHAD BIN AYUB [DIR/CEO]  TUN ARSHAD BIN AYUB [DIR/CEO]	38 -107	12,994 3,295	11.83 2.41
5 Jul 2021 - 05 Jul 2021	MGRC	PIXELVEST SDN BHD [SSH]	1,000	7,019	5.922
I Jul 2021 - 01 Jul 2021	MGRC	I CONCEPT GLOBAL GROWTH FUND [SSH]	-1,000	10,302	8.693
5 Jul 2021 - 06 Jul 2021 5 Jul 2021 - 06 Jul 2021	MICROLN	DATO' SERI MOHD KHAIRI BIN DATO' MAT JAHYA [DIR/CEO]  DATO' SERI MOHD KHAIRI BIN MAT JAHYA [SSH]	-210 -210	39,340 39,340	16.23
5 Jul 2021 - 05 Jul 2021	MICROLN	MR MONTEIRO GERARD CLAIR [DIR/CEO]	250	6,742	2.783
1 Jul 2021 - 01 Jul 2021 1 Jul 2021 - 01 Jul 2021	MICROLN	OMESTI BERHAD [SSH] OMESTI HOLDINGS BERHAD [SSH]	101	129,652 129,652	53.73
Jul 2021 - 01 Jul 2021	MICROLN	DATO' SERI MOHD KHAIRI BIN DATO' MAT JAHYA [DIR/CEO]	-130	39,550	16.39
Jul 2021 - 01 Jul 2021 Jul 2021 - 01 Jul 2021	MICROLN MILUX	DATO' SERI MOHD KHAIRI BIN MAT JAHYA [SSH]  DATUK KHOO TECK KEE [DIR/CEO]	-130 110	39,550 310	16.39 0.132
I Jul 2021 - 01 Jul 2021 I Jul 2021 - 02 Jul 2021	MINETEC	MR CHOY SEN @ CHIN KIM SANG [DIR/CEO]	534	212,688	18.25
I Jul 2021 - 02 Jul 2021	MINETEC	MR CHOY SEN @ CHIN KIM SANG [SSH]	534	212,688	18.25
3 Jul 2021 - 08 Jul 2021 5 Jul 2021 - 06 Jul 2021	MISC	KUMPULAN WANG PERSARAAN (DIPERBADANKAN) (KWAP) [SSH]  EMPLOYEES PROVIDENT FUND BOARD [SSH]	374 196	228,142 503,398	5.11
7 Jul 2021 - 07 Jul 2021	MISC	KUMPULAN WANG PERSARAAN (DIPERBADANKAN) (KWAP) [SSH]	24	227,768	5.1
5 Jul 2021 - 05 Jul 2021 5 Jul 2021 - 06 Jul 2021	MISC	EMPLOYEES PROVIDENT FUND BOARD [SSH]  KUMPULAN WANG PERSARAAN (DIPERBADANKAN) (KWAP) [SSH]	120 200	503,201 227,744	5.1
2 Jul 2021 - 02 Jul 2021	MISC	EMPLOYEES PROVIDENT FUND BOARD [SSH]	345	503,081	11.27
5 Jul 2021 - 05 Jul 2021 I Jul 2021 - 01 Jul 2021	MISC	KUMPULAN WANG PERSARAAN (DIPERBADANKAN) (KWAP) [SSH]  EMPLOYEES PROVIDENT FUND BOARD [SSH]	200 179	227,544 502,737	5.09
) Jun 2021 - 01 Jul 2021 ) Jun 2021 - 30 Jun 2021	MISC	EMPLOYEES PROVIDENT FUND BOARD [SSH]  EMPLOYEES PROVIDENT FUND BOARD [SSH]	965	502,737	11.26
9 Jul 2021 - 09 Jul 2021	MPAY	DATUK WIRA DR. AZIZAN BIN OSMAN [SSH]	45,000	89,000	10.57
9 Jul 2021 - 09 Jul 2021 9 Jul 2021 - 09 Jul 2021	MPAY MPAY	RICHWORKS INTERNATIONAL CAPITAL HOLDINGS SDN BHD [SSH]  DATIN WIRA HASDIANA AHMAD [SSH]	45,000 45,000	45,000 45,000	5.349
7 Jul 2021 - 07 Jul 2021	MPAY	DATO' CHONG YOKE HAR [DIR/CEO]	300	300	0.038
5 Jul 2021 - 06 Jul 2021 5 Jul 2021 - 05 Jul 2021	MSC	DATO ROBERT TEO KENG TUAN [DIR/CEO]  DATO ROBERT TEO KENG TUAN [DIR/CEO]	30	1,096	0.274
5 Jul 2021 - 05 Jul 2021 2 Jul 2021 - 05 Jul 2021	MSC MSC	DATO ROBERT TEO KENG TUAN [DIR/CEO]  DATO DR IR YONG MIAN THONG [DIR/CEO]	20 25	1,066 381	0.266
I Jul 2021 - 01 Jul 2021	MSNIAGA	SHAPADU CAPITAL SDN. BHD. [SSH]	24	14,556	24.1
5 Jul 2021 - 05 Jul 2021 5 Jul 2021 - 05 Jul 2021	MTOUCHE MTOUCHE	CREDIT SUISSE GROUP AG [SSH]  CREDIT SUISSE AG [SSH]	-6,510 -6,510	55,038 55,038	5.94 5.94
1 Jul 2021 - 01 Jul 2021	MTOUCHE	CREDIT SUISSE GROUP AG [SSH]	-450	61,548	6.64
1 Jul 2021 - 01 Jul 2021 2 Jul 2021 - 06 Jul 2021	MTOUCHE	CREDIT SUISSE AG [SSH]	-450 208	61,548	6.64
2 Jul 2021 - 06 Jul 2021 2 Jul 2021 - 06 Jul 2021	MUDA	ASIA FILE CORPORATION BHD [SSH]	208	69,442 65,610	22.76
2 Jul 2021 - 06 Jul 2021	MUDA	PRESTIGE ELEGANCE (M) SDN BHD [SSH]	208	65,610	21.50
2 Jul 2021 - 06 Jul 2021 I Jul 2021 - 01 Jul 2021	MUDA	DATIN KHOO SAW SIM [SSH] FIL LIMITED [SSH]	208 -9	65,610 42,878	21.50 8.869
Jul 2021 - 01 Jul 2021	MUHIBAH	PANDANUS ASSOCIATES INC. [SSH]	-9	42,878	8.869
1 Jul 2021 - 01 Jul 2021	MUHIBAH	FIL ASIA HOLDINGS PTE. LIMITED [SSH]	-9	42,828	8.859
1 Jul 2021 - 01 Jul 2021	MUHIBAH	FIDELITY FUNDS [SSH]	-9	32,820	6.789

		uly 2021)	Bought	No of the	A.E.
Effective Change Date	Stock Name	Buyer/ Seller Name [Classification]	/ (Sold) ['000]	No. of Sha Trade	
20 hun 2024 - 20 hun 2024	AMMUNDAM	FIL LIMITED [SSH]	Total	Total	% Hel
30 Jun 2021 - 30 Jun 2021 30 Jun 2021 - 30 Jun 2021	MUHIBAH	PANDANUS ASSOCIATES INC. [SSH]	-140 -140	42,887 42,887	8.871 8.871
30 Jun 2021 - 30 Jun 2021	MUHIBAH	FIL ASIA HOLDINGS PTE. LIMITED [SSH]	-140	42,838	8.861
30 Jun 2021 - 30 Jun 2021 08 Jul 2021 - 08 Jul 2021	MUHIBAH	FIDELITY FUNDS [SSH]  KUMPULAN WANG PERSARAAN (DIPERBADANKAN) [SSH]	-140 -74	32,830 231,226	6.791
06 Jul 2021 - 06 Jul 2021	MYEG	EMPLOYEES PROVIDENT FUND BOARD [SSH]	-341	273,850	7.615
07 Jul 2021 - 07 Jul 2021	MYEG	KUMPULAN WANG PERSARAAN (DIPERBADANKAN) [SSH]	125	231,300	6.432
05 Jul 2021 - 05 Jul 2021 06 Jul 2021 - 06 Jul 2021	MYEG MYEG	EMPLOYEES PROVIDENT FUND BOARD [SSH]  KUMPULAN WANG PERSARAAN (DIPERBADANKAN) [SSH]	12 58	274,191	7.622 6.428
05 Jul 2021 - 05 Jul 2021	MYEG	KUMPULAN WANG PERSARAAN (DIPERBADANKAN) [SSH]	800	231,117	6.425
01 Jul 2021 - 01 Jul 2021 30 Jun 2021 - 30 Jun 2021	MYEG	EMPLOYEES PROVIDENT FUND BOARD [SSH]  EMPLOYEES PROVIDENT FUND BOARD [SSH]	-1,381 -300	274,180 275,561	7.622 7.661
06 Jul 2021 - 06 Jul 2021	NESTLE	EMPLOYEES PROVIDENT FUND BOARD [SSH]	12	21,386	9.12
05 Jul 2021 - 05 Jul 2021	NESTLE	EMPLOYEES PROVIDENT FUND BOARD [SSH]	2	21,374	9.115
02 Jul 2021 - 02 Jul 2021 01 Jul 2021 - 01 Jul 2021	NESTLE NESTLE	EMPLOYEES PROVIDENT FUND BOARD [SSH]  EMPLOYEES PROVIDENT FUND BOARD [SSH]	7	21,372	9.114
30 Jun 2021 - 30 Jun 2021	NESTLE	EMPLOYEES PROVIDENT FUND BOARD [SSH]	16	21,364	9.111
06 Jul 2021 - 06 Jul 2021 05 Jul 2021 - 05 Jul 2021	NEXGRAM NEXGRAM	OZURA FIRSTLOGIX SDN BHD [SSH] OZURA FIRSTLOGIX SDN BHD [SSH]	-28,700 -29,000	231,806 260,506	7.52 8.451
08 Jul 2021 - 08 Jul 2021	NWP	DATUK CHU BOON TIONG [DIR/CEO]	-844	5,000	0.95
01 Jul 2021 - 02 Jul 2021	OCB	MR CHOY CHENG CHOONG [SSH]	897	6,294	6.12
02 Jul 2021 - 05 Jul 2021 02 Jul 2021 - 05 Jul 2021	OMESTI	MR MONTEIRO GERARD CLAIR [SSH]  MR MONTEIRO GERARD CLAIR [DIR/CEO]	2,025	99,409	18.669
08 Jul 2021 - 08 Jul 2021	ORIENT	DATUK LOH KIAN CHONG [DIR/CEO]	50	361,202	58.224
08 Jul 2021 - 08 Jul 2021	ORIENT	DATUK LOH KIAN CHONG [SSH]	50	361,202	58.224
07 Jul 2021 - 07 Jul 2021 07 Jul 2021 - 07 Jul 2021	ORNA	MR SAI CHIN HOCK [SSH]  MR SAI CHIN HOCK [DIR/CEO]	-459 -459	22,694	30.604
08 Jul 2021 - 08 Jul 2021	OVERSEA	MR YU SOO CHYE @ YEE SOO CHYE [DIR/CEO]	-3,051	4,000	0.916
07 Jul 2021 - 07 Jul 2021	OVERSEA PADINI	MR YU SOO CHYE @ YEE SOO CHYE [DIR/CEO]  EMPLOYEES PROVIDENT FUND BOARD [SSH]	-7,500 300	7,051 37,688	1.615 5.729
05 Jul 2021 - 05 Jul 2021 02 Jul 2021 - 02 Jul 2021	PANAMY	EMPLOYEES PROVIDENT FUND BOARD [SSH]  EMPLOYEES PROVIDENT FUND BOARD [SSH]	-1	37,688 8,279	13.629
06 Jul 2021 - 06 Jul 2021	PBBANK	EMPLOYEES PROVIDENT FUND BOARD [SSH]	3,000	2,899,420	14.94
05 Jul 2021 - 05 Jul 2021	PBBANK PBBANK	EMPLOYEES PROVIDENT FUND BOARD [SSH]  EMPLOYEES PROVIDENT FUND BOARD [SSH]	2,434 4,000	2,896,420 2,893,986	14.92
02 Jul 2021 - 02 Jul 2021 01 Jul 2021 - 01 Jul 2021	PBBANK	EMPLOYEES PROVIDENT FUND BOARD [SSH]  EMPLOYEES PROVIDENT FUND BOARD [SSH]	5,000	2,893,986	14.91
30 Jun 2021 - 30 Jun 2021	PBBANK	EMPLOYEES PROVIDENT FUND BOARD [SSH]	7,000	2,884,986	14.86
06 Jul 2021 - 07 Jul 2021 02 Jul 2021 - 05 Jul 2021	PCCS PCCS	MR CHAN CHOW TEK [DIR/CEO]  MR CHAN CHOW TEK [DIR/CEO]	262 218	9,456 9,194	4.42
06 Jul 2021 - 06 Jul 2021	PCCS	EMPLOYEES PROVIDENT FUND BOARD ("EPF BOARD") [SSH]	-953	630,187	7.877
05 Jul 2021 - 05 Jul 2021	PCHEM	EMPLOYEES PROVIDENT FUND BOARD ("EPF BOARD") [SSH]	-409	631,140	7.889
02 Jul 2021 - 02 Jul 2021	PCHEM	EMPLOYEES PROVIDENT FUND BOARD ("EPF BOARD") [SSH]	3.176	631,549	7.894
01 Jul 2021 - 01 Jul 2021 30 Jun 2021 - 30 Jun 2021	PCHEM PCHEM	EMPLOYEES PROVIDENT FUND BOARD ("EPF BOARD") [SSH]  EMPLOYEES PROVIDENT FUND BOARD ("EPF BOARD") [SSH]	2,176 45	631,489 629,313	7.894 7.866
06 Jul 2021 - 06 Jul 2021	PENTA	EMPLOYEES PROVIDENT FUND BOARD [SSH]	304	37,268	5.232
05 Jul 2021 - 05 Jul 2021	PENTA	EMPLOYEES PROVIDENT FUND BOARD [SSH]	-162	36,965	5.189
06 Jul 2021 - 06 Jul 2021 05 Jul 2021 - 05 Jul 2021	PERSTIM PERSTIM	MITSUI & CO. LTD. [SSH]  MITSUI & CO. LTD. [SSH]	-2 -3	9,456 9,458	7.325 7.326
07 Jul 2021 - 07 Jul 2021	PERTAMA	SABRI BIN AB RAHMAN [DIR/CEO]	15,000	145,860	33.65
07 Jul 2021 - 07 Jul 2021	PERTAMA	SABRI BIN AB RAHMAN [SSH]	15,000	50,860	11.73
07 Jul 2021 - 07 Jul 2021 22 Jun 2021 - 22 Jun 2021	PERTAMA PERTAMA	TUN DATO' SERI ZAKI BIN TUN AZMI [DIR/CEO]  TUN DATO' SERI ZAKI BIN TUN AZMI [DIR/CEO]	-15,000 -100	4,830 19,830	1.115 4.576
02 Jul 2021 - 02 Jul 2021	PERTAMA	MR PAN DING [DIR/CEO]	-10,000	205,125	47.33
02 Jul 2021 - 02 Jul 2021 02 Jul 2021 - 02 Jul 2021	PERTAMA	MR PAN DING [SSH]  GIFTED INVESTMENTS LIMITED [SSH]	-10,000	205,125	47.334
02 Jul 2021 - 02 Jul 2021 02 Jul 2021 - 02 Jul 2021	PERTAMA PERTAMA	SABRI BIN AB RAHMAN [DIR/CEO]	10,000	205,125 130,860	30.19
02 Jul 2021 - 02 Jul 2021	PERTAMA	SABRI BIN AB RAHMAN [SSH]	10,000	35,860	8.275
06 Jul 2021 - 06 Jul 2021	PETDAG	EMPLOYEES PROVIDENT FUND BOARD [SSH]	3	109,172	10.98
05 Jul 2021 - 05 Jul 2021 08 Jul 2021 - 08 Jul 2021	PETDAG PETGAS	EMPLOYEES PROVIDENT FUND BOARD [SSH]  KUMPULAN WANG PERSARAAN (DIPERBADANKAN) (KWAP) [SSH]	60	109,169 210,026	10.98
06 Jul 2021 - 06 Jul 2021	PETGAS	EMPLOYEES PROVIDENT FUND BOARD ("EPF BOARD") [SSH]	17	255,973	12.93
05 Jul 2021 - 05 Jul 2021 06 Jul 2021 - 06 Jul 2021	PETGAS PETGAS	EMPLOYEES PROVIDENT FUND BOARD ("EPF BOARD") [SSH]  KUMPULAN WANG PERSARAAN (DIPERBADANKAN) (KWAP) [SSH]	173 6	255,956 209,965	12.93
02 Jul 2021 - 02 Jul 2021	PETGAS	EMPLOYEES PROVIDENT FUND BOARD ("EPF BOARD") [SSH]	115	255,783	12.92
01 Jul 2021 - 01 Jul 2021	PETGAS	EMPLOYEES PROVIDENT FUND BOARD ("EPF BOARD") [SSH]	154	255,668	12.92
30 Jun 2021 - 30 Jun 2021 05 Jul 2021 - 06 Jul 2021	PETGAS	EMPLOYEES PROVIDENT FUND BOARD ("EPF BOARD") [SSH]  BOUSTEAD HOLDINGS BERHAD [SSH]	300 559,022	255,514 700,652	12.91 53.48
01 Jul 2021 - 01 Jul 2021	PHARMA	LEMBAGA TABUNG ANGKATAN TENTERA [SSH]	-14	26,909	10.27
05 Jul 2021 - 05 Jul 2021	PMBTECH	MADAM ONG SOO FAN [SSH]	8,000	52,507	25.03
05 Jul 2021 - 05 Jul 2021 05 Jul 2021 - 05 Jul 2021	PMBTECH PMBTECH	MR KOON POH MING [DIR/CEO]  MR KOON POH MING [SSH]	8,000	52,507 52,507	25.03
06 Jul 2021 - 06 Jul 2021	POHKONG	MR YEO SENG CHONG [SSH]	39	22,375	5.453
06 Jul 2021 - 06 Jul 2021	POHKONG	MADAM LIM MEE HWA (SSH)	39	22,375	5.453
02 Jul 2021 - 02 Jul 2021 02 Jul 2021 - 02 Jul 2021	POHKONG POHKONG	MADAM LIM MEE HWA [SSH]  MR YEO SENG CHONG [SSH]	261 261	22,336 22,336	5.443 5.443
06 Jul 2021 - 06 Jul 2021	PPB	EMPLOYEES PROVIDENT FUND BOARD [SSH]	31	172,985	12.16
05 Jul 2021 - 05 Jul 2021	PPB	EMPLOYEES PROVIDENT FUND BOARD [SSH]	73	172,954	12.15
02 Jul 2021 - 02 Jul 2021 01 Jul 2021 - 01 Jul 2021	PPB PPB	EMPLOYEES PROVIDENT FUND BOARD [SSH]  EMPLOYEES PROVIDENT FUND BOARD [SSH]	156 84	172,881	12.15
30 Jun 2021 - 30 Jun 2021	PPB	EMPLOYEES PROVIDENT FUND BOARD [SSH]	440	172,642	12.13
06 Jul 2021 - 06 Jul 2021	PRESTAR	MR TOH YEW KAR [DIR/CEO]	250 20	2,922	1.363
30 Jun 2021 - 30 Jun 2021 30 Jun 2021 - 30 Jun 2021	PRESTAR PRLEXUS-WB	ENCIK MD NAHAR BIN NOORDIN [DIR/CEO]  MR LAU MONG YING [DIR/CEO]	13,111	28,575	21.39
30 Jun 2021 - 30 Jun 2021	PRLEXUS-WB	MR LAU MONG YING [DIR/CEO]	15,464	15,464	11.58
30 Jun 2021 - 30 Jun 2021 30 Jun 2021 - 30 Jun 2021	PRLEXUS-WB	MR LAU MONG FAH [DIR/CEO]  MR LAU MONG FAH [DIR/CEO]	13,111 892	14,003 892	10.48 0.67
30 Jun 2021 - 30 Jun 2021 30 Jun 2021 - 30 Jun 2021	PRLEXUS-WB	ENCIK KHADMUDIN BIN MOHAMED RAFIK [DIR/CEO]	892	887	0.66
30 Jun 2021 - 30 Jun 2021	PRLEXUS-WB	MR CHOONG CHEE MUN [DIR/CEO]	362	362	0.27
30 Jun 2021 - 30 Jun 2021 30 Jun 2021 - 30 Jun 2021	PRLEXUS-WB	MR BOO CHIN LIONG [DIR/CEO]  MR CHIN CHEW MUN [DIR/CEO]	326 322	326 322	0.24
08 Jul 2021 - 09 Jul 2021	PTRANS	DATO' SRI CHEONG KONG FITT [SSH]	JLL	193,573	30.49
08 Jul 2021 - 09 Jul 2021	PTRANS	DATO' SRI CHEONG KONG FITT [DIR/CEO]		193,573	30.49
08 Jul 2021 - 09 Jul 2021	PTRANS PTRANS	DATIN SRI LIM SOW KENG [SSH]  DATO' SRI CHEONG KONG FITT (SSH)		193,573	30.49
07 Jul 2021 - 07 Jul 2021 07 Jul 2021 - 07 Jul 2021	PTRANS	DATO' SRI CHEONG KONG FITT [SSH]  DATO' SRI CHEONG KONG FITT [DIR/CEO]		193,573 193,573	30.49
07 Jul 2021 - 07 Jul 2021	PTRANS	DATIN SRI LIM SOW KENG [SSH]		193,573	30.49
01 Jul 2021 - 01 Jul 2021	PUC	ENCIK WAN HAZREEK PUTRA HUSSAIN YUSUF [SSH]	180	67,829	5.925
01 Jul 2021 - 01 Jul 2021 05 Jul 2021 - 08 Jul 2021	PUC PWF	ENCIK WAN HAZREEK PUTRA HUSSAIN YUSUF [DIR/CEO]  DATO' SIAH GIM ENG [SSH]	180	67,829 95,199	5.925 52.83
05 Jul 2021 - 08 Jul 2021	PWF	DATO' SIAH GIM ENG [DIR/CEO]	130	94,929	52.9
05 Jul 2021 - 08 Jul 2021	PWF	DATIN LAW HOOI LEAN [SSH]	130	94,929	52.89
05 Jul 2021 - 08 Jul 2021 05 Jul 2021 - 08 Jul 2021	PWF	LAW HOOI LEAN [DIR/CEO] SL GOLD SDN. BHD. [SSH]	130	94,929 35,954	52.89 20.03
11 Jul 2021 - 02 Jul 2021	PWF	DATO' SIAH GIM ENG [SSH]	24	95,069	52.83
01 Jul 2021 - 02 Jul 2021	PWF	DATIN LAW HOOI LEAN [SSH]	24	94,799	52.82
01 Jul 2021 - 02 Jul 2021 01 Jul 2021 - 02 Jul 2021	PWF PWF	DATO' SIAH GIM ENG [DIR/CEO]  DATIN LAW HOOI LEAN [DIR/CEO]	24	94,799	52.83 52.82
01 Jul 2021 - 02 Jul 2021 01 Jul 2021 - 02 Jul 2021	PWF	SL GOLD SDN. BHD. [SSH]	24	35,824	19.96
06 Jul 2021 - 08 Jul 2021	QL	CHIA SONG KUN [SSH]	257	1,002,808	41.20
06 Jul 2021 - 08 Jul 2021 06 Jul 2021 - 08 Jul 2021	QL	CHIA SEONG ROWISSHI	257	1,002,808	41.20
	QL	CHIA SEONG POW [SSH]	257	295,051	12.12
06 Jul 2021 - 08 Jul 2021	QL	MR CHIA SEONG POW [DIR/CEO]	257	295,051	12.12

02 Jul 2021 - 02 Jul 2021

07 Jul 2021 - 07 Jul 2021

7 Jul 2021 - 07 Jul 2021

02 Jul 2021 - 02 Jul 2021

02 Jul 2021 - 02 Jul 2021

06 Jul 2021 - 06 Jul 2021

05 Jul 2021 - 05 Jul 2021

08 Jul 2021 - 08 Jul 2021

01 Jul 2021 - 01 Jul 2021

01 Jul 2021 - 01 Jul 2021

30 Jun 2021 - 01 Jul 2021

30 Jun 2021 - 01 Jul 2021

06 Jul 2021 - 06 Jul 2021

06 Jul 2021 - 06 Jul 2021

06 Jul 2021 - 06 Jul 2021

01 Jul 2021 - 01 Jul 2021

08 Jul 2021 - 08 Jul 2021

07 Jul 2021 - 07 Jul 2021

02 Jul 2021 - 02 Jul 2021

07 Jul 2021 - 07 Jul 2021

08 Jul 2021 - 09 Jul 2021

08 Jul 2021 - 09 Jul 2021

05 Jul 2021 - 07 Jul 2021

06 Jul 2021 - 06 Jul 2021

06 Jul 2021 - 08 Jul 2021

2 Jul 2021 - 02 Jul 2021

02 Jul 2021 - 02 Jul 2021

SAUDEE

SAUDEE

SCICOM

SCICOM

SCICOM

SCICOM

SCNWOLF

SCNWOLF

SEDANIA

SERBADK

SERBADK

SERBADK

SERBADK

SHANG

SIME

SIME

SIME

SIME

SIMEPL'

SKPRES

SMETRIC

SMILE

SMILE

SMILE

SMILE

SMILE

**SNTORIA** 

SNTORIA

SNTORIA

SOLUTN

SOLUTN-W/

SPRITZER

SPRITZER

SPRITZER

SPRITZER

SPRITZER

SPRITZER

SPRITZER

**SPRITZER** 

SPRITZER

SPRITZER

**SPRITZER** 

SPRITZER

Buyer/ Seller Name [Classification]

Notice Period is (04 July 2021 - 10 July 2021) Total % Held 06 Jul 2021 - 08 Jul 2021 CHIA SEONG FATT (SSH) 288,743 11.865 05 Jul 2021 - 05 Jul 2021 MR CHEAH JUW TECK [DIR/CEO] -100 6,430 0.264 01 Jul 2021 - 05 Jul 2021 CHIA SONG KUN [SSH] 1,002,550 41.195 01 Jul 2021 - 05 Jul 2021 CHIA SONG KUN [DIR/CEO] 241 1,002,550 41.195 01 Jul 2021 - 05 Jul 2021 CHIA SEONG POW [SSH] 241 294,793 12.113 01 Jul 2021 - 05 Jul 2021 MR CHIA SEONG POW [DIR/CEO] 241 294,793 12.113 01 Jul 2021 - 05 Jul 2021 CHIA SEONG FATT [DIR/CEO] 241 288,486 11.854 11.854 01 Jul 2021 - 05 Jul 2021 CHIA SEONG FATT [SSH] 241 288,486 01 Jul 2021 - 01 Jul 2021 EMPLOYEES PROVIDENT FUND BOARD [SSH] 8.501 -26 206,885 30 Jun 2021 - 30 Jun 2021 EMPLOYEES PROVIDENT FUND BOARD [SSH] -234 206,911 8.502 05 Jul 2021 - 05 Jul 2021 RCECAF 53.936 AMCORP GROUP BERHAD [SSH RCECAF RCECAF 1 Jul 2021 - 01 Jul 2021 RCECAF CEMPAKA EMPAYAR SDN BHD [SSI 194,950 53.924 01 Jul 2021 - 01 Jul 2021 RCECAP CLEAR GOAL SDN BHD [SSH] 194,950 53.924 53.924 RCECAP AMCORP GROUP BERHAD [SSH] 194,950 01 Jul 2021 - 01 Jul 2021 23 06 Jul 2021 - 06 Jul 2021 RGTECH PRACTICAL RESOURCES SDN. BHD. [SSH] -500 134.963 25,697 06 Jul 2021 - 06 Jul 2021 RGTECH MR YAP SIN SANG [DIR/CEO] -500 134,963 25.697 06 Jul 2021 - 06 Jul 2021 RGTECH MR YAP SIN SANG [SSH] -500 134,963 25.697 02 Jul 2021 - 06 Jul 2021 RGTECH GLOBAL MERITS SDN. BHD. [SSH] -2,500 166,733 31.747 02 Jul 2021 - 06 Jul 2021 RGTECH MR YAP BAN FOO [DIR/CEO] -2,500 166,733 31.747 02 Jul 2021 - 06 Jul 2021 RGTECH MR YAP BAN FOO [SSH] 166,733 31.747 08 Jul 2021 - 08 Jul 2021 RHBBANK KUMPULAN WANG PERSARAAN (DIPERBADANKAN) [SSH] 1,492 247,768 6.179 06 Jul 2021 - 06 Jul 2021 RHBBANK EMPLOYEES PROVIDENT FUND BOARD [SSH] 843 1,654,260 41.253 RHBBANK EMPLOYEES PROVIDENT FUND BOARD [SSH] 1,653,418 41.232 05 Jul 2021 - 05 Jul 2021 233 EMPLOYEES PROVIDENT FUND BOARD [SSH 02 Jul 2021 - 02 Jul 2021 1,000 1,653,185 41.226 EMPLOYEES PROVIDENT FUND BOARD [SSH 41.201 01 Jul 2021 - 01 Jul 2021 30 Jun 2021 - 30 Jun 2021 EMPLOYEES PROVIDENT FUND BOARD [SSH] 41.194 RL-WA MR THIEN CHIET CHAI [DIR/CEC 414 18.153 RL-WA DATO' WAN HASSAN BIN MOHD JAMIL [DIR/CEO] RL-WA 47 17.572 05 Jul 2021 - 06 Jul 2021 MR THIEN CHIET CHAI [DIR/CEO] 12,520 DATO' WAN HASSAN BIN MOHD JAMIL [DIR/CEO] RL-WA 11.705 16.428 05 Jul 2021 - 06 Jul 2021 RL-WA 12,473 17.506 1 Jul 2021 - 02 Jul 2021 MR THIEN CHIET CHAI [DIR/CEO 01 Jul 2021 - 02 Jul 2021 RL-WA DATO' WAN HASSAN BIN MOHD JAMIL [DIR/CEO] 11,658 16.362 01 Jul 2021 - 01 Jul 2021 SAB LEMBAGA TABUNG HAJI [SSH] 17,744 12.958 06 Jul 2021 - 07 Jul 2021 SANICH CITA REALITI SDN BHD [SSH] -8,329 97,914 0.879 02 Jul 2021 - 02 Jul 2021 SANICH CITA REALITI SDN BHD [SSH] -10,673 106,244 0.761 01 Jul 2021 - 01 Jul 2021 SANICH CITA REALITI SDN BHD [SSH] -20,313 116,917 1.448 07 Jul 2021 - 07 Jul 2021 SAUDEE CREDIT SUISSE AG [SSH] 200 49,713 6.978 SAUDEE CREDIT SUISSE GROUP AG [SSH] 200 6.978 07 Jul 2021 - 07 Jul 2021 49,713 SAUDEE CREDIT SUISSE GROUP AG [SSH] 5,000 06 Jul 2021 - 06 Jul 2021 49,513 6.95 SAUDEE 06 Jul 2021 - 06 Jul 2021 REDIT SUISSE AG [SSH] 5,000 49,513 05 Jul 2021 - 05 Jul 2021 SAUDEE REDIT SUISSE AG [SSH] 6.248 SAUDEE CREDIT SUISSE GROUP AG [SSH] 6.248 05 Jul 2021 - 05 Jul 2021 44,513

DATO' SRI LEO SURESH ARIYANAYAKAM [DIR/CEO]

DATO' SRI LEO SURESH ARIYANAYAKAM [DIR/CEO]

MR LIEW PENG CHUEN @ LIEW AH CHOY [DIR/CEO]

MR LIEW PENG CHUEN @ LIEW AH CHOY [DIR/CEO]

DATUK SERI MOHAMED FAROZ BIN MOHAMED JAKEL [SSH]

DATO' DR IR TS MOHD ABDUL KARIM BIN ABDULLAH [SSH]

DATO' DR IR TS MOHD ABDUL KARIM BIN ABDULLAH [SSH]

ABERDEEN STANDARD INVESTMENTS (ASIA) LIMITED [SSH]

KUMPULAN WANG PERSARAAN (DIPERBADANKAN) [SSH]

KUMPULAN WANG PERSARAAN (DIPERBADANKAN) [SSH]

KUMPULAN WANG PERSARAAN (DIPERBADANKAN) [SSH]

DATO' DR IR TS MOHD ABDUL KARIM BIN ABDULLAH [DIR/CEO

DATO' DR IR TS MOHD ABDUL KARIM BIN ABDULLAH [DIR/CEO]

ABRDN PLC (FORMERLY KNOWN AS STANDARD LIFE ABERDEEN PLC) [SSH]

DATO' SRI LEO SURESH ARIYANAYAKAM [SSH]

DATO' SRI LEO SURESH ARIYANAYAKAM [SSH]

ABERDEEN ASSET MANAGEMENT PLC [SSH]

EMPLOYEES PROVIDENT FUND BOARD [SSH

EMPLOYEES PROVIDENT FUND BOARD [SSH

EMPLOYEES PROVIDENT FUND BOARD [SSH]

EMPLOYEES PROVIDENT FUND BOARD [SSH

DATO DR. WONG RUEN YUAN [DIR/CEO]

SMILE-LINK RESOURCES (M) SDN BHD [SSH]

DATO' DR MOHD NAZLEE BIN KAMAL [DIR/CEO

DATO' LIM A HENG @ LIM KOK CHEONG [DIR/CEC

DATIN CHUA SHOK TIM @ CHUA SIOK HOON [SSH]

DATO' LIM A HENG @ LIM KOK CHEONG DPMP JSM JP [SSH]

DATO DR. WONG RUEN YUAN [SSH]

DATIN WONG CHIEN YUE [DIR/CEO]

DATIN WONG CHIEN YUE [SSH]

DATO GAN KIM LEONG [DIR/CEO]

DATO GAN KIM LEONG [DIR/CEO]

DATO GAN KIM LEONG [SSH]

DATO GAN KIM LEONG [SSH]

MR LIM YONG HEW [DIR/C

MR YONG MING CHONG [SSH]

MR TAN KENG SOON [SSH]

UNIYELEE SDN. BHD. [SSH]

DAPE LTD, [SSH]

MR YONG MING CHONG [SSH]

MR TAN KENG SOON [SSH]

DYMON ASIA CAPITAL LTD. [SSH]

YEE LEE ORGANIZATION BHD. [SSH]

YELETA HOLDINGS SDN. BHD. [SSH]

YOUNG WEI HOLDINGS SDN. BHD. [SSH]

DYMON ASIA CAPITAL LTD. [SSH]

YEE LEE ORGANIZATION BHD. [SSH]

YELETA HOLDINGS SDN. BHD. [SSH]

YEE LEE CORPORATION BHD. [SSH]

DIAMOND GP HOLDINGS II LTD. [SSH]

YOUNG WEI HOLDINGS SDN. BHD. [SSH]

JNIKAMPAR CREDIT AND LEASING SDN. BHD. [SSH]

DYMON ASIA PRIVATE EQUITY (S.E. ASIA) II LTD [SSH

DATO' LIM A HENG @ LIM KOK CHEONG [DIR/CEO]

DATIN CHUA SHOK TIM @ CHUA SIOK HOON [SSH]

DATO' LIM A HENG @ LIM KOK CHEONG DPMP JSM JP [SSH]

DAPE LTD, [SSH]

MR YONG KIM FUI [DIR/CEO]

40,177

40,177

91,096

91,096

90,966

90,966

2,471

2,571

46,473

55,896

55,896

768,876

768,876

36,859

469,798

645,325

644,825

448,957

153,392

128,473

128,473

128,128

128,128

111,341

301,528

301,528

103,925

103,925

92.344

92.344

92,344

92,344

87,768

87,768

87,768

87,768

64,957

103,869

103.869

92,287

92.287

92.287

92,287

87,712

87,712

87,712

9,325

10,500

130

130

80

-100

1,000

-8,000

-32,178

-32,178

500

1,000

-1.500

-3,000

100

100

100

100

100

5.639

5.639

25.628

25.628

25.591

25.591

2.354

2.45

6.344

6.344

20.727

20.727

8.377

8.377

9.489

6.906

9.487

9.479

6.492

9.818

1.739

51.306

51.306

51.168

51.168

44.464

54.068

54.068

49.496

49.495

43.98

43.98

43.98

43.98

41.801

41.801

41.801

41.801

41.801

30.936

30.936

30.936

30.936

49.469

49,468

43.953

43,953

43.953

43.953

41.774

41.774

41.774

13.386

Notice Period is (04 July 2021 - 10 July 2021) Stock Name | Buyer/ Seller Name [Classification] Total % Held 02 Jul 2021 - 02 Jul 2021 SPRITZER UNIKAMPAR CREDIT AND LEASING SDN. BHD. [SSH] 87.712 41,774 02 Jul 2021 - 02 Jul 2021 SPRITZER YEE LEE CORPORATION BHD. [SSH] 64,900 30.909 02 Jul 2021 - 02 Jul 2021 SPRITZER DYMON ASIA PRIVATE EQUITY (S.E. ASIA) II LTD [SSH 64,900 30.909 02 Jul 2021 - 02 Jul 2021 SPRITZER DIAMOND GP HOLDINGS II LTD. [SSH] 64,900 30.909 02 Jul 2021 - 02 Jul 202 SPRITZER LAYAR TENANG LTD. [SSH] 64,900 30.909 02 Jul 2021 - 02 Jul 202 SPRITZER LANGIT MAKMUR SDN. BHD. [SSH] 64,900 30.909 08 Jul 2021 - 08 Jul 202 SPSETIA DATO' KHOR CHAP JEN [DIR/CEO] 189 1,892 0.047 08 Jul 2021 - 08 Jul 2021 SPSETIA DATO' KHOR CHAP JEN [DIR/CEO] 189 102 AMANAHRAYA TRUSTEES BERHAD - AMANAH SAHAM BUMIPUTERA [SSH] 25.939 07 Jul 2021 - 07 Jul 2021 SPSETIA -1,328 1,052,275 EMPLOYEES PROVIDENT FUND BOARD [SSH] 06 Jul 2021 - 06 Jul 2021 SPSETIA 230,394 5.679 961 05 Jul 2021 - 05 Jul 202 EMPLOYEES PROVIDENT FUND BOARD [SSH] 231,355 5.703 EMPLOYEES PROVIDENT FUND BOARD (SSH 02 Jul 2021 - 02 Jul 202 SPSETIA 232,020 5.719 01 Jul 2021 - 01 Jul 202 EMPLOYEES PROVIDENT FUND BOARD [SSH 231,545 5.708 30 Jun 2021 - 30 Jun 2021 EMPLOYEES PROVIDENT FUND BOARD [SSH 231,027 5.695 EMPLOYEES PROVIDENT FUND BOARD [SSH 30 Jun 2021 - 30 Jun 2021 EMPLOYEES PROVIDENT FUND BOARD [SSH 1,418 425,429 SWSCAP DATO' ONG CHOO MENG [SSH 35,965 07 Jul 2021 - 09 Jul 2021 SYMLIFE MR LOI CHEE FONG [DIR/CEO] 7.180 1.250 SYMLIFE MR LOI CHEE FONG [DIR/CEO] 1,000 5,930 0.909 05 Jul 2021 - 05 Jul 2021 06 Jul 2021 - 06 Jul 2021 SYSCORP MR LING CHIONG SIENG [SSH] 200 667,623 55.635 05 Jul 2021 - 05 Jul 2021 SYSCORP MR LING CHIONG SIENG [SSH] -200 667,823 55.652 30 Jun 2021 - 30 Jun 2021 TAANN EMPLOYEES PROVIDENT FUND BOARD [SSH 31,187 7.08 06 Jul 2021 - 06 Jul 2021 TAKAFUL EMPLOYEES PROVIDENT FUND BOARD [SSH] 44,050 5.271 02 Jul 2021 - 02 Jul 2021 TAKAFUL EMPLOYEES PROVIDENT FUND BOARD [SSH] 44,086 5.276 01 Jul 2021 - 01 Jul 2021 TAKAFUL EMPLOYEES PROVIDENT FUND BOARD [SSH] 218 44,056 5.272 EMPLOYEES PROVIDENT FUND BOARD [SSH] 30 Jun 2021 - 30 Jun 2021 TAKAFUL 43,838 5.246 TAMBUN MR TEH KIAK SENG [SSH] 196,190 07 Jul 2021 - 08 Jul 2021 TAMBUN MR TEH KIAK SENG [DIR/CEO] 07 Jul 2021 - 08 Jul 2021 181 196,190 45.13 MR TEH KIAK SENG [DIR/CEO] 02 Jul 2021 - 02 Jul 2021 113 196,008 45.09 02 Jul 2021 - 02 Jul 2021 TAMBUN MR TEH KIAK SENG [SSH] 196,008 07 Jul 2021 - 08 Jul 202 TCHONG DATO' (DR) KHOR SWEE WAH @ KOH BEE LENG [DIR/CEO] 322,495 49.45 TCHONG 07 Jul 2021 - 08 Jul 202 322,495 49.451 DATO' TAN HENG CHEW [SSH] 07 Jul 2021 - 08 Jul 202 47.218 DATO' (DR) KHOR SWEE WAH @ KOH BEE LENG [DIR/CEO] DATO' TAN HENG CHEW [SSH] TENAGA EMPLOYEES PROVIDENT FUND BOARD [SSH EMPLOYEES PROVIDENT FUND BOARD [SSH] -120 1,016,756 30 Jun 2021 - 30 Jun 2021 TENAGA 17.76 06 Jul 2021 - 06 Jul 2021 MR GOH CHING MUN [SSH] 301,945 20.56 TIGER KUMPULAN WANG PERSARAAN (DIPERBADANKAN) ("KWAP") [SSH] 31,599 5.226 08 Jul 2021 - 08 Jul 2021 TIMECON EMPLOYEES PROVIDENT FUND BOARD (SSH) 06 Jul 2021 - 06 Jul 2021 TIMECOM -233 67,615 11,181 05 Jul 2021 - 05 Jul 2021 TIMECOM EMPLOYEES PROVIDENT FUND BOARD (SSH) 67,848 11.22 06 Jul 2021 - 06 Jul 2021 TIMECOM KUMPULAN WANG PERSARAAN (DIPERBADANKAN) ("KWAP") [SSH] 31,659 5.235 EMPLOYEES PROVIDENT FUND BOARD (SSH) 02 Jul 2021 - 02 Jul 202 TIMECOM 67,865 11.223 05 Jul 2021 - 05 Jul 2021 TIMECOM KUMPULAN WANG PERSARAAN (DIPERBADANKAN) ("KWAP") [SSH] 31,737 5.248 01 Jul 2021 - 01 Jul 2021 TIMECOM EMPLOYEES PROVIDENT FUND BOARD [SSH] 67,863 11.222 KUMPULAN WANG PERSARAAN (DIPERBADANKAN) ("KWAP") [SSH] ГІМЕСОМ 31,747 02 Jul 2021 - 02 Jul 2021 -23 5.25 EMPLOYEES PROVIDENT FUND BOARD [SSH] 67,849 30 Jun 2021 - 30 Jun 2021 TIMECOM -626 11.22 KUMPULAN WANG PERSARAAN (DIPERBADANKAN) [SSH] 367,388 08 Jul 2021 - 08 Jul 2021 2,799 9.736 06 Jul 2021 - 06 Jul 202 EMPLOYEE PROVIDENT FUND BOARD (EPF BOARD) [SSH 07 Jul 2021 - 07 Jul 202 KUMPULAN WANG PERSARAAN (DIPERBADANKAN) [SSH] 364,589 9.661 EMPLOYEE PROVIDENT FUND BOARD (EPF BOARD) [SSH EMPLOYEE PROVIDENT FUND BOARD (EPF BOARD) [SSH -98 17.559 MR LIM HUN SWEE [SSH] TOMYPAK 90,001 30 Jun 2021 - 30 Jun 2021 20.89 EMPLOYEES PROVIDENT FUND BOARD [SSH 05 Jul 2021 - 05 Jul 2021 TOPGLOV -3,346 504,214 6.299 07 Jul 2021 - 07 Jul 2021 TOPGLOV TAN SRI RAINER ALTHOFF [DIR/CEO] TAN AIK PEN [DIR/CEO] 09 Jul 2021 - 09 Jul 2021 300 225,799 16.36 08 Jul 2021 - 08 Jul 2021 TSH TAN AIK PEN [SSH] 1,000 225,499 16.338 08 Jul 2021 - 08 Jul 2021 TSH TAN AIK PEN [DIR/CEO] 1,000 225,499 16.338 07 Jul 2021 - 07 Jul 2021 TSH TAN AIK PEN [SSH] 1,000 224,499 16.266 07 Jul 2021 - 07 Jul 202 TSH TAN AIK PEN [DIR/CEO] 1,000 224,499 16.266 ENCIK ABDUL RAZAK BIN DATO' HAJI IPAP [DIR/CEO] 08 Jul 2021 - 08 Jul 2021 UCREST -500 1,500 0.241 DATO' SRI TEE LIP SIN [DIR/CEO] 05 Jul 2021 - 06 Jul 2021 UMCCA 46,908 22.362 UMCCA 41,343 19.709 05 Jul 2021 - 06 Jul 2021 MR TEE CHENG HUA [DIR/CEO] PROSPER PALM OIL MILL SDN. BHD. [SSH] 05 Jul 2021 - 06 Jul 2021 UMCCA 24,388 11.626 387,178 02 Jul 2021 - 02 Jul 2021 UNISEN HUATIAN TECHNOLOGY (HONGKONG) INDUSTRIAL DEVELOPMENT CO. LIMITED 12,000 02 Jul 2021 - 02 Jul 2021 UNISEN TIANSHUI HUATIAN TECHNOLOGY CO. LTD. [SSH] 387,178 HUATIAN TECHNOLOGY (MALAYSIA) SDN BHD [SSH] 387,178 06 Jul 2021 - 06 Jul 202 EMPLOYEES PROVIDENT FUND BOARD ("EPF BOARD") [SSH] 216,324 06 Jul 2021 - 06 Jul 202 EMPLOYEES PROVIDENT FUND BOARD [SSH EMPLOYEES PROVIDENT FUND BOARD [SSH 54,772 13.205 EMPLOYEES PROVIDENT FUND BOARD (SSH) 01 Jul 2021 - 01 Jul 2021 54,774 13.205 EMPLOYEES PROVIDENT FUND BOARD [SSH 54,781 30 Jun 2021 - 30 Jun 2021 13.207 06 Jul 2021 - 06 Jul 2021 MADAM CHAN SWEE YING [DIR/CEO] -3.311 35,000 13,152 02 Jul 2021 - 05 Jul 2021 MADAM CHAN SWEE YING [DIR/CEO] -3.689 38,311 14.396 05 Jul 2021 - 07 Jul 2021 MR BEH CHERN WEI [DIR/CEO] 136,489 3.583 05 Jul 2021 - 07 Jul 202 MR BEH CHERN WEI [DIR/CEO] 1,250 28,628 3.758 02 Jul 2021 - 02 Jul 202 WCEHB DATUK SERI PANG TEE NAM [SSH] 226,624 10.25 02 Jul 2021 - 02 Jul 202 DATO' DR MOHD RIZAL BIN MOHD JAAFAR [DIR/CEO] -5,000 28,050 1.026 06 Jul 2021 - 06 Jul 2021 WPRTS EMPLOYEES PROVIDENT FUND BOARD (SSH) 218,380 6.404 EMPLOYEES PROVIDENT FUND BOARD (SSH 126 05 Jul 2021 - 05 Jul 2021 WPRTS 217,880 6.389 02 Jul 2021 - 02 Jul 2021 EMPLOYEES PROVIDENT FUND BOARD [SSH 429 6.386 01 Jul 2021 - 01 Jul 2021 EMPLOYEES PROVIDENT FUND BOARD [SSH] 217,324 6.373 EMPLOYEES PROVIDENT FUND BOARD [SSH] 30 Jun 2021 - 30 Jun 2021 07 Jul 2021 - 08 Jul 202 07 Jul 2021 - 08 Jul 202 WZSATL ENCIK IKHLAS BIN KAMARUDIN [DIR/CEO 881 174,090 24.477 TAN SRI DATO' SRI MOHAMAD NORZA BIN ZAKARIA [DIR/CEO] 07 Jul 2021 - 08 Jul 2021 WZSATU 174,090 24.477 300 07 Jul 2021 - 07 Jul 2021 WZSATU DATO' SRI TENGKU UZIR BIN TENGKU DATO' UBAIDILLAH [DIR/CEO] 48,215 6.779 07 Jul 2021 - 07 Jul 2021 DATO' SRI TENGKU UZIR BIN TENGKU DATO' UBAIDIU AH [SSH] WZSATU 300 48,215 6.779 DATO' SRI TENGKU UZIR BIN TENGKU DATO' UBAIDILLAH [DIR/CEO] 07 lul 2021 - 07 lul 2021 WZSATU-WA 200 66.064 36.053 09 Jul 2021 - 09 Jul 2021 MR NG MIN LIN [SSH] 8,590 8.998 09 Jul 2021 - 09 Jul 2021 MR NG MIN LIN [DIR/CEO] 8,590 8.998 07 Iul 2021 - 07 Iul 2021 MR NG MIN LIN (SSH) 170 8,570 8.977 07 Jul 2021 - 07 Jul 2021 MR NG MIN LIN [DIR/CEO] 170 8,570 8.977 05 Jul 2021 - 05 Jul 2021 MR NG MIN LIN [SSH] 8,400 8.799 05 Jul 2021 - 05 Jul 2021 MR NG MIN LIN [DIR/CEO] 8,400 8.799 07 Jul 2021 - 07 Jul 2021 MUSHARAKA TECH VENTURE SDN BHD [SSH] 23,074 9.363 06 Jul 2021 - 06 Jul 202 05 Iul 2021 - 05 Iul 202 YINSON 173,532 16.288 06 Jul 2021 - 06 Jul 202 9.038 02 Jul 2021 - 02 Jul 202 16.26 YINSON EMPLOYEES PROVIDENT FUND BOARD [SSH] 173,119 MR TU SHU YAO [DIR/CEO]





#### AwanBiru Technology Berhad

AwanBiru Technology Berhad (AWANTEC) is pleased to announce that its wholly-owned subsidiary company, Prestariang Systems Sdn. Bhd., has successfully procured the contract for the supply of Perisian G Suite Enterprise For Education Bagi Sekolah-Sekolah Di Bawah Kementerian Pendidikan Malaysia with the Ministry of Education. The Contract is for a term of three (3) years, effective from 9 July 2021 with a value of RM22,777,509.38 (inclusive of 6% Sales and Service Tax). Ministry of Education had on 8 July 2021 issued the Surat Setuju Terima to Prestariang Systems Sdn Bhd and the terms of the transaction will be embodied in a formal contract to be executed between both parties.





#### AirAsia Group Berhad

On behalf of the Board of Directors of AirAsia Group Berhad (AIRASIA) RHB Investment Bank Berhad wishes to announce that the Company proposes to

undertake a renounceable rights issue of up to RM1,024,058,370 in nominal value of 7-year redeemable convertible unsecured Islamic debt securities with a nominal value of RM0.75 each on the basis of 2 redeemable convertible unsecured Islamic debt securities with 1 free detachable warrant for every 6 ordinary shares held on an entitlement date to be determined by the Board and announced later by the Company.



#### **Boustead Holdings Berhad**

#### **Boustead Plantations Berhad**

As a corporate entity that will always find ways to provide the best shareholder value, Boustead Plantations Berhad (BPLANT) seeks prospects to unlocking the values of our assets including the estates in Sarawak. Nevertheless, the plan is still at the preliminary stage and Boustead Plantations Berhad has yet to engage with any interested parties. With the recent announcement of Zainal Abidin Shariff as the new Chief Executive Officer, he shall take this opportunity to re-evaluate all existing plans, implementations and future initiatives so that they are consistent with the overall Reinventing Boustead Strategy.



#### **Ekovest Berhad**

Ekovest Berhad (EKOVEST) wishes to announce that it has been notified by Iskandar Waterfront Holdings Sdn Bhd on 15 July 2021 that the Restated and Amended Share Sale Agreement executed between TRXC and Iskandar Waterfront Holdings-CREC had lapsed. Consequence on the above, Ekovest Berhad and Iskandar Waterfront Holdings will no longer proceed with the Heads Of Agreement dated 8 December 2020 as it is now deemed null and void.



### Kejuteraan Asastera Berhad

On behalf of the Board of Directors of Kejuteraan Asastera Berhad (KAB), Mercury Securities Sdn Bhd wishes to announce that they

propose to undertake a private placement of up to 169,180,000 new ordinary shares in the Company representing 10% of the existing total number of issued Shares (excluding treasury shares), to independent third-party investor(s) to be identified and at an issue price to be determined later.



#### TAN CHONG MOTOR **HOLDINGS BERHAD**

(12969-P)

#### **Tan Chong Motors Holdings Berhad**

The Board of Directors of Tan Chong Motors Holdings Berhad (TCHONG) wishes to announce that the feasibility study on the Proposed Collaboration will be completed soon. Preliminary findings indicate there are certain additional investments costs to be incurred in order

to comply with the Vietnamese market regulations. TC Motor Vietnam Co. Ltd will ascertain whether it is economically viable for the Proposed Collaboration to continue or to be terminated. Further announcement will be made thereafter.

Disclaimer: The information in the Investor Relations page is extracted from individual companies' announcements in www bursamalaysia.com. The information on this page is provided as a service to readers. We assume no liability for damages resulting from or arising out of the use of such information. Whilst every effort is made to ensure accuracy, the information presented has been simplified for your reading pleasure. Readers are advised to read the original and complete filings on the Bursa Malaysia website at https://www.bursamala



## **Upcoming IPO**

19th Jul 2021 CTOS DIGITAL BERHAD

(MAIN MARKET)

21st Jul 2021 HAILY GROUP BERHAD

(ACE MARKET)

28th Jul 2021 VP-DJ SHARIAH CHINA A-SHARES

**100 ETF - MYR** (MAIN MARKET)

20th Sep 2021 IGB COMMERCIAL REAL ESTATE

**INVESTMENT TRUST** (MAIN MARKET)



#### **Over 5 trading days**



ShareInvestor WebPro (www.shareinvestor.com/my)

1. Price > Stock Prices

2. Select Market: NASDAQ / NYSE / IDX / SET / HKEX / SGX (One bourse at a time)

3. select Stocks Tab

4. select Ranking Top Gainers or Top Losers (Over 5 Trading Days)

5. Mouse over Column Layout > select Edit Customs > select Name > select Last Done Price > select 5 Days Change > select 52 Weeks High > select 52 Weeks Low > Mouse Over Column Layout > select Custom



#### NASDAQ (USD)

Top Gainers				
Name	Last Done	Change Over 5 Days	52 Weeks High	52 Weeks Low
STAMPS.COM INC	324.220	+126.500	325.980	159.220
SVB FINANCIAL GROUP	580.730	+35.860	608.840	204.780
ALPHABET INC	2,625.330	+33.840	2,659.920	1,406.550
STATE AUTO FINANCIAL CORP	50.420	+33.500	51.510	12.070
ALPHABET INC	2,540.100	+39.220	2,561.150	1,402.150

Top Losers				
Name	Last Done	Change Over 5 Days	52 Weeks High	52 Weeks Low
AMAZON COM INC	3,631.200	-88.140	3,773.078	2,871.000
MICROSTRATEGY	541.040	-77.400	1,315.000	114.210
COUPA SOFTWARE INCORPORATED	226.090	-44.670	377.042	215.000
NVIDIA CORP	758.650	-37.460	835.000	391.080
FS BANCORP INC	35.840	-32.860	73.620	34.100

#### NYSE (USD)

To	рG	aiı	ne	rs
----	----	-----	----	----

Name	Last Done	Change Over 5 Days	52 Weeks High	52 Weeks Low
AUTOZONE INC	1,597.080	+32.550	1,599.810	1,085.850
EPAM SYS INC	538.350	+23.150	544.120	255.340
MASTERCARD INCORPORATED	390.230	+20.040	401.500	281.200
TELEDYNE TECHNOLOGIES INC	436.410	+18.350	457.790	298.780
GOLDMAN SACHS GROUP INC	373.350	+14.410	393.260	185.520

#### **Top Losers**

Name	Last Done	Change Over 5 Days	52 Weeks High	52 Weeks Low
BERKSHIRE HATHAWAY INC	421,350.000	-650.000	445,000.000	282,560.000
NVR INC	4,824.310	-228.710	5,308.475	3,260.000
CABLE ONE INC	1,871.350	-61.650	2,326.800	1,674.350
HUBSPOT INC	550.720	-50.430	616.450	210.530
TELEFLEX INC	376.200	-46.310	449.375	312.330

#### IDX (Rupiah)

Тор	Gainers
-----	---------

· ·				
Name	Last Done	Change Over 5 Days	52 Weeks High	52 Weeks Low
SILOAM INTERNATIONAL HOSPITALS TBK.	10,500.000	+1500.000	11,150.000	4,230.000
BANK JAGO TBK.	15,100.000	+1100.000	15,300.000	1,990.389
PRODIA WIDYAHUSADA TBK.	8,375.000	+1075.000	9,225.000	2,710.000
ALLO BANK INDONESIA TBK.	2,790.000	+1053.180	3,730.000	42.398
MASKAPAI REASURANSI INDONESIA TBK.	4,720.000	+970.000	7,500.000	3,500.000

Top I	Lose	ers
Name		

Name	Last Done	Change Over 5 Days	52 Weeks High	52 Weeks Low
INDOINTERNET TBK.	32,150.000	-4,950.000	47,000.000	8,850.000
DIAN SWASTATIKA SENTOSA TBK	13,100.000	-1,350.000	22,500.000	12,775.000
UNITED TRACTORS TBK.	19,225.000	-825.000	28,475.000	18,100.000
ADIRA DINAMIKA MULTI FINANCE TBK.	7,550.000	-750.000	9,350.000	6,625.000
INTI BANGUN SEJAHTERA TBK.	5,000.000	-650.000	9,700.000	5,100.000

#### SET (Thai Baht)

#### **Top Gainers**

Name	Last Done	Change Over 5 Days	52 Weeks High	52 Weeks Low
DELTA	652.000	+92.000	838.000	76.000
JTS	43.000	+10.500	46.000	1.810
GYT	218.000	+8.000	260.000	193.000
AEONTS	194.000	+6.500	276.000	95.750
GPSC	79.000	+5.750	88.000	50.500

#### **Top Losers**

Name	Last Done	Change Over 5 Days	52 Weeks High	52 Weeks Low
STANLY	174.500	-8.500	212.000	142.000
NKI	46.000	-4.000	58.000	43.000
PTTEP	110.500	-4.000	125.000	75.000
KDH	83.000	-3.000	100.000	80.000
ВН	123.500	-2.500	144.500	90.500

#### HKEX (HKD)

#### **Top Gainers**

Name	Last Done	Change Over 5 Days	52 Weeks High	52 Weeks Low
BILIBILI-SW	861.500	+77.000	1,052.000	696.000
ZAI LAB-SB	1,365.000	+49.000	1,509.000	602.000
TENCENT	565.000	+37.000	775.500	499.400
TIGERMED	179.200	+25.600	199.900	105.200
JOINN	132.900	+24.900	137.600	89.286

#### **Top Losers**

. op 2000.5				
Name	Last Done	Change Over 5 Days	52 Weeks High	52 Weeks Low
HUAZHU-S-NEW	39.800	-368.600	408.400	30.200
OOIL	144.900	-24.600	186.000	30.800
XPENG-W	143.800	-12.000	168.500	142.100
CANSINOBIO-B	319.400	-11.800	450.000	141.100
JINKE SERVICES	64.000	-6.100	90.000	42.700

#### SGX (SGD)

#### **Top Gainers**

•				
Name	Last Done	Change Over 5 Days	52 Weeks High	52 Weeks Low
IFAST	9.240	+1.160	9.650	1.550
AEI^	1.370	+0.470	1.000	0.605
UOB	26.010	+0.430	26.840	18.850
PropNex	2.100	+0.360	2.210	0.510
DBS	29.880	+0.340	30.880	19.450

#### **Top Losers**

. op 2000.5				
Name	Last Done	Change Over 5 Days	52 Weeks High	52 Weeks Low
JMH USD	63.110	-2.060	68.880	37.370
CORTINA	2.630	-0.360	3.580	1.306
HAW PAR	13.260	-0.240	13.800	9.100
JARDINE C&C	20.800	-0.160	23.880	17.630
DAIRYFARM USD	4.070	-0.110	4.910	3.720