

A Weekly e-Publication by SHAREINVESTOR.com

ISSUE

150
FRIDAY
31 MARCH
2023





(page 20)

5.321

1.065

2.564

- 04 LEADERBOARD
- 06 SHARIAH HOT STOCKS
- 07 COMPANY SPOTLIGHT
- 08 SHARIAH MOMENTUM UP STOCKS
- 10 NON SHARIAH HOT STOCKS
- 12 UP TRENDING STOCKS

- 14 VALUE STOCKS
- 15 GROWTH STOCKS
- 16 DIVIDEND STOCKS
- 17 BROKERS' CALL
- 18 LONG COMPANIES
- 20 MARKET SENTIMENTS

- 23 REGIONAL MARKETS
- 24 FROM THE OBSERVER
- 28 INSIDER ACTIVITY
- 32 INVESTOR RELATIONS
- 35 CAREERS AT SHAREINVESTOR



Invest with Knowledge

#### **INVESTOR PLATFORMS**

**General Manager** 

Darren Chong

darren.chong@shareinvestor.com

#### **MARKET DATA SERVICES**

(marketdata.my@shareinvestor.com)

**Account Manager** 

Heidee Ahmad

heidee.ahmad@shareinvestor.com

**Admin** 

Watie Nordin

watie.nordin@shareinvestor.com

**Community Growth** 

Tan Yong Sheng

yongsheng.tan@shareinvestor.com

#### **PROCESS AUTOMATION & DATA ANALYTICS**

**Data Analyst** 

Nickson Aw

Market Data & Media Coordinator Silas Emmanuel Joseph

#### **ADS & EVENTS SPONSORSHIP SALES**

Manager

Sharon Lee

sharon.lee@shareinvestor.com

**Senior Marketing Executive** 

**Daniel Wong** 

daniel.wong@shareinvestor.com

#### **CORPORATE**

Managing Director (Malaysia) & Publisher

**Edward Stanislaus** 

edward@shareinvestor.com

#### **INVESTOR RELATIONS**

Director

Elizabeth Tan

elizabeth.tan@shareinvestor.com

Manager

Letticia Wong

letticia.wong@shareinvestor.com

#### MARKETING COMMUNICATIONS

Marcomm Manager

Danny Na

danny.ng@shareinvestor.com

**Marcomm Executive** 

Farah Azwani

farah.azwani@shareinvestor.com

#### **CREATIVE & DESIGN**

Manager Asst. Manager Sr. Graphic Designer **Web Developers** 

Andric See Ivy Yap Anthony Lau Nurul Atigah

Aiman Jasmin Izwan Rusli

#### **IT APPS**

**Project Manager** Sr. Software Engineers | Amir Yusoff Mohd. Oasem Harris Mulyadi Mark Leona

**Systems Team Lead** Sr. Systems Admin **Software Engineers** 

**Accounts Assistant** 

Lucky Phan Law Kee Chai | Lau Teck Wei Lian Kok Keong

Ng Jin Yng

Gary Ooi

**Technical Architect** | Katrina Delrosario

#### **FINANCE, ADMIN & HR**

Manager Shireen Goh Sr. Accounts Executive Jessie Ho

#### **SHAREINVESTOR HOLDINGS BOARD OF DIRECTORS**

Chairman Patrick Daniel **Group CEO** Christopher Lee **Group COO** | Lim Dau Hee **Group CFO** | Teo Siew May Group MD | Shanison Lin



GIVE A MAN A FISH AND YOU FEED HIM FOR A DAY; TEACH A MAN TO FISH AND YOU FEED HIM FOR A LIFETIME

#### ShareInvestor Malaysia Sdn. Bhd.

(200001023956) (526564-M)

Unit No. DF2-07-03A. Level 7,

Persoft Tower, 6B Persiaran Tropicana, 47410 Petaling Jaya, Selangor Darul Ehsan.

Hotline: 603 7803 1791 Mobile : 011 6343 8939

Website: www.ShareInvestor.com.my www.ShareInvestorHoldings.com

www.Facebook.com/ShareInvestorMalaysia

**ADVERTISEMENT ENQUIRY** 



## Humanscale FREEDOM HEADREST

"THE GOLD STANDARD IN OFFICE SEATING"

as voted by The New York Times







StromWatch Asia

Tele: +65.9817.3378 Email: ll.stromasia@gmail.com

WWW.STROMWATCH.SWISS





## www.shareinvestor.com - market data at your fingertips



## ShareInvestor WebPro (www.shareinvestor.com/my) Prices > Stock Prices > Bursa > click Stocks tab

- 1. mouse over Ranking > select Top Active > all Shariah stocks are denoted with an [S] > mouse over Column Layout > select Edit Customs > select Name > select Volume > select Last Done Price > Mouse Over Column Layout > select Custom
- 2. mouse over Ranking > select Top Turnover > all Shariah stocks are denoted with an [S] > mouse over Column Layout > select Edit Customs > select Name > select Last Done Price > select Value > Mouse Over Column Layout > select Custom
- 3. mouse over Ranking > select Top Gainers (Over 5 Trading Days) > mouse over Column Layout > select Edit Customs > select Name > select Last Done Price > select 5 Days Change > select 5 Days % Change > Mouse Over Column Layout > select Custom
- 4. mouse over Ranking > select Top Losers (Over 5 Trading
- 5. mouse over Ranking > select Top % Gainers (Over 5 Trading Days)
- 6. mouse over Ranking > select Top % Losers (Over 5 Trading

#### **Shariah Top Actives** (as at Yesterday)

Name	Price (RM)	Volume
SAPNRG [S]	0.035	1,319,670.000
VINVEST [S]	0.230	1,161,819.000
YBS [S]	0.690	1,049,267.000
BINTAI [S]	0.040	817,091.000
MYEG [S]	0.730	580,331.000
FITTERS [S]	0.080	551,919.000
TOPGLOV [S]	0.965	421,569.000
IWCITY [S]	0.425	337,845.000
TANCO [S]	0.455	329,282.000
BSLCORP [S]	0.045	320,439.000

#### **Shariah Top Turnover** (as at Yesterday)

	cas at resters	- 11
Name	Price (RM)	Value (RM)
YBS [S]	0.690	74,836,833
MYEG [S]	0.730	42,456,083
TOPGLOV [S]	0.965	41,431,001
TENAGA [S]	9.180	38,799,583
MRDIY [S]	1.530	32,648,620
VINVEST [S]	0.230	27,942,375
PMETAL [S]	4.920	25,098,871
TM [S]	4.980	21,973,832
PCHEM [S]	7.130	21,211,451
MBSB [S]	0.670	19,109,987

### **Top Gainers** (over 5 Trading days as at Yesterday)

Name	Price (RM)	Change (RM)
NESTLE	137.400	+2.800
AJI	16.020	+1.160
CHINHIN	4.550	+0.640
PPB	17.120	+0.560
BAT	11.020	+0.520
CARLSBG	21.440	+0.440
AEONCR	11.460	+0.400
F&N	25.860	+0.380
DLADY	26.460	+0.360
ALLIANZ	13.900	+0.340

**Top % Gainers** (over 5 Trading days as at Yesterday)

Name	Price (RM)	Change (%)
REDIDEA	0.150	+233.33
REACH	0.070	+55.56
MMIS	0.380	+52.00
BCMALL	0.020	+33.33
JOE	0.020	+33.33
TALAMT	0.020	+33.33
XOX	0.020	+33.33
VIZIONE	0.065	+30.00
PRKCORP	0.290	+28.89
LSH	0.800	+23.08

#### **Top Losers** (over 5 Trading days as at Yesterday)

Name	Price (RM)	Change (RM)
HEXTECH	23.480	-1.020
AYER	6.700	-0.570
HARISON	8.650	-0.450
TENAGA	9.180	-0.380
KESM	7.050	-0.350
VIS	0.650	-0.350
HEIM	26.800	-0.300
FAREAST	3.550	-0.230
ATECH	2.770	-0.190
DUFU	2.090	-0.150

**Top % Losers** (over 5 Trading days as at Yesterday)

•		,,
Name	Price (RM)	Change (%)
AT	0.005	-50.00
BINTAI	0.040	-42.86
LKL	0.140	-40.43
CFM	0.225	-35.71
VIS	0.650	-35.00
CLOUD	0.040	-33.33
FOCUS	0.015	-25.00
MLAB	0.015	-25.00
M&G	0.130	-23.53
SAPNRG	0.035	-22.22

Disclaimer: The information on this page is provided as a service to readers. It does not constitute financial advice and/or any investment recommendations. Past performance is not indicative of future



## **8 Markets Data**

Get access to data from Bursa, NYSE, Nasdaq, HKEX, SGX, IDX, SET & ASX

- Profit & Loss Summary
- Stock Alert
- News & Events filtering
- Customizable column layout

## 

## Financial Analysis Statement

- Profit & Loss
- Balance Sheet
- Cash Flow Statement
- More than 20 Financial Ratios
- Dividend Analysis

## Technical Charting

 C² chart (Customisable & Comprehensive)

# Brokers' Call

Intrinsic Value Calculator

## **FactSheet**

- Key Stock Information
- Ownership
- Consensus Estimates
- Annual Report
- Historical Price
- Insider Trades

## What's new on WebPro (Stable Release 12.1.0)

In our effort to keep our platform at the forefront of trading technology, we have added on some new features onto our C2 Chart in WebPro

#### ADDITIONAL NEW FEATURES:

- Anchor selector for AVWAP, PVAT, and PAV indicators
- Volume profile indicator by date range
- Moving Average Cross indicator
- Guppy Multiple Moving Average (GMMA) indicator
- GoNoGo Trend Signal indicators
- SignallQ

So what are you waiting for? Head to our platform today and check out our new trading chart features and indicators. We're confident that you'll love the improvements we've made and that they'll help you become a more successful trader.

Click here to start your 9 days FREE trial (Valued at RM10)



## Price & Volume Distribution Charts (as at Yesterday)

**Technical Analysis** 

DEFINITION: Shariah compliant stocks with Technical Analysis showing 5-days & 10-days Moving Average Price below Yesterday's Close over past 3 days and with Volume Spike.

CHART GUIDE: Volume Distribution Chart is a statistical interpretation of the current sentiment on each stock in graphical format. The highest bar categorized as >150k is likely to be traded by institutions or super dealers, while the lowest bar categorized as <15k usually represents retail investors. "Buy Up" refers to more buyers snatching up the lots queued at selling price. "Sell Down" refers to sellers selling their shares to the buying queue





ShareInvestor WebPro > Screener > Market Screener (FA &

#### TA)>select BURSA>add criteria

- > click Add Critoria
- Technical Analysis Conditions tab select (i) Moving Average Below Close (ii) Volume Spike
- Fundamental Analysis Conditions tab >select (iii) Revenue
   Prices & Other Conditions tab > select (iv) Is Shariah Compliant
- Prices & Other Conditions tab > select (iv) Is Shariah Compilan
   Technical Analysis Conditions tab select (v) Moving Average
- Prices & Other Conditions tab > select (vi) Last Done Price
- Technical Analysis Conditions tab select (vii) Moving Average Below Close

#### B. Conditions (Criteria Filters)

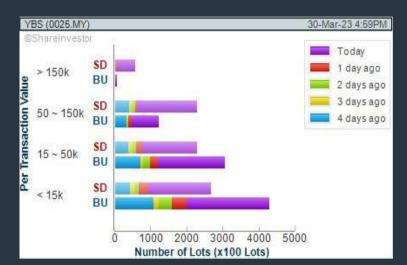
- Moving Average Below Close select (MA) type (5) below close price for type (3) days
- 2. Volume Spike Volume type (1) greater than type (5) days average 3. Revenue ("000) select (more than) type (1) for the past select (1)
- 3. Revenue ("000) select (more than) type (1) for the past select (1) financial year(s)
- 4. Is Shariah Compliant select Yes
- 5. Moving Average Below Close select (MA) type (10) below close price for type (3) days
- 6. Last Done Price select (more than) type (0.3)
- 7. Moving Average Below Close select (EMA) type (5) below close price for type (3) days
- > click Save Template > Create New Template type (Shariah Hot Stocks) > click Create
- > click Save Template as > select Shariah Hot Stocks >
- > click Screen Now (may take a few minutes)
- > Sort By: Select (Vol) Select (Desc)
- > Mouse over stock name > Charts > click C<sup>2</sup> Charts or Volume Distribution

## Analysis 🕦

## **YBS INTERNATIONAL BERHAD (0025)**

#### C<sup>2</sup> Chart

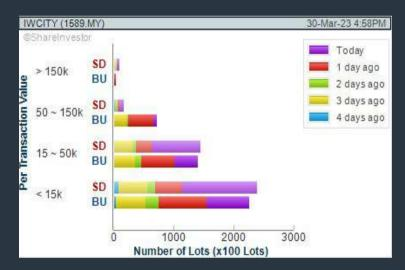




## ISKANDAR WATERFRONT CITY BERHAD (1589) C<sup>2</sup> Chart





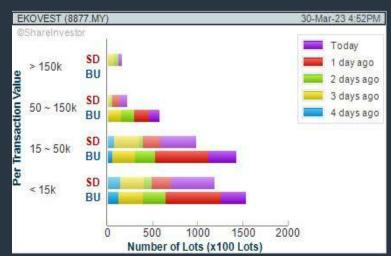


## **EKOVEST BERHAD (8877)**

#### C<sup>2</sup> Chart







**Disclaimer:** The information on this page is provided as a service to readers. It does not constitute financial advice and/or any investment recommendations. Past performance is not indicative of future results. We assume no liability for damages resulting from or arising out of the use of such information. It would be best if you did your own research to make your personal investment decisions wisely or consult a licenced investment advisor.

## **COMPANY BACKGROUND**

YBS International Berhad (fka LNG Resources Berhad) is principally engaged in high precision mould, high precision metal, plastic components and sub-components assembly. The company's main segments are high precision design and mould fabrication, plastic injection moulding, metal stamping & CNC turning, electronics manufacturing services, connector solutions and paper products.





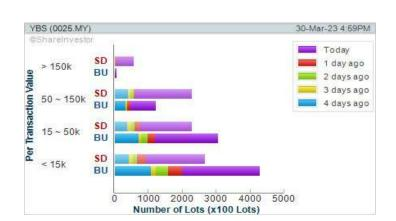






#### **Key Statistics with Total Shareholder Returns**

Period		Dividend Received	Capital Appreciation	Total Shareholder Return	
	5 Days	ė	+0.030		+4.55 %
Short Term Return	10 Days	8	+0,100	į l	*16.35 %
20 Days	20 Days		+0.155	•	+28.97 %
3 Months  Medium Term Return 6 Months	3 Months	8	÷0.175		*33.98 %
	6 Months	(2)	0.015		2.13%
	1 Year	8	+0.120		+21.05 %
	2 Years	2	+0.330		+91,67 %
Long Term Return 3 Years 5 Years	3 Years	11	+0.605		+711.76 %
	5 Years	18	+0.545		+375.86 %
Annualised Return	Annualised	-	4	•	+36.61 %



Disclaimer: The information on this page is provided as a service to readers. It does not constitute financial advice and/or any investment recommendations. Past performance is not indicative of future results. We assume no liability for damages resulting from or arising out of the use of such information. It would be best if you did your own research to make your personal investment decisions wisely or consult a licenced investment advisor.

## Price & Volume Distribution Charts (as at Yesterday)

**Technical Analysis** 

**DEFINITION:** Shariah compliant stocks with Technical Analysis showing Bullish Momentum and Price Uptrend. The share price closed at the highest price yesterday. The typical price was higher than the previous day's typical price.

CHART GUIDE: Volume Distribution Chart is a statistical interpretation of the current sentiment on each stock in graphical format. The highest bar categorized as >150k is likely to be traded by institutions or super dealers, while the lowest bar categorized as <15k usually represents retail investors. "Buy Up" refers to more buyers snatching up the lots queued at selling price. "Sell Down" refers to sellers selling their shares to the buying queue.

SHAREINVESTOR **WEBPR** step-by-step GUIDE ShareInvestor WebPro > Screener > Market Screener (FA &

TA)>select BURSA>add criteria

#### A. Criteria

- > click Add Criteria
- Fundamental Analysis Conditions tab >select (i) Revenue Technical Analysis Conditions tab select (ii) Average Volume
- Prices & Other Conditions tab > select (iii) Last Done Price
- Prices & Other Conditions tab > select (iv) Is Shariah Compliant Technical Analysis Conditions tab select (v) RSI Overbought
- Technical Analysis Conditions tab select (vi) Moving Average
- · Technical Analysis Conditions tab select (vii) CCI Overbought
- **B. Conditions (Criteria Filters)**
- 1. Revenue ("000) select (more than) type (1) for the past select (1) financial year(s)
- 2. Average Volume type (1) days average volume greater than type
- 3. Last Done Price select (more than) type (0.3)
- 4. Is Shariah Compliant select Yes 5. RSI Overbought select RSI 1 above 99 for 1 days
- 6. Moving Average Below Close select (MA) type (10) below close price for type (1) days
- 7. CCI Overbought select CCI (2) above (0) for (1) days
- > click Save Template > Create New Template type (Shariah Momentum Up Stocks) > click Create
- click Save Template as > select Shariah Momentum Up Stocks > click Save
- > click Screen Now (may take a few minutes)

Sort By: Select (Vol) Select (Desc)

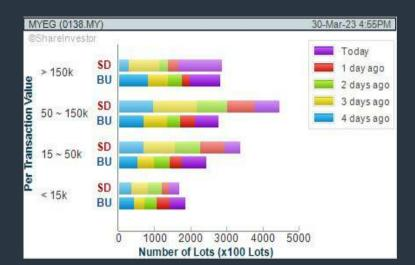
or Volume Distribution

Analysis


## **MY E.G. SERVICES BERHAD (0138)**

C<sup>2</sup> Chart

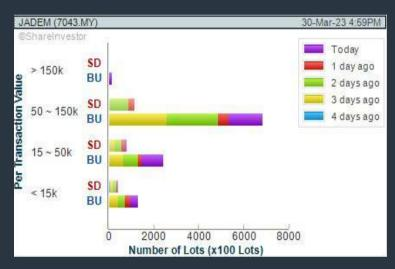




### **JADE MARVEL GROUP BERHAD (7043)** C<sup>2</sup> Chart





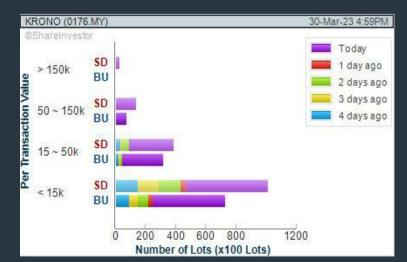


## **KRONOLOGI ASIA BERHAD (0176)**

C<sup>2</sup> Chart







Disclaimer: The information on this page is provided as a service to readers. It does not constitute financial advice and/or any investment recommendations. Past performance is not indicative of future

## MAKE BETTER TRADING STRATEGIES

## SHAREINVESTOR

# STATION



## **8 Markets Data**

▶ Get access to data from Bursa, NYSE, Nasdag, HKEX, SGX, IDX, SET & ASX

## **Intraday Data**

- Market Depth
- ▶ Trade Summary Matrix & Chart
- Times & Sales
- Intraday Market Ticker

## Market Screener

- ▶ 96 criteria ranging from FA, TA, Consensus Estimate
- Real-time Data

## **Dynamic Chart**

- ▶ Candlestick Pattern Recognition
- ▶ 111 Indicators

0

- ▶ 39 Drawing Tools
- ▶ Performance Comparison Chart

## **Power Frame**

Combining few Dynamic Charts together with intraday information in one frame

 $\odot$ 

## **Technical Analysis**

0

**Fundamental Analysis** 

## 0

## Financial Analysis Statement

- Profit & Loss
- Balance Sheet
- Cash Flow Statement
- More than 20 Financial Ratios
- Dividend Analysis

## Start your 18 days FREE trial now (Valued at RM82)



### **FactSheet**

- Key Stock Information
- Ownership
- Consensus Estimates
- Annual Report
- Historical Price
- Insider Trades



## Price & Volume Distribution Charts (as at Yesterday)

**Technical Analysis** 

**DEFINITION:** Stocks with Technical Analysis showing 5-days & 10-days Moving Average Price below Close over past 1 days and with Volume Spike

CHART GUIDE: Volume Distribution Chart is a statistical interpretation of the current sentiment on each stock in graphical format. The highest bar categorized as >150k is likely to be traded by institutions or super dealers, while the lowest bar categorized as <15k usually represents retail investors. "Buy Up" refers to more buyers snatching up the lots queued at selling price. "Sell Down" refers to sellers selling their shares to the buying queue.

SHARFINVESTOR **WEBPR** step-by-step **GUIDE**  ShareInvestor WebPro > Screener > Market Screener (FA & TA) > select BURSA > add criteria

- > click Add Criteria
- Technical Analysis Conditions tab select (i) Moving Average Below Close (ii) Volume Spike
- · Fundamental Ánalysis Conditions tab >select (iii) Revenue
- Prices & Other Conditions tab > select (iv) Is Shariah Compliant · Technical Analysis Conditions tab select (v) Moving Average Relow Close
- · Prices & Other Conditions tab > select (vi) Last Done Price
- Technical Analysis Conditions tab select (vii) Moving Average

#### B. Conditions (Criteria Filters)

- . Moving Average Below Close select (MA) type (5) below close price for type (3) days
- 2. Volume Spike Volume type (1) greater than type (5) days average
- 3. Revenue ("000) select (more than) type (1) for the past select (1) financial year(s)
- 4. Is Shariah Compliant select NO
- 5. Moving Average Below Close select (MA) type (10) below close
- 6. Last Done Price select (more than) type (0.3)
  7. Moving Average Below Close select (EMA) type (5) below close
- > click Save Template > Create New Template type (Non-Shariah Hot Stocks) > click Create
- click Save Template as > select Non-Shariah Hot Stocks > click Save
- Sort By: Select (Vol) Select (Desc) Mouse over stock name > Charts > click C<sup>2</sup> Charts tab

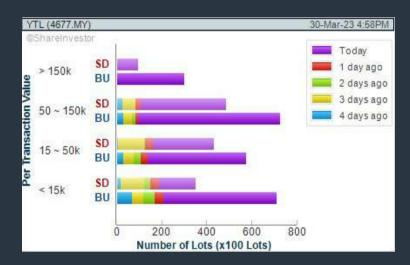
or Volume Distribution

## YTL CORPORATION BERHAD (4677)

#### C<sup>2</sup> Chart



## Analysis

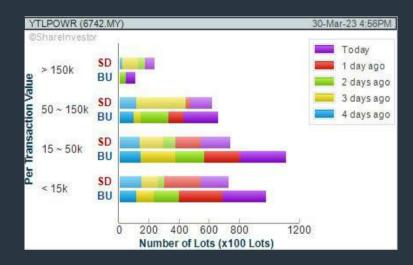


## YTL POWER INTERNATIONAL BERHAD (6742)

#### C<sup>2</sup> Chart





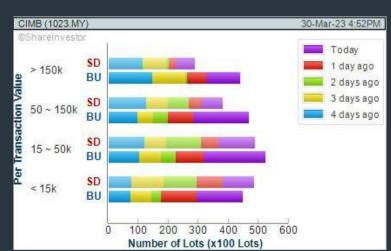


## **CIMB GROUP HOLDINGS BERHAD (1023)**

#### C<sup>2</sup> Chart



## Analysis



Disclaimer: The information on this page is provided as a service to readers. It does not constitute financial advice and/or any investment recommendations. Past performance is not indicative of future







### Price & Volume Distribution Charts (Over 5 trading days as at Yesterday)

**Technical Analysis** 

**DEFINITION:** Stocks with Technical Analysis showing Bullish Momentum and Price Uptrend

CHART GUIDE: Volume Distribution Chart is a statistical interpretation of the current sentiment on each stock in graphical format. The highest bar categorized as >150k is likely to be traded by institutions or super dealers, while the lowest bar categorized as <15k usually represents retail investors. "Buy Up" refers to more buyers snatching up the lots queued at selling price. "Sell Down" refers to sellers selling their shares to the buying queue.

SHARFINVESTOR **WEBPR** step-by-step

ShareInvestor WebPro > Screener > Market Screener (FA & TA) > select BURSA > add criteria

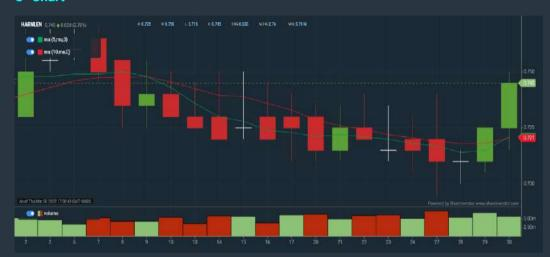
- > click Add Criteria
- Fundamental Analysis Conditions tab >select (i) Revenue
- Technical Analysis Conditions tab select (ii) Moving Average
- Technical Analysis Conditions tab select (iii) Average Volume Prices & Other Conditions tab > select (iv) Last Done Price
- Technical Analysis Conditions tab select (v) Moving Average
- Technical Analysis Conditions tab select (v) Moving Average

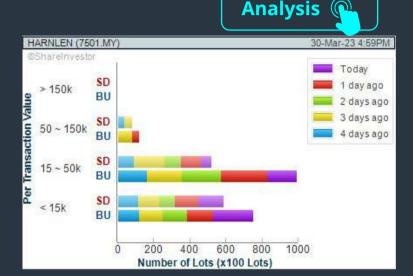
#### **B.** Conditions

- 1. Revenue select (more than) type (1) for the past select (1) financial
- 2. Moving Average Below Close select (MA) type (20) below close price for type (1) days
- 3. Average Volume type (5) days average volume type (10000) lots 4. Last Done Price - select (more than) type (0.3)
- 5. Moving Average Below Close select (MA) type (10) below close
- 6. Moving Average Bullish Crossover select (MA) type (5) crossed above select (MA) type (10)
- > click Save Template > Create New Template type (Non-Shariah Up-Trending Stocks) > click Create Click Save Template As > select Non-Shariah Up Trending Stocks > click Save
- > click Screen Now (may take a few minutes) Sort By: Select (Vol) Select (Desc)
- Mouse over stock name > Charts > click C2 Charts tab

## **HARN LEN CORPORATION BERHAD (7501)**

#### C<sup>2</sup> Chart

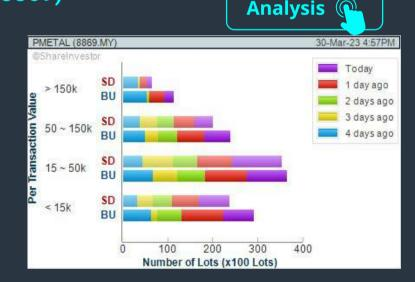




### **PRESS METAL ALUMINIUM HOLDINGS BERHAD (8869)**



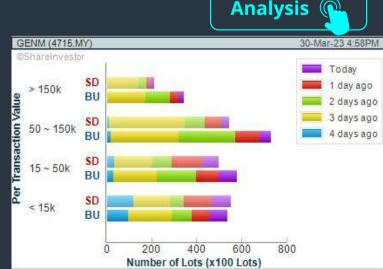




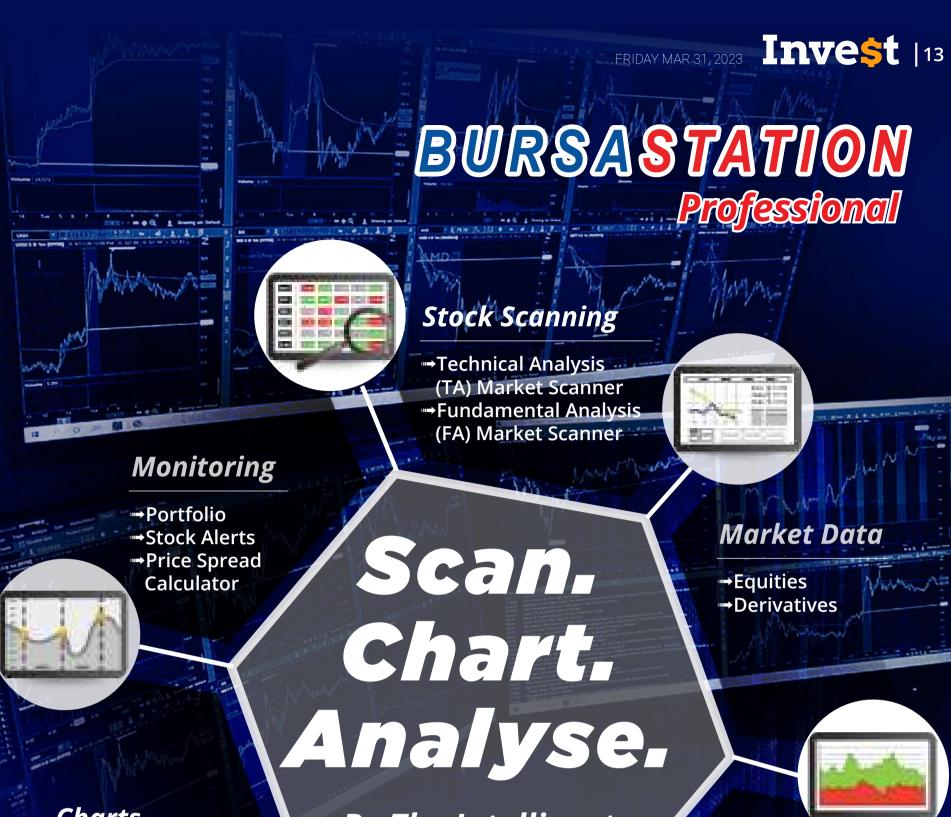
## **GENTING MALAYSIA BERHAD (4715)**

C<sup>2</sup> Chart



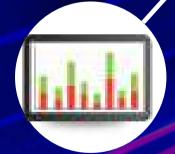


Disclaimer: The information on this page is provided as a service to readers. It does not constitute financial advice and/or any investment recommendations. Past performance is not indicative of future



## Charts

- **→Intraday Charts**
- **→Interactive Charts**
- **→**Historical Charts
- →Volume Distribution Charts



## Be The Intelligent Investor

## **Fundamentals**

- **→** Factsheets
- **→** Financials
- **→**Insider Trades



## **Price Movements**

- **→**Streaming Prices
- **™**Time & Sales
- Trade Summary Matrix
- **→Quote Movements**
- →5 Levels Market Depth
- Historical Price Download

Brought to you as a collaborative effort by ShareInvestor and Bursa Malaysia, **BursaStation Professional** is designed with you, the user, in mind, as a user-friendly yet full of powerful features that will appeal to investors/traders who need instant access to fundamental, technical, and trading data, anytime, anywhere. **BursaStation Professional** is a state-of-the-art Stock Market Tracker with Charting Software that places in your hands the power to make better investment decisions.

CLICK HERE TO START YOUR 14-DAYS FREE TRIAL



## Price & Total Shareholder Return (as at Yesterday)

**Fundamental Analysis** 

**DEFINITION:** Share price of a company trading at a lower price as compared to its fundamentals (FA) such as financial performance and dividend, allowing it to be attractive to value investors.

CHART GUIDE: Total Shareholder Return (TSR) combines share price appreciation and dividend distributions paid to show the total return to the shareholder expressed as a percentage.



ShareInvestor WebPro > Screener > Market Screener (FA & TA) > select BURSA > add criteria

- > click Add Criteria
- Fundamental Analysis Conditions tab (i) Price Earnings Ratio
- · Fundamental Analysis Conditions tab >select (ii) CAGR of Net Earn-
- Fundamental Analysis Conditions tab >select (iii) Net Debt To Equity • Fundamental Analysis Conditions tab >select (iv) Return On Equity

#### B. Conditions

- 1. Price Earnings Ratio select (less than) type (15) times now 2. CAGR of Net Earnings - select (more than) type (10) % for the
- past type (3) financial year(s) 3. Net Debt To Equity - select (less than) type (1) for the past
- select (1) financial year(s)
- 4. Return On Equity (ROE) select (more than) type (10) % for the past select (1) financial year(s)
- > click Save Template > Create New Template type (Value Stock) > click Create
- > click Save Template as > select Value Companies >
- > click Screen Now (may take a few minutes)
- Sort by: Select (PE Ratio) Select (Ascending) > Mouse over stock name > Factsheet > looking for
- Total Shareholder Return

### **SUNMOW HOLDING BERHAD (03050)**

#### C<sup>2</sup> Chart



## Analysis (

Period		Dividend Capital Received Appreciation		Total Shareholder Return	
	5 Days	¥	8		8
Short Term Return	10 Days	¥	-0.020		-3.10 %
	20 Days	¥	-0.000		-3.08 %
	3 Months	¥	-0.010		4.56%
Medium Term Return	6 Months	¥	-0.320		-13,68 %
	1 Year	¥	-0.305		-32.62 %
Annualised Return	Annualised	4	8		-32.62 %

### **LION POSIM BERHAD (8486)**

#### C<sup>2</sup> Chart





LIONPSIM (8- Period	486.MY)	Dividend Received	Capital Appreciation	Total Shareholder Ref	urn
	5 Days		-0.030	_	-6.02%
Short Term Return	10 Days		-0.030	-	-6.02%
	20 Days		-0.090		-18.00 %
	3 Months		-0.075		-15,46 %
Medium Term Return	6 Months	12	-0.025	-	-5.75%
	1 Year	12	-0.095		-18.81 %
	2 Vears	¥	-0.215		-34,40 %
Long Term Return	3 Years	(4)	+0.120		+41.38%
	5 Years	單	-0.125		23.36 %
Annualised Return	Annualised	201	*		-5.18 %

### **TECK GUAN PERDANA BERHAD (7439)**

#### C<sup>2</sup> Chart





Period		Dividend Capital Received Appreciation		Total Shareholder Return	
	5 Days	*	+0.040	1	+2,30 %
Short Term Return	10 Days	*	+0.020	1	+1.14 %
	20 Days	*	-0.030	1	-1.68 %
	3 Months	*	+0.270	-	+17.88 %
Medium Term Return	6 Months	*	+0.610	_	+52.14 %
	1 Year	0.030	+0.410	_	+31.16 %
	2 Years	0.030	+0.410		+39.23 %
Long Term Return	3 Years	0.030	+0.910		+126.25
	5 Years	0.030	+0.720		+70.75 %
Annualised Return	Annualised		ė.		+11.29 5

Disclaimer: The information on this page is provided as a service to readers. It does not constitute financial advice and/or any investment recommendations. Past performance is not indicative of future



### Price & Total Shareholder Return (as at Yesterday)

**Fundamental Analysis** 

**DEFINITION:** Company revenue is growing and making good quality of earnings with positive Free Cash Flow.

CHART GUIDE: Total Shareholder Return (TSR) combines share price appreciation and distributions paid to show the total return to the shareholder expressed as a percentage.



ShareInvestor WebPro > Screener > Market Screener (FA & TA) > select BURSA > add criteria


- A.Criteria
- 1.Fundamental Analysis Conditions tab >select (i) Free Cash Flow, (ii) Revenue Growth, (iii) Gross Profit (Earnings) Margin, (iv) Quality of Earnings, (v) Total Shareholder Returns,
- > click Add Criteria
- 2. Fundamental Analysis Conditions tab > select (vi) Total Shareholder Returns
- > click Add Criteria

#### **B.Conditions (Criteria Filters)**

- 1.Free Cash Flow select (more than) type (1) for the past select (1) financial year(s)
- 2. Revenue Growth select (more than) type (1) for the past select (1) financial year(s)
- 3. Gross Profit (Earnings) Margin select (more than) type (30) % for the past select (1) financial year(s)
- 4.Quality of Earnings select (more than) type (1) for the past select
- (1) financial year(s) 5.Total Shareholder Return - select (more than) type (5) % for the
- past select (3) financial year(s) 6.Total Shareholder Return – select (more than) type (5) % for the past select (5) financial year(s)
- > click Save Template > Create New Template type (Growth Companies) > click Create
- > click Save Template as > select Growth Companies > click Save
- > click Screen Now (may take a few minutes)
- > Sort By: Select (Revenue Growth) Select (Desc)
- > Mouse over stock name > Factsheet > looking for Total Shareholder Return

### **HIBISCUS PETROLEUM BERHAD (5199)**






IIBISCS (5199	.MY)				
Period		Dividend Capital Received Appreciation		Total Shareholder Return	
	5 Days	14	+0.030	l .	+3,12 %
Short Term Return	10 Days	(1)	-0.030	1	-2.94 %
20 D	20 Days	19	-0.090		-8,33 %
Medium Term Return 6 N	3 Months	0.010	-0.110		-9.09 %
	6 Months	0.010	+0.160		+20.48 %
	1 Year	0.020	-0.160		-12.17 %
Lung Term Return 3 Ye	2 Years	0.030	+0.350	-	+59.38 %
	3 Years	0.035	+0.655		+205.97 %
	5 Years	0.035	+0.200	-	+44.37 %
Annualised Return	Annualised	12	227	1	+7.62 %

## **CLASSIC SCENIC BERHAD (7202)**





CSCENIC (720	2.MY)				
Period		Dividend Capital Received Appreciation		Total Shareholder Return	
	5 Days	34	+0.015		+1.72 %
Short Term Return	10 Days	-	-0.125		-12.38 %
	20 Days	74	-0.115		-11.50 %
	3 Months	19	-0.215		-19.55 %
Medium Term Return	6 Months	97	-0.365	_	-29.20 %
	1 Year	1/2	+0.215		+30.15 %
	2 Years	92	+0.075	1	+9.26 %
Long Term Return	3 Years	0.030	+0.580	in the second	+200.00 %
	5 Years	0.190	+0.165	-	+49.31 %
Annualised Return	Annualised	19	180		+8.35 %

## **DAYANG ENTERPRISE HOLDINGS BERHAD (5141)**





DAYANG (5141.MY)					
Period		Dividend Received	Capital Appreciation	Total Shareholder Return	
	5 Days	2	+0.030	10	+2.29 %
Short Term Return	10 Days	¥	-0.020	11	-1.47 %
	20 Days	*	-0.070		4.96 %
	3 Months	2	+0.010	1	+0.75 %
Medium Term Return	6 Months	Ø.	+0.220	_	+19.64 %
	1 Year	2	+0.450		+50.56 %
	2 Years	*	-0.120	•	-4.22 %
Long Term Return	3 Years	8	+0.190	_	+16.52 %
	5 Years	8	+0.579		+76,08 %
Annualised Return	Annualised	3.	5.	-	+11.98 %

Disclaimer: The information on this page is provided as a service to readers. It does not constitute financial advice and/or any investment recommendations. Past performance is not indicative of future



## Price & Total Shareholder Return (as at Yesterday)

**Fundamental Analysis** 

**DEFINITION:** Company is paying out dividend with low or moderate leverage.

**CHART GUIDE:** Total Shareholder Return (TSR) combines share price appreciation and distributions paid to show the total return to the shareholder expressed as a percentage.





ShareInvestor WebPro > Screener > Market Screener (FA & TA) > select BURSA > add criteria

#### A. Criteria

- > click Add Criteria
- Fundamental Analysis Conditions tab >select (i) Dividend Yield
   Fundamental Analysis Conditions tab >select (ii) Dividend Payout
- (Historical)Fundamental Analysis Conditions tab >select (iii) Total Debt To
- Fundamental Analysis Conditions tab >select (iii) Total Debt 10
   Fundamental Analysis Conditions tab >select (iv) Total Share-
- holder Returns
- Fundamental Analysis Conditions tab >select (v) Total Shareholder Returns
- Fundamental Analysis Conditions tab / >select (vi) CAGR of Dividend Per Share
- Fundamental Analysis Conditions tab >select (vii) CAGR of Dividend Per Share

#### B. Conditions (Criteria Filters)

- 1. Dividend Yield select (more than) type (1) % for the past select (1)
- Dividend Payout (Historical) select (between) type (0.5) to type (1) times for the past select (1) financial year(s)
- 3. Total Debt to Equity select (less than) type (1) for the past select (1) financial year(s)
- 4. Total Shareholder Return – select (more than) type (5) % for the past select (3) financial year(s)
- 5. Total Shareholder Return – select (more than) type (5) % for the past select (5) financial year(s)
- 6. CAGR of Dividend Per Share - select (less than) type (30) % for the past select (5) financial year(s)
- (30) % for the past select (5) financial year(s)
  7. CAGR of Dividend Per Share – select (more than)
- type (1) % for the past select (5) financial year(s)
- click Save Template > Create New Template type (Dividend Companies) > click Create
- > click Save Template as > select Dividend Companies >
- > click Screen Now (may take a few minutes)
- > Sort By: Select (Dividend Yield) Select (Desc)
- > Mouse over stock name > Factsheet > looking for
- Total Shareholder Return

### **UNITED PLANTATIONS BERHAD (2089)**

#### C<sup>2</sup> Chart



## (2089.MY)



### **JAYCORP BERHAD (7152)**

#### C<sup>2</sup> Chart



## Analysis (

Period		Dividend Received	Capital Appreciation	Total Shareholder Return	
	5 Days	12	+0.015	1	+2.16 %
Short Term Return	10 Days	(12	+0.010	J.	+1.43 %
	20 Days		+0.015	į.	+0.71 %
	3 Months	74	(4)		. 10
Medium Term Return	6 Months	0.040	+0.030	•	+10.29 5
	1 Year	0.060	+0.005	•	+9.22 %
	2 Years	0 165	-0 175		-1.13 %
Long Term Return	3 Years	0.265	+0.347	(i)	+168.60
	5 Years	0.415	+0.260	8	+150.00
Annualised Return	Annualised	19	14		+20.11 5

### **UCHI TECHNOLOGIES BERHAD (7100)**

#### C<sup>2</sup> Chart





CHITEC (710	U.IVI T				
Period		Dividend Received	Capital Appreciation	Total Shareholder Return	
	5 Days	恒	+0.020		+0.62 %
Short Term Return	10 Days	82	+0.010		+0.31 %
	20 Days		-0.040	1	-1.22 %
	3 Months	0.120	-0.140	1	-0.59%
Medium Term Return	6 Months	0.120	+0.060	1	+5.66 %
	1 Year	0.230	+0.240	-	+15.67 9
	2 Years	0.415	+0.110	_	+16.77 9
Long Term Return	3 Years	0.575	+1.340		+100.79
	5 Years	0,870	+1.162		+97.79 9
Annualised Return	Annualised	68	Si Si	_	+14.61 9

**Disclaimer:** The information on this page is provided as a service to readers. It does not constitute financial advice and/or any investment recommendations. Past performance is not indicative of future results. We assume no liability for damages resulting from or arising out of the use of such information. It would be best if you did your own research to make your personal investment advisor.

## **BROKERS' CALL**

FRIDAY MAR 31, 2023 **Invest** | 17

Week: 24 March 2023 – 30 March 2023



AMINVESTMENT BANK	See More	Call	Target Price	Release Date
Astro Malaysia Holdings Berhad (6399)		HOLD	RM0.68	28 Mar 2023
Gamuda Berhad (5398)		BUY	RM4.73	28 Mar 2023
Power Root Berhad (7237)		BUY	RM2.67	28 Mar 2023
APEX	See More	Call	Target Price	Release Date
Aurelius Technologies Berhad (5302)		HOLD	RM3.32	29 Mar 2023
Kronologi Asia Berhad (0176)		BUY	RM0.67	30 Mar 2023
BIMB SECURITIES SDN BHD	See More	Call	Target Price	Release Date
Gamuda Berhad (5398)		BUY	RM4.76	28 Mar 2023
CGS CIMB	See More	Call	Target Price	Release Date
Astro Malaysia Holdings Berhad (6399)		ADD	RM0.86	28 Mar 2023
Gamuda Berhad (5398)		ADD	RM4.69	28 Mar 2023
KENANGA	See More	Call	Target Price	Release Date
Gamuda Berhad (5398)		OUTPERFORM	RM5.15	28 Mar 2023
RHB Bank Berhad (1066)		OUTPERFORM	RM7.10	28 Mar 2023
United Malacca Berhad (2593)		MARKET PERFORM	RM5.00	28 Mar 2023
MALACCA SECURITIES SDN	BHD See More	Call	Target Price	Release Date
Kim Loong Resources Berhad (5027)		HOLD	RM1.89	30 Mar 2023
Nova Wellness Group Berhad (0201)		HOLD	RM0.85	27 Mar 2023
MIDF	See More	Call	Target Price	Release Date
Astro Malaysia Holdings Berhad (6399)		BUY	RM0.89	28 Mar 2023
Glomac Berhad (5020)		BUY	RM0.430	30 Mar 2023
UOB KAYHIAN	See More	Call	Target Price	Release Date
Globetronics Technology Berhad (7022	2)	BUY	RM1.26	29 Mar 2023
Matrix Concepts Holdings Berhad (523	6)	BUY	RM1.63	29 Mar 2023
UEM Edgenta Berhad (1368)		BUY	RM1.14	29 Mar 2023

FRIDAY MAR 31 2023

Invest |18

**DEFINITION:** Top 9 stocks with Technical Analysis plus Pattern Matching by 60 pre-defined indicators by the system showing a higher probability of bullish sentiment on the share price.



ShareInvestor WebPro > Screener > Predefined TA Screens > select market BURSA > Most Long Signals > click Scan Results or mouse over each company



## SALUTICA BERHAD (0183.MY)

#### SALUTE

Price updated at 30 Mar 2023 16:52

Last: <b>0.285</b>	Change: -0.005	Volume: <b>6,638</b>
Last: <b>U.265</b>	Change (%): -1.72	Range: <b>0.280 - 0.290</b>

TA Scanner Results based on historical data up to 30 Mar 2023

Condition	Signal	Explanation
Bollinger Band: Bullish Long Term Volatility Breakout and Trending	Long	<ol> <li>Close price above upper bollinger band(33,1).</li> <li>Volume above average volume(50).</li> <li>Average volume(50) is above 300,000.</li> </ol>
Bollinger Band: Bullish Short Term Volatility Breakout and Trending	Long	<ol> <li>Close price above upper bollinger band(33,1).</li> <li>Volume above average volume(10).</li> <li>Average volume(10) is above 300,000.</li> </ol>
Bollinger Band: High Above Upper Bollinger Band	Neutral	<ol> <li>High above upper bollinger band(14,2).</li> <li>Average volume(5) is above 100,000.</li> </ol>
Chaikin Volatility: Increasing Chaikin Volatility	Neutral	Chaikin Volatility(10,10) has been increasing for 5 days
DM: Bullish Directional Movement	Long	-DI(14) crossed below +DI(14)
Donchian Channels: High Above Upper Donchian Channels	Long	High crossed above the upper Donchian Channel(14,4)
RSI: Short Term RSI 50 Bullish Crossover	Long	1. RSI(20) crossed above 50 within the last 1 day and RSI(20) 1 day ago below 50 for the last 5 days. 2. Volume above average volume(125). 3. Average volume(5) is above 100,000.
Volume: Volume Spike	Long	<ol> <li>Volume is more than 500% above average volume(10).</li> <li>Volume above 200000.</li> <li>Close price above 0.10</li> </ol>



### MALAYSIAN RESOURCES CORPORATION BERHAD (1651.MY)

#### **MRCB**

Price updated at 30 Mar 2023 16:55

Last 0 245	Change: -	Volume: <b>153,226</b>
Last: <b>0.345</b>	Change (%): -	Range: <b>0.340 - 0.350</b>

TA Scanner Results based on historical data up to 30 Mar 2023

Condition	Signal	Explanation
Bollinger Band: Bullish Long Term Volatility Breakout and Trending	Long	<ol> <li>Close price above upper bollinger band(33,1).</li> <li>Volume above average volume(50).</li> <li>Average volume(50) is above 300,000.</li> </ol>
Bollinger Band: Bullish Short Term Volatility Breakout and Trending	Long	<ol> <li>Close price above upper bollinger band(33,1).</li> <li>Volume above average volume(10).</li> <li>Average volume(10) is above 300,000.</li> </ol>
Bollinger Band: High Above Upper Bollinger Band	Neutral	<ol> <li>High above upper bollinger band(14,2).</li> <li>Average volume(5) is above 100,000.</li> </ol>
Candlestick: Bullish Engulfing	Long	Bullish: Engulfing
Donchian Channels: High Above Upper Donchian Channels	Long	High crossed above the upper Donchian Channel(14,4)
MA: Short Term Bullish Moving Average Crossover	Long	MA(10) crossed above MA(15) within the last 1 day.



## CHUAN HUAT RESOURCES BERHAD (7016.MY)

#### CHUAN

Price updated at 30 Mar 2023 15:13

0 460	Change: -	Volume: -
Last: <b>0.460</b>	Change (%): -	Range: <b>0.460 - 0.460</b>

TA Scanner Results based on historical data up to 30 Mar 2023

Condition	Signal	Explanation
DM: Bullish Directional Movement	Long	-DI(14) crossed below +DI(14)

## SUNWAY CONSTRUCTION GROUP BERHAD (5263.MY)

#### **SUNCON**

Price updated at 30 Mar 2023 16:53

Last: <b>1.680</b>	Change: -0.020	Volume: <b>10,667</b>	
Last: 1.000	Change (%): -1.18	Range: <b>1.680 - 1.700</b>	

TA Scanner Results based on historical data up to 30 Mar 2023

Condition	Signal	Explanation
Bollinger Band: Bullish Long Term Volatility Breakout and Trending	Long	<ol> <li>Close price above upper bollinger band(33,1).</li> <li>Volume above average volume(50).</li> <li>Average volume(50) is above 300,000.</li> </ol>
Bollinger Band: High Above Upper Bollinger Band	Neutral	<ol> <li>High above upper bollinger band(14,2).</li> <li>Average volume(5) is above 100,000.</li> </ol>
Candlestick: Bullish Engulfing	Long	Bullish: Engulfing
Donchian Channels: High Above Upper Donchian Channels	Long	High crossed above the upper Donchian Channel(14,4)
MA: Short Term Bullish Moving Average Crossover	Long	MA(10) crossed above MA(15) within the last 1 day.
Volume: Volume Spike	Long	<ol> <li>Volume is more than 500% above average volume(10).</li> <li>Volume above 200000.</li> <li>Close price above 0.10</li> </ol>
Williams %R: Bearish Williams %R	Short	<ol> <li>Williams %R(26) between 0 and -20.</li> <li>Average volume(5) is above 100,000.</li> </ol>



### BOUSTEAD PLANTATIONS BERHAD (5254.MY)

#### **BPLANT**

Price updated at 30 Mar 2023 16:54

Last: <b>0.710</b>	Change: -	Volume: <b>35,937</b>	
Last: U	.710	Change (%): -	Range: <b>0.700 - 0.720</b>

TA Scanner Results based on historical data up to 30 Mar 2023

Condition	Signal	Explanation				
Bollinger Band: High Above Upper Bollinger Band	Neutral	<ol> <li>High above upper bollinger band(14,2).</li> <li>Average volume(5) is above 100,000.</li> </ol>				
DM: Bullish Directional Movement	Long	-DI(14) crossed below +DI(14)				
MA: Short Term Bullish Moving Average Crossover	Long	MA(10) crossed above MA(15) within the last 1 day.				
MACD: Bullish MACD Crossover	Long	<ol> <li>MACD(12,26) diff line crossed above the MACD(12,26) signal line.</li> <li>MACD Histogram(12,26) is above 0.</li> </ol>				
Parabolic SAR: Bearish Parabolic SAR Reversal	Neutral	<ol> <li>Parabolic SAR 1 day ago above close price 1 day ago for the last 5 days.</li> <li>Parabolic SAR below close price</li> </ol>				
RSI: Short Term RSI 50 Bullish Crossover	Long	1. RSI(20) crossed above 50 within the last 1 day and RSI(20) 1 day ago below 50 for the last 5 days. 2. Volume above average volume(125). 3. Average volume(5) is above 100,000.				

Disclaime

The information on this page is provided as a service to readers. It does not constitute financial advice and/or any investment recommendations. Past performance is not indicative of future results. We assume no liability for damages resulting from or arising out of the use of such information. It would be best if you did your own research to make your personal investment decisions wisely or consult a licenced investment advisor.

Donchian Channels: High Above Upper Donchian Channels	Long	High crossed above the upper Donchian Channel(14,4)
MACD: Bullish MACD Crossover	Long	1. MACD(12,26) diff line crossed above the MACD(12,26) signal line. 2. MACD Histogram(12,26) is above 0.
Parabolic SAR: Bearish Parabolic SAR Reversal	Neutral	Parabolic SAR 1 day ago above close price 1 day ago for the last 5 days.     Parabolic SAR below close price
Volume: Volume Spike	Long	<ol> <li>Volume is more than 500% above average volume(10).</li> <li>Volume above 200000.</li> <li>Close price above 0.10</li> </ol>





### SAND NISKO CAPITAL BERHAD (7943.MY)

#### SNC

Price updated at 30 Mar 2023 16:33

Change: **-0.030** Volume: **1,600** Last: **0.280** Change (%): -9.68 Range: **0.280 - 0.290** 

TA Scanner Results based on historical data up to 30 Mar 2023

Condition	Signal	Explanation
Bollinger Band: High Above Upper Bollinger Band	Neutral	<ol> <li>High above upper bollinger band(14,2).</li> <li>Average volume(5) is above 100,000.</li> </ol>
Bollinger Band: Low Below Lower Bollinger Band	Neutral	<ol> <li>Low below lower bollinger band(14,2).</li> <li>Average volume(5) is above 100,000.</li> </ol>
DM: Bullish Directional Movement	Long	-DI(14) crossed below +DI(14)
Donchian Channels: High Above Upper Donchian Channels	Long	High crossed above the upper Donchian Channel(14,4)
MACD: Bullish MACD Crossover	Long	1. MACD(12,26) diff line crossed above the MACD(12,26) signal line. 2. MACD Histogram(12,26) is above 0.
Parabolic SAR: Bearish Parabolic SAR Reversal	Neutral	Parabolic SAR 1 day ago above close price 1 day ago for the last 5 days.     Parabolic SAR below close price
Price: New 52 Week Low	Short	1. Stock reach a new 52 week low. 2. Average volume(30) is above 50000.
RSI: Short Term RSI 50 Bullish Crossover	Long	1. RSI(20) crossed above 50 within the last 1 day and RSI(20) 1 day ago below 50 for the last 5 days. 2. Volume above average volume(125). 3. Average volume(5) is above 100,000.
Volume: Volume Spike	Long	<ol> <li>Volume is more than 500% above average volume(10).</li> <li>Volume above 200000.</li> <li>Close price above 0.10</li> </ol>



### CHIN HIN GROUP BERHAD (5273.MY)

#### CHINHIN

Price updated at 30 Mar 2023 16:59

Last: <b>4.550</b>	Change: <b>+0.310</b>	Volume: <b>37,236</b>
Last: <b>4.330</b>	Change (%): +7.31	Range: <b>4.250 - 4.590</b>

TA Scanner Results based on historical data up to 30 Mar 2023

Condition	Signal	Explanation
Bollinger Band: Bullish Long Term Volatility Breakout and Trending	Long	<ol> <li>Close price above upper bollinger band(33,1).</li> <li>Volume above average volume(50).</li> <li>Average volume(50) is above 300,000.</li> </ol>
Bollinger Band: High Above Upper Bollinger Band	Neutral	<ol> <li>High above upper bollinger band(14,2).</li> <li>Average volume(5) is above 100,000.</li> </ol>
CCI: Bearish CCI Overbought And Reversing	Short	1. CCI(26) above 100 and CCI(26) 1 day ago increasing for the last 3 days. 2. CCI(26) below CCI(26) 1 day ago
Donchian Channels: High Above Upper Donchian Channels	Long	High crossed above the upper Donchian Channel(14,4)
MA: Short Term Bullish Moving Average Crossover	Long	MA(10) crossed above MA(15) within the last 1 day.
Parabolic SAR: Bearish Parabolic SAR Reversal	Neutral	Parabolic SAR 1 day ago above close price 1 day ago for the last 5 days.     Parabolic SAR below close price
Volume: 10 Days large value Buy Up trade	Long	1. 150K value Buy Up greater than Sell Down by 20% for 10 days. 2. 50K-100K value Buy Up greater than Sell Down by 20% for 10 days. 3. Average volume(10) is above 1000000
Volume: 5 Days large value Buy Up trade	Long	1. 150K value Buy Up greater than Sell Down by 20% for 5 days. 2. 50K-100K value Buy Up greater than Sell Down by 20% for 5 days. 3. Average volume(10) is above 1000000
Williams %R: Bearish Williams %R	Short	1. Williams %R(26) between 0 and -20. 2. Average volume(5) is above 100,000.

## APOLLO FOOD HOLDINGS BERHAD (6432.MY)

#### **APOLLO**

Price updated at 30 Mar 2023 16:54

Last: <b>4.060</b>	Change: <b>+0.060</b>	Volume: <b>371</b>	
	Change (%): + 1.50	Range: <b>4.010 - 4.060</b>	

TA Scanner Results based on historical data up to 30 Mar 2023

Condition	Signal	Explanation
Bollinger Band: High Above Upper Bollinger Band	Neutral	<ol> <li>High above upper bollinger band(14,2).</li> <li>Average volume(5) is above 100,000.</li> </ol>
CCI: Bearish CCI Overbought And Reversing	Short	1. CCI(26) above 100 and CCI(26) 1 day ago increasing for the last 3 days. 2. CCI(26) below CCI(26) 1 day ago
DM: Bullish Directional Movement	Long	-DI(14) crossed below +DI(14)
Donchian Channels: High Above Upper Donchian Channels	Long	High crossed above the upper Donchian Channel(14,4)
MA: Bullish Price Crossover	Long	<ol> <li>Close price crossed above MA(40) within the last 1 day.</li> <li>Previous day close price is below the MA(10) for the last 5 days</li> </ol>
Parabolic SAR: Bearish Parabolic SAR Reversal	Neutral	<ol> <li>Parabolic SAR 1 day ago above close price 1 day ago for the last 5 days.</li> <li>Parabolic SAR below close price</li> </ol>
RSI: Short Term RSI 50 Bullish Crossover	Long	1. RSI(20) crossed above 50 within the last 1 day and RSI(20) 1 day ago below 50 for the last 5 days. 2. Volume above average volume(125). 3. Average volume(5) is above 100,000.
Volume: Volume Spike	Long	<ol> <li>Volume is more than 500% above average volume(10).</li> <li>Volume above 200000.</li> <li>Close price above 0.10</li> </ol>



## GLOBETRONICS TECHNOLOGY BERHAD (7022.MY)

#### **GTRONIC**

Price updated at 30 Mar 2023 16:58

Volume: **25,113** Change: **-0.020** Last: **1.140** Change (%): -1.72 Range: 1.130 - 1.180

TA Scanner Results based on historical data up to 30 Mar 2023

TA Ocaline Results based of mistorical data up to 50 Mai 2025					
Condition	Signal	Explanation			
Bollinger Band: Bullish Long Term Volatility Breakout and Trending	Long	<ol> <li>Close price above upper bollinger band(33,1).</li> <li>Volume above average volume(50).</li> <li>Average volume(50) is above 300,000.</li> </ol>			
Bollinger Band: Bullish Short Term Volatility Breakout and Trending	Long	<ol> <li>Close price above upper bollinger band(33,1).</li> <li>Volume above average volume(10).</li> <li>Average volume(10) is above 300,000.</li> </ol>			
Bollinger Band: High Above Upper Bollinger Band	Neutral	<ol> <li>High above upper bollinger band(14,2).</li> <li>Average volume(5) is above 100,000.</li> </ol>			
CCI: Bearish CCI Overbought And Reversing	Short	1. CCI(26) above 100 and CCI(26) 1 day ago increasing for the last 3 days. 2. CCI(26) below CCI(26) 1 day ago			
Donchian Channels: High Above Upper Donchian Channels	Long	High crossed above the upper Donchian Channel(14,4)			
Volume: 10 Days large value Buy Up trade	Long	1. 150K value Buy Up greater than Sell Down by 20% for 10 days. 2. 50K-100K value Buy Up greater than Sell Down by 20% for 10 days. 3. Average volume(10) is above 1000000			
Volume: 5 Days large value Buy Up trade	Long	1. 150K value Buy Up greater than Sell Down by 20% for 5 days. 2. 50K-100K value Buy Up greater than Sell Down by 20% for 5 days. 3. Average volume(10) is above 1000000			

**Disclaimer:** The information on this page is provided as a service to readers. It does not constitute financial advice and/or any investment recommendations. Past performance is not indicative of future results. We assume no liability for damages resulting from or arising out of the use of such information. It would be best if you did your own research to make your personal investment decisions wisely or consult a licenced investment advisor.

# MALAYSIAN CAPITAL MARKET REMAINS RESILIENT & ORDERLY - SC

ccording to Securities Commission Malaysia chairman Datuk Seri Dr Awang Adek Hussin, the Malaysian capital market remained orderly and continued to finance the economy, with total funds raised hitting a record high of RM179.4 billion and this exceeded the five-year pre-Covid-19 pandemic average of RM121.4 billion. The 2022 performance, led by a record amount of corporate bond and sukuk issuances, was achieved despite increased global market volatility and headwinds. The continued resiliency of the Malaysian capital market highlighted the value of exercising prudence and shared accountability while capitalising on growth prospects that arise. This approach allows the market to better manage risks, preserves overall financial resilience and stability, and supports economic growth.

The SC Annual Report 2022 released earlier this week highlighted the regulator's efforts in promoting market integrity, investor protection,



and the development of the Malaysian capital market. This ensured the capital market's role in financing sustainable development, while facilitating continued innovation to address emerging risks and challenges. Among the key highlights outlined in the report are equity crowdfunding (ECF) and peer-to-peer financing (P2P) platforms continue to facilitate the funding needs of micro, small and medium enterprises (MSME), with the total funds raised recording an increase of 26% from RM1.4 billion in 2021 to RM1.7 billion in 2022. Since their inception, ECF and P2P have helped 7,218 MSME raise over RM4.4 billion. Total funds raised via P2P financing rose to RM1.58 billion in 2022 from RM1.14 billion in 2021. At end-2022, the total number of issuers stood at 6,913 with an 88% increase to 3,732 issuers against 1,886 in 2021.

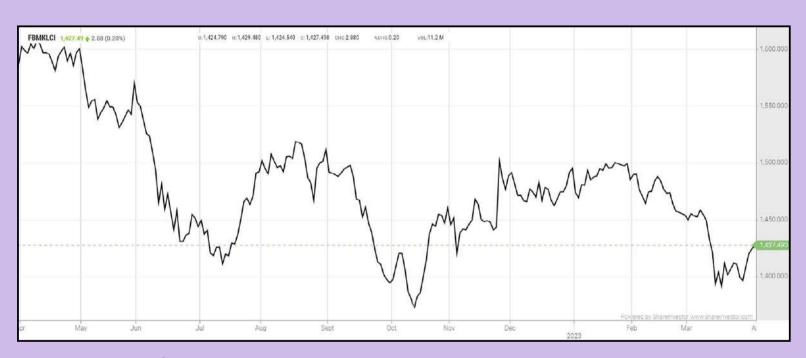
The report also highlighted that the Islamic capital market (ICM) comprising total sukuk outstanding and syariah-compliant equity market capitalisation, saw a marginal increase of 0.6% compared with the previous year. The ICM has increased at a compound annual growth rate (CAGR) of 4.2%, driven by the increase in total sukuk outstanding (9.3% p.a) while syariah-compliant equities remained relative flat (0.1% p.a.). Ongoing efforts to broaden and deepen the ICM were made, including the issuance of the Guidelines on Islamic Capital Market Products and Services to facilitate efficient access to the ICM ecosystem.

The capital market continues to prioritise good corporate governance and sustainability practices. As of March 1, 2023, 30% of the top 100 public listed companies are led by women, and all top 100 public listed companies have at least one woman director on board. To address scams and unlicensed activities, the SC established an internal task force, a proactive measure to ensure that such activities are identified and dealt with in a timely manner. In 2022, 185 websites were blocked, and 304 new entries were added to the SC's Investor Alert List, compared to 143 websites and 134 new entries in 2021.

Moving forward, some of the areas of focus in 2023 include regulatory reforms, enhancing the fundraising ecosystem, advancement of the ESG agenda, facilitation of technology adoption and improving of corporate governance.

## **EYE ON THE MARKETS**

This week, on Friday (31Mar), the Ringgit opened at 4.4150 against the USD from 4.4290 on Monday (27Mar). Meanwhile, the Ringgit opened at 3.3254 to the Sing Dollar on Friday (31Mar). On Monday (27Mar), the FBM KLCI opened at 1400.95. As at Friday (31Mar) 10:00am, the FBM KLCI is up 26.45 points for the week at 1427.49. Over in US, the overnight Dow Jones Industrial Average closed up 141.43 points (+0.43%) to 32,859.03 whilst the NASDAQ gained 87.24 points (+0.73%) to 12,013.47.



**KLCI 1 Year Chart** 



## Invest |23

## **Over 5 trading days**



- ShareInvestor WebPro (www.shareinvestor.com/my)
- Price > Stock Prices
   Select Market: NASDAQ / NYSE / IDX / SET / HKEX / SGX (One bourse at a time)
   select Stocks Tab

- 4. select Ranking Top Gainers or Top Losers (Over 5 Trading Days)
  5. Mouse over Column Layout > select Edit Customs > select Name > select Last Done Price > select 5 Days Change > select 52 Weeks High > select 52 Weeks Low > Mouse Over Column Layout > select Custom

Top Gainers							
Name	Last Done	Change Over 5 Days	52 Weeks High	52 Weeks Low			
FIRST CITIZENS BANCSHARES INC NRTH	933.800	+344.740	959.990	505.840			
BOOKING HOLDINGS INC	2,609.760	+71.000	2,630.000	1,616.850			
MERCADOLIBRE INC	1,266.800	+75.250	1,275.820	600.685			
LULULEMON ATHLETICA INC	358.090	+49.870	410.700	251.510			
OREILLY AUTOMOTIVE INC NEW	841.500	+40.120	873.940	562.900			

Top Losers							
Name	Last Done	Change Over 5 Days	52 Weeks High	52 Weeks Low			
ATRION CORP	623.690	-24.110	766.720	534.990			
ZURA BIO LIMITED	15.820	-17.390	37.550	6.850			
MONOLITHIC POWER SYSTEM INC	497.790	-12.710	541.390	301.690			
SUPER MICRO COMPUTER INC	103.340	-10.660	118.360	34.110			
HARMONY BIOSCIENCES HLDGS INC	32.680	-9.120	62.085	29.810			

#### NYSE (USD)

Top Gainers							
Name	Last Done	Change Over 5 Days	52 Weeks High	52 Weeks Low			
BERKSHIRE HATHAWAY INC	461,780.000	+8,713.890	540,420.000	393,012.250			
AUTOZONE INC	2,406.190	+76.790	2,610.050	1,703.320			
NVR INC	5,417.110	+62.680	5,549.430	3,576.010			
TEXAS PACIFIC LAND CORPORATION	1,694.840	+54.980	2,739.000	1,250.010			
METTLER-TOLEDO INTERNATIONAL INC	1,499.740	+48.640	1,609.250	1,065.550			

Top Edders							
Name	Last Done	Change Over 5 Days	52 Weeks High	52 Weeks Low			
UNIFIRST CORP	173.530	-15.200	205.590	154.717			
HUMANA INC	488.360	-2.990	571.300	410.870			
OXFORD INDUSTRIES INC	102.770	-13.700	123.370	77.805			
INSPIRE MEDICAL SYSTEMS INC	238.000	2.770	282.310	142.740			
FRANKLIN COVEY CO	36.240	-9.900	54.700	34.000			

#### IDX (Rupiah)

Top Gainers							
Name	Last Done	Change Over 5 Days	52 Weeks High	52 Weeks Low			
GUDANG GARAM TBK	26,775.000	+2,325.000	32,225.000	16,500.000			
TELEFAST INDONESIA TBK	5,350.000	+2,160.000	5,900.000	2,310.000			
M CASH INTEGRASI TBK	7,875.000	+1,975.000	14,450.000	5,300.000			
NFC INDONESIA TBK	6,675.000	+1,675.000	13,375.000	4,460.000			
UNITED TRACTORS	28,975.000	+1,500.000	36,200.000	23,600.000			

lop Losers							
Name	Last Done	Change Over 5 Days	52 Weeks High	52 Weeks Low			
SOLUSI TUNAS PRATAMA TBK PT	36,000.000	-1,850.000	60,650.000	27,500.000			
PERDANA BANGUN PUSAKA	1,945.000	-495.000	3,680.000	1,385.000			
SIANTAR TOP	7,350.000	-400.000	9,450.000	6,750.000			
GRAHA LAYAR PRIMA	2,660.000	-340.000	4,540.000	1,770.000			
PT FAJAR SURYA WISESA	6,000.000	-300.000	7,475.000	5,600.000			

#### **SET (Thai Baht)**

Top Gainers							
Name	Last Done	Change Over 5 Days	52 Weeks High	52 Weeks Low			
DELTA	1,100.000	+112.000	1,108.000	287.000			
PTTEP	151.500	+9.000	195.000	134.500			
NSI	160.000	+8.000	215.000	84.000			
LRH	44.500	+7.750	45.000	28.000			
NEW	112.000	+7.000	123.000	49.000			

Top Losers							
Name	Last Done	Change Over 5 Days	52 Weeks High	52 Weeks Low			
SCC	315.000	-7.000	385.000	307.000			
UPF	54.000	-5.000	64.500	52.000			
CBG	97.250	-3.250	116.000	80.250			
ADVANC	211.000	-3.000	237.000	181.500			
SFP	244.000	-3.000	270.000	106.000			

#### HKEX (HKD)

Top Gainers							
Name	Last Done	Change Over 5 Days	52 Weeks High	52 Weeks Low			
STAR CM HOLDINGS LIMITED	117.900	+17.400	119.500	32.550			
BYD COMPANY LIMITED	225.200	+14.200	333.000	161.700			
WEIBO CORPORATION	160.900	+12.400	227.800	81.300			
SIPAI HEALTH TECHNOLOGY CO LTD	36.800	+12.350	39.050	18.300			
ZHEJIANG LEAPMOTOR TECHNOLOGY CO	41.900	+11.800	42.950	17.500			

lop Losers							
Name	Last Done	Change Over 5 Days	52 Weeks High	52 Weeks Low			
NOAH HOLDINGS PRIVATE WEALTH AND AS	270.000	-16.800	326.800	200.800			
TRIP COM GROUP LTD	284.000	-15.800	321.800	152.100			
YUM CHINA HOLDINGS INC	488.600	-9.600	505.000	290.000			
SHENZHOU INTERNATIONAL GROUP HLDGS	77.300	-8.200	113.800	53.100			
HANGZHOU TIGERMED CONSULTING CO LTD	75.750	-6.550	115.000	50.400			

#### SGX (SGD)

Top Gainers						
Name	Last Done	Change Over 5 Days	52 Weeks High	52 Weeks Low		
JARDINE C&C	30.660	+1.670	36.850	24.860		
JMH USD	48.520	+0.870	59.480	42.600		
UOB	29.840	+0.420	32.390	25.910		
SGX	9.340	+0.410	10.130	8.160		
NIO Inc. USD OV	9.850	+0.400	25.350	8.030		

Top Losers							
Name	Last Done	Change Over 5 Days	52 Weeks High	52 Weeks Low			
PEGASUS SPAC	4.490	-0.110	4.900	4.300			
CROMWELL REIT SGD	2.180	-0.100	3.510	2.090			
BUKIT SEMBAWANG	4.130	-0.080	5.075	4.000			
CREATIVE	1.420	-0.080	2.500	1.200			
HOTUNG INV	1.690	-0.080	2.240	1.570			

**Disclaimer:** The information on this page is provided as a service to readers. It does not constitute financial advice and/or any investment recommendations. Past performance is not indicative of future results. We assume no liability for damages resulting from or arising out of the use of such information. It would be best if you did your own research to make your personal investment decisions wisely or consult a licenced investment advisor.

# TOYO VENTURES **EARNS IRE** OF BURSA MALAYSIA FOR WITHDRAWING THE DECLARED DIVIDEND



Devanesan Evanson

**Chief Executive Officer, Minority Shareholders Watch** Group

he above headline speaks loud and clear that public listed companies (PLCs) must be mindful and prudent when declaring dividends. They must be careful to ensure that they are able to facilitate the dividend payout exercise. PLCs must ensure that there can be no retraction or withdrawal once a dividend is declared.

Bursa Malaysia Securities Berhad had on 8 March publicly reprimanded Toyo Ventures Holdings Berhad, which had on 31 January 2022, withdrawn its proposed final dividend of one sen per share after it had been proposed on 30 November 2021. The declaration of the one sen dividend was in respect of the financial period ended 30 September 2021 (FPE2021). The withdrawal by Toyo Ventures contravened paragraph 8.26(1) of the Main Market Listing Requirements (MMLR), which explicitly states that once a dividend has been declared or proposed, a listed issuer must not make any subsequent alteration to the dividend entitlement.

Toyo Ventures is an investment holding company whose subsidiaries are principally involved in the manufacture of printing inks, colour masterbatch, EDM Cut wires, EDM graphite electrodes and the trading of printing consumables and equipment, component automotive refinish system and electrical discharge machining (EDM) tools, and consumables and CNC Machinery.

While the market regulator did not find any of Toyo Ventures' directors to have caused or permitted the breach by the company, it nevertheless highlighted that the directors must maintain appropriate standards of responsibility and accountability in ensuring compliance with the MMLR. "Bursa Malaysia Securities views the breach seriously as the requirement not to make any subsequent alteration to the dividend entitlement is a fundamental obligation of listed companies and of paramount importance in ensuring market certainty and integrity and that the interests of shareholders and investors are not compromised," it further justified," said the regulator in a media release.

## **HOW DID IT HAPPEN?**

To begin with, Toyo Ventures had on 30 November 2021 announced a proposed final single-tier dividend of 1 sen per share for its FPE2021. The company had incurred a net loss of RM13.14 million for its threemonth ended 30 September 2021 and an accumulated loss of RM12.92 million for the 15-month FPE2021 when it announced the quarterly result on 30 November 2021 (Q5FPE2021). Despite the loss-making position, Toyo Ventures decided to forge ahead with its proposed



dividend decision as it still had sufficient retained earnings brought forward from previous financial years.

However, the company decided to withdraw its proposed dividend exercise on 31 January 2022 due to insufficient retained earnings. The insufficiency arose from certain adjustments made in its audited financial statements for the 15-month FPE 30 September 2021 which was issued on 31 January 2022. These adjustments should have been taken into account in the Q5FPE2021 or earlier quarters.

In this case, PLCs must be aware of their financial condition before proposing dividends. Sometimes, unaudited figures may not be a good gauge especially when external auditors are not engaged on a quarterly basis to review their numbers. The reliability of the unaudited quarterly results in such instances are only as good as the finance function is.

Smaller PLCs may not want to incur the fees of engaging external auditors to review their numbers quarterly before their results are announced. As such, when provisions are required or impairments are made after the external audit, there can be a material deviation in the reported earnings, resulting in nasty surprises like the need to withdraw proposed dividends due to insufficient retained earnings or on a worst-case scenario, suddenly finding themselves as a Practice Note 17 affected company. It should be noted that Section 131 of the Companies Act 2016 states that a dividend is to be paid out from the company's profits, and the dividend should not be paid if the distribution will cause the company to be insolvent.

## RARE BUT NOT UNPRECEDENTED

Toyo Ventures is not the first PLC to have withdrawn a dividend that has been declared or proposed, although such action is more of a rarity than a norm. For the uninitiated, a proposed dividend is recommended by board of directors (BOD) at the end of a financial period. Directors must satisfy that the company will be solvent after the distribution is

made. Some factors to be considered are the level of available cash and cash equivalents, level of retained earnings, future funding needs, and working capital requirements.

Affin Bank Berhad had, during the height of the COVID-19 pandemic (April 2020), intended to revise the quantum of its interim dividend to 5 sen from 7 sen per share in respect of the financial year ended 31 December 2019. The Bank considered the revision a prudent approach towards preserving its capital and liquidity given the prevailing economic situation then. With that, it had sought the approval of Bursa Malaysia Securities for a proposed waiver in respect of the revision of dividend as it is not in compliance with Paragraph 8.26(1) of the MMLR. However, Bursa Malaysia rejected Affin Bank's application for waiver and thus the quantum of dividend reverted to the 7 sen per share proposed earlier.

At the height of the COVID-19 pandemic, major banks like HSBC scrapped their dividends to preserve capital, and so did other global peers, notably the Royal Bank of Scotland and Barclays, which reportedly said they would cancel any outstanding dividend payments. Ironically for Affin Bank, it was the 'odd one out' given that no other Malaysian banks were known to have sought to reduce their proposed dividends. In both Affin Bank's and Toyo Ventures' cases, Bursa Malaysia contended that once a dividend is announced to the exchange, its listing requirements prohibit any alteration to the dividend entitlement declared or proposed to shareholders.

The rationale for such requirements, according to the market regulator, is to safeguard both the investors' and shareholders' interest since dividend entitlement and payment form part of the key considerations in making their investment decision; because investors would have made their informed investment decisions based on the declared dividends.

FRIDAY MAR 31, 2023



**DEFINITION:** Insider Activity shows the trades made by substantial shareholders or directors of the company. Purchases by the directors and company share buyback may indicate the share price is undervalued and brings confidence to the price trend of the share price.



Notice Period is 19 March – 25 March 2023

ShareInvestor WebPro > Fundamental > Insider Trades > click Search tab > Select Bursa > click Stock name > scroll up and leave at <Select Counter> Type Date Range for Announcement Date > click Search

Notice Period is 19 March – 25 March 2023					
Effective Change Date	Stock Name	Buyer/ Seller Name [Classification]	Bought / (Sold) ['000]	No. of S After Tra	
			Total	Total	% Held
17 MAR 2023 - 20 MAR 2023	3A	MR TEO KWEE HOCK [SSH]	61	45,229	9.249
21 MAR 2023 - 21 MAR 2023	ABMB	EMPLOYEES PROVIDENT FUND BOARD [SSH]	-93	160,465	10.365
20 MAR 2023 - 20 MAR 2023	ABMB	EMPLOYEES PROVIDENT FUND BOARD [SSH]	-532	160,558	10.371
17 MAR 2023 - 17 MAR 2023	ABMB	EMPLOYEES PROVIDENT FUND BOARD [SSH]	-631	161,090	10.406
16 MAR 2023 - 16 MAR 2023	ABMB	EMPLOYEES PROVIDENT FUND BOARD [SSH]	-650	161,722	10.446
15 MAR 2023 - 15 MAR 2023	ABMB	EMPLOYEES PROVIDENT FUND BOARD [SSH]	-125	162,372	10.488
17 MAR 2023 - 17 MAR 2023	AEON	EMPLOYEES PROVIDENT FUND BOARD [SSH]	198	154,521	11.006
15 MAR 2023 - 15 MAR 2023	AEON	EMPLOYEES PROVIDENT FUND BOARD [SSH]	58	154,323	10.992
21 MAR 2023 - 21 MAR 2023	AGMO	AGMOIAN SDN. BHD. [SSH]	130	24,435	7.518
21 MAR 2023 - 21 MAR 2023	AGMO	MR LOW KANG WEN [DIR/CEO]	130	47697	14.675
21 MAR 2023 - 21 MAR 2023	AGMO	MR LOW KANG WEN [SSH]	130	47697	14.675
21 MAR 2023 - 21 MAR 2023	AGMO	MR TAN AIK KEONG [DIR/CEO]	130	88003	27.078
21 MAR 2023 - 21 MAR 2023	AGMO	MR TAN AIK KEONG [SSH]	130	88,003	27.078
		MR THAM CHIN SENG [SSH]		-	
21 MAR 2023 - 21 MAR 2023	AGMO		130	46,035	14.164
23 MAR 2023 - 23 MAR 2023	AIRPORT	KUMPULAN WANG PERSARAAN (DIPERBADANKAN) [SSH]	-376	99,415	5.992
21 MAR 2023 - 21 MAR 2023	AIRPORT	EMPLOYEES PROVIDENT FUND BOARD [SSH]	-26	251,084	15.133
22 MAR 2023 - 22 MAR 2023	AIRPORT	KUMPULAN WANG PERSARAAN (DIPERBADANKAN) [SSH]	-330	99,791	6.014
20 MAR 2023 - 20 MAR 2023	AIRPORT	EMPLOYEES PROVIDENT FUND BOARD [SSH]	-180	251,110	15.134
21 MAR 2023 - 21 MAR 2023	AIRPORT	KUMPULAN WANG PERSARAAN (DIPERBADANKAN) [SSH]	-56	100,121	6.034
17 MAR 2023 - 17 MAR 2023	AIRPORT	EMPLOYEES PROVIDENT FUND BOARD [SSH]	25	251,290	15.145
20 MAR 2023 - 20 MAR 2023	AIRPORT	KUMPULAN WANG PERSARAAN (DIPERBADANKAN) [SSH]	-620	100,177	6.038
16 MAR 2023 - 16 MAR 2023	AIRPORT	EMPLOYEES PROVIDENT FUND BOARD [SSH]	-180	251,265	15.144
15 MAR 2023 - 15 MAR 2023	AIRPORT	EMPLOYEES PROVIDENT FUND BOARD [SSH]	-340	251,445	15.155
21 MAR 2023 - 21 MAR 2023	ALLIANZ	EMPLOYEES PROVIDENT FUND BOARD [SSH]	-24	13,185	7.409
23 MAR 2023 - 23 MAR 2023	ANCOMNY	DATO' SIEW KA WEI [DIR/CEO]	3	23,878	21.276
21 MAR 2023 - 23 MAR 2023	ANCOMNY	DATO' SIEW KA WEI [DIR/CEO]	-490	168,732	21.465
21 MAR 2023 - 23 MAR 2023	ANCOMNY	DATO' SIEW KA WEI [SSH]	-490	200,254	21.465
21 MAR 2023 - 21 MAR 2023	ANCOMNY	MR SIEW KA KHEONG [DIR/CEO]	-500	48,169	5.163
21 MAR 2023 - 21 MAR 2023	ANCOMNY	MR SIEW KA KHEONG [SSH]	-500	48,169	5.163
15 MAR 2023 - 17 MAR 2023	ANCOMNY	DATO' SIEW KA WEI [DIR/CEO]	-2,970	200,744	21.519
15 MAR 2023 - 17 MAR 2023	ANCOMNY	DATO' SIEW KA WEI [SSH]	-2,970	200,744	21.519
16 MAR 2023 - 17 MAR 2023	ASDION	MILLION SAINT CONSULTANCY SDN BHD [SSH]	-7,700	107,300	25.695
20 MAR 2023 - 20 MAR 2023	AXREIT	EMPLOYEES PROVIDENT FUND BOARD [SSH]	-111	284,853	16.361
22 MAR 2023 - 22 MAR 2023	BAUTO	ABRDN HOLDINGS LIMITED (FORMERLY KNOWN AS ABER-	-950	62,358	5.35
ZE WAY ZOZO	DAOTO	DEEN ASSET MANAGEMENT PLC) [SSH]	700	02,000	0.00
22 MAR 2023 - 22 MAR 2023	BAUTO	ABRDN MALAYSIA SDN BHD [SSH]	-950	61,444	5.271
22 MAR 2023 - 22 MAR 2023	BAUTO	ABRDN PLC [SSH]	-950	62,358	5.35
22 MAR 2023 - 22 MAR 2023	BAUTO	PRUDENTIAL PLC [SSH]	700	64,358	5.521
21 MAR 2023 - 21 MAR 2023	BAUTO	EMPLOYEES PROVIDENT FUND BOARD [SSH]	-1,749	152,841	13.113
21 MAR 2023 - 21 MAR 2023	BAUTO	ABRDN HOLDINGS LIMITED (FORMERLY KNOWN AS ABER-	-903	63,308	5.431
		DEEN ASSET MANAGEMENT PLC) [SSH]			
21 MAR 2023 - 21 MAR 2023	BAUTO	ABRDN MALAYSIA SDN BHD [SSH]	-903	62,394	5.353
21 MAR 2023 - 21 MAR 2023	BAUTO	ABRDN PLC [SSH]	-903	63,308	5.431
20 MAR 2023 - 20 MAR 2023	BAUTO	EMPLOYEES PROVIDENT FUND BOARD [SSH]	-1,375	154,590	13.262
17 MAR 2023 - 17 MAR 2023	BAUTO	EMPLOYEES PROVIDENT FUND BOARD [SSH]	-2,644	155,965	13.381
31 JAN 2023 - 31 JAN 2023	BAUTO	KUMPULAN WANG PERSARAAN (DIPERBADANKAN) [SSH]	-713	57,847	4.967
16 MAR 2023 - 16 MAR 2023	BAUTO	EMPLOYEES PROVIDENT FUND BOARD [SSH]	-1,382	158,609	13.608
15 MAR 2023 - 15 MAR 2023	BAUTO	EMPLOYEES PROVIDENT FUND BOARD [SSH]	-980	158,498	13.598
22 MAR 2023 - 22 MAR 2023	BJCORP	LIM KUANG YONG [SSH]	-10,000	323,000	5.785
21 MAR 2023 - 22 MAR 2023	BSTEAD	LEMBAGA TABUNG ANGKATAN TENTERA [SSH]	3,278	1,483,080	73.167
17 MAR 2023 - 20 MAR 2023	BSTEAD	LEMBAGA TABUNG ANGKATAN TENTERA [SSH]	6,080	1,479,802	73.005
15 MAR 2023 - 16 MAR 2023	BSTEAD	LEMBAGA TABUNG ANGKATAN TENTERA [SSH]	7,347	1,473,721	72.705
17 MAR 2023 - 17 MAR 2023	CBIP	DATUK LIM CHAI BENG [DIR/CEO]	42	194,687	40.733
17 MAR 2023 - 17 MAR 2023	CBIP	DATUK LIM CHAI BENG [SSH]	42	194,687	40.733
17 MAR 2023 - 17 MAR 2023	CBIP	ZEE CAPITAL SDN BHD [SSH]	42	30,969	6.479
23 MAR 2023 - 23 MAR 2023	ССК	MR KUEH CHUNG PENG [DIR/CEO]	100	16,378	2.636
21 MAR 2023 - 21 MAR 2023	CDB	EMPLOYEES PROVIDENT FUND BOARD [SSH]	-170	1,177,291	10.035
16 MAR 2023 - 16 MAR 2023	CDB	EMPLOYEES PROVIDENT FUND BOARD [SSH]	1,359	1,177,461	10.037
15 MAR 2023 - 15 MAR 2023	CDB	EMPLOYEES PROVIDENT FUND BOARD [SSH]	669	1,176,102	10.025
20 MAR 2023 - 21 MAR 2023	CEB	MISS TAN SIK HUI [DIR/CEO]	-150	150	0.016
17 MAR 2023 - 17 MAR 2023	CEB	FORTRESS CAPITAL ASSET MANAGEMENT (M) SDN. BHD. [SSH]	30	153,373	16.617

Effective Change Date	Stock Name	h 2023 Buyer/ Seller Name [Classification]	Bought / (Sold) ['000]	No. of S After Trac	
			Total	Total	% Held
17 MAR 2023 - 17 MAR 2023	CEB	MISS TAN SIK HUI [DIR/CEO]	-50	300	0.033
17 MAR 2023 - 17 MAR 2023	CEB	MR YAU YIN WEE [DIR/CEO]	-100	100	0.011
22 MAR 2023 - 22 MAR 2023	CFM	TAN SRI DATUK SERI (DR) MAZLAN BIN LAZIM [DIR/CEO]	-50	183	0.068
16 MAR 2023 - 16 MAR 2023	CFM	TAN SRI DATUK SERI (DR) MAZLAN BIN LAZIM [DIR/CEO]	50	233	0.087
17 MAR 2023 - 17 MAR 2023	CHINHIN	MR CHIAU HAW CHOON [DIR/CEO]	186	762,988	43.121
17 MAR 2023 - 17 MAR 2023	CHINHIN	MR CHIAU HAW CHOON [SSH]	186	762,988	43.121
16 MAR 2023 - 20 MAR 2023	CHINHIN	DATUK SERI CHIAU BENG TEIK JP [DIR/CEO]	1,892	1,023,837	57.863
16 MAR 2023 - 20 MAR 2023	CHINHIN	DATUK SERI CHIAU BENG TEIK JP [SSH]	1,892	1,023,837	57.863
23 MAR 2023 - 23 MAR 2023	CIMB	KUMPULAN WANG PERSARAAN (DIPERBADANKAN) [SSH]	-315	712,421	6.68
21 MAR 2023 - 21 MAR 2023	CIMB	EMPLOYEES PROVIDENT FUND BOARD [SSH]	92	1,421,176	13.33
20 MAR 2023 - 20 MAR 2023	CIMB	EMPLOYEES PROVIDENT FUND BOARD [SSH]	3,000	1,421,084	13.32
20 MAR 2023 - 20 MAR 2023	CIMB	KUMPULAN WANG PERSARAAN (DIPERBADANKAN) [SSH]	-330	712,736	6.68
16 MAR 2023 - 16 MAR 2023	CIMB	EMPLOYEES PROVIDENT FUND BOARD [SSH]	4,000	1,418,084	13.3
16 MAR 2023 - 16 MAR 2023	CIMB	KUMPULAN WANG PERSARAAN (DIPERBADANKAN) [SSH]	487	713,066	6.68
15 MAR 2023 - 15 MAR 2023	CIMB	EMPLOYEES PROVIDENT FUND BOARD [SSH]	6,000	1,414,084	13.26
14 MAR 2023 - 14 MAR 2023	CIMB	EMPLOYEES PROVIDENT FUND BOARD [SSH]	9,856	1,408,084	13.2
17 MAR 2023 - 17 MAR 2023	CITAGLB	DATO' MOHAN A/L C SINNATHAMBY [DIR/CEO]	-190	1,500	0.395
17 MAR 2023 - 17 MAR 2023	CLASSITA	MR NG KEOK CHAI [DIR/CEO]	13,863	13,863	4.09
17 MAR 2023 - 17 MAR 2023	CLASSITA	MR NG KEOK CHAI [DIR/CEO]	13,863	13,863	4.09
20 MAR 2023 - 20 MAR 2023	CRG	DATO' SRI CHIANG FONG YEE [DIR/CEO]	1	281,170	34.9
20 MAR 2023 - 20 MAR 2023	CRG	DATO' SRI CHIANG FONG YEE [SSH]	1	257,000	31.9
17 MAR 2023 - 17 MAR 2023	CRG	DATO' SRI CHIANG FONG YEE [DIR/CEO]	10	281,169	34.9
17 MAR 2023 - 17 MAR 2023	CRG	DATO' SRI CHIANG FONG YEE [SSH]	10	256,999	31.9
17 MAR 2023 - 17 MAR 2023	DIALOG	EMPLOYEES PROVIDENT FUND BOARD [SSH]	596	833,503	14.77
15 MAR 2023 - 15 MAR 2023	DIALOG	EMPLOYEES PROVIDENT FUND BOARD [SSH]	596	832,907	14.76
16 MAR 2023 - 16 MAR 2023	DSS	MR BEH SENG LEE [DIR/CEO]	1,105	297,650	62.01
16 MAR 2023 - 16 MAR 2023	DSS	MR BEH SENG LEE [SSH]	1,105	297,650	62.01
21 MAR 2023 - 21 MAR 2023	E&O-LC	DATUK TEE ENG HO [DIR/CEO]	3,000	705,624	64.83
21 MAR 2023 - 21 MAR 2023	E&O-LC	MR TEE ENG SENG [DIR/CEO]	3,000	700,391	64.35
16 MAR 2023 - 16 MAR 2023	E&O-LC	DATUK TEE ENG HO [DIR/CEO]	702,624	702,624	64.56
16 MAR 2023 - 16 MAR 2023	E&O-LC	MR KHOO SIONG KEE [DIR/CEO]	101	101	0.01
16 MAR 2023 - 16 MAR 2023	E&O-LC	MR KOK TUCK CHEONG [DIR/CEO]	4,600	4,600	0.42
16 MAR 2023 - 16 MAR 2023	E&O-LC	MR LIM KIEN LAI @ LIM KEAN LAI [DIR/CEO]	30	30	0.003
16 MAR 2023 - 16 MAR 2023	E&O-LC	MR TEE ENG SENG [DIR/CEO]	697,391	697,391	64.08
21 MAR 2023 - 21 MAR 2023	ECONBHD	EMPLOYEES PROVIDENT FUND BOARD [SSH]	938	115,713	8.163
17 MAR 2023 - 17 MAR 2023	EFRAME	DATO HOOI JIA HAO [SSH]	2,100	36,559	10.849
17 MAR 2023 - 17 MAR 2023	EFRAME	DATO NG WEI YEE [SSH]	680	23,764	7.052
17 MAR 2023 - 17 MAR 2023	EFRAME	MADAM LIM SAW NEE [DIR/CEO]	-2,780	23,885	7.088
17 MAR 2023 - 17 MAR 2023	EFRAME	MADAM LIM SAW NEE [SSH]	-2,780	23,885	7.088
21 MAR 2023 - 21 MAR 2023	EG	DATO' KANG PANG KIANG [DIR/CEO]	500	65,429	15.832
21 MAR 2023 - 21 MAR 2023	EG	DATO' KANG PANG KIANG [SSH]	500	65,429	15.832
20 MAR 2023 - 20 MAR 2023	EIG	MISS JANET CHIENG LING MIN [DIR/CEO]	20	161,823	68.22
20 MAR 2023 - 20 MAR 2023	EIG	MISS JANET CHIENG LING MIN [SSH]	20	161,823	68.22
20 MAR 2023 - 20 MAR 2023	EIG	MR BRIAN CHIENG NGEE WEN [DIR/CEO]	20	163,701	69.02
20 MAR 2023 - 20 MAR 2023	EIG	MR BRIAN CHIENG NGEE WEN [SSH]	20	163,701	69.02
20 MAR 2023 - 20 MAR 2023	EIG	MR CHIENG ING HUONG [DIR/CEO]	20	161,503	68.09
20 MAR 2023 - 20 MAR 2023	EIG	MR CHIENG ING HUONG [SSH]	20	161,503	68.09
	EIG		20		69.23
20 MAR 2023 - 20 MAR 2023		MR RODERICK CHIENG NGEE KAI [DIR/CEO]		164,203	
20 MAR 2023 - 20 MAR 2023	EIG	MR RODERICK CHIENG NGEE KAI [SSH]	20	164,203	69.23
20 MAR 2023 - 20 MAR 2023	EIG	PROVIDENCE CAPITAL SDN BHD [SSH]	20	161,503	68.09
17 MAR 2023 - 17 MAR 2023	EITA	MR CHONG YOKE PENG [DIR/CEO]	-31	2,871	3.317
20 MAR 2023 - 20 MAR 2023	ELKDESA	ENG LEE KREDIT SDN BHD [SSH]	48,760	146,280	32.163
20 MAR 2023 - 20 MAR 2023	ELKDESA	TEOH HOCK CHAI @ TEW HOCK CHAI [DIR/CEO]	59,750	188,250	41.391
20 MAR 2023 - 20 MAR 2023	ELKDESA	TEOH HOCK CHAI @ TEW HOCK CHAI [SSH]	59,750	188,250	41.391
20 MAR 2023 - 20 MAR 2023	ELKDESA	TEOH SENG HEE [DIR/CEO]	1,000	3,000	0.66
20 MAR 2023 - 20 MAR 2023	ELKDESA	TEOH SENG HUI [DIR/CEO]	1,500	4,500	0.989
20 MAR 2023 - 20 MAR 2023	ELKDESA	TEOH SENG KAR [DIR/CEO]	1,100	3,300	0.726
20 MAR 2023 - 20 MAR 2023	ELKDESA	ZHONGXIN RESOURCES SDN BHD [SSH]	52,860	171,600	37.73
21 MAR 2023 - 22 MAR 2023	EMETALL	DATIN TAN PAK SAY [SSH]	1,088	119,878	43.345
21 MAR 2023 - 22 MAR 2023	EMETALL	DATO' GOH CHENG HUAT [DIR/CEO]	1,088	119,878	43.345

**Disclaimer:** The Information in Insider Activity is extracted from <a href="https://www.shareinvestor.com/fundamental/insider\_trades">www.shareinvestor.com/fundamental/insider\_trades</a>. The information on this page is provided as a service to readers. It does not constitute financial advice and/or any investment recommendations. We assume no liability for damages resulting from or arising out of the use of such information. Whilst every effort is made to ensure accuracy, the information presented is not the official record of shareholder filings. Readers are advised to read the original filings on the Bursa Malaysia website at www.bursamalaysia.com

PURNELL

ESCAPEII ABSOLUTE SAPPHIRE







Modername         <	Notice Period is 19 Marc	ch – 25 Marc	h 2023				Notice Period is 19 Mar	ch – 25 Marc	h 2023			
Nome         Part Processor         American State of the Part Processor         American State of Technology				Rought						Rought		
1962   1965		Stock		/ (Sold)				Stock		/ (Sold)		
Company         Company <t< td=""><td>Effective Change Date</td><td></td><td>Buyer/ Seller Name [Classification]</td><td>[000]</td><td>Aitei IIa</td><td>ue [ 000]</td><td>Effective Change Date</td><td></td><td>Buyer/ Seller Name [Classification]</td><td>['000]</td><td>Aitei IIa</td><td>ue [ 000]</td></t<>	Effective Change Date		Buyer/ Seller Name [Classification]	[000]	Aitei IIa	ue [ 000]	Effective Change Date		Buyer/ Seller Name [Classification]	['000]	Aitei IIa	ue [ 000]
				Total	Total	% Held				Total	Total	% Held
Межданизмов (регу девативация (регу девативация девативация (регу девативация д	21 MAR 2023 - 22 MAR 2023	EMETALL	DATO' GOH CHENG HUAT [SSH]	1,088	119,878	43.345	22 MAR 2023 - 22 MAR 2023	IMPIANA	DATO' SERI ISMAIL @ FAROUK BIN ABDULLAH [DIR/CEO]	-300	120,812	25.746
Method	16 MAR 2023 - 16 MAR 2023	EMETALL	DATIN TAN PAK SAY [SSH]	10	118,790	42.952	22 MAR 2023 - 22 MAR 2023	IMPIANA	DATO' SERI ISMAIL @ FAROUK BIN ABDULLAH [SSH]	-300	120,812	25.746
MATERIAL PRINCIPATION OF THE PRINCIPATION O	16 MAR 2023 - 16 MAR 2023	FMFTALL	DATO' GOH CHENG HUAT [DIR/CEO]	10	118.790	42.951	22 MAR 2023 - 22 MAR 2023	IMPIANA		-300	62.063	13.226
Modern Programmen of the State of Teacher												
New Property of the Control of the C												_
Contribute of the contribute of	20 MAR 2023 - 20 MAR 2023	EPMB		1,000	14,570	6.614	21 MAR 2023 - 21 MAR 2023	INARI		4	400,317	10.724
Membershall Name	15 MAR 2023 - 15 MAR 2023	EPMB	ENCIK HAMIDON BIN ABDULLAH [DIR/CEO]	-300	33,896	15.387	15 MAR 2023 - 15 MAR 2023	INARI	EMPLOYEES PROVIDENT FUND BOARD [SSH]	1,621	400,313	10.724
Members of the membe	15 MAR 2023 - 15 MAR 2023	EPMB	ENCIK HAMIDON BIN ABDULLAH [SSH]	-300	33,896	15.387	22 MAR 2023 - 22 MAR 2023	INGENIEU	MMAG HOLDINGS BERHAD [SSH]	-10,000	282,918	27.27
Modern Color Decomposition of the color Decomposition of th	15 MAR 2023 - 15 MAR 2023	ЕРМВ	MUTUAL CONCEPT SDN. BHD. [SSH]	-300	21,384	9.707	21 MAR 2023 - 21 MAR 2023	INNATURE	PRUDENTIAL PLC [SSH]	219	39,895	5.652
Members of the content of the conte	21 MAR 2023 - 21 MAR 2023	F&N	EMPLOYEES PROVIDENT FUND BOARD [SSH]	-70	47,638	12.988	15 MAR 2023 - 15 MAR 2023	IOICORP	EMPLOYEES PROVIDENT FUND BOARD [SSH]	846	680,478	10.963
Members of the content of the conte	20 MAR 2023 - 20 MAR 2023	F&N		5	47.708	13.007	21 MAR 2023 - 23 MAR 2023	KAB		64.185	395.880	21.9
Member and the part of the												
Memory 1981 1981 1981 1981 1981 1981 1981 198											-	
Control <t< td=""><td></td><td></td><td></td><td></td><td>-</td><td></td><td></td><td></td><td>MADAM CHUA LING LEE [SSH]</td><td></td><td>-</td><td></td></t<>					-				MADAM CHUA LING LEE [SSH]		-	
Mean control of the	17 MAR 2023 - 20 MAR 2023	FAVCO	MR MAC NGAN BOON @ MAC YIN BOON [SSH]	2,321	164,277	70.334	21 MAR 2023 - 21 MAR 2023	KARYON	MADAM TEOH KOOI KIM [SSH]	880	102,219	21.48
Comment of the comme	17 MAR 2023 - 20 MAR 2023	FAVCO	MUHIBBAH ENGINEERING (M) BHD [SSH]	2,321	147,853	63.302	21 MAR 2023 - 21 MAR 2023	KARYON	MR CHUA LING HONG [DIR/CEO]	880	69,256	14.56
Comment of the comme	20 MAR 2023 - 20 MAR 2023	FLBHD	MR WONG YOKE NYEN [DIR/CEO]	-10	1,690	0.774	21 MAR 2023 - 21 MAR 2023	KARYON	MR CHUA LING HONG [SSH]	880	69,256	14.56
Commendation of the commendati	15 MAR 2023 - 15 MAR 2023	FOCUSP	DATIN GOH POI EONG [DIR/CEO]	-4,100	168,978	51.205	16 MAR 2023 - 17 MAR 2023	KARYON	DR CHUA KEE LAM [SSH]	828	68,376	14.37
Commendation of the commendati	15 MAR 2023 - 15 MAR 2023	FOCUSP	DATIN GOH POI EONG [SSH]	-4.100	168.978	51.205	16 MAR 2023 - 17 MAR 2023	KARYON	MADAM CHUA LING LEE [SSH]	828	68.376	14.38
					1						-	
Modern Depth 1988 1000Company of the property of the					-							
Modern Medical Programment Control Programm	15 MAR 2023 - 15 MAR 2023	FOCUSP	DATO LIAW CHOON LIANG [SSH]	-4,100	168,978	51.205	16 MAR 2023 - 17 MAR 2023	KARYON	MR CHUA LING HONG [DIR/CEO]	828	68,376	14.37
	14 MAR 2023 - 14 MAR 2023	FOCUSP	PERBADANAN NASIONAL BERHAD [SSH]	-500	49,000	14.849	16 MAR 2023 - 17 MAR 2023	KARYON	MR CHUA LING HONG [SSH]	828	68,376	14.37
Memory   M	23 MAR 2023 - 23 MAR 2023	GAMUDA		-1,000	138,902	5.22	16 MAR 2023 - 16 MAR 2023	KERJAYA	EMPLOYEES PROVIDENT FUND BOARD [SSH]	120	89,511	7.098
Members of the member							23 MAR 2023 - 23 MAR 2023	KFIMA	KUMPULAN FIMA BERHAD [SSH]	5	6,823	2.41759
Common stands of the common	21 MAR 2023 - 21 MAR 2023	GAMUDA	EMPLOYEES PROVIDENT FUND BOARD (EPF BOARD) [SSH]	-45	393,792	14.81	17 MAR 2023 - 17 MAR 2023	KLK	EMPLOYEES PROVIDENT FUND BOARD [SSH]	-69	122,209	11.332
Membridger	20 MAR 2023 - 20 MAR 2023	GAMUDA	EMPLOYEES PROVIDENT FUND BOARD (EPF BOARD) [SSH]	-723	393,837	14.81						
	17 MAR 2023 - 17 MAR 2023	GAMUDA	EMPLOYEES PROVIDENT FUND BOARD (EPF BOARD) [SSH]	389	394,560	14.84						
Month	20 MAR 2023 - 20 MAR 2023	GAMUDA		-89	139,902	5.26						
Probability of the probability o			[SSH]				16 MAR 2023 - 16 MAR 2023	KOSSAN		129	138,272	5.419
Mathematical mat	16 MAR 2023 - 16 MAR 2023	GAMUDA	EMPLOYEES PROVIDENT FUND BOARD (EPF BOARD) [SSH]	1,000	394,127	14.82	16 MAR 2023 - 16 MAR 2023	KOSSAN	,,,,,,,,,,,,,,,,,,,,,,,,,,,,,,,,,,,,,,,	120	135.867	5 325
Members 1942 1940 1940 1940 1940 1940 1940 1940 1940	17 MAR 2023 - 17 MAR 2023	GAMUDA		-500	139,992	5.27						
Modern Problems         Modern Manual Ma							16 MAR 2023 - 16 MAR 2023					
Methodology of the methodology o	23 MAR 2023 - 23 MAR 2023	GDEX	GDEX BERHAD [SSH]	485	95,706	1.69648	22 MAR 2023 - 22 MAR 2023	KSENG	MR HO CHUNG KAIN (HE CHONGJING) [DIR/CEO]	4	1,000	0.278
Mathematical Members         Mathemati	17 MAR 2023 - 17 MAR 2023	GENM	TAN SRI DATO' SERI ALWI JANTAN [DIR/CEO]	32	962	0.017	17 MAR 2023 - 17 MAR 2023	LAYHONG	DATO' YAP HOONG CHAI [DIR/CEO]	-110	285,294	38.536
Performance	17 MAR 2023 - 17 MAR 2023	GLOMAC	SHAPADU CAPITAL SDN. BHD. [SSH]	50	87,654	11.421	16 MAR 2023 - 16 MAR 2023	LAYHONG	DATO' YEAP WENG HONG [DIR/CEO]	-500	9,312	1.258
Performance	20 MAR 2023 - 20 MAR 2023	HANDAL	YAM TENGKU BADERUL ZAMAN IBNI SULTAN MAHMUD	186	657	0.246	21 MAR 2023 - 22 MAR 2023	LBICAP	DATIN CHAN LAI HAR [SSH]	212	65,214	58.49
1968   1969							21 MAR 2023 - 22 MAR 2023	LBICAP	DATIN LOW WEE CHIN [DIR/CEO]	212	66.576	59.71
	27 FEB 2023 - 10 MAR 2023	HEKTAR	HEKTAR BLACK SDN BHD [SSH]	-150	143,248	28.719						
MANDELYMBANDER 1944 OF THE PROPERTY OF THE PRO	27 FEB 2023 - 27 FEB 2023	HEKTAR		10,560	154,458	30.967					-	
Members of the section of the sectio			ED - (TRUSTEE OF FRASERS CENTREPOINT TRUST) [SSH]				21 MAR 2023 - 22 MAR 2023	LBICAP	DATO' NG CHIN HENG [DIR/CEO]	212	66,576	59.71
Month of the Minister State of Minister State State of Minister State Stat	20 MAR 2023 - 20 MAR 2023	HEVEA	MISS YOONG LI YEN [DIR/CEO]	12	185,526	32.787	21 MAR 2023 - 22 MAR 2023	LBICAP	DATO' NG CHIN HENG [SSH]	212	66,576	59.71
Membridge Membri	20 MAR 2023 - 20 MAR 2023	HEVEA	MISS YOONG LI YEN [SSH]	12	185,526	32.787	21 MAR 2023 - 22 MAR 2023	LBICAP	DATO' NG TIONG SENG [SSH]	212	66,214	59.39
Medicial material mat	20 MAR 2023 - 20 MAR 2023	HEVEA	MR YOONG HAU CHUN [DIR/CEO]	12	186,853	33.021	21 MAR 2023 - 22 MAR 2023	LBICAP	MISS NG POOI CHENG [SSH]	212	66,214	59.39
	20 MAR 2023 - 20 MAR 2023	HEVEA		12			21 MAR 2023 - 22 MAR 2023	LBICAP	MISS NG POOI MUN [SSH]	212	66.576	59.72
New Property of the Control of the C												
Mathematical Number   1968   1969					-							
	20 MAR 2023 - 20 MAR 2023	HEVEA	MR YOONG TEIN SENG @ YONG KIAN SENG [SSH]	12	196,305	34.691					-	
	16 MAR 2023 - 16 MAR 2023	HEVEA	MISS YOONG LI YEN [DIR/CEO]	297	185,514	32.785	21 MAR 2023 - 22 MAR 2023	LBICAP	MR RAYMOND NG YEW FOONG [SSH]	212	66,214	59.39
NAME OF THE PART O	16 MAR 2023 - 16 MAR 2023	HEVEA	MISS YOONG LI YEN [SSH]	297	185,514	32.785	21 MAR 2023 - 22 MAR 2023	LBICAP	NG C.H. HOLDINGS SDN. BHD. [SSH]	212	44,997	40.36
NAME OF THE PART O	16 MAR 2023 - 16 MAR 2023	HEVEA	MR YOONG HAU CHUN [DIR/CEO]	297	186,841	33.019	29 NOV 2022 - 29 NOV 2022	LEFORM	MR LAW KOK THYE [DIR/CEO]	74,051	1,096,349	74.027
	16 MAR 2023 - 16 MAR 2023	HEVEA	MR YOONG HAU CHUN [SSH]	297	186.841	33.019	29 NOV 2022 - 29 NOV 2022	LEFORM	MR LAW KOK THYE [SSH]	74,051	1,096,349	74.027
Minima								MAG		233		26.826
Part					-							
Part			-									
Hand Professional	20 MAR 2023 - 22 MAR 2023	HEXIND	DATO' ONG CHOO MENG [SSH]	-28,053	1,967,884	71.629	21 MAR 2023 - 21 MAR 2023	MAGNI	MR TAN POAY SENG [DIR/CEO]	30	113,348	26.15
	20 MAR 2023 - 22 MAR 2023	HEXIND	DATO' ONG SOON HO [SSH]	-28,053	1,967,884	71.629	17 MAR 2023 - 17 MAR 2023	MAGNI	MR TAN POAY SENG [DIR/CEO]	9	113,318	26.14
March	20 MAR 2023 - 22 MAR 2023	HEXIND	HEXTAR HOLDINGS SDN BHD [SSH]	-28,053	1,967,884	71.629	22 MAR 2023 - 22 MAR 2023	MAYBANK		667	611,021	5.069
Part	16 MAR 2023 - 16 MAR 2023	HEXIND	DATO' CHAN CHOUN SIEN [DIR/CEO]	-300	300	0.011	011			RC 2	44	
Part		HEXIND		-39,599	1,995,937		21 MAR 2023 - 21 MAR 2023	MAYBANK		500	610,354	5.063
The Part							20 MAR 2023 - 20 MAP 2022	MAYRANK		500	609.854	5.059
March   Marc							20 MAIN 2025 - 20 MAR 2023	MAIDMIN		550	009,004	5.039
20 MAR 2023 - 21 MAR 2023   HOROLD	17 MAR 2023 - 17 MAR 2023	HEXIND	HEXTAR HOLDINGS SDN BHD [SSH]	-39,599	1,995,937	72.65	21 MAR 2023 - 21 MAR 2023	MBMR	EMPLOYEES PROVIDENT FUND BOARD [SSH]	-80	34,675	8.871
March							20 MAR 2023 - 20 MAR 2023	MBMR	EMPLOYEES PROVIDENT FUND BOARD [SSH]	-1,038	34,755	8.891
MARY	20 MAR 2023 - 21 MAR 2023	HHGROUP	MR NG CHIN NAM [DIR/CEO]	-4,500	44,486	5.512						
Mary 1	20 MAR 2023 - 21 MAR 2023	HHGROUP	MR NG CHIN NAM [SSH]	-4,500	44,486	5.512						
Mar 2013-11 Mar 2013   Billist   Datuk Michael Land Verenum (Sirs)   1.00	17 MAR 2023 - 17 MAR 2023	HHGROUP	MR CH'NG CHEN MONG [SSH]	-452	170,707	21.151						
MAR 2023 - 16 MAR 2023   MBISCS   DATIV MICHAEL TANG VEE MIN ISSNI   210	20 MAR 2023 - 21 MAR 2023	HIBISCS		3,000		11.114	15 MAR 2023 - 15 MAR 2023	MBMR	EMPLOYEES PROVIDENT FUND BOARD [SSH]	-27	35,907	
MAR 2023 - 17 MAR 2023   HIBSS   MICH MELTANG YEE MUNISH   421   1858							16 MAR 2023 - 16 MAR 2023	MENANG	DATIN MARIAM BINTI MOHAMED EUSOFF [SSH]	-54,259	48114	9.444
1							21 MAR 2023 - 21 MAR 2023	MFCB	DATO' KOH HONG SUN [DIR/CEO]	5	983	0.104
MR A2023 - 21 MAR A2023							16 MAR 2023 - 16 MAR 2023	MICROLN	RHB TRUSTEES BERHAD [SSH]	63,930	63,930	5.961
MAR 2023 - 10 MAR 2023   MLBANK   MPLOYEES PROVIDENT FUND BOARD [SSH]   0.914   0.91	21 MAR 2023 - 21 MAR 2023	HLBANK	EMPLOYEES PROVIDENT FUND BOARD [SSH]	-123	215,404	10.323						
TAMA 2023 - 1 MAR 2023   HLBANK   EMPLOYEES PROVIDENT FLUND BOARD [SSH]   2.060   214,016   2.07	20 MAR 2023 - 20 MAR 2023	HLBANK	EMPLOYEES PROVIDENT FUND BOARD [SSH]	271	215,527	10.329						
1.6 MAR 2023 - 1.6 MAR 2023   MEANK   EMPLOYEES PROVIDENT FUND BOARD [SSH]   2.6 M 2.1 M	17 MAR 2023 - 17 MAR 2023	HLBANK	EMPLOYEES PROVIDENT FUND BOARD [SSH]	640	215,256	10.316						
Start 2023-15 MAR 2023   HLBAN				2,060	1		17 MAR 2023 - 17 MAR 2023	MISC	EMPLOYEES PROVIDENT FUND BOARD [SSH]	300	589,254	13.201
1							20 MAR 2023 - 20 MAR 2023	MISC		120	244,377	5.474
22 MAR 2023 - 23 MAR 2023   IGBCR   TAN CHIN NAM SDN BHD (TCNSBT) [SSH]   59.240   1.633.546   69.744     24 MAR 2023 - 12 MAR 2023 - 12 MAR 2023   IHH   EMPLOYEES PROVIDENT FUND BOARD [SSH]   157   938.970   10.662     15 MAR 2023 - 17 MAR 2023   IHH   EMPLOYEES PROVIDENT FUND BOARD [SSH]   50.00   938.813   10.664     16 MAR 2023 - 17 MAR 2023   IHH   MR MEHIMET ALI AYDINLAR [DIR/CEG]   948   52.5058   5.962     16 MAR 2023 - 16 MAR 2023   IHH   EMPLOYEES PROVIDENT FUND BOARD [SSH]   27 M 93.813   10.664     15 MAR 2023 - 15 MAR 2023   IHH   EMPLOYEES PROVIDENT FUND BOARD [SSH]   27 M 93.822   10.601     15 MAR 2023 - 15 MAR 2023   IHH   EMPLOYEES PROVIDENT FUND BOARD [SSH]   27 M 93.522   10.601     24 MAR 2023 - 16 MAR 2023   IHH   EMPLOYEES PROVIDENT FUND BOARD [SSH]   27 M 93.522   10.601     25 MAR 2023 - 12 MAR 2023   IJH   EMPLOYEES PROVIDENT FUND BOARD [SSH]   27 M 93.522   10.601     25 MAR 2023 - 12 MAR 2023   IJH   EMPLOYEES PROVIDENT FUND BOARD [SSH]   27 M 93.522   10.601     25 MAR 2023 - 12 MAR 2023   IJH   EMPLOYEES PROVIDENT FUND BOARD [SSH]   59.62     26 MAR 2023 - 12 MAR 2023   IJH   EMPLOYEES PROVIDENT FUND BOARD [SSH]   59.62     27 MAR 2023 - 12 MAR 2023   IJH   EMPLOYEES PROVIDENT FUND BOARD [SSH]   59.62     28 MAR 2023 - 12 MAR 2023   IJH   EMPLOYEES PROVIDENT FUND BOARD [SSH]   59.62     29 MAR 2023 - 12 MAR 2023   IJH   EMPLOYEES PROVIDENT FUND BOARD [SSH]   59.62     20 MAR 2023 - 12 MAR 2023   IJH   EMPLOYEES PROVIDENT FUND BOARD [SSH]   59.62     29 MAR 2023 - 12 MAR 2023   IJH   EMPLOYEES PROVIDENT FUND BOARD [SSH]   59.62     29 MAR 2023 - 12 MAR 2023   IJH   EMPLOYEES PROVIDENT FUND BOARD [SSH]   59.62     20 MAR 2023 - 12 MAR 2023   IJH   EMPLOYEES PROVIDENT FUND BOARD [SSH]   59.62     20 MAR 2023 - 12 MAR 2023   IJH   EMPLOYEES PROVIDENT FUND BOARD [SSH]   59.62     20 MAR 2023 - 12 MAR 2023   IJH   EMPLOYEES PROVIDENT FUND BOARD [SSH]   59.62     20 MAR 2023 - 12 MAR 2023   IJH   EMPLOYEES PROVIDENT FUND BOARD [SSH]   59.62     20 MAR 2023 - 12 MAR 2023   IJH   EMPLOYEE							151400000	Mico		FO	E00.05	10.10
2 MAR 2023 - 20 MAR 2023   HH   EMPLOYEES PROVIDENT FUND BOARD [SSH]   157   39.870   10.662   17 MAR 2023 - 17 MAR 2023   HH   EMPLOYEES PROVIDENT FUND BOARD [SSH]   5.000   93.813   10.66   17 MAR 2023 - 17 MAR 2023   HH   MR MEHMET ALI AYDINLAR [DIR/CEO]   948   52.5058   5.962   16 MAR 2023 - 16 MAR 2023 - 16 MAR 2023   HH   EMPLOYEES PROVIDENT FUND BOARD [SSH]   27 May 2023 - 15 MAR 2023   HH   EMPLOYEES PROVIDENT FUND BOARD [SSH]   29 may 33.813   10.604   27 May 2023 - 15 MAR 2023 - 15 MAR 2023   10 May 2023 - 16 MAR 2023   MM   URUSHARTA JAMAHA SDN BHD [SSH]   5.00   20.9455   5.962   16 MAR 2023 - 16 MAR 2023 - 16 MAR 2023 - 16 MAR 2023 - 18 MAR 2023   MM   URUSHARTA JAMAHA SDN BHD [SSH]   5.00   20.9455   5.962   16 MAR 2023 - 18 MAR 20												
IT MAR 2023 - 17 MAR 2023   IH	22 MAR 2023 - 23 MAR 2023	IGBCR	TAN CHIN NAM SDN BHD ("TCNSB") [SSH]	59,240	1,633,546	69.764	21 MAR 2023 - 21 MAR 2023	MNHLDG	MR PANKAJKUMAR A/L BIPINCHANDRA [DIR/CEO]	-100	600	0.147
17 MAR 2023 - 17 MAR 2023	20 MAR 2023 - 20 MAR 2023	IHH	EMPLOYEES PROVIDENT FUND BOARD [SSH]	157	938,970	10.662	21 MAR 2023 - 21 MAR 2023		MR PANKAJKUMAR A/L BIPINCHANDRA [DIR/CEO]	250	1,000	0.489
17 MAR 2023 - 17 MAR 2023 IHH MR MEHMET ALI AYDINLAR [DIR/CEO] 948 525,058 5,962 16 MAR 2023 - 16 MAR 2023 IHH MR MEHMET ALI AYDINLAR [SSH] 948 525,058 5,962 16 MAR 2023 - 16 MAR 2023 IHH EMPLOYEES PROVIDENT FUND BOARD [SSH] 291 933,813 10.604 15 MAR 2023 - 15 MAR 2023 IHH EMPLOYEES PROVIDENT FUND BOARD [SSH] 2,734 933,522 10.601 23 MAR 2023 - 23 MAR 2023 IJM KUMPULAN WANG PERSARAAN (DIPERBADANKAN) [SSH] 75 296,314 8.435 12 MAR 2023 - 21 MAR 2023 IJM KUMPULAN WANG PERSARAAN (DIPERBADANKAN) [SSH] 75 296,314 8.435 12 MAR 2023 - 22 MAR 2023 IJM KUMPULAN WANG PERSARAAN (DIPERBADANKAN) [SSH] 75 296,314 8.435 17 MAR 2023 - 17 MAR 2023 IJM KUMPULAN WANG PERSARAAN (DIPERBADANKAN) [SSH] 75 296,238 8.433 17 MAR 2023 - 17 MAR 2023 IJM KUMPULAN WANG PERSARAAN (DIPERBADANKAN) [SSH] 75 296,238 8.433 17 MAR 2023 - 17 MAR 2023 IJM KUMPULAN WANG PERSARAAN (DIPERBADANKAN) [SSH] 75 296,238 8.433 17 MAR 2023 - 17 MAR 2023 IJM KUMPULAN WANG PERSARAAN (DIPERBADANKAN) [SSH] 75 296,238 8.433 18 MAR 2023 - 22 MAR 2023 IJM KUMPULAN WANG PERSARAAN (DIPERBADANKAN) [SSH] 75 296,238 8.433 18 MAR 2023 - 22 MAR 2023 IJM KUMPULAN WANG PERSARAAN (DIPERBADANKAN) [SSH] 75 296,238 8.433 19 MAR 2023 - 22 MAR 2023 IJM KUMPULAN WANG PERSARAAN (DIPERBADANKAN) [SSH] 75 296,238 8.433 10 MAR 2023 - 17 MAR 2023 IJM KUMPULAN WANG PERSARAAN (DIPERBADANKAN) [SSH] 75 296,238 8.433 11 MAR 2023 - 17 MAR 2023 IJM KUMPULAN WANG PERSARAAN (DIPERBADANKAN) [SSH] 75 296,238 8.433 11 MAR 2023 - 17 MAR 2023 IJM KUMPULAN WANG PERSARAAN (DIPERBADANKAN) [SSH] 75 296,238 8.433 11 MAR 2023 - 17 MAR 2023 IJM KUMPULAN WANG PERSARAAN (DIPERBADANKAN) [SSH] 75 296,238 8.433 12 MAR 2023 - 22 MAR 2023 IJM KUMPULAN WANG PERSARAAN (DIPERBADANKAN) [SSH] 75 296,238 8.433 13 MAR 2023 - 17 MAR 2023 IJM KUMPULAN WANG PERSARAAN (DIPERBADANKAN) [SSH] 75 296,238 8.433 14 MAR 2023 - 17 MAR 2023 IJM KUMPULAN WANG PERSARAAN (DIPERBADANKAN) [SSH] 75 296,238 8.433 15 MAR 2023 - 17 MAR 2023 IJM KUMPULAN WANG PERSARAAN (DIPERBADANKAN) [SSH] 75 296,238 8.433 16 MAR 2023 - 17 MAR 2023 IJM KUMPULAN W	17 MAR 2023 - 17 MAR 2023	IHH	EMPLOYEES PROVIDENT FUND BOARD [SSH]	5,000	938,813	10.66						
17 MAR 2023 - 17 MAR 2023   IHH   MR MEHMET ALI AYDINLAR [SSH]   948   525,058   5.962     16 MAR 2023 - 16 MAR 2023   IHH   EMPLOYEES PROVIDENT FUND BOARD [SSH]   291   933,813   10.604     17 MAR 2023 - 13 MAR 2023   IHH   EMPLOYEES PROVIDENT FUND BOARD [SSH]   27,34   933,522   10.601     18 MAR 2023 - 23 MAR 2023   IJM   KUMPULAN WANG PERSARAAN (DIPERBADANKAN) [SSH]   75   296,314   8.435     17 MAR 2023 - 21 MAR 2023   IJM   URUSHARTA JAMAAH SDN BHD [SSH]   158   296,238   8.433     17 MAR 2023 - 17 MAR 2023   IJM   EMPLOYEES PROVIDENT FUND BOARD [SSH]   5.00   611,812   17.416     16 MAR 2023 - 15 MAR 2023   IJM   URUSHARTA JAMAAH SDN BHD [SSH]   -103   209,455   5.962     15 MAR 2023 - 15 MAR 2023   IJM   URUSHARTA JAMAAH SDN BHD [SSH]   -103   209,455   5.962     15 MAR 2023 - 15 MAR 2023   IJM   URUSHARTA JAMAAH SDN BHD [SSH]   -103   209,455   5.962     15 MAR 2023 - 15 MAR 2023   IJM   URUSHARTA JAMAAH SDN BHD [SSH]   -103   209,455   5.962     15 MAR 2023 - 15 MAR 2023   IJM   URUSHARTA JAMAAH SDN BHD [SSH]   -103   209,455   5.962     15 MAR 2023 - 15 MAR 2023   IJM   URUSHARTA JAMAAH SDN BHD [SSH]   -103   209,455   5.962     15 MAR 2023 - 15 MAR 2023   IJM   URUSHARTA JAMAAH SDN BHD [SSH]   -103   209,455   5.962     15 MAR 2023 - 15 MAR 2023   IJM   URUSHARTA JAMAAH SDN BHD [SSH]   -103   209,455   5.962     15 MAR 2023 - 15 MAR 2023   IJM   URUSHARTA JAMAAH SDN BHD [SSH]   -103   209,455   5.962     15 MAR 2023 - 15 MAR 2023   IJM   URUSHARTA JAMAAH SDN BHD [SSH]   -103   209,455   5.962     15 MAR 2023 - 15 MAR 2023   IJM   URUSHARTA JAMAAH SDN BHD [SSH]   -103   209,455   5.962     15 MAR 2023 - 15 MAR 2023   IJM   URUSHARTA JAMAAH SDN BHD [SSH]   -103   209,455   5.962     16 MAR 2023 - 17 MAR 2023   ISCON   DATUK IR D. LIM JEE GIN [SSH]   5.000   390,994   58.438     17 MAR 2023 - 17 MAR 2023   IJM   ISCON   DATUK IR D. LIM JEE GIN [SSH]   5.000   390,994   58.438     17 MAR 2023 - 17 MAR 2023   IJM   IJM 2023 - 17 MAR 2023   IJM 2023 - 17 MAR 2023   IJM 2023 - 17 MAR 2023   IJM 2023 - 17	17 MAR 2023 - 17 MAR 2023	IHH		948		5.962	24 MAR 2023 - 24 MAR 2023	MRDIY		1,000	7,000	0.074
16 MAR 2023 - 16 MAR 2023   IHH							16 MAR 2023 - 17 MAR 2023	MUDAJYA	MR LEE ENG LEONG [DIR/CEO]	98	1,705	0.091
15 MAR 2023 - 15 MAR 2023 IHH EMPLOYEES PROVIDENT FUND BOARD [SSH] 2,734 933,522 10.601 23 MAR 2023 - 23 MAR 2023 IJM KUMPULAN WANG PERSARAAN (DIPERBADANKAN) [SSH] 75 296,314 8.435 296,238 8.433 17 MAR 2023 - 16 MAR 2023 - 16 MAR 2023 - 16 MAR 2023 - 16 MAR 2023 - 15 MAR 2023 IJM URUSHARTA JAMAAH SDN BHD [SSH] -143 209,455 5.962 15 MAR 2023 - 15 MAR 2023 - 15 MAR 2023 IJM URUSHARTA JAMAAH SDN BHD [SSH] -143 209,455 5.962 15 MAR 2023 - 16 MAR 2023 - 16 MAR 2023 - 15 MAR 2023 IJM URUSHARTA JAMAAH SDN BHD [SSH] -143 209,455 5.962 15 MAR 2023 - 15 MAR 2023 - 15 MAR 2023 IJM URUSHARTA JAMAAH SDN BHD [SSH] -143 209,455 5.962 15 MAR 2023 - 15 MAR 2023 - 15 MAR 2023 IJM URUSHARTA JAMAAH SDN BHD [SSH] -143 209,455 5.962 15 MAR 2023 - 15 MAR 2023 - 15 MAR 2023 IJM URUSHARTA JAMAAH SDN BHD [SSH] -143 209,455 5.962 15 MAR 2023 - 15 MAR 2023 - 15 MAR 2023 IJM URUSHARTA JAMAAH SDN BHD [SSH] -160 209,597 5.967 15 MAR 2023 - 15 MAR 2023 - 17 MAR 2023 IJM URUSHARTA JAMAAH SDN BHD [SSH] -160 209,597 5.967 15 MAR 2023 - 17 MAR 2023 IJM URUSHARTA JAMAAH SDN BHD [SSH] -160 209,597 5.967 15 MAR 2023 - 17 MAR 2023 IJM URUSHARTA JAMAAH SDN BHD [SSH] -160 209,597 5.967 15 MAR 2023 - 17 MAR 2023 IJM URUSHARTA JAMAAH SDN BHD [SSH] -160 209,597 5.967 15 MAR 2023 - 17 MAR 2023 IJM URUSHARTA JAMAAH SDN BHD [SSH] -160 209,597 5.967 15 MAR 2023 - 17 MAR 2023 IJM URUSHARTA JAMAAH SDN BHD [SSH] -160 209,597 5.967 15 MAR 2023 - 17 MAR 2023 IJM URUSHARTA JAMAAH SDN BHD [SSH] -160 209,597 5.967 15 MAR 2023 - 17 MAR 2023 IJM URUSHARTA JAMAAH SDN BHD [SSH] -160 209,597 5.967 15 MAR 2023 - 17 MAR 2023 IJM URUSHARTA JAMAAH SDN BHD [SSH] -160 209,597 5.967 15 MAR 2023 - 17 MAR 2023 IJM URUSHARTA JAMAAH SDN BHD [SSH] -160 209,597 5.967 15 MAR 2023 - 17 MAR 2023 IJM URUSHARTA JAMAAH SDN BHD [SSH] -160 209,597 5.967 15 MAR 2023 - 17 MAR 2023 IJM 2023 -							22 MAR 2023 - 22 MAR 2023	MYEG	KUMPULAN WANG PERSARAAN (DIPERBADANKAN) [SSH]	600	561,948	7.588
15 MAR 2023 - 15 MAR 2023   IHH							20 MAR 2023 - 20 MAR 2023	MYEG	KUMPULAN WANG PERSARAAN (DIPERBADANKAN) [SSH]	-1,075	561,348	7.577
23 MAR 2023 - 23 MAR 2023	15 MAR 2023 - 15 MAR 2023	IHH	EMPLOYEES PROVIDENT FUND BOARD [SSH]	2,734	933,522	10.601						
21 MAR 2023 - 21 MAR 2023   IJM   URUSHARTA JAMAAH SDN BHD [SSH]   0.4   209,455   5.962   22 MAR 2023 - 22 MAR 2023   IJM   KUMPULAN WANG PERSARAAN (DIPERBADANKAN) [SSH]   158   296,238   8.433   17 MAR 2023 - 17 MAR 2023   IJM   EMPLOYEES PROVIDENT FUND BOARD [SSH]   -50   611,812   17.416   16 MAR 2023 - 16 MAR 2023   IJM   URUSHARTA JAMAAH SDN BHD [SSH]   -143   209,455   5.962   15 MAR 2023 - 15 MAR 2023   IJM   URUSHARTA JAMAAH SDN BHD [SSH]   -500   209,597   5.967    22 MAR 2023 - 22 MAR 2023   NCT   DATO'SRI YAP NGAN CHOY [DIR/CEO]   26   684,875   53.987   22 MAR 2023 - 22 MAR 2023   NCT   DATO'SRI YAP NGAN CHOY [SSH]   26   684,875   53.987   22 MAR 2023 - 22 MAR 2023   NCT   DATO'SRI YAP NGAN CHOY [SSH]   26   684,875   53.987   24 MAR 2023 - 17 MAR 2023   NCT   DATO'SRI YAP NGAN CHOY [SSH]   26   684,875   53.987   25 MAR 2023 - 17 MAR 2023   NCT   DATO'SRI YAP NGAN CHOY [SSH]   26   684,875   53.987   26 MAR 2023 - 17 MAR 2023   NCT   DATO'SRI YAP NGAN CHOY [SSH]   26   684,875   53.987   27 MAR 2023 - 17 MAR 2023   NCT   DATO'SRI YAP NGAN CHOY [SSH]   26   684,875   53.987   28 MAR 2023 - 17 MAR 2023   NCT   DATO'SRI YAP NGAN CHOY [SSH]   26   684,875   53.987   29 MAR 2023 - 17 MAR 2023   NCT   DATO'SRI YAP NGAN CHOY [SSH]   26   684,875   53.987   29 MAR 2023 - 17 MAR 2023   NCT   DATO'SRI YAP NGAN CHOY [SSH]   26   684,875   53.987   20 MAR 2023 - 17 MAR 2023   NCT   DATO'SRI YAP NGAN CHOY [SSH]   26   684,875   53.987   20 MAR 2023 - 17 MAR 2023   NCT   DATO'SRI YAP NGAN CHOY [SSH]   26   684,875   53.987   20 MAR 2023 - 17 MAR 2023   NCT   DATO'SRI YAP NGAN CHOY [SSH]   26   684,875   53.987   20 MAR 2023 - 17 MAR 2023   NCT   DATO'SRI YAP NGAN CHOY [SSH]   26   684,875   53.987   20 MAR 2023 - 17 MAR 2023   NCT   DATO'SRI YAP NGAN CHOY [SSH]   26   684,875   53.987   20 MAR 2023 - 17 MAR 2023   NCT   DATO'SRI YAP NGAN CHOY [SSH]   26   684,875   53.987   20 MAR 2023 - 17 MAR 2023   NCT   DATO'SRI YAP NGAN CHOY [SSH]   26   684,875   53.987   20 MAR 2023 - 17 MAR 2023   NCT   DATO'SRI YAP NG	23 MAR 2023 - 23 MAR 2023	IJM	KUMPULAN WANG PERSARAAN (DIPERBADANKAN) [SSH]	75	296,314	8.435						
22 MAR 2023 - 22 MAR 2023   IJM   KUMPULAN WANG PERSARAN (DIPERBADANKAN) [SSH]   158   296,238   8.433   17 MAR 2023 - 17 MAR 2023   IJM   EMPLOYEES PROVIDENT FUND BOARD [SSH]   -50   611,812   17.416   16 MAR 2023 - 16 MAR 2023   IJM   URUSHARTA JAMAAH SDN BHD [SSH]   -143   209,455   5.962   15 MAR 2023 - 15 MAR 2023   IJM   URUSHARTA JAMAAH SDN BHD [SSH]   -500   209,597   5.967   5.967   22 MAR 2023 - 22 MAR 2023   NCT   DATO' SRI YAP NGAN CHOY [DIR/CEO]   26   684,875   53.987   22 MAR 2023 - 22	21 MAR 2023 - 21 MAR 2023	IJM	URUSHARTA JAMAAH SDN BHD [SSH]	0.4	209,455	5.962						
17 MAR 2023 - 17 MAR 2023 IJM EMPLOYEES PROVIDENT FUND BOARD [SSH] -50 611,812 17.416 16 MAR 2023 - 16 MAR 2023 - 16 MAR 2023 IJM URUSHARTA JAMAAH SDN BHD [SSH] -143 209,455 5.962 15 MAR 2023 - 15 MAR 2023 IJM URUSHARTA JAMAAH SDN BHD [SSH] -500 209,597 5.967  22 MAR 2023 - 22 MAR 2023 NCT DATU'S RIYAP NGAN CHOY [SSH] 26 684,875 53.987  16 MAR 2023 - 17 MAR 2023 NESTCON DATUK IR DR. LIM JEE GIN [DIR/CEO] 5,000 390,994 58.438  16 MAR 2023 - 17 MAR 2023 NESTCON DATUK IR DR. LIM JEE GIN [SSH] 5,000 390,994 58.438	22 MAR 2023 - 22 MAR 2023			158			22 MAR 2023 - 22 MAR 2023	NCT	DATO' SRI YAP NGAN CHOY [DIR/CEO]	26	684,875	53.987
16 MAR 2023 - 16 MAR 2023   IJM							22 MAR 2023 - 22 MAR 2023	NCT	DATO' SRI YAP NGAN CHOY [SSH]	26	684,875	53.987
15 MAR 2023 - 15 MAR 2023   JM							16 MAR 2023 - 17 MAR 2023	NESTCON	DATUK IR DR. LIM JEE GIN [DIR/CEO]	5,000	390,994	58.438
15 MAR 2023 - 15 MAR 2023   IJM   URUSHARTA JAMAAH SDN BHD [SSH] -500   209,597   5.967							16 MAR 2023 - 17 MAR 2023	NESTCON	DATUK IR DR. LIM JEE GIN [SSH]	5,000	390,994	58.438



Notice Period is 19 Marc	:h – 25 Marc	h 2023			
Effective Change Date	Stock Name	Buyer/ Seller Name [Classification]	Bought / (Sold) ['000] Total	No. of Shares After Trade ['000]	
20 MAR 2023 - 20 MAR 2023	NESTLE	EMPLOYEES PROVIDENT FUND BOARD [SSH]	9	21,306	9.086
17 MAR 2023 - 17 MAR 2023	NESTLE	EMPLOYEES PROVIDENT FUND BOARD [SSH]	45	21,297	9.082
16 MAR 2023 - 16 MAR 2023	NESTLE	EMPLOYEES PROVIDENT FUND BOARD [SSH]	46	21,252	9.063
15 MAR 2023 - 15 MAR 2023	NESTLE	EMPLOYEES PROVIDENT FUND BOARD [SSH]	65	21,206	9.043
17 MAR 2023 - 17 MAR 2023	оск	ALIRAN ARMADA SDN BHD [SSH]	5	367,430	34.841
17 MAR 2023 - 17 MAR 2023	оск	MR 00I CHIN KHOON [DIR/CEO]	5	368,895	34.98
17 MAR 2023 - 17 MAR 2023	оск	MR 00I CHIN KHOON [SSH]	5	368,895	34.98
16 MAR 2023 - 16 MAR 2023	OMESTI-PB	MR MONTEIRO GERARD CLAIR [DIR/CEO]	-19,392	65	0.061
16 MAR 2023 - 16 MAR 2023	орсом	T & J ASSETS HOLDINGS SDN. BHD. [SSH]	77,027	77,027	20.058
20 MAR 2023 - 20 MAR 2023	ORIENT	DATUK LOH KIAN CHONG [DIR/CEO]	91	361,302	58.24
20 MAR 2023 - 20 MAR 2023	ORIENT	DATUK LOH KIAN CHONG [SSH]	91	361,302	58.24
23 MAR 2023 - 23 MAR 2023	PADINI	KUMPULAN WANG PERSARAAN (DIPERBADANKAN) [SSH]	-396	48,656	7.395
22 MAR 2023 - 22 MAR 2023	PADINI	KUMPULAN WANG PERSARAAN (DIPERBADANKAN) [SSH]	-100	49,052	7.456
20 MAR 2023 - 20 MAR 2023	PADINI	EMPLOYEES PROVIDENT FUND BOARD [SSH]	-214	34,408	5.23
21 MAR 2023 - 21 MAR 2023	PADINI	KUMPULAN WANG PERSARAAN (DIPERBADANKAN) [SSH]	1,000	49,152	7.471
17 MAR 2023 - 17 MAR 2023	PADINI	EMPLOYEES PROVIDENT FUND BOARD [SSH]	-35	34,622	5.262
20 MAR 2023 - 20 MAR 2023	PADINI	KUMPULAN WANG PERSARAAN (DIPERBADANKAN) [SSH]	1,000	48,152	7.319
16 MAR 2023 - 16 MAR 2023	PADINI	EMPLOYEES PROVIDENT FUND BOARD [SSH]	-200	34,657	5.268
16 MAR 2023 - 16 MAR 2023	PBBANK	EMPLOYEES PROVIDENT FUND BOARD [SSH]	6,170	2,928,064	15.08
15 MAR 2023 - 15 MAR 2023	PBBANK	EMPLOYEES PROVIDENT FUND BOARD [SSH]	829	2,921,894	15.05
21 MAR 2023 - 21 MAR 2023	PCHEM	EMPLOYEES PROVIDENT FUND BOARD ("EPF BOARD") [SSH]	3,085	870,350	10.879
20 MAR 2023 - 20 MAR 2023	PCHEM	EMPLOYEES PROVIDENT FUND BOARD ("EPF BOARD") [SSH]	5,335	867,265	10.841
17 MAR 2023 - 17 MAR 2023	PCHEM	EMPLOYEES PROVIDENT FUND BOARD ("EPF BOARD") [SSH]	2,864	861,930	10.774
16 MAR 2023 - 16 MAR 2023	PCHEM	EMPLOYEES PROVIDENT FUND BOARD ("EPF BOARD") [SSH]	1,516	859,066	10.738
15 MAR 2023 - 15 MAR 2023	PCHEM	EMPLOYEES PROVIDENT FUND BOARD ("EPF BOARD") [SSH]	1,131	857,550	10.719
20 MAR 2023 - 23 MAR 2023	PENERGY	OBYU HOLDINGS SDN. BHD. [SSH]	494	94,570	29.466
20 MAR 2023 - 23 MAR 2023	PENERGY	SHOREFIELD RESOURCES SDN. BHD. [SSH]	494	94,570	29.466
20 MAR 2023 - 23 MAR 2023	PENERGY	SHOREFIELD SDN. BHD. [SSH]	494	94,570	26.466
20 MAR 2023 - 23 MAR 2023	PENERGY	TAN SRI BUSTARI BIN YUSUF [SSH]	494	94,570	29.466
21 MAR 2023 - 21 MAR 2023	PENTA	EMPLOYEES PROVIDENT FUND BOARD [SSH]	-273	50,667	7.123
16 MAR 2023 - 16 MAR 2023	PENTA	EMPLOYEES PROVIDENT FUND BOARD [SSH]	-388	50,940	7.161
15 MAR 2023 - 15 MAR 2023	PENTA	EMPLOYEES PROVIDENT FUND BOARD [SSH]	-58	51,328	7.216
17 MAR 2023 - 17 MAR 2023	PETGAS	EMPLOYEES PROVIDENT FUND BOARD [SSH]	154	285,022	14.404
16 MAR 2023 - 16 MAR 2023	PETGAS	EMPLOYEES PROVIDENT FUND BOARD [SSH]	39	284,868	14.396
15 MAR 2023 - 15 MAR 2023	PETGAS	EMPLOYEES PROVIDENT FUND BOARD (SSH)	132	284,829	14.395
21 MAR 2023 - 21 MAR 2023	PPB	EMPLOYEES PROVIDENT FUND BOARD [SSH]	8	146,232	10.279
20 MAR 2023 - 20 MAR 2023	PPB	EMPLOYEES PROVIDENT FUND BOARD (SSH)	-1,500	146,223	10.279
		EMPLOYEES PROVIDENT FUND BOARD [SSH]		146,116	10.271
17 MAR 2023 - 17 MAR 2023	PPB				
16 MAR 2023 - 16 MAR 2023	PPB	EMPLOYEES PROVIDENT FUND BOARD [SSH]	-98	147,616	10.377
16 MAR 2023 - 16 MAR 2023 15 MAR 2023 - 15 MAR 2023	PPB PPB	EMPLOYEES PROVIDENT FUND BOARD [SSH] EMPLOYEES PROVIDENT FUND BOARD [SSH]	-98 82	147,616 147,715	10.377
16 MAR 2023 - 16 MAR 2023 15 MAR 2023 - 15 MAR 2023 17 MAR 2023 - 17 MAR 2023	PPB PPJACK	EMPLOYEES PROVIDENT FUND BOARD [SSH]  EMPLOYEES PROVIDENT FUND BOARD [SSH]  MADAM LEE KOOI LAN [SSH]	-98 82 1,632	147,616 147,715 362,876	10.377 10.383 54.319
16 MAR 2023 - 16 MAR 2023 15 MAR 2023 - 15 MAR 2023 17 MAR 2023 - 17 MAR 2023 17 MAR 2023 - 17 MAR 2023	PPB PPJACK PPJACK	EMPLOYEES PROVIDENT FUND BOARD [SSH]  EMPLOYEES PROVIDENT FUND BOARD [SSH]  MADAM LEE KOOI LAN [SSH]  MR LIM BOON HUA [DIR/CEO]	-98 82 1,632 1,632	147,616 147,715 362,876 362,876	10.377 10.383 54.319 54.322
16 MAR 2023 - 16 MAR 2023 15 MAR 2023 - 15 MAR 2023 17 MAR 2023 - 17 MAR 2023 17 MAR 2023 - 17 MAR 2023 17 MAR 2023 - 17 MAR 2023	PPB PPJACK PPJACK PPJACK	EMPLOYEES PROVIDENT FUND BOARD [SSH]  EMPLOYEES PROVIDENT FUND BOARD [SSH]  MADAM LEE KOOI LAN [SSH]  MR LIM BOON HUA [DIR/CEO]  MR LIM BOON HUA [SSH]	-98 82 1,632 1,632 1,632	147,616 147,715 362,876 362,876 362,876	10.377 10.383 54.319 54.322 54.322
16 MAR 2023 - 16 MAR 2023 15 MAR 2023 - 15 MAR 2023 17 MAR 2023 - 17 MAR 2023 17 MAR 2023 - 17 MAR 2023 17 MAR 2023 - 17 MAR 2023 22 MAR 2023 - 22 MAR 2023	PPB PPB PPJACK PPJACK PPJACK PTRANS	EMPLOYEES PROVIDENT FUND BOARD [SSH]  EMPLOYEES PROVIDENT FUND BOARD [SSH]  MADAM LEE KOOI LAN [SSH]  MR LIM BOON HUA [DIR/CEO]  MR LIM BOON HUA [SSH]  DATIN SRI LIM SOW KENG [SSH]	-98 82 1,632 1,632 1,632 -2,260	147,616 147,715 362,876 362,876 362,876 216,922	10.377 10.383 54.319 54.322 54.322 30.059
16 MAR 2023 - 16 MAR 2023 15 MAR 2023 - 15 MAR 2023 17 MAR 2023 - 17 MAR 2023 17 MAR 2023 - 17 MAR 2023 17 MAR 2023 - 17 MAR 2023 22 MAR 2023 - 22 MAR 2023 22 MAR 2023 - 22 MAR 2023	PPB PPB PPJACK PPJACK PPJACK PTRANS PTRANS	EMPLOYEES PROVIDENT FUND BOARD [SSH]  EMPLOYEES PROVIDENT FUND BOARD [SSH]  MADAM LEE KOOI LAN [SSH]  MR LIM BOON HUA [DIR/CEO]  MR LIM BOON HUA [SSH]  DATIN SRI LIM SOW KENG [SSH]  DATO' SRI CHEONG KONG FITT [DIR/CEO]	-98 82 1,632 1,632 1,632 -2,260	147,616 147,715 362,876 362,876 362,876 216,922 216,922	10.377 10.383 54.319 54.322 54.322 30.059 30.058
16 MAR 2023 - 16 MAR 2023 15 MAR 2023 - 15 MAR 2023 17 MAR 2023 - 17 MAR 2023 17 MAR 2023 - 17 MAR 2023 17 MAR 2023 - 17 MAR 2023 22 MAR 2023 - 22 MAR 2023 22 MAR 2023 - 22 MAR 2023 22 MAR 2023 - 22 MAR 2023	PPB PPB PPJACK PPJACK PPJACK PTRANS PTRANS PTRANS	EMPLOYEES PROVIDENT FUND BOARD [SSH]  EMPLOYEES PROVIDENT FUND BOARD [SSH]  MADAM LEE KOOI LAN [SSH]  MR LIM BOON HUA [DIR/CEO]  MR LIM BOON HUA [SSH]  DATIN SRI LIM SOW KENG [SSH]  DATO' SRI CHEONG KONG FITT [DIR/CEO]  DATO' SRI CHEONG KONG FITT [SSH]	-98 82 1,632 1,632 1,632 -2,260 -930	147,616 147,715 362,876 362,876 362,876 216,922 216,922	10.377 10.383 54.319 54.322 54.322 30.059 30.058
16 MAR 2023 - 16 MAR 2023 15 MAR 2023 - 15 MAR 2023 17 MAR 2023 - 17 MAR 2023 17 MAR 2023 - 17 MAR 2023 17 MAR 2023 - 17 MAR 2023 22 MAR 2023 - 22 MAR 2023 22 MAR 2023 - 22 MAR 2023 22 MAR 2023 - 22 MAR 2023 20 MAR 2023 - 20 MAR 2023	PPB PPB PPJACK PPJACK PPJACK PTRANS PTRANS PTRANS PWROOT	EMPLOYEES PROVIDENT FUND BOARD [SSH]  EMPLOYEES PROVIDENT FUND BOARD [SSH]  MADAM LEE KOOI LAN [SSH]  MR LIM BOON HUA [DIR/CEO]  MR LIM BOON HUA [SSH]  DATIN SRI LIM SOW KENG [SSH]  DATO' SRI CHEONG KONG FITT [DIR/CEO]  DATO' SRI CHEONG KONG FITT [SSH]  KUMPULAN WANG PERSARAAN (DIPERBADANKAN) [SSH]	-98 82 1,632 1,632 1,632 -2,260 -930 -930	147,616 147,715 362,876 362,876 362,876 216,922 216,922 216,922 28,002	10.377 10.383 54.319 54.322 54.322 30.059 30.058 30.058 6.573
16 MAR 2023 - 16 MAR 2023 15 MAR 2023 - 15 MAR 2023 17 MAR 2023 - 17 MAR 2023 17 MAR 2023 - 17 MAR 2023 17 MAR 2023 - 17 MAR 2023 22 MAR 2023 - 22 MAR 2023 22 MAR 2023 - 22 MAR 2023 22 MAR 2023 - 22 MAR 2023 20 MAR 2023 - 20 MAR 2023 17 MAR 2023 - 17 MAR 2023	PPB PPB PPJACK PPJACK PPJACK PTRANS PTRANS PTRANS PWROOT PWROOT	EMPLOYEES PROVIDENT FUND BOARD [SSH]  EMPLOYEES PROVIDENT FUND BOARD [SSH]  MADAM LEE KOOI LAN [SSH]  MR LIM BOON HUA [DIR/CEO]  MR LIM BOON HUA [SSH]  DATIN SRI LIM SOW KENG [SSH]  DATO' SRI CHEONG KONG FITT [DIR/CEO]  DATO' SRI CHEONG KONG FITT [SSH]  KUMPULAN WANG PERSARAAN (DIPERBADANKAN) [SSH]  KUMPULAN WANG PERSARAAN (DIPERBADANKAN) [SSH]	-98 82 1,632 1,632 1,632 -2,260 -930 -930 -64 -221	147,616 147,715 362,876 362,876 362,876 216,922 216,922 216,922 28,002 28,066	10.377 10.383 54.319 54.322 54.322 30.059 30.058 6.573 6.588
16 MAR 2023 - 16 MAR 2023 15 MAR 2023 - 15 MAR 2023 17 MAR 2023 - 17 MAR 2023 17 MAR 2023 - 17 MAR 2023 17 MAR 2023 - 17 MAR 2023 22 MAR 2023 - 22 MAR 2023 22 MAR 2023 - 22 MAR 2023 22 MAR 2023 - 22 MAR 2023 20 MAR 2023 - 20 MAR 2023 17 MAR 2023 - 17 MAR 2023 17 MAR 2023 - 17 MAR 2023	PPB PPB PPJACK PPJACK PPJACK PTRANS PTRANS PTRANS PWROOT PWROOT QL	EMPLOYEES PROVIDENT FUND BOARD [SSH]  EMPLOYEES PROVIDENT FUND BOARD [SSH]  MADAM LEE KOOI LAN [SSH]  MR LIM BOON HUA [DIR/CEO]  MR LIM BOON HUA [SSH]  DATIN SRI LIM SOW KENG [SSH]  DATO' SRI CHEONG KONG FITT [DIR/CEO]  DATO' SRI CHEONG KONG FITT [SSH]  KUMPULAN WANG PERSARAAN (DIPERBADANKAN) [SSH]  KUMPULAN WANG PERSARAAN (DIPERBADANKAN) [SSH]	-98 82 1,632 1,632 1,632 -2,260 -930 -930 -64 -221 -807	147,616 147,715 362,876 362,876 362,876 216,922 216,922 216,922 28,002 28,066 290,251	10.377 10.383 54.319 54.322 54.322 30.059 30.058 30.058 6.573 6.588 11.927
16 MAR 2023 - 16 MAR 2023 15 MAR 2023 - 15 MAR 2023 17 MAR 2023 - 17 MAR 2023 17 MAR 2023 - 17 MAR 2023 17 MAR 2023 - 17 MAR 2023 22 MAR 2023 - 22 MAR 2023 22 MAR 2023 - 22 MAR 2023 22 MAR 2023 - 22 MAR 2023 20 MAR 2023 - 20 MAR 2023 17 MAR 2023 - 17 MAR 2023	PPB PPB PPJACK PPJACK PPJACK PTRANS PTRANS PTRANS PWROOT PWROOT	EMPLOYEES PROVIDENT FUND BOARD [SSH]  EMPLOYEES PROVIDENT FUND BOARD [SSH]  MADAM LEE KOOI LAN [SSH]  MR LIM BOON HUA [DIR/CEO]  MR LIM BOON HUA [SSH]  DATIN SRI LIM SOW KENG [SSH]  DATO' SRI CHEONG KONG FITT [DIR/CEO]  DATO' SRI CHEONG KONG FITT [SSH]  KUMPULAN WANG PERSARAAN (DIPERBADANKAN) [SSH]  KUMPULAN WANG PERSARAAN (DIPERBADANKAN) [SSH]	-98 82 1,632 1,632 1,632 -2,260 -930 -930 -64 -221	147,616 147,715 362,876 362,876 362,876 216,922 216,922 216,922 28,002 28,066	10.377 10.383 54.319 54.322 54.322 30.059 30.058 6.573 6.588
16 MAR 2023 - 16 MAR 2023 15 MAR 2023 - 15 MAR 2023 17 MAR 2023 - 17 MAR 2023 17 MAR 2023 - 17 MAR 2023 17 MAR 2023 - 17 MAR 2023 22 MAR 2023 - 22 MAR 2023 22 MAR 2023 - 22 MAR 2023 22 MAR 2023 - 22 MAR 2023 20 MAR 2023 - 20 MAR 2023 17 MAR 2023 - 17 MAR 2023 17 MAR 2023 - 17 MAR 2023	PPB PPB PPJACK PPJACK PPJACK PTRANS PTRANS PTRANS PWROOT PWROOT QL	EMPLOYEES PROVIDENT FUND BOARD [SSH]  EMPLOYEES PROVIDENT FUND BOARD [SSH]  MADAM LEE KOOI LAN [SSH]  MR LIM BOON HUA [DIR/CEO]  MR LIM BOON HUA [SSH]  DATIN SRI LIM SOW KENG [SSH]  DATO' SRI CHEONG KONG FITT [DIR/CEO]  DATO' SRI CHEONG KONG FITT [SSH]  KUMPULAN WANG PERSARAAN (DIPERBADANKAN) [SSH]  KUMPULAN WANG PERSARAAN (DIPERBADANKAN) [SSH]  CHIA SEONG FATT [DIR/CEO]  CHIA SEONG FATT [SSH]	-98 82 1,632 1,632 1,632 -2,260 -930 -930 -64 -221 -807	147,616 147,715 362,876 362,876 362,876 216,922 216,922 28,002 28,002 290,251	10.377 10.383 54.319 54.322 54.322 30.059 30.058 6.573 6.588 11.927
16 MAR 2023 - 16 MAR 2023 15 MAR 2023 - 15 MAR 2023 17 MAR 2023 - 17 MAR 2023 17 MAR 2023 - 17 MAR 2023 17 MAR 2023 - 17 MAR 2023 22 MAR 2023 - 22 MAR 2023 22 MAR 2023 - 22 MAR 2023 22 MAR 2023 - 22 MAR 2023 20 MAR 2023 - 20 MAR 2023 17 MAR 2023 - 17 MAR 2023	PPB PPB PPJACK PPJACK PPJACK PTRANS PTRANS PTRANS PWROOT QL QL	EMPLOYEES PROVIDENT FUND BOARD [SSH]  EMPLOYEES PROVIDENT FUND BOARD [SSH]  MADAM LEE KOOI LAN [SSH]  MR LIM BOON HUA [DIR/CEO]  MR LIM BOON HUA [SSH]  DATIN SRI LIM SOW KENG [SSH]  DATO' SRI CHEONG KONG FITT [DIR/CEO]  DATO' SRI CHEONG KONG FITT [SSH]  KUMPULAN WANG PERSARAAN (DIPERBADANKAN) [SSH]  KUMPULAN WANG PERSARAAN (DIPERBADANKAN) [SSH]  CHIA SEONG FATT [DIR/CEO]  CHIA SEONG FATT [SSH]	-98 82 1,632 1,632 -2,260 -930 -930 -64 -221 -807 -805	147,616 147,715 362,876 362,876 362,876 216,922 216,922 28,002 28,066 290,251 296,554	10.377 10.383 54.319 54.322 54.322 30.059 30.058 6.573 6.588 11.927 11.927
16 MAR 2023 - 16 MAR 2023 15 MAR 2023 - 15 MAR 2023 17 MAR 2023 - 17 MAR 2023 17 MAR 2023 - 17 MAR 2023 17 MAR 2023 - 17 MAR 2023 22 MAR 2023 - 22 MAR 2023 22 MAR 2023 - 22 MAR 2023 22 MAR 2023 - 22 MAR 2023 20 MAR 2023 - 20 MAR 2023 17 MAR 2023 - 17 MAR 2023	PPB PPB PPJACK PPJACK PPJACK PTRANS PTRANS PTRANS PWROOT QL QL QL	EMPLOYEES PROVIDENT FUND BOARD [SSH]  EMPLOYEES PROVIDENT FUND BOARD [SSH]  MADAM LEE KOOI LAN [SSH]  MR LIM BOON HUA [DIR/CEO]  MR LIM BOON HUA [SSH]  DATIN SRI LIM SOW KENG [SSH]  DATO' SRI CHEONG KONG FITT [DIR/CEO]  DATO' SRI CHEONG KONG FITT [SSH]  KUMPULAN WANG PERSARAAN (DIPERBADANKAN) [SSH]  KUMPULAN WANG PERSARAAN (DIPERBADANKAN) [SSH]  CHIA SEONG FATT [DIR/CEO]  CHIA SEONG FATT [SSH]  CHIA SEONG POW [DIR/CEO]  CHIA SEONG POW [SSH]	-98 82 1,632 1,632 1,632 -2,260 -930 -64 -221 -807 -805	147,616 147,715 362,876 362,876 362,876 216,922 216,922 28,002 28,066 290,251 296,554	10.377 10.383 54.319 54.322 54.322 30.059 30.058 6.573 6.588 11.927 11.927 12.185
16 MAR 2023 - 16 MAR 2023 15 MAR 2023 - 15 MAR 2023 17 MAR 2023 - 17 MAR 2023 17 MAR 2023 - 17 MAR 2023 17 MAR 2023 - 17 MAR 2023 22 MAR 2023 - 22 MAR 2023 22 MAR 2023 - 22 MAR 2023 22 MAR 2023 - 22 MAR 2023 20 MAR 2023 - 20 MAR 2023 17 MAR 2023 - 17 MAR 2023	PPB PPB PPJACK PPJACK PPJACK PTRANS PTRANS PTRANS PWROOT QL QL QL QL	EMPLOYEES PROVIDENT FUND BOARD [SSH]  EMPLOYEES PROVIDENT FUND BOARD [SSH]  MADAM LEE KOOI LAN [SSH]  MR LIM BOON HUA [DIR/CEO]  MR LIM BOON HUA [SSH]  DATIN SRI LIM SOW KENG [SSH]  DATO' SRI CHEONG KONG FITT [DIR/CEO]  DATO' SRI CHEONG KONG FITT [SSH]  KUMPULAN WANG PERSARAAN (DIPERBADANKAN) [SSH]  KUMPULAN WANG PERSARAAN (DIPERBADANKAN) [SSH]  CHIA SEONG FATT [DIR/CEO]  CHIA SEONG FOW [DIR/CEO]  CHIA SEONG POW [SSH]  CHIA SONG KUN [DIR/CEO]	-98 82 1,632 1,632 1,632 -2,260 -930 -94 -94 -95 -95 -97 -97 -97 -97 -97 -97 -97 -97 -97 -97	147,616 147,715 362,876 362,876 362,876 216,922 216,922 28,002 28,066 290,251 290,251 296,554 1,004,212	10.377 10.383 54.319 54.322 54.322 30.059 30.058 6.573 6.588 11.927 11.927 12.185 41.263
16 MAR 2023 - 16 MAR 2023 15 MAR 2023 - 15 MAR 2023 17 MAR 2023 - 17 MAR 2023 17 MAR 2023 - 17 MAR 2023 17 MAR 2023 - 17 MAR 2023 22 MAR 2023 - 22 MAR 2023 22 MAR 2023 - 22 MAR 2023 22 MAR 2023 - 22 MAR 2023 20 MAR 2023 - 20 MAR 2023 17 MAR 2023 - 17 MAR 2023	PPB PPB PPJACK PPJACK PPJACK PTRANS PTRANS PTRANS PWROOT QL QL QL QL QL QL	EMPLOYEES PROVIDENT FUND BOARD [SSH]  EMPLOYEES PROVIDENT FUND BOARD [SSH]  MADAM LEE KOOI LAN [SSH]  MR LIM BOON HUA [DIR/CEO]  MR LIM BOON HUA [SSH]  DATIN SRI LIM SOW KENG [SSH]  DATO' SRI CHEONG KONG FITT [DIR/CEO]  DATO' SRI CHEONG KONG FITT [SSH]  KUMPULAN WANG PERSARAAN (DIPERBADANKAN) [SSH]  KUMPULAN WANG PERSARAAN (DIPERBADANKAN) [SSH]  CHIA SEONG FATT [DIR/CEO]  CHIA SEONG FOW [DIR/CEO]  CHIA SEONG POW [DIR/CEO]  CHIA SONG KUN [DIR/CEO]	-98 82 1,632 1,632 1,632 -2,260 -930 -930 -64 -221 -807 -805 -805 -7777 -777	147,616 147,715 362,876 362,876 362,876 216,922 216,922 28,002 28,006 290,251 290,251 296,554 296,554 1,004,212	10.377 10.383 54.319 54.322 30.059 30.058 30.058 6.573 6.588 11.927 11.927 12.185 12.185 41.263
16 MAR 2023 - 16 MAR 2023 15 MAR 2023 - 15 MAR 2023 17 MAR 2023 - 17 MAR 2023 17 MAR 2023 - 17 MAR 2023 17 MAR 2023 - 17 MAR 2023 22 MAR 2023 - 22 MAR 2023 22 MAR 2023 - 22 MAR 2023 20 MAR 2023 - 22 MAR 2023 20 MAR 2023 - 22 MAR 2023 17 MAR 2023 - 17 MAR 2023	PPB PPB PPB PPJACK PPJACK PPJACK PTRANS PTRANS PTRANS PWROOT QL QL QL QL QL QL QL	EMPLOYEES PROVIDENT FUND BOARD [SSH]  EMPLOYEES PROVIDENT FUND BOARD [SSH]  MADAM LEE KOOI LAN [SSH]  MR LIM BOON HUA [DIR/CEO]  MR LIM BOON HUA [SSH]  DATIN SRI LIM SOW KENG [SSH]  DATO' SRI CHEONG KONG FITT [DIR/CEO]  DATO' SRI CHEONG KONG FITT [SSH]  KUMPULAN WANG PERSARAAN (DIPERBADANKAN) [SSH]  KUMPULAN WANG PERSARAAN (DIPERBADANKAN) [SSH]  CHIA SEONG FATT [DIR/CEO]  CHIA SEONG FATT [SSH]  CHIA SEONG POW [DIR/CEO]  CHIA SONG KUN [DIR/CEO]  CHIA SONG KUN [SSH]  MR CHEAH JUW TECK [DIR/CEO]	-98 82 1,632 1,632 -2,260 -930 -930 -64 -221 -807 -805 -777 -777 203	147,616 147,715 362,876 362,876 362,876 216,922 216,922 28,002 28,006 290,251 290,251 296,554 296,554 1,004,212 1,004,212 6,695	10.377 10.383 54.319 54.322 54.322 30.059 30.058 6.573 6.588 11.927 12.185 12.185 41.263 0.275
16 MAR 2023 - 16 MAR 2023 15 MAR 2023 - 15 MAR 2023 17 MAR 2023 - 17 MAR 2023 17 MAR 2023 - 17 MAR 2023 17 MAR 2023 - 17 MAR 2023 22 MAR 2023 - 22 MAR 2023 22 MAR 2023 - 22 MAR 2023 20 MAR 2023 - 22 MAR 2023 20 MAR 2023 - 22 MAR 2023 17 MAR 2023 - 17 MAR 2023	PPB PPB PPB PPB PPJACK PPJACK PPJACK PTRANS PTRANS PTRANS PWROOT QL QL QL QL QL QL QL QL QL	EMPLOYEES PROVIDENT FUND BOARD [SSH]  EMPLOYEES PROVIDENT FUND BOARD [SSH]  MADAM LEE KOOI LAN [SSH]  MR LIM BOON HUA [DIR/CEO]  MR LIM BOON HUA [SSH]  DATIN SRI LIM SOW KENG [SSH]  DATO' SRI CHEONG KONG FITT [DIR/CEO]  DATO' SRI CHEONG KONG FITT [SSH]  KUMPULAN WANG PERSARAAN (DIPERBADANKAN) [SSH]  KUMPULAN WANG PERSARAAN (DIPERBADANKAN) [SSH]  CHIA SEONG FATT [DIR/CEO]  CHIA SEONG FATT [SSH]  CHIA SEONG POW [DIR/CEO]  CHIA SONG KUN [SSH]  CHIA SONG KUN [SSH]  MR CHEAH JUW TECK [DIR/CEO]	-98 82 1,632 1,632 -2,260 -930 -930 -64 -221 -807 -805 -777 -777 203	147,616 147,715 362,876 362,876 362,876 216,922 216,922 28,002 28,066 290,251 290,251 296,554 1,004,212 1,004,212 6,695 3,361	10.377 10.383 54.319 54.322 54.322 30.059 30.058 6.573 6.588 11.927 11.927 12.185 41.263 41.263 0.275 0.138
16 MAR 2023 - 16 MAR 2023 15 MAR 2023 - 15 MAR 2023 17 MAR 2023 - 17 MAR 2023 17 MAR 2023 - 17 MAR 2023 17 MAR 2023 - 17 MAR 2023 22 MAR 2023 - 22 MAR 2023 22 MAR 2023 - 22 MAR 2023 22 MAR 2023 - 22 MAR 2023 20 MAR 2023 - 22 MAR 2023 17 MAR 2023 - 17 MAR 2023	PPB PPB PPB PPB PPJACK PPJACK PPJACK PTRANS PTRANS PTRANS PWROOT QL	EMPLOYEES PROVIDENT FUND BOARD [SSH]  EMPLOYEES PROVIDENT FUND BOARD [SSH]  MADAM LEE KOOI LAN [SSH]  MR LIM BOON HUA [DIR/CEO]  MR LIM BOON HUA [SSH]  DATIN SRI LIM SOW KENG [SSH]  DATO' SRI CHEONG KONG FITT [DIR/CEO]  DATO' SRI CHEONG KONG FITT [SSH]  KUMPULAN WANG PERSARAAN (DIPERBADANKAN) [SSH]  KUMPULAN WANG PERSARAAN (DIPERBADANKAN) [SSH]  CHIA SEONG FATT [DIR/CEO]  CHIA SEONG FATT [SSH]  CHIA SEONG POW [DIR/CEO]  CHIA SONG KUN [DIR/CEO]  CHIA SONG KUN [DIR/CEO]  CHIA SONG KUN [SSH]  MR CHEAH JUW TECK [DIR/CEO]  MR CHIA LIK KHAI [DIR/CEO]  MR CHIA MAK HOOI [DIR/CEO]	-98 82 1,632 1,632 1,632 -2,260 -930 -930 -64 -221 -807 -805 -777 -777 203 1120	147,616 147,715 362,876 362,876 362,876 216,922 216,922 28,002 28,066 290,251 296,554 296,554 1,004,212 1,004,212 6,695 3,361 4,732	10.377 10.383 54.319 54.322 54.322 30.059 30.058 6.573 6.588 11.927 11.927 12.185 41.263 41.263 0.275 0.138
16 MAR 2023 - 16 MAR 2023 15 MAR 2023 - 15 MAR 2023 17 MAR 2023 - 17 MAR 2023 17 MAR 2023 - 17 MAR 2023 17 MAR 2023 - 17 MAR 2023 22 MAR 2023 - 22 MAR 2023 22 MAR 2023 - 22 MAR 2023 22 MAR 2023 - 22 MAR 2023 20 MAR 2023 - 20 MAR 2023 17 MAR 2023 - 17 MAR 2023	PPB PPB PPB PPB PPJACK PPJACK PPJACK PTRANS PTRANS PTRANS PWROOT QL	EMPLOYEES PROVIDENT FUND BOARD [SSH]  EMPLOYEES PROVIDENT FUND BOARD [SSH]  MADAM LEE KOOI LAN [SSH]  MR LIM BOON HUA [DIR/CEO]  MR LIM BOON HUA [SSH]  DATIN SRI LIM SOW KENG [SSH]  DATO' SRI CHEONG KONG FITT [DIR/CEO]  DATO' SRI CHEONG KONG FITT [SSH]  KUMPULAN WANG PERSARAAN (DIPERBADANKAN) [SSH]  KUMPULAN WANG PERSARAAN (DIPERBADANKAN) [SSH]  CHIA SEONG FATT [DIR/CEO]  CHIA SEONG FOW [DIR/CEO]  CHIA SEONG POW [SSH]  CHIA SONG KUN [DIR/CEO]  CHIA SONG KUN [DIR/CEO]  MR CHIA LIK KHAI [DIR/CEO]  MR CHIA MAK HOOI [DIR/CEO]  MR CHIA SONG SWA [DIR/CEO]	-98 82 1,632 1,632 1,632 -2,260 -930 -930 -64 -221 -807 -805 -805 -777 -777 203 120 112	147,616 147,715 362,876 362,876 362,876 216,922 216,922 28,002 28,066 290,251 290,251 296,554 1,004,212 1,004,212 6,695 3,361 4,732 5,354	10.377 10.383 54.319 54.322 54.322 30.059 30.058 6.573 6.588 11.927 12.185 41.263 41.263 0.275 0.138
16 MAR 2023 - 16 MAR 2023 15 MAR 2023 - 15 MAR 2023 17 MAR 2023 - 17 MAR 2023 17 MAR 2023 - 17 MAR 2023 17 MAR 2023 - 17 MAR 2023 22 MAR 2023 - 22 MAR 2023 22 MAR 2023 - 22 MAR 2023 22 MAR 2023 - 22 MAR 2023 20 MAR 2023 - 20 MAR 2023 17 MAR 2023 - 17 MAR 2023	PPB PPB PPB PPJACK PPJACK PPJACK PTRANS PTRANS PTRANS PWROOT QL	EMPLOYEES PROVIDENT FUND BOARD [SSH]  EMPLOYEES PROVIDENT FUND BOARD [SSH]  MADAM LEE KOOI LAN [SSH]  MR LIM BOON HUA [DIR/CEO]  MR LIM BOON HUA [SSH]  DATIN SRI LIM SOW KENG [SSH]  DATO' SRI CHEONG KONG FITT [DIR/CEO]  DATO' SRI CHEONG KONG FITT [SSH]  KUMPULAN WANG PERSARAAN (DIPERBADANKAN) [SSH]  KUMPULAN WANG PERSARAAN (DIPERBADANKAN) [SSH]  CHIA SEONG FATT [DIR/CEO]  CHIA SEONG FOW [DIR/CEO]  CHIA SEONG FOW [SSH]  CHIA SONG KUN [DIR/CEO]  CHIA SONG KUN [SSH]  MR CHEAH JUW TECK [DIR/CEO]  MR CHIA LIK KHAI [DIR/CEO]  MR CHIA MAK HOOI [DIR/CEO]  MR CHIA SONG SWA [DIR/CEO]  DATUK SERI TAN CHEE SENG [DIR/CEO]	-98 82 1,632 1,632 1,632 -2,260 -930 -64 -221 -807 -805 -777 -777 203 120 112 14 100	147,616 147,715 362,876 362,876 362,876 216,922 216,922 28,002 28,066 290,251 296,554 1,004,212 1,004,212 6,695 3,361 4,732 5,354 74,486	10.377 10.383 54.319 54.322 30.059 30.058 6.573 6.588 11.927 12.185 41.263 41.263 0.275 0.138 0.194 0.22
16 MAR 2023 - 16 MAR 2023 15 MAR 2023 - 15 MAR 2023 17 MAR 2023 - 17 MAR 2023 17 MAR 2023 - 17 MAR 2023 17 MAR 2023 - 17 MAR 2023 22 MAR 2023 - 22 MAR 2023 22 MAR 2023 - 22 MAR 2023 22 MAR 2023 - 22 MAR 2023 20 MAR 2023 - 20 MAR 2023 17 MAR 2023 - 17 MAR 2023	PPB PPB PPB PPJACK PPJACK PPJACK PTRANS PTRANS PTRANS PWROOT QL RAMSSOL RAMSSOL	EMPLOYEES PROVIDENT FUND BOARD [SSH]  EMPLOYEES PROVIDENT FUND BOARD [SSH]  MADAM LEE KOOI LAN [SSH]  MR LIM BOON HUA [DIR/CEO]  MR LIM BOON HUA [SSH]  DATIN SRI LIM SOW KENG [SSH]  DATO' SRI CHEONG KONG FITT [DIR/CEO]  DATO' SRI CHEONG KONG FITT [SSH]  KUMPULAN WANG PERSARAAN (DIPERBADANKAN) [SSH]  KUMPULAN WANG PERSARAAN (DIPERBADANKAN) [SSH]  CHIA SEONG FATT [DIR/CEO]  CHIA SEONG FATT [SSH]  CHIA SEONG FOW [DIR/CEO]  CHIA SONG KUN [DIR/CEO]  CHIA SONG KUN [DIR/CEO]  MR CHEAH JUW TECK [DIR/CEO]  MR CHIA LIK KHAI [DIR/CEO]  MR CHIA LIK KHAI [DIR/CEO]  MR CHIA SONG SWA [DIR/CEO]  DATUK SERI TAN CHEE SENG [DIR/CEO]  DATUK SERI TAN CHEE SENG [DIR/CEO]	-98 82 1,632 1,632 -2,260 -930 -930 -64 -221 -807 -805 -777 -777 203 120 112 14 100 100	147,616 147,715 362,876 362,876 362,876 216,922 216,922 28,002 28,066 290,251 296,554 296,554 1,004,212 1,004,212 6,695 3,361 4,732 5,354 74,486 74,486	10.377 10.383 54.319 54.322 30.059 30.058 30.058 6.573 6.588 11.927 11.927 12.185 41.263 41.263 0.275 0.138 0.194 0.22 30.358
16 MAR 2023 - 16 MAR 2023 15 MAR 2023 - 15 MAR 2023 17 MAR 2023 - 17 MAR 2023 17 MAR 2023 - 17 MAR 2023 17 MAR 2023 - 17 MAR 2023 22 MAR 2023 - 22 MAR 2023 22 MAR 2023 - 22 MAR 2023 22 MAR 2023 - 22 MAR 2023 20 MAR 2023 - 20 MAR 2023 17 MAR 2023 - 17 MAR 2023	PPB PPB PPB PPJACK PPJACK PPJACK PTRANS PTRANS PTRANS PWROOT QL QL QL QL QL QL QL QL QL RAMSSOL RAMSSOL RAMSSOL	EMPLOYEES PROVIDENT FUND BOARD [SSH]  EMPLOYEES PROVIDENT FUND BOARD [SSH]  MADAM LEE KOOI LAN [SSH]  MR LIM BOON HUA [DIR/CEO]  MR LIM BOON HUA [SSH]  DATIN SRI LIM SOW KENG [SSH]  DATO' SRI CHEONG KONG FITT [DIR/CEO]  DATO' SRI CHEONG KONG FITT [SSH]  KUMPULAN WANG PERSARAAN (DIPERBADANKAN) [SSH]  KUMPULAN WANG PERSARAAN (DIPERBADANKAN) [SSH]  CHIA SEONG FATT [DIR/CEO]  CHIA SEONG FATT [SSH]  CHIA SEONG FOW [DIR/CEO]  CHIA SONG KUN [DIR/CEO]  CHIA SONG KUN [DIR/CEO]  MR CHEAH JUW TECK [DIR/CEO]  MR CHIA LIK KHAI [DIR/CEO]  MR CHIA SONG SWA [DIR/CEO]  DATUK SERI TAN CHEE SENG [SSH]  AMCORP GROUP BERHAD [SSH]	-98 82 1,632 1,632 -2,260 -930 -930 -64 -221 -807 -805 -777 -777 203 120 112 14 100 100 13	147,616 147,715 362,876 362,876 362,876 216,922 216,922 28,002 28,066 290,251 296,554 296,554 1,004,212 6,695 3,361 4,732 5,354 74,486 74,486 394,478	10.377 10.383 54.319 54.322 30.059 30.058 6.573 6.588 11.927 11.927 12.185 12.185 41.263 41.263 0.275 0.138 0.194 0.22 30.358 30.358 53.828
16 MAR 2023 - 16 MAR 2023 15 MAR 2023 - 15 MAR 2023 17 MAR 2023 - 17 MAR 2023 17 MAR 2023 - 17 MAR 2023 17 MAR 2023 - 17 MAR 2023 22 MAR 2023 - 22 MAR 2023 22 MAR 2023 - 22 MAR 2023 20 MAR 2023 - 22 MAR 2023 20 MAR 2023 - 22 MAR 2023 17 MAR 2023 - 17 MAR 2023 22 MAR 2023 - 22 MAR 2023 22 MAR 2023 - 22 MAR 2023	PPB PPB PPB PPJACK PPJACK PPJACK PTRANS PTRANS PTRANS PWROOT QL QL QL QL QL QL QL QL QL RAMSSOL RAMSSOL RCECAP	EMPLOYEES PROVIDENT FUND BOARD [SSH]  EMPLOYEES PROVIDENT FUND BOARD [SSH]  MADAM LEE KOOI LAN [SSH]  MR LIM BOON HUA [DIR/CEO]  MR LIM BOON HUA [SSH]  DATIN SRI LIM SOW KENG [SSH]  DATO' SRI CHEONG KONG FITT [DIR/CEO]  DATO' SRI CHEONG KONG FITT [SSH]  KUMPULAN WANG PERSARAAN (DIPERBADANKAN) [SSH]  KUMPULAN WANG PERSARAAN (DIPERBADANKAN) [SSH]  CHIA SEONG FATT [DIR/CEO]  CHIA SEONG FATT [SSH]  CHIA SEONG FOW [DIR/CEO]  CHIA SONG KUN [DIR/CEO]  CHIA SONG KUN [DIR/CEO]  MR CHEAH JUW TECK [DIR/CEO]  MR CHIA LIK KHAI [DIR/CEO]  MR CHIA SONG SWA [DIR/CEO]  DATUK SERI TAN CHEE SENG [DIR/CEO]  DATUK SERI TAN CHEE SENG [SSH]  AMCORP GROUP BERHAD [SSH]  CEMPAKA EMPAYAR SDN BHD [SSH]	-98 82 1,632 1,632 -2,260 -930 -930 -64 -221 -807 -805 -777 -777 203 120 112 14 100 100 13 13	147,616 147,715 362,876 362,876 362,876 216,922 216,922 28,002 28,006 290,251 290,251 296,554 1,004,212 6,695 3,361 4,732 5,354 74,486 74,486 394,478 394,478	10.377 10.383 54.319 54.322 30.059 30.058 30.058 6.573 6.588 11.927 12.185 12.185 41.263 41.263 0.275 0.138 0.194 0.22 30.358 30.358 53.828
16 MAR 2023 - 16 MAR 2023 15 MAR 2023 - 15 MAR 2023 17 MAR 2023 - 17 MAR 2023 17 MAR 2023 - 17 MAR 2023 17 MAR 2023 - 17 MAR 2023 22 MAR 2023 - 22 MAR 2023 22 MAR 2023 - 22 MAR 2023 20 MAR 2023 - 22 MAR 2023 20 MAR 2023 - 22 MAR 2023 17 MAR 2023 - 17 MAR 2023 22 MAR 2023 - 22 MAR 2023 22 MAR 2023 - 22 MAR 2023 22 MAR 2023 - 22 MAR 2023	PPB PPB PPB PPJACK PPJACK PPJACK PTRANS PTRANS PTRANS PWROOT QL QL QL QL QL QL QL QL QL RAMSSOL RAMSSOL RCECAP RCECAP	EMPLOYEES PROVIDENT FUND BOARD [SSH]  EMPLOYEES PROVIDENT FUND BOARD [SSH]  MADAM LEE KOOI LAN [SSH]  MR LIM BOON HUA [DIR/CEO]  MR LIM BOON HUA [SSH]  DATI'N SRI LIM SOW KENG [SSH]  DATO' SRI CHEONG KONG FITT [DIR/CEO]  DATO' SRI CHEONG KONG FITT [SSH]  KUMPULAN WANG PERSARAAN (DIPERBADANKAN) [SSH]  KUMPULAN WANG PERSARAAN (DIPERBADANKAN) [SSH]  CHIA SEONG FATT [DIR/CEO]  CHIA SEONG FATT [DIR/CEO]  CHIA SEONG FOW [DIR/CEO]  CHIA SONG KUN [SSH]  MR CHEAH JUW TECK [DIR/CEO]  MR CHIA LIK KHAI [DIR/CEO]  MR CHIA SONG SWA [DIR/CEO]  DATUK SERI TAN CHEE SENG [DIR/CEO]  DATUK SERI TAN CHEE SENG [SSH]  AMCORP GROUP BERHAD [SSH]  CLEAR GOAL SDN BHD [SSH]	-98 82 1,632 1,632 -2,260 -930 -930 -64 -221 -807 -805 -777 -777 203 120 112 14 100 100 13 13	147,616 147,715 362,876 362,876 362,876 216,922 216,922 28,002 28,066 290,251 290,251 296,554 296,554 1,004,212 1,004,212 1,004,213 4,732 5,354 74,486 74,486 394,478 394,478	10.377 10.383 54.319 54.322 30.059 30.058 30.058 6.573 6.588 11.927 12.185 41.263 41.263 0.275 0.138 0.194 0.22 30.358 30.358 53.828 53.828
16 MAR 2023 - 16 MAR 2023 15 MAR 2023 - 15 MAR 2023 17 MAR 2023 - 17 MAR 2023 17 MAR 2023 - 17 MAR 2023 17 MAR 2023 - 17 MAR 2023 22 MAR 2023 - 22 MAR 2023 22 MAR 2023 - 22 MAR 2023 20 MAR 2023 - 22 MAR 2023 20 MAR 2023 - 22 MAR 2023 17 MAR 2023 - 17 MAR 2023 22 MAR 2023 - 22 MAR 2023 22 MAR 2023 - 22 MAR 2023 22 MAR 2023 - 22 MAR 2023	PPB PPB PPB PPJACK PPJACK PPJACK PPJACK PTRANS PTRANS PTRANS PWROOT QL	EMPLOYEES PROVIDENT FUND BOARD [SSH]  EMPLOYEES PROVIDENT FUND BOARD [SSH]  MADAM LEE KOOI LAN [SSH]  MR LIM BOON HUA [DIR/CEO]  MR LIM BOON HUA [SSH]  DATIN SRI LIM SOW KENG [SSH]  DATO' SRI CHEONG KONG FITT [DIR/CEO]  DATO' SRI CHEONG KONG FITT [SSH]  KUMPULAN WANG PERSARAAN (DIPERBADANKAN) [SSH]  KUMPULAN WANG PERSARAAN (DIPERBADANKAN) [SSH]  CHIA SEONG FATT [DIR/CEO]  CHIA SEONG FATT [DIR/CEO]  CHIA SEONG FOW [DIR/CEO]  CHIA SONG KUN [SSH]  MR CHEAH JUW TECK [DIR/CEO]  MR CHIA LIK KHAI [DIR/CEO]  MR CHIA SONG SWA [DIR/CEO]  DATUK SERI TAN CHEE SENG [DIR/CEO]  DATUK SERI TAN CHEE SENG [SSH]  AMCORP GROUP BERHAD [SSH]  CLEAR GOAL SDN BHD [SSH]  TAN SRI AZMAN HASHIM [SSH]	-98 82 1,632 1,632 -2,260 -930 -930 -64 -221 -807 -805 -777 -777 203 120 112 14 100 100 13 13 13 13	147,616 147,715 362,876 362,876 362,876 216,922 216,922 28,002 28,066 290,251 290,251 296,554 296,554 1,004,212 1,004,212 1,004,213 4,732 5,354 74,486 74,486 394,478 394,478 394,478 429,874	10.377 10.383 54.319 54.322 30.059 30.058 30.058 6.573 6.588 11.927 12.185 41.263 41.263 41.263 0.275 0.138 0.194 0.22 30.358 30.358 53.828 53.828 53.828 58.658
16 MAR 2023 - 16 MAR 2023 15 MAR 2023 - 15 MAR 2023 17 MAR 2023 - 17 MAR 2023 17 MAR 2023 - 17 MAR 2023 17 MAR 2023 - 17 MAR 2023 22 MAR 2023 - 22 MAR 2023 22 MAR 2023 - 22 MAR 2023 20 MAR 2023 - 22 MAR 2023 17 MAR 2023 - 20 MAR 2023 17 MAR 2023 - 17 MAR 2023 22 MAR 2023 - 22 MAR 2023 22 MAR 2023 - 20 MAR 2023	PPB PPB PPB PPB PPB PPJACK PPJACK PPJACK PTRANS PTRANS PTRANS PWROOT QL	EMPLOYEES PROVIDENT FUND BOARD [SSH]  EMPLOYEES PROVIDENT FUND BOARD [SSH]  MADAM LEE KOOI LAN [SSH]  MR LIM BOON HUA [DIR/CEO]  MR LIM BOON HUA [SSH]  DATI'N SRI LIM SOW KENG [SSH]  DATO' SRI CHEONG KONG FITT [DIR/CEO]  DATO' SRI CHEONG KONG FITT [SSH]  KUMPULAN WANG PERSARAAN (DIPERBADANKAN) [SSH]  KUMPULAN WANG PERSARAAN (DIPERBADANKAN) [SSH]  CHIA SEONG FATT [DIR/CEO]  CHIA SEONG FATT [SSH]  CHIA SEONG FOW [DIR/CEO]  CHIA SEONG FOW [DIR/CEO]  CHIA SONG KUN [DIR/CEO]  CHIA SONG KUN [SSH]  MR CHEAH JUW TECK [DIR/CEO]  MR CHIA LIK KHAI [DIR/CEO]  MR CHIA SONG SWA [DIR/CEO]  DATUK SERI TAN CHEE SENG [DIR/CEO]  DATUK SERI TAN CHEE SENG [SSH]  AMCORP GROUP BERHAD [SSH]  CLEAR GOAL SON BHD [SSH]  TAN SRI AZMAN HASHIM [SSH]  AMCORP GROUP BERHAD [SSH]	-98 82 1,632 1,632 -2,260 -930 -930 -64 -221 -807 -805 -777 -777 203 112 14 100 100 13 13 13 13 13 48	147,616 147,715 362,876 362,876 362,876 216,922 216,922 28,002 28,066 290,251 296,554 1,004,212 1,004,212 1,004,212 6,695 3,361 4,732 5,354 74,486 74,486 394,478 394,478 394,478 394,478	10.377 10.383 54.319 54.322 54.322 30.059 30.058 6.573 6.588 11.927 11.927 12.185 41.263 41.263 0.275 0.138 0.194 0.22 30.358 30.358 53.828 53.828 53.828 53.828
16 MAR 2023 - 16 MAR 2023 15 MAR 2023 - 15 MAR 2023 17 MAR 2023 - 17 MAR 2023 17 MAR 2023 - 17 MAR 2023 17 MAR 2023 - 17 MAR 2023 22 MAR 2023 - 22 MAR 2023 22 MAR 2023 - 22 MAR 2023 20 MAR 2023 - 22 MAR 2023 17 MAR 2023 - 17 MAR 2023 22 MAR 2023 - 22 MAR 2023 22 MAR 2023 - 22 MAR 2023 22 MAR 2023 - 22 MAR 2023 22 MAR 2023 - 20 MAR 2023 20 MAR 2023 - 20 MAR 2023	PPB PPB PPB PPB PPB PPB PPJACK PPJACK PPJACK PTRANS PTRANS PTRANS PWROOT QL	EMPLOYEES PROVIDENT FUND BOARD [SSH]  EMPLOYEES PROVIDENT FUND BOARD [SSH]  MADAM LEE KOOI LAN [SSH]  MR LIM BOON HUA [DIR/CEO]  MR LIM BOON HUA [SSH]  DATI'N SRI LIM SOW KENG [SSH]  DATO' SRI CHEONG KONG FITT [DIR/CEO]  DATO' SRI CHEONG KONG FITT [SSH]  KUMPULAN WANG PERSARAAN (DIPERBADANKAN) [SSH]  KUMPULAN WANG PERSARAAN (DIPERBADANKAN) [SSH]  KUMPULAN WANG PERSARAAN (DIPERBADANKAN) [SSH]  CHIA SEONG FATT [DIR/CEO]  CHIA SEONG FATT [SSH]  CHIA SEONG POW [DIR/CEO]  CHIA SEONG POW [DIR/CEO]  CHIA SONG KUN [DIR/CEO]  MR CHIA LIK KHAI [DIR/CEO]  MR CHIA LIK KHAI [DIR/CEO]  MR CHIA SONG SWA [DIR/CEO]  DATUK SERI TAN CHEE SENG [DIR/CEO]  DATUK SERI TAN CHEE SENG [SSH]  AMCORP GROUP BERHAD [SSH]  CEMPAKA EMPAYAR SDN BHD [SSH]  CEMPAKA EMPAYAR SDN BHD [SSH]  CEMPAKA EMPAYAR SDN BHD [SSH]	-98 82 1,632 1,632 -2,260 -930 -930 -64 -221 -807 -805 -805 -777 -777 203 120 112 14 100 100 13 13 13 13 148 48	147,616 147,715 362,876 362,876 362,876 216,922 216,922 28,002 28,066 290,251 290,251 296,554 1,004,212 1,004,212 1,004,212 4,732 5,354 74,486 74,486 394,478 394,478 394,478 394,465 394,465	10.377 10.383 54.319 54.322 54.322 30.059 30.058 6.573 6.588 11.927 12.185 41.263 41.263 0.275 0.138 0.194 0.22 30.358 30.358 53.828 53.828 53.826 53.826
16 MAR 2023 - 16 MAR 2023 15 MAR 2023 - 15 MAR 2023 17 MAR 2023 - 17 MAR 2023 17 MAR 2023 - 17 MAR 2023 17 MAR 2023 - 17 MAR 2023 22 MAR 2023 - 22 MAR 2023 22 MAR 2023 - 22 MAR 2023 22 MAR 2023 - 22 MAR 2023 17 MAR 2023 - 17 MAR 2023 22 MAR 2023 - 22 MAR 2023 20 MAR 2023 - 20 MAR 2023 20 MAR 2023 - 20 MAR 2023 20 MAR 2023 - 20 MAR 2023	PPB PPB PPB PPB PPB PPJACK PPJACK PPJACK PTRANS PTRANS PTRANS PTRANS PWROOT QL QL QL QL QL QL QL QL QL RAMSSOL RAMSSOL RCECAP RCECAP RCECAP RCECAP RCECAP RCECAP RCECAP RCECAP	EMPLOYEES PROVIDENT FUND BOARD [SSH]  EMPLOYEES PROVIDENT FUND BOARD [SSH]  MADAM LEE KOOI LAN [SSH]  MR LIM BOON HUA [DIR/CEO]  MR LIM BOON HUA [SSH]  DATIN SRI LIM SOW KENG [SSH]  DATO' SRI CHEONG KONG FITT [DIR/CEO]  DATO' SRI CHEONG KONG FITT [SSH]  KUMPULAN WANG PERSARAAN (DIPERBADANKAN) [SSH]  KUMPULAN WANG PERSARAAN (DIPERBADANKAN) [SSH]  CHIA SEONG FATT [DIR/CEO]  CHIA SEONG FATT [SSH]  CHIA SEONG FOW [DIR/CEO]  CHIA SEONG FOW [DIR/CEO]  CHIA SONG KUN [DIR/CEO]  MR CHIA SING KUN [SSH]  MR CHEAH JUW TECK [DIR/CEO]  MR CHIA LIK KHAI [DIR/CEO]  MR CHIA SONG SWA [DIR/CEO]  DATUK SERI TAN CHEE SENG [DIR/CEO]  DATUK SERI TAN CHEE SENG [SSH]  AMCORP GROUP BERHAD [SSH]  CLEAR GOAL SDN BHD [SSH]  CEMPAKA EMPAYAR SDN BHD [SSH]  CEMPAKA EMPAYAR SDN BHD [SSH]  CLEAR GOAL SDN BHD [SSH]  CEMPAKA EMPAYAR SDN BHD [SSH]  CLEAR GOAL SDN BHD [SSH]	-98 82 1,632 1,632 -2,260 -930 -930 -64 -221 -807 -805 -805 -7777 -777 203 120 112 14 100 100 13 13 13 13 13 148 48 48	147,616 147,715 362,876 362,876 362,876 216,922 216,922 28,002 28,066 290,251 290,251 296,554 1,004,212 1,004,212 6,695 3,361 4,732 5,354 74,486 394,478 394,478 394,465 394,465 394,465	10.377 10.383 54.319 54.322 30.059 30.058 30.058 6.573 6.588 11.927 11.927 12.185 12.185 41.263 41.263 0.275 0.138 0.194 0.22 30.358 30.358 53.828 53.828 53.828 53.828 53.828 53.826 53.826
16 MAR 2023 - 16 MAR 2023 15 MAR 2023 - 15 MAR 2023 17 MAR 2023 - 17 MAR 2023 17 MAR 2023 - 17 MAR 2023 17 MAR 2023 - 17 MAR 2023 22 MAR 2023 - 22 MAR 2023 22 MAR 2023 - 22 MAR 2023 22 MAR 2023 - 22 MAR 2023 20 MAR 2023 - 20 MAR 2023 17 MAR 2023 - 17 MAR 2023 22 MAR 2023 - 22 MAR 2023 22 MAR 2023 - 20 MAR 2023 20 MAR 2023 - 20 MAR 2023 20 MAR 2023 - 20 MAR 2023 20 MAR 2023 - 20 MAR 2023	PPB PPB PPB PPB PPJACK PPJACK PPJACK PPJACK PTRANS PTRANS PTRANS PTRANS PWROOT QL QL QL QL QL QL QL QL QL RAMSSOL RAMSSOL RCECAP	EMPLOYEES PROVIDENT FUND BOARD [SSH]  EMPLOYEES PROVIDENT FUND BOARD [SSH]  MADAM LEE KOOI LAN [SSH]  MR LIM BOON HUA [DIR/CEO]  MR LIM BOON HUA [SSH]  DATIN SRI LIM SOW KENG [SSH]  DATO' SRI CHEONG KONG FITT [DIR/CEO]  DATO' SRI CHEONG KONG FITT [SSH]  KUMPULAN WANG PERSARAAN (DIPERBADANKAN) [SSH]  KUMPULAN WANG PERSARAAN (DIPERBADANKAN) [SSH]  CHIA SEONG FATT [DIR/CEO]  CHIA SEONG FATT [DIR/CEO]  CHIA SEONG FOW [DIR/CEO]  CHIA SONG KUN [DIR/CEO]  CHIA SONG KUN [DIR/CEO]  MR CHEAH JUW TECK [DIR/CEO]  MR CHIA LIK KHAI [DIR/CEO]  MR CHIA SONG SWA [DIR/CEO]  DATUK SERI TAN CHEE SENG [DIR/CEO]  DATUK SERI TAN CHEE SENG [SSH]  AMCORP GROUP BERHAD [SSH]  CLEAR GOAL SDN BHD [SSH]  TAN SRI AZMAN HASHIM [SSH]	-98 82 1,632 1,632 -2,260 -930 -930 -64 -221 -807 -805 -805 -777 -777 203 120 112 14 100 100 13 13 13 13 13 13 48 48 48	147,616 147,715 362,876 362,876 362,876 216,922 216,922 28,002 28,066 290,251 296,554 296,554 1,004,212 1,004,212 6,695 3,361 4,732 5,354 74,486 74,486 394,478 394,478 394,478 394,465 394,465 394,465 394,465	10.377 10.383 54.319 54.322 30.059 30.058 30.058 6.573 6.588 11.927 11.927 12.185 12.185 41.263 41.263 0.275 0.138 0.194 0.22 30.358 30.358 53.828 53.828 53.828 53.828 53.828 53.828 53.826 53.826 53.826 53.826 55.826
16 MAR 2023 - 16 MAR 2023 15 MAR 2023 - 15 MAR 2023 17 MAR 2023 - 17 MAR 2023 17 MAR 2023 - 17 MAR 2023 17 MAR 2023 - 17 MAR 2023 22 MAR 2023 - 22 MAR 2023 22 MAR 2023 - 22 MAR 2023 20 MAR 2023 - 22 MAR 2023 17 MAR 2023 - 17 MAR 2023 22 MAR 2023 - 22 MAR 2023 20 MAR 2023 - 20 MAR 2023	PPB PPB PPB PPB PPJACK PPJACK PPJACK PPJACK PTRANS PTRANS PTRANS PTRANS PWROOT QL QL QL QL QL QL QL QL QL RAMSSOL RAMSSOL RCECAP	EMPLOYEES PROVIDENT FUND BOARD [SSH]  EMPLOYEES PROVIDENT FUND BOARD [SSH]  MADAM LEE KOOI LAN [SSH]  MR LIM BOON HUA [DIR/CEO]  MR LIM BOON HUA [SSH]  DATI'N SRI LIM SOW KENG [SSH]  DATO' SRI CHEONG KONG FITT [DIR/CEO]  DATO' SRI CHEONG KONG FITT [SSH]  KUMPULAN WANG PERSARAAN (DIPERBADANKAN) [SSH]  KUMPULAN WANG PERSARAAN (DIPERBADANKAN) [SSH]  CHIA SEONG FATT [DIR/CEO]  CHIA SEONG FATT [SSH]  CHIA SEONG FOW [SSH]  CHIA SONG KUN [DIR/CEO]  CHIA SONG KUN [DIR/CEO]  CHIA SONG KUN [DIR/CEO]  MR CHEAH JUW TECK [DIR/CEO]  MR CHIA LIK KHAI [DIR/CEO]  MR CHIA SONG SWA [DIR/CEO]  DATUK SERI TAN CHEE SENG [DIR/CEO]  DATUK SERI TAN CHEE SENG [SSH]  AMCORP GROUP BERHAD [SSH]  CLEAR GOAL SDN BHD [SSH]	-98 82 1,632 1,632 -2,260 -930 -930 -64 -221 -807 -805 -777 203 120 112 14 100 100 13 13 13 13 13 48 48 48 48	147,616 147,715 362,876 362,876 362,876 216,922 216,922 28,002 28,006 290,251 290,251 296,554 1,004,212 1,004,212 6,695 3,361 4,732 5,354 74,486 74,486 394,478 394,478 394,478 394,478 394,465 394,465 394,465 394,465	10.377 10.383 54.319 54.322 30.059 30.058 30.058 6.573 6.588 11.927 11.927 12.185 12.185 41.263 41.263 0.275 0.138 0.194 0.22 30.358 30.358 53.828 53.828 53.828 53.828 53.828 53.828 53.826 53.826 53.826 53.826
16 MAR 2023 - 16 MAR 2023 15 MAR 2023 - 15 MAR 2023 17 MAR 2023 - 17 MAR 2023 17 MAR 2023 - 17 MAR 2023 17 MAR 2023 - 17 MAR 2023 22 MAR 2023 - 22 MAR 2023 22 MAR 2023 - 22 MAR 2023 20 MAR 2023 - 22 MAR 2023 17 MAR 2023 - 17 MAR 2023 22 MAR 2023 - 22 MAR 2023 22 MAR 2023 - 22 MAR 2023 22 MAR 2023 - 22 MAR 2023 22 MAR 2023 - 20 MAR 2023 20 MAR 2023 - 20 MAR 2023	PPB PPB PPB PPB PPJACK PPJACK PPJACK PPJACK PTRANS PTRANS PTRANS PWROOT QL	EMPLOYEES PROVIDENT FUND BOARD [SSH]  EMPLOYEES PROVIDENT FUND BOARD [SSH]  MADAM LEE KOOI LAN [SSH]  MR LIM BOON HUA [DIR/CEO]  MR LIM BOON HUA [SSH]  DATI'N SRI LIM SOW KENG [SSH]  DATO' SRI CHEONG KONG FITT [DIR/CEO]  DATO' SRI CHEONG KONG FITT [SSH]  KUMPULAN WANG PERSARAAN (DIPERBADANKAN) [SSH]  KUMPULAN WANG PERSARAAN (DIPERBADANKAN) [SSH]  CHIA SEONG FATT [DIR/CEO]  CHIA SEONG FATT [DIR/CEO]  CHIA SEONG FOW [DIR/CEO]  CHIA SEONG POW [DIR/CEO]  CHIA SONG KUN [DIR/CEO]  CHIA SONG KUN [DIR/CEO]  MR CHEAH JUW TECK [DIR/CEO]  MR CHIA LIK KHAI [DIR/CEO]  MR CHIA SONG SWA [DIR/CEO]  DATUK SERI TAN CHEE SENG [SSH]  AMCORP GROUP BERHAD [SSH]  CLEAR GOAL SDN BHD [SSH]  TAN SRI AZMAN HASHIM [SSH]  AMCORP GROUP BERHAD [SSH]  CLEAR GOAL SDN BHD [SSH]  CLEAR GOAL SDN BHD [SSH]  TAN SRI AZMAN HASHIM [SSH]  AMCORP GROUP BERHAD [SSH]  CLEAR GOAL SDN BHD [SSH]  TAN SRI AZMAN HASHIM [SSH]  AMCORP GROUP BERHAD [SSH]  CLEAR GOAL SDN BHD [SSH]  TAN SRI AZMAN HASHIM [SSH]  AMCORP GROUP BERHAD [SSH]  CLEAR GOAL SDN BHD [SSH]  TAN SRI AZMAN HASHIM [SSH]  AMCORP GROUP BERHAD [SSH]  CLEAR GOAL SDN BHD [SSH]  TAN SRI AZMAN HASHIM [SSH]  AMCORP GROUP BERHAD [SSH]  CLEAR GOAL SDN BHD [SSH]  TAN SRI AZMAN HASHIM [SSH]  AMCORP GROUP BERHAD [SSH]  CEMPAKA EMPAYAR SDN BHD [SSH]	-98 82 1,632 1,632 -2,260 -930 -930 -64 -221 -807 -805 -777 -777 203 120 112 14 100 100 13 13 13 13 48 48 48 48 48 48	147,616 147,715 362,876 362,876 362,876 216,922 216,922 28,002 28,066 290,251 290,251 296,554 1,004,212 1,004,212 1,004,212 5,354 74,486 74,486 394,478 394,478 394,478 394,465 394,465 394,465 394,465 394,417	10.377 10.383 54.319 54.322 30.059 30.058 30.058 6.573 6.588 11.927 11.927 12.185 41.263 41.263 41.263 41.263 0.275 0.138 0.194 0.22 30.358 30.358 53.828 53.828 53.828 53.826 53.826 53.826 53.826 53.826 53.826 53.826 53.826
16 MAR 2023 - 16 MAR 2023 15 MAR 2023 - 17 MAR 2023 17 MAR 2023 - 17 MAR 2023 17 MAR 2023 - 17 MAR 2023 22 MAR 2023 - 22 MAR 2023 22 MAR 2023 - 22 MAR 2023 20 MAR 2023 - 22 MAR 2023 21 MAR 2023 - 22 MAR 2023 22 MAR 2023 - 22 MAR 2023 20 MAR 2023 - 21 MAR 2023 17 MAR 2023 - 17 MAR 2023 22 MAR 2023 - 22 MAR 2023 20 MAR 2023 - 20 MAR 2023	PPB PPB PPB PPB PPJACK PPJACK PPJACK PPJACK PTRANS PTRANS PTRANS PTRANS PWROOT QL	EMPLOYEES PROVIDENT FUND BOARD [SSH]  EMPLOYEES PROVIDENT FUND BOARD [SSH]  MADAM LEE KOOI LAN [SSH]  MR LIM BOON HUA [DIR/CEO]  MR LIM BOON HUA [SSH]  DATO' SRI CHEONG KONG FITT [DIR/CEO]  DATO' SRI CHEONG KONG FITT [SSH]  KUMPULAN WANG PERSARAAN (DIPERBADANKAN) [SSH]  KUMPULAN WANG PERSARAAN (DIPERBADANKAN) [SSH]  CHIA SEONG FATT [DIR/CEO]  CHIA SEONG FATT [DIR/CEO]  CHIA SEONG FATT [DIR/CEO]  CHIA SEONG POW [DIR/CEO]  CHIA SONG KUN [SSH]  MR CHEAH JUW TECK [DIR/CEO]  MR CHIA LIK KHAI [DIR/CEO]  MR CHIA SONG SWA [DIR/CEO]  DATUK SERI TAN CHEE SENG [DIR/CEO]  DATUK SERI TAN CHEE SENG [SSH]  AMCORP GROUP BERHAD [SSH]  CLEAR GOAL SDN BHD [SSH]  TAN SRI AZMAN HASHIM [SSH]  AMCORP GROUP BERHAD [SSH]  CLEAR GOAL SDN BHD [SSH]  TAN SRI AZMAN HASHIM [SSH]  AMCORP GROUP BERHAD [SSH]  CLEAR GOAL SDN BHD [SSH]  TAN SRI AZMAN HASHIM [SSH]  AMCORP GROUP BERHAD [SSH]  CLEAR GOAL SDN BHD [SSH]  TAN SRI AZMAN HASHIM [SSH]  AMCORP GROUP BERHAD [SSH]  CLEAR GOAL SDN BHD [SSH]  TAN SRI AZMAN HASHIM [SSH]  AMCORP GROUP BERHAD [SSH]  CLEAR GOAL SDN BHD [SSH]  TAN SRI AZMAN HASHIM [SSH]  AMCORP GROUP BERHAD [SSH]  CLEAR GOAL SDN BHD [SSH]  TAN SRI AZMAN HASHIM [SSH]  AMCORP GROUP BERHAD [SSH]  CLEAR GOAL SDN BHD [SSH]	-98 82 1,632 1,632 -2,260 -930 -930 -64 -221 -807 -805 -777 -777 203 120 112 14 100 100 13 13 13 13 13 48 48 48 48 48 48 64 64 64	147,616 147,715 362,876 362,876 362,876 216,922 216,922 226,002 28,006 290,251 290,251 296,554 1,004,212 1,004,212 1,004,212 1,004,213 4,732 5,354 74,486 74,486 394,478 394,478 394,478 394,478 394,465 394,465 394,465 394,465 394,417 394,417	10.377 10.383 54.319 54.322 54.322 30.059 30.058 30.058 6.573 6.588 11.927 11.927 12.185 12.185 41.263 41.263 41.263 41.263 30.358 30.358 53.828 53.828 53.828 53.826 53.826 53.826 53.826 53.826 53.826 53.826 53.827
16 MAR 2023 - 16 MAR 2023 15 MAR 2023 - 17 MAR 2023 17 MAR 2023 - 17 MAR 2023 17 MAR 2023 - 17 MAR 2023 22 MAR 2023 - 22 MAR 2023 22 MAR 2023 - 22 MAR 2023 20 MAR 2023 - 20 MAR 2023 17 MAR 2023 - 17 MAR 2023 20 MAR 2023 - 20 MAR 2023 17 MAR 2023 - 17 MAR 2023 22 MAR 2023 - 22 MAR 2023 22 MAR 2023 - 20 MAR 2023 20 MAR 2023 - 16 MAR 2023 16 MAR 2023 - 16 MAR 2023	PPB PPB PPB PPB PPB PPJACK PPJACK PPJACK PTRANS PTRANS PTRANS PWROOT QL	EMPLOYEES PROVIDENT FUND BOARD [SSH]  EMPLOYEES PROVIDENT FUND BOARD [SSH]  MADAM LEE KOOI LAN [SSH]  MR LIM BOON HUA [DIR/CEO]  MR LIM BOON HUA [SSH]  DATI'N SRI LIM SOW KENG [SSH]  DATO'S RI CHEONG KONG FITT [DIR/CEO]  DATO'S RI CHEONG KONG FITT [SH]  KUMPULAN WANG PERSARAAN (DIPERBADANKAN) [SSH]  KUMPULAN WANG PERSARAAN (DIPERBADANKAN) [SSH]  KUMPULAN WANG PERSARAAN (DIPERBADANKAN) [SSH]  CHIA SEONG FATT [DIR/CEO]  CHIA SEONG FATT [DIR/CEO]  CHIA SEONG FOW [DIR/CEO]  CHIA SONG KUN [DIR/CEO]  CHIA SONG KUN [DIR/CEO]  MR CHEAH JUW TECK [DIR/CEO]  MR CHIA LIK KHAI [DIR/CEO]  MR CHIA SONG SWA [DIR/CEO]  DATUK SERI TAN CHEE SENG [DIR/CEO]  DATUK SERI TAN CHEE SENG [SSH]  AMCORP GROUP BERHAD [SSH]  CLEAR GOAL SDN BHD [SSH]  TAN SRI AZMAN HASHIM [SSH]  AMCORP GROUP BERHAD [SSH]  CLEAR GOAL SDN BHD [SSH]  TAN SRI AZMAN HASHIM [SSH]  AMCORP GROUP BERHAD [SSH]  CLEAR GOAL SDN BHD [SSH]  TAN SRI AZMAN HASHIM [SSH]  AMCORP GROUP BERHAD [SSH]  CLEAR GOAL SDN BHD [SSH]  TAN SRI AZMAN HASHIM [SSH]  AMCORP GROUP BERHAD [SSH]  CLEAR GOAL SDN BHD [SSH]  TAN SRI AZMAN HASHIM [SSH]  AMCORP GROUP BERHAD [SSH]  CLEAR GOAL SDN BHD [SSH]  TAN SRI AZMAN HASHIM [SSH]  AMCORP GROUP BERHAD [SSH]  CLEAR GOAL SDN BHD [SSH]  TAN SRI AZMAN HASHIM [SSH]  AMCORP GROUP BERHAD [SSH]  CLEAR GOAL SDN BHD [SSH]  CLEAR GOAL SDN BHD [SSH]  TAN SRI AZMAN HASHIM [SSH]	-98 82 1,632 1,632 -2,260 -930 -930 -64 -221 -807 -805 -777 -777 203 120 112 14 100 100 13 13 13 13 13 48 48 48 48 48 48 64 64 64	147,616 147,715 362,876 362,876 362,876 216,922 216,922 28,002 28,066 290,251 290,251 296,554 1,004,212 1,004,212 1,004,212 5,354 74,486 74,486 394,478 394,478 394,478 394,465 394,465 394,465 394,465 394,417 394,417 394,417	10.377 10.383 54.319 54.322 54.322 30.059 30.058 30.058 6.573 6.588 11.927 11.927 12.185 12.185 41.263 41.263 41.263 0.275 0.138 0.194 0.22 30.358 30.358 53.828 53.828 53.826
16 MAR 2023 - 16 MAR 2023 15 MAR 2023 - 17 MAR 2023 17 MAR 2023 - 17 MAR 2023 17 MAR 2023 - 17 MAR 2023 22 MAR 2023 - 22 MAR 2023 22 MAR 2023 - 22 MAR 2023 20 MAR 2023 - 22 MAR 2023 17 MAR 2023 - 20 MAR 2023 20 MAR 2023 - 20 MAR 2023 17 MAR 2023 - 17 MAR 2023 22 MAR 2023 - 22 MAR 2023 22 MAR 2023 - 22 MAR 2023 22 MAR 2023 - 22 MAR 2023 22 MAR 2023 - 20 MAR 2023 20 MAR 2023 - 20 MAR 2023 21 MAR 2023 - 16 MAR 2023 16 MAR 2023 - 16 MAR 2023 21 MAR 2023 - 16 MAR 2023 21 MAR 2023 - 16 MAR 2023	PPB PPB PPB PPB PPB PPJACK PPJACK PPJACK PPJACK PTRANS PTRANS PTRANS PWROOT QL	EMPLOYEES PROVIDENT FUND BOARD [SSH]  EMPLOYEES PROVIDENT FUND BOARD [SSH]  MADAM LEE KOOI LAN [SSH]  MR LIM BOON HUA [DIR/CEO]  MR LIM BOON HUA [SSH]  DATI'N SRI LIM SOW KENG [SSH]  DATO' SRI CHEONG KONG FITT [DIR/CEO]  DATO' SRI CHEONG KONG FITT [SSH]  KUMPULAN WANG PERSARAAN (DIPERBADANKAN) [SSH]  KUMPULAN WANG PERSARAAN (DIPERBADANKAN) [SSH]  KUMPULAN WANG PERSARAAN (DIPERBADANKAN) [SSH]  CHIA SEONG FATT [DIR/CEO]  CHIA SEONG FATT [DIR/CEO]  CHIA SEONG POW [DIR/CEO]  CHIA SONG KUN [DIR/CEO]  CHIA SONG KUN [DIR/CEO]  MR CHIA LIK KHAI [DIR/CEO]  MR CHIA LIK KHAI [DIR/CEO]  MR CHIA SONG SWA [DIR/CEO]  DATUK SERI TAN CHEE SENG [DIR/CEO]  DATUK SERI TAN CHEE SENG [SSH]  AMCORP GROUP BERHAD [SSH]  CLEAR GOAL SDN BHD [SSH]  CLEAR GOAL SDN BHD [SSH]  TAN SRI AZMAN HASHIM [SSH]  AMCORP GROUP BERHAD [SSH]  CEMPAKA EMPAYAR SDN BHD [SSH]  CLEAR GOAL SDN BHD [SSH]  TAN SRI AZMAN HASHIM [SSH]  AMCORP GROUP BERHAD [SSH]  CEMPAKA EMPAYAR SDN BHD [SSH]  CLEAR GOAL SDN BHD [SSH]  TAN SRI AZMAN HASHIM [SSH]  AMCORP GROUP BERHAD [SSH]  CLEAR GOAL SDN BHD [SSH]  TAN SRI AZMAN HASHIM [SSH]  AMCORP GROUP BERHAD [SSH]  CLEAR GOAL SDN BHD [SSH]  TAN SRI AZMAN HASHIM [SSH]  AMCORP GROUP BERHAD [SSH]  CLEAR GOAL SDN BHD [SSH]  TAN SRI AZMAN HASHIM [SSH]  AMCORP GROUP BERHAD [SSH]  CLEAR GOAL SDN BHD [SSH]	-98 82 1,632 1,632 -2,260 -930 -930 -64 -221 -807 -805 -777 -777 203 112 14 100 100 13 13 13 13 13 48 48 48 48 48 48 64 64 64 64	147,616 147,715 362,876 362,876 362,876 216,922 216,922 28,002 28,066 290,251 290,251 296,554 1,004,212 1,004,212 1,004,212 4,732 5,354 74,486 394,478 394,478 394,478 394,465 394,465 394,465 394,465 394,417 394,417 394,417	10.377 10.383 54.319 54.322 54.322 30.059 30.058 30.058 6.573 6.588 11.927 11.927 12.185 41.263 41.263 41.263 0.275 0.138 0.194 0.22 30.358 30.358 53.828 53.828 53.826
16 MAR 2023 - 16 MAR 2023 15 MAR 2023 - 17 MAR 2023 17 MAR 2023 - 17 MAR 2023 17 MAR 2023 - 17 MAR 2023 22 MAR 2023 - 22 MAR 2023 22 MAR 2023 - 22 MAR 2023 20 MAR 2023 - 20 MAR 2023 17 MAR 2023 - 17 MAR 2023 20 MAR 2023 - 20 MAR 2023 17 MAR 2023 - 17 MAR 2023 18 MAR 2023 - 22 MAR 2023 22 MAR 2023 - 22 MAR 2023 22 MAR 2023 - 22 MAR 2023 22 MAR 2023 - 20 MAR 2023 20 MAR 2023 - 20 MAR 2023 21 MAR 2023 - 16 MAR 2023 16 MAR 2023 - 16 MAR 2023 16 MAR 2023 - 16 MAR 2023 21 MAR 2023 - 21 MAR 2023 22 MAR 2023 - 22 MAR 2023 22 MAR 2023 - 22 MAR 2023	PPB PPB PPB PPB PPB PPJACK PPJACK PPJACK PPJACK PTRANS PTRANS PTRANS PWROOT QL	EMPLOYEES PROVIDENT FUND BOARD [SSH]  EMPLOYEES PROVIDENT FUND BOARD [SSH]  MADAM LEE KOOI LAN [SSH]  MR LIM BOON HUA [DIR/CEO]  MR LIM BOON HUA [SSH]  DATI'N SRI LIM SOW KENG [SSH]  DATO' SRI CHEONG KONG FITT [DIR/CEO]  DATO' SRI CHEONG KONG FITT [SSH]  KUMPULAN WANG PERSARAAN (DIPERBADANKAN) [SSH]  KUMPULAN WANG PERSARAAN (DIPERBADANKAN) [SSH]  KUMPULAN WANG PERSARAAN (DIPERBADANKAN) [SSH]  CHIA SEONG FATT [DIR/CEO]  CHIA SEONG FATT [SSH]  CHIA SEONG POW [DIR/CEO]  CHIA SEONG POW [SSH]  CHIA SONG KUN [DIR/CEO]  MR CHIA LIK KHAI [DIR/CEO]  MR CHIA LIK KHAI [DIR/CEO]  MR CHIA SONG SWA [DIR/CEO]  DATUK SERI TAN CHEE SENG [DIR/CEO]  DATUK SERI TAN CHEE SENG [SSH]  AMCORP GROUP BERHAD [SSH]  CLEAR GOAL SDN BHD [SSH]  CLEAR GOAL SDN BHD [SSH]  TAN SRI AZMAN HASHIM [SSH]  AMCORP GROUP BERHAD [SSH]  CLEAR GOAL SDN BHD [SSH]  TAN SRI AZMAN HASHIM [SSH]  AMCORP GROUP BERHAD [SSH]  CLEAR GOAL SDN BHD [SSH]  TAN SRI AZMAN HASHIM [SSH]  AMCORP GROUP BERHAD [SSH]  CLEAR GOAL SDN BHD [SSH]  TAN SRI AZMAN HASHIM [SSH]  AMCORP GROUP BERHAD [SSH]  CLEAR GOAL SDN BHD [SSH]  TAN SRI AZMAN HASHIM [SSH]  AMCORP GROUP BERHAD [SSH]  CLEAR GOAL SDN BHD [SSH]  TAN SRI AZMAN HASHIM [SSH]  AMCORP GROUP BERHAD [SSH]  CLEAR GOAL SDN BHD [SSH]  TAN SRI AZMAN HASHIM [SSH]  AMCORP GROUP BERHAD [SSH]  CLEAR GOAL SDN BHD [SSH]  TAN SRI AZMAN HASHIM [SSH]  AMCORP GROUP BERHAD [SSH]  CLEAR GOAL SDN BHD [SSH]  TAN SRI AZMAN HASHIM [SSH]  MR NG SHIH FANG [SSH]  MR NG SHIH FANG [SSH]  MR NG SHIH FANG [SSH]  MR TEH CHEE HOE [SSH]	-98 82 1,632 1,632 -2,260 -930 -930 -64 -221 -807 -805 -805 -777 -777 203 120 112 14 100 100 13 13 13 13 48 48 48 48 48 48 64 64 64 64 64 64 64	147,616 147,715 362,876 362,876 362,876 216,922 216,922 28,002 28,066 290,251 290,251 296,554 1,004,212 1,004,212 1,004,212 6,695 3,361 4,732 5,354 74,486 74,486 394,478 394,478 394,465 394,465 394,465 394,465 394,465 394,417 394,417 394,417 394,417	10.377 10.383 54.319 54.322 54.322 30.059 30.058 30.058 6.573 6.588 11.927 11.927 12.185 41.263 41.263 41.263 0.275 0.138 0.194 0.22 30.358 30.358 53.828 53.828 53.826 53.826 53.826 53.826 53.826 53.826 53.826 53.82 53.82 53.82 53.82 53.82 53.82 53.82 53.82 53.82 53.82 53.82 53.82 53.82 53.82 53.82 53.82 53.82 53.82
16 MAR 2023 - 16 MAR 2023 15 MAR 2023 - 15 MAR 2023 17 MAR 2023 - 17 MAR 2023 17 MAR 2023 - 17 MAR 2023 17 MAR 2023 - 17 MAR 2023 22 MAR 2023 - 22 MAR 2023 22 MAR 2023 - 22 MAR 2023 22 MAR 2023 - 22 MAR 2023 17 MAR 2023 - 17 MAR 2023 22 MAR 2023 - 22 MAR 2023 20 MAR 2023 - 20 MAR 2023 21 MAR 2023 - 16 MAR 2023 16 MAR 2023 - 16 MAR 2023 21 MAR 2023 - 16 MAR 2023 21 MAR 2023 - 21 MAR 2023 22 MAR 2023 - 21 MAR 2023 21 MAR 2023 - 21 MAR 2023 21 MAR 2023 - 21 MAR 2023 22 MAR 2023 - 21 MAR 2023 21 MAR 2023 - 21 MAR 2023 22 MAR 2023 - 21 MAR 2023	PPB PPB PPB PPB PPB PPJACK PPJACK PPJACK PPJACK PTRANS PTRANS PTRANS PTRANS PTRANS PWROOT QL	EMPLOYEES PROVIDENT FUND BOARD [SSH]  EMPLOYEES PROVIDENT FUND BOARD [SSH]  MADAM LEE KOOI LAN [SSH]  MR LIM BOON HUA [DIR/CEO]  MR LIM BOON HUA [SSH]  DATO' SRI CHEONG KONG FITT [DIR/CEO]  DATO' SRI CHEONG KONG FITT [SSH]  KUMPULAN WANG PERSARAAN (DIPERBADANKAN) [SSH]  KUMPULAN WANG PERSARAAN (DIPERBADANKAN) [SSH]  CHIA SEONG FATT [DIR/CEO]  CHIA SEONG FATT [SSH]  CHIA SEONG FOW [DIR/CEO]  CHIA SONG KUN [DIR/CEO]  CHIA SONG KUN [DIR/CEO]  MR CHIA SONG KUN [DIR/CEO]  MR CHIA LIK KHAI [DIR/CEO]  MR CHIA LIK KHAI [DIR/CEO]  DATUK SERI TAN CHEE SENG [DIR/CEO]  DATUK SERI TAN CHEE SENG [SSH]  AMCORP GROUP BERHAD [SSH]  CLEAR GOAL SDN BHD [SSH]  TAN SRI AZMAN HASHIM [SSH]  AMCORP GROUP BERHAD [SSH]  CLEAR GOAL SDN BHD [SSH]  TAN SRI AZMAN HASHIM [SSH]  AMCORP GROUP BERHAD [SSH]  CLEAR GOAL SDN BHD [SSH]  TAN SRI AZMAN HASHIM [SSH]  AMCORP GROUP BERHAD [SSH]  CLEAR GOAL SDN BHD [SSH]  TAN SRI AZMAN HASHIM [SSH]  AMCORP GROUP BERHAD [SSH]  CLEAR GOAL SDN BHD [SSH]  TAN SRI AZMAN HASHIM [SSH]  AMCORP GROUP BERHAD [SSH]  CLEAR GOAL SDN BHD [SSH]  TAN SRI AZMAN HASHIM [SSH]  AMCORP GROUP BERHAD [SSH]  CLEAR GOAL SDN BHD [SSH]  TAN SRI AZMAN HASHIM [SSH]  AMCORP GROUP BERHAD [SSH]  CLEAR GOAL SDN BHD [SSH]  TAN SRI AZMAN HASHIM [SSH]  MR NG SHIH FANG [SSH]  MR NG SHIH FANG [SSH]  MR NG SHIH FANG [SSH]  MR TEH CHEE HOE [SSH]  MR TEH CHEE HOE [SSH]	98 82 1,632 1,632 1,632 -2,260 -930 -64 -221 -807 -777 203 120 112 14 100 100 13 13 13 13 13 148 48 48 48 48 48 64 64 64 64 64 64 16,129 21,311 15,000	147,616 147,715 362,876 362,876 362,876 216,922 216,922 28,002 28,066 290,251 290,251 296,554 1,004,212 1,004,212 6,695 3,361 4,732 5,354 74,486 74,486 394,478 394,417 394,417 394,417 394,417	10.377 10.383 54.319 54.322 30.059 30.058 30.058 6.573 6.588 11.927 11.927 12.185 12.185 41.263 41.263 0.275 0.138 0.194 0.22 30.358 30.358 53.826 53.826
16 MAR 2023 - 16 MAR 2023 15 MAR 2023 - 15 MAR 2023 17 MAR 2023 - 17 MAR 2023 17 MAR 2023 - 17 MAR 2023 17 MAR 2023 - 17 MAR 2023 22 MAR 2023 - 22 MAR 2023 22 MAR 2023 - 22 MAR 2023 22 MAR 2023 - 22 MAR 2023 17 MAR 2023 - 17 MAR 2023 22 MAR 2023 - 22 MAR 2023 20 MAR 2023 - 20 MAR 2023 21 MAR 2023 - 16 MAR 2023 16 MAR 2023 - 16 MAR 2023 21 MAR 2023 - 21 MAR 2023 21 MAR 2023 - 21 MAR 2023 22 MAR 2023 - 22 MAR 2023 21 MAR 2023 - 21 MAR 2023 21 MAR 2023 - 21 MAR 2023 21 MAR 2023 - 21 MAR 2023 22 MAR 2023 - 22 MAR 2023 22 MAR 2023 - 22 MAR 2023	PPB PPB PPB PPB PPJACK PPJACK PPJACK PPJACK PTRANS PTRANS PTRANS PTRANS PWROOT QL	EMPLOYEES PROVIDENT FUND BOARD [SSH]  EMPLOYEES PROVIDENT FUND BOARD [SSH]  MADAM LEE KOOI LAN [SSH]  MR LIM BOON HUA [DIR/CEO]  MR LIM BOON HUA [SSH]  DATO' SRI CHEONG KONG FITT [DIR/CEO]  DATO' SRI CHEONG KONG FITT [SSH]  KUMPULAN WANG PERSARAAN (DIPERBADANKAN) [SSH]  KUMPULAN WANG PERSARAAN (DIPERBADANKAN) [SSH]  CHIA SEONG FATT [DIR/CEO]  CHIA SEONG FATT [SSH]  CHIA SEONG FOW [SSH]  CHIA SONG KUN [DIR/CEO]  CHIA SONG KUN [DIR/CEO]  CHIA SONG KUN [DIR/CEO]  MR CHEAH JUW TECK [DIR/CEO]  MR CHIA LIK KHAI [DIR/CEO]  MR CHIA SONG SWA [DIR/CEO]  DATUK SERI TAN CHEE SENG [DIR/CEO]  DATUK SERI TAN CHEE SENG [SSH]  AMCORP GROUP BERHAD [SSH]  CLEAR GOAL SDN BHD [SSH]  TAN SRI AZMAN HASHIM [SSH]  AMCORP GROUP BERHAD [SSH]  CLEAR GOAL SDN BHD [SSH]  CLEAR GOAL SDN BHD [SSH]  TAN SRI AZMAN HASHIM [SSH]  AMCORP GROUP BERHAD [SSH]  CLEAR GOAL SDN BHD [SSH]  CLEAR GOAL SDN BHD [SSH]  TAN SRI AZMAN HASHIM [SSH]  AMCORP GROUP BERHAD [SSH]  CLEAR GOAL SDN BHD [SSH]  TAN SRI AZMAN HASHIM [SSH]  AMCORP GROUP BERHAD [SSH]  CLEAR GOAL SDN BHD [SSH]  TAN SRI AZMAN HASHIM [SSH]  AMCORP GROUP BERHAD [SSH]  CLEAR GOAL SDN BHD [SSH]  TAN SRI AZMAN HASHIM [SSH]  MR OS SHIH FANG [SSH]  MR NG SHIH FANG [SSH]  MR TEH CHEE HOE [DIR/CEO]	98 82 1,632 1,632 1,632 -2,260 -930 -64 -221 -807 -777 203 120 112 14 100 100 13 13 13 13 148 48 48 48 48 48 48 48 48 48 48 48 48 4	147,616 147,715 362,876 362,876 362,876 216,922 216,922 28,002 28,066 290,251 290,251 296,554 1,004,212 1,004,212 6,695 3,361 4,732 5,354 74,486 74,486 394,478 394,417 394,417 394,417 394,417 394,417 429,813 68,536 26,311 27,141	10.377 10.383 54.319 54.322 30.059 30.058 30.058 6.573 6.588 11.927 11.927 12.185 12.185 41.263 41.263 0.275 0.138 0.194 0.22 30.358 30.358 53.828 53.828 53.828 53.826
16 MAR 2023 - 16 MAR 2023 15 MAR 2023 - 15 MAR 2023 17 MAR 2023 - 17 MAR 2023 17 MAR 2023 - 17 MAR 2023 17 MAR 2023 - 17 MAR 2023 22 MAR 2023 - 22 MAR 2023 22 MAR 2023 - 22 MAR 2023 22 MAR 2023 - 22 MAR 2023 17 MAR 2023 - 17 MAR 2023 22 MAR 2023 - 22 MAR 2023 20 MAR 2023 - 20 MAR 2023 21 MAR 2023 - 16 MAR 2023 21 MAR 2023 - 16 MAR 2023 21 MAR 2023 - 21 MAR 2023 22 MAR 2023 - 22 MAR 2023 22 MAR 2023 - 22 MAR 2023 21 MAR 2023 - 21 MAR 2023 21 MAR 2023 - 21 MAR 2023 22 MAR 2023 - 22 MAR 2023 22 MAR 2023 - 22 MAR 2023 20 MAR 2023 - 20 MAR 2023 21 MAR 2023 - 21 MAR 2023 22 MAR 2023 - 22 MAR 2023 22 MAR 2023 - 22 MAR 2023 22 MAR 2023 - 21 MAR 2023 21 MAR 2023 - 21 MAR 2023 22 MAR 2023 - 22 MAR 2023 22 MAR 2023 - 22 MAR 2023 22 MAR 2023 - 22 MAR 2023 22 MAR 2023 - 21 MAR 2023	PPB PPB PPB PPB PPB PPJACK PPJACK PPJACK PPJACK PTRANS PTRANS PTRANS PTRANS PWROOT QL	EMPLOYEES PROVIDENT FUND BOARD [SSH]  EMPLOYEES PROVIDENT FUND BOARD [SSH]  MADAM LEE KOOI LAN [SSH]  MR LIM BOON HUA [DIR/CEO]  MR LIM BOON HUA [SSH]  DATO' SRI CHEONG KONG FITT [DIR/CEO]  DATO' SRI CHEONG KONG FITT [SSH]  KUMPULAN WANG PERSARAAN (DIPERBADANKAN) [SSH]  KUMPULAN WANG PERSARAAN (DIPERBADANKAN) [SSH]  CHIA SEONG FATT [DIR/CEO]  CHIA SEONG FATT [SSH]  CHIA SEONG FOW [DIR/CEO]  CHIA SEONG FOW [SSH]  CHIA SONG KUN [DIR/CEO]  CHIA SONG KUN [DIR/CEO]  MR CHEAH JUW TECK [DIR/CEO]  MR CHIA LIK KHAI [DIR/CEO]  MR CHIA SONG SWA [DIR/CEO]  DATUK SERI TAN CHEE SENG [SSH]  AMCORP GROUP BERHAD [SSH]  CLEAR GOAL SDN BHD [SSH]  TAN SRI AZMAN HASHIM [SSH]  AMCORP GROUP BERHAD [SSH]  CLEAR GOAL SDN BHD [SSH]  TAN SRI AZMAN HASHIM [SSH]  AMCORP GROUP BERHAD [SSH]  CLEAR GOAL SDN BHD [SSH]  TAN SRI AZMAN HASHIM [SSH]  AMCORP GROUP BERHAD [SSH]  CLEAR GOAL SDN BHD [SSH]  TAN SRI AZMAN HASHIM [SSH]  AMCORP GROUP BERHAD [SSH]  CLEAR GOAL SDN BHD [SSH]  TAN SRI AZMAN HASHIM [SSH]  AMCORP GROUP BERHAD [SSH]  CLEAR GOAL SDN BHD [SSH]  TAN SRI AZMAN HASHIM [SSH]  AMCORP GROUP BERHAD [SSH]  TAN SRI AZMAN HASHIM [SSH]  MR CORP GROUP BERHAD [SSH]  CLEAR GOAL SDN BHD [SSH]  TAN SRI AZMAN HASHIM [SSH]  MR CORP GROUP BERHAD [SSH]  TAN SRI AZMAN HASHIM [SSH]  MR CORP GROUP BERHAD [SSH]  TAN SRI AZMAN HASHIM [SSH]  MR CORP GROUP BERHAD [SSH]  TAN SRI AZMAN HASHIM [SSH]  MR NG SHIH FANG [SSH]  MR TEH CHEE HOE [SSH]  MR TEH CHEE HOE [DIR/CEO]  MR LEONG SENG WUI [DIR/CEO]	98 82 1,632 1,632 1,632 -2,260 -930 -64 -221 -807 -805 -777 -777 203 120 112 14 100 100 13 13 13 13 13 148 48 48 48 48 48 48 48 48 48 48 48 48 4	147,616 147,715 362,876 362,876 362,876 216,922 216,922 226,002 28,066 290,251 296,554 296,554 1,004,212 1,004,212 1,004,212 6,695 3,361 4,732 5,354 74,486 74,486 394,478 394,417 394,417 394,417 394,417 394,417 394,417 394,417 394,417 394,417 394,417 394,417 394,417 394,417 394,417 394,417	10.377 10.383 54.319 54.322 30.059 30.058 30.058 6.573 6.588 11.927 11.927 12.185 41.263 41.263 41.263 0.275 0.138 0.194 0.22 30.358 30.358 53.828 53.828 53.828 53.826
16 MAR 2023 - 16 MAR 2023 15 MAR 2023 - 15 MAR 2023 17 MAR 2023 - 17 MAR 2023 17 MAR 2023 - 17 MAR 2023 22 MAR 2023 - 22 MAR 2023 22 MAR 2023 - 22 MAR 2023 22 MAR 2023 - 22 MAR 2023 20 MAR 2023 - 22 MAR 2023 17 MAR 2023 - 17 MAR 2023 22 MAR 2023 - 22 MAR 2023 20 MAR 2023 - 20 MAR 2023 21 MAR 2023 - 16 MAR 2023 21 MAR 2023 - 16 MAR 2023 21 MAR 2023 - 21 MAR 2023 22 MAR 2023 - 21 MAR 2023 21 MAR 2023 - 21 MAR 2023 22 MAR 2023 - 21 MAR 2023 21 MAR 2023 - 21 MAR 2023 22 MAR 2023 - 22 MAR 2023 22 MAR 2023 - 20 MAR 2023 20 MAR 2023 - 20 MAR 2023 21 MAR 2023 - 21 MAR 2023 22 MAR 2023 - 21 MAR 2023 21 MAR 2023 - 21 MAR 2023 22 MAR 2023 - 22 MAR 2023 22 MAR 2023 - 21 MAR 2023 21 MAR 2023 - 21 MAR 2023 22 MAR 2023 - 21 MAR 2023 21 MAR 2023 - 21 MAR 2023 22 MAR 2023 - 22 MAR 2023 22 MAR 2023 - 22 MAR 2023 22 MAR 2023 - 20 MAR 2023 20 MAR 2023 - 20 MAR 2023	PPB PPB PPB PPB PPJACK PPJACK PPJACK PPJACK PTRANS PTRANS PTRANS PTRANS PWROOT QL	EMPLOYEES PROVIDENT FUND BOARD [SSH]  EMPLOYEES PROVIDENT FUND BOARD [SSH]  MADAM LEE KOOI LAN [SSH]  MR LIM BOON HUA [DIR/CEO]  MR LIM BOON HUA [SSH]  DATO' SRI CHEONG KONG FITT [DIR/CEO]  DATO' SRI CHEONG KONG FITT [SSH]  KUMPULAN WANG PERSARAAN (DIPERBADANKAN) [SSH]  KUMPULAN WANG PERSARAAN (DIPERBADANKAN) [SSH]  CHIA SEONG FATT [DIR/CEO]  CHIA SEONG FATT [DIR/CEO]  CHIA SEONG FATT [DIR/CEO]  CHIA SEONG POW [DIR/CEO]  CHIA SONG KUN [SSH]  MR CHEAH JUW TECK [DIR/CEO]  MR CHIA LIK KHAI [DIR/CEO]  MR CHIA SONG SWA [DIR/CEO]  DATUK SERI TAN CHEE SENG [SSH]  AMCORP GROUP BERHAD [SSH]  CLEAR GOAL SDN BHD [SSH]  TAN SRI AZMAN HASHIM [SSH]  AMCORP GROUP BERHAD [SSH]  CEMPAKA EMPAYAR SDN BHD [SSH]  CLEAR GOAL SDN BHD [SSH]  TAN SRI AZMAN HASHIM [SSH]  AMCORP GROUP BERHAD [SSH]  CLEAR GOAL SDN BHD [SSH]  TAN SRI AZMAN HASHIM [SSH]  AMCORP GROUP BERHAD [SSH]  CLEAR GOAL SDN BHD [SSH]  TAN SRI AZMAN HASHIM [SSH]  AMCORP GROUP BERHAD [SSH]  CLEAR GOAL SDN BHD [SSH]  TAN SRI AZMAN HASHIM [SSH]  AMCORP GROUP BERHAD [SSH]  TAN SRI AZMAN HASHIM [SSH]  AMCORP GROUP BERHAD [SSH]  CLEAR GOAL SDN BHD [SSH]  TAN SRI AZMAN HASHIM [SSH]  MR CHEH CHEE HOE [SSH]  MR TEH CHEE HOE [SSH]  MR TEH CHEE HOE [SSH]  MR TEH CHEE HOE [DIR/CEO]  MR LEONG SENG WUI [DIR/CEO]  MR SEE HAN LIONG [SSH]	98 82 1,632 1,632 1,632 -2,260 -930 -64 -221 -807 -805 -777 -777 203 120 112 14 100 100 13 13 13 13 48 48 48 48 48 48 64 64 64 64 64 64 64 64 64 64 64 64 64	147,616 147,715 362,876 362,876 362,876 216,922 216,922 226,002 28,006 290,251 290,251 296,554 1,004,212 1,004,212 1,004,212 1,004,213 4,732 5,354 74,486 74,486 394,478 394,417 394,417 394,417 394,417 429,813 68,536 26,311 27,141 118,945	10.377 10.383 54.319 54.322 54.322 30.059 30.058 6.573 6.588 11.927 11.927 12.185 41.263 41.263 41.263 41.263 41.263 30.358 53.828 53.828 53.828 53.828 53.826 53.826 53.826 53.826 53.826 53.826 53.826 53.827 53.828 53.828 53.828 53.828 53.828 53.828 53.828 53.828 53.828 53.828 53.828 53.826 53.826 53.826 53.826 53.826 53.826 53.826 53.826 53.826 53.826 53.827 53.82

Notice Period is 19 Mare	h – 25 Marc	h 2023			
Effective Change Date	Stock Name	Buyer/ Seller Name [Classification]	Bought / (Sold) ['000]	No. of Shares After Trade ['000]	
21 MAR 2023 - 21 MAR 2023	RHBBANK	EMPLOYEES PROVIDENT FUND BOARD [SSH]	-2,783	<b>Total</b> 1,728,100	% Held 40.686
22 MAR 2023 - 22 MAR 2023	RHBBANK	KUMPULAN WANG PERSARAAN (DIPERBADANKAN) [SSH]	1,000	243,847	5.741
20 MAR 2023 - 20 MAR 2023	RHBBANK	EMPLOYEES PROVIDENT FUND BOARD [SSH]	2,900	1,730,883	40.752
21 MAR 2023 - 21 MAR 2023	RHBBANK	KUMPULAN WANG PERSARAAN (DIPERBADANKAN) [SSH]	1,000	242,847	5.718
17 MAR 2023 - 17 MAR 2023	RHBBANK	EMPLOYEES PROVIDENT FUND BOARD [SSH]	-79	1727983	40.684
20 MAR 2023 - 20 MAR 2023	RHBBANK	KUMPULAN WANG PERSARAAN (DIPERBADANKAN) [SSH]	-390	241,847	5.694
16 MAR 2023 - 16 MAR 2023 15 MAR 2023 - 15 MAR 2023	RHBBANK	EMPLOYEES PROVIDENT FUND BOARD [SSH]	3,000 -1,545	1,728,061	40.685
17 MAR 2023 - 17 MAR 2023	SAMCHEM	EMPLOYEES PROVIDENT FUND BOARD [SSH]  NG AI RENE [DIR/CEO]	200	1,725,061 2,557	0.47
22 MAR 2023 - 22 MAR 2023	SANCY	MR PRABUDDHA KUMAR PRONOB CHAKRAVERTTY [DIR/	20	462,986	68.17
22 MAR 2023 - 22 MAR 2023	SANCY	CEO]  MR PRABUDDHA KUMAR PRONOB CHAKRAVERTTY [SSH]	20	462,986	68.17
02 DEC 2022 - 02 DEC 2022	SANCY	MR PRABUDDHA KUMAR PRONOB CHAKRAVERTTY [DIR/	-41,572	462,966	68.16
		CEO]			
02 DEC 2022 - 02 DEC 2022 02 DEC 2022 - 02 DEC 2022	SANCY	MR PRABUDDHA KUMAR PRONOB CHAKRAVERTTY [SSH]  TAN SRI DATO' SERI SHAHRIL BIN SHAMSUDDIN [DIR/CEO]	-41,572 85	462,966 137,589	68.16
02 DEC 2022 - 02 DEC 2022	SANCY	TAN SRI DATO' SERI SHAHRIL BIN SHAMSUDDIN [SSH]	85	137,589	20.26
28 OCT 2022 - 28 OCT 2022	SANCY	BROTHERS CAPITAL SDN. BHD. [SSH]	1,669	69586	10.25
28 OCT 2022 - 28 OCT 2022	SANCY	DATO' SHAHRIMAN BIN SHAMSUDDIN [SSH]	1,669	69586	10.25
28 OCT 2022 - 28 OCT 2022	SANCY	SAPURA CAPITAL SDN. BHD. [SSH]	1,669	69586	10.25
28 OCT 2022 - 28 OCT 2022	SANCY	SAPURA HOLDINGS SDN. BHD. [SSH]	1,669	69,586	10.25
20 OCT 2022 - 20 OCT 2022 20 OCT 2022 - 20 OCT 2022	SANCY	DR IZHAR BIN CHE MEE [DIR/CEO]  DR IZHAR BIN CHE MEE [SSH]	-308,266 308,266	308,266 308,266	45.39 45.39
20 OCT 2022 - 20 OCT 2022 20 OCT 2022 - 20 OCT 2022	SANCY	SANCY CONSULTING SDN. BHD. [SSH]	308,266	308,266	45.39
20 OCT 2022 - 20 OCT 2022	SANCY	SANCY HOLDINGS SDN. BHD. [SSH]	155,000	155,000	22.82
20 MAR 2023 - 21 MAR 2023	SCIENTX	MR LIM PENG CHEONG [DIR/CEO]	740	842,583	54.323
20 MAR 2023 - 21 MAR 2023	SCIENTX	MR LIM PENG CHEONG [SSH]	740	836,565	53.935
20 MAR 2023 - 21 MAR 2023	SCIENTX	MR LIM PENG JIN [DIR/CEO]	740	888,907	57.309
20 MAR 2023 - 21 MAR 2023	SCIENTX	MR LIM PENG JIN [SSH]	740	888,815	57.303
20 MAR 2023 - 21 MAR 2023 17 MAR 2023 - 17 MAR 2023	SCIENTX	SCIENTEX INFINITY SDN BHD [SSH]  MR LIM PENG CHEONG [DIR/CEO]	740 450	704,611 841,843	45.428 54.275
17 MAR 2023 - 17 MAR 2023	SCIENTX	MR LIM PENG CHEONG [SSH]	450	835,825	53.887
17 MAR 2023 - 17 MAR 2023	SCIENTX	MR LIM PENG JIN [DIR/CEO]	450	888,167	57.261
17 MAR 2023 - 17 MAR 2023	SCIENTX	MR LIM PENG JIN [SSH]	450	888,075	57.255
17 MAR 2023 - 17 MAR 2023	SCIENTX	SCIENTEX INFINITY SDN BHD [SSH]	450	703,871	45.38
16 MAR 2023 - 16 MAR 2023	SCIENTX	MR ANG KIM SWEE [DIR/CEO]	40	900	0.058
16 MAR 2023 - 16 MAR 2023 16 MAR 2023 - 16 MAR 2023	SCOMNET	MADAM WU HUEFCHUNG [DIR/CEO]  MADAM WU HUEFCHUNG [SSH]	20	433,134	56.758 56.758
16 MAR 2023 - 16 MAR 2023	SCOMNET	MR HSUEH CHIH-YU [DIR/CEO]	20	433134	56.758
16 MAR 2023 - 16 MAR 2023	SCOMNET	MR HSUEH CHIH-YU [SSH]	20	433134	56.758
16 MAR 2023 - 16 MAR 2023	SCOMNET	MR SHIUE JONG-ZONE A.K.A JAMES SHIUE [SSH]	20	433134	56.757
16 MAR 2023 - 16 MAR 2023	SCOMNET	MR SHIUE JONG-ZONE A.K.A. JAMES SHIUE [DIR/CEO]	20	433134	56.757
16 MAR 2023 - 16 MAR 2023	SCOMNET	MR SHIUE JYH-JEH @ JERRY [SSH]	20	438567	57.47
16 MAR 2023 - 16 MAR 2023 16 MAR 2023 - 16 MAR 2023	SCOMNET	MR WU CHUNG-JUNG [DIR/CEO]  MR WU CHUNG-JUNG [SSH]	20	433134	56.757 56.757
22 MAR 2023 - 22 MAR 2023	SEM	TAN SRI DATO' SERI VINCENT TAN CHEE YIOUN [SSH]	-5,000	323567	29.149
21 MAR 2023 - 21 MAR 2023	SEM	HQZ CREDIT SDN. BHD. [SSH]	-7,162	56677	5.106
21 MAR 2023 - 21 MAR 2023	SEM	TAN SRI DATO' SERI VINCENT TAN CHEE YIOUN [SSH]	-7,162	328567	29.6
21 MAR 2023 - 21 MAR 2023	SEM	VISTA MERANTI SDN. BHD. [SSH]	-7,162	56677	5.106
20 MAR 2023 - 20 MAR 2023	SFPTECH	DATO' HAMZAH BIN MOHD SALLEH [DIR/CEO]	20	320	0.041
21 MAR 2023 - 21 MAR 2023 17 MAR 2023 - 20 MAR 2023	SIME	KUMPULAN WANG PERSARAAN (DIPERBADANKAN) [SSH]  AMANAHRAYA TRUSTEES BERHAD - AMANAH SAHAM	-6,845	536268 2563765	7.868 37.616
17 WAN 2020 - 20 WAN 2020	SINIE	BUMIPUTERA [SSH]	-0,043	2303703	37.010
17 MAR 2023 - 17 MAR 2023	SIME	KUMPULAN WANG PERSARAAN (DIPERBADANKAN) [SSH]	883	536068	7.865
14 MAR 2023 - 14 MAR 2023	SIME	AMANAHRAYA TRUSTEES BERHAD - AMANAH SAHAM BUMIPUTERA [SSH]	-43	2570610	37.717
14 MAR 2023 - 14 MAR 2023	SIME	EMPLOYEES PROVIDENT FUND BOARD [SSH]	1,058	900853	13.219
21 MAR 2023 - 21 MAR 2023	SIMEPLT	EMPLOYEES PROVIDENT FUND BOARD [SSH]	221	993381	14.364
20 MAR 2023 - 20 MAR 2023 17 MAR 2023 - 17 MAR 2023	SIMEPLT	EMPLOYEES PROVIDENT FUND BOARD [SSH]  EMPLOYEES PROVIDENT FUND BOARD [SSH]	1,081 56	993161 992080	14.361
15 MAR 2023 - 16 MAR 2023	SIMEPLI	EMPLOYEES PROVIDENT FUND BOARD [SSH]  EMPLOYEES PROVIDENT FUND BOARD [SSH]	1,167	992080	14.345
14 MAR 2023 - 14 MAR 2023	SIMEPLT	EMPLOYEES PROVIDENT FUND BOARD [SSH]	1,000	990857	14.328
09 NOV 2022 - 09 NOV 2022	SJC	CIMB ISLAMIC TRUSTEE BERHAD [SSH]	12,245	16327	8.41
21 MAR 2023 - 21 MAR 2023	SKPRES	EMPLOYEES PROVIDENT FUND BOARD [SSH]	237	104203	6.67
20 MAR 2023 - 20 MAR 2023	SKPRES	EMPLOYEES PROVIDENT FUND BOARD [SSH]	41	103966	6.654
16 MAR 2023 - 16 MAR 2023 15 MAR 2023 - 15 MAR 2023	SKPRES	EMPLOYEES PROVIDENT FUND BOARD [SSH]  EMPLOYEES PROVIDENT FUND BOARD [SSH]	747	103926	6.652
17 MAR 2023 - 17 MAR 2023	SPRITZER	DATIN CHUA SHOK TIM @ CHUA SIOK HOON [SSH]	10	107507	50.508
17 MAR 2023 - 17 MAR 2023	SPRITZER	DATO'LIM A HENG @ LIM KOK CHEONG DPMP JSM JP [SSH]	10	107507	50.508
17 MAR 2023 - 17 MAR 2023	SPRITZER	DATO' LIM A HENG @ LIM KOK CHEONG [DIR/CEO]	10	107507	50.508
17 MAR 2023 - 17 MAR 2023	SPRITZER	LANGIT MAKMUR SDN. BHD. [SSH]	10	67078	31.514
17 MAR 2023 - 17 MAR 2023	SPRITZER	UNIKAMPAR CREDIT AND LEASING SDN. BHD. [SSH]	10	89889	42.231
17 MAR 2023 - 17 MAR 2023	SPRITZER	UNIYELEE SDN. BHD. [SSH]	10	89889	42.231
17 MAR 2023 - 17 MAR 2023	SPRITZER	YEE LEE CORPORATION BHD. [SSH]	10	67078	31.514
17 MAR 2023 - 17 MAR 2023 17 MAR 2023 - 17 MAR 2023	SPRITZER SPRITZER	YEE LEE ORGANIZATION BHD. [SSH] YELETA HOLDINGS SDN. BHD. [SSH]	10	89889 89889	42.231 42.231
17 MAR 2023 - 17 MAR 2023	SPRITZER	YOUNG WEI HOLDINGS SDN. BHD. [SSH]	10	89889	42.231
20 MAR 2023 - 20 MAR 2023	SPSETIA	EMPLOYEES PROVIDENT FUND BOARD [SSH]	350	238915	5.862
17 MAR 2023 - 17 MAR 2023	SPSETIA	EMPLOYEES PROVIDENT FUND BOARD [SSH]	1,000	237465	5.827
16 MAR 2023 - 16 MAR 2023	SPSETIA	EMPLOYEES PROVIDENT FUND BOARD [SSH]	1,369	236465	5.802
15 MAR 2023 - 15 MAR 2023	SPSETIA	EMPLOYEES PROVIDENT FUND BOARD [SSH]	529	235096	5.769

## **INSIDER ACTIVITY**



Notice Period is 19 Mar		h 2023			
Effective Change Date	Stock Name	Buyer/ Seller Name [Classification]	Bought / (Sold) ['000]	No. of Shares After Trade ['000]	
	Nume		Total	Total	% Held
22 MAR 2023 - 22 MAR 2023	STAR	AMANAHRAYA TRUSTEES BERHAD - AMANAH SAHAM BUMIPUTERA [SSH]		42000	5.795
21 MAR 2023 - 21 MAR 2023	STAR	AMANAHRAYA TRUSTEES BERHAD - AMANAH SAHAM BUMIPUTERA [SSH]	-250	42550	5.871
20 MAR 2023 - 20 MAR 2023	STAR	MALAYSIAN CHINESE ASSOCIATION [SSH]	400	327861 45.	
20 MAR 2023 - 20 MAR 2023	STAR	AMANAHRAYA TRUSTEES BERHAD - AMANAH SAHAM BUMIPUTERA [SSH]	-200	42800	5.905
16 MAR 2023 - 16 MAR 2023	STAR	AMANAHRAYA TRUSTEES BERHAD - AMANAH SAHAM BUMIPUTERA [SSH]	-250	0 43000 5.9	
16 MAR 2023 - 17 MAR 2023	STAR	MALAYSIAN CHINESE ASSOCIATION [SSH]	893	327461	45.182
21 MAR 2023 - 21 MAR 2023	SUNCON	EMPLOYEES PROVIDENT FUND BOARD [SSH]	50	124535	9.659
20 MAR 2023 - 20 MAR 2023	SUNCON	EMPLOYEES PROVIDENT FUND BOARD [SSH]	71	124485	9.655
16 MAR 2023 - 16 MAR 2023	SUNCON	EMPLOYEES PROVIDENT FUND BOARD [SSH]	165	124414	9.649
15 MAR 2023 - 15 MAR 2023	SUNCON	EMPLOYEES PROVIDENT FUND BOARD [SSH]	7	124274	9.638
21 MAR 2023 - 21 MAR 2023	SUNMOW	MR KONG CHIONG MIEW [DIR/CEO]	-3,600	106415	45.488
21 MAR 2023 - 21 MAR 2023	SUNMOW	MR KONG CHIONG MIEW [SSH]	-3,600	106415	45.488
21 MAR 2023 - 21 MAR 2023	SUNMOW	MR LEE YEW CHEN [DIR/CEO]	3,600	22594	9.658
21 MAR 2023 - 21 MAR 2023	SUNMOW	MR LEE YEW CHEN [SSH]	3,600	22594	9.658
22 MAR 2023 - 22 MAR 2023	SUPERLN	MR LIN PO-CHIH [DIR/CEO]	4,000	4330	2.73
23 MAR 2023 - 23 MAR 2023	TAANN	DATO WONG KUO HEA [DIR/CEO]	63	132794	30.148
23 MAR 2023 - 23 MAR 2023	TAANN	DATO WONG KUO HEA [SSH]	63	128984	29.283
			32	132732	
22 MAR 2023 - 22 MAR 2023	TAANN	DATO WONG KUO HEA [DIR/CEO]			30.134
22 MAR 2023 - 22 MAR 2023	TAANN	DATO WONG KUO HEA [SSH]	32	128922	29.269
21 MAR 2023 - 21 MAR 2023	TAFI	DATO' SRI ANDREW LIM ENG GUAN [DIR/CEO]	180	208864	55.047
21 MAR 2023 - 21 MAR 2023	TAFI	DATO' SRI ANDREW LIM ENG GUAN [SSH]	180	208864	55.047
21 MAR 2023 - 22 MAR 2023	TAFI	DATO' SRI ONG CHEE KEAN [DIR/CEO]	46	835	0.22
20 MAR 2023 - 20 MAR 2023	TAFI	DATO' SRI WONG SZE CHIEN [DIR/CEO]	150	207588	54.711
20 MAR 2023 - 20 MAR 2023	TAFI	DATO' SRI WONG SZE CHIEN [SSH]	150	207588	54.711
21 MAR 2023 - 21 MAR 2023	TENAGA	EMPLOYEES PROVIDENT FUND BOARD [SSH]	476	476 926638 16.	
20 MAR 2023 - 20 MAR 2023	TENAGA	EMPLOYEES PROVIDENT FUND BOARD [SSH]	276	926161	16.1
20 MAR 2023 - 20 MAR 2023	TENAGA	KUMPULAN WANG PERSARAAN (DIPERBADANKAN) [SSH]	-367	425182	7.39
22 MAR 2023 - 22 MAR 2023 TEXCYCL		CAN CYCLE SDN. BHD. [SSH]	-5,000	91008	35.524
22 MAR 2023 - 22 MAR 2023	TEXCYCL	HO SIEW CHEONG [DIR/CEO]	-5,000	97849	38.194
22 MAR 2023 - 22 MAR 2023	TEXCYCL	HO SIEW CHEONG [SSH]	-5,000	97849	38.194
22 MAR 2023 - 22 MAR 2023	TEXCYCL	HO SIEW CHOONG [DIR/CEO]	-5,000	106056	41.398
22 MAR 2023 - 22 MAR 2023	TEXCYCL	HO SIEW CHOONG [SSH]	-5,000	106056	41.398
22 MAR 2023 - 22 MAR 2023	TEXCYCL	HO SIEW WENG [DIR/CEO]	-5,000	95392	37.235
22 MAR 2023 - 22 MAR 2023	TEXCYCL	HO SIEW WENG [SSH]	-5,000	95392	37.235
22 MAR 2023 - 22 MAR 2023	TEXCYCL	PERIASAMY A/L SINAKALAI [DIR/CEO]	-5,000	104078	40.626
22 MAR 2023 - 22 MAR 2023	TEXCYCL	PERIASAMY A/L SINAKALAI [SSH]	-5,000	104078	40.626
16 MAR 2023 - 16 MAR 2023	TEXCYCL	CAN CYCLE SDN. BHD. [SSH]	-5,000	96008	37.475
16 MAR 2023 - 16 MAR 2023	TEXCYCL	HO SIEW CHEONG [DIR/CEO]	-5,000	102849	40.145
16 MAR 2023 - 16 MAR 2023	TEXCYCL	HO SIEW CHEONG [SSH]	-5,000	102849	40.145
16 MAR 2023 - 16 MAR 2023	TEXCYCL	HO SIEW CHOONG [DIR/CEO]	-5,000	111056	43.35
16 MAR 2023 - 16 MAR 2023	TEXCYCL	HO SIEW CHOONG [SSH]	-5,000	111056	43.35
16 MAR 2023 - 16 MAR 2023	TEXCYCL	HO SIEW WENG [DIR/CEO]	-5,000	100392	39.187
16 MAR 2023 - 16 MAR 2023	TEXCYCL	HO SIEW WENG [SIN/CEO]	-5,000	100392	39.187
16 MAR 2023 - 16 MAR 2023	TEXCYCL	PERIASAMY A/L SINAKALAI [DIR/CEO]	-5,000	100392	42.577
16 MAR 2023 - 16 MAR 2023	TEXCYCL	PERIASAMY A/L SINAKALAI [SIN/CEO]	-5,000	109078	42.577
17 MAR 2023 - 17 MAR 2023	TGUAN	DATO' ANG POON CHUAN [DIR/CEO]	-5,000	3660	0.935
17 MAR 2023 - 17 MAR 2023	TGUAN	DATO' ANG POON KHIM [DIR/CEO]	150	4074	1.041
23 MAR 2023 - 23 MAR 2023	TIMECOM	KUMPULAN WANG PERSARAAN (DIPERBADANKAN) ("KWAP") [SSH]			5.599
		KUMPULAN WANG PERSARAAN (DIPERBADANKAN) ("KWAP") [SSH]	62	102777	5.59
17 MAR 2023 - 17 MAR 2023	TIMECOM	KUMPULAN WANG PERSARAAN (DIPERBADANKAN) ("KWAP") [SSH]	-127	102715	5.587
20 MAR 2023 - 20 MAR 2023	TJSETIA	MR WEE BENG CHUAN [DIR/CEO]	6	705	0.223
16 MAR 2023 - 16 MAR 2023	TM	EMPLOYEE PROVIDENT FUND BOARD (EPF BOARD) [SSH]	601	646310	16.91
15 MAR 2023 - 15 MAR 2023	TM	EMPLOYEE PROVIDENT FUND BOARD (EPF BOARD) [SSH]	1,038	645695	16.894

Notice Period is 19 March – 25 March 2023							
Effective Change Date Stock Name		Buyer/ Seller Name [Classification]	Bought / (Sold) ['000]	No. of Shares After Trade ['000]			
			Total	Total	% Held		
02 MAR 2023 - 02 MAR 2023	TOCEAN	ENCIK MUHAMMAD HARIZ BIN MOHD NADZMI [SSH]	14,716	14716	22.61		
16 MAR 2023 - 16 MAR 2023	TRC	DATO RICHARD KHOO TENG SAN [DIR/CEO]	21	11239	2.38		
17 MAR 2023 - 17 MAR 2023	TROP	MR DION TAN YONG CHIEN [DIR/CEO]		8400	2.205		
17 MAR 2023 - 17 MAR 2023	TROP	TAN SRI DATO' TAN CHEE SING [DIR/CEO] -8		302551	79.42		
16 MAR 2023 - 17 MAR 2023	TWL	DATIN SEK CHIAN NEE [DIR/CEO]	-15,765	1165560	29.035		
16 MAR 2023 - 17 MAR 2023	TWL	DATIN SEK CHIAN NEE [SSH]	-15,765	1165560	29.035		
16 MAR 2023 - 17 MAR 2023	TWL	DATO' TAN WEI LIAN [DIR/CEO]	-15,765	1165560	29.036		
16 MAR 2023 - 17 MAR 2023	TWL	DATO' TAN WEI LIAN [SSH]	-15,765	1165560	29.036		
16 MAR 2023 - 17 MAR 2023	TWL	MISS TAN LEE CHIN [DIR/CEO]	-15,765	1165560	29.035		
16 MAR 2023 - 17 MAR 2023	TWL	MISS TAN LEE CHIN [SSH]	-15,765	1165560	29.035		
16 MAR 2023 - 17 MAR 2023	TWL	TWL CAPITAL BERHAD [SSH]	-15,765	1165560	29.035		
20 MAR 2023 - 20 MAR 2023	UCHITEC	EMPLOYEES PROVIDENT FUND BOARD [SSH]	-19	24021	5.268		
16 MAR 2023 - 16 MAR 2023	UCHITEC	EMPLOYEES PROVIDENT FUND BOARD [SSH]	-132	24040	5.272		
20 MAR 2023 - 20 MAR 2023	UMW	EMPLOYEES PROVIDENT FUND BOARD [SSH]	286	114264	9.78		
17 MAR 2023 - 17 MAR 2023	UMW	EMPLOYEES PROVIDENT FUND BOARD [SSH]	-114	113978	9.756		
16 MAR 2023 - 16 MAR 2023	UMW	EMPLOYEES PROVIDENT FUND BOARD [SSH]	-56	114092	9.766		
15 MAR 2023 - 15 MAR 2023	UMW	EMPLOYEES PROVIDENT FUND BOARD [SSH]	-128	114143	9.77		
21 MAR 2023 - 21 MAR 2023	UTDPLT	EMPLOYEES PROVIDENT FUND BOARD [SSH]	-15	36895	8.895		
17 MAR 2023 - 17 MAR 2023	UTDPLT	EMPLOYEES PROVIDENT FUND BOARD [SSH]	147	36910	8.899		
16 MAR 2023 - 16 MAR 2023	UTDPLT	EMPLOYEES PROVIDENT FUND BOARD [SSH]	-140	36764	8.863		
20 MAR 2023 - 20 MAR 2023	uwc	EMPLOYEES PROVIDENT FUND BOARD [SSH]	24	74637	6.775		
20 MAR 2023 - 21 MAR 2023	VERSATL	MR LIM AH CHAI [SSH]	1,813	107042	38.216		
20 MAR 2023 - 21 MAR 2023	VERSATL	MR LIM AH CHUAN [SSH]	1,813	107042	38.216		
20 MAR 2023 - 21 MAR 2023	VERSATL	MR LIM CHOU BU [SSH]	1,813	107042	38.216		
20 MAR 2023 - 21 MAR 2023	VERSATL	NSK TRADING SDN BHD [SSH]	1,813	107042	38.216		
17 MAR 2023 - 17 MAR 2023	VERSATL	MR LIM AH CHAI [SSH]	120	105228	37.568		
17 MAR 2023 - 17 MAR 2023	VERSATL	MR LIM AH CHUAN [SSH]	120	105228	37.568		
17 MAR 2023 - 17 MAR 2023	VERSATL	MR LIM CHOU BU [SSH]	120	105228	37.568		
17 MAR 2023 - 17 MAR 2023	VERSATL	NSK TRADING SDN BHD [SSH]	120	105228	37.568		
23 MAR 2023 - 23 MAR 2023	vs	KUMPULAN WANG PERSARAAAN [SSH]	2,000	343085	8.917		
16 MAR 2023 - 16 MAR 2023	VSTECS	VSTECS HOLDINGS (SINGAPORE) LIMITED [SSH]	83	155019	43.477		
16 MAR 2023 - 16 MAR 2023	VSTECS	VSTECS HOLDINGS LIMITED [SSH]	83	155019	43.477		
22 MAR 2023 - 23 MAR 2023	WIDAD	TAN SRI MUHAMMAD IKMAL OPAT BIN ABDULLAH [SSH]	-11,660	1408209	49.677		
20 MAR 2023 - 21 MAR 2023	WIDAD	TAN SRI MUHAMMAD IKMAL OPAT BIN ABDULLAH [SSH]	8,203	1419869	50.089		
23 MAR 2023 - 23 MAR 2023	YINSON	KUMPULAN WANG PERSARAAN (DIPERBADANKAN) [SSH]	-38	190542	6.555		
21 MAR 2023 - 21 MAR 2023	YINSON	EMPLOYEES PROVIDENT FUND BOARD [SSH]	711	496977	17.099		
22 MAR 2023 - 22 MAR 2023	YINSON	KUMPULAN WANG PERSARAAN (DIPERBADANKAN) [SSH]	-209	190580	6.557		
		, /· /			17.074		
20 MAR 2023 - 20 MAR 2023	YINSON	EMPLOYEES PROVIDENT FUND BOARD [SSH]	1,721	496266			
21 MAR 2023 - 21 MAR 2023	YINSON	KUMPULAN WANG PERSARAAN (DIPERBADANKAN) [SSH]	-162	190789	6.564		
17 MAR 2023 - 17 MAR 2023	YINSON	EMPLOYEES PROVIDENT FUND BOARD [SSH]	2,674	494545	17.015		
20 MAR 2023 - 20 MAR 2023	YINSON	KUMPULAN WANG PERSARAAN (DIPERBADANKAN) [SSH]	-243	190951	6.57		
16 MAR 2023 - 16 MAR 2023	YINSON	EMPLOYEES PROVIDENT FUND BOARD [SSH]	1,168	491871	16.923		
15 MAR 2023 - 15 MAR 2023	YINSON	EMPLOYEES PROVIDENT FUND BOARD [SSH]	-4,903	490703	16.883		
20 MAR 2023 - 20 MAR 2023	YTL	EMPLOYEES PROVIDENT FUND BOARD [SSH]	-100	566748	5.169		
17 MAR 2023 - 17 MAR 2023	YTLPOWR	EMPLOYEES PROVIDENT FUND BOARD [SSH]	450	439017	5.419		
20 MAR 2023 - 20 MAR 2023	ZENTECH	DATO' ZHANG LI [DIR/CEO]	54,906	277683	10.963		
20 MAR 2023 - 20 MAR 2023	ZENTECH	DATO' ZHANG LI [SSH]	54,906	277683	10.963		
20 MAR 2023 - 20 MAR 2023	ZENTECH	MR ZHANG YANG [DIR/CEO]	52,806	277683	10.963		
20 MAR 2023 - 20 MAR 2023	ZENTECH	MR ZHANG YANG [SSH]	52,806	277683	10.963		
20 MAR 2023 - 20 MAR 2023	ZEN- TECH-WB	DATO' ZHANG LI [DIR/CEO]	54,906	18455	1.902		
20 MAR 2023 - 20 MAR 2023	ZEN- TECH-WB	MR ZHANG YANG [DIR/CEO]	52,806	18455	1.902		

**Disclaimer:** The Information in Insider Activity is extracted from <a href="https://www.shareinvestor.com/fundamental/insider\_trades">www.shareinvestor.com/fundamental/insider\_trades</a>. The information on this page is provided as a service to readers. It does not constitute financial advice and/or any investment recommendations. We assume no liability for damages resulting from or arising out of the use of such information. Whilst every effort is made to ensure accuracy, the information presented is not the official record of shareholder fillings. Readers are advised to read the original fillings on the Bursa Malaysia website at www.bursamalaysia.com



Learn how to identify Hot Stocks using Technical Analysis (TA) and Fundamental Analysis (FA)

SIGN UP FOR Invest

IT'S FREE!!!

**Clickhere** 





Via email, every Friday.



The Board of Directors of Gamuda Berhad (GAMUDA) is pleased to announce its acquisition of Winchester House London, the current UK headquarters of Deutsche Bank AG in the United Kingdom, in partnership with

Castleforge Partners Limited, a leading UK-based real estate private equity investor. The Proposed Acquisition is part of Gamuda Land's Quick-Turnaround-Projects strategy, which aims to build a regional portfolio of real estate projects with high internal rate of return, with investment timeframes of 5 years or less. Quick-Turnaround-Project is sector-agnostic and seeks to capitalise on strong demand, proprietary and off-market deals with value-add potential. The QTP strategy is intended to diversify the portfolio, maximise returns on capital, and grow Gamuda Land's geographical presence beyond Malaysia. Subsequent to the Proposed Acquisition, Winchester House London will be refurbished and upgraded into a best-in-class, toprated environmentally sustainable ESG office space catering to global or multinational financial institutions, legal firms, and mega-tech corporations. Gamuda intends to dispose of this investment, by the 5th year or prior, after locking in strong pre-lease arrangements by quality tenants.



The Board of Directors of Pentamaster Corporation Berhad (PENTA) wishes to announce that Pentamaster Technology (M) Sdn. Bhd., a wholly-owned subsidiary of Pentamaster International Limited, which in

turn is a subsidiary of Pentamaster Corporation Berhad, has established a wholly foreign-owned limited liability company in Germany, namely Pentamaster Automation (Germany) GmbH.

Pentamaster Automation Germany is a limited liability company established pursuant to the provisions of the German Act on Limited Liability Companies. The application for the Establishment was filed on 21 March 2023 and PAG was subsequently incorporated on 29 March



2023. The principal activity of PAG involves design and development, production and sales of automated test equipment, factory automation system and other handling solutions as well as providing technical consulting services and other related support services.

The establishment of PAG is part of the Group's expansion plan to broaden its geographical footprint into Europe region and the share capital of PAG is Euro 25,000.



PT Resources Holdings Berhad (PTRB) announced on 28 March 2023 that the Company's revenue increased 32.0% to RM115.4 million for the third quarter ended 31 January 2023 compared with RM87.4 million in the corresponding quarter of the previous financial year.

For the quarter under review, the Company's gross profit gained 58.1% to RM15.3 million compared with RM9.6 million in 3Q FY2022 while profit before tax decreased by 55.4% to RM2.1 million. On a segmental basis, the processing and trading of frozen seafood products business contributed revenue of RM108.8 million in 3Q FY2023 while the trading of other products business contributed revenue of RM6.6 million. By geographical market, Malaysia contributed revenue of RM57.7 million while overseas markets comprising China and Saudi Arabia contributed revenue of RM57.7 million.

For the nine months ended 31 January 2023, the Company's revenue increased 29.3% to RM356.1 million compared with RM275.4 million in 9M FY2022. Gross Profit increased 35.6% to RM42.3 million in 9M FY2023 compared with RM31.2 million in the corresponding period of the previous financial year while PBT increased 7.5% to RM18.3 million compared with RM17.0 million. For the 9M FY2023, there was also an 84.0% increase in administrative expenses to RM23.9 million due to one-off expenses resulting from listing expenses of RM4.0 million, an unrealised loss of RM4.6 million from foreign exchange volatility in 3Q FY2023 and, increase in staff costs of RM1.3 million.

The information in the Investor Relations page is extracted from individual companies' announcements in www.bursamalaysia.com. The information on this page is provided as a service to readers. We assume no liability for damages resulting from or arising out of the use of such information. Whilst every effort is made to ensure accuracy, the information presented has been simplified for your reading pleasure. Readers are advised to read the original and complete filings on the Bursa Malaysia website at https://www.bursamalaysia.com/market\_information/announcements/company\_announcement



Salcon Berhad (SALCON) wishes to announce that Nusantara Megajuta Sdn Bhd, a whollyowned subsidiary of Salcon Development Sdn Bhd which in turn is a wholly-owned

subsidiary of Salcon has on 24 March 2023 entered into a Joint Venture Agreement with Exsim Kebun Teh Sdn Bhd [formerly known as Exsim Hills (Sabah) Sdn Bhd] to undertake a multiple phased mixed-use development consisting of service apartments and retail units on two pieces of 99 years' leasehold lands owned by Nusantara Megajuta Sdn Bhd upon the terms and conditions stipulated in the JVA.



**Sarawak Consolidated Industries** Berhad (SCIB) today announced that the Company's wholly owned subsidiary, SCIB Industrialised Building System Sdn. Bhd. has

been awarded an engineering, procurement, construction and commissioning subcontract valued at RM16.8 million from Majestika Sdn. Bhd. Majestika, the main contractor for the project, awarded the EPCC subcontract to SCIBIBS with a duration of 14 months for the construction of a school, Sekolah Kebangsaan Tambay, in Kota Samarahan, Sarawak.

Our strengths and focus on small-to-mid-sized rural infrastructure projects have enabled us to build a strong portfolio that we can leverage on when seeking such projects. SCIB offers EPCC services that are supported by our manufacturing arm, which is the leading precast concrete and IBS manufacturer in East Malaysia. We are actively pursuing projects for dilapidated schools in Sarawak and Sabah, which have been allocated RM920 million. This is on top of bidding for projects in both states, which have been allocated RM5.6 billion and RM6.5 billion respectively under the re-tabled Budget 2023. The Company's share price as of 28 March 2023 is 0.125 sen with a market capitalisation of RM72.8 million. SCIB has an order book of RM388 million as of March 2023.



ShareInvestor is a technology based company with a focus on Internet media and we have operations in Malaysia, Singapore and Thailand.

We are the market leader in providing a combination of market data, analysis and news on various platforms to traders and investors.

Our websites include <u>www.shareinvestor.com</u> and <u>www.bursastation.com</u>. More information about our products and services can be found at www.shareinvestorholdings.com

We're looking for Drupal Developers who will be in charge of front-end development and backend/module development. This role requires expertise in PHP, HTML, CSS, JS, and an eye for design aesthetics. The candidates should be familiar and have a passion working with content management systems.

Interested candidates are encouraged to apply with full resume, present and expected salary and a recent photograph. Please send these to <a href="https://hr.my@shareinvestor.com">hr.my@shareinvestor.com</a> for processing. ShareInvestor regrets that only shortlisted candidates shall be notified.

# Drupal Developers (2 vacancies)

#### Job Responsibilities:

- Active participation in all UI / UX decisions
- Contribute actively to the continuous development and maintenance of development projects
- Enhance Drupal development quality
- Provide solutions to issues and suggestions for improvements.
- Designing and implementing new features to the system
- Ensuring optimal performance

#### **Required Skills:**

- At least 3 years of Drupal Theming and Front-End Development experience
- Proficient in PHP, HTML5/XHTML, CSS, Javascript, jQuery, AJAX, XML, Json
- Good Diploma/Degree in Computer Science/Computer Engineering.
- Experience working with Drupal's main modules, such as CTools, Views, Rules, Webform, and so on
- Ability to create custom Drupal modules
- Strong troubleshooting skills to fix bugs

#### **Benefits:**

- Career & growth opportunities
- Interesting projects
- Medical Insurance
- Incentives

# Ruby on Rails Developer (1 vacancy)

#### Job Responsibilities:

- Develop quality web-based software modules on schedule with a focus on Ruby and Ruby on Rails applications.
- Explore and utilize the latest web-based technologies.
- Document design specifications, logic concepts and module description.
- Maintain and enhance existing web-based applications.

#### **Required Skills:**

- Experience in web-based programming/scripting is essential. Candidate must be able to explain clearly technical aspects of his/her past experiences and projects.
- Passion for programming and desire to learn new languages like Go.
- Good Diploma/Degree in Computer Science/Computer Engineering.
- · Able to work well in a team and be able to follow documentation and coding standards.
- Knowledge in any of the following would be an added advantage
  - Ruby and Ruby on Rails Framework
  - Javascript and jQuery library
  - Go
  - Perl

Application Developer (C++/STL) (1 vacancy)

#### Job Responsibilities

- Deliver quality software modules on schedule.
- Document design specifications, conceptions, module description.
- Maintain and enhance existing applications.

#### Required Skills:

- Passion for programming and desire to learn.
- Good Diploma/Degree in Computer Science/Computer Engineering.
- Skills in C++ is essential.
- Experience with Visual Studio, networking stack and Golang would be an advantage.
- Proactive, resourceful and self-motivated with strong analytical skills.
- Good interpersonal, written and communication skills.
- Able to work with little supervision.

Junior **Market** Data Support **Specialist**  As a Junior Market Data Support Specialist, you will be involved in reviewing, analysing and collecting accurate and timely financial information on listed companies for our market data information services.

#### **Job Responsibilities**

- Collect, compute and analyse relevant financial data of listed companies, organise and present them on the company portal, in timely manner, for the consumption by our subscribers and our corporate clients
- Capture corporate events / actions and translate them to adjustments of impacted financial data
- Research, evaluate, propose new solutions or recommendations for adhoc project requirements that are related to the financial data or the financial fundamentals of listed companies
- Provide support to users' queries related to financial information displayed on our platforms
- Perform any other duties assigned from time to time, including rare occasions of working during weekends

#### Required Skills

- Minimum academic qualification: Diploma in any finance-related discipline
- Knowledge of basic accounting and financial terms is required
- Flair for data precision / accuracy / quality / thoroughness plus strict adherence to structured data process and timeline is a must
- Proficient in Microsoft Excel
- Team player with pleasant personality
- Proficient in English, oral and written.

Fresh graduates are welcome to apply.