A Weekly e-Publication by SHAREINVESTOR.com



- 03 LEADERBOARD
- 05 SHARIAH HOT STOCKS
- 06 COMPANY SPOTLIGHT
- 08 SHARIAH MOMENTUM UP STOCKS
- 10 NON SHARIAH HOT STOCKS
- 12 UP TRENDING STOCKS

- 14 VALUE STOCKS
- 16 GROWTH STOCKS
- 17 DIVIDEND STOCKS
- 18 BROKERS' CALL
- 19 LONG COMPANIES
- 21 MARKET SENTIMENTS

- 27 REGIONAL MARKETS
- 28 FROM THE OBSERVER
- 33 INSIDER ACTIVITY
- **37 INVESTOR RELATIONS**
- 40 CAREERS AT SHAREINVESTOR



Invest with Knowledge

MARKET DATA ANALYTICS & EDITORIAL

Market Data Analyst Nickson Aw nickson.aw@shareinvestor.com

MARKETING COMMUNICATIONS

Marcomm Manager Danny Ng danny.ng@shareinvestor.com Marcomm Executive Farah Azwani farah.azwani@shareinvestor.com

CREATIVE & DESIGN

Manager	I	Andric See
Asst. Manager		Ivy Yap
Web Developer	1	Nurul Atiqah
		Aiman Jasmin
		Izwan Rusli

IT APPS

Project Manager | Amir Yusoff Sr. Software Engineer Software Engineer | Lian Kok Keong

FINANCE, ADMIN & HR

Manager Sn. Accounts Executive | Jessie Ho Accounts Assistant

SHAREINVESTOR HOLDINGS

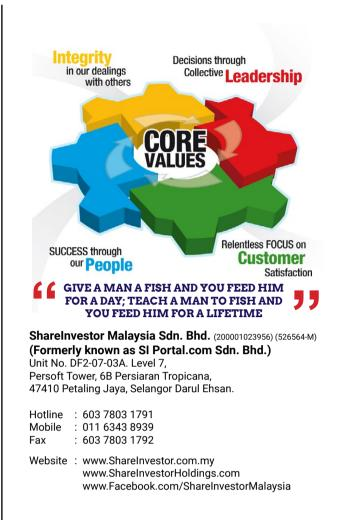
- Chairman Group CEO Group COO Group CFO
- | Patrick Daniel Christopher Lee Lim Dau Hee

Mohd. Qasem

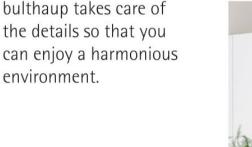
| Shireen Goh

| Ng Jin Yng

Teo Siew May



ADVERTISEMENT ENQUIRY



XTRA The Gardens Mall, Mid Valley City 2nd flr unit 236+237 kitchen@xtrafurniture.com xtrafurniture.com/bulthaup fb.com/bulthaupmalaysia

CORPORATE

Director

Elizabeth Tan

Online IR

Manager Letticia Wong

Manager

Sharon Lee

Account Manager

Heidee Ahmad

Coordinator

Watie Nordin

& EDITORIAL

Edward Stanislaus

edward@shareinvestor.com

SALES & MARKETING

elizabeth.tan@shareinvestor.com

letticia.wong@shareinvestor.com

sharon.lee@shareinvestor.com

MARKET DATA ANALYTICS

(marketdata.my@shareinvestor.com)

heidee.ahmad@shareinvestor.com

watie.nordin@shareinvestor.com

Silas Emmanuel Joseph

silas.joseph@shareinvestor.com

MARKET DATA ANALYTICS

Market Data & Media Coordinator

Advertising & Sponsorship Sales

Managing Director (Malaysia) & Publisher





bulthaup

LEADERBOARD

3

www.shareinvestor.com - market data at your fingertips



ShareInvestor WebPro (www.shareinvestor.com/my) Prices > Stock Prices > Bursa > click Stocks tab

- mouse over Ranking > select Top Active > all Shariah stocks are denoted with an [S] > mouse over Column Layout > select Edit Customs > select Name > select Volume > select Last Done Price > Mouse Over Column Layout > select Custom
- mouse over Ranking > select Top Turnover > all Shariah stocks are denoted with an [S] > mouse over Column Layout > select Edit Customs > select Name > select Last Done Price > select Value > Mouse Over Column Layout > select Custom

Shariah Top Actives (as at Yesterday)

Name	Price (RM)	Volume
MTRONIC [S]	0.020	3,749,689
VELESTO [S]	0.105	2,437,742
SNS [S]	0.300	1,242,396
TOPGLOV [S]	0.785	616,418
AIMFLEX [S]	0.150	350,765
SFPTECH [S]	1.550	339,432
MYEG [S]	0.845	324,075
TANCO [S]	0.310	291,582
DNEX [S]	0.825	277,718
NWP [S]	0.240	247,963

Top Gainers (over 5 Trading days as at Yesterday)

Name	Price (RM)	Change (RM)
SAM	4.990	+0.580
IMASPRO	4.990	+0.570
RAPID	13.660	+0.520
PMBTECH	4.340	+0.440
HARISON	6.500	+0.370
KOTRA	4.420	+0.320
F&N	22.260	+0.260
SFPTECH	1.550	+0.240
MI	1.340	+0.230
HLCAP	6.250	+0.210

Top Losers (over 5 Trading days as at Yesterday)

Name	Price (RM)	Change (RM)
NESTLE	130.700	-2.300
PANAMY	25.320	-1.200
BKAWAN	22.220	-0.780
TAANN	3.680	-0.540
PETDAG	21.000	-0.520
РРВ	16.460	-0.480
PMETAL	4.620	-0.370
UTDPLT	14.880	-0.320
PCHEM	8.700	-0.300
PETGAS	16.840	-0.260

- mouse over Ranking > select Top Gainers (Over 5 Trading Days) > mouse over Column Layout > select Edit Customs
 select Name > select Last Done Price > select 5 Days Change > select 5 Days % Change > Mouse Over Column Layout > select Custom
- mouse over Ranking > select Top Losers (Over 5 Trading Days)
- 5. mouse over Ranking > select Top % Gainers (Over 5 Trading Days)
- 6. mouse over Ranking > select Top % Losers (Over 5 Trading Days)

Name	Price (RM)	Value (RM)
PCHEM [S]	8.700	54,212,729
SFPTECH [S]	1.550	52,578,729
TOPGLOV [S]	0.785	48,679,509
SNS [S]	0.300	36,283,869
MYEG [S]	0.845	27,614,629
KLK [S]	22.080	27,204,830
GAMUDA [S]	3.890	26,002,221
HARTA [S]	1.640	25,651,468
VELESTO [S]	0.105	24,765,016
PMETAL [S]	4.620	24,500,153

Shariah Top Turnover (as at Yesterday)

Top % Gainers (over 5 Trading days as at Yesterday)

Name	Price (RM)	Change (%)
CLOUD	0.095	+58.33
GOCEAN	0.015	+50.00
MNC	0.015	+50.00
DESTINI	0.090	+38.46
КНЈВ	0.280	+36.59
FOCUS	0.020	+33.33
LYC	0.220	+33.33
PASUKGB	0.020	+33.33
SCOMIES	0.020	+33.33
ORGABIO	0.415	+29.69

Top % Losers	(over 5	Trading	days a	s at Y	(esterday)
--------------	---------	---------	--------	--------	------------

Name	Price (RM)	Change (%)
MTRONIC	0.020	-66.67
KGROUP	0.005	-50.00
ANZO	0.010	-33.33
AT	0.010	-33.33
DOLPHIN	0.020	-20.00
G3	0.025	-16.67
KOMARK	0.050	-16.67
PMHLDG	0.050	-16.67
SERBADK	0.025	-16.67
TFP	0.050	-16.67

Disclaimer: The information on this page is provided as a service to readers. It does not constitute financial advice and/or any investment recommendations. Past performance is not indicative of future results. We assume no liability for damages resulting from or arising out of the use of such information. It would be best if you did your own research to make your personal investment decisions wisely or consult a licenced investment advisor.





Purnell Asia Tel.:+65.9817.3378 Email:sales.sg@purnellwatches.com @ Purnell_Official www.purnellwatches.com



SHARIAH HOT STOCKS

Price & Volume Distribution Charts (as at Yesterday)

DEFINITION: Shariah compliant stocks with Technical Analysis showing 5-days & 10-days Moving Average Price below Yesterday's Close over past 3 days and with Volume Spike.

CHART GUIDE: Volume Distribution Chart is a statistical interpretation of the current sentiment on each stock in graphical format. The highest bar categorized as >150k is likely to be traded by institutions or super dealers, while the lowest bar categorized as <15k usually represents retail investors. "Buy Up" refers to more buyers snatching up the lots queued at selling price. "Sell Down" refers to sellers selling their shares to the buying queue



A. Criteria > click Add Criteria

TA)>select BURSA>add criteria

• Technical Analysis Conditions tab select (i) Moving Average Below Close (ii) Volume Spike

ShareInvestor WebPro > Screener > Market Screener (FA &

- Fundamental Analysis Conditions tab >select (iii) Revenue
 Prices & Other Conditions tab > select (iv) Is Shariah Compliant Technical Analysis Conditions tab select (v) Moving Average
- Below Close
- Technical Analysis Conditions tab select (vii) Moving Average
- Below Close

B. Conditions (Criteria Filters)

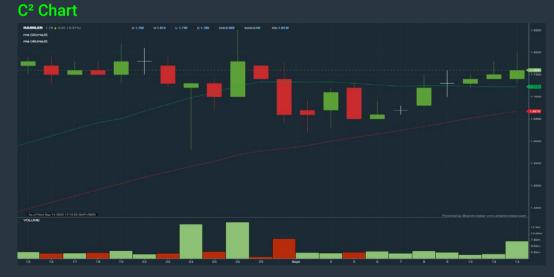
- 1. Moving Average Below Close select (MA) type (5) below close price for type (3) days
- 2. Volume Spike Volume type (1) greater than type (5) days average 3. Revenue ("000) - select (more than) type (1) for the past select (1)
- financial year(s) 4. Is Shariah Compliant – select Yes
- 5. Moving Average Below Close select (MA) type (10) below close
- price for type (3) days
- Last Done Price select (more than) type (0.3) 7. Moving Average Below Close - select (EMA) type (5) below close
- price for type (3) days
- > click Save Template > Create New Template type (Shariah Hot Stocks) > click Create
 - > click Save Template as > select Shariah Hot Stocks >
 - > click Screen Now (may take a few minutes) > Sort By: Select (Vol) Select (Desc)
 - > Mouse over stock name > Charts > click C² Charts or Volume Distribution

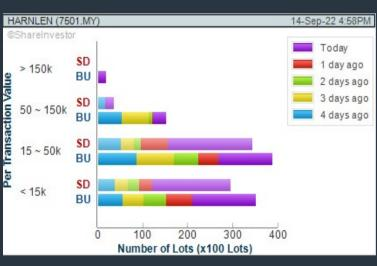
SFP TECH HOLDINGS BERHAD (0251) C² Chart



Transaction Value 2 days ago 3 days ago SD 50~150k 4 days ago BU SD 15~50k BU Per SD < 15k BU 1000 2000 3000 0 Number of Lots (x100 Lots)

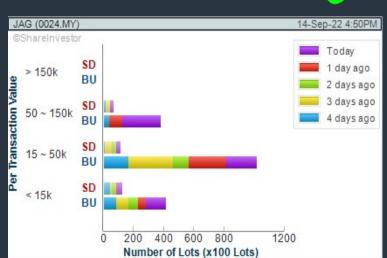
HARN LEN CORPORATION BERHAD (7501)





JAG BERHAD (0024)



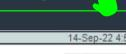


Analysis SFPTECH (0251.MY) 14-Sep-22 4:59PM SD > 150k BU



Analysis

Analysis



TUTORIAL VIDEO

Today

1 day ago

Invest |5

Technical Analysis

COMPANY SPOTLIGHT

COMPANY BACKGROUND

Short Term Return

10 Days

20 Days

0.005

0.005

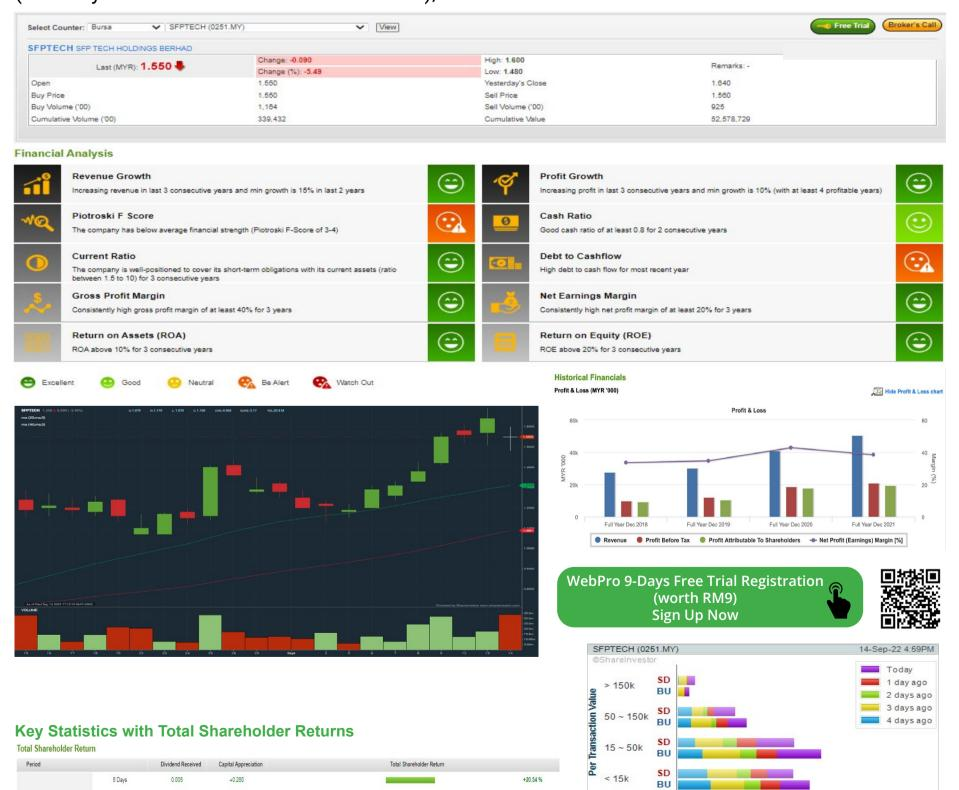
+0.270

+0.340

SFP Tech Holdings Berhad is an engineering supporting service provider with automated equipment solutions that provide customized integrated engineering setup solutions. The Company provides integrated factory and automation equipment, precision Computer Numerical Control (CNC) machining, customized sheet metal fabrication, and mechanical and integrated modular assembly. The Company serves the electrical and electronics industry, electronics manufacturing services (EMS), general manufacturing, solar photovoltaic, semiconductor, automotive, and disk drive peripherals. Its subsidiary, SFP Automation (formerly known as EST Exhibit Automation),



specializes in customized automation engineering solutions and integration to complete factory production lines setup.



Disclaimer: The information on this page is provided as a service to readers. It does not constitute financial advice and/or any investment recommendations. Past performance is not indicative of future results. We assume no liability for damages resulting from or arising out of the use of such information. It would be best if you did your own research to make your personal investment decisions wisely or consult a licenced investment advisor.

+21.48 %

+28.51 %

1000

2000

3000





From all of us at



SHARIAH MOMENTUM UP STOCKS

Price & Volume Distribution Charts (as at Yesterday)

DEFINITION: Shariah compliant stocks with Technical Analysis showing Bullish Momentum and Price Uptrend. The share price closed at the highest price yesterday. The typical price was higher than the previous day's typical price.

CHART GUIDE: Volume Distribution Chart is a statistical interpretation of the current sentiment on each stock in graphical format. The highest bar categorized as >150k is likely to be traded by institutions or super dealers, while the lowest bar categorized as <15k usually represents retail investors. "Buy Up" refers to more buyers snatching up the lots queued at selling price. "Sell Down" refers to sellers selling their shares to the buying queue.



ShareInvestor WebPro > Screener > Market Screener (FA & TA)>select BURSA>add criteria A. Criteria

> click Add Criteria Fundamental Analysis Conditions tab >select (i) Revenue Technical Analysis Conditions tab select (ii) Average Volume

- Prices & Other Conditions tab > select (iii) Last Done Price Prices & Other Conditions tab > select (iii) Is Shariah Compliant
- Technical Analysis Conditions tab select (v) RSI Overbought Technical Analysis Conditions tab select (vi) Moving Average
- Below Close
- Technical Analysis Conditions tab select (vii) CCI Overbought

B. Conditions (Criteria Filters)

- 1. Revenue ("000) select (more than) type (1) for the past select (1) financial year(s)
- 2. Average Volume type (1) days average volume greater than type (10000) lots
- 3. Last Done Price select (more than) type (0.3)
- 4. Is Shariah Compliant select Yes 5. RSI Overbought select RSI 1 above 99 for 1 days
- 6. Moving Average Below Close select (MA) type (10) below close
- price for type (1) days 7. CCI Overbought - select CCI (2) above (0) for (1) days
- > click Save Template > Create New Template type (Shariah Momentum Up Stocks) > click Create
- click Save Template as > select Shariah Momentum

Invest

- Up Stocks > click Save click Screen Now (may take a few minutes)
- Sort By: Select (Vol) Select (Desc)
- or Volume Distribution

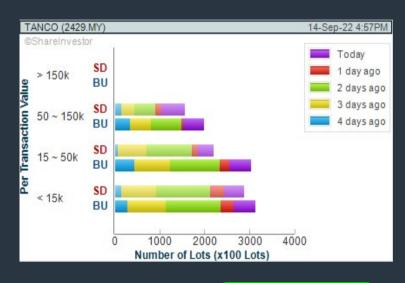
Analysis

Analysis

Analysis

TANCO HOLDINGS BERHAD (2429) C² Chart



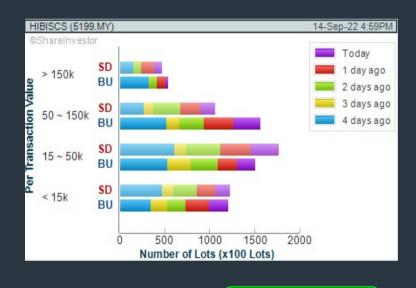


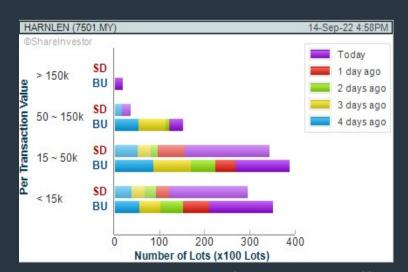
HIBISCUS PETROLEUM BERHAD (5199) C² Chart



HARN LEN CORPORATION BERHAD (7501) C² Chart







Disclaimer: The information on this page is provided as a service to readers. It does not constitute financial advice and/or any investment recommendations. Past performance is not indicative of future

Technical Analysis

8

SHARE INVESSION

Invest

22 August 2022 – 30 September 2022

ENJOY

when you Subscribe, Renew or Extend

Coupon Code MYMERDEKA22



Valid for 12 months subscriptions only

NON SHARIAH HOT STOCK

Price & Volume Distribution Charts (as at Yesterday)

DEFINITION: Stocks with Technical Analysis showing 5-days & 10-days Moving Average Price below Close over past 1 days and with Volume Spike

CHART GUIDE: Volume Distribution Chart is a statistical interpretation of the current sentiment on each stock in graphical format. The highest bar categorized as >150k is likely to be traded by institutions or super dealers, while the lowest bar categorized as <15k usually represents retail investors. "Buy Up" refers to more buyers snatching up the lots queued at selling price. "Sell Down" refers to sellers selling their shares to the buying queue.



select BURSA > add criteria A. Criteria

> click Add Criteria

 Technical Analysis Conditions tab select (i) Moving Average Below Close (ii) Volume Spike • Fundamental Ánalysis Conditions tab >select (iii) Revenue Prices & Other Conditions tab > select (iv) Is Shariah Compliant Technical Analysis Conditions tab select (v) Moving Average **Below Close** • Prices & Other Conditions tab > select (vi) Last Done Price

ShareInvestor WebPro > Screener > Market Screener (FA & TA) >

 Technical Analysis Conditions tab select (vii) Moving Average Below Close

B. Conditions (Criteria Filters)

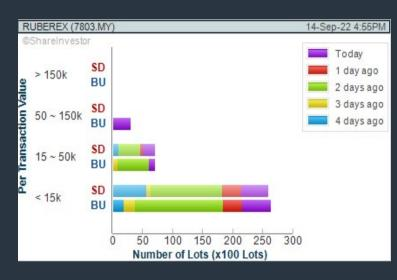
- . Moving Average Below Close select (MA) type (5) below close price for type (3) days 2. Volume Spike - Volume type (1) greater than type (5) days average
- 3. Revenue ("000) select (more than) type (1) for the past select (1) financial year(s)
- 4. Is Shariah Compliant select NO 5. Moving Average Below Close - select (MA) type (10) below close
- price for type (1) days 6. Last Done Price - select (more than) type (0.3)
 7. Moving Average Below Close - select (EMA) type (5) below close
- price for type (1) days

> click Save Template > Create New Template type (Non-Shariah Hot Stocks) > click Create

- Stocks > click Save
- Sort By: Select (Vol) Select (Desc)
- or Volume Distribution

RUBBEREX CORPORATION (M) BERHAD (7803)

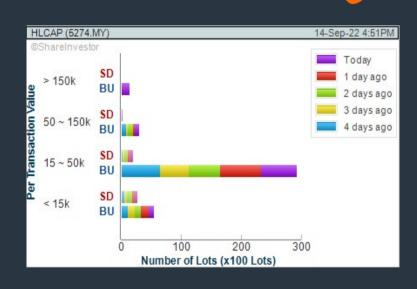




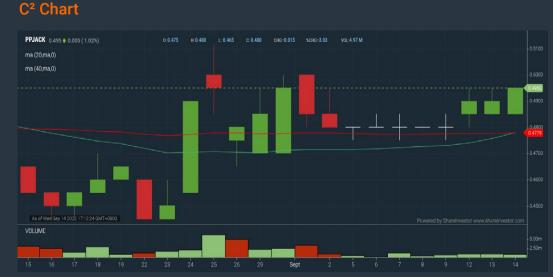
HONG LEONG CAPITAL BERHAD (5274)

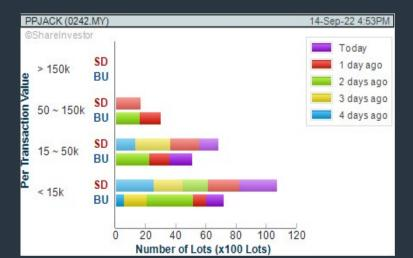
C² Chart



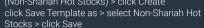


PAPPAJACK BERHAD (0242)





Disclaimer: The information on this page is provided as a service to readers. It does not constitute financial advice and/or any investment recommendations. Past performance is not indicative of future



Invest |10

Technical Analysis

- Mouse over stock name > Charts > click C² Charts tab

Analysis

Analysis

Analysis







Color is the essence of light, and light is the essence of life.

 \times

Felipe Pantone



Archibald Anniversary Limited Edition

Pelle Frau[®] Impact Less leather



X-TRA FURNITURE SDN BHD

The Gardens Mall, Mid Valley City, Lot S-236 & 237, 2nd floor, Lingkaran Syed Putra, 59200 Kuala Lumpur +603 2282 9088 | living@xtrafurniture.com www.xtrafurniture.com



Archibald | designed by Jean-Marie Massaud

poltronafrau.com

UP TRENDING STOCKS

THURSDAY SEPT 15, 2022

Technical Analysis

Price & Volume Distribution Charts (Over 5 trading days as at Yesterday)

DEFINITION: Stocks with Technical Analysis showing Bullish Momentum and Price Uptrend

CHART GUIDE: Volume Distribution Chart is a statistical interpretation of the current sentiment on each stock in graphical format. The highest bar categorized as >150k is likely to be traded by institutions or super dealers, while the lowest bar categorized as <15k usually represents retail investors. "Buy Up" refers to more buyers snatching up the lots queued at selling price. "Sell Down" refers to sellers selling their shares to the buying queue.



ShareInvestor WebPro > Screener > Market Screener (FA & TA) > select BURSA > add criteria A. Criteria > click Add Criteria

Fundamental Analysis Conditions tab >select (i) Revenue
Technical Analysis Conditions tab select (ii) Moving Average Below Close
Technical Analysis Conditions tab select (iii) Average Volume
Prices & Other Conditions tab > select (iv) Last Done Price
Technical Analysis Conditions tab select (v) Moving Average

Below Close

 Technical Analysis Conditions tab select (v) Moving Average
 Bullish Crossover

- B. Conditions 1. Revenue - select (more than) type (1) for the past select (1) financial year(s)
- Moving Average Below Close select (MA) type (20) below close price for type (1) days
 Average Volume - type (5) days average volume type (10000) lots
- 4. Last Done Price select (more than) type (0.3) 5. Moving Average Below Close - select (MA) type (10) below close price for type (1) days

6. Moving Average Bullish Crossover - select (MA) type (5) crossed above select (MA) type (10) > click Save Template > Create New Template type (Non-Shariah Up-Trending Stocks) > click Create Click Save Template As > select Non-Shariah Up Trending Stocks > click Save

> click Screen Now (may take a few minutes) Sort By: Select (Vol) Select (Desc)

Mouse over stock name > Charts > click C² Charts tab or Volume Distribution

Analysis

Analysis

Analysis

CYPARK RESOURCES BERHAD (5184) C² Chart



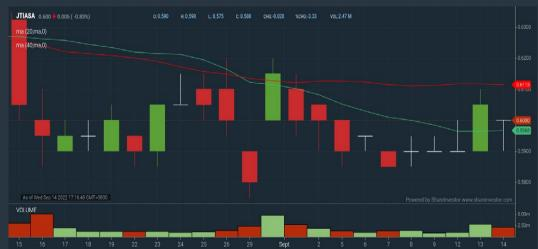
MR D.I.Y. GROUP (M) BERHAD (5296)

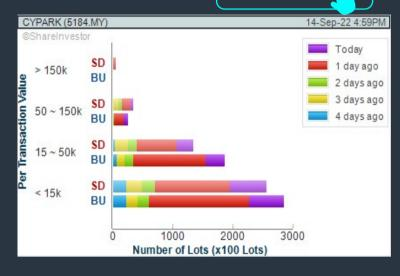
C² Chart



JAYA TIASA HOLDINGS BERHAD (4383)

C² Chart









Disclaimer: The information on this page is provided as a service to readers. It does not constitute financial advice and/or any investment recommendations. Past performance is not indicative of future results. We assume no liability for damages resulting from or arising out of the use of such information. It would be best if you did your own research to make your personal investment decisions wisely or consult a licenced investment advisor.

OFF



HARI
BALAYSIANALAYSIA<

22 August 2022 – 30 September 2022

when you Subscribe, Renew or Extend

Coupon Code MYMERDEKA22

ENJOY



Valid for 12 months subscriptions only

VALUE STOCKS

Price & Total Shareholder Return (as at Yesterday)

DEFINITION: Share price of a company trading at a lower price as compared to its fundamentals (FA) such as financial performance and dividend, allowing it to be attractive to value investors.

CHART GUIDE: Total Shareholder Return (TSR) combines share price appreciation and dividend distributions paid to show the total return to the shareholder expressed as a percentage.



ShareInvestor WebPro > Screener > Market Screener (FA & TA) > select BURSA > add criteria A. Criteria

> click Add Criteria · Fundamental Analysis Conditions tab (i) Price Earnings Ratio Fundamental Analysis Conditions tab >select (ii) CAGR of Net Earn-

• Fundamental Analysis Conditions tab >select (iii) Net Debt To Equity • Fundamental Analysis Conditions tab >select (iv) Return On Equity

B. Conditions

- 1. Price Earnings Ratio select (less than) type (15) times now 2. CAGR of Net Earnings - select (more than) type (10) % for the
- past type (3) financial year(s)
- 3. Net Debt To Equity select (less than) type (1) for the past
- select (1) financial year(s) 4. Return On Equity (ROE) - select (more than) type (10) % for the past select (1) financial year(s)

Term Return

Retur

> click Save Template > Create New Template type (Value Stock) > click Create > click Save Template as > select Value Companies >

Invest |14

Fundamental Analysis

- click Save > click Screen Now (may take a few minutes)
- > Mouse over stock name > Factsheet > looking for
- Total Shareholder Return

Analysis

THREE-A RESOURCES BERHAD (0012) C² Chart



AGESON BERHAD (7145)

C² Chart



ANCOM NYLEX BERHAD (4758)

C² Chart



Period		Dividend Received	Capital Appreciation	Total Shareholder Return	
	5 Days	-	-0.020		-2.16
Short Term Return	10 Days	(1)	+0.010	1 A 4	+1.12
	20 Days	-	+0.045	_	+5.23
Medium Term Return	3 Months		+0.045		+5.23
	6 Months		+0.020	-	+2.26
	1 Year	0.030	-0.077	-	-4.79
Long Term Return	2 Years	0.052	+0 106		+19.7
	3 Yoars	0.072	+0.067	_	+16.55
	5 Years	0.110	-0.216	_	-9.46
Annualised Return	Annualised		1.7.1		-1.97



2 Years -1 688 3 Years -1.761 -1 688 5 Years Annualised

Analysis

-83.03 %

-83.62 %

-83.03 %

-29.86 %

Period		Dividend Capital Received Appreciation		Total Shareholder Return	
	5 Days	-	-0.035	1	-3.65 %
Short Term Return	10 Days		-0.005		-0.54 %
	20 Days	-	-0.085	1	-8.42 %
Medium Term Return	3 Months		-0.035	I	-3.65 %
	6 Months		0.218		-19.07 %
	1 Year		+0.412	-	+80.31 %
	2 Years	-	+0.653	_	+240.07 %
Long Term Return	3 Years		+0.774	-	+512.58 %
	5 Years	•	+0.715		+340.48 9
Annualised Return	Annualised	-			+34.52 %

Disclaimer: The information on this page is provided as a service to readers. It does not constitute financial advice and/or any investment recommendations. Past performance is not indicative of future

Stock Scanning

Technical Analysis

 (TA) Market Scanner
 Fundamental Analysis
 (FA) Market Scanner

Monitoring

→Portfolio
 →Stock Alerts
 →Price Spread
 Calculator

Market Data

Professional

Invest |15

THURSDAY SEPT 15, 2022

BURSASTATION

→Equities
→Derivatives

Charts

 →Intraday Charts
 →Interactive Charts
 →Historical Charts
 →Volume Distribution Charts Be The Intelligent Investor

Analyse.

Scan.

Chart.

Fundamentals

→Factsheets
 →Financials
 →Insider Trades



Price Movements

- →Streaming Prices
- →Time & Sales
- →Trade Summary Matrix
- →Quote Movements
- →5 Levels Market Depth
- Historical Price Download

Brought to you as a collaborative effort by ShareInvestor and Bursa Malaysia, **BursaStation Professional** is designed with you, the user, in mind, as a user-friendly yet full of powerful features that will appeal to investors/traders who need instant access to fundamental, technical, and trading data, anytime, anywhere. **BursaStation Professional** is a state-of-the-art Stock Market Tracker with Charting Software that places in your hands the power to make better investment decisions.

CLICK HERE TO START YOUR 14-DAYS FREE TRIAL

<u>GROWTH STOCKS</u>

A.Criteria

Price & Total Shareholder Return (as at Yesterday)

DEFINITION: Company revenue is growing and making good quality of earnings with positive Free Cash Flow.

CHART GUIDE: Total Shareholder Return (TSR) combines share price appreciation and distributions paid to show the total return to the shareholder expressed as a percentage.



ShareInvestor WebPro > Screener > Market Screener (FA & TA) > select BURSA > add criteria

- 1.Fundamental Analysis Conditions tab >select (i) Free Cash Flow, (ii) Revenue Growth, (iii) Gross Profit (Earnings) Margin, (iv) Quality of Earnings, (v) Total Shareholder Returns,
- > click Add Criteria 2. Fundamental Analysis Conditions tab >select (vi) Total Shareholder Returns > click Add Criteria
- **B.Conditions (Criteria Filters)**
- 1.Free Cash Flow select (more than) type (1) for the past select (1) financial year(s) 2.Revenue Growth - select (more than) type (1) for the past select (1)
- financial year(s) 3.Gross Profit (Earnings) Margin - select (more than) type (30) % for the past select (1) financial year(s)
- 4. Quality of Earnings select (more than) type (1) for the past select (1) financial year(s) 5.Total Shareholder Return - – select (more than) type (5) % for the

INNO (6262.MY)

- past select (3) financial year(s) 6.Total Shareholder Return – select (more than) type (5) % for the
- past select (5) financial year(s)
- > click Save Template > Create New Template type (Growth Companies) > click Create
- > click Save Template as > select Growth Companies > click Save

Invest |16

Fundamental Analysis

- > click Screen Now (may take a few minutes) > Sort By: Select (Revenue Growth) Select (Desc) > Mouse over stock name > Factsheet > looking for **Total Shareholder Return**
 - Analysis



DNEX (4456, MY) Period Dividend Capital **Total Shareholder Return** Received Appreciatio 5 Days 10 Days -0.035 -4.07 % 20 Davs -0.070 -7.82 % 3 Months -0.085 -9.34 % -9.67 % Term Return 6 Months 0.006 -0.095 +13.06 % 1 Year 0.006 +0.090 +0.625 +315.50 % 2 Years 0.006 Long Term +207.78 % 0.006 +0.555 3 Years Return 5 Years 0.011 +0.350 +76.00 % Annualised +11.97 % Retur

INNOPRISE PLANTATIONS BERHAD (6262)



TA ANN HOLDINGS BERHAD (5012)





Period		Dividend Capital Received Appreciation		Total Shareholder Return	
	5 Days	0.150	-0.450		-7.26 %
Short Term Return	10 Days	0.150	-0.310		-4.01 %
	20 Days	0.150	-0.240	1	-2.30 %
Medium Term Return	3 Months	0.150	-0.880	-	-16.01 9
	6 Months	0.250	-1.160	-	-18.80
Return	1 Year	0.500	+0.730		+41.69
	2 Years	0.750	+0.980		+64.07
Long Term Return	3 Years	0.800	+1.460		+101.80
	5 Years	0.900	1.20		+24.46
Annualised Return	Annualised	929	10		+4.47 9



Analysis



DIVIDEND STOCKS

Price & Total Shareholder Return (as at Yesterday)

DEFINITION: Company is paying out dividend with low or moderate leverage.

CHART GUIDE: Total Shareholder Return (TSR) combines share price appreciation and distributions paid to show the total return to the shareholder expressed as a percentage.

Per Share

B. Conditions (Criteria Filters)

past select (3) financial year(s)

past select (5) financial year(s)

(1) financial year(s)

• Fundamental Analysis Conditions tab >select (vii) CAGR of Dividend

1. Dividend Yield - select (more than) type (1) % for the past select (1)

2. Dividend Payout (Historical) - select (between) type (0.5) to type (1)

3. Total Debt to Equity - select (less than) type (1) for the past select

4. Total Shareholder Return - - select (more than) type (5) % for the

5. Total Shareholder Return - - select (more than) type (5) % for the

KIMLOONG (5027.MY)

UTDPLT (2089.MY)

Short Term

Return

Term Retur

Long Te Return

Return

5 Days

10 Days

20 Days

3 Months 6 Months

1 Year

2 Years

3 Years

5 Years

times for the past select (1) financial year(s)



ShareInvestor WebPro > Screener > Market Screener (FA & TA) > select BURSA > add criteria

- Fundamental Analysis Conditions tab >select (i) Dividend Yield
- Fundamental Analysis Conditions tab >select (ii) Dividend Payout (Historical) Fundamental Analysis Conditions tab >select (iii) Total Debt To
- Equity
- Fundamental Analysis Conditions tab >select (iv) Total Shareholder Returns
- Fundamental Analysis Conditions tab >select (v) Total Share
- holder Returns Fundamental Analysis Conditions tab / >select (vi) CAGR of
- Dividend Per Share

KIM LOONG RESOURCES BERHAD (5027)



Capital Appreciat Total Shareholder Return Period Dividend +0.010 5 Days Short Term 10 Days +0.010 Return 0.050 20 Days 3 Months 0.050 -0.200 0.050 -0.420 6 Months Term 1 Year 0.140 +0.235 2 Years 0.240 +0.380 Long T 3 Years 0.270 +0.638 5 Years 0 510 +0 507 Annualised Return

Dividen

0.850

1.150

2.000

3.350

6.250

Capital

+0.460

+0.180

+0.300 +0.120

-0.158

+1.363

+1.064

+3.060

+3.008

UNITED PLANTATIONS BERHAD (2089)

C² Chart



ORIENTAL HOLDINGS BERHAD (4006)

C² Chart





6. CAGR of Dividend Per Share - - select (less than) type (30) % for the past select (5) financial year(s) 7. CAGR of Dividend Per Share - – select (more than) type (1) % for the past select (5) financial year(s)

- > click Save Template > Create New Template type (Dividend Companies) > click Create > click Save Template as > select Dividend Companies >
 - > click Screen Now (may take a few minutes)
 - > Sort By: Select (Dividend Yield) Select (Desc)
 - > Mouse over stock name > Factsheet > looking for Total Shareholder Return

Analysis



C

+0.59 %

+0.59 %

+2.92 %

-7.85 %

-17.37 %

+25.42 %

+46.62 %

+84.70 %

+84.54 % +13.04 %

+3.22 %

+1.23 %

+2.07 %

+0.82 %

+4.64 %

+18.76 %

+22.37 %

+54.79 %

+78.78 % +12.32 %

 (\bigcirc)

TUTORIAL VIDEO



Invest |17

Fundamental Analysis



Total Shareholder Retur

Analysis

BROKERS' CALL

THURSDAY SEPT 15, 2022 Invest | 18

Week: 09 September - 14 September 2022

More Brokers' Call

AMINVESTMENT BANK See More	Call	Target Price	Release Date
Sime Darby Berhad (4197)	BUY	RM2.88	09 Sep 2022
IHH Healthcare Berhad (5225)	HOLD	RM6.89	09 Sep 2022
Bintulu Port Holdings Berhad (5032)	BUY	RM6.05	12 Sep 2022
Mah Sing Group Berhad (8583)	BUY	RM0.86	13 Sep 2022
Bermaz Auto Berhad (5248)	BUY	RM2.25	13 Sep 2022

CGS CIMB	See More	Call	Target Price	Release Date
Kotra Industries Berhad (0002)		ADD	RM4.76	12 Sep 2022

KENANGA	See More	Call	Target Price	Release Date
Uzma Berhad (7250)		OUTPERFORM	RM0.58	13 Sep 2022
Bermaz Auto Berhad (5248)		OUTPERFORM	RM2.30	13 Sep 2022
OCK Group Berhad (0172)		OUTPERFORM	RM0.95	14 Sep 2022
Velesto Energy Berhad (5243)		OUTPERFORM	RM0.16	14 Sep 2022

MIDF	See More	Call	Target Price	Release Date
Bermaz Auto Berhad (5248)		BUY	RM2.36	13 Sep 2022
Mah Sing Group Berhad (8583)		BUY	RM0.74	13 Sep 2022

UOB KAYHIAN See More	Call	Target Price	Release Date
OM Holdings Limited (5298)	BUY	RM3.53	09 Sep 2022
Vstecs Berhad (5162)	BUY	RM1.24	12 Sep 2022
Eco World Development Group Berhad (8206)	BUY	RM0.86	12 Sep 2022
Malaysia Airports Holdings Berhad (5014)	BUY	RM6.67	13 Sep 2022
Elsoft Research Berhad (0090)	BUY	RM0.905	13 Sep 2022

Disclaimer: Inve\$t does not accept any liability whatsoever for any direct, indirect or consequential losses (including loss of profit) or damages that may arise from the use of information or opinions in this publication. The information and opinions in Inve\$t are not to be considered as an offer to sell or buy any of the securities discussed. Opinions expressed are subject to change without notice. The Brokers may, from time to time, have interests or positions in the securities mentioned. For the full report on each item listed on this page, please visit https://www.shareinvestor.com/my/brokers_call.

LONG COMPANIES

Inve |19

5

ShareInvestor WebPro > Screener > Predefined TA Screens > select market BURSA > Most Long Signals > click Scan Results or mouse over each company

MUHIBBAH ENGINEERING (M) BERHAD (5703.MY) **M**

system showing a higher probability of bullish sentiment on the share price.

DEFINITION: Top 9 stocks with Technical Analysis plus Pattern Matching by 60 pre-defined indicators by the

MUHIBAH

Price updated at 14 Sep 2022 16:50

0 450	Change: -0.010	Volume: 3,036
Last: 0.450	Change (%): -2.17	Range: 0.440 - 0.450

TA Scanner Results based on historical data up to 14 Sep 2022

Condition	Signal	Explanation
Accumulation Distribution: Bullish Accumulation Distribution	Long	Accumulation distribution increasing for the last 7 days
Bollinger Band: Bullish Long Term Volatility Breakout and Trending	Long	 Close price above upper bollinger band(33,1). Volume above average volume(50). Average volume(50) is above 300,000.
Bollinger Band: Bullish Short Term Volatility Breakout and Trending	Long	 Close price above upper bollinger band(33,1). Volume above average volume(10). Average volume(10) is above 300,000.
Bollinger Band: High Above Upper Bollinger Band	Neutral	 High above upper bollinger band(20,2). Average volume(5) is above 100,000.
Candlestick: Indecision Doji	Neutral	Indecision: Doji
Donchian Channels: High Above Upper Donchian Channels	Long	High crossed above the upper Donchian Channel(14,4)
MA: Medium Term Bullish Moving Average Crossover	Long	MA(25) crossed above MA(50) within the last 1 day.
Williams %R: Bearish Williams %R	Short	1. Williams %R(26) between 0 and -20. 2. Average volume(5) is above 100,000.

CYPARK RESOURCES BERHAD (5184.MY) ΥΫ́

CYPARK

Price updated at 14 Sep 2022 16:59

0 420	Change: -	Volume: 194,985
Last: 0.420	Change (%): -	Range: 0.400 - 0.430

TA Scanner Results based on historical data up to 14 Sep 2022

Condition	Signal	Explanation
DM: Bullish Directional Movement	Long	-DI(14) crossed below +DI(14)
Donchian Channels: High Above Upper Donchian Channels	Long	High crossed above the upper Donchian Channel(14,4)
MA: Bullish Price Crossover	Long	 Close price crossed above MA(40) within the last 1 day. Previous day close price is below the MA(10) for the last 5 days
Parabolic SAR: Bearish Parabolic SAR Reversal	Neutral	 Parabolic SAR 1 day ago above close price 1 day ago for the last 5 days. Parabolic SAR below close price
RSI: Short Term RSI 50 Bullish Crossover	Long	 RSI(20) crossed above 50 within the last 1 day and RSI(20) 1 day ago below 50 for the last 5 days. 2. Volume above average volume(125). Average volume(5) is above 100,000.
Volume: 10 Days large value Sell Down trade	Short	 1. 150K value Sell Down greater than Buy Up by 20% for 10 days. 2. 50K-100K value Sell Down greater than Buy Up by 20% for 10 days. 3. Average volume(10) is above 1000000
Volume: 5 Days large value Sell Down trade	Short	 1. 150K value Sell Down greater than Buy Up by 20% for 5 days. 2. 50K-100K value Sell Down greater than Buy Up by 20% for 5 days. 3. Average volume(10) is above 1000000

IFCA MSC BERHAD	
	(0023.1011)

IFCAMSC

Price u	updated at	14 Sep	2022	16:54
---------	------------	--------	------	-------

Change: -				Volume: 3,222	
Last: 0.290	Change (%): -			Range: 0.280 - 0.290	
TA Scanner Resu	lts based on	historical	data up	to 14 Sep 2022	
Conditio	on	Signal		Explanation	
Bollinger Band: Bullish Long Long Term Volatility Breakout and Trending		Long	 Close price above upper bollinger band(33,1). Volume above average volume(50). Average volume(50) is above 300,000. 		
Bollinger Band: Bull Bollinger Band Supp	5 , 5		0,2). e above close 1 day ago.		
Bollinger Band: Bullish Short Term Volatility Breakout and Trending		Long	 Close price above upper bollinger band(33,1). Volume above average volume(10). Average volume(10) is above 300,000. 		
Bollinger Band: High Above Upper Bollinger Band		Neutral	 High above upper bollinger band(20,2). Average volume(5) is above 100,000. 		
DM: Bullish Directional Movement		Long	-DI(14) crossed below +DI(14)		
MACD: Bullish MACD Crossover		Long	 MACD(12,26) diff line crossed above t MACD(12,26) signal line. MACD Histogram(12,26) is above 0. 		
Parabolic SAR: Bearish Parabolic Neutral SAR Reversal		Neutral	price 1	bolic SAR 1 day ago above close day ago for the last 5 days. bolic SAR below close price	

SIGNATURE INTERNATIONAL BERHAD (7246.MY) Mĩ

SIGN

Price updated at 14 Sep 2022 16:57

1 700	Change:	-0.080		Volume: 32,644	
Last: 1.700		(%): -4. 4		Range: 1.660 - 1.780	
TA Scanner Results based on historical data up to 14 Sep 2022					
Conditio	n	Signal		Explanation	
Bollinger Band: Hig Upper Bollinger Bar		Neutral	 High above upper bollinger band(20,2). Average volume(5) is above 100,000. 		
Candlestick: Bullish	n Engulfing	Long	Bullish:	Engulfing	
Chaikin Volatility: Ir Chaikin Volatility	ncreasing	Neutral	Chaikin for 5 da	Volatility(10,10) has been increasing ys	
Donchian Channels Above Upper Doncl Channels		Long	High crossed above the upper Donchian Channel(14,4)		
Price: New 52 Wee			reach a new 52 week high. ge volume(30) is above 50000.		
Volume: 10 Days large value Long Buy Up trade		Long	by 20% 2. 50K-1 Down by	value Buy Up greater than Sell Down for 10 days. 00K value Buy Up greater than Sell y 20% for 10 days. ge volume(10) is above 1000000	
Volume: 5 Days large value Buy Up trade		Long	 1. 150K value Buy Up greater than Sell Dow by 20% for 5 days. 2. 50K-100K value Buy Up greater than Sell Down by 20% for 5 days. 3. Average volume(10) is above 1000000 		
Williams %R: Bearis Williams %R	sh	Short		ms %R(26) between 0 and -20. ge volume(5) is above 100,000.	

Disclaimer: The information on this page is provided as a service to readers. It does not constitute financial advice and/or any investment recommendations. Past performance is not indicative of future results. We assume no liability for damages resulting from or arising out of the use of such information. It would be best if you did your own research to make your personal investment decisions wisely or consult a licenced investment advisor.

LONG COMPANIES



MĨ JKG LAND BERHAD (6769.MY)

JKGLAND

Price updated at 14 Sep 2022 16:44

Last 0.105	Change: -0.005	Volume: 800			
	Change (%): -4.55	Range: 0.105 - 0.105			
TA Scanner Results based on historical data up to 14 Sep 2022					

Condition	Signal	Explanation		
Bollinger Band: Bullish Long Term Volatility Breakout and Trending	Long	 Close price above upper bollinger band(33,1). Volume above average volume(50). Average volume(50) is above 300,000. 		
Bollinger Band: Bullish Lower Bollinger Band Support	Long	 Low 1 day ago below lower bollinger band(20,2). Close above close 1 day ago. Average volume(5) is above 100,000. 		
DM: Bullish Directional Movement	Long	-DI(14) crossed below +DI(14)		
MA: Bullish Price Crossover	Long	 Close price crossed above MA(40) within the last 1 day. Previous day close price is below the MA(10) for the last 5 days 		
MACD: Bullish MACD Crossover	Long	 MACD(12,26) diff line crossed above the MACD(12,26) signal line. MACD Histogram(12,26) is above 0. 		
Parabolic SAR: Bearish Parabolic SAR Reversal	Neutral	 Parabolic SAR 1 day ago above close price 1 day ago for the last 5 days. Parabolic SAR below close price 		

REVENUE GROUP BERHAD (0200.MY) M

REVENUE

Price updated at 14 Sep 2022 16:55

Last: 1.020	Change: -0.020	Volume: 18,442		
ast LUZU	Change (%): -1.92	Range: 1.000 - 1.030		
TA Scanner Results based on historical data up to 14 Sep 2022				

TA Scanner Results based on historical data up to 14 Sep 2022

Condition	Signal	Explanation
Bollinger Band: Bullish Long Term Volatility Breakout and Trending	Long	 Close price above upper bollinger band(33,1). Volume above average volume(50). Average volume(50) is above 300,000.
Bollinger Band: Bullish Short Term Volatility Breakout and Trending	Long	 Close price above upper bollinger band(33,1). Volume above average volume(10). Average volume(10) is above 300,000.
Bollinger Band: High Above Upper Bollinger Band	Neutral	 High above upper bollinger band(20,2). Average volume(5) is above 100,000.
Candlestick: Indecision Doji	Neutral	Indecision: Doji
Volume: 10 Days large value Buy Up trade	Long	 1. 150K value Buy Up greater than Sell Down by 20% for 10 days. 2. 50K-100K value Buy Up greater than Sell Down by 20% for 10 days. 3. Average volume(10) is above 1000000
Volume: 5 Days large value Buy Up trade	Long	 1. 150K value Buy Up greater than Sell Down by 20% for 5 days. 2. 50K-100K value Buy Up greater than Sell Down by 20% for 5 days. 3. Average volume(10) is above 1000000
Williams %R: Bearish Williams %R	Short	1. Williams %R(26) between 0 and -20. 2. Average volume(5) is above 100,000

FITTERS DIVERSIFIED BERHAD (9318.MY) M

FITTERS

Price updated at 14 Sep 2022 16:55

	0 075	Change:	-		Volume: 25,633
	Last: 0.075	Change (%): -			Range: 0.070 - 0.075
	TA Scanner Resul	ts based on historical data up to 14 Sep 2022			
Condition		Signal		Explanation	
	Bollinger Band: Bullish Long Term Volatility Breakout and Trending		Long	1. Clos band(3	e price above upper bollinger 3.1).

SIME DARBY BERHAD (4197.MY) MĨ

SIME

Price updated at 14	4 Sep 2022 16:59

Last: 2.210	Change:	-0.030		Volume: 67,794	
Last: Z.ZIU	Change	(%): -1. :	34	Range: 2.210 - 2.260	
TA Scanner Results based on historical data up to 14 Sep 2022					
Condition		Signal		Explanation	

Condition	Signal	Explanation
Bollinger Band: Bullish Lower Bollinger Band Support	Long	 Low 1 day ago below lower bollinger band(20,2). Close above close 1 day ago. Average volume(5) is above 100,000.
Candlestick: Indecision Doji	Neutral	Indecision: Doji
Volume: 10 Days large value Buy Up trade	Long	 "1. 150K value Buy Up greater than Sell Down by 20% for 10 days. 2. 50K-100K value Buy Up greater than Sell Down by 20% for 10 days. 3. Average volume(10) is above 1000000
Volume: 5 Days large value Buy Up trade	Long	 1. 150K value Buy Up greater than Sell Down by 20% for 5 days. 2. 50K-100K value Buy Up greater than Sell Down by 20% for 5 days. 3. Average volume(10) is above 1000000
Williams %R: Bullish Williams %R	Long	1. Williams %R(26) between -80 and -100. 2. Average volume(5) is above 100,000.

EP MANUFACTURING BERHAD (7773.MY) Mĩ

EPMB

Price updated at 14 Sep 2022 16:59

Last: 1.280	Change: +0.020	Volume: 39,982		
Last: 1.200	Change (%): +1.59	Range: 1.180 - 1.280		
TA Scanner Results based on historical data up to 14 Sep 2022				

TA Scanner Results	based o	on historical	data up to	14 Sep 202
--------------------	---------	---------------	------------	------------

Condition	Signal	Explanation		
Bollinger Band: High Above Upper Bollinger Band	Neutral	 High above upper bollinger band(20,2). Average volume(5) is above 100,000. 		
CCI: Bearish CCI Overbought And Reversing	Short	 CCI(26) above 100 and CCI(26) 1 day ago increasing for the last 3 days. CCI(26) below CCI(26) 1 day ago 		
Volume: 10 Days large value Buy Up trade	Long	 1. 150K value Buy Up greater than Sell Down by 20% for 10 days. 2. 50K-100K value Buy Up greater than Sell Down by 20% for 10 days. 3. Average volume(10) is above 1000000 		
Volume: 5 Days large value Buy Up trade	Long	 1. 150K value Buy Up greater than Sell Down by 20% for 5 days. 2. 50K-100K value Buy Up greater than Sell Down by 20% for 5 days. 3. Average volume(10) is above 1000000 		
Volume: Consecutive Days Of Increasing Average Volume	Long	 Average Volume(20) has been increasing over the last 2 weeks. Average volume(20) is above 100000 		
Williams %R: Bearish Williams %R	Short	 Williams %R(26) between 0 and -20. Average volume(5) is above 100,000. 		

Disclaimer: The information on this page is provided as a service to readers. It does not constitute financial advice and/or any investment recommendations. Past performance is not indicative of future results. We assume no liability for damages resulting from or arising out of the use of such information. It would be best if you did your own research to make your personal investment decisions wisely or consult a licenced investment advisor.

Bollinger Band: Bullish Short Term Volatility Breakout and Trending	Long	 Close price above upper bollinger band(33,1). Volume above average volume(10). Average volume(10) is above 300,000.
Bollinger Band: High Above Upper Bollinger Band	Neutral	 High above upper bollinger band(20,2). Average volume(5) is above 100,000.
Donchian Channels: High Above Upper Donchian Channels	Long	High crossed above the upper Donchian Channel(14,4)
MACD: Bullish MACD Crossover	Long	 MACD(12,26) diff line crossed above the MACD(12,26) signal line. MACD Histogram(12,26) is above 0.
Stochastic: Fast Stochastic Buy Signal	Long	 Fast Stochastic(15,5) %K crossed above 20. Fast Stochastic(15,5) %K 1 day ago was below 20 for the last 5 days. Average volume(30) is above 50000

MALAYSIA UNLIKELY TO GET INTO RECESSION - BURSA CHAIRMAN

A coording to Bursa Malaysia chairman Tan Sri Abdul Wahid Omar, Malaysia is unlikely to enter a recession despite high inflationary pressures worldwide forcing central banks to tighten monetary policy to curb inflation. Apart from the benefits of pragmatic and responsive policies, Malaysia has over the years diversified the structure of the economy to be less dependent on commodities. As the world economies progress towards a full recovery, new challenges have arisen, impacting Malaysia and its major trading partners.

US-China trade tensions and the Ukraine-Russia conflict have also caused commodity prices and logistics costs to skyrocket. This in turn is causing high inflationary pressures globally, forcing central banks to tighten their monetary policy to rein in inflation, with China being the exception. Speaking at the Invest Malaysia: Pivoting for the Future conference, he said this is likely to cause an economic slowdown, and potentially a recession in some countries in 2023. However, in Malaysia, the agriculture and mining sectors now contribute only 14% of the country's gross domestic product (GDP), with the services sector contributing 57% and the manufacturing sector contributing 24.3% of

THURSDAY SEPT 15, 2022 **Invest** | 22

GDP. The diversity of the trading partners — where Malaysia is not overly dependent on one particular country — adds to the economic resilience.

A very important factor contributing to Malaysia's resilience is the strength and stability of the financial system as Malaysian banks are well capitalised, liquid, better managed, and effectively regulated and supervised by Bank Negara Malaysia. Banks would continue to fulfil their intermediation role by mobilising funds that are channelled into productive sectors of the economy.

These Malaysian banks and financial services companies have significant weighting in both the FBM KLCI and the FTSE4GOOD Bursa Malaysia sustainability index. The seven banking stocks alone — Malayan Banking Bhd (Maybank), Public Bank Bhd, CIMB Group Holdings Bhd, Hong Leong Bank Bhd, RHB Bank Bhd, AMMB Holdings Bhd (AmBank) and Alliance Bank Malaysia Bhd — have a combined market capitalisation of RM325.36 billion or about 20% of total market capitalisation of RM1.65 trillion as at end-June 2022.

He added that the financial system is complemented by wellfunctioning debt and equity capital markets totalling RM3.5 trillion as of Dec 31, 2021, which were made up of RM1.7 trillion in the debt capital market and RM1.8 trillion in the equity capital market. Furthermore, Malaysia is also home to the world's leading Islamic capital markets totalling RM2.3 trillion, representing almost two-thirds of the total capital market.

On the resilience of the corporate sector, resilience should be redefined as the outcome of a process of transformation or of reinvention — so that we can sustain and 'bounce back', but in a much-improved form than before. This process of 'reinvention', of finding our competitive position within that future, is not only an academic or data-driven exercise, but it requires talent too. It is critical that the next generation of leaders not only step up to the plate, but bring a fresh perspective that serves to change the game. Today's leaders must share their skills and experience with those who possess the youthful energy and will to make this change happen.

MALAYSIA NOT IN ECONOMIC CRISIS DESPITE RINGGIT'S LOW VALUE AGAINST US DOLLAR - TENGKU ZAFRUL

According to Finance Minister Tengku Datuk Seri Zafrul Tengku Abdul Aziz, Malaysia is not experiencing an economic crisis just because the ringgit is trading at a low level against the United States (US) dollar. The ringgit's performance should be viewed holistically, not just in comparison with the US dollar, as the local note has also strengthened against other currencies. While the ringgit has depreciated by 7.5% against the US dollar since the beginning of 2022, many currencies in the region and developed countries have also fallen against the greenback. For example, the Japanese yen has slid 19.2%, the lowest in 24 years; the pound sterling has dropped 14.4%, the lowest in 37 years; and the euro has weakened by 11.7%, the lowest in 20 years. Although the currencies of these countries have declined in value against the US dollar, they — including the European Union and Japan — are not experiencing an economic crisis.

The ringgit has strengthened compared with the currencies of Malaysia's other trading partners. Among others, the ringgit has risen by 14.2% against the Japanese yen, 8.2% versus the pound sterling, 4.5% vis-a-vis the euro, 3.9% compared with the New Zealand dollar, and 7.2% against the South Korean won. The important thing is, as an exporting country, the low ringgit against the US dollar has a positive effect on the country's export revenue. So do not look at just one aspect. Ask Malaysian exporters. They are all happy as their exported products have become more competitive.

Additionally, economic fundamentals that have continued to strengthen are important in determining the robustness of the ringgit. The evidence (that our economy is on a solid footing) is that firstly, Malaysia's gross domestic product (GDP) has grown for three consecutive quarters. The GDP grew by 3.6% in the fourth quarter of 2021, 5% in the first quarter of 2022 and 8.9% in the second quarter.

THURSDAY SEPT 15, 2022 Invest |24

The country's unemployment rate of 3.7% in July 2022, the lowest since the Covid-19 pandemic hit the country, is further proof that the country is not experiencing an economic crisis. The Industrial Production Index (IPI) rose by 12.5% year-on-year (y-o-y) in July 2022, and the sales value of the wholesale and retail trade surged 41% to RM130.7 billion in the same month. For the first seven months of this year alone, wholesale and retail trade was valued at RM882.1 billion, 19% higher than last year.

The country's exports increased by 38% y-o-y to RM134.1 billion in July. Net foreign investment in the local stock market has amounted to more than RM8 billion and net retail investment has reached RM1.8 billion year-to-date. Inflation rate is also manageable at 2.8% for the first seven months of 2022 due to price control measures, particularly through the provision of subsidies of almost RM80 billion this year. Adding that it makes no sense for some to say, despite these positive indicators, that we are in an economic crisis.

LOCAL INSTITUTIONAL INVESTORS TURN NET BUYERS - FUND INFLOW OF RM121MIL SHOWS SUPPORT FOR BOURSE – CGS-CIMB RESEARCH

According to CGS-CIMB Research, after five consecutive weeks of net selling, local institutional investors finally turned net buyers in the week ended Sept 9. With a net fund inflow of RM121.1mil, the institutional investors provided support for the bourse as local retail investors and foreign investors turned net sellers. Local retail investors net sold RM46mil worth of equities, following four straight weeks of net buying. Meanwhile, foreigners recorded a net fund outflow of RM42.5mil last week, after seven straight weeks of net buying. Year-to-date until Sept 9, foreign investors had net bought RM8.1bil of Malaysian equities. Local retail investors also registered a net fund inflow of RM1.8bil. In contrast, local institutional investors' net selling year-to-date was worth RM10.1bil.

The Research house highlighted that local institutions were net buyers of the industrial and technology sector in the week ended Sept 9.

THURSDAY SEPT 15, 2022 **Invest** | 25

Local retail investors were net sellers of the technology and industrial products sectors, while foreign investors were net sellers in the industrial products and plantation sectors. It also noted that foreign shareholdings in Malaysian equities fell 0.4 percentage points to 20.2% as at end-July 2022. This compared to 20.6% as at end-June 2022.

Commenting in its strategy note, CGS-CIMB Research said the declining trend in foreign shareholdings started in May 2018, specifically after the 14th General Election or GE14 on May 9, 2018, when Pakatan Harapan won a simple majority in Parliament, heralding the first change in government in Malaysia's history. Since then, the foreign shareholding level has fallen 4.1 percentage points from its peak of 24.2% in March 2018 to a trough of 20.1% in February 2022 due to political uncertainty.

Breaking down by stocks, the research house noted that foreign institutional investors' top-three net buy counters in the week ended Sept 9 were Gamuda Bhd, Telekom Malaysia Bhd (TM) and CIMB Group Holdings Bhd. Meanwhile, the top-three net sell stocks last week were PETRONAS Chemicals Group Bhd (PetChem), MyEG Services Bhd and RHB Bank Bhd. As for local institutional investors, the top-three net buy stocks were PetChem, MyEG and Press Metal Aluminium Holdings Bhd. Their top-three net sell stocks, on the other hand, were Gamuda, TM and Maybank. Retail investors' top-three net buy stocks last week were Genting Bhd, Maybank and Metronic Global Bhd. Their top-three net sell stocks were Press Metal, SFP Tech Holdings Bhd and MyEG.

CGS-CIMB Research expects the market direction to stay weak ahead of the Federal Reserve meeting on Sept 20 to 21. It is noteworthy that the benchmark index, the FBM KLCI, rose 0.4% week-on-week (w-o-w), potentially due to improved global market sentiment as rate hike concerns subsided. The top performing sectors last week were industrial (3% w-o-w), transport (2.2% w-o-w) and technology (1.8% w-o-w). The worst-performing sectors last week were real estate investment trust (1.1% drop w-o-w), consumer (0.3% fall w-o-w) and finance (0.3% w-o-w).

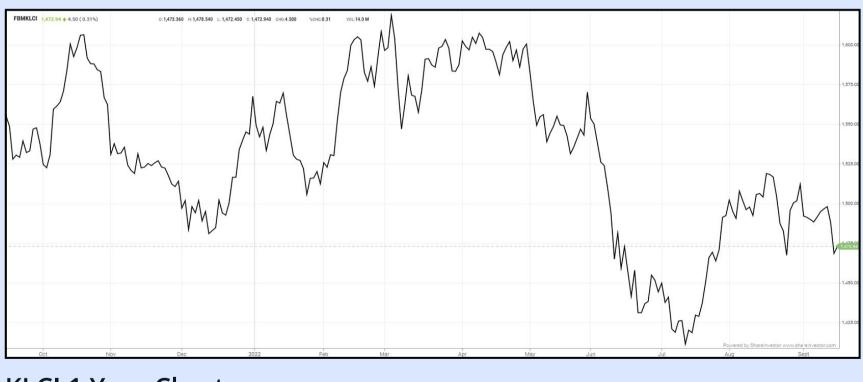
Average daily trading volume declined 14.6% w-o-w to 2.4 billion trades, and average daily trading value fell 14.5% w-o-w to RM1.8bil last week.

THURSDAY SEPT 15, 2022 Invest | 26

Retail investors' share of total trading value was 25.9% last week, while that of institutional investors was 47.3%, proprietary investors 15.6% and nominee investors 11.1%.

EYE ON THE MARKETS

This week, on Thursday (15Sept), the Ringgit opened at 4.529 against the USD from 4.4990 on Monday (12Sept). Meanwhile, the Ringgit was 3.2220 to the Sing Dollar on Thursday (15Sept). On Monday (12Sept), the FBM KLCI opened at 1497.66. As at Thursday (15Sept) 10:00am, the FBM KLCI is down 24.74 points for the week at 1472.92. Over in US, the overnight Dow Jones Industrial Average closed up 30.12 points (+0.10%) to 31,135.09 whilst the NASDAQ gained 86.10 points (+0.74%) to 11,719.68.



KLCI 1 Year Chart



REGIONAL MARKETS

ShareInvestor WebPro (www.shareinvestor.com/my)

- Price > Stock Prices
 Select Market: NASDAQ / NYSE / IDX / SET / HKEX / SGX (One bourse at a time)
 select Stocks Tab
- select Ranking Top Gainers or Top Losers (Over 5 Trading Days)
 Mouse over Column Layout > select Edit Customs > select Name > select Last Done Price > select 5 Days
- Change > select 52 Weeks High > select 52 Weeks Low > Mouse Over Column Layout > select Custom

Invest |27

52 Weeks Low

396,500.000 3,576.010 1,552.645 575.600 7.750

52 Weeks

Low

125.000

40.300 288.000

88.000

66.950

eeks

0.000

7.300

9.720 7.143

39.800

зh

				NASD	NASDAQ (USD)														
	Top Gainers						Top Losers												
Name	Last Done Over 5 Name Last Done Over 5							52 Weeks High	52 Weeks Low										
REGENERON PHARMACEUTICALS INC	697.620	+101.180	754.670	538.010		PALO ALTO NETWORKS INC	182.060	-357.940	640.900	421.548									
MERCADOLIBRE INC	960.330	+72.640	1,913.770	600.685		OREILLY AUTOMOTIVE INC NEW	689.430	-34.980	750.880	562.900									
BOOKING HOLDINGS INC	1,967.380	+61.360	2,715.660	1,669.340		CINTAS CORP	402.890	-25.300	461.440	343.860									
FIRST CITIZENS BANCSHARES INC NRTH	858.110	+41.240	947.710	598.010		BIO-TECHNE CORP	319.670	-23.010	543.850	318.070									
ZSCALER INC	182.980	+35.270	376.110	125.120		COSTCO WHOLESALE CORP	508.000	-21.640	612.270	406.510									

╘

GUIDE

				NYSI	E (USD)					
	Top Gain	iers					Top Lose	ers		
Name	Last Done	Change Over 5 Days	52 Weeks High	52 Weeks Low	Name		Last Done	Change Over 5 Days	52 Weeks High	
AMTD DIGITAL INC SPON ADS EACH REP 0.4 ORD SHS	189.420	+127.074	2,555.300	12.050	BERKSHIRE	HATHAWAY INC	420,499.900	-1,547.100	544,389.260	
TEXAS PACIFIC LAND CORPORATION	1,858.310	+23.820	1,899.010	946.290	NVR INC		4,035.830	-97.680	5,982.445	
SNOWFLAKE INC	197.980	+20.220	405.000	110.265	AUTOZONE	INC	2,133.010	-60.240	2,362.240	
PIONEER NATURAL RESOURCES CO	251.700	+17.160	288.460	146.395	BLACKROCK	INC	643.580	-48.340	973.160	
INSPIRE MEDICAL SYSTEMS INC	205.130	+16.390	286.285	142.740	PERMIAN RE		8.150	-40.130	8.370	

				IDX ((Rupiah)				
	Top Gain	ers				Top Lo	sers		
Name	Last Done	Change Over 5 Days	52 Weeks High	52 Weeks Low	Name	Last Done	Change Over 5 Days	52 Weeks High	52 Weeks Low
NFC INDONESIA TBK.	12,000.000	+3600.000	12,825.000	4,460.000	BAYAN RESOURCES TBK.	65,400.000	-1,650.000	85,000.000	14,775.000
MITRABARA ADIPERDANA TBK.	10,650.000	+1400.000	10,650.000	3,200.000	BERKAH BETON SADAYA TBK.	4,120.000	-1,130.000	7,450.000	1,260.000
DIAN SWASTATIKA SENTOSA TBK	36,025.000	+1325.000	56,400.000	17,475.000	UNITED TRACTORS TBK.	34,000.000	-1,075.000	35,925.000	20,375.000
PERDANA BANGUN PUSAKA TBK	2,360.000	+880.000	4,310.000	800.000	MNC DIGITAL ENTERTAINMENT	5,325.000	-575.000	6.475.000	476.000
TRANSCOAL PACIFIC TBK	9,150.000	+875.000	11,800.000	7,750.000	ТВК.	3,323.000	-373.000	0,475.000	470.000
		1			ASURANSI BINA DANA ARTA TBK.	5 525 000	-525 000	9 275 000	5 4 50 000

				SET (Thai E	Baht)				
	Top Gainers						Top Losers			
Name	Last Done	Change Over 5 Days	52 Weeks High	52 Weeks Low	N	ame	Last Done	Change Over 5 Days	52 Weeks High	52 Weeks Low
DELTA	622.000	+50.000	694.000	287.000	IN	ISURE	381.000	-31.000	700.000	22.000
OHTL	454.000	+28.000	468.000	300.000	S	cc	346.000	-9.000	422.000	346.000
BBIK	117.000	+13.500	126.500	27.500	A	YUD	46.500	-5.750	55.750	31.000
DITTO	79.750	+11.750	94.000	15.500	Т	PH	62.500	-4.250	90.000	35.000
NSI	158.500	+9.500	186.000	78.250	E	GCO	177.000	-4.000	190.000	160.000

				НКЕ	X (I	HKD)			
	Top Gainers						Top Losers		
Name	Last Done	Change Over 5 Days	52 Weeks High	52 Weeks Low		Name	Last Done	Change Over 5 Days	52 Wee High
NIO INC	172.800	+35.400	199.200	100.800		BILIBILI INC	144.400	-31.900	710
YUM CHINA HOLDINGS INC	404.800	+18.200	478.200	281.000		WUXI BIOLOGICS (CAYMAN) INC	50.800	-12.150	127
CLOUD MUSIC INC	82.450	+10.950	205.800	54.100		TENCENT HOLDINGS LIMITED	299.600	-12.000	499
CHINA TOURISM GROUP DUTY FREE CORP	181.000	+10.400	183.900	120.000		ASYMCHEM LABORATORIES (TIANJIN) CO	92.500	-11.100	277
NOAH HOLDINGS PRIVATE WEALTH AND AS	240.000	+10.000	307.800	230.000		WUXI APPTEC CO LTD	69.450	-10.350	189

	SGX (SGD)														
	Top Gainers						Top Losers								
Name	Last Done	Change Over 5 Days	52 Weeks High52 Weeks LowNameLast DoneChange Over 5 Days52 Weeks High52 Weeks High												
NIO INC. USD OV	21.880	+4.480	25.350	14.200	JMH US	SD	54.060	-0.840	62.100	49.500					
JARDINE C&C	34.920	+1.570	35.280	18.930	FRASEF	RS HTRUST	0.535	-0.165	0.710	0.420					
DBS	33.320	+1.040	37.490	29.180	SEMBC	ORP IND	3.280	-0.150	3.510	1.780					
UOB	27.280	+0.390	33.330	25.280	GREAT	EASTERN	19.280	-0.110	22.150	19.270					
UOI	6.970	+0.280	7.170	6.545	SHANG	RI-LA HKD	6.020	-0.110	7.200	5.470					

Disclaimer: The information on this page is provided as a service to readers. It does not constitute financial advice and/or any investment recommendations. Past performance is not indicative of future results. We assume no liability for damages resulting from or arising out of the use of such information. It would be best if you did your own research to make your personal investment decisions wisely or consult a licenced investment advisor.

Over 5 trading days

.....

REPEATED BREACHES DESPITE REPRIMANDS AND FINES



Devanesan Evanson

Chief Executive Officer, Minority Shareholders Watch Group omplying with the applicable legal requirements is a fiduciary duty of directors who sit on the board of companies. More so when they are appointed to the board of publicly listed companies which means more stringent rules and regulations to abide by. Despite this, some boards may not fully understand or appreciate the importance of their obligations with respect to compliance. Worse still, some boards repeatedly disregard the requirement to comply with the rules and properly discharge their duties, despite repeated fines and reprimands.

This is evident in the case of Pasdec Holdings Berhad (Pasdec) which repeatedly committed the same offences in recent years. Pasdec is a Kuantan-based property developer which

THURSDAY SEPT 15, 2022 Invest [29]

counts the Pahang State Government (via Perbadanan Kemajuan Negeri Pahang, PKNP) as one of its major shareholders with a 26.57% stake. On 1 September 2022, Bursa Malaysia Securities has publicly reprimanded Pasdec and seven of its directors for breaches of the Main Market Listing Requirements (MMLR). The seven directors including its executive deputy chairman Dato' Sri Tew Kim Thin and group managing director Tew Kim Kiat, were imposed a total fine of RM468,000. Pasdec is also required to carry out a limited review on the Company's quarterly report submission. In addition, all the seven directors and its relevant personnel are required to attend a training programme in relation to compliance with the MMLR pertaining to financial statements.

THE BREACHES

Pasdec and the seven directors were reprimanded by Bursa Malaysia Securities for their breaches of:

- Paragraph 9.23(1) of the MMLR for failing to issue the annual report that included the audited financial statements (AFS) together with the auditors' and directors' reports for financial year ended 31 December 2019 (AR 2019) within the extended timeframe of 31 July 2020 (2019 Delay Breach). Pasdec had only issued the AR 2019 on 27 October 2020, after a delay of 59 market days (2019 Delay Breach).

- Paragraph 9.35A(1)(a) of the MMLR for failing to ensure that Pasdec's fourth quarterly report for FYE 31 December 2019 (Q4FY2019) announced on 28 February 2020 took into account the adjustments stated in the Company's announcement dated 27 October 2020 (2019 Deviation Breach). Pasdec had reported an unaudited net loss of RM16.362 million for FY2019 in its announcement of Q4FY2019 quarterly result announced on 28 February 2020. However, it report an audited net loss of RM27.502 million in the AFS for FY2019 announced on 27 October 2020. The difference of RM11.14 million represented a variance of 68.1%. The failure to take into account the adjustment was in contravention of Paragraph 9.35A(1)(a) of MMLR that a listed issuer must ensure that each announcement made is factual, clear,

THURSDAY SEPT 15, 2022 **Inveșt** | 30

unambiguous, accurate, succinct and contains sufficient information to enable investors to make informed investment decisions.

- Paragraph 16.17A of the MMLR for failing to comply with the enforceable undertaking dated 26 August 2019 provided by Pasdec to Bursa Malaysia Securities pursuant to paragraph 16.29(2) of the MMLR (Undertaking).

Notably, this is not the first time that Pasdec and its directors have been sanctioned for the same offences. Back in November 2020, the Company and Kim Thin (who was then the group managing director of Pasdec) were reprimanded and fined by Bursa Malaysia Securities for the delay in the issuance of Annual Report 2018 as well as their failure to include the adjustment of a 28% profit deviation between the unaudited and audited net profit in FY2017. With that, they had breached Paragraph 9.23(1) and Paragraph 9.16(1)(a)* of the MMLR. Kim Thin was fined RM12,500 over the breaches. Kim Thin was appointed to the Board of Pasdec on 10 October 2017. He has served as the executive deputy chairman of the Company since 1 September 2019.

*Paragraph 9.16(1)(a) dealt with the requirement that a listed issuer must ensure each announcement is factual, clear, unambiguous, accurate, succinct and contains sufficient information to enable investors to make informed investment decisions. This LR was revised in Bursa Malaysia Securities' amendments to MMLR dated 3 June 2019.

On another occasion, on 22 July 2020, Pasdec and its board of directors were reprimanded by the Securities Commission Malaysia for breaching Section 354(1)(a) of the Capital Markets and Services Act 2007 (CMSA) read together with Section 246(1)(b) of the CMSA and Paragraph 1.06, Chapter 1, Part 1 of the Prospectus Guidelines. The misconduct was related to Pasdec, through its Board of Directors, having authorised the issuance of its Abridged Prospectus which contains information from which there is a material omission in respect of the pending approval from the Ministry of Finance (MoF) for PKNP to subscribe for the PKNP Entitlement at the issue price of 35 sen per rights share; and Pasdec

THURSDAY SEPT 15, 2022 **Invest** | 31

had failed to ensure the Abridged Prospectus contained the information that the MoF approval for PKNP to subscribe for the PKNP Entitlement was still pending hence rendering the Abridged Prospectus incomplete and inaccurate.

Its 4 non-independent non-executive directors at the material time of the breach were reprimanded and imposed a total penalty of RM84,000, while the 4 independent nonexecutive directors were reprimanded for the breach without a penalty. Pasdec's chief executive officer and chairman of the due diligence working group for the rights issue (at the material time of breach) was also reprimanded and fined for RM94,500.

Other than that, listed issuers should also take note that as per Paragraph 9.19(35) of MMLR, PLCs are required to make immediate announcement to Bursa Malaysia when there is any deviation of 10% or more between the profit or loss after tax and noncontrolling interest stated in the announced unaudited financial statements and the audited financial statements. They must provide an explanation for the deviation and provide a reconciliation for the deviation.

CONCLUSION

Pasdec's repeated failures to issue annual reports on time and provide factually correct information to the investing public suggest that something is not right at the Company and the Board level when it came to timely and continuing disclosure. The sanctions seem to indicate the absence of robust oversight and supervision on the critical disclosures of the Company. It is inevitable that shareholders will form a view as to the directors' ability to perform their roles and duties in accordance with the rules of the stock exchange. It is unsure whether Pasdec's team of fellow professionals such as the company secretary, senior management, and principal adviser (for the rights issue exercise) played their roles in a diligent and professional manner. Maybe, the Board was ill-advised. Whatever the situation, the Board must take steps to ensure that the Board does not breach the MMLR and CMSA.

iank Negara Malaysia (BNM) govern Id Yunus, although Malaysia as a sm e affected by disruptions caused by pact on growth will be mitigated by a sture, which has alwave bean the oru-

cture, which has always been the ngoing military conflict in Ukraine pects via several channels, includ nancial sanctions, higher commoo S. But having said that, she place GUIDE

۹<u>۹</u>

PRA CHESSA

Furthermore, Practice 1.5 of the Malaysian Code of Corporate Governance also guides that the board to be supported by a suitably qualified and competent company secretary to provide sound governance advice, ensure adherence to rules and procedures, and advocate adoption of corporate governance best practices.

THURSDAY SEPT 15, 2022 **Invest** 32

The Board of

Invest |27

Again, it is unsure what the company secretary's role was in relation to the breaches – whether the company secretary did not provide the correct advice or whether such correct advice was provided, but the Board chose to disregard the advice. Whatever, the actual situation that contributed to the repeated breaches and sanctions, it is timely for the Board to examine itself and its support functions so that it may fulfil its duties and obligations as a responsible corporate citizen. Repeated sanctions do not instil confidence in shareholders.

This article appeared in the The Observer, a weekly newsletter published by The Minority Shareholders Watch Group (MSWG) and reproduced here with their permission. Do follow MSWG's Twitter account at @MSWGMalaysia and share your thought on their tweets from time to time.



DN: Insider Activity shows the trades made by substantial shareholders or directors of the company. Purchases by the directors and company share buyback may indicate the share price is undervalued and brings confidence to the price trend of the share price.

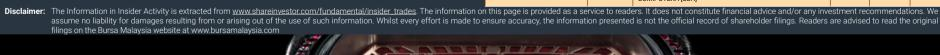


ShareInvestor WebPro > Fundamental > Insider Trades > click Search tab > Select Bursa > click Stock name > scroll up and leave at <Select Counter> Type Date Range for Announcement Date > click Search

Natice Deviad is 00 Conto	mbay 110	antombay 2022					AL A. 1. A. A. A.	1 446	
Notice Period is 09 Septer	Stock	eptember 2022 Buyer/ Seller Name [Classification]	Bought / (Sold) ['000]	No. of S After T ['00	rade		Notice Period is 09 Septe	Stock	eptember 2022 Buyer/ Seller Name [Classification]
_	Name		Total	Total	% Held			Name	
07 Sep 2022 - 08 Sep 2022	ЗA	MR TEO KWEE HOCK [SSH]	-109	49,280	10.077		01 Sep 2022 - 01 Sep 2022	BAUTO	ABRDN PLC (FORMERLY KNOWN AS STANDARD LIFE ABER- DEEN PLC) [SSH]
05 Sep 2022 - 06 Sep 2022	3A	MR TEO KWEE HOCK [SSH]	159	49,388	10.099		01 Sep 2022 - 01 Sep 2022	BAUTO	ABRDN MALAYSIA SDN BHD (FORMERLY KNOWN AS ABER-
06 Sep 2022 - 06 Sep 2022	ABMB	EMPLOYEES PROVIDENT FUND BOARD [SSH]	-464	160,273	10.353				DEEN STANDARD INVESTMENTS (MALAYSIA) SDN BHD) [SSH]
05 Sep 2022 - 05 Sep 2022	ABMB	EMPLOYEES PROVIDENT FUND BOARD [SSH]	-202	160,737	10.383		01 Sep 2022 - 01 Sep 2022	BAUTO	PRUDENTIAL PLC [SSH]
02 Sep 2022 - 02 Sep 2022	ABMB	EMPLOYEES PROVIDENT FUND BOARD [SSH]	-730	160,939	10.396		06 Sep 2022 - 06 Sep 2022	BIMB	EMPLOYEES PROVIDENT FUND BOARD [SSH]
01 Sep 2022 - 01 Sep 2022	ABMB	EMPLOYEES PROVIDENT FUND BOARD [SSH]	-20	161,669	10.443		26 Apr 2022 - 26 Apr 2022	BINTAI	M&A NOMINEES (TEMPATAN) SDN BHD - PLEDGED SECURI- TIES ACC FOR MAJESTIC SALUTE SDN BHD FOR YEO ENG
30 Aug 2022 - 30 Aug 2022	ABMB	EMPLOYEES PROVIDENT FUND BOARD [SSH]	-1,140	161,689	10.444				LAM [SSH]
02 Sep 2022 - 02 Sep 2022	ACME	WWT WELLNESS SOLUTIONS SDN BHD [SSH]	217 217	63,833	17.368		07 Sep 2022 - 08 Sep 2022	BJCORP	TAN SRI DATO' SERI VINCENT TAN CHEE YIOUN [DIR/CEO]
02 Sep 2022 - 02 Sep 2022 06 Sep 2022 - 08 Sep 2022	ADVENTA	MR GOH CHOON LYE [SSH] KWEK SIEW LENG [DIR/CEO]	115	63,833 115	17.368 0.075		07 Sep 2022 - 08 Sep 2022	BJCORP	TAN SRI DATO' SERI VINCENT TAN CHEE YIOUN [SSH]
06 Sep 2022 - 06 Sep 2022	AEON	EMPLOYEES PROVIDENT FUND BOARD [SSH]	-65	147,815	10.528		05 Sep 2022 - 06 Sep 2022	BJCORP	TAN SRI DATO' SERI VINCENT TAN CHEE YIOUN [DIR/CEO]
01 Sep 2022 - 01 Sep 2022	AEON	EMPLOYEES PROVIDENT FUND BOARD [SSH]	-45	147,565	10.51		05 Sep 2022 - 06 Sep 2022 05 Sep 2022 - 05 Sep 2022	BJF00D	TAN SRI DATO' SERI VINCENT TAN CHEE YIOUN [SSH] BERJAYA CORPORATION BERHAD [SSH]
30 Aug 2022 - 30 Aug 2022	AEON	EMPLOYEES PROVIDENT FUND BOARD [SSH]	-200	147,610	10.514		05 Sep 2022 - 05 Sep 2022	BJF00D	BERJAYA GROUP BERHAD [SSH]
05 Sep 2022 - 05 Sep 2022	AHEALTH	DR KEE KIRK CHIN [DIR/CEO]	140	202,431	42.391		05 Sep 2022 - 05 Sep 2022	BJF00D	JUARA SEJATI SDN BHD [SSH]
05 Sep 2022 - 05 Sep 2022	AHEALTH	DR KEE KIRK CHIN [SSH]	140	202,431	42.391		29 Aug 2022 - 06 Sep 2022	BJFOOD	TAN SRI DATO' SERI VINCENT TAN CHEE YIOUN [SSH]
05 Sep 2022 - 07 Sep 2022	AIMFLEX	DATO' AWANG DAUD BIN AWANG PUTERA [DIR/CEO]	-26,292	115,997	7.897		05 Sep 2022 - 05 Sep 2022	BONIA	MR CHIANG SANG SEM [DIR/CEO]
05 Sep 2022 - 07 Sep 2022	AIMFLEX	DATO' AWANG DAUD BIN AWANG PUTERA [SSH]	-26,292	115,997	7.897		05 Sep 2022 - 05 Sep 2022	BONIA	MR CHIANG SANG SEM [SSH]
30 Aug 2022 - 02 Sep 2022	AIMFLEX	DATO' AWANG DAUD BIN AWANG PUTERA [DIR/CEO]	-28,707	142,289	9.686		07 Sep 2022 - 07 Sep 2022	BURSA	KUMPULAN WANG PERSARAAN (DIPERBADANKAN) [SSH]
30 Aug 2022 - 02 Sep 2022	AIMFLEX	DATO' AWANG DAUD BIN AWANG PUTERA [SSH]	-28,707	142,289	9.686		06 Sep 2022 - 06 Sep 2022	CAMRES	LEE CHIN YEN [DIR/CEO]
05 Sep 2022 - 05 Sep 2022	AIRPORT	EMPLOYEES PROVIDENT FUND BOARD [SSH]	200	257,910	15.544		06 Sep 2022 - 06 Sep 2022	CAMRES	MR LEE CHIN YEN [SSH]
01 Sep 2022 - 01 Sep 2022	AIRPORT	EMPLOYEES PROVIDENT FUND BOARD [SSH]	200	257,710	15.532		06 Sep 2022 - 06 Sep 2022	CAMRES	LEE POH CHOO [DIR/CEO]
01 Sep 2022 - 01 Sep 2022	ALLIANZ	EMPLOYEES PROVIDENT FUND BOARD [SSH]	2	12,571	7.064		06 Sep 2022 - 06 Sep 2022	CAMRES	MADAM LEE POH CHOO [SSH]
05 Sep 2022 - 05 Sep 2022	AMBANK	EMPLOYEES PROVIDENT FUND BOARD [SSH]	4,219	357,257	10.787		06 Sep 2022 - 06 Sep 2022	CAMRES	MADAM LEE POH HONG [SSH]
02 Sep 2022 - 02 Sep 2022	AMBANK	EMPLOYEES PROVIDENT FUND BOARD [SSH]	514	353,038	10.659		06 Sep 2022 - 06 Sep 2022	CAMRES	MADAM LEE POH NAI [SSH]
01 Sep 2022 - 01 Sep 2022	AMBANK	EMPLOYEES PROVIDENT FUND BOARD [SSH]	3,000	352,524	10.643		06 Sep 2022 - 06 Sep 2022	CAMRES	SUNLEAP INDUSTRIES SDN BHD [SSH]
30 Aug 2022 - 30 Aug 2022	AMBANK	EMPLOYEES PROVIDENT FUND BOARD [SSH]	1,406	349,524	10.551		06 Sep 2022 - 06 Sep 2022	CAMRES	MR LEE TENG KOK [SSH]
30 Aug 2022 - 30 Aug 2022	AMEDIA	MR TAN CHIA HONG @ GAN CHIA HONG [DIR/CEO]	822	58,828	18.897		06 Sep 2022 - 06 Sep 2022	CAMRES	MR LEE TENG HUII [SSH]
30 Aug 2022 - 30 Aug 2022	AMEDIA	WISE NET RESOURCES HOLDING (M) SDN BHD [SSH]	822	17,227	5.53		30 Aug 2022 - 30 Aug 2022	CANONE	MR YEOH JIN BENG [DIR/CEO]
02 Sep 2022 - 06 Sep 2022	ANCOMNY	DATO' SIEW KA WEI [SSH]	40	190,028	21.792		01 Sep 2022 - 01 Sep 2022	CBIP	DATUK LIM CHAI BENG [SSH]
02 Sep 2022 - 06 Sep 2022	ANCOMNY	DATO SIEW KA WEI [DIR/CEO]	40	190,028	21.792		01 Sep 2022 - 01 Sep 2022	CBIP	DATUK LIM CHAI BENG [DIR/CEO]
01 Sep 2022 - 01 Sep 2022	ANCOMNY	DATO SIEW KA WEI [DIR/CEO]	4,037	285,361	26.346		01 Sep 2022 - 02 Sep 2022	ССВ	JARDINE CYCLE & CARRIAGE LIMITED [SSH]
30 Aug 2022 - 01 Sep 2022	ANCOMNY	DATO' SIEW KA WEI [SSH]	41	189,988	21.788		01 Sep 2022 - 02 Sep 2022	CCB	JARDINE STRATEGIC LIMITED [SSH]
01 Jun 2022 - 01 Sep 2022	ANCOMNY	DATO SIEW KA WEI [DIR/CEO]	41	189,988	21.788		01 Sep 2022 - 02 Sep 2022	CCB	JARDINE MATHESON HOLDINGS LIMITED [SSH]
06 Sep 2022 - 07 Sep 2022	APM	DATO' TAN HENG CHEW [DIR/CEO]	8	104,315	53.36		01 Sep 2022 - 02 Sep 2022	ССВ	JSH ASIAN HOLDINGS LIMITED [SSH]
06 Sep 2022 - 07 Sep 2022 30 Aug 2022 - 30 Aug 2022	APM APM	DATO' TAN HENG CHEW [SSH] EMPLOYEES PROVIDENT FUND BOARD [SSH]	8 -6	96,311 10,673	49.265 5.46		01 Sep 2022 - 02 Sep 2022	CCB	JARDINE STRATEGIC SINGAPORE PTE LTD [SSH]
06 Sep 2022 - 30 Aug 2022	ASIAFLE	FMR LLC [SSH]	-23	10,385	5.332		01 Sep 2022 - 02 Sep 2022	CCB	
06 Sep 2022 - 06 Sep 2022	ASIAFLE	ABIGAIL P. JOHNSON [SSH]	-23	10,385	5.332		07 Sep 2022 - 07 Sep 2022 07 Sep 2022 - 07 Sep 2022	СННВ	TAN SRI LEE KIM TIONG @ LEE KIM YEW [SSH]
06 Sep 2022 - 06 Sep 2022	ASIAFLE	FIDELITY MANAGEMENT & RESEARCH COMPANY LLC [SSH]	-23	9,734	4.997		07 Sep 2022 - 07 Sep 2022 01 Sep 2022 - 01 Sep 2022	СННВ	TAN SRI LEE KIM TIONG @ LEE KIM YEW [DIR/CEO]
05 Sep 2022 - 05 Sep 2022	ASIAFLE	DATO' LIM SOON HUAT [SSH]	1	91,001	46.721		01 Sep 2022 - 01 Sep 2022	СННВ	TAN SRI LEE KIM TIONG @ LEE KIM YEW [JSH]
05 Sep 2022 - 05 Sep 2022	ASIAFLE	DATO' LIM SOON HUAT [DIR/CEO]	1	91,001	46.721		02 Sep 2022 - 02 Sep 2022	СННВ	TAN SRI LEE KIM TIONG @ LEE KIM YEW [SINGLO]
02 Sep 2022 - 05 Sep 2022	ASIAFLE	ABIGAIL P. JOHNSON [SSH]	-556	10,408	5.343		02 Sep 2022 - 02 Sep 2022	СННВ	TAN SRI LEE KIM TIONG @ LEE KIM YEW [DIR/CEO]
02 Sep 2022 - 05 Sep 2022	ASIAFLE	FMR LLC [SSH]	-556	10,408	5.343		02 Sep 2022 - 02 Sep 2022	СННВ	COUNTRY HEIGHTS INTERNATIONAL SDN BHD [SSH]
02 Sep 2022 - 05 Sep 2022	ASIAFLE	FIDELITY MANAGEMENT & RESEARCH COMPANY LLC [SSH]	-556	9,757	5.009		05 Sep 2022 - 07 Sep 2022	CHINHIN	DATUK SERI CHIAU BENG TEIK JP [DIR/CEO]
02 Sep 2022 - 02 Sep 2022	ASTRO	EMPLOYEES PROVIDENT FUND BOARD ("EPF") [SSH]	-366	333,653	6.399		05 Sep 2022 - 07 Sep 2022	CHINHIN	DATUK SERI CHIAU BENG TEIK JP [SSH]
01 Sep 2022 - 01 Sep 2022	ASTRO	EMPLOYEES PROVIDENT FUND BOARD ("EPF") [SSH]	-1,228	334,019	6.406		01 Sep 2022 - 02 Sep 2022	CHINHIN	DATUK SERI CHIAU BENG TEIK JP [DIR/CEO]
30 Aug 2022 - 30 Aug 2022	ASTRO	EMPLOYEES PROVIDENT FUND BOARD ("EPF") [SSH]	-256	335,247	6.429		01 Sep 2022 - 02 Sep 2022	CHINHIN	DATUK SERI CHIAU BENG TEIK JP [SSH]
02 Sep 2022 - 02 Sep 2022	ΑΤΤΑ	DATO' SRI TAJUDIN BIN MD ISA [DIR/CEO]	5	20	0.008		07 Sep 2022 - 07 Sep 2022	СІМВ	KHAZANAH NASIONAL BERHAD [SSH]
02 Sep 2022 - 02 Sep 2022	AXREIT	EMPLOYEES PROVIDENT FUND BOARD [SSH]	-10	265,613	16.185		27 Jun 2022 - 27 Jun 2022	CNERGEN	PUAN ALWIZAH AL-YAFII BINTI AHMAD KAMAL [DIR/CEO]
01 Sep 2022 - 01 Sep 2022	AXREIT	EMPLOYEES PROVIDENT FUND BOARD [SSH]	1,385	265,623	16.186		08 Sep 2022 - 08 Sep 2022	CNOUHUA	MR CHIN KUAN KAOK @ CHEN KOH FOOK [SSH]
02 Sep 2022 - 02 Sep 2022	AXREIT	KUMPULAN WANG PERSARAAN (DIPERBADANKAN) [SSH]	92	179,635	10.946		05 Sep 2022 - 05 Sep 2022	CTOS	EMPLOYEES PROVIDENT FUND BOARD [SSH]
30 Aug 2022 - 30 Aug 2022	AXREIT	EMPLOYEES PROVIDENT FUND BOARD [SSH]	-305	264,238	16.102		05 Sep 2022 - 05 Sep 2022	CVIEW	MR LAW KIT TAT [DIR/CEO]
08 Sep 2022 - 08 Sep 2022	BAUTO	KUMPULAN WANG PERSARAAN (DIPERBADANKAN) [SSH]	-1,110	59,606	5.131		05 Sep 2022 - 05 Sep 2022	CVIEW	PUAN SADIAH BINTI SULEIMAN [SSH]
06 Sep 2022 - 06 Sep 2022	BAUTO	PRUDENTIAL PLC [SSH]	93	62,736	5.401		05 Sep 2022 - 05 Sep 2022	CVIEW	ENCIK MUNAWIR BIN KHADRI [SSH]
07 Sep 2022 - 07 Sep 2022	BAUTO	KUMPULAN WANG PERSARAAN (DIPERBADANKAN) [SSH]	-624	60,716	5.227		05 Sep 2022 - 05 Sep 2022	CVIEW	NEOASAS TEKNIK SDN. BHD. [SSH]
02 Sep 2022 - 02 Sep 2022	BAUTO	ABERDEEN ASSET MANAGEMENT PLC [SSH]	-221	70,789	6.094		07 Sep 2022 - 07 Sep 2022	CYPARK	MR CHUNG CHEE YANG [SSH]
02 Sep 2022 - 02 Sep 2022	BAUTO	ABRDN PLC (FORMERLY KNOWN AS STANDARD LIFE ABER- DEEN PLC) [SSH]	-221	70,789	6.094		05 Sep 2022 - 05 Sep 2022	CYPARK	MR CHUNG CHEE YANG [SSH]
02 Sep 2022 - 02 Sep 2022	BAUTO	ABRDN MALAYSIA SDN BHD (FORMERLY KNOWN AS ABER-	-221	69,224	5.959		02 Sep 2022 - 02 Sep 2022	DATAPRP	DATO MOHD RIZAL BIN MOHD JAAFAR [DIR/CEO]
		DEEN STANDARD INVESTMENTS (MALAYSIA) SDN BHD) [SSH]					30 Aug 2022 - 30 Aug 2022	DAYANG	URUSHARTA JAMAAH SDN. BHD. [SSH]
01 Sep 2022 - 01 Sep 2022	BAUTO	ABERDEEN ASSET MANAGEMENT PLC [SSH]	-320	71,010	6.113		07 Sep 2022 - 07 Sep 2022	DLADY	AMANAHRAYA TRUSTEES BERHAD - AMANAH SAHAM BUMIPUTERA [SSH]
Disclaiment The Information	in Incider Ad	tivity is extracted from www.shareinvestor.com/fundame	ntal/inoide	r tradaa Th	o informo	tion or	p this page is provided as a s	ruioo to rood	

J.

£ 11









StromWatch Asia Tele :+65.9817.3378 Email : II.stromasia@gmail.com WWW.STROMWATCH.SWISS



Bought / (Sold)

['000]

Total

-320

-320

200

13

-12,500

2,530

2,530

4,000

4,000

180,301

180,301

28,200

193,101

-74

1,659

1,659

1,659

1,659

1,659

1,659

1,659

1,659

1.659

5,500

3.800

3.800

478

478

478

478

478

478

-600

-600 1,980

1,980

3.600

-3.600

-3.600

7,300

7,300

4,690

4,690

-34,355

-30 670

78

400

-400

-400

-400

2,500

1,000

200

-800

N. No. of Shares After Trade

['000]

Held

6.113

5,979

5.393

13.743 5.4

35.346

34.854

35.3

34.808

52.633

52.633

11.974

55.502

72.077

66.225

11.006

30.844

30.844

13.394

13.394

13.224

11.49

11.09

11.09

11.09

2.94

38.256

38.256

95.51 95.51

95.51

95.51

95.51

95.51

60.941

60.941

61.143

61.143

60.476

60.476

12.109

52.261

52.261 51.849

51.849

24.5

0.054

11.622

6.394

25.22

17.028

6.995

6.995

5.859

5.435

0.371

6.9

7.812

Total

71.010

69.446

62.643

296,189

46,037

1,958,808

1,931,539

1,956,278

1,929,009

925,954

925,954

210,650

976,426

144,872

133,110

89.068

59,040

59,040

25,640

25,640

25,314

21,994

21,229

21,229

21,229

5.650

182.849

182.849

96.221

96,221

96,221

96,221

96,221

96,221

180,835

180,835

181,435

181,435

179.455

179.455

35.932

924,708

924,708

917,408

917,408

2,566,307

270

77,632

147,702

25,219

17.028

6,995

6.995

34,500

32,000

2,500

79,916

4,999

THURSDAY SEPT 15, 2022 Invest | 34

Notice Period is 09 Septe	mb <u>er – 14 S</u>	eptember 2022				Notice Period is 09 September – 14 September 2022					
			Bought / (Sold)	No. of S After T					Bought / (Sold)	No. of S After T	
Effective Change Date	Stock Name	Buyer/ Seller Name [Classification]	['000]	['00		Effective Change Date	Stock Name	Buyer/ Seller Name [Classification]	['000]	['00	
			Total	Total	% Held				Total	Total	% Held
06 Sep 2022 - 06 Sep 2022	DLADY	AMANAHRAYA TRUSTEES BERHAD - AMANAH SAHAM BUMIPUTERA [SSH]	1	4,991	7.8	30 Aug 2022 - 30 Aug 2022	HLBANK	EMPLOYEES PROVIDENT FUND BOARD [SSH]	-774	215,937	10.349
02 Sep 2022 - 02 Sep 2022	DPHARMA	PERMODALAN NASIONAL BERHAD [SSH]	-268	403,097	42.331	05 Sep 2022 - 05 Sep 2022 05 Sep 2022 - 05 Sep 2022	HTPADU HTPADU	DATO' SRI MOHD HILMEY BIN MOD TAIB [SSH] DATO' SRI MOHD HILMEY BIN MOHD TAIB [DIR/CEO]	14	17,983	17.766
02 Sep 2022 - 02 Sep 2022	DPHARMA	YAYASAN PELABURAN BUMIPUTRA [SSH]	-268	403,097	42.331	02 Sep 2022 - 05 Sep 2022	HTPADU	DATO' SRI MOHD HILMEY BIN MOHD TAIB [DIR/GEO]	11	17,969	17.752
01 Sep 2022 - 01 Sep 2022 01 Sep 2022 - 01 Sep 2022	DPHARMA	PERMODALAN NASIONAL BERHAD [SSH]	-555	403,365	42.36	02 Sep 2022 - 05 Sep 2022	HTPADU	DATO' SRI MOHD HILMEY BIN MOHD TAIB [SSH]	11	17,969	17.752
30 Aug 2022 - 30 Aug 2022	DPHARMA DRBHCOM	YAYASAN PELABURAN BUMIPUTRA [SSH] EMPLOYEES PROVIDENT FUND BOARD [SSH]	-555 -418	403,365	42.36 10.689	05 Sep 2022 - 05 Sep 2022	IGBREIT	EMPLOYEES PROVIDENT FUND BOARD ("EPF BOARD") [SSH]	414	411,197	11.476
05 Sep 2022 - 05 Sep 2022	DSONIC	URUSHARTA JAMAAH SDN. BHD. [SSH]	-39	260,167	9.083	02 Sep 2022 - 02 Sep 2022	IGBREIT	EMPLOYEES PROVIDENT FUND BOARD ("EPF BOARD") [SSH]	58	410,782	11.464
02 Sep 2022 - 02 Sep 2022	DSONIC	URUSHARTA JAMAAH SDN. BHD. [SSH]	-100	260,206	9.084	01 Sep 2022 - 01 Sep 2022	IGBREIT	EMPLOYEES PROVIDENT FUND BOARD ("EPF BOARD") [SSH]	228	410,725	9.512
02 Sep 2022 - 02 Sep 2022	DSONIC	MR CHEW BEN BEN [SSH]	-3,000	233,454	8.151	06 Sep 2022 - 06 Sep 2022 05 Sep 2022 - 05 Sep 2022	ІНН	EMPLOYEES PROVIDENT FUND BOARD [SSH] EMPLOYEES PROVIDENT FUND BOARD [SSH]	2,716 491	837,667 834,951	9.512
01 Sep 2022 - 01 Sep 2022	DSONIC	DATUK HAJI ABU HANIFAH BIN NOORDIN [SSH]	4,110	231,308	8.076	02 Sep 2022 - 02 Sep 2022	інн	EMPLOYEES PROVIDENT FUND BOARD [SSH]	998	834,461	9.476
30 Aug 2022 - 30 Aug 2022 05 Sep 2022 - 06 Sep 2022	DSONIC	URUSHARTA JAMAAH SDN. BHD. [SSH] MR TEOH HOCK HOCK CHAI [DIR/CEO]	-500 142	260,306	9.088 41.101	01 Sep 2022 - 01 Sep 2022	інн	EMPLOYEES PROVIDENT FUND BOARD [SSH]	500	833,462	9.465
05 Sep 2022 - 06 Sep 2022	ELKDESA	MR TEOH HOCK (EMail plotected) HOCK CHAI [DIV CEO]	142	124,620	41.101	30 Aug 2022 - 30 Aug 2022	інн	EMPLOYEES PROVIDENT FUND BOARD [SSH]	-8	832,962	9.459
01 Sep 2022 - 02 Sep 2022	ELKDESA	MR TEOH HOCK CHAI @ TEW HOCK CHAI [SSH]	248	124,478	41.054	06 Sep 2022 - 06 Sep 2022	IJM	URUSHARTA JAMAAH SDN BHD [SSH]	-300	216,132	6.131
01 Sep 2022 - 02 Sep 2022	ELKDESA	MR TEOH HOCK HOCK CHAI [DIR/CEO]	248	124,478	41.054	05 Sep 2022 - 05 Sep 2022 07 Sep 2022 - 07 Sep 2022	IJM	EMPLOYEES PROVIDENT FUND BOARD [SSH] KUMPULAN WANG PERSARAAN (DIPERBADANKAN) [SSH]	-9 -159	601,074 346,711	9.343
06 Sep 2022 - 08 Sep 2022	ENGTEX	DATO' LIM KIAM LAM [SSH]	-593	27,479	6.321	02 Sep 2022 - 02 Sep 2022	ITRONIC	DATUK CHU BOON TIONG [DIR/CEO]	1,500	13,321	3.045
06 Sep 2022 - 06 Sep 2022	ENG- TEX-WB	DATIN YAP SENG KUAN [DIR/CEO]	58	35,358	32.413	07 Sep 2022 - 09 Sep 2022	IWCITY	MR LIM CHEN HERNG [DIR/CEO]	-490	3,771	0.409
06 Sep 2022 - 06 Sep 2022	ENG- TEX-WB	DATO' NG HOOK [SSH]	58	35,358	32.412	02 Sep 2022 - 06 Sep 2022	IWCITY	MR LIM CHEN HERNG [DIR/CEO]	52	4,261	0.463
06 Sep 2022 - 06 Sep 2022	ENG-	DATIN YAP SENG KUAN [SSH]	58	35,358	32.413	08 Sep 2022 - 08 Sep 2022	JADEM	DATO SRI CHONG WEI CHUAN [DIR/CEO]	-1,500	10,093	3.077
	TEX-WB				20.410	01 Sep 2022 - 02 Sep 2022	JADEM	DATO' SRI CHONG WEI CHUAN [SSH]	-2,650	22,197	6.767 5.733
06 Sep 2022 - 06 Sep 2022	ENG- TEX-WB	DATO' NG HOOK [DIR/CEO]	58	35,358	32.412	01 Sep 2022 - 02 Sep 2022 01 Sep 2022 - 02 Sep 2022	JADEM	X INFINITY GROUP BERHAD [SSH] X INFINITY HOLDING SDN BHD [SSH]	-2,650	18,805	5.733
06 Sep 2022 - 08 Sep 2022	ENG- TEX-WB	MR NG CHOOI GUAN [DIR/CEO]	482	7,123	6.53	01 Sep 2022 - 02 Sep 2022	JADEM	DATO' KHOO YIK CHOU [DIR/CEO]	-13,096	1,272	0.388
01 Sep 2022 - 01 Sep 2022	ЕРМВ	ENCIK HAMIDON BIN ABDULLAH [DIR/CEO]	-5,000	69,266	35.06	02 Sep 2022 - 02 Sep 2022	KAREX	MADAM GOH YIN [SSH]	518	130,413	12.379
01 Sep 2022 - 01 Sep 2022	ЕРМВ	ENCIK HAMIDON BIN ABDULLAH [SSH]	-5,000	69,266	35.06	02 Sep 2022 - 02 Sep 2022	KAREX	MADAM GOH YEN YEN [DIR/CEO]	518	123,523	11.725
01 Sep 2022 - 01 Sep 2022	EPMB	MUTUAL CONCEPT SDN BHD [SSH]	-5,000	56,754	28.727	02 Sep 2022 - 02 Sep 2022	KAREX	MADAM GOH YEN YEN [SSH]	518	123,523	11.725
05 Sep 2022 - 05 Sep 2022 02 Sep 2022 - 02 Sep 2022	F&N F&N	EMPLOYEES PROVIDENT FUND BOARD [SSH] EMPLOYEES PROVIDENT FUND BOARD [SSH]	94 73	48,527	13.231 13.205	02 Sep 2022 - 02 Sep 2022 02 Sep 2022 - 06 Sep 2022	KAREX KKB	MARYEN HOLDINGS LIMITED [SSH] DATO SRI KHO KAK BENG [DIR/CEO]	518 35	101,460	9.631 40.784
06 Sep 2022 - 06 Sep 2022	FFB	EMPLOYEES PROVIDENT FUND BOARD [SSH]	335	114,329	6.153	02 Sep 2022 - 06 Sep 2022	ккв	DATO SRI KHO KAK BENG [SSH]	35	117,266	40.615
05 Sep 2022 - 05 Sep 2022	FFB	EMPLOYEES PROVIDENT FUND BOARD [SSH]	642	113,993	6.135	02 Sep 2022 - 06 Sep 2022	ККВ	MADAM KHO POH LIN [DIR/CEO]	35	113,426	39.285
08 Sep 2022 - 08 Sep 2022	GAMUDA	KUMPULAN WANG PERSARAAN (DIPERBADANKAN) [KWAP] [SSH]	-452	201,944	7.79	02 Sep 2022 - 06 Sep 2022	ККВ	MR KHO POK TONG [DIR/CEO]	35	113,032	39.149
06 Sep 2022 - 06 Sep 2022	GAMUDA	EMPLOYEES PROVIDENT FUND BOARD (EPF BOARD) [SSH]	-703	370,840	14.31	02 Sep 2022 - 06 Sep 2022	ККВ	MR KHO POK TONG [SSH]	35	113,032	39.149
05 Sep 2022 - 05 Sep 2022	GAMUDA	EMPLOYEES PROVIDENT FUND BOARD (EPF BOARD) [SSH]	-480	371,542	14.34	02 Sep 2022 - 06 Sep 2022	ККВ	MADAM KHO POH LIN [SSH]	35	112,826	39.077
06 Sep 2022 - 06 Sep 2022	GAMUDA	KUMPULAN WANG PERSARAAN (DIPERBADANKAN) [KWAP] [SSH]	-232	202,396	7.81	02 Sep 2022 - 06 Sep 2022 02 Sep 2022 - 06 Sep 2022	ККВ	DATIN SRI LIEW MOI FAH [SSH] MADAM KHO POH JOO [SSH]	35	112,503 112,399	38.966
02 Sep 2022 - 02 Sep 2022	GAMUDA	EMPLOYEES PROVIDENT FUND BOARD (EPF BOARD) [SSH]	325	366,370	14.14	02 Sep 2022 - 06 Sep 2022	ККВ	KHO KAK BENG HOLDING COMPANY SDN. BHD. [SSH]	35	112,207	38.863
01 Sep 2022 - 01 Sep 2022	GAMUDA	EMPLOYEES PROVIDENT FUND BOARD (EPF BOARD) [SSH]	-228	366,045	14.13	06 Sep 2022 - 06 Sep 2022	KLK	EMPLOYEES PROVIDENT FUND BOARD [SSH]	41	112,095	10.397
02 Sep 2022 - 02 Sep 2022	GAMUDA	KUMPULAN WANG PERSARAAN (DIPERBADANKAN) [KWAP] [SSH]	-400	202,523	7.82	05 Sep 2022 - 05 Sep 2022	KLK	EMPLOYEES PROVIDENT FUND BOARD [SSH]	163	112,054	10.393
06 Sep 2022 - 07 Sep 2022	GASMSIA	LEMBAGA TABUNG HAJI [SSH]	-2,300	95,691	7.453	02 Sep 2022 - 02 Sep 2022	KLK	EMPLOYEES PROVIDENT FUND BOARD [SSH]	634	111,891	10.378
02 Sep 2022 - 05 Sep 2022	GASMSIA	LEMBAGA TABUNG HAJI [SSH]	-1,082	97,991	7.632	01 Sep 2022 - 01 Sep 2022	KLK	EMPLOYEES PROVIDENT FUND BOARD [SSH]	214	111,257	10.319
30 Aug 2022 - 30 Aug 2022	GASMSIA	LEMBAGA TABUNG HAJI [SSH]	-51	99,073	7.716	30 Aug 2022 - 30 Aug 2022 07 Sep 2022 - 08 Sep 2022	KLK KOSSAN	EMPLOYEES PROVIDENT FUND BOARD [SSH] TAN SRI DATO' LIM KUANG SIA [SSH]	-966 2,400	111,043 1,248,740	48.939
07 Sep 2022 - 07 Sep 2022	GCAP	DATUK YAP YEE PING [DIR/CEO]	125	13,536	4.221	07 Sep 2022 - 08 Sep 2022	KOSSAN	TAN SRI DATO' LIM KUANG SIA [DIR/CEO]	2,400	1,248,740	48.939
02 Sep 2022 - 02 Sep 2022	GCAP	MR LEE POH HIN [SSH]	30	32,459	10.121	07 Sep 2022 - 08 Sep 2022	KOSSAN	MR LIM KUANG WANG [SSH]	2,400	1,240,843	48.629
06 Sep 2022 - 06 Sep 2022 06 Sep 2022 - 06 Sep 2022	GCB GCB	MR HIA CHENG [DIR/CEO] MR TAY HOW SIK @ TAY HOW SICK [DIR/CEO]	2,000	53,889 14,729	4.99 1.364	07 Sep 2022 - 08 Sep 2022	KOSSAN	MR LIM KUANG YONG [SSH]	2,400	1,240,739	48.625
06 Sep 2022 - 06 Sep 2022	GCB-WB	MR HIA CHENG [DIR/CEO]	2,000	5,263	5.485	07 Sep 2022 - 08 Sep 2022	KOSSAN	MR LIM LENG BUNG [SSH]	2,400	1,239,933	48.593
08 Sep 2022 - 08 Sep 2022	GENTING	MADAM KOID SWEE LIAN [DIR/CEO]	30	130	0.003	07 Sep 2022 - 08 Sep 2022 07 Sep 2022 - 08 Sep 2022	KOSSAN KOSSAN	KOSSAN HOLDINGS (M) SDN BHD [SSH] ESTATE OF LATE MR LIM KWAN HWA [SSH]	2,400	1,238,543 1,238,543	48.539 48.539
08 Sep 2022 - 09 Sep 2022	GTRONIC	MR NG KWENG CHONG [DIR/CEO]	8	39,634	5.92	05 Sep 2022 - 06 Sep 2022	LBS	TAN SRI DATO' SRI LIM HOCK SAN JP [DIR/CEO]	100	598,083	38.359
05 Sep 2022 - 07 Sep 2022	GTRONIC	MR NG KWENG CHONG [DIR/CEO]	12	39,626	5.92	05 Sep 2022 - 06 Sep 2022	LBS	TAN SRI DATO' SRI LIM HOCK SAN JP [SSH]	100	593,330	38.054
06 Sep 2022 - 06 Sep 2022 06 Sep 2022 - 07 Sep 2022	HCK-WA HEVEA	DATO' DIONG TAK CHONG @ TIONG TAK CHONG [DIR/CEO] MR YOONG TEIN SENG @ YONG KIAN SENG [DIR/CEO]	8,871 -53	13,218 196,020	7.392 34.64	02 Sep 2022 - 02 Sep 2022	LBS	TAN SRI DATO' SRI LIM HOCK SAN JP [DIR/CEO]	80	597,983	38.35
06 Sep 2022 - 07 Sep 2022	HEVEA	MR YOONG TEIN SENG @ YONG KIAN SENG [SSH]	-53	196,020	34.64	02 Sep 2022 - 02 Sep 2022	LBS	TAN SRI DATO' SRI LIM HOCK SAN JP [SSH]	80	593,230	38.045
06 Sep 2022 - 07 Sep 2022	HEVEA	MR YOONG HAU CHUN [DIR/CEO]	-53	186,568	32.971	06 Sep 2022 - 06 Sep 2022 30 Aug 2022 - 30 Aug 2022	LKL	MR ANG KIAN YOU [SSH] EMPLOYEES PROVIDENT FUND BOARD [SSH]	291 -54	89,068 68,079	9.167 8.161
06 Sep 2022 - 07 Sep 2022	HEVEA	MR YOONG HAU CHUN [SSH]	-53	186,568	32.971	06 Sep 2022 - 06 Sep 2022	MAYBANK	EMPLOYEES PROVIDENT FUND BOARD [SSH]	-1,047	1,547,916	12.932
06 Sep 2022 - 07 Sep 2022	HEVEA	MISS YOONG LI YEN [DIR/CEO]	-53	185,241	32.736	06 Sep 2022 - 06 Sep 2022	MAYBANK	AMANAHRAYA TRUSTEES BERHAD - AMANAH SAHAM	-30,000	3,937,780	32.897
06 Sep 2022 - 07 Sep 2022	HEVEA	MISS YOONG LI YEN [SSH]	-53	185,241	32.736	05 Sep 2022 - 05 Sep 2022	MAYBANK	BUMIPUTERA [SSH] EMPLOYEES PROVIDENT FUND BOARD [SSH]	-1,174	1,548,963	12.94
05 Sep 2022 - 05 Sep 2022 05 Sep 2022 - 05 Sep 2022	HEVEA	MR YOONG TEIN SENG @ YONG KIAN SENG [DIR/CEO] MR YOONG TEIN SENG @ YONG KIAN SENG [SSH]	-98 -98	196,074 196,074	34.65 34.65	05 Sep 2022 - 05 Sep 2022	MAYBANK	AMANAHRAYA TRUSTEES BERHAD - AMANAH SAHAM	-15,000	3,967,780	33.148
05 Sep 2022 - 05 Sep 2022	HEVEA	MR YOONG HAU CHUN [DIR/CEO]	-98	186,621	32.98			BUMIPUTERA [SSH]			
05 Sep 2022 - 05 Sep 2022	HEVEA	MR YOONG HAU CHUN [SSH]	-98	186,621	32.98	02 Sep 2022 - 02 Sep 2022 02 Sep 2022 - 02 Sep 2022	MAYBANK	EMPLOYEES PROVIDENT FUND BOARD [SSH] AMANAHRAYA TRUSTEES BERHAD - AMANAH SAHAM	-1,113 -6,053	1,550,137 3,982,780	12.95 33.273
05 Sep 2022 - 05 Sep 2022	HEVEA	MISS YOONG LI YEN [DIR/CEO]	-98	185,294	32.746			BUMIPUTERA [SSH]			
05 Sep 2022 - 05 Sep 2022	HEVEA		-98	185,294	32.746	01 Sep 2022 - 01 Sep 2022	MAYBANK	EMPLOYEES PROVIDENT FUND BOARD [SSH]	8,000	1,551,250	12.959
01 Sep 2022 - 01 Sep 2022 01 Sep 2022 - 01 Sep 2022	HEVEA	MR YOONG TEIN SENG @ YONG KIAN SENG [DIR/CEO] MR YOONG TEIN SENG @ YONG KIAN SENG [SSH]	-0.4	196,172 196,172	34.667 34.667	01 Sep 2022 - 01 Sep 2022	MAYBANK	AMANAHRAYA TRUSTEES BERHAD - AMANAH SAHAM BUMIPUTERA [SSH]	-5,420	3,988,833	33.324
01 Sep 2022 - 01 Sep 2022 01 Sep 2022 - 01 Sep 2022	HEVEA	MR YOONG HAU CHUN [DIR/CEO]	-0.4	186,719	32.997	30 Aug 2022 - 30 Aug 2022	MAYBANK	EMPLOYEES PROVIDENT FUND BOARD [SSH]	-3,000	1,543,250	12.893
01 Sep 2022 - 01 Sep 2022	HEVEA	MR YOONG HAU CHUN [SSH]	-0.4	186,719	32.997	05 Sep 2022 - 05 Sep 2022		EMPLOYEES PROVIDENT FUND BOARD [SSH]	100	38,931	9.96
01 Sep 2022 - 01 Sep 2022	HEVEA	MISS YOONG LI YEN [DIR/CEO]	-0.4	185,392	32.763	05 Sep 2022 - 05 Sep 2022 01 Sep 2022 - 01 Sep 2022	MICROLN	TAN SRI MAZLAN BIN LAZIM [DIR/CEO] TUN ARIFIN BIN ZAKARIA [DIR/CEO]	600 1,600	1,100	0.103
01 Sep 2022 - 01 Sep 2022	HEVEA	MISS YOONG LI YEN [SSH]	-0.4	185,392	32.763	02 Sep 2022 - 06 Sep 2022	MIECO	DATO' SRI NG AH CHAI [SSH]	18,430	589,467	58.947
30 Aug 2022 - 02 Sep 2022	HEXTAR	DATO' ONG CHOO MENG [SSH]	-12,500	859,556	66.853	02 Sep 2022 - 06 Sep 2022	MIECO	DATO' SRI NG AH CHAI [DIR/CEO]	18,430	589,467	58.947
30 Aug 2022 - 02 Sep 2022 30 Aug 2022 - 02 Sep 2022	HEXTAR	DATO' ONG CHOO MENG [DIR/CEO] HEXTAR HOLDINGS SDN. BHD. [SSH]	-12,500 -12,500	859,556 759,424	66.853 59.065	05 Sep 2022 - 05 Sep 2022	MISC	EMPLOYEES PROVIDENT FUND BOARD [SSH]	8	569,577	12.76
30 Aug 2022 - 02 Sep 2022 30 Aug 2022 - 02 Sep 2022	HEXTAR	DATO' ONG SOON HO [DIR/CEO]	-12,500	759,424	59.065	30 Aug 2022 - 30 Aug 2022	MISC	EMPLOYEES PROVIDENT FUND BOARD [SSH]	-608	569,569	12.76
30 Aug 2022 - 02 Sep 2022	HEXTAR	DATO' ONG SOON HO [SSH]	-12,500	759,424	59.065	07 Sep 2022 - 07 Sep 2022 07 Sep 2022 - 07 Sep 2022	MTRONIC	FITTERS DIVERSIFIED BERHAD [SSH] FITTERS PROPERTY DEVELOPMENT SDN BHD [SSH]	-74,000	116,723 116,723	7.624
28 Mar 2022 - 01 Sep 2022	HIBISCS	DATO' SRI ROUSHAN ARUMUGAM [DIR/CEO]	-210	38,181	1.897	07 Sep 2022 - 07 Sep 2022 01 Sep 2022 - 01 Sep 2022	MUDA	DATUK WIRA LIM CHIUN CHEONG [SSH]	20	129,307	42.389
06 Sep 2022 - 06 Sep 2022	HLBANK	EMPLOYEES PROVIDENT FUND BOARD [SSH]	139	218,307	10.462	01 Sep 2022 - 01 Sep 2022	MUDA	PUAN SRI TEOW SOOK INN @ TEO AH KIANG [SSH]	20	129,307	42.388
05 Sep 2022 - 05 Sep 2022		EMPLOYEES PROVIDENT FUND BOARD [SSH]	591 858	218,168	10.456	01 Sep 2022 - 01 Sep 2022	MUDA	TAN SRI LIM GUAN TEIK [SSH]	20	129,307	42.388
02 Sep 2022 - 02 Sep 2022 01 Sep 2022 - 01 Sep 2022	HLBANK	EMPLOYEES PROVIDENT FUND BOARD [SSH] EMPLOYEES PROVIDENT FUND BOARD [SSH]	858 782	217,577 216,719	10.427 10.386	01 Sep 2022 - 01 Sep 2022	MUDA	DATUK WIRA LIM CHIUN CHEONG [DIR/CEO]	20	129,307	42.389
21 00p 2022 01 0cp 2022				2.0,719	.0.300	01 Sep 2022 - 01 Sep 2022	MUDA	PUAN SRI TEOW SOOK INN @ TEO AH KIANG [SSH]	20	129,307	42.388

Disclaimer: The Information in Insider Activity is extracted from www.shareinvestor.com/fundamental/insider_trades. The information on this page is provided as a service to readers. It does not constitute financial advice and/or any investment recommendations. We assume no liability for damages resulting from or arising out of the use of such information. Whilst every effort is made to ensure accuracy, the information presented is not the official record of shareholder filings. Readers are advised to read the original filings on the Bursa Malaysia website at www.bursamalaysia.com

THURSDAY SEPT 15, 202

Invest |35

NumbNum </th <th>Effective Change Date</th> <th>Stock</th> <th>eptember 2022 Buyer/ Seller Name [Classification]</th> <th>Bought / (Sold) ['000]</th> <th>No. of S After T ['00</th> <th>rade</th> <th>Notice Period is 09 Septe Effective Change Date</th> <th>Stock</th> <th>Buyer/ Seller Name [Classification]</th> <th>Bought / (Sold) ['000]</th> <th>No. of After ['0</th> <th></th>	Effective Change Date	Stock	eptember 2022 Buyer/ Seller Name [Classification]	Bought / (Sold) ['000]	No. of S After T ['00	rade	Notice Period is 09 Septe Effective Change Date	Stock	Buyer/ Seller Name [Classification]	Bought / (Sold) ['000]	No. of After ['0	
		Name	•	Total	Total			Name		Total	Total	% Held
												17.038
											-	8.079
								PETGAS		223		13.857
	08 Sep 2022 - 08 Sep 2022	MYNEWS	MR DANG TAI WEN [SSH]	50	397,812	58.317	07 Sep 2022 - 07 Sep 2022	PETGAS	KUMPULAN WANG PERSARAAN (DIPERBADANKAN) [SSH]	-30	207,267	10.475
	08 Sep 2022 - 08 Sep 2022	MYNEWS	MR DANG TAI LUK [SSH]	50	397,812	58.317	02 Sep 2022 - 02 Sep 2022	PETGAS	EMPLOYEES PROVIDENT FUND BOARD [SSH]	-28	273,973	13.846
	08 Sep 2022 - 08 Sep 2022	MYNEWS	MR DANG TAI HOCK [SSH]	50	397,812	58.317	01 Sep 2022 - 01 Sep 2022	PETGAS	EMPLOYEES PROVIDENT FUND BOARD [SSH]	359	274,001	13.847
	08 Sep 2022 - 08 Sep 2022	MYNEWS	MR DANG TAI LUK [DIR/CEO]	50	397,812	58.317	30 Aug 2022 - 30 Aug 2022	PETGAS	EMPLOYEES PROVIDENT FUND BOARD [SSH]	38	273,641	13.829
										-		8.129
										-		
										-		
Name <td></td> <td></td> <td></td> <td></td> <td></td> <td></td> <td></td> <td></td> <td></td> <td>-</td> <td></td> <td></td>										-		
												6.178
	06 Sep 2022 - 06 Sep 2022	MYNEWS	MR DANG TAI WEN [SSH]	99	397,600	58.286	07 Sep 2022 - 07 Sep 2022	PMETAL	DATO' KOON POH TAT [DIR/CEO]	-3,000	254,907	3.094
	06 Sep 2022 - 06 Sep 2022	MYNEWS	MR DANG TAI LUK [SSH]	99	397,600	58.286	05 Sep 2022 - 05 Sep 2022	POHKONG	MADAM LIM MEE HWA [SSH]	125	26,350	6.422
	06 Sep 2022 - 06 Sep 2022	MYNEWS	MR DANG TAI HOCK [SSH]	99	397,600	58.286	05 Sep 2022 - 05 Sep 2022	POHKONG	MR YEO SENG CHONG [SSH]	125	26,350	6.421
	06 Sep 2022 - 06 Sep 2022	MYNEWS	MR DANG TAI LUK [DIR/CEO]	99	397,600	58.286	05 Sep 2022 - 05 Sep 2022	POHKONG	YEOMAN CAPITAL MANAGEMENT PTE LTD [SSH]	125	22,100	5.385
	05 Sep 2022 - 05 Sep 2022	MYNEWS	MR DANG TAI HOCK [DIR/CEO]	131	397,501	58.272	05 Sep 2022 - 05 Sep 2022	POHKONG	YEOMAN 3-RIGHTS VALUE ASIA FUND VCC [SSH]	125	21,125	5.148
												5.148
												10.898
												10.903
												6.612
Heat<										-		0.751
SharpShar												0.708
By 	02 Sep 2022 - 02 Sep 2022	MYNEWS	MR DANG TAI HOCK [SSH]	14	397,371	58.252	07 Sep 2022 - 07 Sep 2022	PWROOT	KUMPULAN WANG PERSARAAN(DIPERBADANKAN) [SSH]	-250	28,962	6.962
	02 Sep 2022 - 02 Sep 2022	MYNEWS	MR DANG TAI LUK [DIR/CEO]	14	397,371	58.252	06 Sep 2022 - 06 Sep 2022	PWROOT	MR WONG TAK KEONG [SSH]	164	11,928	24.568
SectorMath </td <td>05 Sep 2022 - 06 Sep 2022</td> <td>NCT</td> <td>DATO' SRI YAP NGAN CHOY [SSH]</td> <td>2,488</td> <td>603,580</td> <td>56.687</td> <td>06 Sep 2022 - 06 Sep 2022</td> <td>PWROOT</td> <td>MR WONG TAK KEONG [DIR/CEO]</td> <td>164</td> <td>11,928</td> <td>24.568</td>	05 Sep 2022 - 06 Sep 2022	NCT	DATO' SRI YAP NGAN CHOY [SSH]	2,488	603,580	56.687	06 Sep 2022 - 06 Sep 2022	PWROOT	MR WONG TAK KEONG [DIR/CEO]	164	11,928	24.568
<table-row><table-row></table-row><table-row></table-row><table-row></table-row><table-row></table-row><table-row></table-row></table-row> <table-row></table-row> <table-row></table-row> <table-row></table-row> <table-row></table-row> <table-row></table-row>	05 Sep 2022 - 06 Sep 2022	NCT	DATO' SRI YAP NGAN CHOY [DIR/CEO]	2,488	603,580	56.687	06 Sep 2022 - 06 Sep 2022	QL	EMPLOYEES PROVIDENT FUND BOARD [SSH]	-630	142,850	5.87
BestMethod <t< td=""><td></td><td></td><td></td><td></td><td></td><td></td><td></td><td></td><td></td><td></td><td></td><td>5.896</td></t<>												5.896
ParticlePa												
Base seriesSeries<										-		
Name<												
Band Band </td <td></td> <td>53.61</td>												53.61
DampDescriptionSector	06 Sep 2022 - 06 Sep 2022	NESTLE	EMPLOYEES PROVIDENT FUND BOARD [SSH]	-86	20,983	8.948		RCECAP		16	392,581	53.61
matrix	02 Sep 2022 - 02 Sep 2022	NESTLE	EMPLOYEES PROVIDENT FUND BOARD [SSH]	-2	21,069	8.985	05 Sep 2022 - 05 Sep 2022	RCECAP	TAN SRI AZMAN HASHIM [SSH]	147	427,961	58.441
Participant Main	30 Aug 2022 - 30 Aug 2022	NESTLE	EMPLOYEES PROVIDENT FUND BOARD [SSH]	-14	21,072	8.986	05 Sep 2022 - 05 Sep 2022	RCECAP	CLEAR GOAL SDN BHD [SSH]	147	392,565	53.607
NameN	07 Sep 2022 - 07 Sep 2022	NGGB	DATO' LIM THIAM HUAT [DIR/CEO]	3,300	109,672	13.992	05 Sep 2022 - 05 Sep 2022	RCECAP	CEMPAKA EMPAYAR SDN BHD [SSH]	147	392,565	53.607
19 19 40000 4000 4000 4		NGGB	DATO' LIM THIAM HUAT [SSH]								-	53.607
98292 98494 <												58.421
Physical Phys												
999 <th< td=""><td></td><td></td><td></td><td></td><td></td><td></td><td></td><td></td><td></td><td></td><td></td><td></td></th<>												
999 <th< td=""><td></td><td></td><td></td><td></td><td></td><td></td><td></td><td></td><td></td><td></td><td></td><td>52.561</td></th<>												52.561
91.92291.94391.94491.94491.94 <td></td> <td>OLYMPIA</td> <td>TAN SRI DATO' YAP YONG SEONG [SSH]</td> <td>1,234</td> <td>539,703</td> <td>52.735</td> <td></td> <td>RESINTC</td> <td></td> <td>80</td> <td>102,883</td> <td>52.561</td>		OLYMPIA	TAN SRI DATO' YAP YONG SEONG [SSH]	1,234	539,703	52.735		RESINTC		80	102,883	52.561
9h2mb <th< td=""><td>08 Sep 2022 - 08 Sep 2022</td><td>OLYMPIA</td><td>DATO' SRI YAP WEE KEAT [DIR/CEO]</td><td>1,234</td><td>539,692</td><td>52.734</td><td>02 Sep 2022 - 02 Sep 2022</td><td>RESINTC</td><td>DATO DR TEH KIM POO [DIR/CEO]</td><td>80</td><td>102,883</td><td>52.561</td></th<>	08 Sep 2022 - 08 Sep 2022	OLYMPIA	DATO' SRI YAP WEE KEAT [DIR/CEO]	1,234	539,692	52.734	02 Sep 2022 - 02 Sep 2022	RESINTC	DATO DR TEH KIM POO [DIR/CEO]	80	102,883	52.561
NameN	08 Sep 2022 - 08 Sep 2022	OLYMPIA	DATO' SRI YAP WEE KEAT [SSH]	1,234	539,692	52.734	02 Sep 2022 - 02 Sep 2022	RESINTC	DATIN GAN JEW [SSH]	80	102,883	52.561
Res 2022 e Res 202OKMMOTAGUITES SOMBINGSM124 <td>08 Sep 2022 - 08 Sep 2022</td> <td>OLYMPIA</td> <td>DATUK YAP WEE CHUN [SSH]</td> <td>1,234</td> <td>539,647</td> <td>52.73</td> <td>02 Sep 2022 - 02 Sep 2022</td> <td>RESINTC</td> <td>MR TEH LENG KANG [SSH]</td> <td>80</td> <td>13,251</td> <td>6.77</td>	08 Sep 2022 - 08 Sep 2022	OLYMPIA	DATUK YAP WEE CHUN [SSH]	1,234	539,647	52.73	02 Sep 2022 - 02 Sep 2022	RESINTC	MR TEH LENG KANG [SSH]	80	13,251	6.77
Physical ProblemModerneModer												_
non-symbolModernM												
Max												
MagenerMagMagenerMagenerMagenerMagenerMagenerMagenerMagenerMagenerMagenerMagenerMagenerMagenerMagenerMagenerMa												5.302
March Mark												41.753
PADATUK SERI LAU KUAN KAM [bir](CEO]10690.540.58												5.293
NormalAndAnd Kasen Lau Kuan Kan (jsh)6.196.1	05 Sep 2022 - 05 Sep 2022	ORGABIO	DATO' SERI CHAN KONG YEW [DIR/CEO]	-50	50	0.02	02 Sep 2022 - 02 Sep 2022	RHBBANK	EMPLOYEES PROVIDENT FUND BOARD [SSH]	85	1,759,177	41.765
Sep 2022 OS Sep 2022PADATUK SER LAU KUAN KAM [DIR/CEO]6.1949.7876.5879.0 Aug 2022 OA Sug 2022RHBANKRMPLOYEES PROVIDENT FUND BOARD [SM]0.007.3607.36005 Sep 2022 OS Sep 2022PADINCMPLOYEES PROVIDENT FUND BOARD [SM]1.453.6405.880.89e 2022 OS Sep 2022SANICHDATU'S RI D PANG CHOW HUAT [DIR/CEO]0.0007.3615.48605 Sep 2022 OS Sep 2022PBBANKCMPLOYEES PROVIDENT FUND BOARD [SM]2.4502.896.401.450.89e 2022 OS Sep 2022SANICHDATU'S RI D PANG CHOW HUAT [DIR/CEO]0.0007.3617.36105 Sep 2022 OS Sep 2022PBBANKCMPLOYEES PROVIDENT FUND BOARD [SM]2.4502.896.401.450.89e 2022 OS Sep 2022SANICHNK CHOK CHOW HUAT [DIR/CEO]0.0007.3617.36105 sep 2022 OS Sep 2024PBBANKCMPLOYEES PROVIDENT FUND BOARD [SM]2.2402.896.401.450.59e 2022 OS Sep 2022SANICHNK CHOK CHOW HUAT [DIR/CEO]3.0004.36105.2377.9005 sep 2022 OS Sep 2024PBBANKCMPLOYEES PROVIDENT FUND BOARD [SM]1.7252.896.301.410.59e 2022 OS Sep 2022SCOMENMK CHOK CHON [JN/LEQ_LENT/SISH]3.5004.40675.23705 sep 2022 OS Sep 2024PBBANKCMPLOYEES PROVIDENT FUND BOARD [FFB BOARD [SM]1.7252.896.301.416.59e 2022 OS Sep 2022SCOMENMK SHUE JON-GONE AK A JAMES SHUE [DIR/CEO]3.5004.40675.23705 sep 2022 OS Sep 2024PCHAMCMPLOYEES PROVIDENT FUND BOARD [FFB BOARD [SM]<	07 Sep 2022 - 07 Sep 2022	PA	DATUK SERI LAU KUAN KAM [DIR/CEO]	150	639	0.534	05 Sep 2022 - 05 Sep 2022	RHBBANK	KUMPULAN WANG PERSARAAN (DIPERBADANKAN) [SSH]	20	222,450	5.281
Sep 222 - 05 Sep 2022PADATIX SER LAUKUAN KAM [DR/CED]61/981/981/988	05 Sep 2022 - 05 Sep 2022	PA	DATUK SERI LAU KUAN KAM [SSH]	6,194	87,781	6.355	01 Sep 2022 - 01 Sep 2022	RHBBANK	EMPLOYEES PROVIDENT FUND BOARD [SSH]	1,190	1,759,093	41.763
Cosep 2022 02 sep 2022 PADIM EMPLOYEES PROVIDENT FUND BOARD [SSH] 145 8.68 0 8 Sep 2022 0.8 Sep 2022 SANCH DATO 'SIN DR PANG CHOW HUAT [SSH] 0.000 7.63 5.24 0 Sep 2022 0.6 Sep 2022 PBBANK EMPLOYEES PROVIDENT FUND BOARD [SSH] 2.415 2.896.54 1.49 0 f sep 2022 0.7 Sep 2022 SANCH DATO 'SIN DR PANG CHOW HUAT [DIR/CED] 3.000 4.301 3.000 4.4087 3.000 4.4087 3.000 4.4087 3.000 4.4087 3.000 4.4087 3.000 4.4087 3.000 4.4087 3.000 4.4087 3.000 </td <td></td> <td>41.735</td>												41.735
Obsep 2022PBANKEMPLOYES PROVIDENT FUND BOADD [SSH]2.452.498.51.4980.759 2022 0.759 2022SAICHDATO'SIN DPANG CHOW HUAT [DIR/CED]0.0004.6305.0000.59 2022 0.59 2022PBANKEMPLOYES PROVIDENT FUND BOADD [SSH]2.492.491.51.4920.592 202 0.592 202SAINDMRCH KOK HOOL [SSH]4.0005.0004.0005.0004.0005.0004.0005.0004.0005.0004.0005.0004.0005.0004.0005.0004.0005.0005.0005.000MRCH KOK HOOL [SSH]4.0005.0004.0005.0004.0005.0004.0005.0004.0005.0004.0005.0004.0005.0004.0005.0005.0005.0005.000MRCH KOK HOUL [SSH]4.0005.0004.0005.0005.0005.000MRCH KOK HOUL [SSH]4.0004.0005.0004.0005.0005.0005.0005.000MRCH KOK HOUL [SSH]4.0005.0004.0005.000												5.248
OSAP OSAP <th< td=""><td></td><td></td><td></td><td></td><td></td><td></td><td></td><td></td><td></td><td></td><td></td><td></td></th<>												
Add Sep 2022 02 sep 2022PBBANKEMPLOYEES PROVIDENT FUND BOARD [SH]2.4572.893.881.4910.6 Sep 2022 0.6 Sep 2022SCOMNETM. SHULU JH.J.H.@.J.ERRY [SH]3.5004.40.03.500 </td <td></td> <td>7.196</td>												7.196
Name (1) Sep 2022 - 01 Sep 2002PBBANKEMPLOYEES PROVIDENT FUND BOARD [SSH]17252896.30149216 Sep 2022 - 06 Sep 2022SCOMNETMR SUEH CHIH-YU[SH].500044.00782.0030 Aug 2022 - 30 Aug 2022 - 30 Aug 2022 - 30 Sep 2022PGBANKEMPLOYEES PROVIDENT FUND BOARD [SSH]12.222.894.6114.0165 Sep 2022 - 06 Sep 2022SCOMNETMADAM WI HUEL-CHUNG [JR/CCO].50.0044.00782.0005 Sep 2022 - 05 Sep 2022PCHEMEMPLOYEES PROVIDENT FUND BOARD ("FEP BOARD") [SH]32.0067.30.0081.0065 Sep 2022 - 06 Sep 2022SCOMNETMR SHIUE JONG-GOAL ALA JAMES SHIUE [JR/CCO].50.0044.00782.0005 Sep 2022 - 05 Sep 2022PCHEMEMPLOYEES PROVIDENT FUND BOARD ("FEP BOARD") [SH].70.0070.7070.7080.0065 Sep 2022 - 06 Sep 2022SCOMNETMR SHIUE JONG-GOAL ALA JAMES SHIUE [JR/CCO].41.00												59.009
OG Sep 2022 - 06 Sep 2022 PCHEM EMPLOYEES PROVIDENT FUND BOARD ("EPF BOARD) (SSH) 418 673,503 8.419 66 Sep 2022 - 06 Sep 2022 SCOMNET MR SHUE JONG-ZONE A.K.A. JAMES SHUE [DIR/CED] 53,000 444,007 58.29 05 Sep 2022 - 05 Sep 2022 PCHEM EMPLOYEES PROVIDENT FUND BOARD ("EPF BOARD) (SSH) 329 673,085 8.419 66 Sep 2022 - 06 Sep 2022 SCOMNET MR SHUE JONG-ZONE A.K.A. JAMES SHUE [DIR/CED] 53,000 444,007 58.29 02 Sep 2022 - 05 Sep 2022 PCHEM EMPLOYEES PROVIDENT FUND BOARD ("EPF BOARD) (SSH) 769 673,055 8.419 66 Sep 2022 - 06 Sep 2022 SCOMNET MR SHUE JONG-ZONE A.K.A. JAMES SHUE [SSH] 53,000 444,007 58.29 01 Sep 2022 - 01 Sep 2022 PCHEM EMPLOYEES PROVIDENT FUND BOARD ("EPF BOARD) (SSH) 5.206 8.419 66 Sep 2022 - 06 Sep 2022 SCOMNET MR SHUE JONG-CONE A.K.A. JAMES SHUE [SSH] 53.00 444,007 58.29 01 Sep 2022 - 01 Sep 2022 PCHEM EMPLOYEES PROVIDENT FUND BOARD ("EPF BOARD) (SSH) 5.206 6.375 6.375 6.375 6.375 6.375 6.375 6.375 6.375 6.375 6.375 6.375 6.375 6.375 6.375 6.3												58.296
OS SEP 2022 $-$ 05 Sep 2022PCHEMEMPLOYEES PROVIDENT FUND BOARD (TEPF BOARD) (SSH)329673,0858.41406 Sep 2022 $-$ 05 Sep 2022SCOMNETM SHUE JONG-ZONE A.K. JAMES SHIUE (SSH)-5400444,087-82.9902 Sep 2022 $-$ 05 Sep 2022PCHEMEMPLOYEES PROVIDENT FUND BOARD (TEPF BOARD) (SSH) -769 $672,756$ 8.49 $66 Sep 2022 - 06 Sep 2022SCOMNETMADAM WU HUEI-CHUNG (SSH)-35,000444,00782.9901 Sep 2022 - 05 Sep 2022PCHEMEMPLOYEES PROVIDENT FUND BOARD (TEPF BOARD) (SSH)3.200673,5258.41966 Sep 2022 - 06 Sep 2022SCOMNETMADAM WU HUEI-CHUNG (SSH)-35,000444,00782.9901 Sep 2022 - 05 Sep 2022PCHEMEMPLOYEES PROVIDENT FUND BOARD (TEPF BOARD) (SSH)3.200673,5258.41965 Sep 2022 - 05 Sep 2022SDREDM RLONG CHING HONG [DIR/CEO]72,552316,14169.1902 Sep 2022 - 05 Sep 2022PCHEMHUAREN HULDINGS SDN BHD [SSH]4.82047,5676.327762.922 - 09 Sep 2022SENFONGRE RHOCK LAI [SH]2.532316,14169.1902 Sep 2022 - 05 Sep 2022PCCAMALAYSIAN CHINESE ASSOCIATION [SSH]4.83247,5676.327772.532316,14169.1902 Sep 2022 - 05 Sep 2022PCCAMALAYSIAN CHINESE ASSOCIATION [SSH]4.83247,5676.327772.532316,14169.1902 Sep 2022 - 05 Sep 2022PCCASENFONGMALAYSIAN$	30 Aug 2022 - 30 Aug 2022	PBBANK	EMPLOYEES PROVIDENT FUND BOARD [SSH]	-12,242	2,894,614	14.91	06 Sep 2022 - 06 Sep 2022	SCOMNET	MADAM WU HUEI-CHUNG [DIR/CEO]	-35,000	444,087	58.296
02 Sep 2022 0 Sep 2022PCHEMEMPLOYEES PROVIDENT FUND BOARD (TEPF BOARD) (SM) 769 $672,76$ 8.409 $668p 2022 0.68p 2022SCOMNETMADAM WHUEL-CHUNG (SM)5.00044.00782.0901 Sep 2022 0.05 sep 2022PCHEMEMPLOYEES PROVIDENT FUND BOARD (TEPF BOARD) (SM)3.200673,528.419658p 2022 0.05 sep 2022SREDMADAM WHUEL-CHUNG (SM)72.650$	06 Sep 2022 - 06 Sep 2022	PCHEM	EMPLOYEES PROVIDENT FUND BOARD ("EPF BOARD") [SSH]	418	673,503	8.419	06 Sep 2022 - 06 Sep 2022	SCOMNET	MR SHIUE JONG-ZONE A.K.A. JAMES SHIUE [DIR/CEO]	-35,000	444,087	58.297
No. No. <td>05 Sep 2022 - 05 Sep 2022</td> <td>PCHEM</td> <td>EMPLOYEES PROVIDENT FUND BOARD ("EPF BOARD") [SSH]</td> <td>329</td> <td>673,085</td> <td>8.414</td> <td>06 Sep 2022 - 06 Sep 2022</td> <td>SCOMNET</td> <td>MR SHIUE JONG-ZONE A.K.A JAMES SHIUE [SSH]</td> <td>-35,000</td> <td>444,087</td> <td>58.297</td>	05 Sep 2022 - 05 Sep 2022	PCHEM	EMPLOYEES PROVIDENT FUND BOARD ("EPF BOARD") [SSH]	329	673,085	8.414	06 Sep 2022 - 06 Sep 2022	SCOMNET	MR SHIUE JONG-ZONE A.K.A JAMES SHIUE [SSH]	-35,000	444,087	58.297
30 Aug 2022 - 30 Aug 2022 PCHEM EMPLOYEES PROVIDENT FUND BOARD ("EPF BOARD) (SSM) -2,155 670,246 8.78 75 pe 2022 - 09 Sep 2022 SENFON ER HOCK LAI [DIR/CE0] 52,35 316,14 6.91 02 Sep 2022 - 02 Sep 2022 PECA HUAREN HOLDINGS SON BHD [SSM] 4.832 4.767 6.327 75 pe 2022 - 09 Sep 2022 SENFONG RE RHOCK LAI [DIR/CE0] 2,532 316,14 6.91 02 Sep 2022 - 02 Sep 2022 PECA MALAYSIAN CHINESE ASSOCIATION [SSH] 4.832 4.767 6.327 75 pe 2022 - 09 Sep 2022 SENFONG MER RHOCK LAI [SSH] 2,532 316,14 6.91 02 Sep 2022 - 09 Sep 2022 PECA MALAYSIAN CHINESE ASSOCIATION [SSH] 4.832 4.767 6.327 75 pe 2022 - 09 Sep 2022 SENFONG SENFONG SUBBER PANJ ISDN.BHD [SSH] 2,532 316,14 6.91 02 Sep 2022 - 09 Sep 2022 PENFON SENFONG SENF	02 Sep 2022 - 02 Sep 2022	PCHEM	EMPLOYEES PROVIDENT FUND BOARD ("EPF BOARD") [SSH]	-769	672,756	8.409	06 Sep 2022 - 06 Sep 2022	SCOMNET	MADAM WU HUEI-CHUNG [SSH]	-35,000	444,087	58.296
02 Sep 2022 - 02 Sep 2022 PECCA HUAREN HOLDINGS SON BHD [SSH] 4.832 47,567 6.327 Product Sep 2022 - 02 Sep 2022 SENFONG MRE HOCK LAI [SSH] 2,532 31,614 6.97 02 Sep 2022 - 02 Sep 2022 PECCA MALAYSIAN CHINESE ASSOCIATION [SSH] 4.832 47,567 6.327 75ep 2022 - 09 Sep 2022 SENFONG SUMBER PANJISON. BHD [SSH] 2,532 315,614 6.30 05 sep 2022 - 05 Sep 2022 PELIKAN MRLO HOLDIKAET [DIR/CEO] 263 13.038 17.082 25ep 2022 - 06 Sep 2022 SENFONG RHOCK LAI [DIR/CEO] 17.20 31.614 6.30 05 sep 2022 - 06 Sep 2023 PELIKAN MRLO HOLDIKAET [DIR/CEO] 263 13.038 17.082 25ep 2022 - 06 Sep 2022 SENFONG RHOCK LAI [DIR/CEO] 17.20 31.614 6.30 05 sep 2023 - 06 Sep 2024 PELIKAN PELIKAN PELIKAN PELIKAN 17.20 31.614 6.30 05 sep 2024 - 06 Sep 2024 PENFONG PENFONG PENFONG PENFONG 17.20 31.614 6.30										7		
O2 Sep 2022 0 Sep 2022 PECCA MALAYSIAN CHINESE ASSOCIATION [SSH] 4.832 47,567 6.327 O7 Sep 2022 0 Sep 2022 SENFONG SUMBER PANJI SDN. BHD. [SSH] 2,532 315,541 6.800 06 Sep 2022 - 06 Sep 2022 PELIKAN MR LOO HOOI KEAT [DIR/CEO] 263 13,038 17.082 O2 Sep 2022 - 06 Sep 2022 SENFONG ENFONG ENFONCE 17.02 315,641 60.40												60.918
06 Sep 2022 - 06 Sep 2022 MAN MRLOO HOOI KEAT [DIR/CEO] 263 263 13,038 17.082 262 P2022 - 06 Sep 2022 - 06 Sep 202 - 06 Sep 2022 - 06 Sep 202 - 06 Sep												60.918
												60.803
06 Sep 2022 - 06												60.43

Disclaimer: The Information in Insider Activity is extracted from www.shareinvestor.com/fundamental/insider_trades. The information on this page is provided as a service to readers. It does not constitute financial advice and/or any investment recommendations. We assume no liability for damages resulting from or arising out of the use of such information. Whilst every effort is made to ensure accuracy, the information presented is not the official record of shareholder filings. Readers are advised to read the original filings on the Bursa Malaysia website at www.bursamalaysia.com

THURSDAY SEPT 15, 2022 Invest | 36

Notice Period is 09 Septer											
			Bought / (Sold)	No. of S After T	rade	Notice Period is 09 Septe			Bought / (Sold)	No. of S After T	
Effective Change Date	Stock Name	Buyer/ Seller Name [Classification]	['000] Total	['00 Total	%	Effective Change Date	Stock Name	Buyer/ Seller Name [Classification]	['000]	['00	
					Held				Total	Total	Held
02 Sep 2022 - 06 Sep 2022	SENFONG	SUMBER PANJI SDN. v BHD. [SSH]	1,722	313,009	60.315	02 Sep 2022 - 02 Sep 2022	TRIMODE	DATO' HEW HAN SENG [SSH]	100	117,298	70.662
01 Sep 2022 - 01 Sep 2022	SERNKOU	MR LOW PENG SIAN @ CHUA PENG SIAN [DIR/CEO]	-5,750	102,760	45.332	02 Sep 2022 - 02 Sep 2022	TRIMODE	DATIN SAM CHOI LAI [SSH]	100	33,987	20.474
05 Sep 2022 - 05 Sep 2022	SIAB	DATO DR CHANG LIK SEAN [SSH]	500	56,084	11.454	02 Sep 2022 - 02 Sep 2022	TRIMODE	DATIN SAM CHOI LAI [DIR/CEO]	100	33,987	20.474
06 Sep 2022 - 06 Sep 2022	SIME	EMPLOYEES PROVIDENT FUND BOARD [SSH]	3,000	646,537	9.494	22 Jul 2022 - 22 Jul 2022	TRIVE	UBS GROUP AG [SSH]	0.2	75,816	6
05 Sep 2022 - 05 Sep 2022	SIME	EMPLOYEES PROVIDENT FUND BOARD [SSH]	464	643,537	9.45	22 Jul 2022 - 22 Jul 2022	TRIVE	UBS AG [SSH]	0.2	75,816	6
05 Sep 2022 - 05 Sep 2022	SIME	AMANAHRAYA TRUSTEES BERHAD - AMANAH SAHAM	-10,000	2,710,953	39.809	22 Jul 2022 - 22 Jul 2022	TRIVE	UBS AG LONDON BRANCH [SSH]	0.2	75,816	6
	0.1.15	BUMIPUTERA [SSH]				09 Sep 2022 - 09 Sep 2022	TSH	TAN AIK PEN [DIR/CEO]	500	300,799	21.794
02 Sep 2022 - 02 Sep 2022	SIME	EMPLOYEES PROVIDENT FUND BOARD [SSH]	206	643,073	9.443	08 Sep 2022 - 08 Sep 2022	TSH	TAN AIK PEN [SSH]	500	300,299	21.758
02 Sep 2022 - 02 Sep 2022	SIME	AMANAHRAYA TRUSTEES BERHAD - AMANAH SAHAM BUMIPUTERA [SSH]	-10,000	2,720,953	39.956	08 Sep 2022 - 08 Sep 2022	TSH	TAN AIK PEN [DIR/CEO]	500	300,299	21.758
30 Aug 2022 - 01 Sep 2022	SIME	EMPLOYEES PROVIDENT FUND BOARD [SSH]	152	642,867	9.44	07 Sep 2022 - 07 Sep 2022	TSH	TAN AIK PEN [SSH]	500	299,799	21.722
07 Sep 2022 - 07 Sep 2022	SIMEPLT	KUMPULAN WANG PERSARAAN (DIPERBADANKAN) [SSH]	159	457,219	6.611	07 Sep 2022 - 07 Sep 2022	TSH	TAN AIK PEN [DIR/CEO]	500	299,799	21.722
05 Sep 2022 - 05 Sep 2022	SIMEPLT	EMPLOYEES PROVIDENT FUND BOARD [SSH]	265	936,148	13.536	06 Sep 2022 - 06 Sep 2022	тзн	TAN AIK PEN [SSH]	550	299,299	21.686
05 Sep 2022 - 05 Sep 2022	SIMEPLT	KUMPULAN WANG PERSARAAN (DIPERBADANKAN) [SSH]	7	457,060	6.609		тѕн	TAN AIK PEN [DIR/CEO]	550	299,299	21.686
	SIMEPROP		-287	618,037	9.087	06 Sep 2022 - 06 Sep 2022					
01 Sep 2022 - 01 Sep 2022		EMPLOYEES PROVIDENT FUND BOARD [SSH]	-324		9.087	05 Sep 2022 - 05 Sep 2022	TSH	TAN AIK PEN [SSH]	550	298,749	21.646
30 Aug 2022 - 30 Aug 2022	SIMEPROP	EMPLOYEES PROVIDENT FUND BOARD [SSH]		618,324		05 Sep 2022 - 05 Sep 2022	TSH	TAN AIK PEN [DIR/CEO]	550	298,749	21.646
08 Sep 2022 - 08 Sep 2022	SKPRES	KUMPULAN WANG PERSARAAN (DIPERBADANKAN) [SSH]	-109	134,435	8.605	02 Sep 2022 - 02 Sep 2022	TSH	TAN AIK PEN [SSH]	550	298,199	21.606
06 Sep 2022 - 06 Sep 2022	SKPRES	EMPLOYEES PROVIDENT FUND BOARD [SSH]	-516	83,799	5.364	06 Sep 2022 - 06 Sep 2022	TWL	DATO' TAN WEI LIAN [DIR/CEO]	-103,000	1,034,360	27.73
07 Sep 2022 - 07 Sep 2022	SKPRES	KUMPULAN WANG PERSARAAN (DIPERBADANKAN) [SSH]	-345	134,544	8.612	06 Sep 2022 - 06 Sep 2022	TWL	TWL CAPITAL BERHAD [SSH]	-103,000	1,034,360	27.729
05 Sep 2022 - 05 Sep 2022	SKPRES	EMPLOYEES PROVIDENT FUND BOARD [SSH]	-54	84,315	5.397	06 Sep 2022 - 06 Sep 2022	TWL	MISS TAN LEE CHIN [DIR/CEO]	-103,000	1,034,360	27.729
02 Sep 2022 - 02 Sep 2022	SKPRES	EMPLOYEES PROVIDENT FUND BOARD [SSH]	635	84,369	5.4	06 Sep 2022 - 06 Sep 2022	TWL	DATO' TAN WEI LIAN [SSH]	-103,000	1,034,360	27.73
01 Sep 2022 - 01 Sep 2022	SKPRES	EMPLOYEES PROVIDENT FUND BOARD [SSH]	-1,589	83,734	5.359	06 Sep 2022 - 06 Sep 2022	TWL	MISS TAN LEE CHIN [SSH]	-103,000	1,034,360	27.729
02 Sep 2022 - 02 Sep 2022	SKPRES	KUMPULAN WANG PERSARAAN (DIPERBADANKAN) [SSH]	-1,000	134,890	8.634	06 Sep 2022 - 06 Sep 2022	TWL	DATIN SEK CHIAN NEE [SSH]	-103,000	1,034,360	27.73
30 Aug 2022 - 30 Aug 2022	SKPRES	EMPLOYEES PROVIDENT FUND BOARD [SSH]	-723	85,323	5.461	06 Sep 2022 - 06 Sep 2022	TWL	DATIN SEK CHIAN NEE [DIR/CEO]	-103,000	1,034,360	27.73
07 Sep 2022 - 09 Sep 2022	SMILE	DATO DR. WONG RUEN YUAN [DIR/CEO]	75	134,689	53.788	06 Sep 2022 - 06 Sep 2022	UMW	EMPLOYEES PROVIDENT FUND BOARD [SSH]	27	145,551	12.458
07 Sep 2022 - 09 Sep 2022	SMILE	DATO DR. WONG RUEN YUAN [SSH]	75	134,689	53.788	05 Sep 2022 - 05 Sep 2022	UMW	EMPLOYEES PROVIDENT FUND BOARD [SSH]	53	145,524	12.456
07 Sep 2022 - 09 Sep 2022	SMILE	DATIN WONG CHIEN YUE [SSH]	75	134,174	53.502	02 Sep 2022 - 02 Sep 2022	UMW	EMPLOYEES PROVIDENT FUND BOARD [SSH]	93	145,471	12.452
07 Sep 2022 - 09 Sep 2022	SMILE	DATIN WONG CHIEN YUE [DIR/CEO]	75	133,974	53.502	01 Sep 2022 - 01 Sep 2022	UMW	EMPLOYEES PROVIDENT FUND BOARD [SSH]	56	145,377	12.444
30 Aug 2022 - 30 Aug 2022	SMILE	DATO DR. WONG RUEN YUAN [SSH]	58	134,614	53.758	30 Aug 2022 - 30 Aug 2022	UMW	EMPLOYEES PROVIDENT FUND BOARD [SSH]	89	145,320	12.439
30 Aug 2022 - 30 Aug 2022	SMILE	DATO DR. WONG RUEN YUAN [DIR/CEO]	58	134,614	53.758	06 Sep 2022 - 06 Sep 2022	UOADEV	EMPLOYEES PROVIDENT FUND BOARD ("EPF BOARD") [SSH]	19	248,479	10.321
30 Aug 2022 - 30 Aug 2022	SMILE	DATIN WONG CHIEN YUE [SSH]	58	134,099	53.472	05 Sep 2022 - 05 Sep 2022	UOADEV	EMPLOYEES PROVIDENT FUND BOARD ("EPF BOARD") [SSH]	138	248,460	10.32
30 Aug 2022 - 30 Aug 2022	SMILE	DATIN WONG CHIEN YUE [DIR/CEO]	58	133,899	53.472						
			58			02 Sep 2022 - 02 Sep 2022	UOADEV	EMPLOYEES PROVIDENT FUND BOARD ("EPF BOARD") [SSH]	150	248,322	10.315
30 Aug 2022 - 30 Aug 2022	SMILE	SMILE-LINK RESOURCES (M) SDN BHD [SSH]		116,292	46.442	06 Sep 2022 - 06 Sep 2022	UTDPLT	EMPLOYEES PROVIDENT FUND BOARD [SSH]	-129	38,242	9.22
17 Aug 2022 - 17 Aug 2022	SNTORIA	TWL CAPITAL BERHAD [SSH]	-3,100	29,607	5.309	06 Sep 2022 - 07 Sep 2022	UTDPLT	MR LOH HANG PAI @ LOW HENG FONG [DIR/CEO]	-10	170	0.041
02 Sep 2022 - 02 Sep 2022	STRAITS	RITHAUDDIN HUSSEIN JAMALATIFF BIN JAMALUDDIN [SSH]	300	78,737	8.357	02 Sep 2022 - 05 Sep 2022	UTDPLT	MR LOH HANG PAI @ LOW HENG FONG [DIR/CEO]	-20	180	0.043
06 Sep 2022 - 06 Sep 2022	SUNWAY	EMPLOYEES PROVIDENT FUND BOARD [SSH]	9	406,930	8.32	02 Sep 2022 - 02 Sep 2022	UTDPLT	EMPLOYEES PROVIDENT FUND BOARD [SSH]	-53	38,372	9.251
05 Sep 2022 - 05 Sep 2022	SUNWAY	EMPLOYEES PROVIDENT FUND BOARD [SSH]	22	406,921	8.32	22 Aug 2022 - 26 Aug 2022	UTDPLT	PERBADANAN PEMBANGUNAN PERTANIAN NEGERI PERAK [SSH]	-2,198	23,932	5.769
02 Sep 2022 - 02 Sep 2022	SUNWAY	EMPLOYEES PROVIDENT FUND BOARD [SSH]	-90	406,898	8.32	01 Sep 2022 - 01 Sep 2022	UTDPLT	EMPLOYEES PROVIDENT FUND BOARD [SSH]	-124	38,425	9.264
01 Sep 2022 - 01 Sep 2022	SUNWAY	EMPLOYEES PROVIDENT FUND BOARD [SSH]	-30	406,987	8.32				-150		
06 Sep 2022 - 06 Sep 2022	SWIFT	MR LOO HOOI KEAT [DIR/CEO]	30	342,022	38.601	30 Aug 2022 - 30 Aug 2022	UTDPLT	EMPLOYEES PROVIDENT FUND BOARD [SSH]		38,549	9.293
06 Sep 2022 - 06 Sep 2022	SWIFT	MR LOO HOOI KEAT [SSH]	30	342,022	38.601	02 May 2022 - 05 Sep 2022	UTDPLT	MR LOH HANG PAI @ LOW HENG FONG [DIR/CEO]	-20	180	0.043
30 Aug 2022 - 30 Aug 2022	SWIFT	MR LOO HOOI KEAT [SSH]	10	341,992	38.593	05 Sep 2022 - 07 Sep 2022	WANGZNG	MR HUI CHING CHI [DIR/CEO]	139	95,121	59.99
30 Aug 2022 - 30 Aug 2022	SWIFT	MR LOO HOOI KEAT [DIR/CEO]	10	341,992	38.593	05 Sep 2022 - 07 Sep 2022	WANGZNG	MR HUI CHING CHI [SSH]	139	95,121	59.99
02 Sep 2022 - 02 Sep 2022	SYSCORP	MR JACK WILLIEN @ WILLIAM ANAK JINEP [DIR/CEO]	32	32	0.003	01 Sep 2022 - 01 Sep 2022	WANGZNG	MR HUI CHING CHI [SSH]	119	94,982	59.9
06 Sep 2022 - 06 Sep 2022	TAKAFUL	EMPLOYEES PROVIDENT FUND BOARD [SSH]	68	98,624	11.779	01 Sep 2022 - 01 Sep 2022	WANGZNG	MR HUI CHING CHI [DIR/CEO]	119	94,982	59.9
02 Sep 2022 - 02 Sep 2022	TAKAFUL	EMPLOYEES PROVIDENT FUND BOARD [SSH]	346	98,556	11.771	06 Sep 2022 - 06 Sep 2022	WIDAD	TAN SRI MUHAMMAD IKMAL OPAT BIN ABDULLAH [SSH]	9,000	1,429,883	51.948
01 Sep 2022 - 01 Sep 2022	TAKAFUL	EMPLOYEES PROVIDENT FUND BOARD [SSH]	500	98,210	11.729	05 Sep 2022 - 06 Sep 2022	WILLOW	MR WONG AH CHIEW [SSH]	100	274,994	56.713
30 Aug 2022 - 30 Aug 2022	TAKAFUL	EMPLOYEES PROVIDENT FUND BOARD [SSH]	238	97,710	11.67	05 Sep 2022 - 06 Sep 2022	WILLOW	MR WONG AH CHIEW [DIR/CEO]	100	274,994	56.713
08 Sep 2022 - 08 Sep 2022	TIMECOM	KUMPULAN WANG PERSARAAN (DIPERBADANKAN) ("KWAP")	99	100,428	5.468	08 Sep 2022 - 08 Sep 2022	WPRTS	KUMPULAN WANG PERSARAAN (DIPERBADANKAN) [SSH]	75	230,974	6.774
00 00p 2022 00 00p 2022	TIMEOON	[SSH]		100,420	0.400	06 Sep 2022 - 06 Sep 2022	WPRTS	EMPLOYEES PROVIDENT FUND BOARD [SSH]	62	286,765	8.41
06 Sep 2022 - 06 Sep 2022	TIMECOM	EMPLOYEES PROVIDENT FUND BOARD [SSH]	-1,202	179,822	9.791	06 Sep 2022 - 06 Sep 2022	WPRTS	KUMPULAN WANG PERSARAAN (DIPERBADANKAN) [SSH]	255	230,899	6.772
07 Sep 2022 - 07 Sep 2022	TIMECOM	KUMPULAN WANG PERSARAAN (DIPERBADANKAN) ("KWAP")	115	100,329	5.463	02 Sep 2022 - 02 Sep 2022	WPRTS	EMPLOYEES PROVIDENT FUND BOARD [SSH]	1,000	286,703	8.408
		[SSH]				01 Sep 2022 - 01 Sep 2022	WPRTS	EMPLOYEES PROVIDENT FUND BOARD [SSH]	731	285,703	8.378
05 Sep 2022 - 05 Sep 2022	TIMECOM	EMPLOYEES PROVIDENT FUND BOARD [SSH]	-461	181,024	9.857	30 Aug 2022 - 30 Aug 2022	WPRTS	EMPLOYEES PROVIDENT FUND BOARD [SSH]	641	284,972	8.357
06 Sep 2022 - 06 Sep 2022	TIMECOM	KUMPULAN WANG PERSARAAN (DIPERBADANKAN) ("KWAP") [SSH]	200	100,214	5.457	07 Sep 2022 - 08 Sep 2022	WTK	MR WONG KIE CHIE [SSH]	402	168,137	35.918
02 Sep 2022 - 02 Sep 2022	TIMECOM	EMPLOYEES PROVIDENT FUND BOARD [SSH]	-80	181,485	9.882	05 Sep 2022 - 06 Sep 2022	WTK	MR WONG KIE CHIE [SSH]	491	167,735	35.832
						01 Sep 2022 - 02 Sep 2022	WTK	MR WONG KIE CHIE [SSH] MR WONG KIE CHIE [SSH]	689	167,243	35.832
01 Sep 2022 - 01 Sep 2022	TIMECOM	EMPLOYEES PROVIDENT FUND BOARD [SSH]	-84	181,565	9.886	08 Sep 2022 - 08 Sep 2022	YINSON	KUMPULAN WANG PERSARAAN (DIPERBADANKAN) [SSH]		216,364	7.447
30 Aug 2022 - 30 Aug 2022	TIMECOM	EMPLOYEES PROVIDENT FUND BOARD [SSH]	-748	181,649	9.891				-1,000		
06 Sep 2022 - 06 Sep 2022	TM	EMPLOYEE PROVIDENT FUND BOARD (EPF BOARD) [SSH]	-1,983	700,620	18.497	06 Sep 2022 - 06 Sep 2022	YINSON	KUMPULAN WANG PERSARAAN (DIPERBADANKAN) [SSH]	-862	217,364	7.482
07 Sep 2022 - 07 Sep 2022	TM	KUMPULAN WANG PERSARAAN (DIPERBADANKAN) [SSH]	-416	394,062	10.404	01 Sep 2022 - 01 Sep 2022	YINSON	EMPLOYEES PROVIDENT FUND BOARD [SSH]	1,001	488,552	16.809
05 Sep 2022 - 05 Sep 2022	ТМ	EMPLOYEE PROVIDENT FUND BOARD (EPF BOARD) [SSH]	-976	702,603	18.55	02 Sep 2022 - 02 Sep 2022	YINSON	KUMPULAN WANG PERSARAAN (DIPERBADANKAN) [SSH]	166	218,226	7.509
06 Sep 2022 - 06 Sep 2022	тм	KUMPULAN WANG PERSARAAN (DIPERBADANKAN) [SSH]	-475	394,478	10.414	06 Sep 2021 - 07 Sep 2022	YKGI	DATUK IR MICHAEL HII EE SING [SSH]	712	65,374	14.54
02 Sep 2022 - 02 Sep 2022	тм	EMPLOYEE PROVIDENT FUND BOARD (EPF BOARD) [SSH]	-358	703,579	18.576	06 Sep 2022 - 06 Sep 2022	YTL	EMPLOYEES PROVIDENT FUND BOARD [SSH]	-2,917	623,046	5.683
05 Sep 2022 - 05 Sep 2022	тм	KUMPULAN WANG PERSARAAN (DIPERBADANKAN) [SSH]	322	394,953	10.427	06 Sep 2022 - 08 Sep 2022	YTL	DATO' YEOH SOO MIN [DIR/CEO]	240	59,981	0.547
01 Sep 2022 - 01 Sep 2022	ТМ	EMPLOYEE PROVIDENT FUND BOARD (EPF BOARD) [SSH]	-36	703,938	18.585	05 Sep 2022 - 05 Sep 2022	YTL	EMPLOYEES PROVIDENT FUND BOARD [SSH]	-1,415	625,963	5.709
02 Sep 2022 - 02 Sep 2022	тм	KUMPULAN WANG PERSARAAN (DIPERBADANKAN) [SSH]	-461	394,631	10.419	02 Sep 2022 - 02 Sep 2022	YTL	EMPLOYEES PROVIDENT FUND BOARD [SSH]	-1,425	627,378	5.722
30 Aug 2022 - 30 Aug 2022	тм	EMPLOYEE PROVIDENT FUND BOARD (EPF BOARD) [SSH]	-614	703,973	18.586	01 Sep 2022 - 01 Sep 2022	YTL	EMPLOYEES PROVIDENT FUND BOARD [SSH]	-562	628,803	5.735
07 Sep 2022 - 07 Sep 2022	TOYOVEN	MR LIM GUAN LEE [DIR/CEO]	-100	11,497	9.768	30 Aug 2022 - 30 Aug 2022	YTL	EMPLOYEES PROVIDENT FUND BOARD [SSH]	-2,989	629,365	5.74
07 Sep 2022 - 07 Sep 2022	TOYOVEN	MR LIM GUAN LEE [SSH]	-100	11,497	9.768	05 Sep 2022 - 05 Sep 2022	ZECON	DATUK HAJI ZAINAL ABIDIN BIN HAJI AHMAD [SSH]	22	63,606	39.151
02 Sep 2022 - 02 Sep 2022	TRIMODE	DATO' HEW HAN SENG [DIR/CEO]	100	117,298	70.662	05 Sep 2022 - 05 Sep 2022	ZECON	DATUK HAJI ZAINAL ABIDIN BIN HAJI AHMAD [DIR/CEO]	22	63,606	43.151
the second second											

Disclaimer: The Information in Insider Activity is extracted from <u>www.shareinvestor.com/fundamental/insider_trades</u>. The information on this page is provided as a service to readers. It does not constitute financial advice and/or any investment recommendations. We assume no liability for damages resulting from or arising out of the use of such information. Whilst every effort is made to ensure accuracy, the information presented is not the official record of shareholder filings. Readers are advised to read the original filings on the Bursa Malaysia website at www.bursamalaysia.com





Stock Markets Data At Your Fingertips

Powerful browser-based market analytics platform. Access from anywhere

> click here to start your. 9 Day free trial

INVESTOR RELATIONS

THURSDAY SEPT 15, 2022 Invest | 37



HENGYUAN REFINING COMPANY BERHAD

The Board of Directors of Hengyuan Refining Company Berhad (**HENGYUAN**) is

Disclaimer:



pleased to announce the Company's financing plans based on formal agreements executed between the parties:

- 1. Establishment of an unrated medium term notes programme of up to RM5.0 billion in nominal value, which will be issued in tranches over a tenure of 30 years via bought deal or private placement, with AmInvestment Bank Berhad and Maybank Investment Berhad as the Joint Principal Advisers/Joint Lead Arrangers/Joint Lead Managers and Malaysian Trustees Berhad as the Trustee; and
- Acceptance of multi-currency revolving credit facilities comprising of (i) USD revolving credit facility of up to USD235.0 million and (ii) MYR revolving credit facility of up to RM250.0 million offered by AmBank (M) Berhad, China Construction Bank Corporation, Labuan Branch and Malayan Banking Berhad.

INVESTOR RELATIONS

THURSDAY SEPT 15, 2022 Invest | 38

HSS ENGINEERS BERHAD

HSS Engineers Berhad **(HSSEB)** wishes to announce that HSS Integrated Sdn Bhd, an associate of HSS Engineers Berhad, accepted "Surat Setuju Terima" from Kerajaan Negeri Kedah

Darul Aman appointing HSS Integrated Sdn Bhd as the engineering consultant to provide engineering consultancy and supervision services for the Project. Pursuant to the exclusive teaming arrangement between HSS Integrated Sdn Bhd and HSS Engineering Sdn Bhd, a wholly-owned subsidiary of HSS Engineers Berhad, HSS Integrated Sdn Bhd and HSS Engineering Sdn Bhd will be collaborating exclusively to execute and complete the Services.



KPJ HEALTHCARE BERHAD

The Board of Directors of KPJ Healthcare Berhad **(KPJ)** wishes to announce that the Company's subsidiary JETA GARDENS (QLD) PTY LTD had, on 12 September 2022, entered into a Contract for Commercial Land and Buildings with JLAND AUSTRALIA PTY LTD for the proposed disposal of 2 parcels of vacant freehold development land in



Bethania Queensland Australia. The proposed disposal is to enable KPJ to dispose of its non-core assets as part of the implementation of its transformation plan and costs optimisation.

INVESTOR RELATIONS

THURSDAY SEPT 15, 2022 **Inveșt** | 39



MALAYAN BANKING BERHAD

The Board of Directors of Malayan Banking Berhad **(MAYBANK)** wishes to announce that the Bank has entered into the following agreements with Permodalan Nasional Berhad:

 Tenancy Agreement dated 12 September 2022 for the tenancy by Maybank of Level 6 and Levels 43 to 74 (inclusive) of the Office Tower; and



2. Lease Agreement dated 12 September 2022 for the leasing of Menara Maybank to PNB.

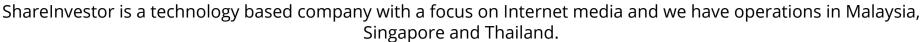
The Tenancy Agreement and the Lease Agreement are inter-conditional and are collectively referred to as the Transactions Agreements.

As part of the Bank's strategic evaluation for its future corporate head office and taking into consideration its ESG ambitions, the Bank had conducted a robust evaluation process since 2019 and had considered strategic options and had chosen to move to Menara Merdeka 118 as it generates the best net present value.

NAME OF COMPANY	OFFER	PERIOD	ISSUE PRICE	LISTING	DATE OF
	OPENING	CLOSING	(Per Ordinary Share)	SOUGHT	LISTING
AME REAL ESTATE INVESTMENT TRUST	17 Aug 2022	24 Aug 2022	RM0.25	MAIN MARKET	20 Sep 2022
PT RESOURCES HOLDINGS BERHAD	30 Aug 2022	12 Sept 2022	RM0.36	ACE MARKET	27 Sept 2022
COSMOS TECHNOLOGY INTERNATIONAL BERHAD	14 Sept 2022	22 Sept 2022	RM0.35	ACE MARKET	6 Octr 2022

Disclaimer: The information in the Investor Relations page is extracted from individual companies' announcements in www.bursamalaysia.com. The information on this page is provided as a service to readers. We assume no liability for damages resulting from or arising out of the use of such information. Whilst every effort is made to ensure accuracy, the information presented has been simplified for your reading pleasure. Readers are advised to read the original and complete filings on the Bursa Malaysia website at <a href="https://www.bursamalaysia.com/market_information/announcements/company_announcements/comp

CAREER WITH US



We are the market leader in providing a combination of market data, analysis and news on various platforms to traders and investors.

Our websites include <u>www.shareinvestor.com</u> and <u>www.bursastation.com</u>. More information about our products and services can be found at <u>www.shareinvestorholdings.com</u>

We're looking for Drupal Developers who will be in charge of front-end development and backend/module development. This role requires expertise in PHP, HTML, CSS, JS, and an eye for design aesthetics. The candidates should be familiar and have a passion working with content management systems.

Interested candidates are encouraged to apply with full resume, present and expected salary and a recent photograph. Please send these to <u>hr.my@shareinvestor.com</u> for processing. ShareInvestor regrets that only shortlisted candidates shall be notified.

Drupal Developers (2 vacancies)

Job Responsibilities:

- Active participation in all UI / UX decisions
- Contribute actively to the continuous development and maintenance of development projects
- Enhance Drupal development quality
- Provide solutions to issues and suggestions for improvements.
- Designing and implementing new features to the system
- Ensuring optimal performance

Required Skills:

- At least 3 years of Drupal Theming and Front-End Development experience
- Proficient in PHP, HTML5/XHTML, CSS, Javascript, jQuery, AJAX, XML, Json
- Good Diploma/Degree in Computer Science/Computer Engineering.
- Experience working with Drupal's main modules, such as CTools, Views, Rules, Webform, and so on
- Ability to create custom Drupal modules
- Strong troubleshooting skills to fix bugs

Benefits:

- Career & growth opportunities
- Interesting projects
- Medical Insurance
- Incentives

Ruby on Rails Developer (1 vacancy)

Job Responsibilities:

- Develop quality web-based software modules on schedule with a focus on Ruby and Ruby on Rails applications.
- Explore and utilize the latest web-based technologies.
- Document design specifications, logic concepts and module description.
- Maintain and enhance existing web-based applications.

Required Skills:

- Experience in web-based programming/scripting is essential. Candidate must be able to explain clearly technical aspects of his/her past experiences and projects.
- Passion for programming and desire to learn new languages like Go.
- Good Diploma/Degree in Computer Science/Computer Engineering.
- Able to work well in a team and be able to follow documentation and coding standards.
- Knowledge in any of the following would be an added advantage
 - Ruby and Ruby on Rails Framework
 - Javascript and jQuery library
 - Go
 - Perl

CAREER WITH US

THURSDAY SEPT 15, 2022 Invest |41

Application Developer (C++/STL) (1vacancy)

Job Responsibilities

- Deliver quality software modules on schedule.
- Document design specifications, conceptions, module description.
- Maintain and enhance existing applications.

Required Skills:

- Passion for programming and desire to learn.
- Good Diploma/Degree in Computer Science/Computer Engineering.
- Skills in C++ is essential.
- Experience with Visual Studio, networking stack and Golang would be an advantage.
- Proactive, resourceful and self-motivated with strong analytical skills.
- Good interpersonal, written and communication skills.
- Able to work with little supervision.

Graphic Designer (1 vacancy)

Job Responsibilities

- Conceptualise and create visual artwork for inhouse publications, promotional posters, web banners, social media posts, infographics, and other marketing collaterals
- Understand creative directions and objectives
- Experienced in desktop publishing
- Meticulous with housekeeping and good organisational skills to manage design assets

Required Skills

- Diploma / Degree in Advertising/Visual Communications, Graphic Design or equivalent
- Minimum 2 years of Designer experience
- Highly proficient with Adobe CC apps (Adobe InDesign, Illustrator, Photoshop, etc) and Microsoft Office software
- Proven experience in graphic design with a strong portfolio
- Video production and web design experience will be an advantage

Marketing Executive (1 vacancy)



Job Responsibilities

- Assist MarCom Manager in all marketing undertakings
- Coordinating with all relevant parties to ensure timely delivery of projects
- Manage social media assets and digital marketing campaigns
- · Execution of online & on-ground events

Required Skills

- Graduate with Degree/Diploma in any Marketing disciplines.
- Minimum 1 year experience
- Excellent command of English and BM, both written and spoken.
- Familiar with digital platforms. (Google, Facebook, YouTube, LinkedIn, Instagram, WhatsApp and Telegram).

Interested candidates are encouraged to apply with full resume, present and expected salary and a recent photograph. Please send these to <u>hr.my@shareinvestor.com</u> for processing. ShareInvestor regrets that only shortlisted candidates shall be notified.