



A free weekly e-Publication by SHARE INVESTOR.com



- 02 **GOVT CHANNELLING RM5.08B TO MICRO SMES UNDER GKP, PAYMENT OF RM1.5B STARTS ON JUNE 10**
- 04 **LEADERBOARD**

- 10 SHARIAH HOT STOCKS
- CAREERS AT SHAREINVESTOR 16 11
- SHARIAH MOMENTUM UP 12 STOCKS

- **GROWTH STOCKS** 15
 - **DIVIDEND STOCKS**
- LONG COMPANIES
- 18 **INSIDER ACTIVITY**

06 **BEHIND THE ACTION**

80 **FROM THE OBSERVER**



14 **UP TRENDING STOCKS** 21 investor relations

22 REGIONAL MARKETS





READ REPORTS NOW



Managing Director (Malaysia)	Edward Stanislaus
& Publisher	edward@shareinvestor.com

Sales & Marketing

Director	Elizabeth Tan elizabeth.tan@shareinvestor.com	
Online IR	Letticia Wong	
Manager	letticia.wong@shareinvestor.com	

Advertising & Sponsorship Sales Manager | Sharon Lee sharon.lee@shareinvestor.com

Market Data Ana	alytics: (marketdata.my@shareinvestor.com)
A	L L L L L L L L L L L L L L L L L L L

Account Manager	Heidee Ahmad	
	heidee.ahmad@shareinvestor.com	
Assistant Manager	Foo Yong Jui yongjui.foo@shareinvestor.com	
Coordinator	Watie Nordin	

Market Data Analytics & Editorial

Data Analyst	Evelyn Yong	
Market Data &	Silas Emmanuel Joseph	
Media Coordinator	silas.joseph@shareinvestor.com	

Marketing Communications

Marcomm Manager	Danny Ng
Marcollin Manager	During Ng

Creative & Design

Manager	Andric See
Asst. Manager	Ivy Yap
Web Developer	Nurul Atiqah
	Aiman Jasmin
	Izwan Rusli
	Hamed Bohloul

IT Apps

Project Manager Sr. Software Engineer Software Engineer

Finance, Admin & HR

Manager Accounts Executive | Shireen Goh | Jessie Ho

Amir Yusoff

| Mohd. Qasem

| Lian Kok Keong

Shareinvestor Holdings

Chairman	Patrick Daniel
Group CEO	Christopher Lee
Group COO	Lim Dau Hee
Group CFO	Teo Siew May



Govt channelling **RM5.08b** to micro **SMEs under GKP**, payment of RM1.5b starts on June 10

ccording to Finance Minister Tengku Datuk Seri Zafrul Abdul Aziz, a total of RM5.08 billion has been allocated and will be channelled to nearly one million micro small and medium enterprises (micro SMEs) under the Geran Khas Prihatin (GKP) to tide over their difficulties since Covid-19 hit the country. The government hopes the direct assistance channelled to the micro SMEs will ease their burden, especially those affected by the implementation of the Movement Control Order (MCO) 3.0. Under PEMERKASA, announced on March 17, 2021, the government decided to provide GKP 3.0 of RM1,000 to more than one million micro traders to ensure the continuity of their business, especially in managing their cash flow. The government gave a similar commitment under PEMERKASA Plus, which was unveiled on May 31, 2021, where an additional amount of RM500 would be disbursed, increasing the total payment to RM1,500 for each micro SME to help them navigate through MCO 3.0. This means the total payment of GKP 3.0 is RM1.5 billion. He was pleased to inform that nearly one million micro SMEs involving existing recipients of MCO 1.0 and MCO 2.0, as well as micro SMEs that have been approved under MCO 3.0, will receive a payment of RM1,000 from June 10 (Thursday) in stages involving financial implications of almost RM1.0 billion. The payment will be credited directly to the bank account registered in the GKP system and the approval status can be checked from June 8, 2021 at the following link https://gkp.hasil. gov.my. An additional payment of RM500, involving an allocation of almost RM500 million, will be paid in July 2021 bringing the total amount under GKP 3.0 to RM1.5 billion.

Bursa Malaysia warns of investment scams impersonating legitimate institutions

carry the Bursa Malaysia name and logo on marketing-related materials and social media postings, offering high investment returns with a guarantee of little or no risk. Investors are directed to 'spoof' websites and phone numbers set up by scammers, these fake websites look nearly identical to the actual sites of legitimate financial institutions. Calls to the phone numbers provided reach the scammer who pretends to be an employee who will then direct investors to transfer funds to an account with a different name. Hence, it reminded the public to invest only with licensed parties. An updated investor alert list of unauthorised websites, investment products, companies and individuals, is available at Bursa Academy at https://www. bursaacademy.bursamarketplace.com/ en/sc- investor-alert. Additionally, investors should verify the information and not rely on unsolicited marketing materials. Investors should also compare and confirm websites or social media pages. Fake websites or social media pages will often have odd-looking (or low resolution) logos that do not match the legitimate company's logo. Investors should also avoid unusual payment methods and seek independent, professional advice. Be suspicious of unsolicited investment offers made online, on social media or over the phone. Bursa Malaysia said it does not engage third-party agents to represent it. If you receive unsolicited and or suspicious communications relating to or claiming to be agents of Bursa Malaysia, we recommend contacting us directly at 03-2732 0067 or via e-mail at bursa2u@ bursamalaysia.com to authenticate the content of any such communication.

Eye On The Markets

This week, on Thursday (10Jun), the Ringgit was 4.1185 against the USD from 4.1200 on Tuesday (8Jun). Meanwhile, the Ringgit was 3.1082 to the Sing Dollar on Thursday (10Jun). On Tuesday (8Jun), the FBM KLCI opened at 1581.44. As at Friday (11Jun) 10:00am, the FBM KLCI is down 4.43 points for the week at 1577.01. Over in US, the overnight Dow Jones Industrial Average closed up 19.10 points (+0.06%) to 34,466.24 whilst the NASDAQ added 108.58 points (+0.78%) to 14,020.33.



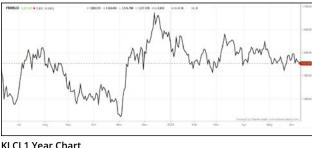
SI Portal.com Sdn Bhd (200001023956) (526564-M) Unit No. DF2-07-03A. Level 7, Persoft Tower, 6B Persiaran Tropicana, 47410 Petaling Jaya, Selangor Darul Ehsan.

Hotline : 603 7803 1791 Mobile : 011 6343 8939 Fax : 603 7803 1792

Website : www.ShareInvestor.com.my www.ShareInvestorHoldings.com www.Facebook.com/ShareInvestorMalaysia



According to Bursa Malaysia Bhd, investors are advised to be on high alert to protect themselves and others from becoming victims of investment fraud. It has recently observed an increase in the number of scams involving the misuse of the Bursa Malaysia name and corporate logo. In times of uncertainty, such as the current COVID-19 pandemic, scammers try to lure victims into participating in dubious investment schemes and activities. They often use unlicensed or unregistered companies, websites and promotional material that mimic legitimate financial institutions to deceive the investing public. Investment scams typically



Special feature from INVESTOR-ONE

Deep Diving into <u>HRnetGroup</u>



All data are accurate as of 4 June 2021.

Corporate Profile

HRnetGroup Limited (HRnetGroup) is a Singapore-based recruitment agency. The Company operates through two segments offering flexible staffing solutions primarily under its Recruit Express and *RecruitFirst* brands and professional recruitment under its *HRnet One*, *PeopleSearch*, *PeopleFirst* and *SearchAsia* brands. It also offers other services, such as payroll processing, Human Resource (HR) consulting and corporate training.

It serves a spectrum of industries, including financial institutions, retail and consumer, information technology and telecommunications, manufacturing, insurance and logistics, and functions such as human resources, finance, and accounting, and legal and compliance.

HRnetOne also provides solutions in talent acquisition, talent retention to talent management and development. Through its subsidiary, *REForce* (*Shanghai*) *Human Resources Management Consulting Co., Ltd.*, it provides management consulting services.

Key Statistics

EPS (SGD) a	0.04674	Trailing EPS (SGD) e	0.04674	NAV (SGD) b	0.3308
PE ^a	14.656	Trailing PE ^f	14.656	Price / NAV b	2.0707
Dividend (SGD) d	0.025000	Cash In Hand (SGD) 9	0.3313	Issued & Paid-up Shares ^C	1,002,672,000
Dividend Yield (%) ^d	3.650	Price / Cash In Hand 9	2.068	Treasury Shares h	8,735,000
Beta - 75 Days ⁱ	-0.021	R-Squared - 75 Days(%) ¹	0.34	Market Cap (M)	686.830
Beta - 500 Days ⁱ	0.640	R-Squared - 500 Days (%) ¹	16.80	Enterprise Value (M)	371.728
Piotroski F Score	6	Exchange Code	CHZ	Par Value (SGD)	n.a.
52 Weeks Volatility (%)	22.011	6-Month VWAP	0.614	Free Float (%)	18.4

Source: ShareInvestor WebPro

Technical Analysis



Source: ShareInvestor C² Chart

Based on the weekly chart for HRnetGroup, its share price has been trading along the 20 Day Moving average since June 2020. In September 2020, its share price suffered a steep drop with high volume, which resulted in breaching the lower limit of the Bollinger band. In the subsequent weeks, its share price remained near the lower limit of the band. However, a series of bullish weekly candle has displayed between October and December 2020. This can be confirmed from the Moving average convergence divergence (MACD) histogram, which has turned green during the period and the MACD line has crossed the signal line. This shows that its share price has turned into an uptrend.

The uptrend continued until the end of March 2021, where its share price has traded beyond the upper limit of Bollinger band, MACD histogram turning red and the crossover in MACD line, which indicates some form of profit taking.

Since then, its share price is trading sideways, and the movement is within the area of 20 Day moving average and upper Bollinger band. With the latest weekly bullish candlestick, this resulted its Relative Strength Index ("RSI") to hit a high of 72, which is in the overbought region.

Lastly, as its share price still trades above the 20 Day Moving Average, it shows that the uptrend in share price is still intact. The next resistance will be around S\$0.71, which is the upper limit of the Bollinger band. On the other hand, investors will have to take note if its share price breached the 20 Day moving average, which is around S\$0.625. This could indicate a possible downtrend.

Financial Performance



Source: ShareInvestor WebPro

For FY2020, HRnetGroup's revenue (blue bar) grew by 2.35% year-onyear to \$\$433.04 million. The higher revenue was attributed to the higher contribution from its flexible staffing segment, while being partially offset by its professional recruitment segment.

Despite the higher topline, HRnetGroup's profit after tax (purple bar) declined 10.73% year-on-year to S\$49.79 million. This was mainly due to the higher revenue weightage from its flexible staffing segment, which traditionally has a lower margin as compared to its professional recruitment segment.

More investing ideas on SGX listed companies are available at Investor-One, click here to read.

Supported by Singapore Exchange and managed by ShareInvestor, Investor-One is a portal that provides content with a holistic approach to assess companies through a wide array of viewpoint.

Check out the preferred brokers to trade SGX listed companies

LIM & TAN SECURITIES







Presented by



Discover Growing Companies

Leaderboard



ShareInvestor WebPro (www.shareinvestor.com/my) Stock Prices > Bursa > click Stocks tab mouse over Ranking > select Top Active > all Shariah stocks are denoted with an [5] > mouse over Column Layout > select Edit Customs > select Name > select Volume > select Last Done Price > Mouse Over Column Layout > select Custom

- mouse over Ranking > select Top Turnover > all Shariah stocks are denoted with an [S] > mouse over Column Layout > select Edit Customs > select Name > select Last Done Price > select Value > Mouse Over Column Layout > select Custom
 mouse over Ranking > select Top Gainers (Over 5 Trading Days) > mouse over Column Layout > select Edit Customs > select Name

Shariah Top Actives

(as at resterious)		
Name	Price (RM)	Volume
VSOLAR [S]	0.020	1,698,181
MPAY [S]	0.240	1,483,343
CUSCAPI [S]	0.260	1,407,388
SERBADK [S]	0.640	981,780
PICORP [S]	0.200	935,313
DNEX [S]	0.855	866,455
KANGER [S]	0.065	697,491
ESAFE [S]	0.340	685,831
SERSOL [S]	0.310	561,663
YONGTAI [S]	0.255	512,559

Shariah Top Turnover

(as at Yesterday)		
Name	Price (RM)	Value (RM)
TOPGLOV [S]	4.800	133,311,764
DNEX [S]	0.855	73,602,046
SERBADK [S]	0.640	62,019,495
IJM [S]	1.950	55,874,616
KOBAY [S]	2.370	49,160,402
MMCCORP [S]	1.810	48,907,666
SUPERMX [S]	3.820	44,267,641
CUSCAPI [S]	0.260	40,358,014
CAREPLS [S]	1.730	40,305,504
HARTA [S]	8.420	37,632,319

Name	Price (RM)	Change (RM)
CIHLDG	3.700	+1.050
IJMPLNT	3.060	+0.940
КОВАҮ	2.370	+0.940
GENETEC	4.620	+0.880
MMCCORP	1.810	+0.510
AIRPORT	6.310	+0.500
BAT	14.760	+0.440
HEIM	24.660	+0.440
HLBANK	18.840	+0.360
TOCEAN	4.240	+0.360

Top % Gainers

Top Gainers

Name	Price (RM)	Change (%)
МСОМ	0.290	+480.00
КОВАҮ	2.370	+65.73
IJMPLNT	3.060	+44.34
CIHLDG	3.700	+39.62
MMCCORP	1.810	+39.23
HHGROUP	0.800	+29.03
PDZ	0.045	+28.57
GIIB	0.310	+26.53
МРНВСАР	1.590	+24.22
GENETEC	4.620	+23.53

> select Last Done Price > select 5 Days Change > select 5 Days % Change > Mouse Over Column Layout > select Custom
 4. mouse over Ranking > select Top Losers (Over 5 Trading Days)
 5. mouse over Ranking > select Top % Gainers (Over 5 Trading Days)
 6. mouse over Ranking > select Top % Losers (Over 5 Trading Days)

www.shareinvestor.com - market data at your fingertips

6. mouse over Ranking > select Top % Losers (Over 5 Trading Days)

Top	Losers
	Trading days as at Vesterday)

Name	Price (RM)	Change (RM)
MPI	37.500	-1.780
F&N	25.900	-1.100
NESTLE	134.800	-1.000
VITROX	14.980	-0.560
DLADY	34.000	-0.360
GENP	7.490	-0.350
HAPSENG	7.980	-0.320
UWC	5.160	-0.320
GREATEC	5.450	-0.300
PETDAG	18.820	-0.280

Top % Losers days as at Yesterday)

Name	Price (RM)	Change (%)
МТОИСНЕ	0.085	-32.00
EDUSPEC	0.015	-25.00
PWORTH	0.015	-25.00
SERBADK	0.640	-23.35
JADEM	0.780	-22.00
JOE	0.040	-20.00
VSOLAR	0.020	-20.00
PRIVA	0.215	-18.87
LKL	0.305	-18.67
ΤΟΜΕΙ	1.190	-16.20

Disclaimer: The information on this page is provided as a service to readers. It does not constitute financial advice and/or any investment recommendations. Past performance is not indicative of future results. We assume no liability for damages resulting from or arising out of the use of such information. It would be best if you did your own research to make your personal investment decisions wisely or consult a licenced investment advisor.





Over 100 Indicators

Select your preferred indicators to best

SHAREINVESTOR

EBPR

		k
	-	Г
	-	

Historical Data

CH

Extract price data from over 30 years



suit your technical strategies



Drawing Tools Multiple drawing tools to easily identify chart patterns



Events Indicators

Key events can be pinned onto your charts for a better overview



Various charts to suit your preferred style

Over 10 Chart Styles

No App Needed Access your charts from any computer or mobile



Compare Tool Conveniently compare multiple stock prices at the same time



Easy Zoom Intuitive zooming function on charts





Best Retail Equities Participating Organisation (Non-Investment Bank) **2017,2018,2019**



Best Retail Bursa Malaysia-i Participating Organisation **2019 & 2020**



Best Overall Bursa Malaysia-i articipating Organisation **2020**



Best Retail Equities Participating Organisation (Non-Investment Bank) **2020**

Start Your Trading Journey Today with M+ Online

Trade from as low as 0.05%* with our CashUpfront account

*T&C Apply



Mobile App Ready -Trade on the go



Established since 1963, 58 years in the industry



Top Bursa Ranking -Islamic Stockbroking Provider (2019,2020) Ŕ

Advance charting system on platform

Register for a CDS Account at the





Trade With The Award Winning Broker

Get equipped for the win from as low as 0.05%* brokerage

comfort of your home

Scan this QR code to open a CDS Trading Account with M+ Online, or visit

https://mplusonline.com/online-registration/

M+ Online 🗿 @mplusonline 🖸 Mplus online TV 🛞 www.mplusonline.com

Disclaimer: This advertisement is for general information only and is not a recommendation, offer or solicitation to buy or sell any investment product. Investments are subject to investment risks. The risk of loss in stock trading can be substantial and you could lose your initial capital. Do seek a licensed broker before you engage in any trading activity.

Malacca Securities Sdn Bhd 197301002760 (16121-H)



Pankaj C Kumar

It's All Transitory

Markets

According to the US Treasury Secretary and former Fed Chair, Jenet Yellen, while inflationary pressure is likely to persist and continue on a y-o-y basis, it is not permanent. She also commented that the US should push for the US\$4 trillion spending plan, a move that will see not only higher inflation into next year but also higher interest rates. At the same G7 summit, finance ministers entered into a landmark decision that will pave the way for the imposition of a minimum global corporate tax of at least 15%.

Locally, EPF announced a stellar 1Q 2021 performance with gross investment income rising by 59% y-o-y to RM19.29bil, with 74% of the income derived from its equity exposure. Interestingly, EPF also revealed that it had to-date approved RM57.97bil in i-Sinar withdrawals for 6.49mil members, while under the i-Lestari facility, RM20.8bil has been paid out to 5.27mil members.

Economy

The May 2021 Institute for Supply Management (ISM) for the Non-Manufacturing sector rose to 64.0 from 62.7 in the preceding month. Investors' focus this week was obviously on inflation readings, both from the US and China. US Consumer Price Index (CPI) for May came in at its fastest pace in 13 years with a jump of 5% y-o-y, ahead of market expectations of a 4.7% rise, while the core inflation rate jumped 3.8% y-o-y against a forecast of 3.5% increase.

Meanwhile, China's May 2021 CPI increased by 1.3% y-o-y but the Producer Price Index (PPI) surged 9% y-o-y, a fresh 13-year high. On external trade, Chinese exports for May 2021 came in 27.9% higher y-o-y but imports surged 51.1%, which was the highest in more than 10 years. China's trade balance with the US remains in its favour as the May trade surplus came in at US\$31.8bil, up 13.1% from April's surplus of US\$28.1bil.

Locally, Bank Negara revealed that Malaysia's total international reserves as at 31-May stood at US\$110.9bil, US\$0.3bil higher compared with US\$110.6bil as at May 12.

Malaysia also reported approved investments data this week which showed foreign direct investments (FDIs) for the 1Q of 2021 leapfrogging to RM54.9bil from RM11.4bil a year ago, a jump of 383% y-o-y. In related news, Austria's AT&S, a printed circuit board and integrated circuit substrates manufacturer, unveiled its plan to have its Southeast Asia production hub in Malaysia and with a proposed investment of \leq 1.7bil or RM8.5bil.

In other news, Malaysia's unemployment rate for April 2021 improved by 0.1 percentage points to 4.6% while Malaysia's May palm oil stock level rose 1.5% to reach 1.57mil tonnes as crude palm oil production increased 2.8% but exports fell by 6%.

Corporate

The FBM KLCI 30-stock index will see one change that will take effect from Monday, June 21, 2021, with Mr. D.I.Y. Group (M) replacing Supermax. Meanwhile, Jardine Cycle & Carriage Limited only managed to secure 88.04% of Cycle & Carriage Bintang at the close of the offer period to take the latter private at RM2.40 per share. In other M&A activities, Kuala Lumpur Kepong (KLK) announced a deal to buy a 56.2% stake in IJM Plantations (IJMP) from its parent company, IJM Corporation at RM3.10 per share, valuing the deal at RM1.534bil. KLK will also extend a mandatory general offer to acquire all the remaining IJMP shares not already held by KLK and persons acting in concert upon the execution of the Sale and Purchase Agreement, and the same becoming unconditional, at a cash offer price of RM3.10 per IJMP share. Top Glove meanwhile reported its 3Q FY2021 report card that missed market expectations with both revenue and net earnings falling by 22.4% and 29% to RM4.16bil and RM2.03bil respectively as the effect of lower average selling prices kicks in.

Equity

Global equity markets closed mixed to firmer the past week with markets that trended higher experiencing gains of between 0.1% and 1.2% while markets that fell eased between 0.1% and 0.8%. The KLCI closed the four-day trading period 0.7% lower at 1,579.90 pts. For the week, net foreign outflow amounted to RM295mil as retailers and local institutions maintained their respective net buying interest at RM271.1mil and RM23.9mil.

Eye On Week Ahead

A slew of economic data points out of the US are due next week. On Tuesday, the monthly retail sales will be out with consensus looking at a flat m-o-m growth of zero percent. On the same day, the IPI and PPI too are expected to be released while housing starts and building permits are due on Wednesday, as the market is looking at 1.57mil and 1.73mil annualized rate respectively. The most anticipated event next week is the 2-day Federal Open Market Committee (FOMC) meeting on Tuesday and Wednesday. The market anticipates no change to the US Fed Fund Rate but the Fed's assessment of the factors that determine its rate moves and its tapering plans, if any, will be closely monitored.





Stock Markets Data At Your Fingertips

Powerful browser-based market analytics platform. Access from anywhere

> click here to start your 9 Day free trial

Building a trading strategy is easier with the right help.

Many of us at one time or another have heard the convincing whispers of, "*Certain counters are going to move very soon*. You *can bet your bottom dollar on it.*" and when one is overcome by the lure of making money, it is very easy to put hard-earned money into a trade.

If the trade works out, well and good; but if it doesn't, there's no one to blame but one's personal greed and impatience to get rich quick. Many have fallen by the wayside on the road to riches.

General statistics picked up from the internet indicate that 90% of retail investors are prone to losing money while trading. Given that there is another 10% that are possibly reaping profits, it may be a good idea to take a look at the profile of a prudent investor.

The general rule of thumb to begin investing prudently is most certainly to educate oneself in investment matters. For most investors who have not had the luxury of attending proper courses on investment and such, there is great temptation to just listen to self-professed financial gurus that offer bucket loads of investment advice which unfortunately tend to pull wool over sheep's eyes. The lure of easy money is what separates a fool and his riches. And at the rate these financial gurus are mushrooming overnight leading innocent investor sheep to the slaughter, it is no wonder that regulators are coming down hard on them.

For those with no access to proper investment advice or guidance, all is not lost. Investing in the capital markets is an intensely regulated activity in Malaysia, meaning to say that investors'



closed group on Facebook – **RHB Morning Cuppa@8** – that sees licensed Research Analysts give stock market updates on every business day. On top of that, RHB regularly organizes complimentary coaching sessions and seminars listed on **https://www.rhbtradesmart.com/events.html** for those who are keen to formulate their own trading strategy, and more recently started a Telegram account for RHB Retail Equities Malaysia – a direct communication channel open to the public.

These initiatives are like rays of sunshine that cut through the mists of deception.

Sources:

- https://tradeciety.com/24-statistics-why-most-traders-lose-money/

- https://www.wealthwithin.com.au/learning-centre/share-trading-tips/trading-the-stock-market - https://www.theedgemarkets.com/article/even-if-youre-investment-guru-you-can-be-jailed-10-years-without-licence



Take the first step in the right direction, join our Telegram channel today!



best interests are looked after by regulators. There are proper channels offered by licensed brokers to guide those that are just starting out, and even for those who are jaded.

Take for instance, RHB Investment Bank. Alarmed at the proliferation of non-licensed financial gurus, RHB has taken steps in educating its customers to give them a safe environment in which to invest their hard earned money starting with their Scan the QR code to join our Telegram channel today.



Devanesan Evanson

Chief Executive Officer, Minority Shareholders Watch Group

Boardroom dispute not an excuse for late submission of financial statements

Asia Media Group Berhad has learned the hard way that its dilly-dallying in the submission of its annual report and quarterly financial statements can land its directors in hot water. Every listed issuer must pay heed that the deadline for submission of annual report and quarterly financial statements must be strictly adhered to. The market regulators hardly accept excuses; internal conflicts/ disputes and board tussles are definitely not acceptable. The former board of Asia Media claimed that boardroom dispute and constant disagreements among the board members had led to the late submission of its annual report and financial statements. It had also hindered directors' ability to carry out their duties to ensure timely issuance of the AR2018. Such contravention is a serious offence as timely submission of financial statements is one of the fundamental obligations of listed companies and is of paramount importance to aid informed investment decisions. This public reprimand meted on Asia Media by Bursa Malaysia Securities Bhd will serve as a good lesson for local PLCs.

What went wrong?

On 1 June, the broadcasting, advertising and digital media company was publicly reprimanded by Bursa Malaysia Securities for breaches of:

 Paragraph 9.23(1) of the Main Market Listing Requirements (Main LR) for failing to issue the annual report that included the annual audited financial statements together with the auditors' and directors' reports for the financial year ended 31 December 2018 (AR2018) on or before 30 April 2019; and Paragraph 9.22(1) of the Main LR for failing to announce the quarterly report for the financial period ended 30 June 2019 (Q2FY2019) on or before 31 August 2019.

Asia Media had only issued/announced the AR2018 and Q2FY2019 on 25 October 2019 after a delay of almost six months and two months respectively. Towards this end, four former Asia Media directors namely Wong Shee Kai (executive director & CEO), Ong Kar Kian (executive director), Paul Jong Jun Hian (independent non-executive director, INED/audit committee chairman), Ong Chooi Lee (INED/audit committee member) were publicly reprimanded and fined for breach of paragraph 16.13(b) of the Main LR for permitting knowingly or where they had reasonable means of obtaining such knowledge for Asia Media to commit the breach of paragraph 9.23(1) of the Main LR.

Asia Media's failure to issue the AR2018 on time was due to the failure:

- To furnish the relevant information and documents to the external auditors, particularly the management accounts on time
- To address and resolve the key audit issue on impairment loss of the broadcast infrastructure and broadcasting licenses of RM12.9 million which represented 59.7% of the company's net assets as of 31 December 2018. This issue was specifically highlighted by the external auditors as the main key audit matter in the audit planning memorandum and the auditors' report of the audited financial statements for FY2016 and FY2017.


The four former directors had failed to discharge their duties to ensure timely issuance of AR2018 and the financial statements. They also failed to address and resolve the key audit issue despite the materiality of the issue. The directors had represented that there was a boardroom dispute and that the constant disagreements among the board members had led to the delay or affected the ability of the directors to carry out their duties to ensure the timely issuance of the AR 2018. However, Bursa Malaysia Securities stated that the boardroom dispute was a distinct and irrelevant issue towards the audit for FYE 31 December 2018. Consequently, the failure to issue the AR 2018 had also led to the delay in issuance of the 2nd guarter financial information for FY2019. Both the AR 2018 and the 2nd Quarter financial information for FY2019 were only issued on 25 October 2019, after the removal of the four former directors and appointment of new directors via an EGM held on 29 July 2019.

Boardroomtusslestendto distract directors from their obligations to disseminate timely reliable financial information; but this should never be accepted as a valid excuse. Directors should be aware that, precisely in such times, they must remind themselves of the need to disclose timely reliable financial information. The longer the delay the less useful the information becomes as the information becomes more historic and outdated. Timely financial information enables timely informed decision making by minority shareholders.

This article appeared in the The Observer, a weekly newsletter published by The Minority Shareholders Watch Group (MSWG) and reproduced here with their permission. Do follow MSWG's Twitter account at @MSWGMalaysia and share your thought on their tweets from time to time.



BURSASTATION



BursaStation Professional is a state-of-the-art Stock Market Tracker / Share Market Tracker cum Charting Software (Charting Tool) that places in your hands the power to make better investment decisions.

BursaStation is designed with you, the user, in mind, as a user-friendly yet full of powerful features that will appeal to investors/traders who need instant access to

fundamental, technical, and trading data, via the Internet, anywhere, anytime.



Other Key Features

-	Ľ	/		
			1	
			-	
	-			

Intraday Market Ticker 111

Intraday Charts Portfolio Management



World Indices



Bursa news

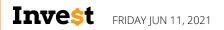


Financial; Results -14/-

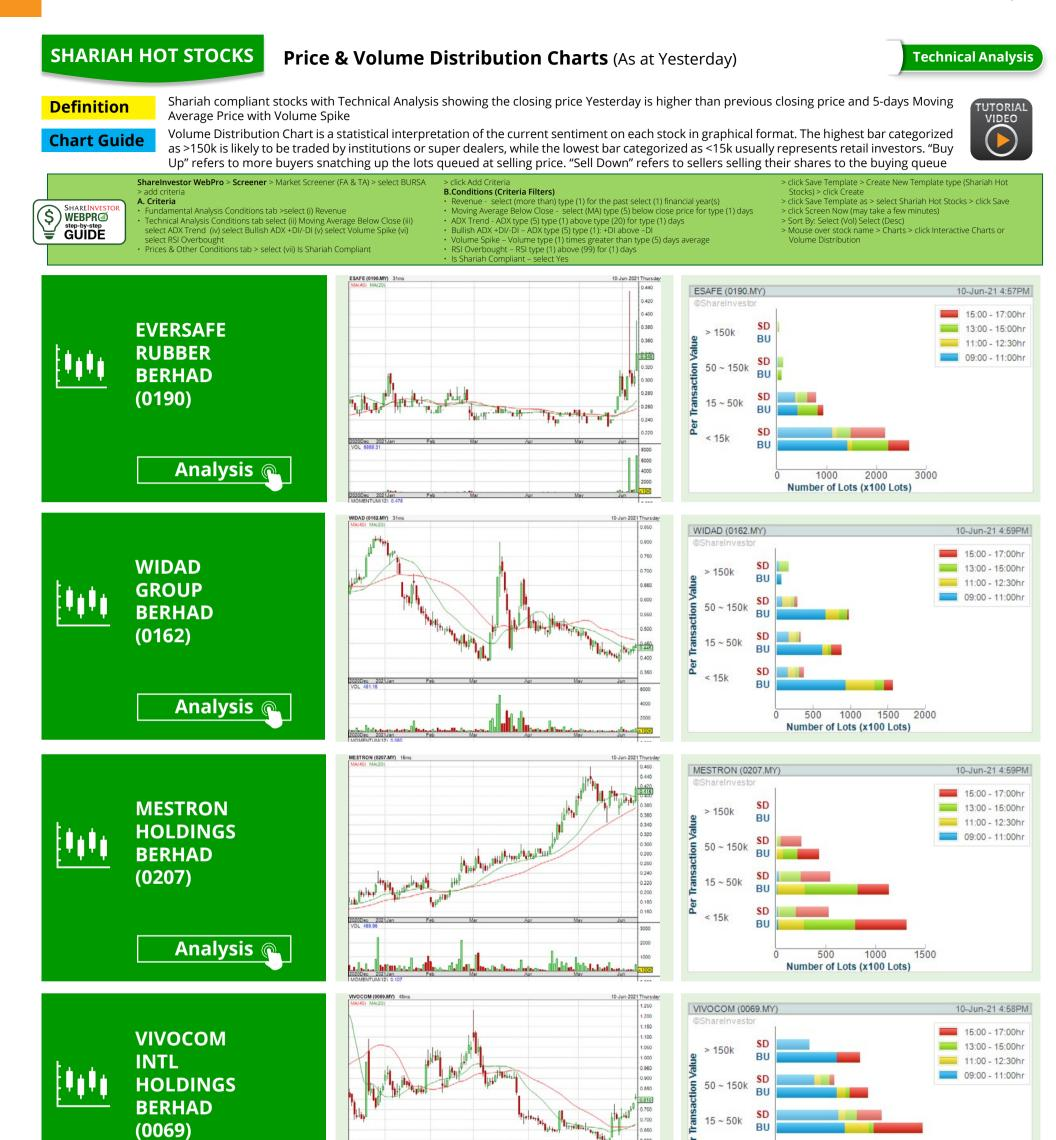
Stock Alerts



Dynamic Data Exchange









Disclaimer: The information on this page is provided as a service to readers. It does not constitute financial advice and/or any investment recommendations. Past performance is not indicative of future results. We assume no liability for damages resulting from or arising out of the use of such information. It would be best if you did your own research to make your personal investment decisions wisely or consult a licenced investment advisor.

ShareInvestor is a technology based company with a focus on Internet media and we have operations in Malaysia, Singapore and Thailand. We are the market leader in providing a combination of market data, analysis and news on various platforms to traders and investors.

> Our websites include www.shareinvestor.com and www.bursastation.com. More information about our products and services can be found at www.shareinvestorholdings.com

We are looking for Developers to join our team, in a challenging, yet fun and fulfilling environment. The successful applicants will leverage on the latest Internet technologies to help create financial applications and platforms for investors, listed companies and financial institutions. Fresh graduates are welcome to apply.

Interested candidates are encouraged to apply with full resume, present and expected salary and a recent photograph. Please send these to hr.my@shareinvestor.com for processing. ShareInvestor regrets that only shortlisted candidates shall be notified.

Ruby on Rails Developer

Application Developer (C++/STL)

PHP Developer

Responsibilities:

- · Develop quality web-based software modules on schedule with a focus on Ruby and Ruby on Rails applications.
- Explore and utilize the latest web-based technologies.
- Document design specifications, logic concepts and module description.
- Maintain and enhance existing web-based applications.

Requirements:

- Experience in web-based programming/scripting is essential. Candidate must be able to explain clearly technical aspects of his/her past experiences and projects.
- Passion for programming and desire to learn new languages like Go.
- Good Diploma/Degree in Computer Science/Computer Engineering.
- Able to work well in a team and be able to follow documentation and coding standards.
- Knowledge in any of the following would be an added advantage
- Ruby and Ruby on Rails Framework
- Javascript and jQuery library
- Go
- Perl

Responsibilities:

- Deliver quality software modules on schedule.
- Document design specifications, conceptions, module description.
- Maintain and enhance existing applications.

Requirements:

- Passion for programming and desire to learn.
- · Good Diploma/Degree in Computer Science/Computer Engineering.
- Skills in C++ is essential.
- Experience with Visual Studio, networking stack and Golang would be an advantage.
- · Proactive, resourceful and self-motivated with strong analytical skills.
- · Good interpersonal, written and communication skills.
- Able to work with little supervision.

Responsibilities:

- Develop web applications in PHP
- Work with Front-End Developers for integration with visuals.
- Perform R&D work based on new ideas and concepts for future requirements and enhancement.
- Use JSON and REST API's for integration

- Advise and consult on technical queries on web development.
- Present ideas and concepts internally and be creative to propose and deliver solutions
- Provide support and maintenance for all related projects.
- Be actively involved in internal discussions, brainstorm-sessions, and other meetings.

Requirements:

- Bachelor's Degree/Diploma in Computer Science; Information Technology or equivalent.
- Minimum 3-5 years of experience working with at least one of the following PHP based frameworks: Drupal, Symfony, WordPress
- Experience with Drupal, AWS & Containerisation (Docker, GitLab, Podman) strongly preferred.
- · Proven experience developing custom modules or framework extensions
- Very comfortable integrating with 3rd party APIs
- Strong skills in PHP, MySQL, BootStrap, HTML, CSS, Javascript/Jquery.
- Excellent communication skills to support healthy relationships with teammates and clients
- Good problem solving capabilities
- Able to showcase PHP projects which the candidate has implemented before.
- Familiar with secure coding practices

SHARIAH MOMENTUM UP STOCKS

Price & Volume Distribution Charts (As at Yesterday)

Technical Analysis

Definition

Shariah compliant stocks with Technical Analysis showing Bullish Momentum and Price Uptrend. The share price closed at the highest price yesterday. Both the highest and lowest price were higher than the previous day's highest and lowest price.

Volume Distribution Chart is a statistical interpretation of the current sentiment on each stock in graphical format. The highest bar categorized as >150k is **Chart Guide** likely to be traded by institutions or super dealers, while the lowest bar categorized as <15k usually represents retail investors. "Buy Up" refers to more buyers snatching up the lots queued at selling price. "Sell Down" refers to sellers selling their shares to the buying queue.











800

ъ

Disclaimer: The information on this page is provided as a service to readers. It does not constitute financial advice and/or any investment recommendations. Past performance is not indicative of future results. We assume no liability for damages resulting from or arising out of the use of such information. It would be best if you did your own research to make your personal investment decisions wisely or consult a licenced investment advisor.



HOT STOCKS Price & Volume Distribution Charts (Over 5 trading days As at Yesterday) **Technical Analysis** Non-Shariah compliant stocks with Technical Analysis showing the closing price Yesterday is higher than previous closing price and 5-days Moving Average Definition Price with Volume Spike Volume Distribution Chart is a statistical interpretation of the current sentiment on each stock in graphical format. The highest bar categorized as >150k is **Chart Guide** likely to be traded by institutions or super dealers, while the lowest bar categorized as <15k usually represents retail investors. "Buy Up" refers to more buyers snatching up the lots queued at selling price. "Sell Down" refers to sellers selling their shares to the buying queue. > click Save Template > Create New Template type (Non-Shariah Hot Stocks) > click Create > click Save Template as > select Non-Shariah Hot Stocks > click Save > click Screen Now (may take a few minutes) > Sort By: Select (Vol) Select (Desc) > Mouse over stock name > Charts > click Interactive Charts tab or Volume Distribution ShareInvestor WebPro > Screener > Market Screener (FA & TA) > select click Add Criteria **B.Conditions** Revenue - select (more than) type (1) for the past select (1) financial year(s) Moving Average Below Close - select (MA) type (5) below close price for type (1) days Volume Spike - Volume type (1) times greater than type (5) days average RSI Overbought - - RSI type (1) above (99) for (1) days Is Shariah Compliant - select No \$ SHAREINVEST A. Criteria Fundamental Analysis Conditions tab >select (i) Revenue Technical Analysis Conditions tab select (ii) Moving Average Below Close (iii) select Volume Spike (iv) select RSI Overbought Price & Other Conditions tab > select (v) Is Shariah Compliant GUIDE NM (7164.MY) 31ms 10-Jun-2021 Thurse 240 KNM (7164.MY) 10-Jun-21 4:59PM 0.235 15:00 - 17:00hr 0.220 SD **KNM** 13:00 - 15:00hr > 150k BU Value 210 11:00 - 12:30hr 205 GROUP 09:00 - 11:00hr SD 195 Transaction 50~150k **BERHAD** BU (7164) SD 15~50k BU 165 160 Per SD < 15k BU 2020Dec 2 VOL 840.88 Analysis 🔍 500 1000 1500 0 Number of Lots (x100 Lots) LYMPIA (3018.MY) n-2021 Thursday OLYMPIA (3018.MY) 10-Jun-21 4:58PM 0.140 0.135 15:00 - 17:00hr SD **OLYMPIA** 13:00 - 15:00hr 150k .125 BU **Transaction Value** 11:00 - 12:30hr 120 **INDUSTRIES** 111 09:00 - 11:00hr 115 SD 50~150k **BERHAD** .110 BU 105 (3018)0.100 SD 15~50k 0.095 BU 0.090 Per SD < 15k 2020Dec 2021Ja BU Analysis 🔍 1000 2000 3000 0 Number of Lots (x100 Lots) юĸ 2020Dec 2021Jan BGLOB (6187.MY) 31 HBGLOB (5187.MY) 10-Jun-21 4:59PM 0.360 340 15:00 - 17:00hr 0.330 SD HB 13:00 - 15:00hr 0.300 150k Value BU 280 11:00 - 12:30hr GLOBAL 0.260 09:00 - 11:00hr SD 0.240 50~150k Transaction LIMITED 0.220 BU 0.200 (5187) SD 0.180 15~50k BU 0.160 A Boll (talicotracing bet 140 Per SD 120 < 15k 2020Dec 2021J BU 3000 Analysis 🔍 2000 500 1000 1500 Number of Lots (x100 Lots) ΧЖ 20Dec 2021Ja PLABS (0171.MY) 3 Jun-2021 Thursday PLABS (0171.MY) 10-Jun-21 4:50PM 300 15:00 - 17:00hr 0.290 SD PETERLABS 13:00 - 15:00hr 0.280 > 150k Value BU 11:00 - 12:30hr HOLDINGS 0.270 09:00 - 11:00hr 0.260 SD Transaction 50~150k **BERHAD** 0.260 BU 240 (0171)SD 15~50k 0.230 BU 0.220



Disclaimer: The information on this page is provided as a service to readers. It does not constitute financial advice and/or any investment recommendations. Past performance is not indicative of future results. We assume no liability for damages resulting from or arising out of the use of such information. It would be best if you did your own research to make your personal investment decisions wisely or consult a licenced investment advisor.

UP TRENDING STOCKS Price & Volume Distribution Charts (Over 5 trading days As at Yesterday)

Technical Analysis

Definition

Chart Guide

Stocks with Technical Analysis showing Bullish Momentum and Price Uptrend.

Volume Distribution Chart is a statistical interpretation of the current sentiment on each stock in graphical format. The highest bar categorized as >150k is likely to be traded by institutions or super dealers, while the lowest bar categorized as <15k usually represents retail investors. "Buy Up" refers to more buyers snatching up the lots queued at selling price. "Sell Down" refers to sellers selling their shares to the buying queue.





1 al

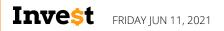
0.400

0.360

15~50k

BU

Disclaimer: The information on this page is provided as a service to readers. It does not constitute financial advice and/or any investment recommendations. Past performance is not indicative of future results. We assume no liability for damages resulting from or arising out of the use of such information. It would be best if you did your own research to make your personal investment decisions wisely or consult a licenced investment advisor



GROWTH STOCKS Price & Total Shareholder Return (As at Yesterday)

Fundamental Analysis

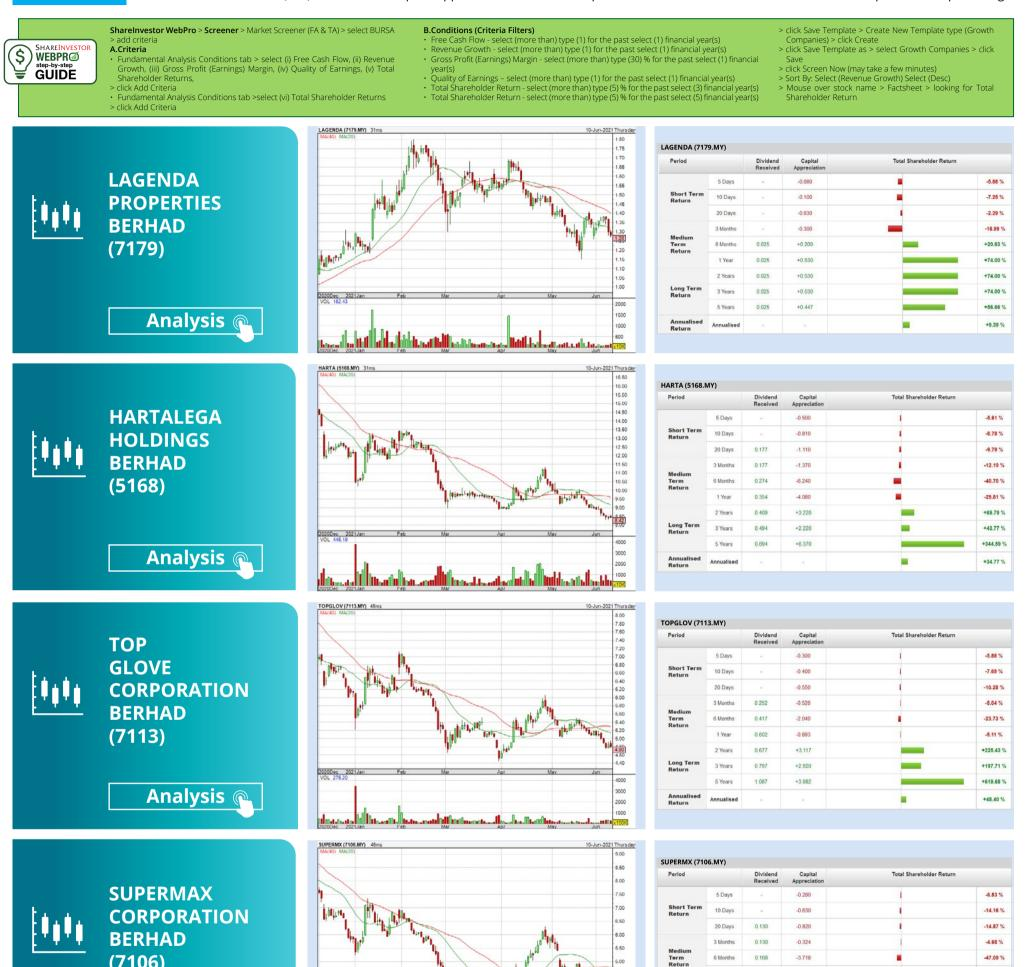
GROWTH STOCKS 15

Definition

A growth company is any company whose business generates significant positive cash flows or earnings which increase at significantly faster rates than the overall economy. A growth company tends to have very profitable reinvestment opportunities for its own retained earnings.

Chart Guide

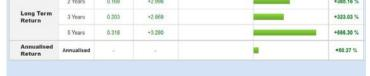
Total Shareholder Return (TSR) combines share price appreciation and dividends paid to show the total return to the shareholder expressed as a percentage.





(7106)





-4.09 %

-0.338

0.168

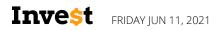
0.168

1 Yea

.50



Disclaimer: The information on this page is provided as a service to readers. It does not constitute financial advice and/or any investment recommendations. Past performance is not indicative of future results. We assume no liability for damages resulting from or arising out of the use of such information. I would be best if you did your own research to make your personal investment decisions wisely or consult a licenced investment advisor



DIVIDEND STOCKS

add criteria

A.Criteria

> click Add Criteria

ShareInvestor WebPro > Screener > Market Screener (FA & TA) > select

Fundamental Analysis Conditions tab > select (i) Dividend Yield, (ii) Dividend Payout, (iii) Total Debt To Equity, (iv) Total Shareholder Returns > click Add Criteria

Fundamental Analysis Conditions tab >select (v) Total Shareholder Returns

Price & Total Shareholder Return (As at Yesterday)

Fundamental Analysis

DIVIDEND STOCKS 16

Definition

A dividend company is any company that pays out regular dividends. It is usually a well-established company with a track record of distributing earnings back to shareholders.

Total Shareholder Return (TSR) combines share price appreciation and dividends paid to show the total return to the shareholder expressed as a percentage.



+4.35 %

+1.05 %

+0.52 %

+9.09 %

+25.16 %

+90.20 %

+41.01 %

+30.26 %

+11.41 %

+2.19 %

Chart Guide

SHAREINVESTO

GUIDE

B.Conditions (Criteria Filters)

HARBOUR (2062.MY)

5 Days

10 Days

20 Days

3 Months

6 Months

1 Year

2 Years

3 Years

5 Years

Annualised

Period

Short Term Return

Medium Term Return

Long Term Return

Annual

- Dividend Yield select (more than) type (5) % for the past select (1) financial year(s) Dividend Payout (Historical) select (more than) type (0.5) times for the past select (1) financial year(s)
 - Total Debt To Equity select (less than) type (1) for the past select (1) financial year(s) Total Shareholder Return select (more than) type (5) % for the past select (3) financial
 - year(s) Total Shareholder Return select (more than) type (5) % for the past select (5) financial

Jun-2021 Thursday

750

.700

.600

hurs day

 click Save Template > Create New Template type (Dividend Companies) > click Create
 > click Save Template as > select Dividend Companies > click Save

Total Shareholder Return

Capital

+0.040

+0.010

+0.005

+0.080

+0.185

+0.450

+0.265

+0.200

+0.04

Dividend Received

0.010


0.010

0.020

0.030

0.065

> Sort By: Select (Dividend Yield) Select (Desc)
> Mouse over stock name > Factsheet > looking for Total Shareholder Return





year(s)

HARBOUR (2062.MY) 4





Period		Dividend Received	Capital Appreciation	Total Shareholder Reta	Im
	5 Days	×			14
Short Term Return	10 Days	*	+0.020	1	+1.09 %
	20 Days		-0.050		-2.62 %
Medium	3 Months	0.030	+0.160	-	+11.18
	6 Months	0.110	+0.323	_	+28.17
	1 Year	0.170	+0.693	_	+73.95
	2 Years	0.300	+0.534		+62.90
Long Term Return	3 Years	0.400	+0.497		+65.81
	5 Years	0.540	+0.519		+78.97
Annualised Return	Annualised	*	×	_	+12.35

Period		Dividend Received	Capital Appreciation	Total Shareholder Return		
	5 Days	0.017		1	+1.98 %	
Short Term Return	10 Days	0.017	+0.015		+3.79 %	
	20 Days	0.017	+0.020		+4.40 %	
	3 Months	0.033	-0.010		+2.64 %	
Medium Term 6 Return 6	6 Months	0.033	+0.045		+9.57 %	
	1 Year	0.066	+0.005	100 A	+8.30 %	
	2 Years	0.135	-0.065		+7.57 %	
Long Term Return	3 Years	0.179	+0.395		+123.44 9	
	5 Years	0.319	+0.014	-	+39.36 %	
Annualised Return	Annualised		1.41	1 C C	+6.86 %	


Period		Dividend Received	Capital Appreciation	Total Shareholder Retur	n
	5 Days		+0.010)	+0.55 %
Short Term Return	10 Days	*	+0.020	1	+1.10 %
	20 Days		+0.040		+2.22 %
	3 Months		-0.040		-2.13 %
Medium Term 6 Month	6 Months	0.050	+0.040		+5.00 %
	1 Year	0.125	+0.410		+37.41 %
	2 Years	0.250	-0.050	-	+10.58 %
Long Term Return	3 Years	0.375	-0.097	-	+14.35 %
	5 Years	0.600	-0.303	_	+13.86 %
Annualised Return	Annualised		. •7		+2.63 %





BERHAD

(3107)





Period		Dividend Received	Capital Appreciation	Total Shareholder Retu	m
	5 Days	×	-0.090	1	-1.10 %
Short Term Return	10 Days		+0.010		+0.12 %
	20 Days	14	-0.090	1	-1.10 %
	3 Months	- 2	-0.920	-	-10.19 %
Medium Term Return	6 Months		-0.650		-7.42 %
	1 Year	0.170	-0.270	1	-1.19 %
	2 Years	0.378	+1.620	-	+30.79 %
Long Term Return	3 Years	0.714	+0.409	-	+14.58 %
	5 Years	1.589	+2.477		+72.18 %
Annualised Return	Annualised			-	+11.48 %

BURSA MALAYSIA **BERHAD** (1818)



Long Companies

Definition

Top 9 stocks with Technical Analysis plus Pattern Matching by 60 pre-defined indicators by the system showing a higher probability of bullish sentiment on the share price.

SHAREINVESTO

J

GUIDE

KOBAY TECHNOLOGY BHD (6971)

	•	<u> </u>		
KOBAY				
Price updated at 10 Jun	2021	16:59		
Last: 2.370	Char	ige: +0.5	40	Volume: 229,200
Last: 2.370	Change (%): +2		+29.51	Range: 1.700 - 2.370
A Scanner Results bas	ed on h	nistorical da	ata up to 10 Ju	in 2021
Condition		Signal		Explanation
Bollinger Band: Bullish Long Term Volatility Breakout and Trending		Long	band(33,1 2. Volume	ice above upper bollinger). above average volume(50). volume(50) is above 300,000.
Bollinger Band: Bullish Short Term Volatility Breakout and Trending		Long	band(33,1 2. Volume	rice above upper bollinger). above average volume(10). e volume(10) is above 300,000.
Bollinger Band: High Above Upper Bollinger Band		Neutral	band(20,2	ove upper bollinger). : volume(5) is above 100,000.
DM: Bullish Directional Movement		Long	-DI(14) cro	ssed below +DI(14)
Donchian Channels: High Above Upper Donchian Channels		Long	High cross Channel(1	ed above the upper Donchiar 4,4)
MA: Bullish Price Crossover		Long	within the 2. Previou	ice crossed above MA(40) last 1 day. s day close price is below the the last 5 days
MA: Short Term Bulli Moving Average Crossover	sh	Long	MA(10) cro the last 1 o	ossed above MA(15) within day.
MACD: Bullish MACD Crossover		Long	the MACD	2,26) diff line crossed above (12,26) signal line. listogram(12,26) is above 0.

MSIAN GENOMICS RES CENTRE BHD (0155)

ShareInvestor WebPro > Screener > Predefined TA Screens > select market BURSA > Most Long Signals > click Scan Results or mouse over each

company > Charts > click Interactive Charts for Price & Volume Distribution

MGRC

Price updated at 10 Ju	in 2021 1	6:50		
Last: 1.490	Chan	ge: -		Volume: 55,447
Char		nge (%): -		Range: 1.460 - 1.490
A Scanner Results ba	ased on h	storical dat	a up to 10	Jun 2021
Condition	ı	Signal		Explanation
CCI: Bearish CCI Overbought And Reversing		Short	1. CCl(26) above 100 and CCl(26) 1 day ago increasing for the last 3 days. 2. CCl(26) below CCl(26) 1 day ago	
Price: Consecutive Days Gains		Long	 Close price has been increasing ove the last 5 days. Average volume(5) above 100,000. 	
Price: New 52 Week High		Long	1. Stock reach a new 52 week high. 2. Average volume(30) is above 50000.	
Volume: 10 Days large value Buy Up trade		Long	Down by 2. 50K-10 Sell Dow	value Buy Up greater than Sell v 20% for 10 days. 20K value Buy Up greater than n by 20% for 10 days. ge volume(10) is above
Volume: 5 Days lar; Buy Up trade	ge value	Long	Down by 2. 50K-10 Sell Dow	value Buy Up greater than Sell 20% for 5 days. 20K value Buy Up greater than n by 20% for 5 days. ge volume(10) is above

EURO HOLDINGS BHD (7208)

EURO

Price updated at 10 Jun 2021 16:59

Last: 2.660	Change: -		Volume: 125,430	
Last: 2.000	Change (%)): -	Range: 2.610 - 2.700	
A Scanner Results base	ed on historica	al data up to 10 Ju	n 2021	
Condition	Signal	I	Explanation	
Historical Volatility: Decreasing Historical Volatility	Neutral	Historical Volat the last 10 day	ility(100,365) decreasing for s	
MACD: Bullish MACD Divergence	Long	days.	s decreasing for the last 3) diff line is increasing for the	
Volume: 10 Days larg value Buy Up trade	e Long	Down by 20% f 2. 50K-100K va Down by 20% f	lue Buy Up greater than Sell	
Volume: 5 Days large value Buy Up trade	Long	Long 1. 150K value Buy Up greater than Se Down by 20% for 5 days. 2. 50K-100K value Buy Up greater the Down by 20% for 5 days. 3. Average volume(10) is above 1000		
Volume: Consecutive Days Of Increasing Average Volume	Long	over the last 2	ume(20) has been increasing weeks. ıme(20) is above 100000	

CN ASIA CORPORATION BHD (7986)

CNASIA

Price updated at 10 Jur	2021 16:56				
0.445	Change: +0.015	Volume: 21,502			
Last: 0.445	Change (%): +3.49 Range: 0.425 - 0.460				
TA Scanner Results has	ed on historical data un to 10 lu	in 2021			

VIVOCOM INTL HOLDINGS BERHAD (0069)

VIVOCOM

Price updated at 10 Jun 2021 16:58

0.910	Change: +0.030	Volume: 458,115
Last: 0.810	Change (%): +3.85	Range: 0.795 - 0.825

TA Scanner Results based on historical data up to 10 Jun 2021

Condition	Signal	Explanation
Chaikin Volatility: Decreasing Chaikin Volatility	Neutral	Chaikin Volatility(10,10) has been decreasing for 5 days
Donchian Channels: High Above Upper Donchian Channels	Long	High crossed above the upper Donchian Channel(14,4)
Volume: 10 Days large value Buy Up trade	Long	1. 150K value Buy Up greater than Sell Down by 20% for 10 days. 2. 50K-100K value Buy Up greater than Sell Down by 20% for 10 days. 3. Average volume(10) is above 1000000
Volume: 5 Days large value Buy Up trade	Long	1. 150K value Buy Up greater than Sell Down by 20% for 5 days. 2. 50K-100K value Buy Up greater than Sell Down by 20% for 5 days. 3. Average volume(10) is above 1000000
Volume: Consecutive Days Of Increasing Average Volume	Long	1. Average Volume(20) has been increasing over the last 2 weeks. 2. Average volume(20) is above 100000

SCOMI ENERGY SERVICES BHD (7045)

SCOMIES

Price updated at 10 Jun 2021 16:50

0 100	Chan	Change: -0.005 Change (%): -4.76		Volume: 10,417
Last: 0.100	Chan			Range: 0.090 - 0.100
TA Scanner Results based on historical data up			a up to 10	Jun 2021
Condition	ition Signal			Explanation
Bollinger Band: Bullisl Term Volatility Breakc and Trending			band(33, 2. Volum	price above upper bollinger ,1). e above average volume(50). ge volume(50) is above 300,000.
Bollinger Band: Bullisl Short Term Volatility Breakout and Trendin		Long	band(33, 2. Volum	price above upper bollinger ,1). e above average volume(10). ge volume(10) is above 300,000.
Bollinger Band: High / Upper Bollinger Band		Neutral	band(20,	bove upper bollinger ,2). ge volume(5) is above 100,000.
Donchian Channels: H Above Upper Donchia Channels			High cro Channel	ssed above the upper Donchian (14,4)
Volume: Volume Spike	e	Long	average 2. Volum	e is more than 500% above volume(10). e above 200000. price above 0.10



PASUKHAS GROUP BERHAD (0177)

PASUKGB

Last:

Price updated at 10 Jun 2021 16:59

0.280	Change: +0.050	Volume: 348,777	
0.200	Change (%): +21.74	Range: 0.235 - 0.290	

TA Scanner Results based on historical data up to 10 Jun 2021

Condition	Signal	Explanation
Bollinger Band: High Above Upper Bollinger Band	Neutral	1. High above upper bollinger band(20,2). 2. Average volume(5) is above 100,000.
Chaikin Volatility: Increasing Chaikin Volatility	Neutral	Chaikin Volatility(10,10) has been increasing for 5 days
DM: Bullish Directional Movement	Long	-DI(14) crossed below +DI(14)
Donchian Channels: High Above Upper Donchian Channels	Long	High crossed above the upper Donchian Channel(14,4)
Volume: Consecutive Days Of Increasing Average Volume	Long	1. Average Volume(20) has been increasing over the last 2 weeks. 2. Average volume(20) is above 100000
Volume: Volume Spike	Long	1. Volume is more than 500% above average volume(10). 2. Volume above 200000. 3. Close price above 0.10

ChannelsImage: ChannelsMA: Bullish Price
CrossoverLong1. Close price crossed above MA(40)
within the last 1 day.
2. Previous day close price is below the
MA(10) for the last 5 daysMA: Short Term Bullish
Moving Average
CrossoverLongMA(10) crossed above MA(15) within
the last 1 day.MACD: Bullish MACD
CrossoverLong1. MACD(12,26) diff line crossed above f
the MACD(12,26) signal line.
2. MACD Histogram(12,26) is above 0.Parabolic SAR: Bearish
Parabolic SAR ReversalNeutral1. Parabolic SAR 1 day ago above close
price 1 day ago for the last 5 days.
2. Parabolic SAR below close priceRSI: Short Term RSI 50
Bullish CrossoverLong
kl 1. RSI(20) crossed above 50 within the
last 1 day and RSI(20) 1 day ago below
S0 for the last 5 days.
2. Volume above average volume(15)
s. Average volume(5) is above 100,000.Volume: Volume SpikeLong
kl All1. Volume is more than 500% above
average volume(10).
2. Volume above 200000.
3. Close price above 0.10

MOBILIA HOLDINGS BERHAD (0229)

MOBILIA

Price	updated	at	10	Jun	2021	1	6:56	

0 425	Change: -0.010	0	Volume: 100,327		
Last: 0.425	Change (%): -2	2.30	Range: 0.420 - 0.450		
TA Scanner Results bas	based on historical data up to 10 Jun 2021				
Condition	Signal		Explanation		

DM: Bullish Directional MovementLong-Dl(14) crossed below +Dl(14)Donchian Channels: High Above Upper Donchian ChannelsLongHigh crossed above the upper Donchian Channel(14,4)MA: Bullish Price CrossoverLong1. Close price crossed above MA(40) within the last 1 day. 2. Previous day close price is below th MA(10) for the last 5 daysMA: Medium Term Bearish Moving Average CrossoverShortMA(25) crossed below MA(50) within the last 1 day. 2. Previous day close price is below th MA(10) for the last 5 daysMA: Short Term Bullish Moving Average CrossoverLongMA(10) crossed above MA(15) within the last 1 day. CrossoverMA: Short Term Bullish Moving Average CrossoverLong1. MACD(12,26) diff line crossed above the MACD(12,26) signal line. 2. MACD Histogram(12,26) is above 0. Parabolic SAR ReversalNeutral NeutralParabolic SAR Reversal Volume: Volume SpikeLong1. Volume is more than 500% above average volume(10). 2. Volume above 200000.	Condition	Signal	Explanation
MovementImage: Construction of the second secon	Above Upper Bollinger	Neutral	
Above Upper Donchian ChannelsDonchian Channel(14,4)MA: Bullish Price CrossoverLong1. Close price crossed above MA(40) within the last 1 day. 2. Previous day close price is below th MA(10) for the last 5 daysMA: Medium Term Bearish Moving Average CrossoverShortMA(25) crossed below MA(50) within the last 1 day.MA: Short Term Bullish Moving Average CrossoverLongMA(10) crossed below MA(50) within the last 1 day.MACD: Bullish MACD CrossoverLong1. MACD(12,26) diff line crossed above the MACD(12,26) signal line. 2. MACD Histogram(12,26) is above 0.Parabolic SAR: Bearish Parabolic SAR ReversalNeutral1. Parabolic SAR 1 day ago above clos price 1 day ago for the last 5 days. 2. Parabolic SAR below close priceVolume: Volume SpikeLong1. Volume is more than 500% above average volume(10). 2. Volume above 200000.		Long	-DI(14) crossed below +DI(14)
CrossoverWithin the last 1 day. 2. Previous day close price is below th MA(10) for the last 5 daysMA: Medium Term Bearish Moving Average CrossoverShortMA(25) crossed below MA(50) within the last 1 day.MA: Short Term Bullish Moving Average CrossoverLongMA(10) crossed above MA(15) within the last 1 day.MACD: Bullish MACD CrossoverLong1. MACD(12,26) diff line crossed above O the MACD(12,26) signal line. 2. MACD Histogram(12,26) is above 0.Parabolic SAR: Bearish Parabolic SAR ReversalNeutral1. Parabolic SAR 1 day ago above clos price 1 day ago for the last 5 days. 2. Parabolic SAR below close priceVolume: Volume SpikeLong1. Volume is more than 500% above average volume(10). 2. Volume above 200000.	Above Upper Donchian	Long	
Bearish Moving Average Crossoverthe last 1 day.MA: Short Term Bullish Moving Average CrossoverLongMA(10) crossed above MA(15) within the last 1 day.MACD: Bullish MACD CrossoverLong1. MACD(12,26) diff line crossed above the MACD(12,26) signal line. 2. MACD Histogram(12,26) is above 0.Parabolic SAR: Bearish Parabolic SAR ReversalNeutral Long1. Parabolic SAR 1 day ago above clos price 1 day ago for the last 5 days. 2. Parabolic SAR below close priceVolume: Volume SpikeLong Long1. Volume is more than 500% above average volume(10). 2. Volume above 200000.		Long	within the last 1 day. 2. Previous day close price is below the
Moving Average Crossover the last 1 day. MACD: Bullish MACD Crossover Long 1. MACD(12,26) diff line crossed above the MACD(12,26) signal line. Parabolic SAR: Bearish Parabolic SAR Reversal Neutral 1. Parabolic SAR 1 day ago above clos price 1 day ago for the last 5 days. Volume: Volume Spike Long 1. Volume is more than 500% above average volume(10). 2. Volume above 200000. 2. Volume above 200000.	Bearish Moving Average	Short	
Crossover the MACD(12,26) signal line. 2. MACD Histogram(12,26) is above 0. Parabolic SAR: Bearish Parabolic SAR Reversal Neutral 1. Parabolic SAR 1 day ago above clos price 1 day ago for the last 5 days. 2. Parabolic SAR below close price Volume: Volume Spike Long 1. Volume is more than 500% above average volume(10). 2. Volume above 200000.	Moving Average	Long	
Parabolic SAR Reversal price 1 day ago for the last 5 days. 2. Parabolic SAR below close price Volume: Volume Spike Long 1. Volume is more than 500% above average volume(10). 2. Volume above 200000.		Long	1. MACD(12,26) diff line crossed above the MACD(12,26) signal line. 2. MACD Histogram(12,26) is above 0.
average volume(10). 2. Volume above 200000.		Neutral	
	Volume: Volume Spike	Long	average volume(10).

Disclaimer: The information on this page is provided as a service to readers. It does not constitute financial advice and/or any investment recommendations. Past performance is not indicative of future results. We assume no liability for damages resulting from or arising out of the use of such information. It would be best if you did your own research to make your personal investment decisions wisely or consult a licenced investment advisor. The search search such as a search such

Condition	Signal	Explanation
Bollinger Band: Bullish Lower Bollinger Band Support	Long	1. Low 1 day ago below lower bollinger band(20,2). 2. Close above close 1 day ago. 3. Average volume(5) is above 100,000.
Bollinger Band: Low Below Lower Bollinger Band	Neutral	1. Low below lower bollinger band(20,2). 2. Average volume(5) is above 100,000.
Volume: 10 Days large value Buy Up trade	Long	1. 150K value Buy Up greater than Sell Down by 20% for 10 days. 2. 50K-100K value Buy Up greater than Sell Down by 20% for 10 days. 3. Average volume(10) is above 1000000
Volume: 5 Days large value Buy Up trade	Long	1. 150K value Buy Up greater than Sell Down by 20% for 5 days. 2. 50K-100K value Buy Up greater than Sell Down by 20% for 5 days. 3. Average volume(10) is above 1000000
Williams %R: Bullish Williams %R	Long	1. Williams %R(26) between -80 and -100. 2. Average volume(5) is above 100,000.



MLABS SYSTEMS BHD (0085)

MLAB

Price updated at 10 Jun 2021 16:51

Last: 0.045	Change: -	Volume: 51,614
Last: U.U45	Change (%): -	Range: 0.040 - 0.045

TA Scanner Results based on historical data up to 10 Jun 2021

Condition	Signal	Explanation
Bollinger Band: Bullish Long Term Volatility Breakout and Trending	Long	"1. Close price above upper bollinger and(33,1).2. Volume above average volume(50).3. Average volume(50) is above 300,000.
Bollinger Band: Bullish Short Term Volatility Breakout and Trending	Long	 Close price above upper bollinger band(33,1). Volume above average volume(10). Average volume(10) is above 300,000.
Bollinger Band: High Above Upper Bollinger Band	Neutral	1. High above upper bollinger band(20,2). 2. Average volume(5) is above 100,000.
DM: Bullish Directional Movement	Long	-DI(14) crossed below +DI(14)
Donchian Channels: High Above Upper Donchian Channels	Long	High crossed above the upper Donchian Channel(14,4)

Insider Activity

Definition

Insider Activity shows the trades made by substantial shareholders or directors of the company. Purchases by the directors and company share buyback may indicate the share price is undervalued and brings confidence to the price trend of the share price.



ShareInvestor WebPro > Fundamental > Insider Trades > click Search tab > Select Bursa > **click Stock name** > scroll up and leave at <Select Counter> Type Date Range for Announcement Date > click Search

		Bought	No. of Sha	ires Afte	
Effective Change Date	Stock Name	Buyer/ Seller Name [Classification]	/ (Sold) ['000]	Trade	['000]
			Total	Total	% Hel
27 May 2021 - 28 May 2021	ЗA	MR TEO KWEE HOCK [SSH]	194	48,642	9.922
01 Jun 2021 - 02 Jun 2021	ADVPKG	MR PETER LING EE KONG [SSH]	10	1,890	9.886
27 May 2021 - 28 May 2021	ADVPKG	MR ANDREW LING YEW CHUNG [DIR/CEO]	21	21	0.109
27 May 2021 - 27 May 2021	AEM	MR TENG KOK LEONG [SSH]	-30,000		
27 May 2021 - 27 May 2021	AEM	MISS SEAH YEE TENG [SSH]	-30,000		44 700
25 May 2021 - 25 May 2021	AEON	EMPLOYEES PROVIDENT FUND BOARD [SSH]	-62	164,596	11.723
01 Jun 2021 - 01 Jun 2021	AEONCR AEONCR	STANDARD LIFE ABERDEEN PLC (REFER TO REMARKS) [SSH] ABERDEEN ASSET MANAGEMENT PLC [SSH]	-13 -13	16,083 16,083	6.299 6.299
01 Jun 2021 - 01 Jun 2021	AEONCR	STANDARD LIFE ABERDEEN PLC (REFER TO REMARKS) [SSH]	-15	16,085	6.304
81 May 2021 - 31 May 2021	AEONCR	ABERDEEN ASSET MANAGEMENT PLC (SSH)	-15	16,096	6.304
31 May 2021 - 31 May 2021 28 May 2021 - 28 May 2021	AIRPORT	KUMPULAN WANG PERSARAAN (DIPERBADANKAN) [SSH]	333	91,645	5.524
25 May 2021 - 25 May 2021	ALAQAR	EMPLOYEES PROVIDENT FUND BOARD [SSH]	950	79,857	5.524
7 May 2021 - 27 May 2021	ALLIANZ	EMPLOYEES PROVIDENT FUND BOARD [SSH]	0.5	10,368	5.841
25 May 2021 - 25 May 2021	ALLIANZ	EMPLOYEES PROVIDENT FUND BOARD [SSH]	4	10,367	5.84
31 May 2021 - 31 May 2021	AMBANK	EMPLOYEES PROVIDENT FORD BOARD [SSH]	170	322,608	9.752
25 May 2021 - 27 May 2021	AMTEL	GAINFACTOR SDN. BHD. [SSH]	-2,169	5,073	5.2
1 May 2021 - 24 May 2021	AMTEL	GAINFACTOR SDN. BHD. [SSH]	-600	7,242	7.423
25 May 2021 - 27 May 2021	AMTEL-WA	GAINFACTOR SDN. BHD. [SSH]	-1,411	2,783	5.705
21 May 2021 - 24 May 2021	AMTEL-WA	GAINFACTOR SDN. BHD. [SSH]	-1,260	4,194	8.598
31 May 2021 - 31 May 2021	ANCOM	MR SIEW KA KHEONG [DIR/CEO]	-500	16,877	6.957
11 May 2021 - 31 May 2021	ANCOM	MR SIEW KA KHEONG [SSH]	-500	16,877	6.957
8 May 2021 - 01 Jun 2021	ANCOM	DATO' SIEW KA WEI [SSH]	-460	52,535	21.653
28 May 2021 - 01 Jun 2021	ANCOM	DATO SIEW KA WEI [DIR/CEO]	-460	52,535	21.653
8 May 2021 - 28 May 2021	ANCOM	CHAN THYE SENG [DIR/CEO]	-10	11,679	19.504
5 May 2021 - 27 May 2021	ANCOM	DATO' SIEW KA WEI [SSH]	47	52,995	21.843
25 May 2021 - 27 May 2021	ANCOM	DATO SIEW KA WEI [DIR/CEO]	47	52,995	21.843
28 May 2021 - 28 May 2021	ANCOMLB	DATO' SIEW KA WEI [SSH]	-150	161,673	34.16
8 May 2021 - 28 May 2021	ANCOMLB	DATO' SIEW KA WEI [DIR/CEO]	-150	161,673	34.16
11 Jun 2021 - 01 Jun 2021	ANNJOO	DATO' LIM KIAM LAM [DIR/CEO]	134	269,682	49.77
11 Jun 2021 - 01 Jun 2021	ANNJOO	DATO' LIM KIAM LAM [SSH]	134	269,304	49.7
)1 Jun 2021 - 01 Jun 2021	ANNJOO	DATO' LIM KIAM LAM [DIR/CEO]	-134	62,917	73.441
1 May 2021 - 21 May 2021	ARANK	DATO' SHAHRIR BIN ABDUL JALIL [DIR/CEO]	-140		
)3 Jun 2021 - 03 Jun 2021	ASTRA	DATIN WONG MUH RONG [SSH]	1,298	39,702	14.588
)3 Jun 2021 - 03 Jun 2021	ASTRA	DATIN WONG MUH RONG [DIR/CEO]	1,298	39,702	14.588
31 May 2021 - 31 May 2021	ASTRO	EMPLOYEES PROVIDENT FUND BOARD ("EPF") [SSH]	-1,000	401,277	7.695
28 May 2021 - 28 May 2021	ASTRO	EMPLOYEES PROVIDENT FUND BOARD ("EPF") [SSH]	-482	402,277	7.715
27 May 2021 - 27 May 2021	ASTRO	EMPLOYEES PROVIDENT FUND BOARD ("EPF") [SSH]	-13	402,758	7.724
25 May 2021 - 25 May 2021	ASTRO	EMPLOYEES PROVIDENT FUND BOARD ("EPF") [SSH]	-543	402,772	7.724
81 May 2021 - 01 Jun 2021	ATAIMS	DATUK BALACHANDRAN A/L GOVINDASAMY [SSH]	312	94,525	7.858
31 May 2021 - 01 Jun 2021	ATAIMS	DATUK BALACHANDRAN A/L GOVINDASAMY [DIR/CEO]	312	94,525	7.858
27 May 2021 - 27 May 2021	ATAIMS	DATO SRI FOO CHEE JUAN [DIR/CEO]	500	407,396	33.869
27 May 2021 - 27 May 2021	ATAIMS	OREGON TECHNOLOGY SDN. BHD. [SSH]	500	407,396	33.869
27 May 2021 - 27 May 2021	ATAIMS	DATO SRI FOO CHEE JUAN [SSH]	500	407,396	33.869
7 May 2021 - 27 May 2021	AXIATA	EMPLOYEES PROVIDENT FUND BOARD [SSH]	250	1,575,297	17.174
5 May 2021 - 25 May 2021	AXIATA	EMPLOYEES PROVIDENT FUND BOARD [SSH]	-245	1,575,047	17.171
02 Jun 2021 - 02 Jun 2021	AXREIT	KUMPULAN WANG PERSARAAN (DIPERBADANKAN) [SSH]	-300	175,175	12.111
1 May 2021 - 31 May 2021	BAUTO	EMPLOYEES PROVIDENT FUND BOARD [SSH]	3,221	243,247	20.944
1 May 2021 - 02 Jun 2021	BAUTO	DATO' AMER HAMZAH BIN AHMAD [SSH]	212	169,164	14.566
1 May 2021 - 02 Jun 2021	BAUTO	DATO' SRI YEOH CHOON SAN [SSH]	212	168,209	14.482
1 May 2021 - 02 Jun 2021	BAUTO	DATO' SRI YEOH CHOON SAN [DIR/CEO]	212	168,209	14.482
1 May 2021 - 02 Jun 2021	BAUTO	DATO' LEE KOK CHUAN [SSH]	212	166,672	14.351
1 May 2021 - 02 Jun 2021	BAUTO	DATO' LEE KOK CHUAN [DIR/CEO]	212	166,672	14.351
1 May 2021 - 02 Jun 2021	BAUTO	DYNAMIC MILESTONE SDN BHD [SSH]	212	164,720	14.183
1 May 2021 - 31 May 2021	BAUTO	STANDARD LIFE ABERDEEN PLC AND ITS SUBSIDIARIES (REFER TO REMARKS) [SSH]	221	69,914	6.02
1 May 2021 - 31 May 2021	BAUTO	ABERDEEN ASSET MANAGEMENT PLC [SSH]	221	69,914	6.02
1 May 2021 - 31 May 2021	BAUTO	ABERDEEN STANDARD INVESTMENTS (MALAYSIA) SDN BHD [SSH]	221	68,813	5.925
7 May 2021 - 28 May 2021	BAUTO	DATO' AMER HAMZAH BIN AHMAD [SSH]	174	168,953	14.54
7 May 2021 - 28 May 2021	BAUTO	DATO' SRI YEOH CHOON SAN [SSH]	174	167,998	14.46
7 May 2021 - 28 May 2021	BAUTO	DATO' SRI YEOH CHOON SAN [DIR/CEO]	174	167,998	14.46
7 May 2021 - 28 May 2021	BAUTO	DATO' LEE KOK CHUAN [DIR/CEO]	174	166,460	14.33
7 May 2021 - 28 May 2021	BAUTO	DATO' LEE KOK CHUAN [SSH]	174	166,460	14.33
7 May 2021 - 28 May 2021	BAUTO	DYNAMIC MILESTONE SDN BHD [SSH]	174 513	164,509	14.16
5 May 2021 - 25 May 2021	BAUTO	EMPLOYEES PROVIDENT FUND BOARD [SSH]		240,026	20.66
1 May 2021 - 31 May 2021		EMPLOYEES PROVIDENT FUND BOARD [SSH]	11	280,338	13.505
7 May 2021 - 27 May 2021	BIMB	EMPLOYEES PROVIDENT FUND BOARD [SSH]	1	280,327	13.504
5 May 2021 - 25 May 2021	BIMB	EMPLOYEES PROVIDENT FUND BOARD [SSH]	3	280,326	13.504
8 May 2021 - 18 May 2021	BIOHLDG	MALAYSIAN TECHNOLOGY DEVELOPMENT CORPORATION SDN BHD (MTDC) [SSH]	7,147	114,351	9.654
8 May 2021 - 18 May 2021	BIOHLDG	HON TIAN KOK @ WILLIAM [SSH]	6,133	98,133	8.285
8 May 2021 - 18 May 2021	BIOHLDG	MR HON TIAN [DIR/CEO]	6,133	98,133	8.285
8 May 2021 - 18 May 2021	BIOHLDG	MR OOI KENG THYE [SSH]	11,798	69,941	5.905
8 May 2021 - 18 May 2021	BIOHLDG	TAN SRI ABD RAHMAN BIN MAMAT [DIR/CEO]	83	583	0.049
8 May 2021 - 31 May 2021	BIOHLDG-PA	MR HON TIAN [DIR/CEO]	236,362	236,362	51.71
8 May 2021 - 18 May 2021	BIOHLDG-PA	TAN SRI ABD RAHMAN BIN MAMAT [DIR/CEO]	10,083	10,083	2.206
8 May 2021 - 18 May 2021	BIOHLDG-PA	MISS GOH SIOW CHENG [DIR/CEO]	10,000	10,000	2.188
			10.000	10.000	

Notice Period is (30 M	av 2021 - 05	lune 2021)				
Notice Period is (50 M			Bought / (Sold)	No. of Shares After		
Effective Change Date	Stock Name	Buyer/ Seller Name [Classification]	7 (Sold) ['000]	Trade ['000]		
01 km 2021 02 km 2021	RICORDED	TAN SRI DATO' SERI VINCENT TAN CHEE YIOUN (DIR/CEO)	Total	Total	% Held	
01 Jun 2021 - 02 Jun 2021 28 May 2021 - 31 May 2021	BJCORP-LD BJCORP-LD	TAN SRI DATO SERI VINCENT TAN CHEE TIOUN [DIR/CEO]	-3,608 -2,264	267,679 271,286	50.455 51.135	
31 May 2021 - 31 May 2021	BJFOOD	BERJAYA CORPORATION BERHAD [SSH]	-580	195,050	54.844	
31 May 2021 - 31 May 2021	BJFOOD	BERJAYA GROUP BERHAD [SSH]	-580	195,050	54.844	
31 May 2021 - 31 May 2021 31 May 2021 - 31 May 2021	ВЈТОТО ВЈТОТО	TAN SRI DATO' SERI VINCENT TAN CHEE YIOUN [SSH] BERJAYA CORPORATION BERHAD [SSH]	100 100	668,029 651,779	49.783 48.572	
31 May 2021 - 31 May 2021	вјтото	BERJAYA GROUP BERHAD [SSH]	100	617,913	46.048	
31 May 2021 - 31 May 2021	вјтото	JUARA SEJATI SDN BHD [SSH]	100	562,773	41.939	
27 May 2021 - 28 May 2021	вјтото	TAN SRI DATO' SERI VINCENT TAN CHEE YIOUN [SSH]	500	667,929	49.775	
27 May 2021 - 28 May 2021 27 May 2021 - 28 May 2021	ВЈТОТО ВЈТОТО	BERJAYA CORPORATION BERHAD [SSH] BERJAYA GROUP BERHAD [SSH]	500 500	651,679	48.564 46.041	
27 May 2021 - 28 May 2021 27 May 2021 - 28 May 2021	вјтото	JUARA SEJATI SDN BHD [SSH]	500	617,813 562,673	40.041	
07 May 2021 - 07 May 2021	BPURI	DATUK MATTHEW TEE KAI WOON [DIR/CEO]	141,573	202,051	14.118	
07 May 2021 - 07 May 2021	BPURI	TAN SRI DATUK TEE HOCK SENG JP [SSH]	141,573	202,051	14.119	
07 May 2021 - 07 May 2021	BPURI	DATUK MATTHEW TEE KAI WOON [SSH]	141,573	202,051	14.118	
07 May 2021 - 07 May 2021 07 May 2021 - 07 May 2021	BPURI	TAN SRI DATUK TEE HOCK SENG JP [DIR/CEO]	141,573 75,506	202,051 85,174	14.119 5.952	
07 May 2021 - 07 May 2021	BPURI	DR TAN CHENG KIAT [SSH] DR TAN CHENG KIAT [DIR/CEO]	75,506	85,174	5.952	
01 Jun 2021 - 01 Jun 2021	BSTEAD	KUMPULAN WANG PERSARAAN (DIPERBADANKAN) [SSH]	-260	162,239	8.004	
31 May 2021 - 31 May 2021	BURSA	EMPLOYEES PROVIDENT FUND BOARD [SSH]	-806	57,189	7.066	
28 May 2021 - 28 May 2021	BURSA	EMPLOYEES PROVIDENT FUND BOARD [SSH]	-115	57,995	7.166	
27 May 2021 - 27 May 2021 25 May 2021 - 25 May 2021	BURSA	EMPLOYEES PROVIDENT FUND BOARD [SSH] EMPLOYEES PROVIDENT FUND BOARD [SSH]	-375 156	58,110 58,485	7.18 7.227	
25 May 2021 - 25 May 2021 03 Jun 2021 - 03 Jun 2021	CANONE	EMPLOYEES PROVIDENT FUND BOARD [SSH] MR YEOH JIN HOE ("YJH") [SSH]	156	58,485	7.227 57.241	
03 Jun 2021 - 03 Jun 2021	CANONE	MR YEOH JIN HOE ("YJH") [DIR/CEO]	16,650	109,990	57.241	
03 Jun 2021 - 03 Jun 2021	CANONE	ELLER AXIS SDN BHD ("EASB") [SSH]	16,650	102,485	53.335	
03 Jun 2021 - 03 Jun 2021	CANONE	MR YEOH JIN BENG [DIR/CEO]	-150	150	0.078	
03 Jun 2021 - 03 Jun 2021	CANONE	MR MARC FRANCIS YEOH MIN CHANG [DIR/CEO]	-343			
03 Jun 2021 - 03 Jun 2021 31 May 2021 - 31 May 2021	CANONE	MR RAZMI BIN ALIAS [DIR/CEO] ENCIK MOKHTAR BIN HASHIM [SSH]	-911 82	57,752	24.693	
31 May 2021 - 31 May 2021	CARIMIN	ENCIK MOKITAK BIN HASHIM [DIR/CEO]	82	57,752	24.693	
02 Jun 2021 - 03 Jun 2021	ССВ	JARDINE CYCLE & CARRIAGE LIMITED [SSH]	597	85,360	84.729	
02 Jun 2021 - 03 Jun 2021	ССВ	JARDINE STRATEGIC SINGAPORE PTE LTD [SSH]	597	85,360	84.729	
02 Jun 2021 - 03 Jun 2021	ССВ	JARDINE MATHESON HOLDINGS LIMITED [SSH]	597	85,360	84.729	
02 Jun 2021 - 03 Jun 2021 02 Jun 2021 - 03 Jun 2021	ССВ	JSH ASIAN HOLDINGS LIMITED [SSH] JMH INVESTMENTS LIMITED [SSH]	597 597	85,360 85,360	84.729 84.729	
02 Jun 2021 - 03 Jun 2021	ССВ	JARDINE STRATEGIC LIMITED [SSH]	597	85,360	84.729	
31 May 2021 - 01 Jun 2021	ССВ	JARDINE CYCLE & CARRIAGE LIMITED [SSH]	88	84,763	84.137	
31 May 2021 - 01 Jun 2021	ССВ	JARDINE STRATEGIC LIMITED [SSH]	88	84,763	84.137	
31 May 2021 - 01 Jun 2021	CCB	JSH ASIAN HOLDINGS LIMITED [SSH]	88	84,763	84.137	
31 May 2021 - 01 Jun 2021 31 May 2021 - 01 Jun 2021	ССВ	JARDINE MATHESON HOLDINGS LIMITED [SSH] JMH INVESTMENTS LIMITED [SSH]	88 88	84,763 84,763	84.137 84.137	
31 May 2021 - 01 Jun 2021	ССВ	JARDINE STRATEGIC SINGAPORE PTE LTD [SSH]	88	84,763	84.137	
28 May 2021 - 28 May 2021	ССВ	JARDINE CYCLE & CARRIAGE LIMITED [SSH]	3,420	84,675	84.049	
28 May 2021 - 28 May 2021	ССВ	JARDINE STRATEGIC LIMITED [SSH]	3,420	84,675	84.049	
28 May 2021 - 28 May 2021	ССВ	JARDINE MATHESON HOLDINGS LIMITED [SSH]	3,420	84,675	84.049	
28 May 2021 - 28 May 2021 28 May 2021 - 28 May 2021	ССВ	JMH INVESTMENTS LIMITED [SSH] JARDINE STRATEGIC SINGAPORE PTE LTD [SSH]	3,420 3,420	84,675 84,675	84.049 84.049	
28 May 2021 - 28 May 2021 28 May 2021 - 28 May 2021	ССВ	JARDINE STRATEGIC SINGAPORE PTE LTD [SSH] JSH ASIAN HOLDINGS LIMITED [SSH]	3,420	84,675	84.049	
24 May 2021 - 28 May 2021	ССВ	OPEN ROAD ASIA SDN BHD [SSH]	54	5,542	5.501	
02 Jun 2021 - 02 Jun 2021	СННВ	TAN SRI LEE KIM TIONG @ LEE KIM YEW [SSH]	15	178,594	65.286	
02 Jun 2021 - 02 Jun 2021	СННВ	TAN SRI LEE KIM TIONG @ LEE KIM YEW [DIR/CEO]	15	178,594	65.286	
01 Jun 2021 - 03 Jun 2021 28 May 2021 - 28 May 2021	CHOOBEE	MR LEE SIENG TZI @ VINCENT LEE [DIR/CEO] KHOO CHOON YAM [DIR/CEO]	-172 -10	1,166 28	0.893 0.021	
01 Jun 2021 - 01 Jun 2021	CIHLDG	DATO' SUKUMARAN S/O RAMASAMY [DIR/CEO]	20	3,085	1.904	
31 May 2021 - 31 May 2021	СІМВ	EMPLOYEES PROVIDENT FUND BOARD [SSH]	-791	1,617,245	16.15	
01 Jun 2021 - 01 Jun 2021	СІМВ	KUMPULAN WANG PERSARAAN (DIPERBADANKAN) [SSH]	-960	676,163	6.75	
28 May 2021 - 28 May 2021	CIMB	EMPLOYEES PROVIDENT FUND BOARD [SSH]	-2,900	1,618,036	16.16	
28 May 2021 - 28 May 2021 27 May 2021 - 27 May 2021	CMMT	EMPLOYEES PROVIDENT FUND BOARD [SSH] EMPLOYEES PROVIDENT FUND BOARD [SSH]	300 -700	284,730 284,430	13.491 13.477	
25 May 2021 - 25 May 2021	CMMT	EMPLOYEES PROVIDENT FUND BOARD [SSH]	2,168	285,130	13.51	
25 May 2021 - 25 May 2021	CMSB	EMPLOYEES PROVIDENT FUND BOARD [SSH]	75	99,756		
01 Jun 2021 - 01 Jun 2021	CNASIA	MADAM TANIA SCIVETTI [DIR/CEO]	305	508	0.336	
01 Jun 2021 - 01 Jul 2021	COMPLET	MR LAW HEE LING [DIR/CEO]	-5,471	0.47	00.75	
28 May 2021 - 28 May 2021 28 May 2021 - 28 May 2021	CRG CRG	DATO' SRI CHIANG FONG YEE [DIR/CEO] DATO' SRI CHIANG FONG YEE [SSH]	32 32	247,553 247,553	30.727 30.727	
31 May 2021 - 31 May 2021	DATAPRP	TAN SRI MUHAMMAD IKMAL OPAT BIN ABDULLAH [SSH]	32 100	327,355	48.872	
31 May 2021 - 31 May 2021	DATAPRP	WIDAD BUSINESS GROUP SDN BHD [SSH]	375	327,055	48.826	
31 May 2021 - 31 May 2021	DAYANG	URUSHARTA JAMAAH SDN BHD [SSH]	-335	92,915	8.025	
28 May 2021 - 28 May 2021	DAYANG	URUSHARTA JAMAAH SDN BHD [SSH]	-325	93,250	8.054	
31 May 2021 - 31 May 2021	DIALOG	EMPLOYEES PROVIDENT FUND BOARD [SSH]	892	622,840	11.04	
28 May 2021 - 28 May 2021 31 May 2021 - 31 May 2021	DIALOG DPHARMA	EMPLOYEES PROVIDENT FUND BOARD [SSH] EMPLOYEES PROVIDENT FUND BOARD [SSH]	1,000 -9,160	621,948 58,794	11.02 8.324	
28 May 2021 - 28 May 2021	DPHARMA	EMPLOYEES PROVIDENT FUND BOARD [SSH]	-498	67,954	9.621	
27 May 2021 - 27 May 2021	DPHARMA	EMPLOYEES PROVIDENT FUND BOARD [SSH]	-651	68,452	9.691	
27 May 2021 27 May 2024	DDUIADNAA		1 500	227 772	46 405	

18 May 2021 - 18 May 2021	BIOHLDG-PA	DATO' NORHALIM BIN YUNUS [DIR/CEO]	10,000	10,000	2.188
01 Jun 2021 - 02 Jun 2021	BJCORP	TAN SRI DATO' SERI VINCENT TAN CHEE YIOUN [DIR/CEO]	-3,000	2,496,435	49.182
28 May 2021 - 31 May 2021	BJCORP	TAN SRI DATO' SERI VINCENT TAN CHEE YIOUN [DIR/CEO]	-5,000	2,499,435	49.241

27 May 2021 - 27 May 2021	DPHARMA	PERMODALAN NASIONAL BERHAD [SSH]	-1,500	327,772	46.405	
27 May 2021 - 27 May 2021	DPHARMA	YAYASAN PELABURAN BUMIPUTRA [SSH]	-1,500	327,772	46.405	

Disclaimer: The Information in Insider Activity is extracted from www.shareinvestor.com/fundamental/insider trades. The information on this page is provided as a service to readers. It does not constitute financial advice and/or any investment recommendations. We assume no liability for damages resulting from or arising out of the use of such information. Whilst every effort is made to ensure accuracy, the information presented is not the official record of shareholder filings. Readers are advised to read the original filings on the Bursa Malaysia website at www.bursamalaysia.com



Effective Change Date	Stock	Buyer/ Seller Name [Classification]	Bought / (Sold)	No. of Sha Trade	
Enective Change Date	Name		['000] Total	Total	% Helc
25 May 2021 - 25 May 2021	DPHARMA	EMPLOYEES PROVIDENT FUND BOARD [SSH]	2,839	69,103	9.783
31 May 2021 - 31 May 2021 25 May 2021 - 25 May 2021	DRBHCOM DRBHCOM	EMPLOYEES PROVIDENT FUND BOARD [SSH] EMPLOYEES PROVIDENT FUND BOARD [SSH]	273 79	182,128 181,855	9.421 9.407
31 May 2021 - 31 May 2021	DSONIC	URUSHARTA JAMAAH SDN. BHD. [SSH]	735	236,491	8.198
01 Jun 2021 - 02 Jun 2021 27 May 2021 - 27 May 2021	DUFU	WONG SER YIAN [SSH]	-47	26,856 26,903	5.151 5.16
02 Jun 2021 - 02 Jun 2021	EATECH	DATUK DATO' ABDUL HAK BIN MD. AMIN [SSH]	-502	20,903	5.10
31 May 2021 - 31 May 2021	ECOFIRS	DATO' TIONG KWING HEE [DIR/CEO]	750	137,258	16.208
31 May 2021 - 31 May 2021 01 Jun 2021 - 01 Jun 2021	ECOFIRS	DATO' TIONG KWING HEE [SSH] DATIN TAN PAK SAY [SSH]	750 260	137,258 108,444	16.208 53.234
01 Jun 2021 - 01 Jun 2021	EMETALL	MR GOH CHENG HUAT [DIR/CEO]	260	108,444	53.234
01 Jun 2021 - 01 Jun 2021	EMETALL	DATO' GOH CHENG HUAT [SSH]	260	108,444	53.234
27 May 2021 - 27 May 2021 28 May 2021 - 28 May 2021	F&N FAJAR	EMPLOYEES PROVIDENT FUND BOARD [SSH] TAN SRI DATUK TA KIN YAN [SSH]	50 177	46,386 38,100	12.647 10.275
31 May 2021 - 31 May 2021	FARLIM	FARLIM HOLDING SDN. BHD. [SSH]	-30	72,069	47.096
28 May 2021 - 28 May 2021 05 May 2021 - 05 May 2021	FARLIM FOCUS	FARLIM HOLDING SDN. BHD. [SSH] MR TAY BEN SENG BENSON [DIR/CEO]	-70	72,099	47.116
26 Apr 2021 - 26 Apr 2021	FOCUS	MR TAY BEN SENG BENSON [DIR/CEO]	-5,504		
12 Apr 2021 - 12 Apr 2021	FOCUS	MR TAY BEN SENG BENSON [DIR/CEO]	-41,933	3,669	0.201
06 Apr 2021 - 07 Apr 2021 31 May 2021 - 31 May 2021	FOCUS GADANG	MR TAY BEN SENG BENSON [DIR/CEO] MR HUANG SHI CHIN [DIR/CEO]	-62,900	5,504 197	0.18
28 May 2021 - 28 May 2021	GAMUDA	EMPLOYEES PROVIDENT FUND BOARD (EPF BOARD) [SSH]	286	363,218	14.45
27 May 2021 - 27 May 2021	GAMUDA	EMPLOYEES PROVIDENT FUND BOARD (EPF BOARD) [SSH]	342	362,932	14.44
28 May 2021 - 28 May 2021 25 May 2021 - 25 May 2021	GAMUDA GAMUDA	KUMPULAN WANG PERSARAAN (DIPERBADANKAN) [KWAP] [SSH] EMPLOYEES PROVIDENT FUND BOARD (EPF BOARD) [SSH]	99 2,800	204,386 362,590	8.13
31 May 2021 - 31 May 2021	GENP	EMPLOYEES PROVIDENT FUND BOARD [SSH]	399	121,488	13.541
28 May 2021 - 28 May 2021	GENP	EMPLOYEES PROVIDENT FUND BOARD [SSH]	107	121,089	13.496
27 May 2021 - 27 May 2021 25 May 2021 - 25 May 2021	GENP	EMPLOYEES PROVIDENT FUND BOARD [SSH] EMPLOYEES PROVIDENT FUND BOARD [SSH]	100	120,982 120,882	13.484
02 Jun 2021 - 02 Jun 2021	GIIB	MR YEE WEI MENG [SSH]	896	60,642	16.709
02 Jun 2021 - 02 Jun 2021	GIIB	MR YEE WEI MENG [DIR/CEO]	896	60,642	16.709
31 May 2021 - 31 May 2021 31 May 2021 - 02 Jun 2021	GTRONIC	EMPLOYEES PROVIDENT FUND BOARD ("EPF BOARD") [SSH] GENERAL PRODUCE AGENCY SDN. BERHAD [SSH]	30 12	127,574 52,903	
31 May 2021 - 02 Jun 2021	GTRONIC	MR NG KWENG CHONG [DIR/CEO]	12	38,678	5.78
31 May 2021 - 02 Jun 2021	GTRONIC		12	35,783	
28 May 2021 - 28 May 2021 25 May 2021 - 25 May 2021	GTRONIC	EMPLOYEES PROVIDENT FUND BOARD ("EPF BOARD") [SSH] EMPLOYEES PROVIDENT FUND BOARD ("EPF BOARD") [SSH]	150 228	127,544 127,394	
01 Jun 2021 - 02 Jun 2021	HANDAL	MR SUNILDEEP SINGH DHALIWAL [DIR/CEO]	450	69,352	30.19
01 Jun 2021 - 02 Jun 2021	HANDAL	MR SUNILDEEP SINGH DHALIWAL [SSH]	450	69,352	30.19
31 May 2021 - 31 May 2021 31 May 2021 - 31 May 2021	HANDAL	ENCIK MALLEK RIZAL BIN MOHSIN [SSH] DATO' MOHSIN ABDUL HALIM [SSH]	-517	15,191 15,191	6.61
31 May 2021 - 31 May 2021	HANDAL	ENCIK MALLEK RIZAL BIN MOHSIN [DIR/CEO]	-517	15,191	6.61
31 May 2021 - 31 May 2021	HARTA	EMPLOYEES PROVIDENT FUND BOARD [SSH]	1,130	264,559	7.718
01 Jun 2021 - 01 Jun 2021 28 May 2021 - 28 May 2021	HARTA	MR KUAN KAM PENG [SSH] EMPLOYEES PROVIDENT FUND BOARD [SSH]	100 83	1,268,121 263,429	36.998 7.686
27 May 2021 - 27 May 2021	HARTA	EMPLOYEES PROVIDENT FUND BOARD [SSH]	2,000	263,346	7.683
25 May 2021 - 25 May 2021	HARTA	EMPLOYEES PROVIDENT FUND BOARD [SSH]	4,668	261,346	7.625
03 Jun 2021 - 03 Jun 2021 31 May 2021 - 31 May 2021	HHGROUP	MR HO WHYE CHONG [DIR/CEO] EMPLOYEES PROVIDENT FUND BOARD [SSH]	1,225 -317	4,182 215,374	3.015
28 May 2021 - 28 May 2021	HLBANK	EMPLOYEES PROVIDENT FUND BOARD [SSH]	-374	215,691	10.337
27 May 2021 - 27 May 2021	HLBANK	EMPLOYEES PROVIDENT FUND BOARD [SSH]	-803	216,065	10.355
25 May 2021 - 25 May 2021 28 May 2021 - 31 May 2021	HLBANK	EMPLOYEES PROVIDENT FUND BOARD [SSH] ENCIK LAU KIING KANG [DIR/CEO]	-56	216,869 3,539	10.393 0.644
01 Jun 2021 - 01 Jun 2021	HUBLINE	DATO RICHARD WEE LIANG HUAT @ RICHARD WEE LIANG CHIAT [DIR/CEO]	-23,000	1,213,473	29.16
01 Jun 2021 - 01 Jun 2021	HUBLINE	DATO RICHARD WEE LIANG HUAT @ RICHARD WEE LIANG CHIAT [SSH]	-23,000	1,213,473	29.16
01 Jun 2021 - 01 Jun 2021 01 Jun 2021 - 01 Jun 2021	IBHD	BNDM INCORPORATED HOLDINGS SDN. BHD. [SSH] TAN SRI LIM KIM HONG [DIR/CEO]	-23,000	1,213,401 762,857	29.158 67.149
01 Jun 2021 - 01 Jun 2021	IBHD	TAN SRI LIM KIM HONG [SSH]	429	762,857	67.149
31 May 2021 - 01 Jun 2021	IBHD-PA	TAN SRI LIM KIM HONG [DIR/CEO]	312	589,400	81.722
31 May 2021 - 01 Jun 2021 31 May 2021 - 31 May 2021	IBHD-PA	TAN SRI LIM KIM HONG [SSH] SUMUR VENTURES SDN BHD [SSH]	312 50	589,400 569,267	81.722 78.93
31 May 2021 - 31 May 2021	IBHD-PA	SUMURWANG SDN BHD [SSH]	50	500,940	69.456
31 May 2021 - 31 May 2021 31 May 2021 - 31 May 2021	IGBREIT	EMPLOYEES PROVIDENT FUND BOARD ("EPF BOARD") [SSH]	75 6	373,435	10.47 54.159
31 May 2021 - 31 May 2021	IGBREIT	DATO SERI ROBERT TAN CHUNG MENG [SSH] DATO SERI ROBERT TAN CHUNG MENG [DIR/CEO]	6	1,931,629 1,931,629	54.159
27 May 2021 - 27 May 2021	IGBREIT	EMPLOYEES PROVIDENT FUND BOARD ("EPF BOARD") [SSH]	180	373,360	10.468
27 May 2021 - 27 May 2021	IHH	EMPLOYEES PROVIDENT FUND BOARD [SSH]	220 539	856,874	9.76 6.197
31 May 2021 - 31 May 2021 31 May 2021 - 31 May 2021	IJM	URUSHARTA JAMAAH SDN BHD [SSH] AMANAHRAYA TRUSTEES BERHAD - AMANAH SAHAM BUMIPUTERA [SSH]	-8,000	224,072 243,291	6.729
01 Jun 2021 - 01 Jun 2021	IJМ	TAN SRI DATO' TAN BOON SENG @ KRISHNAN [DIR/CEO]	100	7,615	0.211
25 May 2021 - 25 May 2021	IJM	URUSHARTA JAMAAH SDN BHD [SSH]	260	223,533	6.183
31 May 2021 - 31 May 2021 10 May 2021 - 01 Jun 2021	IJMPLNT IMPIANA	EMPLOYEES PROVIDENT FUND BOARD [SSH] DATO' SERI ISMAIL @ FAROUK BIN ABDULLAH [SSH]	-250 6,039	115,428 539,028	13.108 49.181
10 May 2021 - 01 Jun 2021	IMPIANA	DATO' SERI ISMAIL @ FAROUK BIN ABDULLAH [DIR/CEO]	6,039	539,028	49.181
10 May 2021 - 01 Jun 2021 25 May 2021 - 25 May 2021	IMPIANA	IMPIANA SDN BHD [SSH] EMPLOYEES PROVIDENT FUND BOARD [SSH]	8,939 -700	344,325 298,102	31.416 8.913
31 May 2021 - 25 May 2021 31 May 2021 - 31 May 2021	IOICORP	EMPLOYEES PROVIDENT FUND BOARD [SSH] EMPLOYEES PROVIDENT FUND BOARD [SSH]	9	826,456	13.208
28 May 2021 - 28 May 2021	IOICORP	EMPLOYEES PROVIDENT FUND BOARD [SSH]	393	826,448	13.207
27 May 2021 - 27 May 2021 25 May 2021 - 25 May 2021	IOICORP	EMPLOYEES PROVIDENT FUND BOARD [SSH] EMPLOYEES PROVIDENT FUND BOARD [SSH]	-3,000 6	826,055 829,055	13.201 13.248
25 May 2021 - 25 May 2021 31 May 2021 - 31 May 2021	IRIS	DR POH SOON SIM [DIR/CEO]	1,000	386,590	13.248
31 May 2021 - 31 May 2021	IRIS	DR POH SOON SIM [SSH]	1,000	386,590	12.739
28 May 2021 - 28 May 2021 03 Jun 2021 - 03 Jun 2021	ITRONIC	BLUEMOUNT INVESTMENT FUND SPC [SSH] DATO' TAN SHIH LENG [DIR/CEO]	-12,000 500	26,138 3,733	10.454 0.177
31 May 2021 - 31 May 2021	JCY	DATO TAN SHIH LENG [DIR/CEO]	1,500	3,233	0.177
01 Jun 2021 - 01 Jun 2021	КАВ	KINGTON TONG KUM LOONG [SSH]		161,937	9.572
01 Jun 2021 - 01 Jun 2021 28 May 2021 - 28 May 2021	KAB KAB	FAITH CHOW POH TEN [SSH] MR CHOONG GAIK SENG [DIR/CEO]	-1,540 -20,781	141,821	8.382
31 May 2021 - 01 Jun 2021	KARYON	MADAM TEOH KOOI KIM [SSH]	2,000	101,255	21.28
31 May 2021 - 01 Jun 2021	KARYON	DR CHUA KEE LAM [DIR/CEO]	2,000	63,678	13.39
31 May 2021 - 01 Jun 2021 31 May 2021 - 01 Jun 2021	KARYON KARYON	DR CHUA KEE LAM [SSH] MR CHUA LING HONG [SSH]	2,000	63,678 63,678	13.39 13.38
31 May 2021 - 01 Jun 2021	KARYON	MADAM CHUA LING LEE [SSH]	2,000	63,678	13.39
31 May 2021 - 01 Jun 2021	KARYON	MR CHUA LING HONG [DIR/CEO]	2,000	63,678	13.38
27 May 2021 - 27 May 2021 28 May 2021 - 28 May 2021	KARYON KARYON	ASIA POLY HOLDINGS BERHAD [SSH] ASIA POLY VENTURES SDN. BHD. [SSH]	-5,032 -6,118	26,818	5.64
28 May 2021 - 28 May 2021 28 May 2021 - 28 May 2021	KARYON	ASIA POLY VENTORES SUN. BHD. [SSH] ASIA POLY HOLDINGS BERHAD [SSH]	-6,118		
27 May 2021 - 27 May 2021	KARYON	ASIA POLY VENTURES SDN. BHD. [SSH]	-5,032	26,818	5.64
25 May 2021 - 25 May 2021	KARYON	ASIA POLY VENTURES SDN. BHD. [SSH]	-1,000	31,850	6.7
25 May 2021 - 25 May 2021 25 May 2021 - 27 May 2021	KARYON KARYON	ASIA POLY HOLDINGS BERHAD [SSH] ASIA POLY HOLDINGS BERHAD [SSH]	-1,000 -5,032	31,850 26,818	6.7 5.64
31 May 2021 - 31 May 2021	KERJAYA	EMPLOYEES PROVIDENT FUND BOARD [SSH]	465	82,872	6.697
28 May 2021 - 28 May 2021	KERJAYA	EMPLOYEES PROVIDENT FUND BOARD [SSH]	460	82,407	6.66
27 May 2021 - 27 May 2021 25 May 2021 - 25 May 2021	KERJAYA KERJAYA	EMPLOYEES PROVIDENT FUND BOARD [SSH] EMPLOYEES PROVIDENT FUND BOARD [SSH]	50 91	81,947 81,897	6.623 6.619
31 May 2021 - 31 May 2021	KGB	STANDARD LIFE ABERDEEN PLC [SSH]	30	19,341	6.016
31 May 2021 - 31 May 2021	KGB	ABERDEEN ASSET MANAGEMENT PLC [SSH]	30	19,341	6.016
31 May 2021 - 31 May 2021 31 May 2021 - 31 May 2021	KGB KLCC	ABERDEEN STANDARD INVESTMENTS (MALAYSIA) SDN. BHD. [SSH] EMPLOYEES PROVIDENT FUND BOARD [SSH]	30 27	18,448 176,292	5.738 9.765
31 May 2021 - 31 May 2021	KLCC	EMPLOYEES PROVIDENT FUND BOARD [SSH]	27	176,292	9.765
		EMPLOYEES PROVIDENT FUND BOARD [SSH]	1	176,265	9.764

Effective Change Date Stock		Buyer/ Seller Name [Classification]	Bought / (Sold)	No. of Sha Trade		
chective change Date	Name	buyer seller Name (classification)	['000] Total	Total	% Hel	
28 May 2021 - 28 May 2021	KLCC	EMPLOYEES PROVIDENT FUND BOARD [SSH]	1	176,265	9.764	
27 May 2021 - 27 May 2021 27 May 2021 - 27 May 2021	KLCC KLCC	EMPLOYEES PROVIDENT FUND BOARD [SSH]	12	176,264 176,264	9.764 9.764	
25 May 2021 - 25 May 2021	KLCC	EMPLOYEES PROVIDENT FUND BOARD [SSH]	14	176,252	9.763	
25 May 2021 - 25 May 2021 31 May 2021 - 02 Jun 2021	KLCC KLK	EMPLOYEES PROVIDENT FUND BOARD [SSH] DATO' LEE HAU HIAN [SSH]	14 290	176,252 509,921	9.763 47.278	
31 May 2021 - 02 Jun 2021	KLK	DATO' LEE HAU HIAN [DIR/CEO]	290	509,921	47.278	
31 May 2021 - 02 Jun 2021	KLK	TAN SRI DATO' SERI LEE OI HIAN (SSH)	290	509,910	47.277	
1 May 2021 - 02 Jun 2021 1 May 2021 - 02 Jun 2021	KLK KLK	TAN SRI DATO' SERI LEE OI HIAN [DIR/CEO] GRATEFUL BLESSINGS INC. [SSH]	290 290	509,910 509,837	47.277	
1 May 2021 - 02 Jun 2021	KLK	GRATEFUL BLESSINGS FOUNDATION [SSH]	290	509,837	47.27	
1 May 2021 - 02 Jun 2021	KLK	DI-YI SDN BHD [SSH]	290	509,837	47.27	
1 May 2021 - 02 Jun 2021 1 May 2021 - 02 Jun 2021	KLK KLK	CUBIC CRYSTAL CORPORATION [SSH] HIGH QUEST HOLDINGS SDN BHD [SSH]	290 290	509,837 509,837	47.27 47.27	
1 May 2021 - 02 Jun 2021	KLK	HIGH QUEST ANSTALT [SSH]	290	509,837	47.27	
1 May 2021 - 02 Jun 2021 1 May 2021 - 02 Jun 2021	KLK KLK	WAN HIN INVESTMENTS SDN BERHAD [SSH] BATU KAWAN BERHAD [SSH]	290 290	509,814 509,359	47.268	
1 May 2021 - 31 May 2021	KLK	EMPLOYEES PROVIDENT FUND BOARD [SSH]	14	163,389	15.149	
8 May 2021 - 28 May 2021	KLK	EMPLOYEES PROVIDENT FUND BOARD [SSH]	25	163,375	15.148	
7 May 2021 - 27 May 2021 7 May 2021 - 27 May 2021	KLK KLK	EMPLOYEES PROVIDENT FUND BOARD [SSH] DATO' LEE HAU HIAN [SSH]	-118 133	163,350 509,631	47.251	
7 May 2021 - 27 May 2021	KLK	DATO' LEE HAU HIAN [DIR/CEO]	133	509,631	47.251	
7 May 2021 - 27 May 2021	KLK KLK	TAN SRI DATO' SERI LEE OLHIAN (SSH)	133 133	509,620 509,620	47.25 47.25	
7 May 2021 - 27 May 2021 7 May 2021 - 27 May 2021	KLK	TAN SRI DATO' SERI LEE OI HIAN [DIR/CEO] DI-YI SDN BHD [SSH]	133	509,520	47.25	
7 May 2021 - 27 May 2021	KLK	GRATEFUL BLESSINGS INC. [SSH]	133	509,546	47.243	
7 May 2021 - 27 May 2021 7 May 2021 - 27 May 2021	KLK KLK	HIGH QUEST ANSTALT [SSH]	133 133	509,546 509,546	47.243	
7 May 2021 - 27 May 2021 7 May 2021 - 27 May 2021	KLK KLK	GRATEFUL BLESSINGS FOUNDATION [SSH] HIGH QUEST HOLDINGS SDN BHD [SSH]	133	509,546	47.243	
7 May 2021 - 27 May 2021	KLK	CUBIC CRYSTAL CORPORATION [SSH]	133	509,546	47.243	
7 May 2021 - 27 May 2021 7 May 2021 - 27 May 2021	KLK KLK	WAN HIN INVESTMENTS SDN BERHAD [SSH] BATU KAWAN BERHAD [SSH]	133 133	509,524 509,069	47.241	
5 May 2021 - 25 May 2021	KLK	EMPLOYEES PROVIDENT FUND BOARD [SSH]	-19	163,468	15.15	
8 May 2021 - 28 May 2021	KOMARK	KEY ALLIANCE GROUP BERHAD [SSH]				
7 May 2021 - 28 May 2021 9 May 2021 - 19 May 2021	KOSSAN KOSSAN	EMPLOYEES PROVIDENT FUND BOARD [SSH] EMPLOYEES PROVIDENT FUND BOARD [SSH]	1,150 346	213,455 212,305	8.365 8.32	
5 May 2021 - 19 May 2021 5 May 2021 - 25 May 2021	KDSSAN	EMPLOYEES PROVIDENT FUND BOARD [SSH] EMPLOYEES PROVIDENT FUND BOARD [SSH]	110	612,637	3.52	
7 May 2021 - 27 May 2021	KPOWER	DATO' DR IR. TS. MOHD ABDUL KARIM BIN ABDULLAH [SSH]	1,000	146,388	32.36	
7 May 2021 - 27 May 2021 1 May 2021 - 02 Jun 2021	KPOWER KSENG	DATO' DR IR. TS. MOHD ABDUL KARIM BIN ABDULLAH [DIR/CEO] DATO' HO CHENG CHONG @ HO KIAN HOCK [SSH]	1,000 38	146,388 127,217	32.36	
1 May 2021 - 02 Jun 2021	KSENG	DATO' HO CHENG CHONG @ HO KIAN HOCK [355] DATO' HO CHENG CHONG @ HO KIAN HOCK [DIR/CEO]	38	127,217	35.40	
1 May 2021 - 02 Jun 2021	KSENG	MR HO KIM SWEE @ HO KIAN GUAN [SSH]	38	126,713	35.267	
1 May 2021 - 02 Jun 2021 1 May 2021 - 02 Jun 2021	KSENG KSENG	MR HO KIM SWEE @ HO KIAN GUAN [DIR/CEO] HO YEOW KOON & SONS PTE LTD [SSH]	38 38	126,713 79,505	35.26	
1 Jun 2021 - 02 Jun 2021	KSSC	MR YAP CHEE KHENG [SSH]	352	7,714	6.697	
1 Jun 2021 - 01 Jun 2021 1 Jun 2021 - 01 Jun 2021	KSSC KSSC		100 100	17,801 17,801	15.452	
1 May 2021 - 31 May 2021	KSSC	KOH SENG LEE [DIR/CEO] MR YAP CHEE KHENG [SSH]	69	7,362	6.391	
8 May 2021 - 28 May 2021	KSSC	KOH SENG LEE [DIR/CEO]	100	17,701	15.366	
8 May 2021 - 28 May 2021 2 Jun 2021 - 03 Jun 2021	KSSC LCTITAN	KOH SENG LEE [SSH] TAN SRI DATUK DR RAFIAH BINTI SALIM [DIR/CEO]	100	17,701 32	15.366	
1 May 2021 - 31 May 2021	LEONFB	MR TAN SACK SEN [DIR/CEO]	100	100	0.001	
1 May 2021 - 31 May 2021	MATRIX	DATO' HON CHOON KIM [DIR/CEO]		471	0.056	
2 Jun 2021 - 02 Jun 2021 1 Jun 2021 - 01 Jun 2021	MAYBANK MAYBANK	KUMPULAN WANG PERSARAAN (DIPERBADANKAN) ("KWAP") [SSH] KUMPULAN WANG PERSARAAN (DIPERBADANKAN) ("KWAP") [SSH]	-1,000 -700	571,874 572,874	5.01 5.019	
8 May 2021 - 28 May 2021	MAYBANK	EMPLOYEES PROVIDENT FUND BOARD [SSH]	-2,983	1,611,176	14.116	
1 May 2021 - 31 May 2021	MAYBANK	KUMPULAN WANG PERSARAAN (DIPERBADANKAN) ("KWAP") [SSH]	-1,000	573,574	5.025	
8 May 2021 - 28 May 2021 7 May 2021 - 27 May 2021	MAYBANK	KUMPULAN WANG PERSARAAN (DIPERBADANKAN) ("KWAP") [SSH] AMANAHRAYA TRUSTEES BERHAD - AMANAH SAHAM BUMIPUTERA [SSH]	-1,000 -2,800	574,574 3,980,156	5.034 34.87	
1 Jun 2021 - 01 Jun 2021	MEDIA	MORGAN STANLEY [SSH]	-74	130,250	11.743	
1 May 2021 - 31 May 2021	MEDIA	MORGAN STANLEY [SSH]	-3,377	130,287	11.746	
8 May 2021 - 28 May 2021 7 May 2021 - 27 May 2021	MEDIA MEDIA	MORGAN STANLEY [SSH] MORGAN STANLEY [SSH]	-5,120 -3,196	131,976 134,536	11.898	
7 May 2021 - 31 May 2021	MEGASUN	SUCCESS TOWER SDN. BHD. [SSH]	-17,708	40,344	7.484	
7 May 2021 - 27 May 2021 7 May 2021 - 27 May 2021	MERIDIAN	MR TAY BEN SENG BENSON [SSH] DATO YAP TING HAU [DIR/CEO]	25,877	45,877 32,195	6.089 4.273	
7 May 2021 - 27 May 2021 7 May 2021 - 27 May 2021	MERIDIAN	DATO YAP TING HAU [SSH]		52,195	4.275	
7 May 2021 - 27 May 2021	MERIDIAN	DATO TIONG KWING HEE [SSH]				
7 May 2021 - 27 May 2021	MERIDIAN	DATO SRI LEE KOON WENG [SSH]				
7 May 2021 - 27 May 2021 1 May 2021 - 02 Jun 2021	MERIDIAN	DATIN CHAN HENG SI [SSH] TUN ARSHAD BIN AYUB [DIR/CEO]	300	72,943	7.15	
1 May 2021 - 02 Jun 2021	MFLOUR	TUN ARSHAD BIN AYUB [SSH]	300	72,943	7.15	
1 May 2021 - 02 Jun 2021 1 Jun 2021 - 01 Jun 2021	MFLOUR	TUN ARSHAD BIN AYUB [DIR/CEO]	-900 500	5,198 20.058	3.8	
1 Jun 2021 - 01 Jun 2021 1 May 2021 - 31 May 2021	MIKROMB	MR MICHAEL AW MING HAN [DIR/CEO] MR LOW KHEK HENG @ LOW CHOON HUAT [SSH]	500 -1,587	20,058 99,658	3.404 16.913	
8 May 2021 - 28 May 2021	MIKROMB	MR MICHAEL AW MING HAN [DIR/CEO]	-2,500	19,558	3.319	
7 May 2021 - 28 May 2021 7 May 2021 - 28 May 2021	MUDA MUDA	DATO' LIM SOON HUAT [SSH] DATIN KHOO SAW SIM [SSH]	2,477 1,291	68,679 64,976	22.51	
7 May 2021 - 28 May 2021 7 May 2021 - 28 May 2021	MUDA	ASIA FILE CORPORATION BHD [SSH]	1,291	64,976	21.3	
7 May 2021 - 28 May 2021	MUDA	PRESTIGE ELEGANCE (M) SDN BHD [SSH]	1,291	64,976	21.3	
2 Jun 2021 - 02 Jun 2021	мин мин	MR ANG KIM CHENG @ ANG TENG KOK [DIR/CEO] MR ANG KIM CHENG @ ANG TENG KOK [SSH]	20 20	17,719 17,719	31.40	
2 Jun 2021 - 02 Jun 2021	MUH	MADAM CHEONG CHIEW YOON [SSH]	20	17,694	31.36	
	WOIT			17,699	31.37 31.37	
2 Jun 2021 - 02 Jun 2021 1 May 2021 - 01 Jun 2021	МИН	MR ANG KIM CHENG @ ANG TENG KOK [DIR/CEO]	50	17 600	11 27	
2 Jun 2021 - 02 Jun 2021 1 May 2021 - 01 Jun 2021 1 May 2021 - 01 Jun 2021		MR ANG KIM CHENG @ ANG TENG KOK [DIR/CEO] MR ANG KIM CHENG @ ANG TENG KOK [SSH] MADAM CHEONG CHIEW YOON [SSH]	50 50 50	17,699 17,674		
2 Jun 2021 - 02 Jun 2021 1 May 2021 - 01 Jun 2021 1 May 2021 - 01 Jun 2021 1 May 2021 - 01 Jun 2021 1 May 2021 - 31 May 2021	MUH MUH MUH MUHIBAH	MR ANG KIM CHENG @ ANG TENG KOK [SSH] MADAM CHEONG CHIEW YOON [SSH] FIL LIMITED [SSH]	50 50 94	17,674 42,508	31.32 ⁻ 8.793	
2 Jun 2021 - 02 Jun 2021 1 May 2021 - 01 Jun 2021 1 May 2021 - 01 Jun 2021 1 May 2021 - 01 Jun 2021 1 May 2021 - 31 May 2021 1 May 2021 - 31 May 2021	MUH MUH MUH MUHIBAH MUHIBAH	MR ANG KIM CHENG @ ANG TENG KOK [SSH] MADAM CHEONG CHIEW YOON [SSH] FIL LIMITED [SSH] PANDANUS ASSOCIATES INC. [SSH]	50 50 94 94	17,674 42,508 42,508	31.32 8.793 8.793	
2 Jun 2021 - 02 Jun 2021 1 May 2021 - 01 Jun 2021 1 May 2021 - 01 Jun 2021 1 May 2021 - 01 Jun 2021 1 May 2021 - 31 May 2021 1 May 2021 - 31 May 2021 1 May 2021 - 31 May 2021	MUH MUH MUH MUHIBAH	MR ANG KIM CHENG @ ANG TENG KOK [SSH] MADAM CHEONG CHIEW YOON [SSH] FIL LIMITED [SSH]	50 50 94	17,674 42,508	31.32 ⁻ 8.793	
2 Jun 2021 - 02 Jun 2021 1 May 2021 - 01 Jun 2021 1 May 2021 - 31 May 2021 2 Jun 2021 - 02 Jun 2021	MUH MUH MUHBAH MUHIBAH MUHIBAH MUHIBAH MUHIBAH MYEG	MR ANG KIM CHENG @ ANG TENG KOK [SSH] MADAM CHEONG CHIEW YOON [SSH] FIL LIMITED [SSH] PANDANUS ASSOCIATES INC. [SSH] FIL ASIA HOLDINGS PTE. LIMITED [SSH] FIL INVESTMENT MANAGEMENT (HONG KONG) LIMITED [SSH] KUMPULAN WANG PERSARAAN (DIPERBADANKAN) [SSH]	50 50 94 94 94 94 94 94 1,456	17,674 42,508 42,508 42,458 41,806 230,723	31.327 8.793 8.793 8.782 8.648 6.386	
2 Jun 2021 - 02 Jun 2021 1 May 2021 - 01 Jun 2021 1 May 2021 - 31 May 2021 1 May 2021 - 31 May 2021 1 May 2021 - 31 May 2021 2 Jun 2021 - 02 Jun 2021 8 May 2021 - 28 May 2021	MUH MUH MUHIBAH MUHIBAH MUHIBAH MUHIBAH MYEG MYEG	MR ANG KIM CHENG @ ANG TENG KOK [SSH] MADAM CHEONG CHIEW YOON [SSH] FIL LIMITED [SSH] PANDANUS ASSOCIATES INC. [SSH] FIL ASIA HOLDINGS PTE. LIMITED [SSH] FIL INVESTMENT MANAGEMENT (HONG KONG) LIMITED [SSH] KUMPULAN WANG PERSARAAN (DIPERBADANKAN) [SSH] EMPLOYEES PROVIDENT FUND BOARD [SSH]	50 50 94 94 94 94 94 1,456 1,607	17,674 42,508 42,508 42,458 41,806 230,723 278,362	31.327 8.793 8.793 8.793 8.782 8.648 6.386 7.705	
2 Jun 2021 - 02 Jun 2021 1 May 2021 - 01 Jun 2021 1 May 2021 - 01 Jun 2021 1 May 2021 - 01 Jun 2021 1 May 2021 - 31 May 2021 1 May 2021 - 31 May 2021 1 May 2021 - 31 May 2021 2 Jun 2021 - 02 Jun 2021 8 May 2021 - 28 May 2021 8 May 2021 - 28 May 2021	MUH MUH MUHBAH MUHIBAH MUHIBAH MUHIBAH MUHIBAH MYEG	MR ANG KIM CHENG @ ANG TENG KOK [SSH] MADAM CHEONG CHIEW YOON [SSH] FIL LIMITED [SSH] PANDANUS ASSOCIATES INC. [SSH] FIL ASIA HOLDINGS PTE. LIMITED [SSH] FIL INVESTMENT MANAGEMENT (HONG KONG) LIMITED [SSH] KUMPULAN WANG PERSARAAN (DIPERBADANKAN) [SSH]	50 50 94 94 94 94 94 94 1,456	17,674 42,508 42,508 42,458 41,806 230,723	31.327 8.793 8.793 8.782 8.648 6.386	
2 Jun 2021 - 02 Jun 2021 1 May 2021 - 01 Jun 2021 1 May 2021 - 01 Jun 2021 1 May 2021 - 01 Jun 2021 1 May 2021 - 31 May 2021 2 Jun 2021 - 02 Jun 2021 2 May 2021 - 28 May 2021 5 May 2021 - 25 May 2021 8 May 2021 - 28 May 2021 5 May 2021 - 28 May 2021	MUH MUH MUHIBAH MUHIBAH MUHIBAH MUHIBAH MUHIBAH MYEG MYEG MYEG NYEG NESTLE	MR ANG KIM CHENG @ ANG TENG KOK [SSH] MADAM CHEONG CHIEW YOON [SSH] FIL LIMITED [SSH] PANDANUS ASSOCIATES INC. [SSH] FIL ASIA HOLDINGS PTE. LIMITED [SSH] FIL INVESTMENT MANAGEMENT (HONG KONG) LIMITED [SSH] KUMPULAN WANG PERSARAAN (DIPERBADANKAN) [SSH] EMPLOYEES PROVIDENT FUND BOARD [SSH] KUMPULAN WANG PERSARAAN (DIPERBADANKAN) [SSH] EMPLOYEES PROVIDENT FUND BOARD [SSH] EMPLOYEES PROVIDENT FUND BOARD [SSH]	50 50 94 94 94 94 1,456 1,607 1,220 1,199 -35	17,674 42,508 42,508 42,458 41,806 230,723 278,362 229,267 276,755 20,863	31.327 8.793 8.793 8.782 8.648 6.386 7.705 6.346 7.66 8.897	
2 Jun 2021 - 02 Jun 2021 1 May 2021 - 01 Jun 2021 1 May 2021 - 01 Jun 2021 1 May 2021 - 01 Jun 2021 1 May 2021 - 31 May 2021 2 Jun 2021 - 02 Jun 2021 8 May 2021 - 28 May 2021 5 May 2021 - 28 May 2021 5 May 2021 - 28 May 2021 7 May 2021 - 27 May 2021	MUH MUH MUHIBAH MUHIBAH MUHIBAH MUHIBAH MUHIBAH MYEG MYEG MYEG NESTLE NESTLE	MR ANG KIM CHENG @ ANG TENG KOK [SSH] MADAM CHEONG CHIEW YOON [SSH] FIL LIMITED [SSH] PANDANUS ASSOCIATES INC. [SSH] FIL ASIA HOLDINGS PTE. LIMITED [SSH] FIL INVESTMENT MANAGEMENT (HONG KONG) LIMITED [SSH] KUMPULAN WANG PERSARAAN (DIPERBADANKAN) [SSH] EMPLOYEES PROVIDENT FUND BOARD [SSH] KUMPULAW WANG PERSARAAN (DIPERBADANKAN) [SSH] EMPLOYEES PROVIDENT FUND BOARD [SSH] EMPLOYEES PROVIDENT FUND BOARD [SSH] EMPLOYEES PROVIDENT FUND BOARD [SSH]	50 50 94 94 94 94 1,456 1,607 1,220 1,199 -35 -196	17,674 42,508 42,508 42,458 41,806 230,723 278,362 229,267 276,755 20,863 20,899	31.327 8.793 8.793 8.782 8.648 6.386 7.705 6.346 7.66 8.897 8.912	
2 Jun 2021 - 02 Jun 2021 1 May 2021 - 01 Jun 2021 1 May 2021 - 01 Jun 2021 1 May 2021 - 01 Jun 2021 1 May 2021 - 31 May 2021 1 May 2021 - 31 May 2021 1 May 2021 - 31 May 2021 1 May 2021 - 02 Jun 2021 8 May 2021 - 28 May 2021 5 May 2021 - 28 May 2021 5 May 2021 - 28 May 2021 7 May 2021 - 27 May 2021 1 May 2021 - 27 May 2021 1 May 2021 - 02 Jun 2021	MUH MUH MUHIBAH MUHIBAH MUHIBAH MUHIBAH MUHIBAH MYEG MYEG MYEG NYEG NESTLE	MR ANG KIM CHENG @ ANG TENG KOK [SSH] MADAM CHEONG CHIEW YOON [SSH] FIL LIMITED [SSH] PANDANUS ASSOCIATES INC. [SSH] FIL ASIA HOLDINGS PTE. LIMITED [SSH] FIL INVESTMENT MANAGEMENT (HONG KONG) LIMITED [SSH] KUMPULAN WANG PERSARAAN (DIPERBADANKAN) [SSH] EMPLOYEES PROVIDENT FUND BOARD [SSH] KUMPULAN WANG PERSARAAN (DIPERBADANKAN) [SSH] EMPLOYEES PROVIDENT FUND BOARD [SSH] EMPLOYEES PROVIDENT FUND BOARD [SSH]	50 50 94 94 94 94 1,456 1,607 1,220 1,199 -35	17,674 42,508 42,508 42,458 41,806 230,723 278,362 229,267 276,755 20,863	31.327 8.793 8.793 8.782 8.648 6.386 7.705 6.346 7.66 8.897 8.912 55.957	
2 Jun 2021 - 02 Jun 2021 1 May 2021 - 01 Jun 2021 1 May 2021 - 01 Jun 2021 1 May 2021 - 01 Jun 2021 1 May 2021 - 31 May 2021 1 May 2021 - 31 May 2021 1 May 2021 - 31 May 2021 2 Jun 2021 - 02 Jun 2021 8 May 2021 - 28 May 2021 5 May 2021 - 28 May 2021 5 May 2021 - 28 May 2021 7 May 2021 - 27 May 2021 1 May 2021 - 02 Jun 2021	MUH MUH MUHIBAH MUHIBAH MUHIBAH MUHIBAH MYEG MYEG MYEG NESTLE NESTLE NYLEX	MR ANG KIM CHENG @ ANG TENG KOK [SSH] MADAM CHEONG CHIEW YOON [SSH] FIL LIMITED [SSH] PANDANUS ASSOCIATES INC. [SSH] FIL ASIA HOLDINGS PTE. LIMITED [SSH] FIL INVESTMENT MANAGEMENT (HONG KONG) LIMITED [SSH] KUMPULAN WANG PERSARAAN (DIPERBADANKAN) [SSH] EMPLOYEES PROVIDENT FUND BOARD [SSH]	50 50 94 94 94 1,456 1,607 1,220 1,199 -35 -196 67	17,674 42,508 42,508 42,458 41,806 230,723 278,362 229,267 276,755 20,863 20,899 100,314	31.32 8.793 8.793 8.782 8.648 6.386 7.705 6.346 7.66 8.897 8.912 55.95	
2 Jun 2021 - 02 Jun 2021 2 Jun 2021 - 02 Jun 2021 1 May 2021 - 01 Jun 2021 1 May 2021 - 01 Jun 2021 1 May 2021 - 01 Jun 2021 1 May 2021 - 31 May 2021 2 Jun 2021 - 02 Jun 2021 8 May 2021 - 28 May 2021 8 May 2021 - 28 May 2021 9 May 2021 - 28 May 2021 1 May 2021 - 27 May 2021 1 May 2021 - 28 May 2021 7 May 2021 - 28 May 2021 7 May 2021 - 28 May 2021 7 May 2021 - 28 May 2021 8 May 2021 - 28 May 2021 8 May 2021 - 28 May 2021 9 May 2021 9 May 2021 - 28 May 2021 9 May 2021 9 May 2021 - 28 May 2021 9 Ma	MUH MUH MUHIBAH MUHIBAH MUHIBAH MUHIBAH MYEG MYEG NYEG NYEG NESTLE NYLEX NYLEX NYLEX	MR ANG KIM CHENG @ ANG TENG KOK [SSH] MADAM CHEONG CHIEW YOON [SSH] FIL LIMITED [SSH] PANDANUS ASSOCIATES INC. [SSH] FIL ASIA HOLDINGS PTE. LIMITED [SSH] FIL INVESTMENT MANAGEMENT (HONG KONG) LIMITED [SSH] KUMPULAN WANG PERSARAAN (DIPERBADANKAN) [SSH] EMPLOYEES PROVIDENT FUND BOARD [SSH] DATO' SIEW KA WEI [SIH] DATO' SIEW KA WEI [DIR/CEO] DATO' SIEW KA WEI [DIR/CEO]	50 50 94 94 94 94 1,456 1,607 1,220 1,199 -35 -196 67 67 58 58	17,674 42,508 42,508 42,458 41,806 230,723 278,362 229,267 276,755 20,863 20,863 20,863 20,869 100,314 100,314 100,247	31.32 8.793 8.793 8.782 8.648 6.386 7.705 6.346 7.66 8.897 8.912 55.95 55.95 55.95	
2 Jun 2021 - 02 Jun 2021 1 May 2021 - 01 Jun 2021 1 May 2021 - 01 Jun 2021 1 May 2021 - 01 Jun 2021 1 May 2021 - 31 May 2021 1 May 2021 - 31 May 2021 1 May 2021 - 31 May 2021 2 Jun 2021 - 02 Jun 2021 8 May 2021 - 28 May 2021 5 May 2021 - 28 May 2021 1 May 2021 - 20 Jun 2021 1 May 2021 - 20 Jun 2021 8 May 2021 - 28 May 2021 1 May 2021 - 02 Jun 2021	MUH MUH MUHIBAH MUHIBAH MUHIBAH MUHIBAH MYEG MYEG NESTLE NYLEX NYLEX NYLEX	MR ANG KIM CHENG @ ANG TENG KOK [SSH] MADAM CHEONG CHIEW YOON [SSH] FIL LIMITED [SSH] PANDANUS ASSOCIATES INC. [SSH] FIL ASIA HOLDINGS PTE. LIMITED [SSH] FIL INVESTMENT MANAGEMENT (HONG KONG) LIMITED [SSH] KUMPULAN WANG PERSARAAN (DIPERBADANKAN) [SSH] EMPLOYEES PROVIDENT FUND BOARD [SSH] DATO' SIEW KA WEI [SSH] DATO' SIEW KA WEI [SSH]	50 50 94 94 94 94 1,456 1,607 1,220 1,199 -35 -196 67 67 58	17,674 42,508 42,508 42,458 41,806 230,723 278,362 229,267 276,755 20,863 20,899 100,314 100,314 100,247	31.327 8.793 8.793 8.782 8.648 6.386 7.705 6.346 7.66 8.897	
2 Jun 2021 - 02 Jun 2021 1 May 2021 - 01 Jun 2021 1 May 2021 - 31 May 2021 1 May 2021 - 31 May 2021 1 May 2021 - 31 May 2021 2 Jun 2021 - 02 Jun 2021 8 May 2021 - 28 May 2021 8 May 2021 - 28 May 2021 9 May 2021 - 28 May 2021 1 May 2021 - 02 Jun 2021 1 May 2021 - 02 Jun 2021 1 May 2021 - 27 May 2021 1 May 2021 - 27 May 2021 1 May 2021 - 28 May 2021 1 May 2021 - 28 May 2021 2 May 2021 - 28 May 2021 2 May 2021 - 28 May 2021 8 May 2021 - 28 May 2021	MUH MUH MUHIBAH MUHIBAH MUHIBAH MUHIBAH MYEG MYEG MYEG MYEG NESTLE NESTLE NYLEX NYLEX NYLEX NYLEX OIB OIB	MR ANG KIM CHENG @ ANG TENG KOK [SSH] MADAM CHEONG CHIEW YOON [SSH] FIL LIMITED [SSH] PANDANUS ASSOCIATES INC. [SSH] FIL ASIA HOLDINGS PTE. LIMITED [SSH] FIL INVESTMENT MANAGEMENT (HONG KONG) LIMITED [SSH] KUMPULAN WANG PERSARAAN (DIPERBADANKAN) [SSH] EMPLOYEES PROVIDENT FUND BOARD [SSH] KUMPULAN WANG PERSARAAN (DIPERBADANKAN) [SSH] EMPLOYEES PROVIDENT FUND BOARD [SSH] EMPLOYEES PROVIDENT FUND BOARD [SSH] EMPLOYEES PROVIDENT FUND BOARD [SSH] EMPLOYEES PROVIDENT FUND BOARD [SSH] EMPLOYEES ROVIDENT FUND BOARD [SSH] EMPLOYEES WA WEI [DIR/CEO] DATO' SIEW KA WEI [DIR/CEO] LOW FENG KOON [SSH] LOW PING KUN [DIR/CEO] LUS & SONS SDN. BHD. [SSH]	50 50 94 94 94 1,456 1,607 1,220 1,199 -35 -196 67 67 58 58 96,427 96,427 96,427	17,674 42,508 42,508 42,458 41,806 230,723 278,362 229,267 276,755 20,863 20,899 100,314 100,314 100,247 286,459 286,459 286,459	31.322 8.793 8.782 8.648 6.386 7.705 6.346 8.897 7.66 8.897 7.66 8.897 55.95 55.95 55.95 55.91 6.1.66 6.1.66 6.1.66	
2 Jun 2021 - 02 Jun 2021 1 May 2021 - 01 Jun 2021 1 May 2021 - 01 Jun 2021 1 May 2021 - 01 Jun 2021 1 May 2021 - 31 May 2021 2 Jun 2021 - 02 Jun 2021 2 Jun 2021 - 02 Jun 2021 8 May 2021 - 28 May 2021 8 May 2021 - 28 May 2021 1 May 2021 - 27 May 2021 1 May 2021 - 27 May 2021 1 May 2021 - 02 Jun 2021 1 May 2021 - 02 Jun 2021 1 May 2021 - 28 May 2021 1 May 2021 - 28 May 2021 7 May 2021 - 28 May 2021 7 May 2021 - 28 May 2021 8 May 2021 - 28 May 2021	MUH MUH MUHIBAH MUHIBAH MUHIBAH MUHIBAH MUHIBAH MYEG MYEG MYEG MYEG MYEG NESTLE NYLEX NYLEX NYLEX NYLEX OIB OIB OIB	MR ANG KIM CHENG @ ANG TENG KOK [SSH] MADAM CHEONG CHIEW YOON [SSH] FIL LIMITED [SSH] PANDANUS ASSOCIATES INC. [SSH] FIL JASIA HOLDINGS PTE. LIMITED [SSH] FIL INVESTMENT MANAGEMENT (HONG KONG) LIMITED [SSH] KUMPULAN WANG PERSARAAN (DIPERBADANKAN) [SSH] EMPLOYEES PROVIDENT FUND BOARD [SSH] KUMPULAN WANG PERSARAAN (DIPERBADANKAN) [SSH] EMPLOYEES PROVIDENT FUND BOARD [SSH] DATO' SIEW KA WEI [DIR/CEO] DATO' SIEW KA WEI [DIR/CEO] LOW KENG KOON [SSH] LOW PING KUN [DIR/CEO] LIS & SONS SDN. BHD. [SSH]	50 50 94 94 94 1,456 1,220 1,199 -35 -196 67 67 67 58 58 96,427 96,427 96,427	17,674 42,508 42,508 42,458 41,806 230,723 278,362 229,267 276,755 20,863 20,899 100,314 100,2147 100,247 286,459 286,459 286,459	31.322 8.793 8.782 8.648 6.386 7.705 6.346 7.66 8.897 7.66 8.897 55.95 55.95 55.91 61.66 61.66 61.66 61.66	
2 Jun 2021 - 02 Jun 2021 1 May 2021 - 01 Jun 2021 1 May 2021 - 31 May 2021 1 May 2021 - 31 May 2021 1 May 2021 - 31 May 2021 2 Jun 2021 - 02 Jun 2021 8 May 2021 - 28 May 2021 8 May 2021 - 28 May 2021 9 May 2021 - 28 May 2021 1 May 2021 - 02 Jun 2021 1 May 2021 - 02 Jun 2021 1 May 2021 - 27 May 2021 1 May 2021 - 27 May 2021 1 May 2021 - 28 May 2021 1 May 2021 - 28 May 2021 2 May 2021 - 28 May 2021 2 May 2021 - 28 May 2021 8 May 2021 - 28 May 2021	MUH MUH MUHIBAH MUHIBAH MUHIBAH MUHIBAH MYEG MYEG MYEG MYEG NESTLE NESTLE NYLEX NYLEX NYLEX NYLEX OIB OIB	MR ANG KIM CHENG @ ANG TENG KOK [SSH] MADAM CHEONG CHIEW YOON [SSH] FIL LIMITED [SSH] PANDANUS ASSOCIATES INC. [SSH] FIL ASIA HOLDINGS PTE. LIMITED [SSH] FIL INVESTMENT MANAGEMENT (HONG KONG) LIMITED [SSH] KUMPULAN WANG PERSARAAN (DIPERBADANKAN) [SSH] EMPLOYEES PROVIDENT FUND BOARD [SSH] KUMPULAN WANG PERSARAAN (DIPERBADANKAN) [SSH] EMPLOYEES PROVIDENT FUND BOARD [SSH] EMPLOYEES PROVIDENT FUND BOARD [SSH] EMPLOYEES PROVIDENT FUND BOARD [SSH] EMPLOYEES PROVIDENT FUND BOARD [SSH] EMPLOYEES ROVIDENT FUND BOARD [SSH] EMPLOYEES WA WEI [DIR/CEO] DATO' SIEW KA WEI [DIR/CEO] LOW FENG KOON [SSH] LOW PING KUN [DIR/CEO] LUS & SONS SDN. BHD. [SSH]	50 50 94 94 94 1,456 1,607 1,220 1,199 -35 -196 67 67 58 58 96,427 96,427 96,427	17,674 42,508 42,508 42,458 41,806 230,723 278,362 229,267 276,755 20,863 20,899 100,314 100,314 100,247 286,459 286,459 286,459	31.327 8.793 8.793 8.782 8.648 6.386 7.705 6.346 7.66 8.897 7.66 8.897 7.55.95 55.914 55.914 61.666 61.666	
2 Jun 2021 - 02 Jun 2021 1 May 2021 - 01 Jun 2021 1 May 2021 - 01 Jun 2021 1 May 2021 - 01 Jun 2021 1 May 2021 - 31 May 2021 2 Jun 2021 - 02 Jun 2021 8 May 2021 - 28 May 2021 8 May 2021 - 28 May 2021 1 May 2021 - 27 May 2021 1 May 2021 - 27 May 2021 1 May 2021 - 28 May 2021 8 May 2021 - 28 May 2021 9 May 2021 - 28 Ma	MUH MUH MUHIBAH MUHIBAH MUHIBAH MUHIBAH MYEG MYEG MYEG MYEG NESTLE NYES NYLEX NYLEX NYLEX NYLEX OIB OIB OIB OIB	MR ANG KIM CHENG @ ANG TENG KOK [SSH] MADAM CHEONG CHIEW YOON [SSH] FIL LIMITED [SSH] PANDANUS ASSOCIATES INC. [SSH] FIL ASIA HOLDINGS PTE. LIMITED [SSH] FIL INVESTMENT MANAGEMENT (HONG KONG) LIMITED [SSH] KUMPULAN WANG PERSARAAN (DIPERBADANKAN) [SSH] EMPLOYEES PROVIDENT FUND BOARD [SSH] KUMPULAN WANG PERSARAAN (DIPERBADANKAN) [SSH] EMPLOYEES PROVIDENT FUND BOARD [SSH] DATO' SIEW KA WEI [SSH] DATO' SIEW KA WEI [DIN/CEO] DATO' SIEW KA WEI [DIN/CEO] LOW ENOG KUND [IS/CEO] LOW PING KUN DIR/CEO] LLS & SONS SDN. BHD. [SSH] LOW PING KUN SDN. BHD. [SSH]	50 50 94 94 94 1,456 1,220 1,199 -35 -196 67 -67 -58 58 96,427 96,427 96,427 96,427	17,674 42,508 42,508 42,458 41,806 230,723 278,362 229,267 276,755 20,863 20,899 100,314 100,247 100,247 100,247 286,459 286,459 286,459 286,459	31.322 8.793 8.793 8.782 8.648 6.386 6.386 6.386 7.705 6.346 8.897 7.66 8.897 7.66 8.897 7.66 8.897 7.55.951 55.951 61.66 61.66 61.66 61.66 61.66	
2 Jun 2021 - 02 Jun 2021 1 May 2021 - 01 Jun 2021 1 May 2021 - 01 Jun 2021 1 May 2021 - 01 Jun 2021 1 May 2021 - 31 May 2021 2 Jun 2021 - 02 Jun 2021 2 Jun 2021 - 28 May 2021 8 May 2021 - 28 May 2021 5 May 2021 - 28 May 2021 1 May 2021 - 28 May 2021 1 May 2021 - 02 Jun 2021 1 May 2021 - 02 Jun 2021 1 May 2021 - 28 May 2021 8 May 2021 - 28 Ma	MUH MUH MUHIBAH MUHIBAH MUHIBAH MUHIBAH MYEG MYEG MYEG NESTLE NYES NYLEX NYLEX NYLEX OIB OIB OIB OIB OIB OIB	MR ANG KIM CHENG @ ANG TENG KOK [SSH] MADAM CHEONG CHIEW YOON [SSH] FIL LIMITED [SSH] PANDANUS ASSOCIATES INC. [SSH] FIL ASIA HOLDINGS PTE. LIMITED [SSH] FIL INVESTMENT MANAGEMENT (HONG KONG) LIMITED [SSH] KUMPULAN WANG PERSARAAN (DIPERBADANKAN) [SSH] EMPLOYEES PROVIDENT FUND BOARD [SSH] KUMPULAN WANG PERSARAAN (DIPERBADANKAN) [SSH] EMPLOYEES PROVIDENT FUND BOARD [SSH] DATO' SIEW KA WEI [SSH] DATO' SIEW KA WEI [SIH] DATO' SIEW KA WEI [DIR/CEO] LOW KEONG KOON [SSH] LOW PING KUN [DIR/CEO] LLS & SONS SDN. BHD. [SSH] LLSB 1980 HOLDINGS SDN. BHD. [SSH] LOW PING KUN SSH] LOW PING KUN SSH]	50 50 94 94 94 1,456 1,607 1,220 1,199 -35 -196 67 67 67 58 96,427 96,427 96,427 96,427 96,427 96,427	17,674 42,508 42,508 42,458 41,806 230,723 278,362 229,267 20,863 20,899 100,314 100,314 100,247 100,247 286,459 286,459 286,459 286,459 286,459	31.322 8.793 8.793 8.782 8.648 6.386 7.705 6.346 7.66 7.66 8.897 7.66 8.897 7.65 55.95 55.95 55.91 61.66 61.66 61.66 61.66 61.66 61.66	

Disclaimer: The Information in Insider Activity is extracted from www.shareinvestor.com/fundamental/insider_trades. The information on this page is provided as a service to readers. It does not constitute financial advice and/or any investment recommendations. We assume no liability for damages resulting from or arising out of the use of such information. Whilst every effort is made to ensure accuracy, the information presented is not the official record of shareholder filings. Readers are advised to read the original filings on the Bursa Malaysia website at www.bursamalaysia.com

fective Change Date	Stock Name	Buyer/ Seller Name [Classification]	Bought / (Sold) ['000]	No. of Sha Trade	['000]	Effective Change Date	Stock Name	Buyer/ Seller Name [Classification]	Bought / (Sold) ['000]	No. of Sh Trade	le ['00
May 2021 - 27 May 2021	ORIENT	EMPLOYEE PROVIDENT FUND BOARD [SSH]	Total	Total 60,211	% Held 9.706	02 Jun 2021 - 02 Jun 2021	SNTORIA	DATO GAN KIM LEONG [DIR/CEO]	Total	Total 300,905	9
May 2021 - 27 May 2021 May 2021 - 31 May 2021	PARLO	MR YAP FU FAH [SSH]	1,100	55,173	12.63	01 Jun 2021 - 01 Jun 2021	SNTORIA	DATO GAN KIM LEONG [DIR/CEO]	17	300,682	5
May 2021 - 31 May 2021 May 2021 - 31 May 2021	PARLO PARLO	YAN FOONG SDN. BHD. [SSH] MR WING KWONG @ CHAN WING KWONG [DIR/CEO]	1,100 200	55,173 9,981	12.63 2.29	01 Jun 2021 - 01 Jun 2021 02 Jun 2021 - 02 Jun 2021	SNTORIA SPSETIA	DATO GAN KIM LEONG [SSH] KUMPULAN WANG PERSARAAN (DIPERBADANKAN) [SSH]	17 300	300,682 416,206	+
May 2021 - 25 May 2021	PAVREIT	EMPLOYEES PROVIDENT FUND BOARD [SSH]	100	293,385	9.626	01 Jun 2021 - 01 Jun 2021	SPSETIA	KUMPULAN WANG PERSARAAN (DIPERBADANKAN) [SSH]	300	415,906	
May 2021 - 31 May 2021	PBBANK	EMPLOYEES PROVIDENT FUND BOARD [SSH]	-3,000	2,862,146	14.75	28 May 2021 - 28 May 2021	SPSETIA	EMPLOYEES PROVIDENT FUND BOARD [SSH]	-108	237,681	\square
May 2021 - 28 May 2021 May 2021 - 27 May 2021	PBBANK PBBANK	EMPLOYEES PROVIDENT FUND BOARD [SSH] EMPLOYEES PROVIDENT FUND BOARD [SSH]	-2,996 -3,000	2,865,146 2,868,142	14.76 14.78	27 May 2021 - 27 May 2021 02 Jun 2021 - 02 Jun 2021	SPSETIA SSTEEL	EMPLOYEES PROVIDENT FUND BOARD [SSH] HONG LEONG MANUFACTURING GROUP SDN BHD [SSH]	-1,414	237,789 417,237	
May 2021 - 25 May 2021	PBBANK	EMPLOYEES PROVIDENT FUND BOARD [SSH]	-1,300	2,871,142	14.79	02 Jun 2021 - 02 Jun 2021	SSTEEL	SIGNALAND SDN BHD [SSH]	-11,630	29,085	
lun 2021 - 01 Jun 2021 May 2021 - 31 May 2021	PCHEM PCHEM	AMANAHRAYA TRUSTEES BERHAD - AMANAH SAHAM BUMIPUTERA ("ASB") [SSH] EMPLOYEES PROVIDENT FUND BOARD ("EPF BOARD") [SSH]	2,379 -3,000	474,785 647,374	5.935 8.092	02 Jun 2021 - 02 Jun 2021 02 Jun 2021 - 02 Jun 2021	SSTEEL	DATO' DR TAN TAT WAI [DIR/CEO] DATO' DR TAN TAT WAI [SSH]	-3,429 -3,429	41,226 41,226	-
May 2021 - 31 May 2021	PCHEM	AMANAHRAYA TRUSTEES BERHAD - AMANAH SAHAM BUMIPUTERA ("ASB") [SSH]	1,268	472,406	5.905	02 Jun 2021 - 02 Jun 2021	SSTEEL	HOCK KHENG INDUSTRIES SDN BHD [SSH]	-3,429	41,161	
May 2021 - 28 May 2021 May 2021 - 27 May 2021	PCHEM PCHEM	EMPLOYEES PROVIDENT FUND BOARD ("EPF BOARD") [SSH] EMPLOYEES PROVIDENT FUND BOARD ("EPF BOARD") [SSH]	-1,512 -1,192	650,374 651,886	8.13 8.149	01 Jun 2021 - 01 Jun 2021 01 Jun 2021 - 01 Jun 2021	STRAITS STRAITS	DATO' SRI HO KAM CHOY [SSH] DATO' SRI HO KAM CHOY [DIR/CEO]	600 600	122,413 122,413	-
May 2021 - 25 May 2021	PCHEM	EMPLOYEES PROVIDENT FUND BOARD ("EPF BOARD") [SSH]	168	653,078	8.163	31 May 2021 - 31 May 2021	SUNREIT	EMPLOYEES PROVIDENT FUND BOARD [SSH]	133	519,664	
May 2021 - 31 May 2021 May 2021 - 28 May 2021	PENTA PENTA	EMPLOYEES PROVIDENT FUND BOARD [SSH] EMPLOYEES PROVIDENT FUND BOARD [SSH]	31 152	39,633 39,602	5.564 5.56	28 May 2021 - 28 May 2021 27 May 2021 - 27 May 2021	SUNREIT	EMPLOYEES PROVIDENT FUND BOARD [SSH] EMPLOYEES PROVIDENT FUND BOARD [SSH]	129 15	519,531 519,401	_
May 2021 - 25 May 2021	PENTA	EMPLOYEES PROVIDENT FUND BOARD [SSH]	628	39,450	5.538	28 May 2021 - 28 May 2021	SUNWAY	EMPLOYEES PROVIDENT FUND BOARD [SSH]	-850	445,610	
May 2021 - 31 May 2021 May 2021 - 28 May 2021	PERSTIM	MITSUI & CO. LTD. [SSH] EMPLOYEES PROVIDENT FUND BOARD [SSH]	-2 74	9,468	7.334	27 May 2021 - 27 May 2021 25 May 2021 - 25 May 2021	SUNWAY	EMPLOYEES PROVIDENT FUND BOARD [SSH] EMPLOYEES PROVIDENT FUND BOARD [SSH]	-813 -1,516	446,460 447,274	_
May 2021 - 28 May 2021	PETGAS	EMPLOYEES PROVIDENT FUND BOARD ("EPF BOARD") [SSH]	-343	257,083	12.992	28 May 2021 - 28 May 2021	SUNZEN	MR TEO YEK MING [SSH]	26,376	95,216	
May 2021 - 27 May 2021 May 2021 - 31 May 2021	PETGAS PPB	EMPLOYEES PROVIDENT FUND BOARD ("EPF BOARD") [SSH] EMPLOYEES PROVIDENT FUND BOARD [SSH]	-500 -16	257,426 167,545	13.01 11.777	28 May 2021 - 28 May 2021 28 May 2021 - 28 May 2021	SUNZEN SUNZEN	MR TEO YEK MING [DIR/CEO] MR CHING CHEE PUN [DIR/CEO]	26,376 4,121	95,216 4,121	
May 2021 - 27 May 2021	РРВ	EMPLOYEES PROVIDENT FUND BOARD [SSH]	-26	167,561	11.779	31 May 2021 - 31 May 2021	SYMLIFE	MR CHING CHEE FONG [DIR/CEO]	1,500	1,530	
May 2021 - 25 May 2021	PPB	EMPLOYEES PROVIDENT FUND BOARD [SSH]	-283 -1,836	167,586	11.78	28 May 2021 - 31 May 2021	SYMLIFE	TAN SRI MOHAMED AZMAN BIN YAHYA [SSH]	-18,500	117,427	
May 2021 - 31 May 2021 May 2021 - 31 May 2021	PRIVA PRIVA	MR ANDRE ANTHONY A/L HUBERT RENE [SSH] MR ANDRE ANTHONY A/L HUBERT RENE [DIR/CEO]	-1,836	160,388 160,388	26.121 26.121	28 May 2021 - 28 May 2021 31 May 2021 - 31 May 2021	SYMLIFE T7GLOBAL	GAJAHRIMAU CAPITAL SDN. BHD. [SSH] MR YEE WEI MENG [SSH]	-15,000 -1,500	88,905	-
May 2021 - 31 May 2021	PRIVA	RADIANT PRINCIPLES SDN BHD [SSH]	-1,836	75,000	12.215	31 May 2021 - 31 May 2021	TAANN	EMPLOYEES PROVIDENT FUND BOARD [SSH]	-2	32,941	
May 2021 - 27 May 2021 Jun 2021 - 02 Jun 2021	PRIVA PTRANS	PUAN HAIDA SHENNY BINTI HAZRI [DIR/CEO] DATIN SRI LIM SOW KENG [SSH]	-485	353 193,573	0.057 30.497	28 May 2021 - 28 May 2021 27 May 2021 - 27 May 2021	TAANN TAANN	EMPLOYEES PROVIDENT FUND BOARD [SSH] EMPLOYEES PROVIDENT FUND BOARD [SSH]	-32 -61	32,943 32,975	+
Jun 2021 - 02 Jun 2021	PTRANS	DATO' SRI CHEONG KONG FITT [DIR/CEO]		193,573	30.497	25 May 2021 - 25 May 2021	TAANN	EMPLOYEES PROVIDENT FUND BOARD [SSH]	-5	33,036	
Jun 2021 - 02 Jun 2021 Jun 2021 - 01 Jun 2021	PTRANS PWF	DATO' SRI CHEONG KONG FITT [SSH] DATIN LAW HOOI LEAN [DIR/CEO]	100	193,573 100	30.497 0.23	24 May 2021 - 24 May 2021 25 May 2021 - 25 May 2021	TAANN TAANN	EMPLOYEES PROVIDENT FUND BOARD [SSH] EMPLOYEES PROVIDENT FUND BOARD [SSH]	-30 -5	33,041 33,036	
Jun 2021 - 01 Jun 2021	PWF	DATIN LAW HOOI LEAN [SSH]	100	100	0.23	27 May 2021 - 27 May 2021	TAFI	DATO' SRI AZLAN BIN AZMI [SSH]	55	40,187	
Jun 2021 - 01 Jun 2021 Jun 2021 - 01 Jun 2021	PWF PWF	DATO' SIAH GIM ENG [DIR/CEO] DATO' SIAH GIM ENG [SSH]	100	100	0.23	27 May 2021 - 27 May 2021 31 May 2021 - 31 May 2021	TAFI TAKAFUL	DATO' SRI AZLAN BIN AZMI [DIR/CEO] EMPLOYEES PROVIDENT FUND BOARD [SSH]	55 300	40,187 44,222	_
Jun 2021 - 01 Jun 2021	PWF	SL GOLD SDN. BHD. [SSH]	100	100	0.23	28 May 2021 - 28 May 2021	TAKAFUL	EMPLOYEES PROVIDENT FUND BOARD [SSH]	-220	43,922	
Jun 2021 - 02 Jun 2021	PWROOT	MR WONG TAK KEONG [DIR/CEO]	-100	9,325	19.208	27 May 2021 - 27 May 2021	TAKAFUL	EMPLOYEES PROVIDENT FUND BOARD [SSH]	-215	44,142	
Jun 2021 - 02 Jun 2021 Jun 2021 - 01 Jun 2021	PWROOT PWROOT	MR WONG TAK KEONG [SSH] MR WONG TAK KEONG [DIR/CEO]	-100 -232	9,325 9,426	19.208 19.415	28 May 2021 - 28 May 2021 28 May 2021 - 28 May 2021	TAWIN TAWIN	DATO' YEO BOON LEONG JP [DIR/CEO] DATO' YEO BOON LEONG JP [SSH]	-8,000	129,741 129,741	-
Jun 2021 - 01 Jun 2021	PWROOT	MR WONG TAK KEONG [SSH]	-232	9,426	19.415	28 May 2021 - 28 May 2021	TAWIN	ASIA POLY HOLDINGS BERHAD [SSH]	-8,000	36,100	
May 2021 - 31 May 2021 May 2021 - 28 May 2021	QL QL	EMPLOYEES PROVIDENT FUND BOARD [SSH] EMPLOYEES PROVIDENT FUND BOARD [SSH]	235 216	205,713 205,478	8.453 8.443	27 May 2021 - 27 May 2021 31 May 2021 - 31 May 2021	TENAGA TENAGA	EMPLOYEES PROVIDENT FUND BOARD [SSH] DATUK IR BAHARIN BIN DIN [DIR/CEO]	-45 155	1,019,583 81	-
May 2021 - 27 May 2021	QL	EMPLOYEES PROVIDENT FUND BOARD [SSH]	-3,176	205,262	8.434	31 May 2021 - 31 May 2021	TGUAN	DATO' ANG POON KHIM [DIR/CEO]	-200	3,755	
May 2021 - 25 May 2021 May 2021 - 21 May 2021	QL RANHILL	EMPLOYEES PROVIDENT FUND BOARD [SSH] PERBADANAN SETIAUSAHA KERAJAAN JOHOR [THE STATE SECRETARY JOHORE	366 1,140	208,438	8.565 10.756	02 Jun 2021 - 02 Jun 2021 31 May 2021 - 31 May 2021	TIMECOM	KUMPULAN WANG PERSARAAN (DIPERBADANKAN) ("KWAP") [SSH] EMPLOYEES PROVIDENT FUND BOARD [SSH]	-34 -42	32,978 73,557	_
		(INCORPORATED)] [SSH]				28 May 2021 - 28 May 2021	TIMECOM	EMPLOYEES PROVIDENT FUND BOARD [SSH]	-335	73,598	-
May 2021 - 21 May 2021 May 2021 - 21 May 2021	RANHILL	STATE GOVERNMENT OF JOHOR [SSH] PERMODALAN DARUL TAZIM SDN BHD [SSH]	1,140	115,190 115,190	10.756 10.756	31 May 2021 - 31 May 2021	TIMECOM	KUMPULAN WANG PERSARAAN (DIPERBADANKAN) ("KWAP") [SSH]	-50	33,011	
May 2021 - 31 May 2021	RCECAP	TAN SRI AZMAN HASHIM [SSH]	220	212,275	58.798	27 May 2021 - 27 May 2021 28 May 2021 - 28 May 2021	TIMECOM	EMPLOYEES PROVIDENT FUND BOARD [SSH] KUMPULAN WANG PERSARAAN (DIPERBADANKAN) ("KWAP") [SSH]	-234	73,933 33,061	-
May 2021 - 31 May 2021 May 2021 - 31 May 2021	RCECAP RCECAP	CEMPAKA EMPAYAR SDN BHD [SSH] CLEAR GOAL SDN BHD [SSH]	220 220	194,577 194,577	53.895 53.895	25 May 2021 - 25 May 2021	TIMECOM	EMPLOYEES PROVIDENT FUND BOARD [SSH]	-31	74,167	
May 2021 - 31 May 2021 May 2021 - 31 May 2021	RCECAP	AMCORP GROUP BERHAD [SSH]	220	194,577	53.895	02 Jun 2021 - 02 Jun 2021 31 May 2021 - 31 May 2021	TM TM	KUMPULAN WANG PERSARAAN (DIPERBADANKAN) [SSH] EMPLOYEE PROVIDENT FUND BOARD (EPF BOARD) [SSH]	115 -84	352,330 666,365	_
May 2021 - 31 May 2021	REVENUE	CIMB COMMERCE TRUSTEE BERHAD [SSH]	121	25,387	5.646	01 Jun 2021 - 01 Jun 2021	ТМ	KUMPULAN WANG PERSARAAN (DIPERBADANKAN) [SSH]	1,195	352,215	-
May 2021 - 31 May 2021 Jun 2021 - 01 Jun 2021	RHBBANK RHBBANK	EMPLOYEES PROVIDENT FUND BOARD [SSH] KUMPULAN WANG PERSARAAN (DIPERBADANKAN) [SSH]	-374 450	1,649,977 246,276	41.146 6.142	28 May 2021 - 28 May 2021	TM	EMPLOYEE PROVIDENT FUND BOARD (EPF BOARD) [SSH]	-12,362	666,449	
May 2021 - 28 May 2021	RHBBANK	EMPLOYEES PROVIDENT FUND BOARD [SSH]	-1,500	1,650,350	41.155	31 May 2021 - 31 May 2021 27 May 2021 - 27 May 2021	TM TM	KUMPULAN WANG PERSARAAN (DIPERBADANKAN) [SSH] EMPLOYEE PROVIDENT FUND BOARD (EPF BOARD) [SSH]	-100 -3,691	351,019 678,811	-
May 2021 - 27 May 2021 May 2021 - 28 May 2021	RHBBANK RHBBANK	EMPLOYEES PROVIDENT FUND BOARD [SSH] KUMPULAN WANG PERSARAAN (DIPERBADANKAN) [SSH]	-500 52	1,651,850 245,826	41.193 6.131	28 May 2021 - 28 May 2021	TM	KUMPULAN WANG PERSARAAN (DIPERBADANKAN) [SSH]	826	351,119	
May 2021 - 25 May 2021	RHBBANK	EMPLOYEES PROVIDENT FUND BOARD [SSH]	-360	1,652,350	41.205	25 May 2021 - 25 May 2021 03 Jun 2021 - 03 Jun 2021	TM TOPGLOV	EMPLOYEE PROVIDENT FUND BOARD (EPF BOARD) [SSH] DATUK NORIPAH BINTI KAMSO [DIR/CEO]	-1,976 20	682,502 165	-
May 2021 - 31 May 2021 May 2021 - 31 May 2021	RL-WA	MR THIEN CHIET CHAI [DIR/CEO] DATO' WAN HASSAN BIN MOHD JAMIL [DIR/CEO]	382 382	11,179 10,364	15.69 14.546	28 May 2021 - 28 May 2021	TOPGLOV	EMPLOYEES PROVIDENT FUND BOARD [SSH]	1,000	492,397	
May 2021 - 28 May 2021	SANICHI	CITA REALITI SDN BHD [SSH]	170,000	170,000	12.112	02 Jun 2021 - 02 Jun 2021 02 Jun 2021 - 02 Jun 2021	TSH TSH	TAN AIK PEN [SSH] TAN AIK PEN [DIR/CEO]	700	223,499 223,499	_
May 2021 - 20 May 2021	SANICHI	CITA REALITI SDN BHD [SSH]	-3,461			01 Jun 2021 - 01 Jun 2021	TSH	TAN AIK PEN [SSH]	700	222,799	-
May 2021 - 19 May 2021 May 2021 - 28 May 2021	SANICHI	CITA REALITI SDN BHD [SSH] M N C WIRELESS BERHAD [SSH]	-26,084 107,500	10,177	13.011 7.662	28 May 2021 - 28 May 2021	TSH	EMPLOYEES PROVIDENT FUND BOARD [SSH]	236	96,520	
May 2021 - 20 May 2021	SANICHI	M N C WIRELESS BERHAD [SSH]	-11,422			01 Jun 2021 - 01 Jun 2021 01 Jun 2021 - 01 Jun 2021	TSH TSH	TAN AIK PEN [DIR/CEO] TAN AIK PEN [DIR/CEO]	700 330	222,799 222,429	-
May 2021 - 19 May 2021 Jun 2021 - 02 Jun 2021	SANICHI SCIB	M N C WIRELESS BERHAD [SSH] DATU HAJI MOHIDIN BIN HAJI ISHAK [DIR/CEO]	-7,338	11,422 435	3.661 0.089	31 May 2021 - 31 May 2021	тѕн	TAN AIK PEN [SSH]	400	222,099	
Jun 2021 - 02 Jun 2021	SCIB	DATU HAJI MOHIDIN BIN HAJI ISHAK [DIR/CEO]	10	104	0.043	31 May 2021 - 31 May 2021 28 May 2021 - 28 May 2021	TSH TSH	TAN AIK PEN [DIR/CEO] TAN AIK PEN [SSH]	400 500	222,099 221,699	_
Jun 2021 - 01 Jun 2021	SEAL	MR KOAY SHEAN LOONG [SSH]	4,432	24,894	10.501	02 Jun 2021 - 02 Jun 2021	UMW	KUMPULAN WANG PERSARAAN (DIPERBADANKAN) (KWAP) [SSH]	80	103,579	
Jun 2021 - 01 Jun 2021 May 2021 - 27 May 2021	SEAL SEAL	MR KOAY SHEAN LOONG [DIR/CEO] MR KOAY SHEAN LOONG [SSH]	4,432 17,462	24,894 20,462	10.501 8.632	31 May 2021 - 31 May 2021	UMW	KUMPULAN WANG PERSARAAN (DIPERBADANKAN) (KWAP) [SSH]	310	103,499	
May 2021 - 27 May 2021	SEAL	MR KOAY SHEAN LOONG [DIR/CEO]	17,462	20,462	8.632	28 May 2021 - 28 May 2021 31 May 2021 - 31 May 2021	UMW	KUMPULAN WANG PERSARAAN (DIPERBADANKAN) (KWAP) [SSH] EMPLOYEES PROVIDENT FUND BOARD [SSH]	921 95	103,188 53,792	F
Jun 2021 - 02 Jun 2021 Jun 2021 - 02 Jun 2021	SEDANIA SEDANIA	DATUK NOOR AZRIN BIN MOHD NOOR [SSH] DATUK NOOR AZRIN BIN MOHD NOOR [DIR/CEO]	30 30	123,289 123,289	35.511 35.511	02 Jun 2021 - 02 Jun 2021	UTDPLT	DATO' JEREMY DEREK CAMPBELL DIAMOND [DIR/CEO]	2	732	
Jun 2021 - 01 Jun 2021	SEDANIA	DATUK NOOR AZRIN BIN MOHD NOOR [DIR/CEO]	90	123,259	35.502	28 May 2021 - 28 May 2021 27 May 2021 - 27 May 2021	UTDPLT UTDPLT	EMPLOYEES PROVIDENT FUND BOARD [SSH] EMPLOYEES PROVIDENT FUND BOARD [SSH]	-46 603	53,697 53,743	
Jun 2021 - 01 Jun 2021 Jun 2021 - 01 Jun 2021	SEDANIA SEDANIA	DATUK NOOR AZRIN BIN MOHD NOOR [SSH] DATUK SERI MOHAMED FAROZ BIN MOHAMED JAKEL [SSH]	90 810	123,259 44,343	35.502 12.772	31 May 2021 - 31 May 2021	UTDPLT	MR AHMAD RIZA BASIR [DIR/CEO]	8	207	
Jun 2021 - 01 Jun 2021 May 2021 - 25 May 2021	SEDANIA	EMPLOYEES PROVIDENT FUND BOARD [SSH]	810 1,380	44,343	12.772	25 May 2021 - 25 May 2021 31 May 2021 - 31 May 2021	UTDPLT UWC	EMPLOYEES PROVIDENT FUND BOARD [SSH] EMPLOYEES PROVIDENT FUND BOARD [SSH]	-151 52	53,140 55,116	
Jun 2021 - 03 Jun 2021	SERBADK	DATUK ABDUL KADIER SAHIB (SSH)	3,000	599,901	16.172	28 May 2021 - 31 May 2021 28 May 2021 - 28 May 2021	UWC	EMPLOYEES PROVIDENT FOND BOARD [SSH] EMPLOYEES PROVIDENT FUND BOARD [SSH]	236	55,064	Ē
Jun 2021 - 03 Jun 2021 Jun 2021 - 02 Jun 2021	SERBADK SERBADK	DATUK ABDUL KADIER SAHIB [DIR/CEO] DATUK ABDUL KADIER SAHIB [SSH]	3,000 5,000	599,901 596,901	16.172 16.091	25 May 2021 - 25 May 2021 31 May 2021 - 31 May 2021	UWC VS	EMPLOYEES PROVIDENT FUND BOARD [SSH]	-32	57,284	
Jun 2021 - 02 Jun 2021	SERBADK	DATUK ABDUL KADIER BIN SAHIB [DIR/CEO]	5,000	596,901	16.091	31 May 2021 - 31 May 2021 31 May 2021 - 31 May 2021	VS VS	DATUK BEH KIM LING [SSH] DATUK BEH KIM LING [DIR/CEO]	2,280 2,280	547,412 547,412	F
Jun 2021 - 01 Jun 2021 May 2021 - 31 May 2021	SERBADK SERBADK	KUMPULAN WANG PERSARAAN [SSH] DATO' DR IR TS MOHD ABDUL KARIM BIN ABDULLAH [DIR/CEO]	-26,032 5,000	1,004,062	27.066	31 May 2021 - 31 May 2021	VS	DATIN LING SOK MOOI [SSH]	990	192,923	
May 2021 - 31 May 2021	SERBADK	DATO DR IR TS MOHD ABDUL KARIM BIN ABDULLAH [SSH]	5,000	1,004,062	27.066	31 May 2021 - 31 May 2021 31 May 2021 - 31 May 2021	VS VS	DATUK GAN SEM YAM [SSH] DATUK GAN SEM YAM [DIR/CEO]	990 990	192,923 192,923	F
May 2021 - 31 May 2021 May 2021 - 25 May 2021	SERBADK SERBADK	KUMPULAN WANG PERSARAAN [SSH] EMPLOYEES PROVIDENT FUND BOARD [SSH]	-152 900	194,883 377,696	5.253 10.182	31 May 2021 - 31 May 2021	VS	MR BEH CHERN WEI [DIR/CEO]	300	136,889	
May 2021 - 25 May 2021 May 2021 - 31 May 2021	SIME	EMPLOYEES PROVIDENT FUND BOARD [35H] EMPLOYEES PROVIDENT FUND BOARD [35H]	-2,986	654,965	9.629	31 May 2021 - 31 May 2021 31 May 2021 - 31 May 2021	VS VS	DATO' GAN TIONG SIA [DIR/CEO] MR GAN PEE YONG [DIR/CEO]	990 300	64,126 21,766	
May 2021 - 28 May 2021 May 2021 - 27 May 2021	SIME	EMPLOYEES PROVIDENT FUND BOARD [SSH] EMPLOYEES PROVIDENT FUND BOARD [SSH]	-708 -1,256	657,951	9.672 9.682	31 May 2021 - 31 May 2021 31 May 2021 - 31 May 2021	VS	MR GAN FEL TONG [DIRCEO] MR CHONG CHIN SIONG [DIRCEO]	600	1,400	
May 2021 - 27 May 2021 May 2021 - 28 May 2021	SIME	KUMPULAN WANG PERSARAAN (DIPERBADANKAN) [SSH]	1,200	464,957	6.835	31 May 2021 - 31 May 2021 28 May 2021 - 28 May 2021	VS WATTA	MR NG YONG KANG [DIR/CEO] DATO' LEE FOO SAN [SSH]	600 700	624 39,550	
May 2021 - 25 May 2021	SIME	EMPLOYEES PROVIDENT FUND BOARD [SSH]	-5,334	659,915	9.701	28 May 2021 - 28 May 2021 28 May 2021 - 28 May 2021	WATTA	DATO LEE FOO SAN (SSH) DATO' LEE FOO SAN [DIR/CEO]	700	39,550	F
May 2021 - 27 May 2021 May 2021 - 31 May 2021	SIMEPLT	AMANAHRAYA TRUSTEES BERHAD - AMANAH SAHAM BUMIPUTERA [SSH] EMPLOYEES PROVIDENT FUND BOARD [SSH]	-837 -424	3,202,640 646,733	46.519 9.509	31 May 2021 - 31 May 2021	WCEHB	DATUK SERI PANG TEE NAM [SSH]	47	170,425	
May 2021 - 31 May 2021 May 2021 - 28 May 2021	SIMEPROP	EMPLOYEES PROVIDENT FUND BOARD [35H] EMPLOYEES PROVIDENT FUND BOARD [35H]	-424	647,157	9.509	02 Jun 2021 - 02 Jun 2021 31 May 2021 - 31 May 2021	WPRTS WPRTS	KUMPULAN WANG PERSARAAN (DIPERBADANKAN) [SSH] EMPLOYEES PROVIDENT FUND BOARD [SSH]	-348 -176	190,338 213,401	
May 2021 - 27 May 2021	SIMEPROP	EMPLOYEES PROVIDENT FUND BOARD [SSH]	-656	648,758	9.539	01 Jun 2021 - 01 Jun 2021	WPRTS	KUMPULAN WANG PERSARAAN (DIPERBADANKAN) [SSH]	-34	190,686	Ē
Jun 2021 - 02 Jun 2021 May 2021 - 31 May 2021	SKPRES SKPRES	KUMPULAN WANG PERSARAAN (DIPERBADANKAN) [SSH] EMPLOYEES PROVIDENT FUND BOARD [SSH]	57 144	153,949 84,395	9.854 5.402	28 May 2021 - 28 May 2021	WPRTS	EMPLOYEES PROVIDENT FUND BOARD [SSH]	-241	213,577	
Jun 2021 - 01 Jun 2021	SKPRES	KUMPULAN WANG PERSARAAN (DIPERBADANKAN) [SSH]	435	153,893	9.85	31 May 2021 - 31 May 2021 28 May 2021 - 28 May 2021	WPRTS WPRTS	KUMPULAN WANG PERSARAAN (DIPERBADANKAN) [SSH] KUMPULAN WANG PERSARAAN (DIPERBADANKAN) [SSH]	-84 -925	190,720 190,804	F
May 2021 - 28 May 2021 May 2021 - 31 May 2021	SKPRES SKPRES	EMPLOYEES PROVIDENT FUND BOARD [SSH]	1,048 85	84,251 153,457	5.393 9.822	25 May 2021 - 25 May 2021	WPRTS	EMPLOYEES PROVIDENT FUND BOARD [SSH]	-146	213,818	
May 2021 - 31 May 2021 May 2021 - 27 May 2021	SKPRES	KUMPULAN WANG PERSARAAN (DIPERBADANKAN) [SSH] EMPLOYEES PROVIDENT FUND BOARD [SSH]	658	83,203	9.822 5.325	02 Jun 2021 - 02 Jun 2021 25 May 2021 - 25 May 2021	YINSON YINSON	KUMPULAN WANG PERSARAAN (DIPERBADANKAN) [SSH]	-1,000 300	102,267 170,138	
vidy 2021 - 27 ividy 2021		KUMPULAN WANG PERSARAAN (DIPERBADANKAN) [SSH]	60	153,372	9.817	25 May 2021 - 25 May 2021 28 May 2021 - 28 May 2021	YINSON YOCB	EMPLOYEES PROVIDENT FUND BOARD [SSH] DATUK KAMALUDIN BIN YUSOFF [DIR/CEO]	300	170,138 74	F
May 2021 - 28 May 2021	SKPRES										-
	SKPRES SKPRES SNTORIA	EMPLOYEES PROVIDENT FUND BOARD [SSH] DATO GAN KIM LEONG [DIR/CEO]	716	82,545 301,027	5.283 53.978	28 May 2021 - 28 May 2021 27 May 2021 - 27 May 2021	YTL YTL	EMPLOYEES PROVIDENT FUND BOARD [SSH] EMPLOYEES PROVIDENT FUND BOARD [SSH]	-1,853	685,885 687,738	

Disclaimer: The Information in Insider Activity is extracted from www.shareinvestor.com/fundamental/insider_trades. The information on this page is provided as a service to readers. It does not constitute financial advice and/or any investment recommendations. We assume no liability for damages resulting from or arising out of the use of such information. Whilst every effort is made to ensure accuracy, the information presented is not the official record of shareholder filings. Readers are advised to read the original filings on the Bursa Malaysia website at www.bursamalaysia.com



Ekovest Berhad

On behalf of the Board of Ekovest Berhad **(EKOVEST)**, MIDF Investment and Astramina Advisory wish to announce that in view of the uptick in COVID-19 cases and nationwide lockdown in Malaysia, Ekovest, IWH and TTSB have vide letters of termination dated 4 June 2021 mutually agreed to terminate the SPA 1 and SPA 2. The parties to the respective SPAs mutually agree to fully release and discharge each other from all their respective obligations and liabilities under, arising from or in connection with the SPAs and agree that neither party shall have any claims whatsoever against the



other in respect of the same, including but not limited to any antecedent breach, if any, of the SPAs.



Hiap Huat Holdings Berhad

On behalf of Hiap Huat Holdings Berhad **(HHHCORP)** Board, Hong Leong Investment Bank wishes to announce that Bursa Securities has, vide its letter dated 10 June 2021, resolved to approve the listing and quotation of up to 66,660,000 Placement Shares to be issued pursuant to the Proposed Private Placement subject to the following conditions:

- (i) Hiap Huat and HLIB must fully comply with the relevant provisions under the ACE Market Listing Requirements of Bursa Securities pertaining to the implementation of the Proposed Private Placement;
- (ii) Hiap Huat and HLIB to inform Bursa Securities upon the completion of the Proposed Private Placement; and
- (iii) Hiap Huat to furnish Bursa Securities with a written confirmation of its compliance with the terms and conditions of Bursa Securities' approval once the Proposed Private Placement is completed.





Serba Dinamik Holdings Berhad

Serba Dinamik Holdings Berhad

(SERBADK) refer to the article by The Star dated 3 June 2021 with the title "Serba Dinamik appoints Independent firm to assess audit concerns". In this article, it was mentioned as follows:

"Serba Dinamik Holdings Bhd has appointed an independent firm to assess the veracity and accuracy of matters raised by its external auditor and to report the results of the assessment to an established independent committee".

The Company wishes to clarify that the Company has not officially appointed an independent firm to assess the veracity and accuracy of matters raised by its external auditor, pending the finalisation of the scope of work and clearance from the relevant authorities. The Company undertakes to make an immediate announcement once such appointment has been officially made.



HSS Engineers Berhad

HSS Engineers Berhad **(HSSEB)** wishes to announce that on 31 May 2021, the Consortium had accepted a written confirmation from Pengurusan Aset Air Berhad in relation to an additional

contract sum of RM29,814,398.03 payable to the Consortium under the Contract. The Contract commenced on 4 February 2008 and expected to complete on 31 December 2026 (inclusive of 24 months Defect Liability Period).



Scanwolf Corporation Berhad

On behalf of the Scanwolf Corporation Berhad **(SCNWOLF)** Board, AmInvestment Bank wishes to announce that the Company had on 10 June 2021 executed the following documents:

- (i) the Trust Deed constituting the ICULS between Scanwolf and MTrustee Berhad; and
- (ii) the Deed Poll constituting the Warrants.



Disclaimer: The information in the Investor Relations page is extracted from individual companies' announcements in www.bursamalaysia.com. The information on this page is provided as a service to readers. We assume no liability for damages resulting from or arising out of the use of such information. Whilst every effort is made to ensure accuracy, the information presented has been simplified for your reading pleasure. Readers are advised to read the original and complete filings on the Bursa Malaysia website at <a href="https://www.bursamalaysia.com/market_information/announcements/company_announcements/comp

REGIONAL MARKETS 22

Over 5 trading days



_

 ShareInvestor WebPro (www.shareinvestor.com/my)

 1. Price > Stock Prices

 2. Select Market: NASDAQ / NYSE / IDX / SET / HKEX / SGX (One bourse at a time)

 3. select Stocks Tab

 4. select Ranking Top Gainers or Top Losers (Over 5 Trading Days)

 5. Mouse over Column Layout > select Edit Customs > select Name > select Last Done Price > select 5 Days Change > select 52 Weeks High > select 52 Weeks Low > Mouse Over Column Layout > select Custom

NASDAQ (USD)

Top Gainers				
Name	Last Done	Change Over 5 Days	52 Weeks High	52 Weeks Low
AMAZON COM INC	3,349.650	+143.430	3,554.000	2,503.350
BIOGEN INC	414.710	+142.160	468.550	223.250
ALPHABET INC	2,521.600	+69.840	2,505.000	1,347.010
MONGODB INC	329.520	+58.370	428.965	186.270
MERCADOLIBRE INC	1,373.350	+49.200	2,020.000	845.860

Top Losers				
Name	Last Done	Change Over 5 Days	52 Weeks High	52 Weeks Low
SVB FINANCIAL GROUP	566.470	-22.740	608.840	199.700
INTERGROUP CORP	33.350	-18.550	61.610	25.000
UPSTART HLDGS INC	146.420	-18.410	191.890	22.610
AMERCO	550.240	-18.350	657.860	280.010
SAIA INC	200.370	-16.840	249.300	100.390

NYSE (USD)

Top Gainers Change Over 5 Days 52 Weeks 52 Weeks Name Last Done High Low +128.970 **BIGLARI HOLDINGS INC** 948.970 292.000 948.970 RH 707.140 +95.600 733.050 226.820 METTLER-TOLEDO INTERNATIONAL INC 1,300.390 +45.110 1,339.380 747.020 SHOPIFY INC 1,499.750 713.230 1,231.100 +32.100 ELI LILLY AND COMPANY 233.540 +30.840 233.330 129.210

Top Losers												
Name	Last Done	Change Over 5 Days	52 Weeks High	52 Weeks Low								
BERKSHIRE HATHAWAY INC	427,156.010	-11,860.000	445,000.000	262,700.000								
NVR INC	4,602.940	-144.130	5,308.475	3,050.000								
BOSTON BEER CO INC	1,028.490	-70.510	1,349.980	498.290								
GAMESTOP CORPORATION	220.390	-37.790	483.000	3.770								
UNITED RENTALS INC	303.320	-32.800	354.600	136.510								

IDX (Rupiah)

Top Gainers

Top Camers					
Name	Last Done Over 5 Days H		52 Weeks High	52 Weeks Low	
DCI INDONESIA TBK.	41,000.000	+21200.000	4,780.000	525.000	
INDOINTERNET TBK.	17,500.000	+5850.000	37,825.000	8,850.000	
MULTIPOLAR TECHNOLOGY TBK.	3,710.000	+2215.000	3,710.000	530.000	
BANK JAGO TBK.	12,900.000	+1050.000	13,300.000	841.769	
SIANTAR TOP TBK.	9,075.000	+650.000	13,750.000	3,520.000	

Top Losers								
Name	Last Done	Change Over 5 Days	52 Weeks High	52 Weeks Low				
UNITED TRACTORS TBK.	22,600.000	-1,050.000	28,475.000	15,700.000				
INDOCEMENT TUNGGAL PRAKARSA TBK.	11,650.000	-900.000	15,975.000	10,125.000				
UNGGUL INDAH CAHAYA TBK.	8,225.000	-850.000	10,000.000	3,200.000				
INDAH KIAT PULP & PAPER TBK.	8,500.000	-650.000	15,550.000	5,175.000				
PABRIK KERTAS TJIWI KIMIA TBK.	9,300.000	-625.000	17,250.000	4,500.000				

SET (Thai Baht)

Top Gainers							
Name	Last Done	Change Over 5 Days	52 Weeks High	52 Weeks Low			
OHTL	351.000	+21.000	500.000	308.000			
KYE	446.000	+10.000	460.000	299.000			
KBANK	127.500	+8.000	153.000	70.000			
SRICHA	22.700	+7.400	22.900	6.750			
EGCO	183.500	+6.500	277.000	163.500			

Top Losers				
Name	Last Done	Change Over 5 Days	52 Weeks High	52 Weeks Low
SCC	424.000	-14.000	474.000	320.000
sccc	178.500	-5.000	188.500	115.000
IVL	42.250	-4.750	50.000	20.200
AEONTS	201.000	-4.000	276.000	95.750
JMART	35.750	-3.750	44.500	8.750

HKEX (HKD)

Top Gainers				
Name	Last Done	Change Over 5 Days	52 Weeks High	52 Weeks Low
CISCO-T	375.000	+145.800	400.000	150.000
OOIL	138.800	+27.300	153.000	30.800
BYD COMPANY	212.000	+22.300	278.400	50.650
CANSINOBIO-B	335.000	+17.600	450.000	141.100
REMEGEN-B	123.000	+14.600	149.800	60.600

Top Losers					
Name	Last Done	Change Over 5 Days	52 Weeks High	52 Weeks Low	
ZAI LAB-SB	1,339.000	-21.000	1,509.000	602.000	

HUAZHU-S	444.000	-19.800	493.000	302.000
TRIP.COM-S	293.000	-16.600	326.000	274.000
TENCENT	600.500	-15.000	775.500	432.200
JD-SW	283.400	-12.400	422.800	226.000

SGX (SGD)

Top Gainers				Top Losers					
Name	Last Done	Change Over 5 Days	52 Weeks High	52 Weeks Low	Name	Last Done	Change Over 5 Days	52 Weeks High	52 Weeks Low
SHANGRI-LA HKD	7.610	+0.510	8.990	5.690	JMH USD	62.430	-1.560	68.880	37.370
HO BEE LAND	2.950	+0.290	3.000	1.965	ALPHADX	0.515	-0.765	1.280	0.360
BUKIT SEMBAWANG	5.200	+0.270	5.210	3.510	GREAT EASTERN	22.530	-0.250	24.080	17.740
SATS	4.160	+0.200	4.590	2.640	CITYDEV	7.650	-0.180	8.974	6.168
CFM	0.310	+0.191	0.320	0.011	KEPPEL CORP	5.220	-0.150	6.180	4.080

Disclaimer: The information on this page is provided as a service to readers. It does not constitute financial advice and/or any investment recommendations. Past performance is not indicative of future results. We assume no liability for damages resulting from or arising out of the use of such information. It would be best if you did your own research to make your personal investment decisions wisely or consult a licenced investment advisor.