


A free weekly e-Publication by SHARE INVESTOR.com



- **O2** INDIVIDUALS TO BE **EXEMPTED FROM TAX ON FOREIGN-SOURCED INCOME - MOF**
- 04 LEADERBOARD
- SHARIAH MOMENTUM 10 **UP STOCKS**
- 12 NON SHARIAH HOT STOCKS
- 13 CAREERS AT **SHAREINVESTOR**
- 14 UP TRENDING STOCKS
- **DIVIDEND STOCKS** 16
- 17 LONG COMPANIES
- 18 **INSIDER ACTIVITY**
- 22 **INVESTOR RELATIONS**
- 25 regional markets

06 BEHIND THE ACTION

- 08 shariah hot stocks
- 15 GROWTH STOCKS





Italian Masterpieces

The Gardens Mall, Second Floor Lot 236 & 237 xtrafurniture.com



Sales & Marketing

Director	Elizabeth Tan elizabeth.tan@shareinvestor.com
Online IR Manager	Letticia Wong letticia.wong@shareinvestor.com
Advertising & Sponsorshi	p Sales

8 I		
Manager	Sharon Lee	
	sharon.lee@shareinvestor.com	

Market Data Analytics	(marketdata.my@shareinvestor.com)
Account Manager	Heidee Ahmad
	heidee.ahmad@shareinvestor.com

Assistant Manager	Foo Yong Jui
	yongjui.foo@shareinvestor.com
Coordinator	Watie Nordin

Market Data Analytics & Editorial

 Market Data &
 | Silas Emmanuel Joseph

 Media Coordinator
 silas.joseph@shareinvestor.com

 Market Data Analyst
 | Nickson Aw

 nickson.aw@shareinvestor.com

| Andric See

| Nurul Atiqah | Aiman Jasmin

| Izwan Rusli

| Amir Yusoff

| Mohd. Qasem

| Shireen Goh

| Patrick Daniel

| Jessie Ho

| Lian Kok Keong

| Hamed Bohloul

| Ivy Yap

Marketing Communications

U	
Marcomm Manager	Danny Ng

Creative & Design

Manager
Asst. Manager
Web Developer

IT Apps

Project Manager Sr. Software Engineer Software Engineer

Finance, Admin & HR

Manager Accounts Executive

Shareinvestor Holdings

Chairman	
Group CEO	
Group COO	
Group CFO	

| Christopher Lee | Lim Dau Hee | Teo Siew May

in our dealings with others Decisions through Collective Leadership



Individuals to be exempted from tax on foreign-sourced income - MOF

ccording to the Ministry of Finance (MOF), the government has agreed to exempt all types of foreign incomes of individuals from tax, and has also extended the exemption to dividend incomes earned by limited liability companies and partnerships. This would be subject to the eligibility criteria which will be detailed in the Inland Revenue Board's guidelines. For individual taxpayers, the government provides exemption to all individuals except those who conduct business partnership in Malaysia, which will be subject to tax on foreign-sourced income (FSI) received. Non-resident categories (individuals, companies, etc) remain eligible for income tax exemption. At the same time, FSI received in the year of assessment 2022 is exempt from tax calculation for the purpose of Cukai Makmur. The exemption would be effective Jan 1, 2022 until Dec 31, 2026. During the tabling of Budget 2022, the government had proposed the withdrawal of the tax exemption on FSI received in Malaysia, which had caused a stir among companies and individuals, especially those with significant investments abroad. The exemption on FSI has been in place since 1998 for companies and since 2004 for individuals, in a bid to encourage remittance of such income. The withdrawal of the exemption is part of its revenue sustainability measures, adding that it is in line with international regulations.

Policy transition raises risk of volatility in 2022 – Kenanga Research

According to Kenanga Research in its investment strategy note, Malaysia's policy transition from monetary accommodation and fiscal expansion to austerity and consolidation raises the risk of volatility in the stock market in 2022. However this is only likely to happen in the second half of the year and after the 15th general election (GE15). Until then, conditions are supportive for positive stock market returns as liquidity remains ample, while value has emerged following 2021's steep market decline and regional underperformance. And for all the anxieties that the recent floods have caused, the implied Q4'21 earnings results already suggested that Q4'21's earnings would be the lowest. This is despite commodity prices holding up and a surge in economic reopening activities (briefly disrupted by the floods notwithstanding), plus encouraging data of leading economic indicators released recently. However, catalysts were lacking and there would be the usual pre-election inertia that would drag the market's advance, and so, returns would not be broad-based. While

the severe floods in mid-December would likely impact Q4'21 earnings, the market had already projected very conservative earnings estimates around lockdown-related impacts, which may have been overly aggressive, given anecdotal evidence of a surge in economic reopening activities. Several signs suggested the likelihood of GE15 being called well before the July 2023 deadline, including the resounding win by the Barisan Nasional in the November Melaka state election, followed by the convincing win by its close ally, Gabungan Parti Sarawak, recently. Additionally, economic data released in Q4'21 suggested the current recovery was intact for now, and would likely hit the government's targeted 3% to 4% growth. The Opposition is more fragmented after the Sheraton Move and it looks highly unlikely for Pakatan Harapan, Bersatu and Parti Pejuang to regroup. And finally, the pandemic looks to be subsiding. These events should likely embolden the ruling coalition to call an election possibly as early as Q2'22. Meanwhile liquidity remained ample and no tightening is expected in Q1'22. The tightening would only likely be a post-GE15 event. When Bank Negara finally tightens by raising the overnight policy rate and statutory reserve requirement, the research house expects heightened market volatility as liquidity reduces.

Note From Publisher: Our From The Observer column by Minority Shareholders Watch Group is on a break this issue. All of us from Team Inve\$t take this opportunity to wish you, our loyal readers, Happy, Healthy, Peaceful & Bountiful New Year 2022!

Eye On The Markets

This week, on Friday (31Dec), the Ringgit opened at 4.1740 against the USD from 4.1975 on Monday (27Dec). Meanwhile, the Ringgit was 3.0869 to the Sing Dollar on Friday (31Dec). On Monday (27Dec), the FBM KLCI opened at 1517.37. As at Friday (31Dec) 10:00am, the FBM KLCI is up 15.21 points for the week at 1532.58. Over in US, the overnight Dow Jones Industrial Average closed down 90.55 points (-0.25%) to 36,398.08 whilst the NASDAQ shed 24.70 points (-0.16%) to 15,741.60.




ShareInvestor Malaysia Sdn. Bhd. (200001023956) (526564-M) (Formerly known as SI Portal.com Sdn. Bhd.)

Unit No. DF2-07-03A. Level 7, Persoft Tower, 6B Persiaran Tropicana, 47410 Petaling Jaya, Selangor Darul Ehsan.

- Hotline : 603 7803 1791 Mobile : 011 6343 8939 Fax : 603 7803 1792
- Website : www.ShareInvestor.com.my www.ShareInvestorHoldings.com www.Facebook.com/ShareInvestorMalaysia





KLCI 1 Year Chart







SAPPHIRE

PLAY

Leaderboard



ShareInvestor WebPro (www.shareinvestor.com/my) Stock Prices > Bursa > click Stocks tab mouse over Ranking > select Top Active > all Shariah stocks are denoted with an [5] > mouse over Column Layout > select Edit Customs > select Name > select Volume > select Last Done Price > Mouse Over Column Layout > select Custom

- mouse over Ranking > select Top Turnover > all Shariah stocks are denoted with an [5] > mouse over Column Layout > select Edit Customs > select Name > select Last Done Price > select Value > Mouse Over Column Layout > select Custom
 mouse over Ranking > select Top Gainers (Over 5 Trading Days) > mouse over Column Layout > select Edit Customs > select Name

Shariah Top Actives

(as at resteruay)		
Name	Price (RM)	Volume
AT [S]	0.030	1,950,583
SMTRACK [S]	0.175	778,104
NWP [S]	0.250	363,937
DSONIC [S]	0.410	363,013
ATAIMS [S]	0.615	355,568
WIDAD [S]	0.360	348,479
MYEG [S]	1.070	296,814
THETA [S]	0.845	274,318
KANGER [S]	0.025	215,055
KNM [S]	0.150	214,135

Shariah Top Turnover

(as at Yesterday)		
Name	Price (RM)	Value (RM)
IHH [S]	6.780	53,084,965
TOPGLOV [S]	2.440	50,625,117
PCHEM [S]	8.790	38,151,454
MYEG [S]	1.070	31,755,059
PMETAL [S]	5.780	28,510,684
INARI [S]	3.960	24,716,868
THETA [S]	0.845	24,630,154
ATAIMS [S]	0.615	22,334,257
ATECH [S]	2.330	19,986,511
FRONTKN [S]	4.060	18,707,603

Name	Price (RM)	Change (RM)
GENETEC	40.280	+2.780
MPI	50.000	+1.200
SAM	22.480	+0.920
NESTLE	133.200	+0.700
BKAWAN	22.620	+0.600
KLK	21.800	+0.480
UWC	6.150	+0.480
ATECH	2.330	+0.430
PETDAG	20.500	+0.400
BURSA	6.580	+0.310

Top % Gainers

Top Gainers

Name	Price (RM)	Change (%)
SMTRACK	0.175	+52.17
DAYA	0.015	+50.00
LAMBO	0.065	+44.44
MTRONIC	0.020	+33.33
MYTECH	0.960	+31.51
PDZ	0.045	+28.57
BRAHIMS	0.070	+27.27
KANGER	0.025	+25.00
PASUKGB	0.025	+25.00
ATECH	2.330	+22.63

> select Last Done Price > select 5 Days Change > select 5 Days % Change > Mouse Over Column Layout > select Custom
4. mouse over Ranking > select Top Losers (Over 5 Trading Days)
5. mouse over Ranking > select Top % Gainers (Over 5 Trading Days)
6. mouse over Ranking > select Top % Losers (Over 5 Trading Days)

Top Losers

www.shareinvestor.com - market data at your fingertips

(over 5 Trading days as at Yesterday)		
Name	Price (RM)	Change (RM)
RAPID	9.800	-0.260
PELIKAN	0.305	-0.235
HEIM	20.380	-0.220
PANAMY	28.900	-0.200
ЕРМВ	1.070	-0.120
PMBTECH	12.180	-0.120
HONGSENG	2.660	-0.110
ATAIMS	0.615	-0.105
ADVPKG	2.580	-0.100
BSLCORP	1.000	-0.100

Top % Losers

Name	Price (RM)	Change (%)
РНВ	0.005	-50.00
PELIKAN	0.305	-43.52
COMPUGT	0.015	-25.00
EDUSPEC	0.015	-25.00
MNC	0.015	-25.00
TALAMT	0.020	-20.00
SMI	0.210	-19.23
AMLEX	0.350	-18.60
ASDION	0.100	-16.67
ITRONIC	0.100	-16.67

Disclaimer: The information on this page is provided as a service to readers. It does not constitute financial advice and/or any investment recommendations. Past performance is not indicative of future results. We assume no liability for damages resulting from or arising out of the use of such information. It would be best if you did your own research to make your personal investment decisions wisely or consult a licenced investment advisor.



Over 100 Indicators

Select your preferred indicators to best

	Ν

Historical Data

Extract price data from over 30 years



suit your technical strategies



Drawing Tools Multiple drawing tools to easily identify chart patterns



Events Indicators

Key events can be pinned onto your charts for a better overview



Compare Tool Conveniently compare multiple stock prices at the same time



No App Needed

Access your charts from any computer or mobile



Easy Zoom Intuitive zooming function on charts

Extraordinary moments happen on ordinary days. Let's set the stage for the extraordinary to happen every day.





XTRA FURNITURE SDN BHD The Gardens Mall, Mid Valley City Lot S-201A & B (2nd flr centre escalator) Lingkaran Syed Putra, 59200 Kuala Lumpur Facebook @XTRAfurniture Instagram @xtrafurnituremsia www.malaysia.bulthaup.com





Pankaj C Kumar

"Record High"

Markets

What an eventful week it has been for markets. Not only did the Dow Jones Industrial Average (DJIA) and the S&P 500 hit fresh record highs, the one thing that has been bugging markets over the past two years is back with a vengeance as the number of Covid-19 cases globally hit a fresh record high of 1.59mil on Wednesday. Malaysia too achieved a new record high as total trade for the year, with December data yet to be published, has already surpassed the RM2 trillion mark.

Meanwhile, the government has reinstated the stamp duty on share trading activities but with a higher cap of RM1,000 instead of the current RM200 per transaction. This is a reversal from the proposed measure in Budget 2022 where the cap was removed. However, the higher stamp duty rate of 0.15% from the current rate of 0.1% will remain unchanged as proposed earlier. The new rate is applicable with effect from January 1, 2022, and up to December 31, 2026. In addition, the government has also revised the type of income that will be taxable under the Foreign Sourced Income whereby all types of income received by individuals that are remitted to Malaysia will continue to be exempted. Companies, partnerships, and limited liability companies will enjoy an exemption for dividend income that is remitted to Malaysia.

Economy

Out of the US, the headline Personal Consumption Expenditure for November surged 5.7% y-o-y – the fastest pace since 1982, while the core PCE for the same month climbed 4.7% y-o-y – the highest increase since February 1989. Meanwhile, thanks to the purchase of commercial aircraft orders, Durable Goods Order rose 2.5% m-o-m in November and was well ahead of the market forecast of a 1.8% rise. In other news, the final University of Michigan's Consumer Sentiment came in at 70.6 from the preliminary print of 70.4. From the US housing market, the November New Home Sales jumped 12.4% m-o-m to an annual rate of 744,000 but this was still below the market forecast of an annualized rate of 766,000 and down some 14% compared with a year ago. In related news, the November Pending Home Sales Index fell by 2.7% y-o-y to 122.4 pts.

Vietnam became among the first to release 4Q GDP data among ASEAN nations with a 5.22% y-o-y growth for the quarterly period, up from the revised 6.02% y-o-y contraction in the preceding quarter. The headline GDP growth data easily beat the market forecast of a 3.7% y-o-y expansion. For the year, the Vietnamese economy expanded by 2.58%, well ahead of the market forecast of a 2.2% growth. Locally, Malaysia's November external trade data was impressive as exports surged by 32.4% y-o-y to RM112.2bil while imports rose by 38% y-o-y to RM93.3bil, resulting in a trade surplus of RM18.9bil, up 10.5% y-o-y. For the cumulative 11 months period, Malaysia's exports totalled RM1.116 trillion, up 25.7% y-o-y. Growth in imports too was respectable as total imports for the first 11 months period of 2021 were higher

by 23.3% y-o-y to RM894.4bil. As a result, the nation's total trade surplus improved by 36.2% y-o-y to reach a record RM221.5bil, as Malaysia's total trade surged 24.6% y-o-y to hit RM2.01 trillion.

In other economic data released this week showed Producer Price Index (PPI) for November stayed stubbornly high as the index rose by 12.6% y-o-y, despite easing from the preceding month's print of 13.2% y-o-y jump. Mining recorded the highest increase as that sector's index rose by a staggering 71.2% y-o-y, followed by a 19.2% y-o-y rise in Agriculture, Forestry, and Fishing sector's index.

Meanwhile, the severe flooding in many parts of the country may see a significant rise in insurance claims. According to Persatuan Insuran Am Malaysia (PIAM), the industry may face claims of between RM2-3bil. These estimates include actual and potential personal lines and commercial risks claims directly resulting from the recent flash floods and the upcoming monsoon season in the weeks and months ahead.

Corporate

CTOS Digital has proposed to acquire a 49% stake in Juris Technologies, a software development company, for RM205.8mil cash. In addition, CTOS has also proposed to acquire an additional 2.25% stake in its Thai-based associate company, Business Online PCL (BOL), for not more than RM34.9mil. Both the above acquisition will be funded via a proposed private placement of up to 10% of its existing share base.

In contract news, Pestech International won a RM743mil KLIA Aerotrain tender project from Malaysia Airport. This includes the upgrading works for the 1.2km automated people mover system at the airport, together with a 10-year operations and maintenance contract for the aerotrain. Meanwhile, Sunway Construction Group has received two Letters of Intent for the development of solar photovoltaic energy generating facilities with a total capacity of 100MW valued at RM385mil, while Tuju Setia has accepted Letters of Award from Sunway PKNS for the construction of two blocks of 38-storey service apartments and an eight-storey podium located in Kota Damansara for RM311.7mil to be carried out over 40 months.

In other news, Vertice and Consortium Zenith have mutually agreed to terminate the award of a RM815mil contract given to Buildermarque Construction (BC), a 50-50 joint venture between Vertice and Vizione Holdings, for the construction of a by-pass in Penang. Coastal Contracts announced that a consortium led by its joint-venture company, Coastoil Dynamic, has entered into a Service Agreement with a Mexican state-owned petroleum company to undertake an onshore gas conditioning plant project worth RM4.5bil. The construction period of the facility is estimated at 250 days, with a 10-year operations and maintenance contract thereafter. AirAsia Group, which recently undertook a right issues exercise involving the issuance of Redeemable Convertible Unsecured Islamic Debt

Securities (RCUIDS) was undersubscribed as it only received 78.32% in valid acceptances and another 6.81% in total valid excess applications. Hence, some 193.2mil of the RCUIDS representing 14.87% will be fully subscribed by the underwriters of the rights issue. The RCUIDS were listed on Bursa Malaysia today. Meanwhile, the company also announced that its proposed private placement exercise involving the issuance of up to 20% of its issued shares is now deemed completed as it does not wish to place out remaining shares under the mandate.

Equity

World equity markets closed mostly firmer across the globe with gains of between 0.4% to as much as 2.1% on the DJIA. Markets that fell had modest losses of between 0.1% and 0.7%. The local bourse was again supported by bargain hunting and window dressing activities as it added another 27.19pts to close at 1,543.61 pts. This brings the index's cumulative two weeks' total gain to 58.97 pts or 4%, trimming the key benchmark index's year-to-date loss to 5.1% before taking into account today's closing.

For the week ended December 29, foreigners returned as the largest net buyers with an inflow of RM175.9mil, followed by local institutions with net buying amounting to RM5.5mil. With that, the retail participants emerged as net sellers in the market with an outflow of RM181.2mil. With just two market trading days to go, statistics for 2021 looks heavily tilted to retail market participants with an inflow of RM12.32bil for the year, as both the local institution and foreigners emerged as net sellers with an outflow of RM9.25bil and RM3.07bil respectively.

Eye on Week Ahead

Later today, China's official manufacturing and non-manufacturing Purchasing Managers' Index (PMI) for Dec will be released, with the market expecting a reading of 50.1 and 53.1 respectively.

Next week, a slew of December IHS Markit PMI is due. On Monday, January 3, the Eurozone Manufacturing PMI will be released with consensus expecting a 58.0 print, while the ASEAN Manufacturing PMI is due the next day, January 4. The J.P. Morgan Global Manufacturing PMI and the US Institute for Supply Management (ISM) Manufacturing PMI are also due on the same day, with the market expecting a slight dip to 60.2 from 61.1 for the latter. The Eurozone Composite PMI vis will be released on January 5, with consensus estimating a reading of 58.0, followed by the I.P. Morgan Global Composite PMI on January 6. Other key events include the release of the minutes of the US Federal Open Market Committee (FOMC) last meeting on Wednesday, January 5. Locally, later today, Bank Negara Malaysia will be releasing the detailed disclosure of Malaysia's International Reserves as at end of November 2021 as well as the November monthly banking statistic, while the IHS Markit Malaysia Manufacturing PMI for December will be released on Monday, January 3.

Pankaj is a former CIO and Head of Research, presently focused on economic, market and corporate analyses. The views expressed here are entirely the writer's own.

Wishing All Our Readers, Subscribers, Clients & Partners

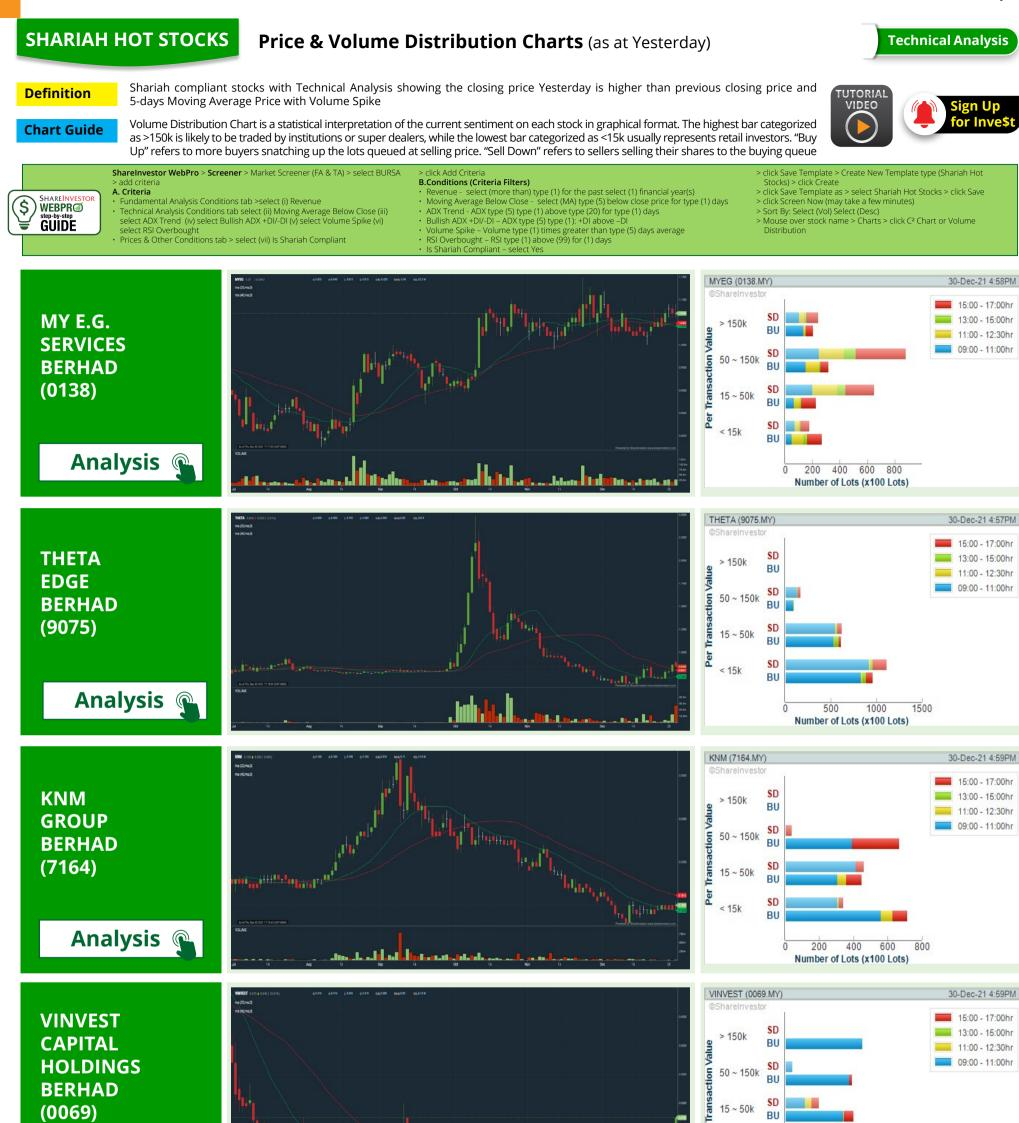
Happy, Healthy & Prosperous New Year



SHARE INVESTOR® MALAYSIA



SHARIAH GEMS 8









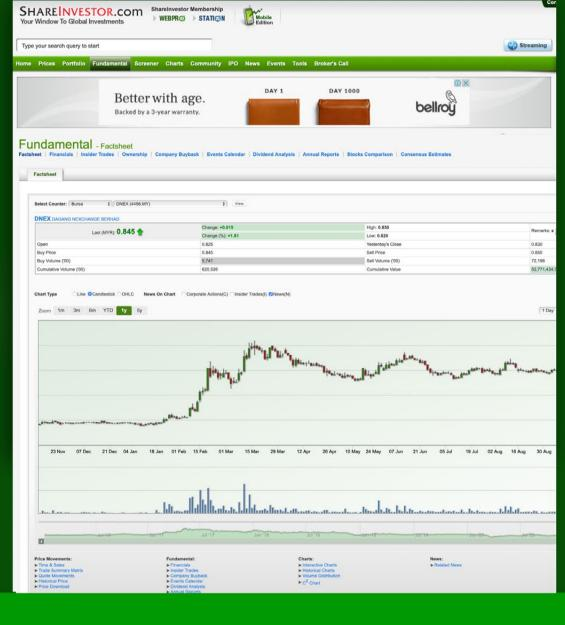
Disclaimer: The information on this page is provided as a service to readers. It does not constitute financial advice and/or any investment recommendations. Past performance is not indicative of future results. We assume no liability for damages resulting from or arising out of the use of such information. It would be best if you did your own research to make your personal investment decisions wisely or consult a licenced investment advisor.

COMPANY ANALYSIS AT YOUR FINGERTIPS

Click the Analysis buttons to access the Factsheets of any company featured on the Hot Stocks, Momentum-Up, Up-Trending, Growth and Dividend Stocks pages.

Invest with knowledge





Company Background Candlestick Chart

Current Price

Key Statistics





SHARIAH GEMS 10

SHARIAH MOMENTUM UP STOCKS

Price & Volume Distribution Charts (as at Yesterday)

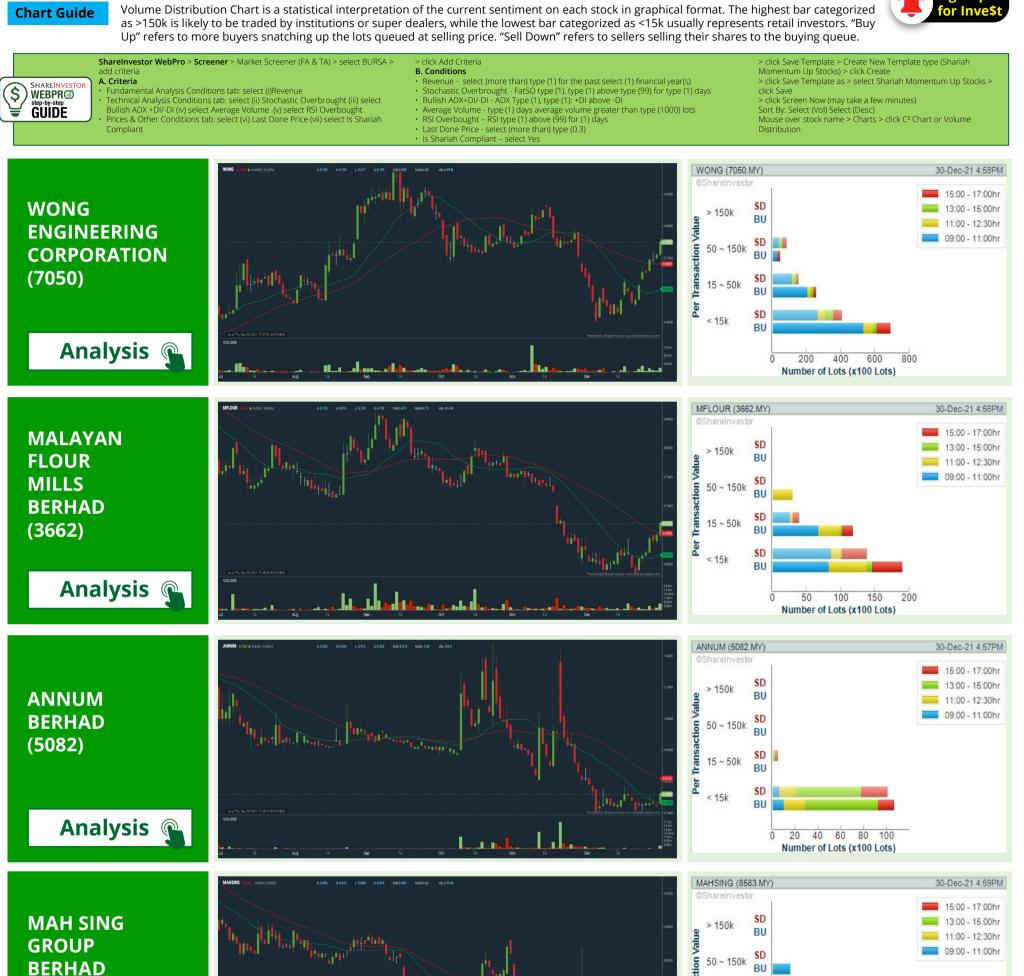
Definition

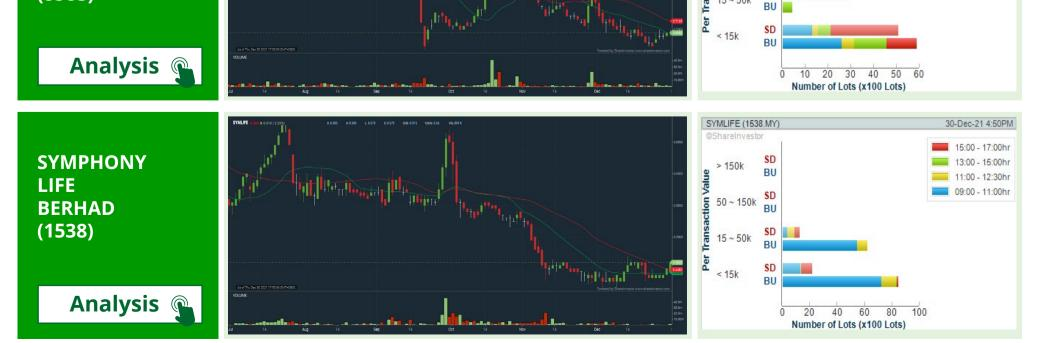
(8583)

Shariah compliant stocks with Technical Analysis showing Bullish Momentum and Price Uptrend. The share price closed at the highest price yesterday. Both the highest and lowest price were higher than the previous day's highest and lowest price.



Technical Analysis






SD

15~50k

Disclaimer: The information on this page is provided as a service to readers. It does not constitute financial advice and/or any investment recommendations. Past performance is not indicative of future results. We assume no liability for damages resulting from or arising out of the use of such information. It would be best if you did your own research to make your personal investment decisions wisely or consult a licenced investment advisor.





BursaStation Professional is a state-of-the-art Stock Market Tracker / Share Market Tracker cum Charting Software (Charting Tool) that places in your hands the power to make better investment decisions.

BursaStation is designed with you, the user, in mind, as a user-friendly yet full of powerful features that will appeal to investors/traders who need instant access to fundamental, technical, and trading data, via the Internet, anywhere, anytime.







NON SHARIAH HOT STOCK

Price & Volume Distribution Charts

(Over 5 trading days as at Yesterday)

VOLUME DISTRIBUTION CHART 12

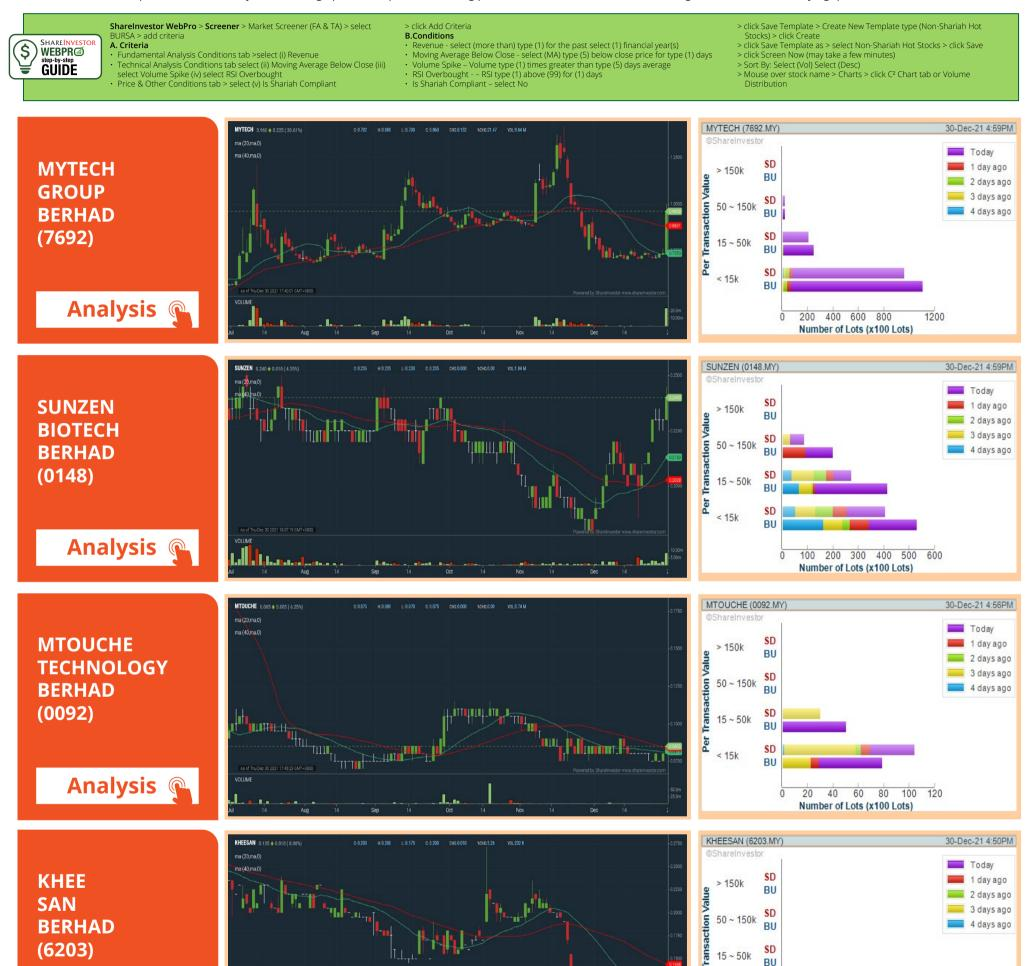
Technical Analysis

Definition

Non-Shariah compliant stocks with Technical Analysis showing the closing price Yesterday is higher than previous closing price and 5-days Moving Average Price with Volume Spike

Volume Distribution Chart is a statistical interpretation of the current sentiment on each stock in graphical format. The highest bar categorized **Chart Guide** as >150k is likely to be traded by institutions or super dealers, while the lowest bar categorized as <15k usually represents retail investors. "Buy Up" refers to more buyers snatching up the lots queued at selling price. "Sell Down" refers to sellers selling their shares to the buying queue.











Disclaimer: The information on this page is provided as a service to readers. It does not constitute financial advice and/or any investment recommendations. Past performance is not indicative of future results. We assume no liability for damages resulting from or arising out of the use of such information. It would be best if you did your own research to make your personal investment decisions wisely or consult a licenced investment advisor

ShareInvestor is a technology based company with a focus on Internet media and we have operations in Malaysia, Singapore and Thailand. We are the market leader in providing a combination of market data, analysis and news on various platforms to traders and investors.

> Our websites include <u>www.shareinvestor.com</u> and <u>www.bursastation.com</u>. More information about our products and services can be found at <u>www.shareinvestorholdings.com</u>

We are looking for Developers to join our team, in a challenging, yet fun and fulfilling environment. The successful applicants will leverage on the latest Internet technologies to help create financial applications and platforms for investors, listed companies and financial institutions. Fresh graduates are welcome to apply.

Interested candidates are encouraged to apply with full resume, present and expected salary and a recent photograph. Please send these to <u>hr.my@shareinvestor.com</u> for processing. ShareInvestor regrets that only shortlisted candidates shall be notified.

Ruby on Rails Developer

Application Developer (C++/STL)

PHP Developer

Responsibilities:

- Develop quality web-based software modules on schedule with a focus on Ruby and Ruby on Rails applications.
- Explore and utilize the latest web-based technologies.
- Document design specifications, logic concepts and module description.
- · Maintain and enhance existing web-based applications.

Requirements:

- Experience in web-based programming/scripting is essential. Candidate must be able to explain clearly technical aspects of his/her past experiences and projects.
- Passion for programming and desire to learn new languages like Go.
- Good Diploma/Degree in Computer Science/Computer Engineering.
- Able to work well in a team and be able to follow documentation and coding standards.
- · Knowledge in any of the following would be an added advantage
- Ruby and Ruby on Rails Framework
- Javascript and jQuery library
- Go
- Perl

Responsibilities:

- Deliver quality software modules on schedule.
- Document design specifications, conceptions, module description.
- Maintain and enhance existing applications.

Requirements:

- Passion for programming and desire to learn.
- · Good Diploma/Degree in Computer Science/Computer Engineering.
- Skills in C++ is essential.
- Experience with Visual Studio, networking stack and Golang would be an advantage.
- · Proactive, resourceful and self-motivated with strong analytical skills.
- Good interpersonal, written and communication skills.
- Able to work with little supervision.

Responsibilities:

- Develop web applications in PHP
- Work with Front-End Developers for integration with visuals.
- Perform R&D work based on new ideas and concepts for future requirements and enhancement.
- Use JSON and REST API's for integration
- Advise and consult on technical queries on web development.
- · Present ideas and concepts internally and be creative to propose and deliver solutions
- Provide support and maintenance for all related projects.
- Be actively involved in internal discussions, brainstorm-sessions, and other meetings.

Requirements:

- Bachelor's Degree/Diploma in Computer Science; Information Technology or equivalent.
- Minimum 3-5 years of experience working with at least one of the following PHP based frameworks: Symfony, WordPress
- Experience with AWS & Containerisation (Docker, GitLab, Podman) strongly preferred.
- Proven experience developing custom modules or framework extensions
- Very comfortable integrating with 3rd party APIs
- Strong skills in PHP, MySQL, BootStrap, HTML, CSS, Javascript/Jquery.
- Excellent communication skills to support healthy relationships with teammates and clients
- Good problem solving capabilities
- Able to showcase PHP projects which the candidate has implemented before.
- Familiar with secure coding practices



UP TRENDING STOCKS Price & Volume Distribution Charts (Over 5 trading days as at Yesterday)

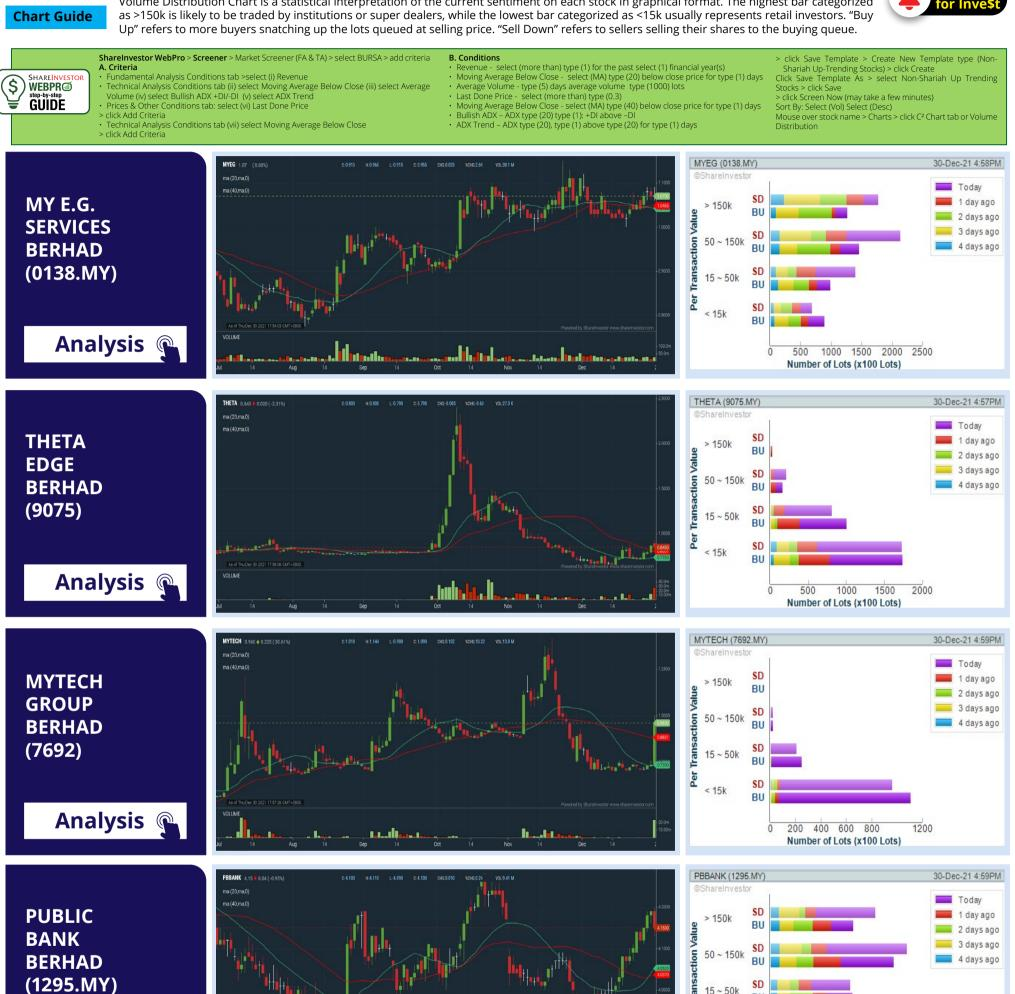
Technical Analysis



Stocks with Technical Analysis showing Bullish Momentum and Price Uptrend.

Volume Distribution Chart is a statistical interpretation of the current sentiment on each stock in graphical format. The highest bar categorized as >150k is likely to be traded by institutions or super dealers, while the lowest bar categorized as <15k usually represents retail investors. "Buy









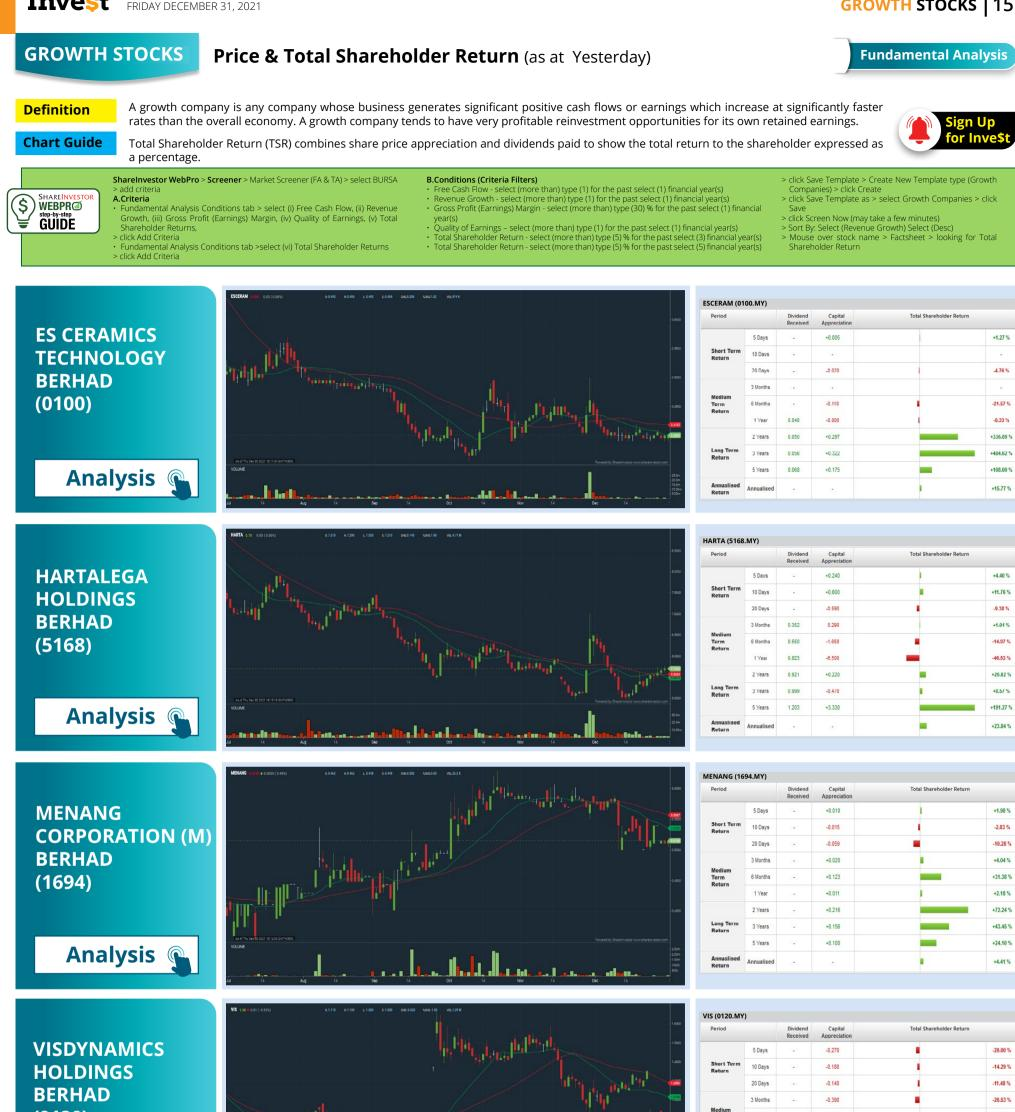


15 ~ 50k

BU

Disclaimer: The information on this page is provided as a service to readers. It does not constitute financial advice and/or any investment recommendations. Past performance is not indicative of future results. We assume no liability for damages resulting from or arising out of the use of such information. It would be best if you did your own research to make your personal investment decisions wisely or consult a licenced investment advisor

GROWTH STOCKS 15







and a state to a state of the second state of

Long Term Return	3 Years	0.030	+0.570	 +117.65 %
	5 Years	0.035	+0.817	+323.95 %
Annualised Return	Annualised	1.51		+33.49 %

-26.53 %

+33.33 %

+48.30 %

+107.55 %

-0.390

+0.270

+0.345

+0.550

3 Months

6 Months

1 Year

2 Years

0.010

0.020

Mediu Term Return

KOSSAN **RUBBER INDUSTRIES BERHAD** (7153)

(0120)



Period		Dividend Received	Capital Appreciation	Total Shareholder Ret	urn
	5 Days	125	+0.140		+8.00 %
Short Term Return	10 Days	120	+0.170		+9.88 %
	20 Days	140	-0.160		-7.80 %
Medium Term Return	3 Months	0.120	-0.420		-12.99
	6 Months	0.240	-1.330		-33.85
	1 Year	0.470	-2.612		-47.58
Long Term Return	2 Years	0.560	-0.146	-	+20.33
	3 Years	0.620	-0.239	-	+17.90
	5 Years	0.790	+0.300		+68.55
Annualised Return	Annualised			-	+11.01

Disclaimer: The information on this page is provided as a service to readers. It does not constitute financial advice and/or any investment recommendations. Past performance is not indicative of future results. We assume no liability for damages resulting from or arising out of the use of such information. It would be best if you did your own research to make your personal investment decisions wisely or consult a licenced investment advisor.



DIVIDEND STOCKS | 16

DIVIDEND STOCKS Price & Total Shareholder Return (as at Yesterday) **Fundamental Analysis** TUTORIAL VIDEO A dividend company is any company that pays out regular dividends. It is usually a well-established company with a track record of Definition distributing earnings back to shareholders. Total Shareholder Return (TSR) combines share price appreciation and dividends paid to show the total return to the shareholder **Chart Guide** expressed as a percentage. ShareInvestor WebPro > Screener > Market Screener (FA & TA) > select **B.Conditions (Criteria Filters)** click Save Template > Create New Template type ect (more than) type (5) % for the past select (1) financial year(s) Historical) - select (more than) type (0.5) times for the past select (1) (Dividend Companies) > click Create > click Save Template as > select Dividend Companies > Dividend Yield - select (more the Dividend Payout (Historical) add criteria A.Criteria Fundamental Analysis Conditions tab > select (i) Dividend Yield, (ii) Dividend) SHAREINVEST financial year(s) click Save \$ > Sort By: Select (Dividend Yield) Select (Desc) > Mouse over stock name > Factsheet > looking for Total Shareholder Return Payout, (iii) Total Debt To Equity, (iv) Total Shareholder Returns > click Add Criteria Total Debt To Equity – select (less than) type (1) for the past select (1) financial year(s) Total Shareholder Return – select (more than) type (5) % for the past select (3) financial ¥ GUIDE · Fundamental Analysis Conditions tab >select (v) Total Shareholder Returns year(s) Total Shareholder Return – select (more than) type (5) % for the past select (5) financial > click Add Criteria year(s) P&O (6009.MY) Period Capital Total Shareholder Return Dividend Received PACIFIC 5 Days +0.100 +4.85 % Short Term Return -0.280 -11.48 % 10 Days & ORIENT -0.110 -4.85 % 20 Days **BERHAD** 0.650 21.21 % 3 Monthe 0.054 (6009) Term Return 6 Montha 0.054 -2.200 -50.25 % 1 Year 0.651 -4.493 -57.75 % 2 Years 0.836 +0.581 +89.74 % Long Tern Return 3 Years 0.96 +0.29 +67.62 % 1.261 +1.298 +296.87 % 5 Years Analysis 💁 +31.74 % ZHULIAN (5131.MY) Capital Total Shareh **ZHULIAN** 5 Days -0.005 -1.25 % Short Term Return -2.47 % 10 Days -0.010 CORPORATION 20 Days -0.020 -4.82 % **BERHAD** 3 Months -0.015 -3.66 % Mediun Term Return (5131)6 Months -0.120 -23.30 % 1 Year -0.095 -11.22 % 0.040 2 Years 0.050 +0.300 +368.42 9 Long Term Return 3 Years 0.056 +0.317 +478.21 9 5 Years 0.068 +0.160 +97.02 % Analysis 🕦 +14.53 % TALIWRK (8524.MY) Capital Total Shareholder Return Received +0.54 % **TALIWORKS** 5 Days +0.010 Short Term Return 10 Days +0.020 +1.08 % CORPORATION **CLAUP** 20 Days **BERHAD** 3 Months 0.030 +0.030 +3.26 % Mediur Term Return 6 Months 0.060 -0.040 +1.05 % PT PT PT (8524) 1 Year 0.170 +0.304 +30.27 % +59.39 % 2 Years 0.320 +0.496 Long Tci Return 3 Years 0.420 +0.731 +101.05 % 0.570 +0.741 5 Years +116.12 % Analysis 👊 +16.66 %

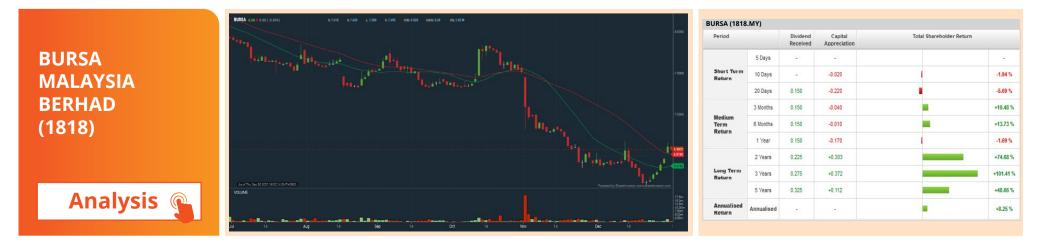
HEXZA CORPORATION BERHAD (3298)



Period		Dividend Received	Capital Appreciation	Total Shareholder Retur	n
	5 Days	125	+0.030		+3.51 %
Short Term Rcturn	10 Days	120	+0.055	-	+6.63 %
	20 Days	0.017	+0.025	-	+4.88 %
Medium Term Return	3 Months	0.017	+0.055	-	+8.67 %
	6 Months	0.033	+0.040		+8.64 %
	1 Year	0.066	+0.050		+13.89 9
Long Term Return	2 Years	0.144	+0.015		+18.28 9
	3 Years	0.192	+0.080		+33.79 %
	5 Years	0.332	+0.009		+38.93 %
Annualised	Annualised			-	+6.80 %







Disclaimer: The information on this page is provided as a service to readers. It does not constitute financial advice and/or any investment recommendations. Past performance is not indicative of future results. We assume no liability for damages resulting from or arising out of the use of such information. It would be best if you did your own research to make your personal investment decisions wisely or consult a licenced investment advisor.

LONG COMPANIES | 17

Long Companies

Definition

Top 10 stocks with Technical Analysis plus Pattern Matching by 60 pre-defined indicators by the system showing a higher probability of bullish sentiment on the share price.

SHAREINVESTO

GUIDE

WELLCALL HOLDINGS BHD MĨ (7231.MY)

WELLCAL

	Price updated at 30 Dec 2021 16:59					
	1 250		ge: +0.02	0	Volume: 21,623	
	Last: 1.250	Chan	ge (%): +	1.63	Range: 1.220 - 1.270	
,	TA Scanner Results bas	ed on h	nistorical dat	a up to 30 D	ec 2021	
	Condition		Signal		Explanation	
	Bollinger Band: High Above Upper Bollinger Band		Neutral	band(20,2)	ove upper bollinger volume(5) is above 100,000.	
	Donchian Channels: High Above Upper Donchian Channels		Long	High cross Channel(14	ed above the upper Donchian 1,4)	
	MA: Short Term Bullish Moving Average Crossover		Long	MA(10) crossed above MA(15) within the last 1 day.		
	MACD: Bullish MACD Crossover		Long	1. MACD(12,26) diff line crossed above the MACD(12,26) signal line. 2. MACD Histogram(12,26) is above 0.		
	Price: New 52 Week High		Long	1. Stock reach a new 52 week high. 2. Average volume(30) is above 50000.		
	Volume: 10 Days large value Buy Up trade		Long	1. 150K value Buy Up greater than Sel Down by 20% for 10 days. 2. 50K-100K value Buy Up greater that Sell Down by 20% for 10 days. 3. Average volume(10) is above 10000		
	Volume: 5 Days large Buy Up trade	value	Long	Down by 2 2. 50K-100 Sell Down	ue Buy Up greater than Sell 0% for 5 days. K value Buy Up greater than by 20% for 5 days. volume(10) is above 1000000	
	Williams %R: Bearish		Short	1. Williams	%R(26) between 0 and -20.	

TA ANN HOLDINGS BHD (5012.MY)

2. Average volume(5) is above 100,000.

TAANN

MĨ

Williams %R

Price updated at 30 Dec 2021 16:57

Last: 3.500	Change: -0.030	Volume: 8,297
Last: 3.300	Change (%): -0.85	Range: 3.460 - 3.530

TA Scanner Results based on historical data up to 30 Dec 2021

Condition	Signal	Explanation
Accumulation Distribution: Bullish Accumulation Distribution	Long	Accumulation distribution increasing for the last 7 days
Bollinger Band: High Above Upper Bollinger Band	Neutral	1. High above upper bollinger band(20,2). 2. Average volume(5) is above 100,000.
CCI: Bearish CCI Overbought And Reversing	Short	1. CCl(26) above 100 and CCl(26) 1 day ago increasing for the last 3 days. 2. CCl(26) below CCl(26) 1 day ago
Chaikin Volatility: Decreasing Chaikin Volatility	Neutral	Chaikin Volatility(10,10) has been decreasing for 5 days
Donchian Channels: High Above Upper Donchian Channels	Long	High crossed above the upper Donchian Channel(14,4)
Price: Consecutive Days Gains	Long	1. Close price has been increasing over the last 5 days. 2. Average volume(5) above 100,000.
Price: New 52 Week High	Long	1. Stock reach a new 52 week high. 2. Average volume(30) is above 50000.
Williams %R: Bearish Williams %R	Short	1. Williams %R(26) between 0 and -20. 2. Average volume(5) is above 100,000.

MĨ MMIS BERHAD (03027.MY)

ShareInvestor WebPro > Screener > Predefined TA Screens > select market BURSA > Most Long Signals > click Scan Results or mouse over

MMIS

each company

rice updated at 30 Dec 2021 16:13					
0 220	Change: +0.010			Volume: 60	
Last: 0.320	Chan	ge (%): +	3.23	Range: 0.310 - 0.320	
A Scanner Results base	ed on hi	storical dat	a up to 30	Dec 2021	
Condition	Signal		Explanation		
DM: Bullish Directiona Movement	al	Long	-DI(14) cr	ossed below +DI(14)	
Donchian Channels: High Above Upper Donchian Channels		Long	High crossed above the upper Donchiar Channel(14,4)		
MA: Medium Term Bullish Moving Average Crossover		Long	MA(25) ci last 1 day	rossed above MA(50) within the /.	
MA: Short Term Bullish Moving Average Crossover		Long	MA(10) crossed above MA(15) within th last 1 day.		
MACD: Bullish MACD Crossover		Long	the MACI	12,26) diff line crossed above D(12,26) signal line. Histogram(12,26) is above 0.	

MALAYSIAN BULK M CARRIERS BHD (5077.MY)

MAYBULK 21 16.53

0 5 4 0	Change: -	Volume: 8,215		
Last: 0.540	Change (%): -	Range: 0.535 - 0.545		
TA Scanner Results based on historical data up to 30 Dec 2021				

Condition	Signal	Explanation		
Bollinger Band: High Above Upper Bollinger Band	Neutral	1. High above upper bollinger band(20,2). 2. Average volume(5) is above 100,000.		
DM: Bullish Directional Movement	Long	-DI(14) crossed below +DI(14)		
Donchian Channels: High Above Upper Donchian Channels	Long	High crossed above the upper Donchian Channel(14,4)		
MA: Short Term Bullish Moving Average Crossover	Long	MA(10) crossed above MA(15) within the last 1 day.		
MACD: Overbought	Short	1. MACD Histogram(12,26,9) reached a new 6 month high. 2. MACD Histogram(12,26,9) has been above 0 for the last 3 weeks.		
Price: Consecutive Days Gains	Long	1. Close price has been increasing over the last 5 days. 2. Average volume(5) above 100,000.		
Volume: Consecutive Days Of Decreasing Average Volume	Short	1. Average Volume(20) has been decreasing over the last 2 week. 2. Average volume(20) is above 50000		

BURSA MALAYSIA BHD M (1818.MY) **BURSA** Price updated at 30 Dec 2021 16:59

C E 90	Change: -0.030	Volume: 6,201	
Last: 6.580	Change (%): -0.45	Range: 6.550 - 6.620	
TA Scanner Results based on historical data up to 30 Dec 2021			

Condition	Signal	Explanation
Bollinger Band: High Above Upper Bollinger Band	Neutral	1. High above upper bollinger band(20,2). 2. Average volume(5) is above 100,000.
CCI: Bearish CCI Overbought And Reversing	Short	1. CCl(26) above 100 and CCl(26) 1 day ago increasing for the last 3 days. 2. CCl(26) below CCl(26) 1 day ago
Price: Consecutive Days Gains	Long	1. Close price has been increasing over the last 5 days. 2. Average volume(5) above 100,000.
RSI: Short Term RSI 50 Bullish Crossover	Long	1. RSI(20) crossed above 50 within the last 1 day and RSI(20) 1 day ago below 50 for the last 5 days. 2. Volume above average volume(125). 3. Average volume(5) is above 100,000.
Volume: 10 Days large value Buy Up trade	Long	1. 150K value Buy Up greater than Sell Down by 20% for 10 days. 2. 50K-100K value Buy Up greater than Sell Down by 20% for 10 days. 3. Average volume(10) is above 1000000
Volume: 5 Days large value Buy Up trade	Long	1. 150K value Buy Up greater than Sell Down by 20% for 5 days. 2. 50K-100K value Buy Up greater than Sell Down by 20% for 5 days. 3. Average volume(10) is above 1000000
Williams %R: Bearish Williams %R	Short	1. Williams %R(26) between 0 and -20. 2. Average volume(5) is above 100,000.

KOSSAN RUBBER M **INDUSTRIES BHD (7153.MY)**

KOSSAN

Price updated at 30 Dec 2021 16:59

1 900	Change: -0.010	Volume: 55,842
Last: 1.890	Change (%): -0.53	Range: 1.870 - 1.910
TA Scanner Results based on historical data up to 30 Dec 2021		

TA Scaliner Results based of Historical data up to 50 Dec 2021			
Condition	Signal	Explanation	
Candlestick: Bearish Hanging Man	Short	Bearish: Hanging Man	
DM: Bullish Directional Movement	Long	-DI(14) crossed below +DI(14)	
MA: Short Term Bullish Moving Average Crossover	Long	MA(10) crossed above MA(15) within the last 1 day.	
Price: Consecutive Days Gains	Long	1. Close price has been increasing over the last 5 days. 2. Average volume(5) above 100,000.	
Volume: 5 Days large value Buy Up trade	Long	1. 150K value Buy Up greater than Sell Down by 20% for 5 days. 2. 50K-100K value Buy Up greater than Sell Down by 20% for 5 days. 3. Average volume(10) is above 1000000	

KONSORTIUM TRANSNASIONAL BHD M (4847.MY)

KTB

Price updated at 30 Dec 2021 16:59				
0 200	Chan	Change: -0.005 Change (%): -2.44		Volume: 8,732
Last: 0.200	Chan			Range: 0.195 - 0.210
TA Scanner Results based on historical data up to 30 Dec 2021				
Condition Signal				
Condition		Signal		Explanation
Condition Bollinger Band: High Above Upper Bolling Band	er	Signal Neutral	band(20,2)	• ove upper bollinger

Chaikin Volatility: Increasing Chaikin Volatility	Neutral	Chaikin Volatility(10,10) has been increasing for 5 days
DM: Bullish Directional Movement	Long	-DI(14) crossed below +DI(14)
Donchian Channels: High Above Upper Donchian Channels	Long	High crossed above the upper Donchian Channel(14,4)
MA: Short Term Bullish Moving Average Crossover	Long	MA(10) crossed above MA(15) within the last 1 day.
MACD: Bullish MACD Crossover	Long	1. MACD(12,26) diff line crossed above the MACD(12,26) signal line. 2. MACD Histogram(12,26) is above 0.
Parabolic SAR: Bearish Parabolic SAR Reversal	Neutral	1. Parabolic SAR 1 day ago above close price 1 day ago for the last 5 days. 2. Parabolic SAR below close price

HONG LEONG CAPITAL BERHAD (5274.MY) M

HLCAP

Price updated at 30 Dec 2021 16:59

Last: 7.320	Change: +0.040	Volume: 23,693
Last: 7.320	Change (%): +0.55	Range: 7.270 - 7.320

TA Scanner Results based on historical data up to 30 Dec 2021

Condition	Signal	Explanation	
MACD: Bullish MACD Divergence	Long	 Close price is decreasing for the last 3 days. MACD(12,26) diff line is increasing for the last 3 days. 	
Volume: 10 Days large value Buy Up trade	Long	 1. 150K value Buy Up greater than Sell Down by 20% for 10 days. 2. 50K-100K value Buy Up greater than Sell Down by 20% for 10 days. 3. Average volume(10) is above 1000000 	
Volume: 5 Days large value Buy Up trade	Long	1. 150K value Buy Up greater than Sell Down by 20% for 5 days. 2. 50K-100K value Buy Up greater than Sell Down by 20% for 5 days. 3. Average volume(10) is above 1000000	
Volume: Consecutive Days Of Increasing Average Volume	Long	1. Average Volume(20) has been increasing over the last 2 weeks. 2. Average volume(20) is above 100000	

AEON

Price updated at 30 Dec 2021 16:50

0 200	Change: -0.020	Volume: 5,989
Last: 0.300	Change (%): -1.40	Range: 1.400 - 1.440
TA Scanner Results based on historical data up to 30 Dec 2021		

AEON CO. (M) BHD

(6599.MY)

Condition	Signal	Explanation
Bollinger Band: Bullish Long Term Volatility Breakout and Trending	Long	 Close price above upper bollinger band(33,1). Volume above average volume(50). Average volume(50) is above 300,000.
Bollinger Band: Bullish Short Term Volatility Breakout and Trending	Long	 Close price above upper bollinger band(33,1). Volume above average volume(10). Average volume(10) is above 300,000.
Bollinger Band: High Above Upper Bollinger Band	Neutral	1. High above upper bollinger band(20,2). 2. Average volume(5) is above 100,000.
Donchian Channels: High Above Upper Donchian Channels	Long	High crossed above the upper Donchian Channel(14,4)
MA: Short Term Bullish Moving Average Crossover	Long	MA(10) crossed above MA(15) within the last 1 day.
Volume: Volume Spike	Long	 Volume is more than 500% above average volume(10). Volume above 200000. Close price above 0.10
Williams %R: Bearish Williams %R	Short	1. Williams %R(26) between 0 and -20. 2. Average volume(5) is above 100,000.

Disclaimer: The information on this page is provided as a service to readers. It does not constitute financial advice and/or any investment recommendations. Past performance is not indicative of future results. We assume no liability for damages resulting from or arising out of the use of such information. It would be best if you did your own research to make your personal investment decisions wisely or consult a licenced investment advisor.



LFE CORPORATION BHD (7170.MY)

LFECORP

Price updated at 30 Dec 2021 16:16

0 125	Change: -0.005	Volume: 1,020
Last: 0.135	Change (%): -3.57	Range: 0.135 - 0.135

TA Scanner Results based on historical data up to 30 Dec 2021

Condition	Signal	Explanation
DM: Bullish Directional Movement	Long	-DI(14) crossed below +DI(14)
Donchian Channels: High Above Upper Donchian Channels	Long	High crossed above the upper Donchian Channel(14,4)
MA: Bullish Price Crossover	Long	 Close price crossed above MA(40) within the last 1 day. Previous day close price is below the MA(10) for the last 5 days
MACD: Bullish MACD Crossover	Long	1. MACD(12,26) diff line crossed above the MACD(12,26) signal line. 2. MACD Histogram(12,26) is above 0.
Parabolic SAR: Bearish Parabolic SAR Reversal	Neutral	1. Parabolic SAR 1 day ago above close price 1 day ago for the last 5 days. 2. Parabolic SAR below close price



INSIDER ACTIVITY 18



Insider Activity

Definition

16 Dec 2021 - 16 Dec 2021

15 Dec 2021 - 15 Dec 2021

CIMB

CIMB

CMSB

Insider Activity shows the trades made by substantial shareholders or directors of the company. Purchases by the directors and company share buyback may indicate the share price is undervalued and brings confidence to the price trend of the share price.



Notice Period is 19 December - 25 December 2021 / (Sold ['000] No. of Shares Afte Trade ['000] ffective Change Date Buyer/ Seller Name [Classification] Stock Name Total Total % Held 16 Dec 2021 - 17 Dec 2021 3A MR TEO KWEE HOCK [SSH] -106 45.485 9.278 17 Dec 2021 - 17 Dec 2021 ABMB EMPLOYEES PROVIDENT FUND BOARD [SSH] 146 214,525 13.857 EMPLOYEES PROVIDENT FUND BOARD [SSH] l 6 Dec 2021 - 16 Dec 2021 ABMB 108 214,379 13.848 EMPLOYEES PROVIDENT FUND BOARD [SSH 15 Dec 2021 - 15 Dec 2021 ABMB 106 214,271 13.841 14.803 17 Dec 2021 - 17 Dec 2021 ACME INSPIRE SENSE SDN BHD [SSH] -820 45,555 7 Dec 2021 - 17 Dec 2021 ACME MR OOI KIAN CHUAN [SSH] -820 45,555 14.803 17 Dec 2021 - 17 Dec 2021 ACME MR TANG TIAM HOK [SSH] -820 45,555 14.803 EMPLOYEES PROVIDENT FUND BOARD [SSH 0 Dec 2021 - 20 Dec 2021 AEON 160,668 1.444 7 Dec 2021 - 17 Dec 2021 AEON EMPLOYEES PROVIDENT FUND BOARD [SSH] 160,65 1.443 AHB 64,465 22.206 7 Dec 2021 - 17 Dec 2021 MR YONG YOKE KEONG [SSH] 30,000 17 Dec 2021 - 17 Dec 2021 MR YONG YOKE KEONG [DIR/CEO] AHB 30,000 64,465 22.206 AIRPORT 15.203 21 Dec 2021 - 21 Dec 2021 EMPLOYEES PROVIDENT FUND BOARD [SSH -261 252,248 20 Dec 2021 - 20 Dec 2021 EMPLOYEES PROVIDENT FUND BOARD [SSH] 15.219 AIRPORT -400 252,510 17 Dec 2021 - 17 Dec 2021 AIRPORT EMPLOYEES PROVIDENT FUND BOARD [SSH] -200 252,910 15.243 16 Dec 2021 - 16 Dec 2021 AIRPORT EMPLOYEES PROVIDENT FUND BOARD [SSH] 15.255 -200 253,110 EMPLOYEES PROVIDENT FUND BOARD [SSH] 15 Dec 2021 - 15 Dec 2021 AIRPORT -200 253,310 15.267 22 Dec 2021 - 22 Dec 2021 AJIYA YEO ANN SECK [DIR/CEO] -1,400 41,382 14.185 22 Dec 2021 - 22 Dec 2021 AJIYA MR YEO ANN SECK [SSH] -1,400 41,382 14.185 21 Dec 2021 - 21 Dec 2021 AJIYA MR YEO ANN SECK [DIR/CEO] -600 42,782 14.665 21 Dec 2021 - 21 Dec 2021 AJIYA MR YEO ANN SECK [SSH] -600 42,782 14.665 EMPLOYEES PROVIDENT FUND BOARD (SSH) 21 Dec 2021 - 21 Dec 2021 ALLIANZ 11,266 6.347 DATO SIEW KA WEI [DIR/CEO] 21 Dec 2021 - 21 Dec 2021 ANCOM 15,154 25.345 20 Dec 2021 - 21 Dec 2021 ANCOM DATO SIEW KA WEI (DIR/CEO) 25 55,349 22.356 20 Dec 2021 - 21 Dec 2021 ANCOM DATO' SIEW KA WEI [SSH] 55,349 22.356 14 Dec 2021 - 14 Dec 2021 APEX CIMB GROUP NOMINEES (TEMPATAN) SDN BHD - CIMB COMMERCE TRUSTEE BERHAD - KENANGA GROWTH FUND [SSH] 24,94 24,947 12.31 EMPLOYEES PROVIDENT FUND BOARD (SSH) 21 Dec 2021 - 21 Dec 2021 APM 33 11,010 5.632 15 Dec 2021 - 15 Dec 2021 ASDION MILLION SAINT CREDIT SDN BHD [SSH] -1,500 24,975 11.74 21 Dec 2021 - 21 Dec 2021 ASTRO EMPLOYEES PROVIDENT FUND BOARD ("EPF") [SSH] 340 339,055 6.502 21 Dec 2021 - 21 Dec 2021 AXREIT EMPLOYEES PROVIDENT FUND BOARD (SSH 500 276,657 19.126 EMPLOYEES PROVIDENT FUND BOARD (SSH) 20 Dec 2021 - 20 Dec 2021 AXREIT -354 276,157 19.092 EMPLOYEES PROVIDENT FUND BOARD [SSH 17 Dec 2021 - 17 Dec 2021 AXREIT 53,048 276,511 19.116 17 Dec 2021 - 17 Dec 2021 AXREIT LEMBAGA TABUNG HAJI [SSH] 11,035 85,902 5.939 AXREIT EMPLOYEES PROVIDENT FUND BOARD [SSH -184 15.449 16 Dec 2021 - 16 Dec 2021 223,463 15 Dec 2021 - 15 Dec 2021 AXREIT EMPLOYEES PROVIDENT FUND BOARD [SSH] -255 223,646 15.461 24 Dec 2021 - 24 Dec 2021 BCB EVERGREEN RATIO SDN BHD [SSH] 1,600 236,337 59.14 24 Dec 2021 - 24 Dec 2021 BCB TAN SRI DATO' TAN SENG LEONG [DIR/CEO] 1,600 236,337 59.14 24 Dec 2021 - 24 Dec 2021 BCB PUAN SRI DATIN LIM SUI YONG [SSH] 1,600 236,337 59.14 24 Dec 2021 - 24 Dec 2021 BCB TAN SRI DATO' TAN SENG LEONG [SSH 1,600 236,337 59.14 1 Dec 2021 - 21 Dec 2021 BIMB EMPLOYEES PROVIDENT FUND BOARD [SSH 82 265,567 12.793 20 Dec 2021 - 20 Dec 2021 BIMB EMPLOYEES PROVIDENT FUND BOARD [SSH 309 265,485 12.789 BIMB 12.774 7 Dec 2021 - 17 Dec 2021 EMPLOYEES PROVIDENT FUND BOARD [SSH] 33 265,176 16 Dec 2021 - 16 Dec 2021 BIMB EMPLOYEES PROVIDENT FUND BOARD [SSH 12.773 -92 265,143 5 Dec 2021 - 15 Dec 2021 BIMB EMPLOYEES PROVIDENT FUND BOARD [SSH -140 12.777 265,235 22 Dec 2021 - 22 Dec 2021 ENCIK ZULAMRAN BIN HAMAT [DIR/CEO] 0.773 BINACOM 3,000 500 22 Dec 2021 - 22 Dec 2021 BIOHLDG MR HON TIAN KOK @ WILLIAM [DIR/CEO] 9,000 109,000 9.187 HON TIAN KOK @ WILLIAM [SSH] 9.187 22 Dec 2021 - 22 Dec 2021 BIOHLDG 9,000 109,000 20 Dec 2021 - 20 Dec 2021 BIOHLDG MR HON TIAN KOK @ WILLIAM [DIR/CEO] 12,378 21,421 15.964 TAN SRI DATO' SERI VINCENT TAN CHEE YIOUN [DIR/CEO] 22 Dec 2021 - 23 Dec 2021 BJCORP -83,990 2,215,589 42.846 42.557 22 Dec 2021 - 23 Dec 2021 BJCORP TAN SRI DATO' SERI VINCENT TAN CHEE YIOUN [SSH] -83,990 2,200,640 20 Dec 2021 - 20 Dec 2021 BONIA MR CHIANG SANG SEM [DIR/CEO] 146,806 73.039 96 20 Dec 2021 - 20 Dec 2021 BONIA DATO' SRI CHIANG FONG TAT [DIR/CEO] 96 1,391 0.691 17 Dec 2021 - 17 Dec 2021 BONIA MR CHIANG SANG SEM [DIR/CEO] 13 146,710 72.992 17 Dec 2021 - 17 Dec 2021 BONIA DATO' SRI CHIANG FONG TAT [DIR/CEO] 1,295 0.644 15 Dec 2021 - 15 Dec 2021 BPPLAS MR TAN SEE KHIM [DIR/CEO] 16,233 19,799 52.755 15 Dec 2021 - 15 Dec 2021 BPPLAS MR LIM CHUN YOW [DIR/CEO] 16,233 19,724 52.555 15 Dec 2021 - 15 Dec 2021 BPPLAS MR HEY SHIOW HOE [DIR/CEO 16,233 19,155 51.039 15 Dec 2021 - 15 Dec 2021 BPPLAS MR TAN HOCK HIN [DIR/CEO] 0.008 BPURI 463 96,309 6.028 7 Dec 2021 - 17 Dec 2021 DR TAN CHENG KIAT [DIR/CEO 17 Dec 2021 - 17 Dec 2021 BPURI DR TAN CHENG KIAT [SSH] 463 96,309 6.028 CITA REALITI SDN. BHD. [SSH -866 9.847 20 Dec 2021 - 21 Dec 2021 BSLCORF 19,264 17 Dec 2021 - 17 Dec 2021 BSLCORF CITA REALITI SDN. BHD. [SSH] 350 20,130 10.289 5 Dec 2021 - 16 Dec 2021 BSLCORP CITA REALITI SDN. BHD. [SSH] 884 19,780 10.111 KUMPULAN WANG PERSARAAN (DIPERBADANKAN) [SSH] 23 Dec 2021 - 23 Dec 2021 BSTEAD -1,00 116,469 5.746 22 Dec 2021 - 22 Dec 2021 BSTEAD KUMPULAN WANG PERSARAAN (DIPERBADANKAN) [SSH] -710 117,469 5.795 16 Dec 2021 - 16 Dec 2021 BURSA EMPLOYEES PROVIDENT FUND BOARD [SSH] 69,498 8.587 200 7 Dec 2021 - 17 Dec 2021 CHOOBEE MR YEO SENG CHONG [SSH] 100 7,625 5.833 MADAM LIM MEE HWA [SSH] 17 Dec 2021 - 17 Dec 2021 CHOOBEE 100 7,625 5.833 7 Dec 2021 - 17 Dec 2021 5.202 CHOOBEE YEOMAN CAPITAL MANAGEMENT PTE LTD [SSH] 100 6,800 17 Dec 2021 - 17 Dec 2021 YEOMAN 3-RIGHTS VALUE ASIA FUND [SSH] 5.087 CHOOBEE 6,650 100 1 Dec 2021 - 21 Dec 2021 EMPLOYEES PROVIDENT FUND BOARD [SSH] 1,382 1,554,992 15.21 CIMB 20 Dec 2021 - 20 Dec 2021 EMPLOYEES PROVIDENT FUND BOARD [SSH] CIMB 1,553,610 1,690 15.2 17 Dec 2021 - 17 Dec 2021 EMPLOYEES PROVIDENT FUND BOARD [SSH] CIMB 15.18 209 1,551,920

Notice Period is 19 D	ecember - 25 l	December 2021				
Notice Period is 19 D	sceniber - 25 i		Bought	No. of Shares After		
Effective Change Date	Stock Name	Buyer/ Seller Name [Classification]	/ (Sold) ['000]	Trade		
23 Dec 2021 - 23 Dec 2021	CRG	DATO' SRI CHIANG FONG YEE [DIR/CEO]	Total 76	Total 249,978	% Held	
23 Dec 2021 - 23 Dec 2021	CRG	DATO' SRI CHIANG FONG YEE [SSH]	76	176,339	21.888	
20 Dec 2021 - 21 Dec 2021	CRG	DATO' SRI CHIANG FONG YEE [DIR/CEO]	61	249,902	31.018	
20 Dec 2021 - 21 Dec 2021	CRG	DATO' SRI CHIANG FONG YEE [SSH]	61	176,263	21.878	
17 Dec 2021 - 17 Dec 2021	CRG	DATO' SRI CHIANG FONG YEE [DIR/CEO]	2	249,841	31.011	
17 Dec 2021 - 17 Dec 2021	CRG	DATO' SRI CHIANG FONG YEE [SSH]	2	176,202	21.871	
15 Dec 2021 - 15 Dec 2021	DATAPRP	ENCIK NOR ADHA BIN YAHYA [DIR/CEO]	500	1,904 93,665	0.284	
21 Dec 2021 - 21 Dec 2021 22 Dec 2021 - 22 Dec 2021	DATANG	URUSHARTA JAMAAH SDN BHD [SSH] JOHOR CORPORATION [SSH]	-432	261,390	8.09 82.1	
22 Dec 2021 - 22 Dec 2021	DBHD	JLAND GROUP SDN. BHD. (FORMERLY KNOWN AS ABSOLUTE AMBIENT SDN.	-431	217,426	68.291	
21 Dec 2021 - 21 Dec 2021	DBHD	BHD.) [SSH] JOHOR CORPORATION [SSH]	52	261,389	82.1	
21 Dec 2021 - 21 Dec 2021	DBHD	JLAND GROUP SDN. BHD. (FORMERLY KNOWN AS ABSOLUTE AMBIENT SDN. BHD.) [SSH]	52	217,425	68.291	
20 Dec 2021 - 20 Dec 2021	DBHD	JOHOR CORPORATION [SSH]	70	261,338	82.084	
20 Dec 2021 - 20 Dec 2021	DBHD	JLAND GROUP SDN. BHD. (FORMERLY KNOWN AS ABSOLUTE AMBIENT SDN. BHD.) [SSH]	70	217,374	68.275	
17 Dec 2021 - 17 Dec 2021	DBHD	JOHOR CORPORATION [SSH]	356	261,268	82.062	
17 Dec 2021 - 17 Dec 2021	DBHD	JLAND GROUP SDN. BHD. (FORMERLY KNOWN AS ABSOLUTE AMBIENT SDN. BHD.) [SSH]	356	217,303	68.253	
23 Dec 2021 - 23 Dec 2021	DESTINI	DATO ROZABIL @ ROZAMUJIB BIN ABDUL RAHMAN [DIR/CEO]	70	318,441	19.142	
23 Dec 2021 - 23 Dec 2021	DESTINI	DATO' ROZABIL @ ROZAMUJIB BIN ABDUL RAHMAN [SSH]	70	318,441	19.142	
21 Dec 2021 - 21 Dec 2021	DESTINI	DATO' ROZABIL @ ROZAMUJIB BIN ABDUL RAHMAN [SSH]	101	318,371	19.138	
21 Dec 2021 - 21 Dec 2021	DESTINI	DATO ROZABIL @ ROZAMUJIB BIN ABDUL RAHMAN [DIR/CEO]	101	318,371	19.138	
23 Dec 2021 - 23 Dec 2021	DFCITY	MISS ZHANG DANDAN [SSH]	13,515	13,515	12.8	
23 Dec 2021 - 23 Dec 2021	DFCITY	SWOOEA TECHNOLOGY SDN. BHD. [SSH]	13,515	13,515	12.8	
21 Dec 2021 - 21 Dec 2021	DIALOG	EMPLOYEES PROVIDENT FUND BOARD [SSH]	2,505	733,788	13	
20 Dec 2021 - 20 Dec 2021	DIALOG	EMPLOYEES PROVIDENT FUND BOARD [SSH]	1,451	731,283	12.96	
21 Dec 2021 - 21 Dec 2021	DIALOG	KUMPULAN WANG PERSARAAN (DIPERBADANKAN) [SSH]	135	531,643	9.42	
17 Dec 2021 - 17 Dec 2021 20 Dec 2021 - 20 Dec 2021	DIALOG	EMPLOYEES PROVIDENT FUND BOARD [SSH] KUMPULAN WANG PERSARAAN (DIPERBADANKAN) [SSH]	1,947	729,833 531,508	12.93 9.42	
16 Dec 2021 - 16 Dec 2021	DIALOG	EMPLOYEES PROVIDENT FUND BOARD [SSH]	2,136	727,885	12.9	
17 Dec 2021 - 17 Dec 2021	DIALOG	KUMPULAN WANG PERSARAAN (DIPERBADANKAN) [SSH]	415	531,380	9.42	
15 Dec 2021 - 15 Dec 2021	DIALOG	EMPLOYEES PROVIDENT FUND BOARD [SSH]	879	725,749	12.86	
21 Dec 2021 - 21 Dec 2021	DNONCE	AT SYSTEMATIZATION BERHAD [SSH]	446	84,471	22.481	
20 Dec 2021 - 20 Dec 2021	DNONCE	AT SYSTEMATIZATION BERHAD [SSH]	500	84,024	22.362	
16 Dec 2021 - 16 Dec 2021	DNONCE	AT SYSTEMATIZATION BERHAD [SSH]	500	83,524	22.229	
15 Dec 2021 - 15 Dec 2021	DNONCE	AT SYSTEMATIZATION BERHAD [SSH]	345	83,024	22.096	
22 Dec 2021 - 22 Dec 2021	DOLMITE	MR HUANG JEN SOONG [DIR/CEO]	960	260,748	44.136	
22 Dec 2021 - 22 Dec 2021	DOLMITE	MR HUANG JEN SOONG [SSH]	960	260,748	44.136	
22 Dec 2021 - 22 Dec 2021	DOLMITE	MADAM YAP KOON WAH [SSH]	960	155,128	26.258	
22 Dec 2021 - 22 Dec 2021	DOLMITE	BONG SIN CONSTRUCTION COMPANY SDN BERHAD [SSH]	960	154,728	26.19	
22 Dec 2021 - 22 Dec 2021 22 Dec 2021 - 22 Dec 2021	DOLMITE	MR LEW CHOONG KEONG [DIR/CEO]	50	580 259,788	0.098 43.973	
20 Dec 2021 - 20 Dec 2021	DOLMITE	MR HUANG JEN SOONG [DIR/CEO] MR HUANG JEN SOONG [SSH]	1,000	259,788	43.973	
20 Dec 2021 - 20 Dec 2021	DOLMITE	MADAM YAP KOON WAH [SSH]	1,000	239,700	43.975	
20 Dec 2021 - 20 Dec 2021			1.000	154.168	26.095	
			1,000	154,168	26.095	
17 Dec 2021 - 20 Dec 2021	DOLMITE	BONG SIN CONSTRUCTION COMPANY SDN BERHAD [SSH] MR LEW CHOONG KEONG [DIR/CEO]	1,000 1,000 100	154,168 153,768 530	26.095 26.027 0.089	
17 Dec 2021 - 20 Dec 2021 15 Dec 2021 - 16 Dec 2021	DOLMITE	BONG SIN CONSTRUCTION COMPANY SDN BERHAD [SSH]	1,000	153,768	26.027	
	DOLMITE DOLMITE	BONG SIN CONSTRUCTION COMPANY SDN BERHAD [SSH] MR LEW CHOONG KEONG [DIR/CEO]	1,000	153,768 530	26.027	
15 Dec 2021 - 16 Dec 2021	DOLMITE DOLMITE DOLMITE	BONG SIN CONSTRUCTION COMPANY SDN BERHAD [SSH] MR LEW CHOONG KEONG [DIR/CEO] MR BALDESH SINGH A/L DALBARA SINGH [SSH]	1,000 100 -2,015	153,768 530 47,715	26.027 0.089 8.076	
15 Dec 2021 - 16 Dec 2021 15 Dec 2021 - 16 Dec 2021	DOLMITE DOLMITE DOLMITE DOLMITE	BONG SIN CONSTRUCTION COMPANY SDN BERHAD [SSH] MR LEW CHOONG KEONG [DIR/CEO] MR BALDESH SINGH A/L DALBARA SINGH [SSH] EUROWAY CONSTRUCTION SDN BHD [SSH]	1,000 100 -2,015 -2,015	153,768 530 47,715 47,714	26.027 0.089 8.076 8.076	
15 Dec 2021 - 16 Dec 2021 15 Dec 2021 - 16 Dec 2021 16 Dec 2021 - 16 Dec 2021 16 Dec 2021 - 16 Dec 2021 16 Dec 2021 - 16 Dec 2021	DOLMITE DOLMITE DOLMITE DOLMITE DOLMITE DOLMITE DOLMITE	BONG SIN CONSTRUCTION COMPANY SDN BERHAD [SSH] MR LEW CHOONG KEONG [DIR/CEO] MR BALDESH SINGH A/L DALBARA SINGH [SSH] EUROWAY CONSTRUCTION SDN BHD [SSH] HUANG JEN SOONG [DIR/CEO] MR HUANG JEN SOONG [SSH] MADAM YAP KOON WAH [SSH]	1,000 100 -2,015 -2,015 965 965 965	153,768 530 47,715 47,714 258,788 258,788 153,168	26.027 0.089 8.076 8.076 43.804 43.804 25.926	
15 Dec 2021 - 16 Dec 2021 15 Dec 2021 - 16 Dec 2021 16 Dec 2021 - 16 Dec 2021	DOLMITE DOLMITE DOLMITE DOLMITE DOLMITE DOLMITE DOLMITE DOLMITE	BONG SIN CONSTRUCTION COMPANY SDN BERHAD [SSH] MR LEW CHOONG KEONG [DIR/CEO] MR BALDESH SINGH A/L DALBARA SINGH [SSH] EUROWAY CONSTRUCTION SDN BHD [SSH] HUANG JEN SOONG [DIR/CEO] MR HUANG JEN SOONG [SSH] MADAM YAP KOON WAH [SSH] BONG SIN CONSTRUCTION COMPANY SDN BERHAD [SSH]	1,000 100 -2,015 -2,015 965 965 965 965 965	153,768 530 47,715 47,714 258,788 258,788 153,168 152,768	26.027 0.089 8.076 8.076 43.804 43.804 25.926 25.858	
15 Dec 2021 - 16 Dec 2021 15 Dec 2021 - 16 Dec 2021 16 Dec 2021 - 16 Dec 2021 20 Dec 2021 - 20 Dec 2021	DOLMITE DOLMITE DOLMITE DOLMITE DOLMITE DOLMITE DOLMITE DOLMITE DOLMITE DOLMITE	BONG SIN CONSTRUCTION COMPANY SDN BERHAD [SSH] MR LEW CHOONG KEONG [DIR/CEO] MR BALDESH SINGH A/L DALBARA SINGH [SSH] EUROWAY CONSTRUCTION SDN BHD [SSH] HUANG JEN SOONG [DIR/CEO] MR HUANG JEN SOONG [SSH] MADAM YAP KOON WAH [SSH] BONG SIN CONSTRUCTION COMPANY SDN BERHAD [SSH] EMPLOYEES PROVIDENT FUND BOARD [SSH]	1,000 100 -2,015 -2,015 965 965 965 965 965 965 965 965 965	153,768 530 47,715 47,714 258,788 258,788 153,168 152,768 82,682	26.027 0.089 8.076 43.804 43.804 25.926 25.858 8.779	
15 Dec 2021 - 16 Dec 2021 15 Dec 2021 - 16 Dec 2021 16 Dec 2021 - 16 Dec 2021 20 Dec 2021 - 20 Dec 2021 16 Dec 2021 - 16 Dec 2021	DOLMITE DOLMITE DOLMITE DOLMITE DOLMITE DOLMITE DOLMITE DOLMITE DPHARMA	BONG SIN CONSTRUCTION COMPANY SDN BERHAD [SSH] MR LEW CHOONG KEONG [DIR/CEO] MR BALDESH SINGH A/L DALBARA SINGH [SSH] EUROWAY CONSTRUCTION SDN BHD [SSH] HUANG JEN SOONG [DIR/CEO] MR HUANG JEN SOONG [DIR/CEO] MR HUANG JEN SOONG [SSH] MADAM YAP KOON WAH [SSH] BONG SIN CONSTRUCTION COMPANY SDN BERHAD [SSH] EMPLOYEES PROVIDENT FUND BOARD [SSH] PERMODALAN NASIONAL BERHAD [SSH]	1,000 100 -2,015 -2,015 965 965 965 965 965 100 100 100 100 10000	153,768 530 47,715 47,714 258,788 258,788 153,168 152,768 82,682 456,707	26.027 0.089 8.076 43.804 43.804 25.926 25.858 8.779 48.495	
15 Dec 2021 - 16 Dec 2021 15 Dec 2021 - 16 Dec 2021 16 Dec 2021 - 16 Dec 2021 20 Dec 2021 - 20 Dec 2021 16 Dec 2021 - 16 Dec 2021 16 Dec 2021 - 16 Dec 2021	DOLMITE DOLMITE DOLMITE DOLMITE DOLMITE DOLMITE DOLMITE DOLMITE DOLMITE DOLMITE DOLMITE	BONG SIN CONSTRUCTION COMPANY SDN BERHAD [SSH] MR LEW CHOONG KEONG [DIR/CEO] MR BALDESH SINGH A/L DALBARA SINGH [SSH] EUROWAY CONSTRUCTION SDN BHD [SSH] HUANG JEN SOONG [DIR/CEO] MR HUANG JEN SOONG [SSH] MADAM YAP KOON WAH [SSH] BONG SIN CONSTRUCTION COMPANY SDN BERHAD [SSH] EMPLOYEES PROVIDENT FUND BOARD [SSH] PERMODALAN NASIONAL BERHAD [SSH] YAYASAN PELABURAN BUMIPUTRA [SSH]	1,000 100 -2,015 -2,015 965 965 965 965 10,000 10,000	153,768 530 47,715 47,714 258,788 258,788 153,168 152,768 82,682 456,707 456,707	26.027 0.089 8.076 43.804 43.804 25.926 25.858 8.779 48.495	
15 Dec 2021 - 16 Dec 2021 15 Dec 2021 - 16 Dec 2021 16 Dec 2021 - 20 Dec 2021 16 Dec 2021 - 16 Dec 2021 16 Dec 2021 - 16 Dec 2021 21 Dec 2021 - 21 Dec 2021	DOLMITE DOLMITE DOLMITE DOLMITE DOLMITE DOLMITE DOLMITE DOLMITE DOLMITE DOLMITE DOLMITE DOLMARMA DPHARMA DRHACOM	BONG SIN CONSTRUCTION COMPANY SDN BERHAD [SSH] MR LEW CHOONG KEONG [DIR/CEO] MR BALDESH SINGH A/L DALBARA SINGH [SSH] EUROWAY CONSTRUCTION SDN BHD [SSH] HUANG JEN SOONG [DIR/CEO] MR HUANG JEN SOONG [SSH] MADAM YAP KOON WAH [SSH] BONG SIN CONSTRUCTION COMPANY SDN BERHAD [SSH] EMPLOYEES PROVIDENT FUND BOARD [SSH] PERMODALAN NASIONAL BERHAD [SSH] YAYASAN PELABURAN BUMIPUTRA [SSH] EMPLOYEES PROVIDENT FUND BOARD [SSH]	1,000 100 -2,015 -2,015 965 965 965 965 10,000 10,000 161	153,768 530 47,715 47,714 258,788 258,788 153,168 152,768 82,682 456,707 456,707 204,490	26.027 0.089 8.076 43.804 43.804 25.926 25.858 8.779 48.495 48.495 10.578	
15 Dec 2021 - 16 Dec 2021 15 Dec 2021 - 16 Dec 2021 16 Dec 2021 - 16 Dec 2021 20 Dec 2021 - 20 Dec 2021 16 Dec 2021 - 16 Dec 2021 21 Dec 2021 - 21 Dec 2021 20 Dec 2021 - 20 Dec 2021	DOLMITE DOLMITE DOLMITE DOLMITE DOLMITE DOLMITE DOLMITE DOLMITE DOLMITE DOLMITE DOLMITE DOLMITE DOLMITE DOLMARMA DPHARMA DPHARMA	BONG SIN CONSTRUCTION COMPANY SDN BERHAD [SSH] MR LEW CHOONG KEONG [DIR/CEO] MR BALDESH SINGH A/L DALBARA SINGH [SSH] EUROWAY CONSTRUCTION SDN BHD [SSH] HUANG JEN SOONG [DIR/CEO] MR HUANG JEN SOONG [DIR/CEO] MR HUANG JEN SOONG [SSH] BONG SIN CONSTRUCTION COMPANY SDN BERHAD [SSH] EMPLOYEES PROVIDENT FUND BOARD [SSH] PERMODALAN NASIONAL BERHAD [SSH] YAYASAN PELABURAN BUMIPUTRA [SSH] EMPLOYEES PROVIDENT FUND BOARD [SSH] EMPLOYEES PROVIDENT FUND BOARD [SSH]	1,000 100 -2,015 -2,015 965 965 965 965 400 10,000 161 74	153,768 530 47,715 47,714 258,788 258,788 153,168 152,768 82,682 456,707 204,490 204,329	26.027 0.089 8.076 43.804 43.804 25.926 25.858 8.779 48.495 48.495 10.578 10.569	
15 Dec 2021 - 16 Dec 2021 15 Dec 2021 - 16 Dec 2021 16 Dec 2021 - 16 Dec 2021 16 Dec 2021 - 16 Dec 2021 16 Dec 2021 - 16 Dec 2021 20 Dec 2021 - 20 Dec 2021 16 Dec 2021 - 16 Dec 2021 16 Dec 2021 - 21 Dec 2021 21 Dec 2021 - 21 Dec 2021 20 Dec 2021 - 20 Dec 2021 16 Dec 2021 - 16 Dec 2021 16 Dec 2021 - 16 Dec 2021	DOLMITE DOLMITE DOLMITE DOLMITE DOLMITE DOLMITE DOLMITE DOLMITE DOHARMA DPHARMA DPHARMA DRHCOM DRBHCOM	BONG SIN CONSTRUCTION COMPANY SDN BERHAD [SSH] MR LEW CHOONG KEONG [DIR/CEO] MR BALDESH SINGH A/L DALBARA SINGH [SSH] EUROWAY CONSTRUCTION SDN BHD [SSH] HUANG JEN SOONG [DIR/CEO] MR HUANG JEN SOONG [SSH] MADAM YAP KOON WAH [SSH] BONG SIN CONSTRUCTION COMPANY SDN BERHAD [SSH] EMPLOYEES PROVIDENT FUND BOARD [SSH] PERMODALAN NASIONAL BERHAD [SSH] YAYASAN PELABURAN BUMIPUTRA [SSH] EMPLOYEES PROVIDENT FUND BOARD [SSH] EMPLOYEES PROVIDENT FUND BOARD [SSH] EMPLOYEES PROVIDENT FUND BOARD [SSH] EMPLOYEES PROVIDENT FUND BOARD [SSH]	1,000 100 -2,015 -2,015 965 965 965 10,000 10,000 161 74 125	153,768 530 47,715 47,714 258,788 258,788 153,168 152,768 82,682 456,707 456,707 204,490 204,329 203,756	26.027 0.089 8.076 43.804 43.804 25.926 25.858 8.779 48.495 10.578 10.578 10.569 10.54	
15 Dec 2021 - 16 Dec 2021 15 Dec 2021 - 16 Dec 2021 16 Dec 2021 - 16 Dec 2021 20 Dec 2021 - 20 Dec 2021 16 Dec 2021 - 16 Dec 2021 21 Dec 2021 - 21 Dec 2021 20 Dec 2021 - 20 Dec 2021	DOLMITE DOLMITE DOLMITE DOLMITE DOLMITE DOLMITE DOLMITE DOLMITE DOLMITE DOLMITE DOLMITE DOLMITE DOLMITE DOLMARMA DPHARMA DPHARMA	BONG SIN CONSTRUCTION COMPANY SDN BERHAD [SSH] MR LEW CHOONG KEONG [DIR/CEO] MR BALDESH SINGH A/L DALBARA SINGH [SSH] EUROWAY CONSTRUCTION SDN BHD [SSH] HUANG JEN SOONG [DIR/CEO] MR HUANG JEN SOONG [DIR/CEO] MR HUANG JEN SOONG [SSH] BONG SIN CONSTRUCTION COMPANY SDN BERHAD [SSH] EMPLOYEES PROVIDENT FUND BOARD [SSH] PERMODALAN NASIONAL BERHAD [SSH] YAYASAN PELABURAN BUMIPUTRA [SSH] EMPLOYEES PROVIDENT FUND BOARD [SSH] EMPLOYEES PROVIDENT FUND BOARD [SSH]	1,000 100 -2,015 -2,015 965 965 965 965 400 10,000 161 74	153,768 530 47,715 47,714 258,788 258,788 153,168 152,768 82,682 456,707 204,490 204,329	26.027 0.089 8.076 43.804 43.804 25.926 25.858 8.779 48.495 48.495 10.578 10.569	
15 Dec 2021 - 16 Dec 2021 15 Dec 2021 - 16 Dec 2021 16 Dec 2021 - 16 Dec 2021 16 Dec 2021 - 16 Dec 2021 16 Dec 2021 - 16 Dec 2021 20 Dec 2021 - 20 Dec 2021 16 Dec 2021 - 21 Dec 2021 21 Dec 2021 - 21 Dec 2021 20 Dec 2021 - 20 Dec 2021 16 Dec 2021 - 15 Dec 2021 15 Dec 2021 - 15 Dec 2021	DOLMITE DOLMITE DOLMITE DOLMITE DOLMITE DOLMITE DOLMITE DOLMITE DOHARMA DPHARMA DPHARMA DPHARMA DRBHCOM DRBHCOM	BONG SIN CONSTRUCTION COMPANY SDN BERHAD [SSH] MR LEW CHOONG KEONG [DIR/CEO] MR BALDESH SINGH A/L DALBARA SINGH [SSH] EUROWAY CONSTRUCTION SDN BHD [SSH] HUANG JEN SOONG [DIR/CEO] MR HUANG JEN SOONG [SSH] MADAM YAP KOON WAH [SSH] BONG SIN CONSTRUCTION COMPANY SDN BERHAD [SSH] EMPLOYEES PROVIDENT FUND BOARD [SSH] PERMODALAN NASIONAL BERHAD [SSH] PERMODALAN NASIONAL BERHAD [SSH] EMPLOYEES PROVIDENT FUND BOARD [SSH]	1,000 100 -2,015 -2,015 965 965 965 965 10,000 10,000 10,000 161 74 125 30	153,768 530 47,715 47,714 258,788 258,788 153,168 152,768 82,682 456,707 456,707 204,490 204,329 203,756 203,631	26.027 0.089 8.076 43.804 43.804 25.926 25.858 8.779 48.495 10.578 10.578 10.569 10.54 10.53	
15 Dec 2021 - 16 Dec 2021 15 Dec 2021 - 16 Dec 2021 16 Dec 2021 - 16 Dec 2021 16 Dec 2021 - 16 Dec 2021 16 Dec 2021 - 16 Dec 2021 20 Dec 2021 - 20 Dec 2021 16 Dec 2021 - 16 Dec 2021 21 Dec 2021 - 21 Dec 2021 20 Dec 2021 - 20 Dec 2021 21 Dec 2021 - 21 Dec 2021 20 Dec 2021 - 16 Dec 2021 15 Dec 2021 - 15 Dec 2021 16 Dec 2021 - 16 Dec 2021	DOLMITE DOLMITE DOLMITE DOLMITE DOLMITE DOLMITE DOLMITE DOLMITE DOLMITE DPHARMA DPHARMA DPHARMA DPHARMA DRBHCOM DRBHCOM DRBHCOM DRBHCOM	BONG SIN CONSTRUCTION COMPANY SDN BERHAD [SSH] MR LEW CHOONG KEONG [DIR/CEO] MR BALDESH SINGH A/L DALBARA SINGH [SSH] EUROWAY CONSTRUCTION SDN BHD [SSH] HUANG JEN SOONG [DIR/CEO] MR HUANG JEN SOONG [SSH] MADAM YAP KOON WAH [SSH] BONG SIN CONSTRUCTION COMPANY SDN BERHAD [SSH] EMPLOYEES PROVIDENT FUND BOARD [SSH] PERMODALAN NASIONAL BERHAD [SSH] EMPLOYEES PROVIDENT FUND BOARD [SSH]	1,000 100 -2,015 -2,015 965 965 965 10,000 10,000 161 74 125 30 192	153,768 530 47,715 47,714 258,788 258,788 153,168 152,768 82,682 456,707 204,490 204,329 203,756 203,631 248,032	26.027 0.089 8.076 4.3.804 25.926 25.858 8.779 48.495 48.495 10.578 10.569 10.54 10.533 8.642	
15 Dec 2021 - 16 Dec 2021 15 Dec 2021 - 16 Dec 2021 16 Dec 2021 - 16 Dec 2021 16 Dec 2021 - 16 Dec 2021 16 Dec 2021 - 16 Dec 2021 20 Dec 2021 - 20 Dec 2021 16 Dec 2021 - 16 Dec 2021 16 Dec 2021 - 21 Dec 2021 20 Dec 2021 - 20 Dec 2021 16 Dec 2021 - 16 Dec 2021 15 Dec 2021 - 15 Dec 2021 15 Dec 2021 - 15 Dec 2021 16 Dec 2021 - 16 Dec 2021 16 Dec 2021 - 21 Dec 2021 20 Dec 2021 - 21 Dec 2021	DOLMITE DOLMITE DOLMITE DOLMITE DOLMITE DOLMITE DOLMITE DOLMITE DOLMITE DOHARMA DPHARMA DPHARMA DPHARMA DPHARMA DPHARMA DPHARMA DPHARMA DPHARMA DPHARMA DPHARMA DPHARMA DPHARMA DPHARMA	BONG SIN CONSTRUCTION COMPANY SDN BERHAD [SSH] MR LEW CHOONG KEONG [DIR/CEO] MR BALDESH SINGH A/L DALBARA SINGH [SSH] EUROWAY CONSTRUCTION SDN BHD [SSH] HUANG JEN SOONG [DIR/CEO] MR HUANG JEN SOONG [SSH] MADAM YAP KOON WAH [SSH] BONG SIN CONSTRUCTION COMPANY SDN BERHAD [SSH] EMPLOYEES PROVIDENT FUND BOARD [SSH] PERMODALAN NASIONAL BERHAD [SSH] EMPLOYEES PROVIDENT FUND BOARD [SSH] WONG SER YIAN [SSH]	1,000 100 -2,015 -2,015 965 965 965 10,000 10,000 161 74 125 30 192 -16	153,768 530 47,715 47,714 258,788 258,788 153,168 152,768 82,682 456,707 204,329 203,756 203,631 248,032 26,673	26.027 0.089 8.076 4.3.804 25.926 25.858 8.779 48.495 48.495 10.578 10.569 10.54 10.533 8.642 5.045	
15 Dec 2021 - 16 Dec 2021 15 Dec 2021 - 16 Dec 2021 16 Dec 2021 - 16 Dec 2021 16 Dec 2021 - 16 Dec 2021 16 Dec 2021 - 16 Dec 2021 20 Dec 2021 - 16 Dec 2021 16 Dec 2021 - 16 Dec 2021 16 Dec 2021 - 16 Dec 2021 20 Dec 2021 - 20 Dec 2021 15 Dec 2021 - 16 Dec 2021 15 Dec 2021 - 15 Dec 2021 15 Dec 2021 - 16 Dec 2021 20 Dec 2021 - 16 Dec 2021 20 Dec 2021 - 21 Dec 2021 20 Dec 2021 - 23 Dec 2021 20 Dec 2021 - 23 Dec 2021	DOLMITE DOLMITE DOLMITE DOLMITE DOLMITE DOLMITE DOLMITE DOLMITE DOLMITE DOLMITE DOHARMA DPHARMA DPHARMA DPHARMA DPHARMA DPHARMA DBHCOM DPBHCOM DBBHCOM DBBHCOM DSONIC DUFU ECOFIRS	BONG SIN CONSTRUCTION COMPANY SDN BERHAD [SSH] MR LEW CHOONG KEONG [DIR/CEO] MR BALDESH SINGH A/L DALBARA SINGH [SSH] EUROWAY CONSTRUCTION SDN BHD [SSH] HUANG JEN SOONG [DIR/CEO] MR HUANG JEN SOONG [SSH] MADAM YAP KOON WAH [SSH] BONG SIN CONSTRUCTION COMPANY SDN BERHAD [SSH] EMPLOYEES PROVIDENT FUND BOARD [SSH] PERMODALAN NASIONAL BERHAD [SSH] EMPLOYEES PROVIDENT FUND BOARD [SSH] URUSHARTA JAMAAH SDN. BHD. [SSH] WONG SER YIAN [SSH] DATO' TIONG KWING HEE [DIR/CEO]	1,000 100 -2,015 -2,015 965 965 965 400 10,000 161 74 30 192 -16 -198	153,768 530 47,715 47,714 258,788 258,788 153,168 152,768 82,682 456,707 456,707 204,329 204,329 203,756 203,631 248,032 26,673 121,561	26.027 0.089 8.076 43.804 43.804 25.926 25.858 8.779 48.495 10.578 10.578 10.559 10.54 10.533 8.642 5.045	
15 Dec 2021 - 16 Dec 2021 15 Dec 2021 - 16 Dec 2021 16 Dec 2021 - 10 Dec 2021 20 Dec 2021 - 20 Dec 2021 16 Dec 2021 - 16 Dec 2021 15 Dec 2021 - 15 Dec 2021 15 Dec 2021 - 16 Dec 2021 16 Dec 2021 - 16 Dec 2021 20 Dec 2021 - 20 Dec 2021 20 Dec 2021 - 21 Dec 2021 20 Dec 2021 - 21 Dec 2021 20 Dec 2021 - 21 Dec 2021 20 Dec 2021 - 23 Dec 2021 22 Dec 2021 - 23 Dec 2021 22 Dec 2021 - 23 Dec 2021	DOLMITE DOLMIT	BONG SIN CONSTRUCTION COMPANY SDN BERHAD [SSH] MR LEW CHOONG KEONG [DIR/CEO] MR BALDESH SINGH A/L DALBARA SINGH [SSH] EUROWAY CONSTRUCTION SDN BHD [SSH] HUANG JEN SOONG [DIR/CEO] MR HUANG JEN SOONG [SSH] MADAM YAP KOON WAH [SSH] BONG SIN CONSTRUCTION COMPANY SDN BERHAD [SSH] EMPLOYEES PROVIDENT FUND BOARD [SSH] PERMODALAN NASIONAL BERHAD [SSH] EMPLOYEES PROVIDENT FUND BOARD [SSH] WONG SER YIAN [SSH] DATO' TIONG KWING HEE [DIR/CEO] DATO' TIONG KWING HEE [SSH]	1,000 100 -2,015 -2,015 965 965 965 400 10,000 161 74 125 30 192 -16 -198	153,768 530 47,715 47,714 258,788 258,788 153,168 82,682 456,707 204,490 204,329 203,756 203,631 203,631 203,631 203,631 21,561 121,561	26.027 0.089 8.076 43.804 43.804 25.926 25.858 8.779 48.495 10.578 10.578 10.579 10.54 10.533 8.642 5.045 10.445	
15 Dec 2021 - 16 Dec 2021 15 Dec 2021 - 16 Dec 2021 16 Dec 2021 - 16 Dec 2021 16 Dec 2021 - 16 Dec 2021 16 Dec 2021 - 16 Dec 2021 20 Dec 2021 - 20 Dec 2021 16 Dec 2021 - 20 Dec 2021 21 Dec 2021 - 21 Dec 2021 21 Dec 2021 - 21 Dec 2021 16 Dec 2021 - 16 Dec 2021 15 Dec 2021 - 15 Dec 2021 16 Dec 2021 - 16 Dec 2021 20 Dec 2021 - 23 Dec 2021 22 Dec 2021 - 23 Dec 2021 21 Dec 2021 - 21 Dec 2021	DOLMITE DOLMITE DOLMITE DOLMITE DOLMITE DOLMITE DOLMITE DOLMITE DOLMITE DOLMITE DOHARMA DPHARMA DPHARMA DPHARMA DPHARMA DRBHCOM DRBHCOM DRBHCOM DRBHCOM DRBHCOM DRBHCOM DRBHCOM DRBHCOM ECOFIRS ECOFIRS ECOFIRS	BONG SIN CONSTRUCTION COMPANY SDN BERHAD [SSH] MR LEW CHOONG KEONG [DIR/CEO] MR BALDESH SINGH A/L DALBARA SINGH [SSH] EUROWAY CONSTRUCTION SDN BHD [SSH] HUANG JEN SOONG [DIR/CEO] MR HUANG JEN SOONG [SSH] MADAM YAP KOON WAH [SSH] BONG SIN CONSTRUCTION COMPANY SDN BERHAD [SSH] EMPLOYES PROVIDENT FUND BOARD [SSH] PERMODALAN NASIONAL BERHAD [SSH] YAYASAN PELABURAN BUMIPUTRA [SSH] EMPLOYEES PROVIDENT FUND BOARD [SSH] DATO'TONG KWING HEE [DIR/CEO] DATO'TIONG KWING HEE [DIR/CEO] DATO'TIONG KWING HEE [SSH] MR TAN YOU TIONG [SSH]	1,000 100 -2,015 -2,015 965 965 965 965 400 10,000 161 74 125 30 192 -16 -198 -100 -100 -3,500	153,768 530 47,715 47,714 258,788 153,168 152,768 456,707 204,490 204,329 203,756 203,631 248,032 26,673 121,561 121,551 121,555 121,758 205,794	26.027 0.089 8.076 4.3.804 4.3.804 25.926 25.858 8.779 4.8.495 10.578 10.578 10.569 10.544 10.533 8.642 5.045 10.445 10.445 11.03	
15 Dec 2021 - 16 Dec 2021 15 Dec 2021 - 16 Dec 2021 16 Dec 2021 - 16 Dec 2021 20 Dec 2021 - 20 Dec 2021 21 Dec 2021 - 20 Dec 2021 21 Dec 2021 - 20 Dec 2021 20 Dec 2021 - 20 Dec 2021 16 Dec 2021 - 16 Dec 2021 16 Dec 2021 - 16 Dec 2021 20 Dec 2021 - 21 Dec 2021 20 Dec 2021 - 21 Dec 2021 20 Dec 2021 - 23 Dec 2021 22 Dec 2021 - 23 Dec 2021 21 Dec 2021 - 21 Dec 2021 21 Dec 2021 - 17 Dec 2021 17 Dec 2021 - 17 Dec 2021	DOLMITE DOLMITE DOLMITE DOLMITE DOLMITE DOLMITE DOLMITE DOLMITE DOLMITE DOLMITE DOLMITE DOLMITE DOHARMA DPHARMA DPHARMA DPHARMA DPHARMA DPHARMA DRBHCOM DRBHCOM DRBHCOM DRBHCOM DRBHCOM DRBHCOM DRBHCOM ECOFIRS ECOFIRS ECOFIRS	BONG SIN CONSTRUCTION COMPANY SDN BERHAD [SSH] MR LEW CHOONG KEONG [DIR/CEO] MR BALDESH SINGH A/L DALBARA SINGH [SSH] EUROWAY CONSTRUCTION SDN BHD [SSH] HUANG JEN SOONG [DIR/CEO] MR HUANG JEN SOONG [SSH] MADAM YAP KOON WAH [SSH] BONG SIN CONSTRUCTION COMPANY SDN BERHAD [SSH] EMPLOYEES PROVIDENT FUND BOARD [SSH] PERMODALAN NASIONAL BERHAD [SSH] PERMODALAN NASIONAL BERHAD [SSH] EMPLOYEES PROVIDENT FUND BOARD [SSH] DATO'TIONG KWING HEE [DIR/CEO] DATO'TIONG KWING HEE [DIR/CEO] DATO'TIONG KWING HEE [SSH] MR TAN YOU TIONG [SSH] MADAM YEOH SIOK CHOO [SSH]	1,000 100 -2,015 -2,015 965 965 965 965 10,000 10,000 10,000 161 74 125 30 192 -16 -198 -100 -3,500	153,768 530 47,715 47,714 258,788 258,788 153,168 152,768 268,262 456,707 204,490 204,329 203,756 203,631 248,032 26,673 121,561 121,561 121,551 121,551 121,758 121,758	26.027 0.089 8.076 4.3.804 4.3.804 25.926 25.858 8.779 4.8.495 10.578 10.578 10.569 10.54 10.533 8.642 5.045 10.445 10.445 11.03 11.03	
15 Dec 2021 - 16 Dec 2021 15 Dec 2021 - 16 Dec 2021 16 Dec 2021 - 16 Dec 2021 20 Dec 2021 - 20 Dec 2021 21 Dec 2021 - 20 Dec 2021 20 Dec 2021 - 20 Dec 2021 16 Dec 2021 - 16 Dec 2021 16 Dec 2021 - 16 Dec 2021 16 Dec 2021 - 16 Dec 2021 20 Dec 2021 - 20 Dec 2021 20 Dec 2021 - 21 Dec 2021 22 Dec 2021 - 23 Dec 2021 22 Dec 2021 - 23 Dec 2021 21 Dec 2021 - 21 Dec 2021 21 Dec 2021 - 21 Dec 2021 22 Dec 2021 - 21 Dec 2021 21 Dec 2021 - 21 Dec 2021 21 Dec 2021 - 21 Dec 2021 21 Dec 2021 - 17 Dec 2021 17 Dec 2021 - 17 Dec 2021 17 Dec 2021 - 17 Dec 2021 17 Dec 2021 - 20 Dec 2021	DOLMITE DOLMITE DOLMITE DOLMITE DOLMITE DOLMITE DOLMITE DOLMITE DOLMITE DOLMITE DOLMITE DOLMITE DOLMITE DOHARMA DPHARM	BONG SIN CONSTRUCTION COMPANY SDN BERHAD [SSH] MR LEW CHOONG KEONG [DIR/CEO] MR BALDESH SINGH A/L DALBARA SINGH [SSH] EUROWAY CONSTRUCTION SDN BHD [SSH] HUANG JEN SOONG [DIR/CEO] MR HUANG JEN SOONG [SSH] MADAM YAP KOON WAH [SSH] BONG SIN CONSTRUCTION COMPANY SDN BERHAD [SSH] EMPLOYEES PROVIDENT FUND BOARD [SSH] PERMODALAN NASIONAL BERHAD [SSH] EMPLOYEES PROVIDENT FUND BOARD [SSH] DATO' TIONG KWING HEE [DIR/CEO] DATO' TIONG KWING HEE [SSH] MADAM YEOH SIOK CHOO [SSH] MADAM YEOH SIOK CHOO [SSH] MADAM YEOH SIOK CHOO [SSH]	1,000 100 -2,015 -65 965 965 965 10,000 10,000 10,000 10,000 161 74 125 30 192 -16 -198 -100 -3,500 -3,500 -253	153,768 530 47,715 47,714 258,788 258,788 258,788 153,168 152,768 82,682 456,707 204,490 204,329 203,756 203,631 248,032 26,673 121,561 121,558 121,758 121,758 121,758	26.027 0.089 8.076 4.3.804 4.3.804 2.5.858 8.779 4.8.495 10.578 10.569 10.54 10.533 8.642 5.045 10.445 10.445 11.03 11.03 11.03	
15 Dec 2021 - 16 Dec 2021 15 Dec 2021 - 16 Dec 2021 16 Dec 2021 - 16 Dec 2021 16 Dec 2021 - 16 Dec 2021 16 Dec 2021 - 16 Dec 2021 20 Dec 2021 - 20 Dec 2021 16 Dec 2021 - 20 Dec 2021 21 Dec 2021 - 21 Dec 2021 20 Dec 2021 - 21 Dec 2021 16 Dec 2021 - 16 Dec 2021 16 Dec 2021 - 16 Dec 2021 16 Dec 2021 - 17 Dec 2021 20 Dec 2021 - 21 Dec 2021 20 Dec 2021 - 21 Dec 2021 21 Dec 2021 - 21 Dec 2021 22 Dec 2021 - 23 Dec 2021 21 Dec 2021 - 21 Dec 2021 21 Dec 2021 - 17 Dec 2021 17 Dec 2021 - 17 Dec 2021 17 Dec 2021 - 20 Dec 2021	DOLMITE DOLMITE DOLMITE DOLMITE DOLMITE DOLMITE DOLMITE DOLMITE DOLMITE DOLMITE DOLMITE DOLMITE DOHARMA DPHARM	BONG SIN CONSTRUCTION COMPANY SDN BERHAD [SSH] MR LEW CHOONG KEONG [DIR/CEO] MR BALDESH SINGH A/L DALBARA SINGH [SSH] EUROWAY CONSTRUCTION SDN BHD [SSH] HUANG JEN SOONG [DIR/CEO] MR HUANG JEN SOONG [SSH] MADAM YAP KOON WAH [SSH] BONG SIN CONSTRUCTION COMPANY SDN BERHAD [SSH] EMPLOYEES PROVIDENT FUND BOARD [SSH] PERMODALAN NASIONAL BERHAD [SSH] PERMODALAN NASIONAL BERHAD [SSH] EMPLOYEES PROVIDENT FUND BOARD [SSH] MONG SER YIAN [SSH] DATO' TIONG KWING HEE [DIR/CEO] DATO' TIONG KWING HEE [SSH] MADAM YEOH SIOK CHOO [SSH] MADAM YEOH SIOK CHOO [SSH] DATO' TIONG KWING HEE [SSH] MADAM YEOH SIOK CHOO [SSH] DATO' TIONG KWING HEE [SSH]	1,000 100 -2,015 -2,015 965 965 965 965 960 10,000 10,000 10,000 161 74 125 30 192 -16 -198 -100 -100 -3,500 -23,500 -253	153,768 530 47,715 47,714 258,788 258,788 258,788 153,168 152,768 82,682 455,707 204,490 204,329 203,756 203,631 248,032 26,673 121,561 121,556 121,556 121,758 205,794 100,794 100,794 121,858 121,858	26.027 0.089 8.076 4.3.804 4.3.804 25.926 25.858 8.779 48.495 48.495 10.578 10.569 10.54 10.533 8.642 5.045 10.445 10.445 11.03 11.03 11.03 11.039 11.039	
15 Dec 2021 - 16 Dec 2021 15 Dec 2021 - 16 Dec 2021 16 Dec 2021 - 16 Dec 2021 16 Dec 2021 - 16 Dec 2021 16 Dec 2021 - 16 Dec 2021 20 Dec 2021 - 20 Dec 2021 16 Dec 2021 - 20 Dec 2021 16 Dec 2021 - 16 Dec 2021 20 Dec 2021 - 21 Dec 2021 20 Dec 2021 - 21 Dec 2021 15 Dec 2021 - 16 Dec 2021 16 Dec 2021 - 16 Dec 2021 20 Dec 2021 - 21 Dec 2021 20 Dec 2021 - 21 Dec 2021 20 Dec 2021 - 23 Dec 2021 21 Dec 2021 - 23 Dec 2021 21 Dec 2021 - 21 Dec 2021 17 Dec 2021 - 17 Dec 2021 17 Dec 2021 - 17 Dec 2021 17 Dec 2021 - 20 Dec 2021 17 Dec 2021 - 00 Dec 2021	DOLMITE DOLMIT	BONG SIN CONSTRUCTION COMPANY SDN BERHAD [SSH] MR LEW CHOONG KEONG [DIR/CEO] MR BALDESH SINGH A/L DALBARA SINGH [SSH] EUROWAY CONSTRUCTION SDN BHD [SSH] HUANG JEN SOONG [DIR/CEO] MR HUANG JEN SOONG [SSH] MADAM YAP KOON WAH [SSH] BONG SIN CONSTRUCTION COMPANY SDN BERHAD [SSH] EMPLOYEES PROVIDENT FUND BOARD [SSH] PERMODALAN NASIONAL BERHAD [SSH] EMPLOYEES PROVIDENT FUND BOARD [SSH] DATO' TIONG KWING HEE [DIR/CEO] DATO' TIONG KWING HEE [SSH] MR TAN YOU TIONG [SSH] MR TAN YOU TIONG [SSH] DATO' TIONG KWING HEE [SSH]	1,000 100 100 2,015 965 965 965 400 10,000 10,000 10,000 161 74 30 192 -16 -198 -100 -3,500 -3,500 -253 -253 -1,750	153,768 530 47,715 47,714 258,788 258,788 153,168 82,682 456,707 204,490 204,399 203,756 203,631 248,032 26,673 121,561 121,581 121,758 121,758 121,758 121,758 121,858 900	26.027 0.089 8.076 8.076 43.804 43.804 25.926 25.858 8.779 48.495 10.578 10.578 10.569 10.543 10.543 10.445 10.445 10.445 11.03 18.643 9.131 11.039 0.213	
15 Dec 2021 - 16 Dec 2021 15 Dec 2021 - 16 Dec 2021 16 Dec 2021 - 10 Dec 2021 16 Dec 2021 - 20 Dec 2021 16 Dec 2021 - 10 Dec 2021 20 Dec 2021 - 20 Dec 2021 16 Dec 2021 - 16 Dec 2021 16 Dec 2021 - 16 Dec 2021 16 Dec 2021 - 16 Dec 2021 16 Dec 2021 - 10 Dec 2021 20 Dec 2021 - 20 Dec 2021 20 Dec 2021 - 21 Dec 2021 20 Dec 2021 - 21 Dec 2021 21 Dec 2021 - 21 Dec 2021 22 Dec 2021 - 23 Dec 2021 21 Dec 2021 - 17 Dec 2021 21 Dec 2021 - 17 Dec 2021 17 Dec 2021 - 17 Dec 2021 17 Dec 2021 - 00 Dec 2021 17 Dec 2021 - 20 Dec 2021 17 Dec 2021 - 20 Dec 2021	DOLMITE DOLMINE DORHCOM DRBHCOM DRSONIC DUFU ECOFIRS ECOFIRS ECOFIRS ECOFIRS-WD ECOFIRS-WD	BONG SIN CONSTRUCTION COMPANY SDN BERHAD [SSH] MR LEW CHOONG KEONG [DIR/CEO] MR BALDESH SINGH A/L DALBARA SINGH [SSH] EUROWAY CONSTRUCTION SDN BHD [SSH] HUANG JEN SOONG [DIR/CEO] MR HUANG JEN SOONG [SSH] MADAM YAP KOON WAH [SSH] BONG SIN CONSTRUCTION COMPANY SDN BERHAD [SSH] EMPLOYEES PROVIDENT FUND BOARD [SSH] PERMODALAN NASIONAL BERHAD [SSH] EMPLOYEES PROVIDENT FUND BOARD [SSH] DATO' TIONG KWING HEE [DIR/CEO] DATO' TIONG KWING HEE [SSH] MADAM YEOH SIOK CHOO [SSH] MADAM YEOH SIOK CHOO [SSH] DATO' TIONG KWING HEE [1,000 100 100 -2,015 965 965 400 10,000 10,000 10,000 161 74 125 30 192 -16 -198 -100 -3,500 -253 -253 -253 -1,750 844	153,768 530 47,715 47,714 258,788 258,788 153,168 152,768 82,682 456,707 204,490 204,390 204,390 203,756 203,631 121,561 121,561 121,558 121,758 121,758 121,758 121,758 121,858 121,858 900 28,530	26.027 0.089 8.076 8.076 4.3.804 25.926 25.858 8.779 48.495 10.578 10.578 10.578 10.549 10.54 10.545 10.445 10.445 10.445 10.445 11.03 11.03 9.131 11.039 0.213	
15 Dec 2021 - 16 Dec 2021 15 Dec 2021 - 16 Dec 2021 16 Dec 2021 - 16 Dec 2021 16 Dec 2021 - 16 Dec 2021 16 Dec 2021 - 16 Dec 2021 20 Dec 2021 - 20 Dec 2021 16 Dec 2021 - 16 Dec 2021 16 Dec 2021 - 16 Dec 2021 17 Dec 2021 - 20 Dec 2021 16 Dec 2021 - 20 Dec 2021 16 Dec 2021 - 20 Dec 2021 16 Dec 2021 - 21 Dec 2021 16 Dec 2021 - 21 Dec 2021 16 Dec 2021 - 21 Dec 2021 20 Dec 2021 - 23 Dec 2021 20 Dec 2021 - 23 Dec 2021 21 Dec 2021 - 21 Dec 2021 17 Dec 2021 - 17 Dec 2021 17 Dec 2021 - 20 Dec 2021 21 Dec 2021 - 20 Dec	DOLMITE DOHARMA DPHARMA DRBHCOM DRBHCOM DRBHCOM DSONIC DUFU ECOFIRS ECOFIRS-WD ECOFIRS-WD	BONG SIN CONSTRUCTION COMPANY SDN BERHAD [SSH] MR LEW CHOONG KEONG [DIR/CEO] MR BALDESH SINGH A/L DALBARA SINGH [SSH] EUROWAY CONSTRUCTION SDN BHD [SSH] HUANG JEN SOONG [DIR/CEO] MR HUANG JEN SOONG [SSH] MADAM YAP KOON WAH [SSH] BONG SIN CONSTRUCTION COMPANY SDN BERHAD [SSH] EMPLOYEES PROVIDENT FUND BOARD [SSH] PERMODALAN NASIONAL BERHAD [SSH] EMPLOYEES PROVIDENT FUND BOARD [SSH] DATO' TIONG KWING HEE [DIR/CEO] DATO' TIONG KWING HEE [SSH] MADAM YEOH SIOK CHOO [SSH] DATO' TIONG KWING HEE [SSH] MADAM YEOH SIOK CHOO [SSH] DATO' TIONG KWING HEE [DIR/CEO] DATO' TIONG KWING HEE [DIR/CEO]	1,000 100 100 -2,015 965 965 400 10,000 10,000 10,000 161 74 125 30 192 -16 -198 -100 -3,500 -253 -1,750 844 287	153,768 530 47,715 47,714 258,788 258,788 153,168 153,168 152,768 82,682 456,707 204,490 204,329 203,756 203,631 248,032 248,032 248,032 248,032 248,032 248,032 248,032 248,032 21,561 121,558 121,758 121,758 121,758 121,858 900 28,530 127,506	26.027 0.089 8.076 8.076 4.3.804 25.926 25.858 8.779 48.495 10.578 10.578 10.578 10.569 10.543 8.642 5.045 10.445 10.445 10.445 11.03 18.643 9.131 11.039 1.1.039 0.213 6.738 8.995	
15 Dec 2021 - 16 Dec 2021 15 Dec 2021 - 16 Dec 2021 16 Dec 2021 - 16 Dec 2021 16 Dec 2021 - 16 Dec 2021 16 Dec 2021 - 16 Dec 2021 20 Dec 2021 - 20 Dec 2021 16 Dec 2021 - 20 Dec 2021 16 Dec 2021 - 21 Dec 2021 20 Dec 2021 - 20 Dec 2021 20 Dec 2021 - 20 Dec 2021 16 Dec 2021 - 16 Dec 2021 16 Dec 2021 - 16 Dec 2021 16 Dec 2021 - 16 Dec 2021 20 Dec 2021 - 21 Dec 2021 22 Dec 2021 - 23 Dec 2021 22 Dec 2021 - 23 Dec 2021 21 Dec 2021 - 21 Dec 2021 21 Dec 2021 - 21 Dec 2021 21 Dec 2021 - 21 Dec 2021 21 Dec 2021 - 17 Dec 2021 17 Dec 2021 - 17 Dec 2021 17 Dec 2021 - 02 Dec	DOLMITE DOLMITE DOLMITE DOLMITE DOLMITE DOLMITE DOLMITE DOLMITE DOLMITE DOLMITE DOLMITE DOLMITE DOHARMA DPHARMA DPHARMA DPHARMA DPHARMA DPHARMA DPHARMA DRBHCOM DRBHCOM DRBHCOM DRBHCOM DRBHCOM DRBHCOM DRBHCOM DRBHCOM ECOFIRS ECOFIRS ECOFIRS ECOFIRS ECOFIRS ECOFIRS ECOFIRS ECOFIRS ECOFIRS ECOFIRS ECOFIRS ECOFIRS ECOFIRS	BONG SIN CONSTRUCTION COMPANY SDN BERHAD [SSH] MR LEW CHOONG KEONG [DIR/CEO] MR BALDESH SINGH A/L DALBARA SINGH [SSH] EUROWAY CONSTRUCTION SDN BHD [SSH] HUANG JEN SOONG [DIR/CEO] MR HUANG JEN SOONG [SSH] MADAM YAP KOON WAH [SSH] BONG SIN CONSTRUCTION COMPANY SDN BERHAD [SSH] EMPLOYEES PROVIDENT FUND BOARD [SSH] PERMODALAN NASIONAL BERHAD [SSH] PERMODALAN NASIONAL BERHAD [SSH] EMPLOYEES PROVIDENT FUND BOARD [SSH] DATO'TIONG KWING HEE [DIR/CEO] DATO'TIONG KWING HEE [SSH] MADAM YEOH SIOK CHOO [SSH] DATO'TIONG KWING HEE [SSH] MADAM YEOH SIOK CHOO [SSH] DATO'TIONG KWING HEE [DIR/CEO] DATO'TIONG KWING HEE [DI	1,000 100 100 -2,015 965 965 965 965 965 965 10,000 10,000 161 74 125 30 192 -16 -198 -100 -3,500 -253 -253 -1,750 844 287	153,768 530 47,715 47,714 258,788 258,788 153,168 153,168 152,768 82,682 456,707 204,490 204,329 203,756 203,631 248,032 203,756 121,561 121,558 121,758 1	26.027 0.089 8.076 4.3.804 25.926 25.828 8.779 48.495 10.578 10.578 10.569 10.54 10.533 8.642 5.045 10.445 11.03 11.03 11.03 11.03 11.039 11.039 0.213 6.738 8.995	
15 Dec 2021 - 16 Dec 2021 15 Dec 2021 - 16 Dec 2021 16 Dec 2021 - 16 Dec 2021 17 Dec 2021 - 20 Dec 2021 16 Dec 2021 - 20 Dec 2021 16 Dec 2021 - 16 Dec 2021 16 Dec 2021 - 16 Dec 2021 16 Dec 2021 - 21 Dec 2021 16 Dec 2021 - 21 Dec 2021 20 Dec 2021 - 23 Dec 2021 20 Dec 2021 - 23 Dec 2021 21 Dec 2021 - 21 Dec 2021 22 Dec 2021 - 23 Dec 2021 21 Dec 2021 - 21 Dec 2021 21 Dec 2021 - 21 Dec 2021 21 Dec 2021 - 17 Dec 2021 17 Dec 2021 - 10 Dec 2021 17 Dec 2021 - 20 Dec 2021 21 Dec 2021 - 20 Dec 2021 21 Dec 2021 - 21 Dec 2021 21 Dec 2021 - 20 Dec 2021 21 Dec 2021 - 20 Dec 2021 21 Dec 2021 - 21 Dec 2021 21 Dec 2021 - 21 Dec 2021 21 Dec 2021 - 20 Dec 2021 21 Dec 2021 - 21 Dec 2021 21 Dec 2021 - 21 Dec 2021 21 Dec 2021 - 21 Dec 2021 21 Dec 2021 - 20 Dec 2021 21 Dec 2021 - 20 Dec 2021 21 Dec 2021 - 21 Dec	DOLMITE DOHARMA DPHARMA DRBHCOM DRBHCOM DRBHCOM DSONIC DUFU ECOFIRS ECOFIRS-WD ECOFIRS-WD	BONG SIN CONSTRUCTION COMPANY SDN BERHAD [SSH] MR LEW CHOONG KEONG [DIR/CEO] MR BALDESH SINGH A/L DALBARA SINGH [SSH] EUROWAY CONSTRUCTION SDN BHD [SSH] HUANG JEN SOONG [DIR/CEO] MR HUANG JEN SOONG [SSH] MADAM YAP KOON WAH [SSH] BONG SIN CONSTRUCTION COMPANY SDN BERHAD [SSH] EMPLOYEES PROVIDENT FUND BOARD [SSH] PERMODALAN NASIONAL BERHAD [SSH] EMPLOYEES PROVIDENT FUND BOARD [SSH] DATO' TIONG KWING HEE [DIR/CEO] DATO' TIONG KWING HEE [SSH] MADAM YEOH SIOK CHOO [SSH] DATO' TIONG KWING HEE [SSH] MADAM YEOH SIOK CHOO [SSH] DATO' TIONG KWING HEE [SSH] DATO' TIONG KWING HEE [DIR/CEO] DATO' TIONG KWING HEE [SSH] DATO' TIONG KWING HEE [SSH] DATO' TIONG KWING HEE [DIR/CEO] DATO' TIONG KWING HEE [DIR/CEO]	1,000 100 100 -2,015 965 965 400 10,000 10,000 10,000 161 74 125 30 192 -16 -198 -100 -3,500 -253 -1,750 844 287	153,768 530 47,715 47,714 258,788 258,788 153,168 153,168 152,768 82,682 456,707 204,490 204,329 203,756 203,631 248,032 248,032 248,032 248,032 248,032 248,032 248,032 248,032 21,561 121,558 121,758 121,758 121,758 121,858 900 28,530 127,506	26.027 0.089 8.076 8.076 4.3.804 25.926 25.858 8.779 48.495 10.578 10.578 10.578 10.569 10.543 8.642 5.045 10.445 10.445 10.445 11.03 18.643 9.131 11.039 1.1.039 0.213 6.738 8.995	

22 Dec 2021 - 22 Dec 2021	COASTAL	SAMARANG UCITS - SAMARANG ASIAN PROSPERITY [SSH]	90	50,094	9.587	21 Dec 2021 - 21 Dec 2021	ECOWLI

417

76

1,551,711

1,551,294

81,580

15.18

15.18

.593

EMPLOYEES PROVIDENT FUND BOARD [SSH]

EMPLOYEES PROVIDENT FUND BOARD [SSH]

Disclaimer: The Information in Insider Activity is extracted from <u>www.shareinvestor.com/fundamental/insider trades</u>. The information on this page is provided as a service to readers. It does not constitute financial advice and/or any investment recommendations. We assume no liability for damages resulting from or arising out of the use of such information. Whilst every effort is made to ensure accuracy, the information presented is not the official record of shareholder filings. Readers are advised to read the original filings on the Bursa Malaysia website at www.bursamalaysia.com



Effective Change Date	Stock Name	Buyer/ Seller Name [Classification]	Bought / (Sold) ['000]	No. of Sha Trade	['000]	Effective Change Date	Stock Name	Buy
21 Dec 2021 - 21 Dec 2021	ECOWLD	ECO WORLD DEVELOPMENT HOLDINGS SDN. BHD. [SSH]	Total -100	Total 227,355	% Held 7.722	17 Dec 2021 - 17 Dec 2021	INIX	DAT
21 Dec 2021 - 21 Dec 2021 22 Dec 2021 - 23 Dec 2021	ECOWLD EDUSPEC	TAN SRI ABDUL RASHID BIN ABDUL MANAF [SSH] MR LIM EEN HONG [DIR/CEO]	-100 3,500	227,355 43,907	7.722 1.441	17 Dec 2021 - 17 Dec 2021	INIX	MR 2
23 Dec 2021 - 23 Dec 2021 23 Dec 2021 - 23 Dec 2021	EIG	MR RODERICK CHIENG NGEE KAI [SSH] MR RODERICK CHIENG NGEE KAI [DIR/CEO]	15 15	164,171	69.22 69.22	17 Dec 2021 - 17 Dec 2021 21 Dec 2021 - 21 Dec 2021	INIX	EMP
23 Dec 2021 - 23 Dec 2021	EIG	MR BRIAN CHIENG NGEE WEN [SSH]	15	163,669	69	20 Dec 2021 - 20 Dec 2021 17 Dec 2021 - 17 Dec 2021	IOIPG	EMP
23 Dec 2021 - 23 Dec 2021 23 Dec 2021 - 23 Dec 2021	EIG	MR BRIAN CHIENG NGEE WEN [DIR/CEO] MISS JANET CHIENG LING MIN [SSH]	15 15	163,669 161,791	69 68.21	16 Dec 2021 - 16 Dec 2021	IOIPG	EMP
23 Dec 2021 - 23 Dec 2021 23 Dec 2021 - 23 Dec 2021	EIG	MISS JANET CHIENG LING MIN [DIR/CEO] MR CHIENG ING HUONG [DIR/CEO]	15 15	161,791 161,471	68.21 68.08	15 Dec 2021 - 15 Dec 2021 20 Dec 2021 - 20 Dec 2021	IOIPG	EMP DR F
23 Dec 2021 - 23 Dec 2021	EIG	PROVIDENCE CAPITAL SDN BHD [SSH]	15	161,471	68.08	20 Dec 2021 - 20 Dec 2021 20 Dec 2021 - 20 Dec 2021	IRIS	DRF
3 Dec 2021 - 23 Dec 2021 1 Dec 2021 - 21 Dec 2021	EIG	MR CHIENG ING HUONG [SSH] MR RODERICK CHIENG NGEE KAI [DIR/CEO]	15 5	161,471 164,156	68.08 69.21	17 Dec 2021 - 17 Dec 2021 17 Dec 2021 - 17 Dec 2021	IRIS	DR I
21 Dec 2021 - 21 Dec 2021 21 Dec 2021 - 21 Dec 2021	EIG	MR RODERICK CHIENG NGEE KAI [SSH] MR BRIAN CHIENG NGEE WEN [SSH]	5 5	164,156 163,654	69.21 69	17 Dec 2021 - 17 Dec 2021	ITRONIC	DAT
21 Dec 2021 - 21 Dec 2021 21 Dec 2021 - 21 Dec 2021	EIG	MR BRIAN CHIENG NGEE WEN [DIR/CEO] MISS JANET CHIENG LING MIN [DIR/CEO]	5	163,654 161,776	69 68.2	16 Dec 2021 - 17 Dec 2021 16 Dec 2021 - 17 Dec 2021	JADI JADI	XOX XOX
21 Dec 2021 - 21 Dec 2021	EIG	MISS JANET CHIENG LING MIN [SSH]	5	161,776	68.2	21 Dec 2021 - 21 Dec 2021	KARYON	MR
21 Dec 2021 - 21 Dec 2021 21 Dec 2021 - 21 Dec 2021	EIG	MR CHIENG ING HUONG [DIR/CEO] MR CHIENG ING HUONG [SSH]	5	161,456 161,456	68.07 68.07	21 Dec 2021 - 21 Dec 2021 21 Dec 2021 - 21 Dec 2021	KARYON KARYON	MR
21 Dec 2021 - 21 Dec 2021 20 Dec 2021 - 22 Dec 2021	EIG EITA	PROVIDENCE CAPITAL SDN BHD [SSH] MR LIM JOO SWEE [DIR/CEO]	5 10	161,456 40,387	68.07 15.534	21 Dec 2021 - 21 Dec 2021	KARYON	MR
0 Dec 2021 - 22 Dec 2021	EITA	MR LIM JOO SWEE [SSH]	10	40,387	15.534	21 Dec 2021 - 21 Dec 2021 16 Dec 2021 - 16 Dec 2021	KARYON	CEN TAN
1 Dec 2021 - 21 Dec 2021 1 Dec 2021 - 22 Dec 2021	ELKDESA ENGKAH	ZHONGXIN RESOURCES SDN BHD [SSH] MADAM NEOH LAY HWA [SSH]	1,880 22	107,600 53,556	36.157 45.34	17 Dec 2021 - 20 Dec 2021	ККВ	DAT
1 Dec 2021 - 22 Dec 2021 1 Dec 2021 - 22 Dec 2021	ENGKAH ENGKAH	MR EWE ENG KAH [SSH] MR EWE ENG KAH [DIR/CEO]	22 22	53,556 53,556	45.34 45.34	17 Dec 2021 - 20 Dec 2021 17 Dec 2021 - 20 Dec 2021	ККВ	DAT
0 Dec 2021 - 20 Dec 2021	ENGTEX-WB	MR NG YIK SOON [DIR/CEO]	70	3,539	3.244	17 Dec 2021 - 20 Dec 2021	ККВ	MR
6 Dec 2021 - 16 Dec 2021 5 Dec 2021 - 15 Dec 2021	F&N F&N	EMPLOYEES PROVIDENT FUND BOARD [SSH] EMPLOYEES PROVIDENT FUND BOARD [SSH]	37 35	46,784 46,745	12.755 12.745	17 Dec 2021 - 20 Dec 2021 17 Dec 2021 - 20 Dec 2021	ККВ	MR
0 Dec 2021 - 22 Dec 2021 0 Dec 2021 - 22 Dec 2021	FAVCO FAVCO	MR MAC NGAN BOON @ MAC YIN BOON [DIR/CEO] MR MAC NGAN BOON @ MAC YIN BOON [SSH]	1,722 1,722	147,624 147,624	66.318 66.318	17 Dec 2021 - 20 Dec 2021	ККВ	DAT
0 Dec 2021 - 22 Dec 2021	FAVCO	MUHIBBAH ENGINEERING (M) BHD [SSH]	1,722	133,760	60.09	17 Dec 2021 - 20 Dec 2021 17 Dec 2021 - 20 Dec 2021	ККВ	ма
6 Dec 2021 - 17 Dec 2021 6 Dec 2021 - 17 Dec 2021	FAVCO FAVCO	MR MAC NGAN BOON @ MAC YIN BOON [DIR/CEO] MR MAC NGAN BOON @ MAC YIN BOON [SSH]	798 798	145,902 145,902	65.545 65.545	21 Dec 2021 - 23 Dec 2021	KLK	TAN
6 Dec 2021 - 17 Dec 2021 2 Dec 2021 - 22 Dec 2021	FAVCO FBBHD	MUHIBBAH ENGINEERING (M) BERHAD [SSH] MR NG KIAN BOON [DIR/CEO]	798	132,039 187,347	59.317 86.735	21 Dec 2021 - 23 Dec 2021	KLK	TAN
2 Dec 2021 - 22 Dec 2021	FBBHD	MR NG KIAN BOON [SSH]	700	187,347	86.735	21 Dec 2021 - 23 Dec 2021 21 Dec 2021 - 23 Dec 2021	KLK KLK	DAT
6 Dec 2021 - 21 Dec 2021 6 Dec 2021 - 16 Dec 2021	FGV GAMUDA	FEDERAL LAND DEVELOPMENT AUTHORITY (FELDA) [SSH] DATO' LIN YUN LING [DIR/CEO]	700 6,000	2,910,167 6,000	79.771 0.24	21 Dec 2021 - 23 Dec 2021	KLK	GRA
6 Dec 2021 - 16 Dec 2021	GAMUDA	DATO' IR HA TIING TAI [DIR/CEO]	3,500	3,500	0.14	21 Dec 2021 - 23 Dec 2021 21 Dec 2021 - 23 Dec 2021	KLK KLK	GRA DI-Y
6 Dec 2021 - 16 Dec 2021 6 Dec 2021 - 16 Dec 2021	GAMUDA GAMUDA	ENCIK MOHAMMED RASHDAN BIN MOHD YUSOF [DIR/CEO] MR JUSTIN CHIN JING HO [DIR/CEO]	3,500 3,000	3,500 3,000	0.14 0.12	21 Dec 2021 - 23 Dec 2021	KLK	HIG
2 Dec 2021 - 22 Dec 2021 2 Dec 2021 - 22 Dec 2021	GBGAQRS GBGAQRS	DATO' KAMISAH BINTI JOHAN [DIR/CEO] DATO' KAMISAH BINTI JOHAN [SSH]	150 150	51,215 51,215	9.436 9.436	21 Dec 2021 - 23 Dec 2021 21 Dec 2021 - 23 Dec 2021		CUB
1 Dec 2021 - 21 Dec 2021	GBGAQRS	EMPLOYEES PROVIDENT FUND BOARD [SSH]	124	42,317	7.796	21 Dec 2021 - 23 Dec 2021	KLK	WAN
1 Dec 2021 - 21 Dec 2021 1 Dec 2021 - 21 Dec 2021	GBGAQRS GBGAQRS	DATO' KAMISAH BINTI JOHAN [SSH] DATO' KAMISAH BINTI JOHAN [DIR/CEO]	268 268	51,065 51,065	9.408 9.408	21 Dec 2021 - 23 Dec 2021 21 Dec 2021 - 23 Dec 2021		BAT
0 Dec 2021 - 20 Dec 2021 0 Dec 2021 - 20 Dec 2021	GBGAQRS GBGAORS	EMPLOYEES PROVIDENT FUND BOARD [SSH] DATO' KAMISAH BINTI JOHAN [DIR/CEO]	497 350	42,193 50,796	7.774 9.359	17 Dec 2021 - 17 Dec 2021	KLK	EMP
0 Dec 2021 - 20 Dec 2021	GBGAQRS	DATO' KAMISAH BINTI JOHAN [SSH]	350	50,796	9.359	17 Dec 2021 - 20 Dec 2021	KLK	TAN
7 Dec 2021 - 17 Dec 2021 5 Dec 2021 - 17 Dec 2021	GBGAQRS GBGAQRS	EMPLOYEES PROVIDENT FUND BOARD [SSH] DATO' KAMISAH BINTI JOHAN [DIR/CEO]	155 362	41,696 50,446	7.682 9.294	17 Dec 2021 - 20 Dec 2021 17 Dec 2021 - 20 Dec 2021		TAN DAT
5 Dec 2021 - 17 Dec 2021 5 Dec 2021 - 15 Dec 2021	GBGAQRS	DATO' KAMISAH BINTI JOHAN [SSH] MR LEE YEE LONG [SSH]	362 60	50,446 28,460	9.294 8.874	17 Dec 2021 - 20 Dec 2021	KLK	DAT
0 Dec 2021 - 13 Dec 2021	GDEX	TAN SRI MUHAMMAD BIN IBRAHIM [DIR/CEO]	100	2,100	0.038	17 Dec 2021 - 20 Dec 2021 17 Dec 2021 - 20 Dec 2021	KLK KLK	HIG
0 Dec 2021 - 20 Dec 2021 2 Dec 2021 - 22 Dec 2021	GENETEC GFM	MR CHEN KHAI VOON [SSH] ENCIK ZAINAL BIN AMIR [DIR/CEO]	10 472	10,130 226,173	19.362 41.094	17 Dec 2021 - 20 Dec 2021	KLK	DI-Y
2 Dec 2021 - 22 Dec 2021	GFM	ENCIK ZAINAL BIN AMIR [SSH]	472	226,173	41.094	17 Dec 2021 - 20 Dec 2021 17 Dec 2021 - 20 Dec 2021	KLK KLK	GRA
Dec 2021 - 24 Dec 2021 Dec 2021 - 22 Dec 2021	GTRONIC GTRONIC	MR NG KWENG CHONG [DIR/CEO] MR NG KWENG CHONG [DIR/CEO]	8 12	39,050 39,042	5.83 5.83	17 Dec 2021 - 20 Dec 2021	KLK	CUB
5 Dec 2021 - 16 Dec 2021 5 Dec 2021 - 16 Dec 2021	HANDAL	ENCIK MALLEK RIZAL BIN MOHSIN [DIR/CEO] DATO' MOHSIN ABDUL HALIM [SSH]	-6 -6	15,035 15,035	6.52 6.52	17 Dec 2021 - 20 Dec 2021 17 Dec 2021 - 20 Dec 2021	KLK KLK	ARU
Dec 2021 - 16 Dec 2021	HANDAL	ENCIK MALLEK RIZAL BIN MOHSIN [SSH]	-6	15,035	6.52	17 Dec 2021 - 20 Dec 2021	KLK	BAT
1 Dec 2021 - 21 Dec 2021 5 Dec 2021 - 15 Dec 2021	HARTA HARTA	EMPLOYEES PROVIDENT FUND BOARD [SSH] EMPLOYEES PROVIDENT FUND BOARD [SSH]	100 100	266,954 266,854	7.788 7.785	17 Dec 2021 - 17 Dec 2021 16 Dec 2021 - 16 Dec 2021	KOMARK	KEY KEY
) Dec 2021 - 21 Dec 2021) Dec 2021 - 21 Dec 2021	HEVEA	MR YOONG TEIN SENG @ YONG KIAN SENG [DIR/CEO] MR YOONG TEIN SENG @ YONG KIAN SENG [SSH]	-2 -2	196,778 196,778	34.774 34.774	21 Dec 2021 - 21 Dec 2021	KOSSAN	TAN
) Dec 2021 - 21 Dec 2021	HEVEA	MR YOONG HAU CHUN [DIR/CEO]	-2	187,325	33.104	21 Dec 2021 - 21 Dec 2021 15 Dec 2021 - 15 Dec 2021	KOSSAN KOSSAN	TAN EMP
) Dec 2021 - 21 Dec 2021) Dec 2021 - 21 Dec 2021	HEVEA HEVEA	MR YOONG HAU CHUN [SSH] MISS YOONG LI YEN [DIR/CEO]	-2 -2	187,325 185,998	33.104 32.87	20 Dec 2021 - 22 Dec 2021	KSSC	MR
0 Dec 2021 - 21 Dec 2021 1 Dec 2021 - 21 Dec 2021	HEVEA HLBANK	MISS YOONG LI YEN [SSH] EMPLOYEES PROVIDENT FUND BOARD [SSH]	-2 172	185,998 200,767	32.87 9.622	20 Dec 2021 - 22 Dec 2021	KSSC	MR
) Dec 2021 - 20 Dec 2021	HLBANK	EMPLOYEES PROVIDENT FUND BOARD [SSH]	500	200,595	9.613	21 Dec 2021 - 21 Dec 2021 21 Dec 2021 - 21 Dec 2021	KSSC KSSC	DR L
7 Dec 2021 - 17 Dec 2021 5 Dec 2021 - 16 Dec 2021	HLBANK HLBANK	EMPLOYEES PROVIDENT FUND BOARD [SSH] EMPLOYEES PROVIDENT FUND BOARD [SSH]	618 500	200,095 199,477	9.589 9.56	21 Dec 2021 - 21 Dec 2021	LAMBO	UBS
5 Dec 2021 - 15 Dec 2021 7 Dec 2021 - 17 Dec 2021	HLBANK	EMPLOYEES PROVIDENT FUND BOARD [SSH] SUNTEL INTERNATIONAL CO. LTD. [SSH]	260 -500	198,977 82,408	9.536 11.649	21 Dec 2021 - 21 Dec 2021 21 Dec 2021 - 21 Dec 2021	LAMBO LAMBO	UBS
7 Dec 2021 - 17 Dec 2021	НОНИР	OMESTI HOLDINGS BERHAD [SSH]	379	53,739	10.86	02 Dec 2021 - 02 Dec 2021	LAYHONG	DAT
7 Dec 2021 - 17 Dec 2021 1 Dec 2021 - 21 Dec 2021	HOHUP	OMESTI BERHAD [SSH] DATO' SERI TEOH HAI HIN [DIR/CEO]	379 -450	53,739 113,839	10.86 13.381	02 Dec 2021 - 02 Dec 2021 02 Dec 2021 - 02 Dec 2021	LAYHONG LAYHONG	DAT
0 Dec 2021 - 20 Dec 2021 1 Dec 2021 - 21 Dec 2021	HONGSENG	DATO' SERI TEOH HAI HIN [DIR/CEO]	-850	114,289	13.434	17 Dec 2021 - 20 Dec 2021	LAYHONG	DAT
1 Dec 2021 - 21 Dec 2021 0 Dec 2021 - 20 Dec 2021	ICAP ICAP	CITY OF LONDON INVESTMENT MANAGEMENT COMPANY LIMITED [SSH] CITY OF LONDON INVESTMENT MANAGEMENT COMPANY LIMITED [SSH]	346 66	31,149 30,803	22.249 22.002	17 Dec 2021 - 20 Dec 2021 17 Dec 2021 - 20 Dec 2021	LAYHONG LAYHONG	DAT
2 Dec 2021 - 22 Dec 2021 0 Dec 2021 - 20 Dec 2021	IGBCR IGBCR	MISS ELIZABETH TAN HUI NING [DIR/CEO] DATO' SERI ROBERT TAN CHUNG MENG [SSH]	91 70	500 1,469,655	0.022	22 Dec 2021 - 23 Dec 2021	LBICAP	DAT
0 Dec 2021 - 20 Dec 2021	IGBCR	DATO' SERI ROBERT TAN CHUNG MENG [DIR/CEO]	70	1,469,655	63.671	22 Dec 2021 - 23 Dec 2021 22 Dec 2021 - 23 Dec 2021	LBICAP	DAT
0 Dec 2021 - 20 Dec 2021 7 Dec 2021 - 17 Dec 2021	IGBCR IGBCR	MISS ELIZABETH TAN HUI NING [DIR/CEO] DATO' SERI ROBERT TAN CHUNG MENG [SSH]	309 30	409 1,469,585	0.018 63.668	22 Dec 2021 - 23 Dec 2021	LBICAP	DAT
7 Dec 2021 - 17 Dec 2021 1 Dec 2021 - 21 Dec 2021	IGBCR IGBREIT	DATO' SERI ROBERT TAN CHUNG MENG [DIR/CEO] EMPLOYEES PROVIDENT FUND BOARD ("EPF BOARD") [SSH]	30 211	1,469,585 384,257	63.668 10.758	22 Dec 2021 - 23 Dec 2021 22 Dec 2021 - 23 Dec 2021	LBICAP	MR
0 Dec 2021 - 20 Dec 2021	IGBREIT	EMPLOYEES PROVIDENT FUND BOARD ("EPF BOARD") [SSH]	650	384,046	10.752	22 Dec 2021 - 23 Dec 2021 22 Dec 2021 - 23 Dec 2021	LBICAP	MIS
7 Dec 2021 - 17 Dec 2021 6 Dec 2021 - 16 Dec 2021	IGBREIT IGBREIT	EMPLOYEES PROVIDENT FUND BOARD ("EPF BOARD") [SSH] EMPLOYEES PROVIDENT FUND BOARD ("EPF BOARD") [SSH]	500 292	383,396 382,896	10.734 10.72	22 Dec 2021 - 23 Dec 2021	LBICAP	MIS
5 Dec 2021 - 15 Dec 2021 1 Dec 2021 - 21 Dec 2021	IGBREIT	EMPLOYEES PROVIDENT FUND BOARD ("EPF BOARD") [SSH] EMPLOYEES PROVIDENT FUND BOARD [SSH]	397 -228	382,605 793,791	10.712 9.024	22 Dec 2021 - 23 Dec 2021 22 Dec 2021 - 23 Dec 2021	LBICAP	MIS: DAT
0 Dec 2021 - 20 Dec 2021	ІНН	EMPLOYEES PROVIDENT FUND BOARD [SSH]	216	794,019	9.026	22 Dec 2021 - 23 Dec 2021	LBICAP	DAT
7 Dec 2021 - 17 Dec 2021 6 Dec 2021 - 16 Dec 2021	інн інн	EMPLOYEES PROVIDENT FUND BOARD [SSH] EMPLOYEES PROVIDENT FUND BOARD [SSH]	1,663 788	793,803 792,140	9.024 9.005	22 Dec 2021 - 23 Dec 2021 22 Dec 2021 - 23 Dec 2021	LBICAP	NG GAL
5 Dec 2021 - 15 Dec 2021	ІНН	EMPLOYEES PROVIDENT FUND BOARD [SSH]	1,177	791,352	8.996	16 Dec 2021 - 16 Dec 2021	LBICAP	MIS
1 Dec 2021 - 21 Dec 2021 0 Dec 2021 - 20 Dec 2021	IJM IJM	URUSHARTA JAMAAH SDN BHD [SSH] URUSHARTA JAMAAH SDN BHD [SSH]	180 158	219,464 219,284	6.163 6.157	16 Dec 2021 - 16 Dec 2021 16 Dec 2021 - 16 Dec 2021	LBICAP	DAT
7 Dec 2021 - 17 Dec 2021 3 Dec 2021 - 23 Dec 2021	IJM INARI	EMPLOYEES PROVIDENT FUND BOARD [SSH] KUMPULAN WANG PERSARAAN (DIPERBADANKAN) [SSH]	300 -113	600,321 322,643	16.853 8.714	16 Dec 2021 - 16 Dec 2021	LBICAP	DAT
1 Dec 2021 - 21 Dec 2021	INARI	EMPLOYEES PROVIDENT FUND BOARD [SSH]	223	194,687	5.258	16 Dec 2021 - 16 Dec 2021 16 Dec 2021 - 16 Dec 2021	LBICAP	DAT
0 Dec 2021 - 20 Dec 2021 7 Dec 2021 - 17 Dec 2021	INARI INARI	EMPLOYEES PROVIDENT FUND BOARD [SSH] EMPLOYEES PROVIDENT FUND BOARD [SSH]	2,204 5,290	194,464 192,260	5.258 5.199	16 Dec 2021 - 16 Dec 2021 16 Dec 2021 - 16 Dec 2021	LBICAP	MR
			4.070		5.056	16 Dec 2021 - 16 Dec 2021	LBICAP	MR
6 Dec 2021 - 16 Dec 2021 5 Dec 2021 - 15 Dec 2021	INARI	EMPLOYEES PROVIDENT FUND BOARD [SSH] EMPLOYEES PROVIDENT FUND BOARD [SSH]	1,073 3,198	186,969 185,896	5.027	16 Dec 2021 - 16 Dec 2021	LBICAP	MISS

			_		
Notice Period is 19 De			Bought / (Sold)	No. of Sha	
Effective Change Date	Stock Name	Buyer/ Seller Name [Classification]	['000] Total	Trade Total	('000] % Held
17 Dec 2021 - 17 Dec 2021	INIX	DATO' ZHANG LI [DIR/CEO]	400	33,365	6.5
17 Dec 2021 - 17 Dec 2021 17 Dec 2021 - 17 Dec 2021		MR ZHANG YANG [SSH] MR ZHANG YANG [DIR/CEO]	400	33,365 33,365	6.5 6.5
21 Dec 2021 - 21 Dec 2021	IOIPG	EMPLOYEES PROVIDENT FUND BOARD [SSH]	-160	440,108	7.993
20 Dec 2021 - 20 Dec 2021	IOIPG	EMPLOYEES PROVIDENT FUND BOARD [SSH]	-292	440,267	7.996
17 Dec 2021 - 17 Dec 2021 16 Dec 2021 - 16 Dec 2021	IOIPG	EMPLOYEES PROVIDENT FUND BOARD [SSH] EMPLOYEES PROVIDENT FUND BOARD [SSH]	-1,000 -250	440,558 441,558	8.001 8.019
15 Dec 2021 - 15 Dec 2021	IOIPG	EMPLOYEES PROVIDENT FUND BOARD [SSH]	-330	442,294	8.033
20 Dec 2021 - 20 Dec 2021 20 Dec 2021 - 20 Dec 2021	IRIS	DR POH SOON SIM [DIR/CEO] DR POH SOON SIM [SSH]	1,346 1,346	412,590 407,590	13.031 13.031
17 Dec 2021 - 17 Dec 2021	IRIS	DR POH SOON SIM [DIR/CEO]	3,654	411,244	12.989
17 Dec 2021 - 17 Dec 2021	IRIS	DR POH SOON SIM [SSH]	3,654	407,590	12.989
17 Dec 2021 - 17 Dec 2021 16 Dec 2021 - 17 Dec 2021	ITRONIC JADI	DATUK CHU BOON TIONG [DIR/CEO] XOX (HONG KONG) LIMITED [SSH]	-1,000 2,305	9,276 235,158	2.35 21.847
16 Dec 2021 - 17 Dec 2021	JADI	XOX BHD [SSH]	2,305	235,158	21.847
21 Dec 2021 - 21 Dec 2021 21 Dec 2021 - 21 Dec 2021	KARYON KARYON	MR YEOH ENG HOW [SSH] MR YEOH ENG HOW [DIR/CEO]	350	43,096 43,096	0.96 9.06
21 Dec 2021 - 21 Dec 2021	KARYON	MR YEOH CHIN KIANG [DIR/CEO]	350	27,275	5.73
21 Dec 2021 - 21 Dec 2021 21 Dec 2021 - 21 Dec 2021	KARYON	MR YEOH CHIN KIANG [SSH] CENTRAL EQUITY SDN. BHD. [SSH]	350 350	27,275	5.73 5.73
16 Dec 2021 - 16 Dec 2021	KARYON KENANGA	TAN SRI DATO' PADUKA TENGKU NOOR ZAKIAH BINTI TENGKU ISMAIL [SSH]	-50	27,275	13.784
17 Dec 2021 - 20 Dec 2021	ККВ	DATO SRI KHO KAK BENG [DIR/CEO]	319	117,504	45.58
17 Dec 2021 - 20 Dec 2021 17 Dec 2021 - 20 Dec 2021	ККВ	DATO SRI KHO KAK BENG [SSH] MADAM KHO POH LIN [DIR/CEO]	319 257	117,016 113,175	45.391 43.902
17 Dec 2021 - 20 Dec 2021	ккв	MR KHO POK TONG [DIR/CEO]	257	112,752	43.737
17 Dec 2021 - 20 Dec 2021	ККВ	MR KHO POK TONG [SSH]	257	112,752	43.737
17 Dec 2021 - 20 Dec 2021 17 Dec 2021 - 20 Dec 2021	ккв ккв	MADAM KHO POH LIN [SSH] DATIN SRI LIEW MOI FAH [SSH]	257 257	112,575 112,253	43.669 43.544
17 Dec 2021 - 20 Dec 2021	ККВ	MADAM KHO POH JOO [SSH]	257	112,149	43.504
17 Dec 2021 - 20 Dec 2021	ККВ	KHO KAK BENG HOLDING COMPANY SDN. BHD. [SSH]	257	111,957 514,687	43.429
21 Dec 2021 - 23 Dec 2021 21 Dec 2021 - 23 Dec 2021	KLK KLK	TAN SRI DATO' SERI LEE OI HIAN [SSH] TAN SRI DATO' SERI LEE OI HIAN [DIR/CEO]	269 269	514,687 514,687	47.75 47.75
21 Dec 2021 - 23 Dec 2021	KLK	DATO' LEE HAU HIAN [DIR/CEO]	269	514,605	47.742
21 Dec 2021 - 23 Dec 2021 21 Dec 2021 - 23 Dec 2021	KLK KLK	DATO' LEE HAU HIAN (SSH) GRATEFUL BLESSINGS FOUNDATION (SSH)	269 269	514,605 514,521	47.742 47.734
21 Dec 2021 - 23 Dec 2021	KLK	GRATEFUL BLESSINGS INC. [SSH]	269	514,521	47.734
21 Dec 2021 - 23 Dec 2021	KLK	DI-YI SDN. BHD. [SSH]	269	514,521	47.734
21 Dec 2021 - 23 Dec 2021 21 Dec 2021 - 23 Dec 2021	KLK KLK	HIGH QUEST HOLDINGS SDN BHD [SSH] CUBIC CRYSTAL CORPORATION [SSH]	269 269	514,521 514,521	47.734 47.734
21 Dec 2021 - 23 Dec 2021	KLK	HIGH QUEST ANSTALT [SSH]	269	514,521	47.734
21 Dec 2021 - 23 Dec 2021 21 Dec 2021 - 23 Dec 2021	KLK KLK	WAN HIN INVESTMENTS SDN. BERHAD [SSH] BATU KAWAN BERHAD [SSH]	269 269	514,499 514,043	47.732 47.69
21 Dec 2021 - 23 Dec 2021	KLK	ARUSHA ENTERPRISE SDN. BHD. [SSH]	269	514,043	47.69
17 Dec 2021 - 17 Dec 2021	KLK	EMPLOYEES PROVIDENT FUND BOARD [SSH]	-118	155,624	14.438
17 Dec 2021 - 20 Dec 2021 17 Dec 2021 - 20 Dec 2021	KLK KLK	TAN SRI DATO' SERI LEE OI HIAN [SSH] TAN SRI DATO' SERI LEE OI HIAN [DIR/CEO]	85	514,418 514,418	47.725 47.725
17 Dec 2021 - 20 Dec 2021	KLK	DATO' LEE HAU HIAN [SSH]	85	514,337	47.717
17 Dec 2021 - 20 Dec 2021	KLK	DATO' LEE HAU HIAN (DIR/CEO)	85	514,337	47.717
17 Dec 2021 - 20 Dec 2021 17 Dec 2021 - 20 Dec 2021	KLK KLK	HIGH QUEST HOLDINGS SDN BHD [SSH] GRATEFUL BLESSINGS INC. [SSH]	85	514,252 514,252	47.709 47.709
17 Dec 2021 - 20 Dec 2021	KLK	DI-YI SDN. BHD. [SSH]	85	514,252	47.709
17 Dec 2021 - 20 Dec 2021 17 Dec 2021 - 20 Dec 2021	KLK KLK	GRATEFUL BLESSINGS FOUNDATION [SSH] HIGH QUEST ANSTALT [SSH]	85	514,252 514,252	47.709 47.709
17 Dec 2021 - 20 Dec 2021	KLK	CUBIC CRYSTAL CORPORATION [SSH]	85	514,252	47.709
17 Dec 2021 - 20 Dec 2021	KLK	WAN HIN INVESTMENTS SDN. BERHAD [SSH]	85	514,230	47.707
17 Dec 2021 - 20 Dec 2021 17 Dec 2021 - 20 Dec 2021	KLK KLK	ARUSHA ENTERPRISE SDN. BHD. [SSH] BATU KAWAN BERHAD [SSH]	85	513,775 513,775	47.665 47.665
17 Dec 2021 - 17 Dec 2021	KOMARK	KEY ALLIANCE GROUP BERHAD [SSH]	971	95,886	16.608
16 Dec 2021 - 16 Dec 2021 21 Dec 2021 - 21 Dec 2021	KOMARK	KEY ALLIANCE GROUP BERHAD [SSH] TAN SRI DATO' LIM KUANG SIA [SSH]	1,958	94,914 1,210,981	16.44 47.459
21 Dec 2021 - 21 Dec 2021	KOSSAN	TAN SRI DATO' LIM KUANG SIA [DIR/CEO]	1,000	1,210,981	47.459
15 Dec 2021 - 15 Dec 2021	KOSSAN	EMPLOYEES PROVIDENT FUND BOARD [SSH]	897	210,758	8.26
20 Dec 2021 - 22 Dec 2021 20 Dec 2021 - 22 Dec 2021	KSSC KSSC	MR KOH SENG LEE [DIR/CEO] MR KOH SENG LEE [SSH]	94 94	19,502 19,502	16.928 16.928
21 Dec 2021 - 21 Dec 2021	кѕѕс	DR LIM PANG KIAM [SSH]	20	6,367	5.527
21 Dec 2021 - 21 Dec 2021 21 Dec 2021 - 21 Dec 2021	KSSC LAMBO	DR LIM PANG KIAM [SSH] UBS AG LONDON [SSH]	9 9,000	6,347 91,672	5.51 6.27
21 Dec 2021 - 21 Dec 2021 21 Dec 2021 - 21 Dec 2021	LAMBO	UBS AG [SSH]	9,000	91,672	6.27
21 Dec 2021 - 21 Dec 2021	LAMBO	UBS GROUP AG [SSH]	9,000	91,672	6.27
02 Dec 2021 - 02 Dec 2021 02 Dec 2021 - 02 Dec 2021	LAYHONG LAYHONG	DATO' YAP HOONG CHAI [DIR/CEO] DATO' YAP HOONG CHAI [SSH]	80,000	306,244 278,938	41.367 37.678
02 Dec 2021 - 02 Dec 2021	LAYHONG	MACKAN HOLDING SDN. BHD. [SSH]	80,000	80,000	10.806
17 Dec 2021 - 20 Dec 2021 17 Dec 2021 - 20 Dec 2021	LAYHONG LAYHONG	DATO' YAP HOONG CHAI [DIR/CEO] DATO' YAP HOONG CHAI [SSH]	-5,000	301,244 273,938	40.691 37.003
17 Dec 2021 - 20 Dec 2021 17 Dec 2021 - 20 Dec 2021	LAYHONG	INNOFARM SDN. BHD. [SSH]	-5,000	273,938 184,554	24.929
22 Dec 2021 - 23 Dec 2021	LBICAP	DATO' NG CHIN HENG [DIR/CEO]	730	63,154	58.62
22 Dec 2021 - 23 Dec 2021 22 Dec 2021 - 23 Dec 2021	LBICAP	DATO' NG CHIN HENG [SSH] DATIN LOW WEE CHIN [SSH]	730 730	63,154 63,154	58.62 58.62
22 Dec 2021 - 23 Dec 2021	LBICAP	DATIN LOW WEE CHIN [DIR/CEO]	730	63,154	58.62
22 Dec 2021 - 23 Dec 2021 22 Dec 2021 - 23 Dec 2021	LBICAP LBICAP	MR RAYMOND NG YEW FOONG [DIR/CEO] MR RAYMOND NG YEW FOONG [SSH]	730 730	63,054 63,054	58.53 58.53
22 Dec 2021 - 23 Dec 2021 22 Dec 2021 - 23 Dec 2021	LBICAP	MISS NG POOI MUN [SSH]	730	63,054	58.53
22 Dec 2021 - 23 Dec 2021	LBICAP	MISS NG POOL CHENG [SSH]	730	61,804	57.37
22 Dec 2021 - 23 Dec 2021 22 Dec 2021 - 23 Dec 2021	LBICAP	MISS NG POOI YEE [SSH] DATO' NG TIONG SENG [SSH]	730 730	61,804 61,804	57.376 57.37
22 Dec 2021 - 23 Dec 2021	LBICAP	DATIN CHAN LAI HAR [SSH]	730	61,804	57.37
22 Dec 2021 - 23 Dec 2021		NG C.H. HOLDINGS SDN. BHD. [SSH]	730	42,304	39.27
22 Dec 2021 - 23 Dec 2021 16 Dec 2021 - 16 Dec 2021	LBICAP	GALAKSI SEJATI SDN. BHD. [SSH] MISS NG POOI MUN [SSH]	-730 1,400	5,763 61,424	5.35 57.016
16 Dec 2021 - 16 Dec 2021	LBICAP	MISS NG POOI YEE [SSH]	1,300	61,074	56.696
16 Dec 2021 - 16 Dec 2021 16 Dec 2021 - 16 Dec 2021	LBICAP	DATO' NG CHIN HENG [DIR/CEO] DATIN LOW WEE CHIN [DIR/CEO]	1,400 1,400	62,424 62,424	57.95 57.95
16 Dec 2021 - 16 Dec 2021 16 Dec 2021 - 16 Dec 2021	LBICAP	DATIN LOW WEE CHIN [DIRCEO] DATIN LOW WEE CHIN [SSH]	1,400	62,424	57.95
16 Dec 2021 - 16 Dec 2021	LBICAP	DATIN LOW WEE CHIN [DIR/CEO]	1,400	62,424	57.95
16 Dec 2021 - 16 Dec 2021 16 Dec 2021 - 16 Dec 2021	LBICAP	MR RAYMOND NG YEW FOONG [DIR/CEO] MR RAYMOND NG YEW FOONG [SSH]	1,300 1,300	62,324 62,324	57.85 57.85
16 Dec 2021 - 16 Dec 2021	LBICAP	MISS NG POOI MUN [SSH]	1,400	61,424	57.016
16 Dec 2021 - 16 Dec 2021	LBICAP	DATO' NG TIONG SENG [SSH]	1,300	61,074	56.69

Disclaimer: The Information in Insider Activity is extracted from www.shareinvestor.com/fundamental/insider trades. The information on this page is provided as a service to readers. It does not constitute financial advice and/or any investment recommendations. We assume no liability for damages resulting from or arising out of the use of such information. Whilst every effort is made to ensure accuracy, the information presented is not the official record of shareholder filings. Readers are advised to read the original filings on the Bursa Malaysia website at www.bursamalaysia.com

ffective Change Date	Stock Name	Buyer/ Seller Name [Classification]	Bought / (Sold) ['000] Total		ares After ['000] % Held
6 Dec 2021 - 16 Dec 2021	LBICAP	MISS NG POOI CHENG [SSH]	1,300	fotal 61,074	% Held 56.7
6 Dec 2021 - 16 Dec 2021	LBICAP	MISS NG POOI YEE [SSH]	1,300	61,074	56.7
6 Dec 2021 - 16 Dec 2021 6 Dec 2021 - 16 Dec 2021	LBICAP	DATIN CHAN LAI HAR [SSH] MR KONG SAU KIAN [DIR/CEO]	1,300 800	61,074 1,408	56.7
0 Dec 2021 - 21 Dec 2021	LBS	DATO' LIM HAN BOON [DIR/CEO]	50	100	0.006
7 Dec 2021 - 17 Dec 2021	LBS	DATUK LIM TONG LEE [DIR/CEO]	78	500	0.032
1 Dec 2021 - 21 Dec 2021	LITRAK	EMPLOYEES PROVIDENT FUND BOARD [SSH]	-1,000	29,158	5.472
0 Dec 2021 - 20 Dec 2021 7 Dec 2021 - 17 Dec 2021	LITRAK	EMPLOYEES PROVIDENT FUND BOARD [SSH] EMPLOYEES PROVIDENT FUND BOARD [SSH]	-148	30,158 30,307	5.66
6 Dec 2021 - 16 Dec 2021	LITRAK	EMPLOYEES PROVIDENT FUND BOARD [SSH]	-57	30,340	5.694
1 Dec 2021 - 22 Dec 2021	LKL	FOCUS DYNAMICS GROUP BERHAD [SSH]	11,668	161,668	20.711
1 Dec 2021 - 22 Dec 2021	LKL	FOCUS DYNAMICS CENTRE SDN BHD [SSH]	11,668	161,668	20.711
1 Dec 2021 - 21 Dec 2021	LTKM	DATO TAN KOK [DIR/CEO]	-4	110,555	77.249
1 Dec 2021 - 21 Dec 2021	LTKM	DATO TAN KOK [SSH]	-4	110,555	77.249
1 Dec 2021 - 21 Dec 2021 1 Dec 2021 - 21 Dec 2021		DATIN LIM HOOI TIN [DIR/CEO]	-4	107,697	75.252
1 Dec 2021 - 21 Dec 2021		DATIN LIM HOOI TIN [SSH] MISS TAN CHEE HUEY [DIR/CEO]	-4	107,697 4,516	3.155
0 Dec 2021 - 20 Dec 2021	LYC	TEE CHEE CHIANG [SSH]	247	25,360	5.459
2 Dec 2021 - 22 Dec 2021	MAG	MR NG MIN LIN [DIR/CEO]	18,272	371,001	26.25
2 Dec 2021 - 22 Dec 2021	MAG	MR NG MIN LIN [SSH]	18,272	371,001	26.25
1 Dec 2021 - 21 Dec 2021	MAG	MR NG MIN LIN [SSH]	1,000	352,729	24.957
1 Dec 2021 - 21 Dec 2021	MAG	MR NG MIN LIN [DIR/CEO]	1,000	352,729	24.957
7 Dec 2021 - 17 Dec 2021	MAG	MR MELVIN LIM CHUN WOEI [DIR/CEO]	-800	11,263	3.199
0 Dec 2021 - 20 Dec 2021 7 Dec 2021 - 17 Dec 2021	MALAKOF	EMPLOYEES PROVIDENT FUND BOARD [SSH] EMPLOYEES PROVIDENT FUND BOARD [SSH]	-386	605,579 605,965	12.391
7 Dec 2021 - 17 Dec 2021 6 Dec 2021 - 16 Dec 2021	MALAKOF	EMPLOYEES PROVIDENT FUND BOARD [SSH] EMPLOYEES PROVIDENT FUND BOARD [SSH]	-1,000	605,965	12.399
5 Dec 2021 - 15 Dec 2021	MALAKOF	EMPLOYEES PROVIDENT FUND BOARD [55/1]	-460	608,227	12.445
0 Dec 2021 - 21 Dec 2021	MALTON	TAN SRI LIM SIEW CHOON [DIR/CEO]	229	228,863	43.334
0 Dec 2021 - 21 Dec 2021	MALTON	TAN SRI LIM SIEW CHOON [SSH]	229	228,863	43.334
6 Dec 2021 - 17 Dec 2021	MALTON	TAN SRI LIM SIEW CHOON [DIR/CEO]	62	228,634	43.291
6 Dec 2021 - 17 Dec 2021	MALTON	TAN SRI LIM SIEW CHOON [SSH]	62	228,634	43.291
1 Dec 2021 - 21 Dec 2021	MATRIX	EMPLOYEES PROVIDENT FUND BOARD [SSH]	10	77,947	9.344
0 Dec 2021 - 20 Dec 2021 7 Dec 2021 - 17 Dec 2021	MATRIX	EMPLOYEES PROVIDENT FUND BOARD [SSH]	-203	77,937	9.342
7 Dec 2021 - 17 Dec 2021 6 Dec 2021 - 16 Dec 2021	MATRIX	EMPLOYEES PROVIDENT FUND BOARD [SSH] EMPLOYEES PROVIDENT FUND BOARD [SSH]	-121	78,140	9.367
5 Dec 2021 - 15 Dec 2021	MATRIX	EMPLOYEES PROVIDENT FUND BOARD [SSH]	-154	78,302	9.386
0 Dec 2021 - 20 Dec 2021	MBMR	EMPLOYEES PROVIDENT FUND BOARD [SSH]	5	35,266	9.022
3 Dec 2021 - 23 Dec 2021	MENANG-WC	MR LEE MIN HUAT [DIR/CEO]	25,623	28,360	11.797
0 Nov 2021 - 10 Nov 2021	MERCURY	DATO' TIONG KWING HEE [DIR/CEO]	-3	4,837	10.943
2 Dec 2021 - 22 Dec 2021	MERIDIAN	DATO TIONG KWING HEE [SSH]	-100	38,712	5.138
1 Dec 2021 - 21 Dec 2021	MERIDIAN	DATO TIONG KWING HEE [SSH]	-2,000	38,812	5.151
0 Dec 2021 - 20 Dec 2021 0 Dec 2021 - 22 Dec 2021	MERIDIAN	DATO TIONG KWING HEE [SSH] PROFESOR DATO' DR TAN HUI MENG [DIR/CEO]	-10	40,812 3,172	0.335
7 Dec 2021 - 22 Dec 2021 7 Dec 2021 - 17 Dec 2021	MFCB	MR JESPER BJORN MADSEN [DIR/CEO]	-10	500	0.335
6 Dec 2021 - 16 Dec 2021	MGRC	PIXELVEST SDN BHD [SSH]	100	10,166	8.185
6 Dec 2021 - 16 Dec 2021	мнв	CITIGROUP NOMINEES (TEMPATAN) SDN BHD URUSHARTA JAMAAH SDN BHD	0.5	82,790	5.174
5 Dec 2021 - 15 Dec 2021	мнв	(1)-IC [SSH] CITIGROUP NOMINEES (TEMPATAN) SDN BHD URUSHARTA JAMAAH SDN BHD	2	82,789	5.174
		(1)-IC [SSH]			
2 Dec 2021 - 24 Dec 2021	MINETEC	DATO' (DR) TS. AWANG DAUD BIN AWANG PUTERA [DIR/CEO]	-46,800	265,425	22.777
2 Dec 2021 - 24 Dec 2021 0 Dec 2021 - 20 Dec 2021	MINETEC	DATO' (DR) TS. AWANG DAUD BIN AWANG PUTERA [SSH]	-46,800	265,425	22.777
7 Dec 2021 - 17 Dec 2021	MISC	EMPLOYEES PROVIDENT FUND BOARD [SSH] EMPLOYEES PROVIDENT FUND BOARD [SSH]	1,250	543,804 542,120	12.18
6 Dec 2021 - 16 Dec 2021	MISC	EMPLOYEES PROVIDENT FUND BOARD [SSH]	1,540	540,871	12.12
5 Dec 2021 - 15 Dec 2021	MISC	EMPLOYEES PROVIDENT FUND BOARD [SSH]	382	539,330	12.08
6 Dec 2021 - 16 Dec 2021	MPSOL-WA	MR CHIN WING WAH [DIR/CEO]	398	67,538	67.537
2 Dec 2021 - 22 Dec 2021	MRCB	LEMBAGA TABUNG HAJI [SSH]	-910	258,788	5.793
3 Dec 2021 - 23 Dec 2021	MSNIAGA	SHAPADU CAPITAL SDN. BHD. [SSH]	6	15,190	25.149
2 Dec 2021 - 22 Dec 2021	MSNIAGA	SHAPADU CAPITAL SDN. BHD. [SSH]	35	15,184	25.139
1 Dec 2021 - 21 Dec 2021 7 Dec 2021 - 21 Dec 2021	MSNIAGA MUDA	SHAPADU CAPITAL SDN. BHD. [SSH] DATUK WIRA LIM CHIUN CHEONG [SSH]	19 89	15,150	25.074 42.374
7 Dec 2021 - 21 Dec 2021 7 Dec 2021 - 21 Dec 2021	MUDA	TAN SRI LIM GUAN TEIK [DIR/CEO]	89	129,261	42.374
7 Dec 2021 - 21 Dec 2021	MUDA	TAN SRI LIM GUNN TEIK [SIN]	89	129,261	42.373
7 Dec 2021 - 21 Dec 2021	MUDA	PUAN SRI TEOW SOOK INN @ TEO AH KIANG [SSH]	89	129,261	42.373
7 Dec 2021 - 21 Dec 2021	MUDA	DATUK WIRA LIM CHIUN CHEONG [DIR/CEO]	89	129,261	42.374
6 Dec 2021 - 16 Dec 2021	MUDA	DATO' LIM SOON HUAT [SSH]	2,748	81,813	26.819
6 Dec 2021 - 16 Dec 2021	MUDA	PRESTIGE ELEGANCE (M) SDN BHD [SSH]	1,267	72,265	23.689
6 Dec 2021 - 16 Dec 2021	MUDA	ASIA FILE CORPORATION BHD [SSH]	1,267	72,265	23.69 23.689
6 Dec 2021 - 16 Dec 2021 7 Dec 2021 - 17 Dec 2021	NESTLE	DATIN KHOO SAW SIM [SSH] EMPLOYEES PROVIDENT FUND BOARD [SSH]	1,267	72,265 22,342	9.527
6 Dec 2021 - 16 Dec 2021	NESTLE	EMPLOYEES PROVIDENT FUND BOARD [SSH]	14	22,342	9.527
5 Dec 2021 - 15 Dec 2021	NESTLE	EMPLOYEES PROVIDENT FUND BOARD [SSH]	11	22,317	9.517
5 Dec 2021 - 17 Dec 2021	NEXGRAM	OZURA FIRSTLOGIX SDN BHD [SSH]	-977	451,934	10.238
3 Dec 2021 - 23 Dec 2021	NGGB	LING SIEW LUAN [SSH]	316	44,004	5.768
0 Dec 2021 - 22 Dec 2021	NGGB	DATO' GAN KONG HIOK [SSH]	1,610	139,378	18.269
2 Dec 2021 - 22 Dec 2021	NGGB	LING SIEW LUAN (SSH)	116	43,688	5.727
1 Dec 2021 - 21 Dec 2021	NGGB	LING SIEW LUAN (SSH)	387	43,572	5.712
5 Dec 2021 - 15 Dec 2021 7 Dec 2021 - 17 Dec 2021	NGGB NPC	LING SIEW LUAN [SSH] DATO' LOO PANG KEE [SSH]	-5,000	43,185	5.715 44.703
7 Dec 2021 - 17 Dec 2021 7 Dec 2021 - 17 Dec 2021	NPC	DATO LOO PANG KEE [JSH] DATO' LOO PANG KEE [DIR/CEO]	739	52,241	44.703
7 Dec 2021 - 17 Dec 2021	NPC	MADAM WONG SIEW YING [DIR/CEO]	-739	6,643	5.683
7 Dec 2021 - 17 Dec 2021	NPC	MADAM WONG SIEW YING [SSH]	-739	6,643	5.683
7 Dec 2021 - 17 Dec 2021	OFI	MR LIM KEAT SEAR [DIR/CEO]	-266	52,168	21.737
7 Dec 2021 - 17 Dec 2021	OFI	MR LIM KEAT SEAR [SSH]	-266	52,168	21.737
7 Dec 2021 - 17 Dec 2021	OFI	SYARIKAT PERNIAGAAN CHONG MAH SDN BHD [SSH]	-266	37,476	15.615
7 Dec 2021 - 17 Dec 2021	OFI	DATUK SON TONG ENG [DIR/CEO]	81	5,924	2.468
0 Dec 2021 - 22 Dec 2021	OSKVI	TAN SRI ONG LEONG HUAT @ WONG JOO HWA [SSH]	680	128,005	65.161
0 Dec 2021 - 22 Dec 2021		OSK EQUITY HOLDINGS SDN. BHD. [SSH] TAN SRI ONG LEONG HUAT @ WONG JOO HWA [SSH]	680	127,542	64.925
6 Dec 2021 - 17 Dec 2021 6 Dec 2021 - 17 Dec 2021	OSKVI	TAN SRI ONG LEONG HUAT @ WONG JOO HWA [SSH] OSK EQUITY HOLDINGS SDN. BHD. [SSH]	310 310	127,325 126,862	64.815 64.579
6 Dec 2021 - 17 Dec 2021 6 Dec 2021 - 17 Dec 2021	OVH	MR KENNY RONALD NGALIN [SSH]	-1,135	85,420	20.784
6 Dec 2021 - 17 Dec 2021	очн	MR KENNY RONALD NGALIN [DIR/CEO]	-1,135	85,420	20.784
1 Dec 2021 - 21 Dec 2021	PADINI	EMPLOYEES PROVIDENT FUND BOARD [SSH]	2	36,653	5.571
7 Dec 2021 - 17 Dec 2021	PADINI	EMPLOYEES PROVIDENT FUND BOARD [SSH]	9	36,652	5.571
6 Dec 2021 - 16 Dec 2021	PADINI	EMPLOYEES PROVIDENT FUND BOARD [SSH]	10	36,643	5.57
5 Dec 2021 - 15 Dec 2021	PADINI	EMPLOYEES PROVIDENT FUND BOARD [SSH]	63	36,633	5.568
1 Dec 2021 - 21 Dec 2021	PAVREIT	EMPLOYEES PROVIDENT FUND BOARD [SSH]	158	300,604	9.856
	PAVREIT	EMPLOYEES PROVIDENT FUND BOARD [SSH]	221	300,446	9.85
0 Dec 2021 - 20 Dec 2021 6 Dec 2021 - 16 Dec 2021	PAVREIT	EMPLOYEES PROVIDENT FUND BOARD [SSH]	2	300,225	9.843

Effective Change Date 21 Dec 2021 - 21 Dec 2021 20 Dec 2021 - 20 Dec 2021 17 Dec 2021 - 17 Dec 2021 16 Dec 2021 - 16 Dec 2021 15 Dec 2021 - 15 Dec 2021 16 Dec 2021 - 17 Dec 2021 17 Dec 2021 - 17 Dec 2021 16 Dec 2021 - 17 Dec 2021 17 Dec 2021 - 17 Dec 2021 16 Dec 2021 - 17 Dec 2021 16 Dec 2021 - 16 Dec 2021 17 Dec 2021 - 21 Dec 2021 18 Dec 2021 - 21 Dec 2021 19 Dec 2021 - 21 Dec 2021 10 Dec 2021 - 21 Dec 2021 21 Dec 2021 - 15 Dec 2021 21 Dec 2021 - 15 Dec 2021 21 Dec 2021 - 16 Dec 2021 21 Dec 2021 - 17 Dec 2021 21 Dec 2021 - 22 Dec 2021 <th>Stock Name PBBANK PBBANK PBBANK PBBANK PBBANK PBBANK PCHEM PCHEM PCHEM PCHEM PCHEM PCHEM PENTA PENTA PENTA PENTA PENTA PESTECH PESTECH PESTECH PESTECH PETDAG PETDAG PETDAG PETDAG PETDAG PETDAG PETDAG PETGAS PETGA PETGAS PETGA PETGAS PETGA PETGAS PETGA PETGAS PETGA PETGAS PETGA PE</th> <th>Buyer/ Seller Name (Classification) EMPLOYEES PROVIDENT FUND BOARD (SSH) EMPLOYEES PROVIDENT FUND BOARD ("EPF BOARD") (SSH) EMPLOYEES PROVIDENT FUND BOARD (SSH) MR LIM AH HOCK (SSH) MR LIM AH HOCK (SSH) MR LIM AH HOCK (SSH) MR LIM PAY CHUAN (SSH) MR LIM PAY CHUAN (SSH) MR LIM PAY CHUAN (SHOG (DIR/CEO) EMPLOYEES PROVIDENT FUND BOARD ("EPF BOARD") (SSH) EMPLOYEES PROVIDENT F</th> <th>reooj Total 5,459 3,498 5,942 4,340 2,964 2,031 1,391 2,019 836 -100 -25 -141 -43 64,531 37,898 37,898 37,898 112 114 28 251 100</th> <th>Trade Total 2,958,232 2,952,774 2,949,275 2,949,275 2,949,275 2,938,992 517,185 515,154 513,764 511,745 42,205 42,215 42,232 322,654 322,654 189,489 189,489 2,573 559 112,751 12,637 12,609</th> <th>% Hell 15.24 15.21 15.11 15.12 15.13 15.14 6.465 6.439 6.422 6.397 5.925 5.93 5.95 33.911 19.916 0.27 0.059 11.349</th>	Stock Name PBBANK PBBANK PBBANK PBBANK PBBANK PBBANK PCHEM PCHEM PCHEM PCHEM PCHEM PCHEM PENTA PENTA PENTA PENTA PENTA PESTECH PESTECH PESTECH PESTECH PETDAG PETDAG PETDAG PETDAG PETDAG PETDAG PETDAG PETGAS PETGA PETGAS PETGA PETGAS PETGA PETGAS PETGA PETGAS PETGA PETGAS PETGA PE	Buyer/ Seller Name (Classification) EMPLOYEES PROVIDENT FUND BOARD (SSH) EMPLOYEES PROVIDENT FUND BOARD ("EPF BOARD") (SSH) EMPLOYEES PROVIDENT FUND BOARD (SSH) MR LIM AH HOCK (SSH) MR LIM AH HOCK (SSH) MR LIM AH HOCK (SSH) MR LIM PAY CHUAN (SSH) MR LIM PAY CHUAN (SSH) MR LIM PAY CHUAN (SHOG (DIR/CEO) EMPLOYEES PROVIDENT FUND BOARD ("EPF BOARD") (SSH) EMPLOYEES PROVIDENT F	reooj Total 5,459 3,498 5,942 4,340 2,964 2,031 1,391 2,019 836 -100 -25 -141 -43 64,531 37,898 37,898 37,898 112 114 28 251 100	Trade Total 2,958,232 2,952,774 2,949,275 2,949,275 2,949,275 2,938,992 517,185 515,154 513,764 511,745 42,205 42,215 42,232 322,654 322,654 189,489 189,489 2,573 559 112,751 12,637 12,609	% Hell 15.24 15.21 15.11 15.12 15.13 15.14 6.465 6.439 6.422 6.397 5.925 5.93 5.95 33.911 19.916 0.27 0.059 11.349
20 Dec 2021 - 20 Dec 2021 17 Dec 2021 - 17 Dec 2021 16 Dec 2021 - 16 Dec 2021 15 Dec 2021 - 10 Dec 2021 17 Dec 2021 - 10 Dec 2021 17 Dec 2021 - 10 Dec 2021 16 Dec 2021 - 10 Dec 2021 17 Dec 2021 - 10 Dec 2021 15 Dec 2021 - 10 Dec 2021 16 Dec 2021 - 20 Dec 2021 17 Dec 2021 - 20 Dec 2021 18 Dec 2021 - 10 Dec 2021 19 Dec 2021 - 20 Dec 2021 10 Dec 2021 - 20 Dec 2021 10 Dec 2021 - 21 Dec 2021 21 Dec 2021 - 10 Dec 2021 21 Dec 2021 - 22 Dec 2021 21 Dec 2021 - 22 Dec 2021 22 Dec 2021 - 22 Dec 2021 23 Dec 2021 - 22 Dec 2021 24 Dec 2021 - 22 Dec 2021 25 Dec 2021 - 22 Dec 2021 26 Dec 2021 - 22 Dec 2021	PBBANK PBBANK PBBANK PBBANK PCHEM PCHEM PCHEM PENTA PENTA PENTA PESTECH PESTECH PESTECH PESTECH PESTECH PESTECH PETDAG PETDAG PETDAG PETDAG PETGAS PETGAS PETGAS PETGAS PETGAS PETGAS PETGAS	EMPLOYEES PROVIDENT FUND BOARD [SSH] EMPLOYEES PROVIDENT FUND BOARD [SSH] EMPLOYEES PROVIDENT FUND BOARD [SSH] EMPLOYEES PROVIDENT FUND BOARD [SSH] EMPLOYEES PROVIDENT FUND BOARD ("EPF BOARD") [SSH] EMPLOYEES PROVIDENT FUND BOARD ("EPF BOARD") [SSH] EMPLOYEES PROVIDENT FUND BOARD ("EPF BOARD") [SSH] EMPLOYEES PROVIDENT FUND BOARD [SSH] MR LIM AH HOCK [DIR/CEO] MR LIM AH HOCK [DIR/CEO] MR LIM PAY CHUAN [SSH] MR LIM PAY CHUAN [SSH] MR LIM PEIR SHENQ [DIR/CEO] EMPLOYEES PROVIDENT FUND BOARD ("EPF BOARD") [SSH] EMPLOYEES PROVIDENT FUND BOARD ("EPF BOARD") [SSH] EMPLOYEES PROVIDENT FUND BOARD ["EPF BOARD"	3,498 5,942 4,340 2,964 2,011 1,391 2,019 836 -10 -25 -141 64,531 37,898 37,898 515 112 128 251 100	2,952,774 2,949,275 2,943,333 2,938,992 517,185 515,154 513,764 511,745 42,205 42,215 42,240 42,382 322,654 322,654 189,489 2,573 559 112,751 112,637	15.21 15.19 15.16 6.45 6.439 6.422 6.397 5.925 5.926 5.93 5.95 33.911 19.916 0.27 0.059 11.349
17 Dec 2021 - 17 Dec 2021 16 Dec 2021 - 16 Dec 2021 15 Dec 2021 - 17 Dec 2021 17 Dec 2021 - 17 Dec 2021 18 Dec 2021 - 17 Dec 2021 19 Dec 2021 - 18 Dec 2021 19 Dec 2021 - 19 Dec 2021 19 Dec 2021 - 19 Dec 2021 19 Dec 2021 - 20 Dec 2021 19 Dec 2021 - 21 Dec 2021 19 Dec 2021 - 21 Dec 2021 19 Dec 2021 - 21 Dec 2021 10 Dec 2021 - 21 Dec 2021 10 Dec 2021 - 21 Dec 2021 11 Dec 2021 - 21 Dec 2021 12 Dec 2021 - 21 Dec 2021 13 Dec 2021 - 21 Dec 2021 14 Dec 2021 - 17 Dec 2021 15 Dec 2021 - 16 Dec 2021 16 Dec 2021 - 17 Dec 2021 17 Dec 2021 - 17 Dec 2021 18 Dec 2021 - 17 Dec 2021 19 Dec 2021 - 22 Dec 2021 11 Dec 2021 - 22 Dec 2021 12 Dec 2021 - 22 Dec 2021 13 Dec 2021 - 22 Dec 2021 14 Dec 2021 - 22 Dec 2021 15 Dec 2021 - 22 Dec 2021 16 Dec 2021 - 17 Dec 2021 17 Dec 2021 - 22 Dec 2021 18 Dec 2021 - 22 Dec 2021	PBBANK PBBANK PCHEM PCHEM PCHEM PCHEM PCHEM PENTA PENTA PENTA PENTA PENTA PESTECH PESTECH PESTECH PESTECH PESTECH PESTECH PETDAG PETDAG PETDAG PETDAG PETDAG PETDAG PETGAS PETGAS PETGAS PETGAS	EMPLOYEES PROVIDENT FUND BOARD [SSH] EMPLOYEES PROVIDENT FUND BOARD [SSH] EMPLOYEES PROVIDENT FUND BOARD [SSH] EMPLOYEES PROVIDENT FUND BOARD ("EPF BOARD") [SSH] EMPLOYEES PROVIDENT FUND BOARD ("EPF BOARD") [SSH] EMPLOYEES PROVIDENT FUND BOARD ("EPF BOARD") [SSH] EMPLOYEES PROVIDENT FUND BOARD [SSH] MR LIM AH HOCK [DIR/CEO] MR LIM AH HOCK [DIR/CEO] MR LIM PAY CHUAN [DIR/CEO] MR LIM PEIR SHENQ [DIR/CEO] EMPLOYEES PROVIDENT FUND BOARD ("EPF BOARD") [SSH] EMPLOYEES PROVIDENT FUND BOARD ("EPF BOARD") [SSH]	5,942 4,340 2,964 2,011 1,391 2,019 836 -10 -25 -141 64,531 64,531 37,898 37,898 515 112 114 28 251 100	2,949,275 2,943,333 2,938,992 517,185 515,154 513,764 513,764 42,205 42,215 42,240 42,282 322,654 322,654 189,489 2,573 559 112,751 112,637	15.19 15.16 6.45 6.439 6.422 6.397 5.925 5.926 5.93 3.911 19.916 0.27 0.059 11.349
16 Dec 2021 - 16 Dec 2021 15 Dec 2021 - 20 Dec 2021 17 Dec 2021 - 17 Dec 2021 16 Dec 2021 - 16 Dec 2021 17 Dec 2021 - 17 Dec 2021 16 Dec 2021 - 16 Dec 2021 17 Dec 2021 - 20 Dec 2021 18 Dec 2021 - 20 Dec 2021 19 Dec 2021 - 20 Dec 2021 10 Dec 2021 - 20 Dec 2021 10 Dec 2021 - 21 Dec 2021 11 Dec 2021 - 21 Dec 2021 12 Dec 2021 - 21 Dec 2021 13 Dec 2021 - 21 Dec 2021 14 Dec 2021 - 21 Dec 2021 15 Dec 2021 - 17 Dec 2021 16 Dec 2021 - 16 Dec 2021 17 Dec 2021 - 17 Dec 2021 18 Dec 2021 - 17 Dec 2021 19 Dec 2021 - 17 Dec 2021 19 Dec 2021 - 17 Dec 2021 10 Dec 2021 - 17 Dec 2021 110 Dec 2021 - 17 Dec 2021 11 Dec 2021 - 22 Dec 2021 12 Dec 2021 - 22 Dec 2021 13 Dec 2021 - 22 Dec 2021 14 Dec 2021 - 22 Dec 2021 15 Dec 2021 - 22 Dec 2021 16 Dec 2021 - 22 Dec 2021 17 Dec 2021 - 22 Dec 2021 18 Dec 2021 - 22 Dec 2021	PBBANK PGHEM PCHEM PCHEM PCHEM PCHEM PCHEM PENTA PENTA PENTA PENTA PENTA PESTECH PESTECH PESTECH PESTECH PESTECH PETDAG PETDAG PETDAG PETDAG PETDAG PETDAG PETDAG PETGAS PETGAS PETGAS PETGAS	EMPLOYEES PROVIDENT FUND BOARD [SSH] EMPLOYEES PROVIDENT FUND BOARD [SSH] EMPLOYEES PROVIDENT FUND BOARD ("EPF BOARD") [SSH] EMPLOYEES PROVIDENT FUND BOARD ("EPF BOARD") [SSH] EMPLOYEES PROVIDENT FUND BOARD ("EPF BOARD") [SSH] EMPLOYEES PROVIDENT FUND BOARD [SSH] MR LIM AH HOCK [DIR/CEO] MR LIM AH HOCK [DIR/CEO] MR LIM PAY CHUAN [DIR/CEO] MR LIM PEIR SHENQ [DIR/CEO] EMPLOYEES PROVIDENT FUND BOARD ("EPF BOARD") [SSH] EMPLOYEES PROVIDENT FUND BOARD ("EPF BOARD") [SSH]	4,340 2,964 2,031 1,391 2,019 836 -10 -25 -141 -43 64,531 37,898 37,898 515 112 114 28 251 100	2,943,333 2,938,992 517,185 515,154 513,764 42,205 42,215 42,240 42,382 322,654 189,489 189,489 2,573 559 112,751 112,637	15.16 15.14 6.465 6.439 6.422 6.397 5.925 5.926 5.93 5.95 33.911 19.916 0.27 0.059 11.345
15 Dec 2021 - 15 Dec 2021 20 Dec 2021 - 20 Dec 2021 17 Dec 2021 - 17 Dec 2021 16 Dec 2021 - 16 Dec 2021 15 Dec 2021 - 15 Dec 2021 16 Dec 2021 - 20 Dec 2021 17 Dec 2021 - 20 Dec 2021 16 Dec 2021 - 16 Dec 2021 16 Dec 2021 - 16 Dec 2021 16 Dec 2021 - 17 Dec 2021 17 Dec 2021 - 21 Dec 2021 18 Dec 2021 - 21 Dec 2021 19 Dec 2021 - 21 Dec 2021 19 Dec 2021 - 21 Dec 2021 10 Dec 2021 - 17 Dec 2021 10 Dec 2021 - 16 Dec 2021 10 Dec 2021 - 17 Dec 2021 11 Dec 2021 - 22 Dec 2021 12 Dec 2021 - 22 Dec 2021 13 Dec 2021 - 22 Dec 2021 14 Dec 2021 - 22 Dec 2021 15 Dec 2021 - 22 Dec 2021 16 Dec 2021 - 17 Dec 2021 17 Dec 2021 - 22 Dec 2021 18 Dec 2021 - 22 Dec 2021 19 Dec 2021 - 22 Dec 2021 <td>PBBANK PCHEM PCHEM PCHEM PCHEM PCHEM PENTA PENTA PENTA PENTA PESTECH PESTECH PESTECH PESTECH PESTECH PESTECH PETDAG PETDAG PETDAG PETDAG PETDAG PETDAG PETGAS PETGAS PETGAS PETGAS</td> <td>EMPLOYEES PROVIDENT FUND BOARD [SSH] EMPLOYEES PROVIDENT FUND BOARD ("EPF BOARD") [SSH] EMPLOYEES PROVIDENT FUND BOARD ("EPF BOARD") [SSH] EMPLOYEES PROVIDENT FUND BOARD ("EPF BOARD") [SSH] EMPLOYEES PROVIDENT FUND BOARD (SSH] EMPLOYEES PROVIDENT FUND BOARD [SSH] EMPLOYEES PROVIDENT FUND BOARD [SSH] MR LIM AH HOCK (SSH] MR LIM AH HOCK (SSH] MR LIM PAY CHUAN [DIR/CEO] MR LIM PAY CHUAN [SSH] MR LIM PAY CHUAN [SSH] EMPLOYEES PROVIDENT FUND BOARD ("EPF BOARD") [SSH]</td> <td>2,964 2,031 1,391 2,019 836 -10 -25 -141 -43 64,531 37,898 37,898 515 112 114 28 251 100</td> <td>2,938,992 517,185 515,154 513,764 42,205 42,215 42,240 42,240 42,382 322,654 189,489 2,573 559 112,251 112,637</td> <td>15.14 6.465 6.439 6.422 6.397 5.925 5.926 5.93 5.95 33.911 33.911 19.916 19.916 0.27 0.059 11.345</td>	PBBANK PCHEM PCHEM PCHEM PCHEM PCHEM PENTA PENTA PENTA PENTA PESTECH PESTECH PESTECH PESTECH PESTECH PESTECH PETDAG PETDAG PETDAG PETDAG PETDAG PETDAG PETGAS PETGAS PETGAS PETGAS	EMPLOYEES PROVIDENT FUND BOARD [SSH] EMPLOYEES PROVIDENT FUND BOARD ("EPF BOARD") [SSH] EMPLOYEES PROVIDENT FUND BOARD ("EPF BOARD") [SSH] EMPLOYEES PROVIDENT FUND BOARD ("EPF BOARD") [SSH] EMPLOYEES PROVIDENT FUND BOARD (SSH] EMPLOYEES PROVIDENT FUND BOARD [SSH] EMPLOYEES PROVIDENT FUND BOARD [SSH] MR LIM AH HOCK (SSH] MR LIM AH HOCK (SSH] MR LIM PAY CHUAN [DIR/CEO] MR LIM PAY CHUAN [SSH] MR LIM PAY CHUAN [SSH] EMPLOYEES PROVIDENT FUND BOARD ("EPF BOARD") [SSH]	2,964 2,031 1,391 2,019 836 -10 -25 -141 -43 64,531 37,898 37,898 515 112 114 28 251 100	2,938,992 517,185 515,154 513,764 42,205 42,215 42,240 42,240 42,382 322,654 189,489 2,573 559 112,251 112,637	15.14 6.465 6.439 6.422 6.397 5.925 5.926 5.93 5.95 33.911 33.911 19.916 19.916 0.27 0.059 11.345
7 Dec 2021 - 17 Dec 2021 6 Dec 2021 - 16 Dec 2021 5 Dec 2021 - 20 Dec 2021 10 Dec 2021 - 20 Dec 2021 6 Dec 2021 - 16 Dec 2021 5 Dec 2021 - 16 Dec 2021 6 Dec 2021 - 16 Dec 2021 11 Dec 2021 - 21 Dec 2021 12 Dec 2021 - 21 Dec 2021 13 Dec 2021 - 21 Dec 2021 14 Dec 2021 - 21 Dec 2021 15 Dec 2021 - 17 Dec 2021 16 Dec 2021 - 16 Dec 2021 17 Dec 2021 - 17 Dec 2021 18 Dec 2021 - 17 Dec 2021 19 Dec 2021 - 17 Dec 2021 10 Dec 2021 - 17 Dec 2021 10 Dec 2021 - 17 Dec 2021 10 Dec 2021 - 17 Dec 2021 11 Dec 2021 - 22 Dec 2021	PCHEM PCHEM PCHEM PENTA PENTA PENTA PESTECH PESTECH PESTECH PESTECH PESTECH PESTECH PETDAG PETDAG PETDAG PETDAG PETDAG PETDAG PETGAS PETGAS PETGAS	EMPLOYEES PROVIDENT FUND BOARD ("EPF BOARD") [SSH] EMPLOYEES PROVIDENT FUND BOARD ("EPF BOARD") [SSH] EMPLOYEES PROVIDENT FUND BOARD ("EPF BOARD") [SSH] EMPLOYEES PROVIDENT FUND BOARD [SSH] EMPLOYEES PROVIDENT FUND BOARD [SSH] EMPLOYEES PROVIDENT FUND BOARD [SSH] EMPLOYEES PROVIDENT FUND BOARD [SSH] MR LIM AH HOCK (SSH] MR LIM AH HOCK (SSH] MR LIM AH HOCK [SSH] MR LIM PAY CHUAN [DIR/CEO] MR LIM PAY CHUAN [SSH] MR LIM PAY CHUAN [SSH] EMPLOYEES PROVIDENT FUND BOARD ("EPF BOARD") [SSH] EMPLOYEES PROVIDENT FUND BOARD ("EPF	1.391 2.019 836 -10 -25 -141 -43 64,531 37,898 515 112 114 28 251 102 114	515,154 513,764 511,745 42,205 42,215 42,240 42,382 322,654 322,654 189,489 2,573 559 112,751 112,637	 6.439 6.422 6.397 5.925 5.926 5.93 5.95 33.911 19.916 19.916 0.27 0.059 11.45
6 bec 2021 - 16 bec 2021 5 bec 2021 - 15 bec 2021 1 bec 2021 - 20 bec 2021 6 bec 2021 - 16 bec 2021 5 bec 2021 - 16 bec 2021 6 bec 2021 - 15 bec 2021 1 bec 2021 - 21 bec 2021 1 bec 2021 - 17 bec 2021 6 bec 2021 - 16 bec 2021 7 bec 2021 - 17 bec 2021 6 bec 2021 - 17 bec 2021 7 bec 2021 - 17 bec 2021 6 bec 2021 - 17 bec 2021 7 bec 2021 - 17 bec 2021 1 bec 2021 - 22 bec 2021	PCHEM PCHEM PENTA PENTA PENTA PENTA PESTECH PESTECH PESTECH PESTECH PESTECH PETDAG PETDAG PETDAG PETDAG PETDAG PETDAG PETGAS PETGAS PETGAS PETGAS	EMPLOYEES PROVIDENT FUND BOARD ("EPF BOARD") [SSH] EMPLOYEES PROVIDENT FUND BOARD [SFH] EMPLOYEES PROVIDENT FUND BOARD [SSH] EMPLOYEES PROVIDENT FUND BOARD [SSH] EMPLOYEES PROVIDENT FUND BOARD [SSH] EMPLOYEES PROVIDENT FUND BOARD [SSH] MR LIM AH HOCK [SSH] MR LIM AH HOCK [SSH] MR LIM AH HOCK [SSH] MR LIM PAY CHUAN [DIR/CEO] MR LIM PAY CHUAN [SSH] MR LIM PAY CHUAN [SSH] MR LIM PEIR SHENQ [DIR/CEO] EMPLOYEES PROVIDENT FUND BOARD ("EPF BOARD") [SSH] EMPLOYEES PROVIDENT F	2.019 836 -10 -25 -141 64,531 64,531 37,898 37,898 515 112 114 28 251 251 100	513,764 511,745 42,205 42,215 42,240 42,240 322,654 322,654 189,489 2,573 559 112,751 112,637	 6.422 6.397 5.925 5.926 5.93 5.95 33.911 19.916 19.916 0.27 0.059 11.345
5 Dec 2021 - 15 Dec 2021 11 Dec 2021 - 20 Dec 2021 16 Dec 2021 - 16 Dec 2021 17 Dec 2021 - 15 Dec 2021 18 Dec 2021 - 15 Dec 2021 19 Dec 2021 - 21 Dec 2021 19 Dec 2021 - 20 Dec 2021 10 Dec 2021 - 16 Dec 2021 10 Dec 2021 - 17 Dec 2021 11 Dec 2021 - 17 Dec 2021 12 Dec 2021 - 17 Dec 2021 13 Dec 2021 - 17 Dec 2021 14 Dec 2021 - 22 Dec 2021 15 Dec 2021 - 17 Dec 2021 16 Dec 2021 - 17 Dec 2021 17 Dec 2021 - 22 Dec 2021 19 Dec 2021 - 22 Dec 2021 11 Dec 2021 - 22 Dec 2021	PCHEM PENTA PENTA PENTA PESTECH PESTECH PESTECH PESTECH PESTECH PESTECH PETDAG PETDAG PETDAG PETDAG PETDAG PETDAG PETGAS PETGAS PETGAS PETGAS	EMPLOYEES PROVIDENT FUND BOARD ("EPF BOARD") [SSH] EMPLOYEES PROVIDENT FUND BOARD [SSH] EMPLOYEES PROVIDENT FUND BOARD [SSH] EMPLOYEES PROVIDENT FUND BOARD [SSH] EMPLOYEES PROVIDENT FUND BOARD [SSH] MR LIM AH HOCK [SSH] MR LIM AH HOCK [DIR/CEO] MR LIM PAY CHUAN [DIR/CEO] MR LIM PAY CHUAN [SSH] MR LIM PAY CHUAN [SSH] MR LIM PEIR SHENQ [DIR/CEO] EMPLOYEES PROVIDENT FUND BOARD ("EPF BOARD") [SSH] EMPLOYEES PROVIDENT FUND BOARD ("EPF BOARD") [SSH]	836 -10 -25 -141 -43 64,531 37,898 37,898 515 112 114 28 251 100	511,745 42,205 42,215 42,240 42,382 322,654 322,654 189,489 2,573 559 112,751 112,637	6.397 5.925 5.926 5.93 5.95 33.91 33.91 19.916 0.27 0.059 11.349
11 Dec 2021 - 21 Dec 2021 10 Dec 2021 - 20 Dec 2021 16 Dec 2021 - 16 Dec 2021 17 Dec 2021 - 17 Dec 2021 18 Dec 2021 - 21 Dec 2021 19 Dec 2021 - 20 Dec 2021 10 Dec 2021 - 16 Dec 2021 10 Dec 2021 - 17 Dec 2021 11 Dec 2021 - 17 Dec 2021 12 Dec 2021 - 17 Dec 2021 13 Dec 2021 - 17 Dec 2021 14 Dec 2021 - 22 Dec 2021 15 Dec 2021 - 17 Dec 2021 16 Dec 2021 - 17 Dec 2021 17 Dec 2021 - 22 Dec 2021 19 Dec 2021 - 22 Dec 2021 11 Dec 2021 - 22 Dec 2021	PENTA PENTA PENTA PESTECH PESTECH PESTECH PESTECH PESTECH PESTECH PETDAG PETDAG PETDAG PETDAG PETDAG PETDAG PETGAS PETGAS PETGAS PETGAS	EMPLOYEES PROVIDENT FUND BOARD [SSH] EMPLOYEES PROVIDENT FUND BOARD [SSH] EMPLOYEES PROVIDENT FUND BOARD [SSH] EMPLOYEES PROVIDENT FUND BOARD [SSH] MR LIM AH HOCK [SSH] MR LIM AH HOCK [DIR/CEO] MR LIM PAY CHUAN [DIR/CEO] MR LIM PAY CHUAN [SSH] MR LIM PEIR SHENQ [DIR/CEO] MISS HELEN TAN MIANG KIENG [DIR/CEO] EMPLOYEES PROVIDENT FUND BOARD ("EPF BOARD") [SSH] EMPLOYEES PROVIDENT FUND BOARD ("EPF BOARD") [SSH]	-10 -25 -141 -43 64,531 37,898 37,898 515 112 114 28 251 100	42,205 42,215 42,240 42,382 322,654 322,654 189,489 2,573 559 112,751 112,637	5.925 5.926 5.93 5.95 33.911 19.916 0.27 0.059 11.349
6 Dec 2021 - 16 Dec 2021 5 Dec 2021 - 15 Dec 2021 11 Dec 2021 - 21 Dec 2021 12 Dec 2021 - 20 Dec 2021 13 Dec 2021 - 16 Dec 2021 14 Dec 2021 - 17 Dec 2021 15 Dec 2021 - 16 Dec 2021 16 Dec 2021 - 17 Dec 2021 17 Dec 2021 - 17 Dec 2021 18 Dec 2021 - 17 Dec 2021 19 Dec 2021 - 17 Dec 2021 10 Dec 2021 - 17 Dec 2021 10 Dec 2021 - 22 Dec 2021 11 Dec 2021 - 22 Dec 2021	PENTA PENTA PESTECH PESTECH PESTECH PESTECH PESTECH PETDAG PETDAG PETDAG PETDAG PETDAG PETGAS PETGAS PETGAS PETGAS	EMPLOYEES PROVIDENT FUND BOARD [SSH] EMPLOYEES PROVIDENT FUND BOARD [SSH] MR LIM AH HOCK [SSH] MR LIM AH HOCK [DIR/CEO] MR LIM PAY CHUAN [DIR/CEO] MR LIM PAY CHUAN [SSH] MR LIM PEIR SHENQ [DIR/CEO] MISS HELEN TAN MIANG KIENG [DIR/CEO] EMPLOYEES PROVIDENT FUND BOARD ("EPF BOARD") [SSH] EMPLOYEES PROVIDENT FUND BOARD ("EPF BOARD") [SSH]	-141 -43 64,531 64,531 37,898 37,898 515 112 114 28 251 100	42,240 42,382 322,654 322,654 189,489 189,489 2,573 559 112,751 112,637	5.93 5.95 33.91 33.91 19.910 19.910 0.27 0.059 11.34
5 Dec 2021 - 15 Dec 2021 11 Dec 2021 - 21 Dec 2021 12 Dec 2021 - 20 Dec 2021 13 Dec 2021 - 10 Dec 2021 14 Dec 2021 - 20 Dec 2021 15 Dec 2021 - 15 Dec 2021 16 Dec 2021 - 17 Dec 2021 17 Dec 2021 - 17 Dec 2021 18 Dec 2021 - 17 Dec 2021 19 Dec 2021 - 17 Dec 2021 10 Dec 2021 - 17 Dec 2021 11 Dec 2021 - 22 Dec 2021	PENTA PESTECH PESTECH PESTECH PESTECH PESTECH PETDAG PETDAG PETDAG PETDAG PETDAG PETGAS PETGAS PETGAS PETGAS	EMPLOYEES PROVIDENT FUND BOARD [SSH] MR LIM AH HOCK [SSH] MR LIM AH HOCK [DIR/CEO] MR LIM PAY CHUAN [DIR/CEO] MR LIM PAY CHUAN [SSH] MR LIM PAY CHUAN [SSH] MR LIM PEIR SHENQ [DIR/CEO] EMPLOYEES PROVIDENT FUND BOARD ("EPF BOARD") [SSH] EMPLOYEES PROVIDENT FUND BOARD ("EPF BOARD") [SSH]	-43 64,531 64,531 37,898 37,898 515 112 114 28 251 100	42,382 322,654 322,654 189,489 2,573 559 112,751 112,637	5.95 33.91 33.91 19.91 19.91 0.27 0.059 11.34
21 Dec 2021 - 21 Dec 2021 21 Dec 2021 - 20 Dec 2021 20 Dec 2021 - 10 Dec 2021 20 Dec 2021 - 16 Dec 2021 21 Dec 2021 - 17 Dec 2021 22 Dec 2021 - 17 Dec 2021 23 Dec 2021 - 17 Dec 2021 24 Dec 2021 - 17 Dec 2021 25 Dec 2021 - 17 Dec 2021 26 Dec 2021 - 17 Dec 2021 27 Dec 2021 - 17 Dec 2021 28 Dec 2021 - 22 Dec 2021 29 Dec 2021 - 22 Dec 2021 20 Dec 2021 - 22 Dec 2021 21 Dec 2021 - 22 Dec 2021	PESTECH PESTECH PESTECH PESTECH PESTECH PETDAG PETDAG PETDAG PETDAG PETDAG PETGAS PETGAS PETGAS PETGAS	MR LIM AH HOCK [SSH] MR LIM AH HOCK [DIR/CEO] MR LIM PAY CHUAN [DIR/CEO] MR LIM PAY CHUAN [DIR/CEO] MISH PEIR SHENQ [DIR/CEO] MISS HELEN TAN MIANG KIENG [DIR/CEO] EMPLOYEES PROVIDENT FUND BOARD ("EPF BOARD") [SSH] EMPLOYEES PROVIDENT FUND BOARD ("EPF BOARD") [SSH]	64,531 64,531 37,898 37,898 515 112 114 28 251 100	322,654 322,654 189,489 2,573 559 112,751 112,637	33.911 33.911 19.910 19.910 0.27 0.059 11.349
11 Dec 2021 - 21 Dec 2021 12 Dec 2021 - 20 Dec 2021 13 Dec 2021 - 10 Dec 2021 14 Dec 2021 - 17 Dec 2021 15 Dec 2021 - 15 Dec 2021 16 Dec 2021 - 17 Dec 2021 17 Dec 2021 - 17 Dec 2021 18 Dec 2021 - 17 Dec 2021 19 Dec 2021 - 17 Dec 2021 10 Dec 2021 - 17 Dec 2021 10 Dec 2021 - 17 Dec 2021 11 Dec 2021 - 22 Dec 2021	PESTECH PESTECH PESTECH PESTECH PETDAG PETDAG PETDAG PETDAG PETGAS PETGAS PETGAS PETGAS PETGAS	MR LIM AH HOCK [DIR/CEO] MR LIM PAY CHUAN [DIR/CEO] MR LIM PAY CHUAN [SH] MR LIM PAY CHUAN [SSH] MR LIM PEIR SHENQ [DIR/CEO] MISS HELEN TAN MIANG KIENG [DIR/CEO] EMPLOYEES PROVIDENT FUND BOARD ("EPF BOARD") [SSH] EMPLOYEES PROVIDENT FUND BOARD ("EPF BOARD") [SSH]	64,531 37,898 37,898 515 112 114 28 251 100	322,654 189,489 2,573 559 112,751 112,637	33.91 19.91 19.91 0.27 0.059 11.34
11 Dec 2021 - 21 Dec 2021 11 Dec 2021 - 21 Dec 2021 11 Dec 2021 - 21 Dec 2021 12 Dec 2021 - 21 Dec 2021 13 Dec 2021 - 21 Dec 2021 14 Dec 2021 - 21 Dec 2021 15 Dec 2021 - 17 Dec 2021 16 Dec 2021 - 17 Dec 2021 16 Dec 2021 - 16 Dec 2021 17 Dec 2021 - 15 Dec 2021 18 Dec 2021 - 17 Dec 2021 19 Dec 2021 - 17 Dec 2021 10 Dec 2021 - 22 Dec 2021 11 Dec 2021 - 22 Dec 2021 12 Dec 2021 - 22 Dec 2021 13 Dec 2021 - 22 Dec 2021 14 Dec 2021 - 22 Dec 2021 15 Dec 2021 - 22 Dec 2021 16 Dec 2021 - 22 Dec 2021 17 Dec 2021 - 22 Dec 2021 18 Dec 2021 - 22 Dec 2021 19 Dec 2021 - 22 Dec 2021 19 Dec 2021 - 22 Dec 2021 11 Dec 2021 - 22 Dec 2021 11 Dec 2021 - 22 Dec 2021 11 Dec 2021 - 22 Dec 2021	PESTECH PESTECH PETDAG PETDAG PETDAG PETDAG PETDAG PETGAS PETGAS PETGAS PETGAS	MR LIM PAY CHUAN (SSH) MR LIM PEIR SHENQ [DIR/CEO] MISS HELEN TAN MIANG KIENG [DIR/CEO] EMPLOYEES PROVIDENT FUND BOARD ("EPF BOARD") [SSH] EMPLOYEES PROVIDENT FUND BOARD ("EPF BOARD") [SSH]	37,898 515 112 114 28 251 100	189,489 2,573 559 112,751 112,637	19.91 0.27 0.059 11.34
11 Dec 2021 - 21 Dec 2021 11 Dec 2021 - 21 Dec 2021 10 Dec 2021 - 20 Dec 2021 00 Dec 2021 - 20 Dec 2021 7 Dec 2021 - 17 Dec 2021 6 Dec 2021 - 16 Dec 2021 5 Dec 2021 - 15 Dec 2021 10 Dec 2021 - 21 Dec 2021 10 Dec 2021 - 17 Dec 2021 10 Dec 2021 - 17 Dec 2021 10 Dec 2021 - 17 Dec 2021 6 Dec 2021 - 16 Dec 2021 7 Dec 2021 - 17 Dec 2021 6 Dec 2021 - 17 Dec 2021 7 Dec 2021 - 17 Dec 2021 10 Dec 2021 - 22 Dec 2021 11 Dec 2021 - 22 Dec 2021 12 Dec 2021 - 22 Dec 2021 13 Dec 2021 - 22 Dec 2021 14 Dec 2021 - 22 Dec 2021 15 Dec 2021 - 22 Dec 2021	PESTECH PESTECH PETDAG PETDAG PETDAG PETDAG PETGAS PETGAS PETGAS PETGAS PETGAS	MR LIM PEIR SHENQ [DIR/CEO] MISS HELEN TAN MIANG KIENG [DIR/CEO] EMPLOYEES PROVIDENT FUND BOARD ("EPF BOARD") [SSH] EMPLOYEES PROVIDENT FUND BOARD ("EPF BOARD") [SSH]	515 112 114 28 251 100	2,573 559 112,751 112,637	0.27
11 Dec 2021 - 21 Dec 2021 10 Dec 2021 - 20 Dec 2021 00 Dec 2021 - 20 Dec 2021 7 Dec 2021 - 17 Dec 2021 6 Dec 2021 - 16 Dec 2021 5 Dec 2021 - 15 Dec 2021 10 Dec 2021 - 21 Dec 2021 10 Dec 2021 - 17 Dec 2021 10 Dec 2021 - 17 Dec 2021 10 Dec 2021 - 17 Dec 2021 6 Dec 2021 - 16 Dec 2021 7 Dec 2021 - 17 Dec 2021 6 Dec 2021 - 17 Dec 2021 10 Dec 2021 - 22 Dec 2021 11 Dec 2021 - 22 Dec 2021 12 Dec 2021 - 22 Dec 2021 13 Dec 2021 - 22 Dec 2021 14 Dec 2021 - 22 Dec 2021	PESTECH PETDAG PETDAG PETDAG PETDAG PETGAS PETGAS PETGAS PETGAS PETGAS	MISS HELEN TAN MIANG KIENG [DIR/CEO] EMPLOYEES PROVIDENT FUND BOARD ("EPF BOARD") [SSH] EMPLOYEES PROVIDENT FUND BOARD ("EPF BOARD") [SSH]	112 114 28 251 100	559 112,751 112,637	0.059
11 Dec 2021 - 21 Dec 2021 10 Dec 2021 - 20 Dec 2021 7 Dec 2021 - 17 Dec 2021 6 Dec 2021 - 16 Dec 2021 10 Dec 2021 - 16 Dec 2021 11 Dec 2021 - 21 Dec 2021 10 Dec 2021 - 20 Dec 2021 10 Dec 2021 - 17 Dec 2021 10 Dec 2021 - 17 Dec 2021 6 Dec 2021 - 16 Dec 2021 7 Dec 2021 - 17 Dec 2021 6 Dec 2021 - 17 Dec 2021 10 Dec 2021 - 22 Dec 2021 11 Dec 2021 - 22 Dec 2021 12 Dec 2021 - 22 Dec 2021 13 Dec 2021 - 22 Dec 2021 14 Dec 2021 - 22 Dec 2021	PETDAG PETDAG PETDAG PETDAG PETDAG PETGAS PETGAS PETGAS PETGAS	EMPLOYEES PROVIDENT FUND BOARD ("EPF BOARD") [SSH] EMPLOYEES PROVIDENT FUND BOARD ("EPF BOARD") [SSH]	114 28 251 100	112,751 112,637	11.34
7 Dec 2021 - 17 Dec 2021 6 Dec 2021 - 16 Dec 2021 5 Dec 2021 - 15 Dec 2021 1 Dec 2021 - 21 Dec 2021 0 Dec 2021 - 20 Dec 2021 7 Dec 2021 - 17 Dec 2021 6 Dec 2021 - 16 Dec 2021 7 Dec 2021 - 17 Dec 2021 6 Dec 2021 - 17 Dec 2021 6 Dec 2021 - 17 Dec 2021 1 Dec 2021 - 22 Dec 2021	PETDAG PETDAG PETDAG PETGAS PETGAS PETGAS PETGAS	EMPLOYEES PROVIDENT FUND BOARD ("EPF BOARD") [SSH] EMPLOYEES PROVIDENT FUND BOARD ("EPF BOARD") [SSH] EMPLOYEES PROVIDENT FUND BOARD ("EPF BOARD") [SSH] EMPLOYEES PROVIDENT FUND BOARD ("EPF BOARD") [SSH]	251		-
6 Dec 2021 - 16 Dec 2021 5 Dec 2021 - 15 Dec 2021 10 Dec 2021 - 20 Dec 2021 7 Dec 2021 - 17 Dec 2021 6 Dec 2021 - 16 Dec 2021 7 Dec 2021 - 17 Dec 2021 6 Dec 2021 - 17 Dec 2021 6 Dec 2021 - 17 Dec 2021 10 Dec 2021 - 22 Dec 2021 11 Dec 2021 - 22 Dec 2021 12 Dec 2021 - 22 Dec 2021 13 Dec 2021 - 22 Dec 2021 14 Dec 2021 - 22 Dec 2021 15 Dec 2021 - 22 Dec 2021	PETDAG PETDAG PETGAS PETGAS PETGAS PETGAS PETGAS	EMPLOYEES PROVIDENT FUND BOARD ("EPF BOARD") [SSH] EMPLOYEES PROVIDENT FUND BOARD ("EPF BOARD") [SSH] EMPLOYEES PROVIDENT FUND BOARD ("EPF BOARD") [SSH]	100	112,609	11.33
5 Dec 2021 - 15 Dec 2021 1 Dec 2021 - 20 Dec 2021 0 Dec 2021 - 17 Dec 2021 6 Dec 2021 - 16 Dec 2021 7 Dec 2021 - 17 Dec 2021 6 Dec 2021 - 17 Dec 2021 6 Dec 2021 - 17 Dec 2021 1 Dec 2021 - 22 Dec 2021	PETDAG PETGAS PETGAS PETGAS PETGAS PETGAS	EMPLOYEES PROVIDENT FUND BOARD ("EPF BOARD") [SSH] EMPLOYEES PROVIDENT FUND BOARD ("EPF BOARD") [SSH]		1	11.33
1 Dec 2021 - 21 Dec 2021 0 Dec 2021 - 20 Dec 2021 7 Dec 2021 - 17 Dec 2021 6 Dec 2021 - 16 Dec 2021 7 Dec 2021 - 17 Dec 2021 6 Dec 2021 - 17 Dec 2021 6 Dec 2021 - 17 Dec 2021 1 Dec 2021 - 22 Dec 2021	PETGAS PETGAS PETGAS PETGAS PETGAS	EMPLOYEES PROVIDENT FUND BOARD ("EPF BOARD") [SSH]	74	112,358	11.31
0 Dec 2021 - 20 Dec 2021 7 Dec 2021 - 17 Dec 2021 6 Dec 2021 - 16 Dec 2021 7 Dec 2021 - 17 Dec 2021 5 Dec 2021 - 17 Dec 2021 6 Dec 2021 - 22 Dec 2021 1 Dec 2021 - 22 Dec 2021	PETGAS PETGAS PETGAS PETGAS		413	268,330	11.3 13.56
6 Dec 2021 - 16 Dec 2021 7 Dec 2021 - 17 Dec 2021 5 Dec 2021 - 15 Dec 2021 6 Dec 2021 - 17 Dec 2021 1 Dec 2021 - 22 Dec 2021	PETGAS PETGAS		350	267,918	13.56
7 Dec 2021 - 17 Dec 2021 5 Dec 2021 - 15 Dec 2021 6 Dec 2021 - 17 Dec 2021 1 Dec 2021 - 22 Dec 2021	PETGAS	EMPLOYEES PROVIDENT FUND BOARD ("EPF BOARD") [SSH]	500	267,568	13.52
5 Dec 2021 - 15 Dec 2021 6 Dec 2021 - 17 Dec 2021 1 Dec 2021 - 22 Dec 2021		EMPLOYEES PROVIDENT FUND BOARD ("EPF BOARD") [SSH]	1,025	267,068	13.49
6 Dec 2021 - 17 Dec 2021 1 Dec 2021 - 22 Dec 2021	PETGAS	KUMPULAN WANG PERSARAAN (DIPERBADANKAN) (KWAP) [SSH]	-130	207,814	10.50
1 Dec 2021 - 22 Dec 2021	PLARC	EMPLOYEES PROVIDENT FUND BOARD ("EPF BOARD") [SSH]	928	266,042	13.44
1 Dec 2021 - 22 Dec 2021	PLABS POHKONG	MISS YAP SIAW PENG [DIR/CEO] DATO CHOON YEE SEIONG [SSH]	155	1,800 256,664	0.654 62.55
1 Dec 2021 - 22 Dec 2021 1 Dec 2021 - 22 Dec 2021 1 Dec 2021 - 22 Dec 2021	POHKONG	DATO CHOON YOLE SLIGHT [SSH]	150	255,624	62.28
1 Dec 2021 - 22 Dec 2021 1 Dec 2021 - 22 Dec 2021	POHKONG	MR CHOON YEE BIN [SSH]	150	255,500	62.26
1 Dec 2021 - 22 Dec 2021	POHKONG	MADAM CHOON NEE SIEW [SSH]	150	255,463	62.25
	POHKONG	ENCIK MOHD ANNUAR CHOON BIN ABDULLAH [SSH]	150	255,357	62.23
	POHKONG	MADAM CHOON WAN JOO [SSH] MR CHOON YEE FOOK [SSH]	150	255,329 255,329	62.22 62.22
11 Dec 2021 - 22 Dec 2021	POHKONG	MADAM CHOON CHING YIH [SSH]	150	255,229	62.2
1 Dec 2021 - 21 Dec 2021	PPB	EMPLOYEES PROVIDENT FUND BOARD [SSH]	233	179,421	12.61
0 Dec 2021 - 20 Dec 2021	РРВ	EMPLOYEES PROVIDENT FUND BOARD [SSH]	31	179,188	12.59
7 Dec 2021 - 17 Dec 2021	РРВ	EMPLOYEES PROVIDENT FUND BOARD [SSH]	-371	179,157	12.59
6 Dec 2021 - 16 Dec 2021 5 Dec 2021 - 15 Dec 2021	PPB PPB	EMPLOYEES PROVIDENT FUND BOARD [SSH] EMPLOYEES PROVIDENT FUND BOARD [SSH]	322	179,528	12.62
7 Dec 2021 - 17 Dec 2021	PUC	MR TAN PEE TEE [SSH]	-3,000	71,526	5.15
1 Dec 2021 - 21 Dec 2021	RHBBANK	EMPLOYEES PROVIDENT FUND BOARD [SSH]	1,000	1,758,918	42.45
0 Dec 2021 - 20 Dec 2021	RHBBANK	EMPLOYEES PROVIDENT FUND BOARD [SSH]	343	1,757,918	42.43
7 Dec 2021 - 17 Dec 2021	RHBBANK	EMPLOYEES PROVIDENT FUND BOARD [SSH]	1,020	1,757,575	42.42
6 Dec 2021 - 16 Dec 2021 5 Dec 2021 - 15 Dec 2021	RHBBANK	EMPLOYEES PROVIDENT FUND BOARD [SSH] EMPLOYEES PROVIDENT FUND BOARD [SSH]	300 850	1,756,555	42.39
0 Dec 2021 - 21 Dec 2021	ROHAS	MR SIA BUN CHUN [DIR/CEO]	407	69,807	14.76
0 Dec 2021 - 21 Dec 2021	ROHAS	MADAM CHAN LIEW HOON [SSH]	407	69,807	14.76
0 Dec 2021 - 21 Dec 2021	ROHAS	MR SIA BUN CHUN [SSH]	407	69,807	14.76
2 Dec 2021 - 22 Dec 2021	SAMCHEM	NG THIN POH [DIR/CEO]	200	249,028	45.77
22 Dec 2021 - 22 Dec 2021 22 Dec 2021 - 22 Dec 2021	SAMCHEM	NG THIN POH [SSH] NG AI RENE [DIR/CEO]	200	249,028	45.77
0 Dec 2021 - 20 Dec 2021	SAMCHEM	NG THIN POH [SSH]	-200	249,228	45.81
0 Dec 2021 - 20 Dec 2021	SAMCHEM	NG THIN POH [DIR/CEO]	-200	249,228	45.81
0 Dec 2021 - 20 Dec 2021	SAMCHEM	NG AI RENE [DIR/CEO]	200	2,157	0.396
3 Dec 2021 - 23 Dec 2021	SAUDEE	FOCUS DYNAMICS GROUP BERHAD [SSH]	10,000	206,050	22.22
3 Dec 2021 - 23 Dec 2021 1 Dec 2021 - 21 Dec 2021	SAUDEE	FOCUS DYNAMICS CENTRE SDN. BHD. [SSH] FOCUS DYNAMICS CENTRE SDN. BHD. [SSH]	10,000	206,050	22.22
1 Dec 2021 - 21 Dec 2021	SAUDEE	FOCUS D'INAMICS CENTRE SUN. BHD. [55H] FOCUS DYNAMICS GROUP BERHAD [SSH]	10,000	196,050	21.60
0 Dec 2021 - 20 Dec 2021	SAUDEE	FOCUS DYNAMICS CENTRE SDN. BHD. [SSH]	9,000	186,050	20.50
0 Dec 2021 - 20 Dec 2021	SAUDEE	FOCUS DYNAMICS GROUP BERHAD [SSH]	9,000	186,050	20.50
7 Dec 2021 - 17 Dec 2021	SAUDEE	FOCUS DYNAMICS CENTRE SDN. BHD. [SSH]	15,000	177,050	19.95
7 Dec 2021 - 17 Dec 2021 2 Dec 2021 - 22 Dec 2021	SAUDEE	FOCUS DYNAMICS GROUP BERHAD [SSH] MR LIM CHIOW HOO [DIR/CEO]	15,000	177,050 70,113	19.95 6.077
2 Dec 2021 - 22 Dec 2021	SCOPE	MR LIM CHIOW HOO [SIN]	500	70,113	6.077
0 Dec 2021 - 20 Dec 2021	SCOPE	MR LIM CHIOW HOO [SSH]	1,500	69,613	6.034
0 Dec 2021 - 20 Dec 2021	SCOPE	MR LIM CHIOW HOO [DIR/CEO]	1,500	69,613	6.034
2 Dec 2021 - 23 Dec 2021	SEM	TAN SRI DATO' SERI VINCENT TAN CHEE YIOUN [SSH]	33	500,511	44.43
6 Dec 2021 - 17 Dec 2021 6 Dec 2021 - 16 Dec 2021	SEM	TAN SRI DATO' SERI VINCENT TAN CHEE YIOUN [SSH] ABRDN PLC (FORMERLY KNOWN AS STANDARD LIFE ABERDEEN PLC) [SSH]	-35	500,478 34,521	7.846
6 Dec 2021 - 16 Dec 2021	SHANG	ABERDEEN ASSET MANAGEMENT PLC [SSH]	-35	34,521	7.846
6 Dec 2021 - 16 Dec 2021	SHANG	ABRDN ASIA LIMITED (FORMERLY KNOWN AS ABERDEEN STANDARD INVEST- MENTS (ASIA) LIMITED [SSH]	-35	27,870	6.334
0 Dec 2021 - 20 Dec 2021	SIME	EMPLOYEES PROVIDENT FUND BOARD [SSH]	2,178	597,327	8.771
7 Dec 2021 - 17 Dec 2021	SIME	EMPLOYEES PROVIDENT FUND BOARD [SSH]	5,000	595,150	8.739
5 Dec 2021 - 16 Dec 2021	SIME	EMPLOYEES PROVIDENT FUND BOARD [SSH]	7,976	590,150	8.666
0 Dec 2021 - 20 Dec 2021	SIMEPROP	EMPLOYEES PROVIDENT FUND BOARD [SSH]	-400	617,196	9.076
7 Dec 2021 - 17 Dec 2021 6 Dec 2021 - 16 Dec 2021	SIMEPROP	EMPLOYEES PROVIDENT FUND BOARD [SSH] EMPLOYEES PROVIDENT FUND BOARD [SSH]	-767	617,596 618,363	9.082
5 Dec 2021 - 15 Dec 2021	SIMEPROP	EMPLOYEES PROVIDENT FUND BOARD [SSH] EMPLOYEES PROVIDENT FUND BOARD [SSH]	-1,500	619,863	9.093
1 Dec 2021 - 21 Dec 2021	SKPRES	KUMPULAN WANG PERSARAAN (DIPERBADANKAN) [SSH]	-1,000	147,574	9.445
4 Dec 2021 - 24 Dec 2021	SMILE	SMILE-LINK RESOURCES (M) SDN BHD [SSH]	50	113,969	45.51
3 Dec 2021 - 24 Dec 2021	SMILE	DATO DR. WONG RUEN YUAN [DIR/CEO]	100	131,456	52.49
23 Dec 2021 - 24 Dec 2021	SMILE	DATO DR. WONG RUEN YUAN [SSH]	100	131,356	52.49
23 Dec 2021 - 24 Dec 2021 23 Dec 2021 - 24 Dec 2021	SMILE	DATIN WONG CHIEN YUE [SSH] DATIN WONG CHIEN YUE [DIR/CEO]	100	131,111 131,111	52.35
20 Dec 2021 - 20 Dec 2021	SMILE	DATO DR. WONG RUEN YUAN [DIR/CEO]	200	131,356	52.45
0 Dec 2021 - 20 Dec 2021	SMILE	DATO DR. WONG RUEN YUAN [SSH]	200	131,256	52.45
	SMILE	DATIN WONG CHIEN YUE [DIR/CEO]	200	131,011	52.31
0 Dec 2021 - 20 Dec 2021	SMILE	DATIN WONG CHIEN YUE [SSH]	200	131,011	52.31
0 Dec 2021 - 20 Dec 2021	SMILE	SMILE-LINK RESOURCES (M) SDN BHD [SSH]	150	113,919	45.49
0 Dec 2021 - 20 Dec 2021 0 Dec 2021 - 20 Dec 2021	SNC	GOLDPEACE CORPORATION SDN. BHD. [SSH]	6,918	35,796	15.45
0 Dec 2021 - 20 Dec 2021 0 Dec 2021 - 20 Dec 2021 3 Dec 2021 - 23 Dec 2021		EMPLOYEES PROVIDENT FUND BOARD (SSH)	73	228.055	1 5.60F
0 Dec 2021 - 20 Dec 2021 0 Dec 2021 - 20 Dec 2021	SPSETIA SPSETIA	EMPLOYEES PROVIDENT FUND BOARD [SSH] EMPLOYEES PROVIDENT FUND BOARD [SSH]	73 256	228,055 227,982	5.606

Disclaimer: The Information in Insider Activity is extracted from www.shareinvestor.com/fundamental/insider_trades. The information on this page is provided as a service to readers. It does not constitute financial advice and/or any investment recommendations. We assume no liability for damages resulting from or arising out of the use of such information. Whilst every effort is made to ensure accuracy, the information presented is not the official record of shareholder filings. Readers are advised to read the original filings on the Bursa Malaysia website at www.bursamalaysia.com

Notice Period is 19 D	ecember - 25	December 2021				Notice Period is 19 December - 25 December 2021					
Effective Change Date	Stock Name	Buyer/ Seller Name [Classification]	Bought / (Sold) [′000] Total	No. of Sha Trade Total		Effective Change Date	Stock Name	Buyer/ Seller Name [Classification]	Bought / (Sold) ['000] Total	No. of Sh Trade Total	ares Afte e ['000] % Hel
16 Dec 2021 - 16 Dec 2021	SPSETIA	EMPLOYEES PROVIDENT FUND BOARD [SSH]	-30	227,667	5.597	21 Dec 2021 - 21 Dec 2021	тѕн	TAN AIK PEN [SSH]	450	245,399	17.78
15 Dec 2021 - 15 Dec 2021	SPSETIA	EMPLOYEES PROVIDENT FUND BOARD [SSH]	-7	227,697	5.597	21 Dec 2021 - 21 Dec 2021	тѕн	TAN AIK PEN [DIR/CEO]	450	245,399	17.78
22 Dec 2021 - 23 Dec 2021	STRAITS	DATO' SRI HO KAM CHOY [SSH]	587	147,185	18.851	20 Dec 2021 - 20 Dec 2021	TSH	TAN AIK PEN [SSH]	450	244,949	17.748
22 Dec 2021 - 23 Dec 2021	STRAITS	DATO' SRI HO KAM CHOY [DIR/CEO]	587	147,185	18.851	20 Dec 2021 - 20 Dec 2021	TSH	TAN AIK PEN [DIR/CEO]	450	244,949	17.748
16 Dec 2021 - 21 Dec 2021 16 Dec 2021 - 21 Dec 2021	STRAITS	DATO' SRI HO KAM CHOY [DIR/CEO] DATO' SRI HO KAM CHOY [SSH]	907	146,598 146,598	18.776 18.776	17 Dec 2021 - 17 Dec 2021 23 Dec 2021 - 23 Dec 2021	TSH TWL	TAN AIK PEN [SSH] DATO' TAN WEI LIAN [DIR/CEO]	450 10,260	244,499 412,158	17.71
20 Dec 2021 - 20 Dec 2021	SUCCESS	DATO' TAN WEI NENG [DIR/CEO]	34	34	0.015	23 Dec 2021 - 23 Dec 2021	TWL	DATIO TAIA WEI LIAN (DIROCEO)	10,260	412,158	16.037
21 Dec 2021 - 21 Dec 2021	SUNREIT	EMPLOYEES PROVIDENT FUND BOARD [SSH]	181	529,906	15.47	23 Dec 2021 - 23 Dec 2021	TWL	DATIV SECONDECESTI	10,260	412,158	16.03
20 Dec 2021 - 20 Dec 2021	SUNREIT	EMPLOYEES PROVIDENT FUND BOARD [SSH]	500	529,726	15.47	23 Dec 2021 - 23 Dec 2021	TWL	MISS TAN LEE CHIN [DIR/CEO]	10,260	412,158	16.03
16 Dec 2021 - 16 Dec 2021	SUNREIT	EMPLOYEES PROVIDENT FUND BOARD [SSH]	282	529,225	15.45	23 Dec 2021 - 23 Dec 2021	TWL	DATIN SEK CHIAN NEE [DIR/CEO]	10,260	412,158	16.03
15 Dec 2021 - 15 Dec 2021	SUNREIT	EMPLOYEES PROVIDENT FUND BOARD [SSH]	232	528,942	15.44	23 Dec 2021 - 23 Dec 2021	TWL	MISS TAN LEE CHIN [SSH]	10,260	412,158	16.03
21 Dec 2021 - 21 Dec 2021	SUNWAY	EMPLOYEES PROVIDENT FUND BOARD [SSH]	133	420,037	8.59	20 Dec 2021 - 20 Dec 2021	TWL	MISS TAN LEE CHIN [SSH]	3,152	401,898	15.63
20 Dec 2021 - 20 Dec 2021	SUNWAY	EMPLOYEES PROVIDENT FUND BOARD [SSH]	151	419,904	8.59	20 Dec 2021 - 20 Dec 2021	TWL	DATO' TAN WEI LIAN [SSH]	3,152	401,898	15.63
17 Dec 2021 - 20 Dec 2021	SUNWAY	PUAN SRI DATIN SERI (DR) SUSAN CHEAH SEOK CHENG [SSH]	10,000	3,089,209	63.19	20 Dec 2021 - 20 Dec 2021	TWL	DATIN SEK CHIAN NEE [SSH]	3,152	401,898	15.63
17 Dec 2021 - 20 Dec 2021 17 Dec 2021 - 20 Dec 2021	SUNWAY	TAN SRI DATO' SERI DR JEFFREY CHEAH FOOK LING AO [SSH] MADAM SARENA CHEAH YEAN TIH [SSH]	10,000	3,089,209	63.19 63.1	20 Dec 2021 - 20 Dec 2021 20 Dec 2021 - 20 Dec 2021	TWL	DATIN SEK CHIAN NEE [DIR/CEO] DATO' TAN WEI LIAN [DIR/CEO]	3,152 3,152	401,898 401,898	15.6
17 Dec 2021 - 20 Dec 2021	SUNWAY	MADAM SARENA CHEAH YEAN TIH [DIR/CEO]	10,000	3,085,017	63.1	20 Dec 2021 - 20 Dec 2021	TWL	MISS TAN LEE CHIN [DIR/CEO]	3,152	401,898	15.63
17 Dec 2021 - 20 Dec 2021	SUNWAY	MR EVAN CHEAH YEAN SHIN [SSH]	10,000	3,083,961	63.08	20 Dec 2021 - 20 Dec 2021	UMCCA	MR TEE CHENG HUA [DIR/CEO]	50	41,657	19.85
17 Dec 2021 - 20 Dec 2021	SUNWAY	MR ADRIAN CHEAH YEAN SUN [SSH]	10,000	3,079,766	62.99	21 Dec 2021 - 21 Dec 2021	UOADEV	EMPLOYEES PROVIDENT FUND BOARD ("EPF BOARD") [SSH]	2	244,891	10.52
17 Dec 2021 - 17 Dec 2021	SUNWAY	EMPLOYEES PROVIDENT FUND BOARD [SSH]	694	419,754	8.59	20 Dec 2021 - 20 Dec 2021	UOADEV	EMPLOYEES PROVIDENT FUND BOARD ("EPF BOARD") [SSH]	27	244,889	10.52
20 Oct 2021 - 17 Dec 2021	SUNWAY	TAN SRI DATO' SERI DR JEFFREY CHEAH FOOK LING AO [DIR/CEO]	10,000	3,089,209	63.19	16 Dec 2021 - 16 Dec 2021	UOADEV	EMPLOYEES PROVIDENT FUND BOARD ("EPF BOARD") [SSH]	343	244,862	10.52
6 Dec 2021 - 16 Dec 2021	SUNWAY	EMPLOYEES PROVIDENT FUND BOARD [SSH]	752	419,059	8.57	15 Dec 2021 - 15 Dec 2021	UOADEV	EMPLOYEES PROVIDENT FUND BOARD ("EPF BOARD") [SSH]	52	244,518	10.5
5 Dec 2021 - 15 Dec 2021	SUNWAY	EMPLOYEES PROVIDENT FUND BOARD [SSH]	-55	418,307	8.56	21 Dec 2021 - 21 Dec 2021	UTDPLT	EMPLOYEES PROVIDENT FUND BOARD [SSH]	-5	50,894	12.2
21 Dec 2021 - 21 Dec 2021	SWIFT	DATO' HAJI MD YUSOFF @ MOHD YUSOFF BIN JAAFAR [DIR/CEO]	-135,000	319,209	35.874	20 Dec 2021 - 20 Dec 2021	UTDPLT	EMPLOYEES PROVIDENT FUND BOARD [SSH]	-2	50,898	12.2
21 Dec 2021 - 21 Dec 2021 21 Dec 2021 - 21 Dec 2021	SWIFT	PERSADA BINA SDN. BHD. [SSH] DATO' HAJI MD YUSOFF @ MOHD YUSOFF BIN JAAFAR [SSH]	-135,000	319,209 319,209	35.874 35.874	17 Dec 2021 - 17 Dec 2021 17 Dec 2021 - 20 Dec 2021	UTDPLT	EMPLOYEES PROVIDENT FUND BOARD [SSH] DATO' JEREMY DEREK CAMPBELL DIAMOND [DIR/CEO]	-16	50,900 754	0.18
21 Dec 2021 - 21 Dec 2021	SWIFT	MR LOO YONG HUI [SSH]	-135,000	319,209	35.874	20 Dec 2021 - 20 Dec 2021	UTDPLT	DATO JEREMY DEREK CAMPBELL DIAMOND [DIR/CEO]	5	754	0.18
21 Dec 2021 - 21 Dec 2021	SWIFT	MR LOO HOOI KEAT [SSH]	-135,000	319,209	35.874	16 Dec 2021 - 16 Dec 2021	UTDPLT	EMPLOYEES PROVIDENT FUND BOARD [SSH]	-29	50,916	12.2
21 Dec 2021 - 21 Dec 2021	SWIFT	MR LOO HOOI KEAT [DIR/CEO]	-135,000	319,209	35.874	15 Dec 2021 - 15 Dec 2021	UTDPLT	EMPLOYEES PROVIDENT FUND BOARD [SSH]	-16	50,945	12.2
1 Dec 2021 - 21 Dec 2021	SWIFT	MR LOO YONG HUI [DIR/CEO]	-135,000	319,209	35.874	16 Dec 2021 - 16 Dec 2021	VERSATL	NSK TRADING SDN BHD [SSH]	1,466	98,432	33.3
1 Dec 2021 - 21 Dec 2021	SWIFT	KUMPULAN WANG PERSARAAN (DIPERBADANKAN) [SSH]	99,683	99,683	11.203	16 Dec 2021 - 16 Dec 2021	VERSATL	MR LIM AH CHUAN [SSH]	1,466	93,432	33.3
1 Dec 2021 - 21 Dec 2021	SWIFT	KUMPULAN WANG PERSARAAN (DIPERBADANKAN) [SSH]	-18,500	81,183	9.124	16 Dec 2021 - 16 Dec 2021	VERSATL	MR LIM AH CHAI [SSH]	1,466	93,432	33.3
7 Dec 2021 - 17 Dec 2021	SWIFT	TAN SRI DATO' SRI ABI MUSA ASA'ARI BIN MOHAMED NOR [DIR/CEO]	500	500	0.056	16 Dec 2021 - 16 Dec 2021	VERSATL	MR LIM CHOU BU [SSH]	1,466	93,432	33.3
7 Dec 2021 - 17 Dec 2021	SWIFT	DATO' GOPIKRISHNAN A/L N.S. MENON [DIR/CEO]	500	500	0.056	22 Dec 2021 - 23 Dec 2021	WIDAD	TAN SRI MUHAMMAD IKMAL OPAT BIN ABDULLAH [SSH]	28,000	1,501,237	54.5
7 Dec 2021 - 17 Dec 2021 7 Dec 2021 - 17 Dec 2021	SWIFT	DATUK NORIPAH BINTI KAMSO [DIR/CEO] PUAN ROZAINAH BINTI AWANG [DIR/CEO]	500 100	500 100	0.056	22 Dec 2021 - 23 Dec 2021 23 Dec 2021 - 23 Dec 2021	WIDAD	WIDAD BUSINESS GROUP SDN. BHD. [SSH] KUMPULAN WANG PERSARAAN (DIPERBADANKAN) [SSH]	28,000 226	1,335,921 208,100	48.5
23 Dec 2021 - 17 Dec 2021	TAANN	DATO WONG KUO HEA [DIR/CEO]	13	154,872	35.16	21 Dec 2021 - 21 Dec 2021	WPRTS	EMPLOYEES PROVIDENT FUND BOARD [SSH]	683	208,100	6.48
23 Dec 2021 - 23 Dec 2021	TAANN	DATO WONG KUO HEA [SSH]	13	149,762	34	22 Dec 2021 - 22 Dec 2021	WPRTS	KUMPULAN WANG PERSARAAN (DIPERBADANKAN) [SSH]	323	207,874	6.09
22 Dec 2021 - 22 Dec 2021	TAANN	DATO WONG KUO HEA [DIR/CEO]	17	154,859	35.157	20 Dec 2021 - 20 Dec 2021	WPRTS	EMPLOYEES PROVIDENT FUND BOARD [SSH]	288	220,434	6.46
22 Dec 2021 - 22 Dec 2021	TAANN	DATO WONG KUO HEA [SSH]	17	149,749	33.997	21 Dec 2021 - 21 Dec 2021	WPRTS	KUMPULAN WANG PERSARAAN (DIPERBADANKAN) [SSH]	142	207,552	6.08
21 Dec 2021 - 21 Dec 2021	TAANN	DATO WONG KUO HEA [DIR/CEO]	47	154,842	35.153	20 Dec 2021 - 20 Dec 2021	WPRTS	KUMPULAN WANG PERSARAAN (DIPERBADANKAN) [SSH]	105	207,410	6.08
21 Dec 2021 - 21 Dec 2021	TAANN	DATO WONG KUO HEA [SSH]	47	149,732	33.993	16 Dec 2021 - 16 Dec 2021	WPRTS	EMPLOYEES PROVIDENT FUND BOARD [SSH]	929	220,147	6.45
21 Dec 2021 - 21 Dec 2021	TAKAFUL	EMPLOYEES PROVIDENT FUND BOARD [SSH]	-107	90,693	10.853	15 Dec 2021 - 15 Dec 2021	WPRTS	EMPLOYEES PROVIDENT FUND BOARD [SSH]	892	219,218	6.42
20 Dec 2021 - 20 Dec 2021	TAKAFUL	EMPLOYEES PROVIDENT FUND BOARD [SSH]	622	90,800	10.866	22 Dec 2021 - 22 Dec 2021	WTHORSE	MR LIAO YUAN SHUN [SSH]	366	20,259	9.18
7 Dec 2021 - 17 Dec 2021	TAKAFUL	EMPLOYEES PROVIDENT FUND BOARD [SSH] EMPLOYEES PROVIDENT FUND BOARD [SSH]	284	90,178	10.792	22 Dec 2021 - 22 Dec 2021 22 Dec 2021 - 22 Dec 2021	WTHORSE	MR LIAO YUAN SHUN (SSH)	6,500 6,500	20,259 20,259	9.18
6 Dec 2021 - 16 Dec 2021 5 Dec 2021 - 15 Dec 2021	TAKAFUL	EMPLOYEES PROVIDENT FUND BOARD [SSH]	624	89,895 89,683	10.732	22 Dec 2021 - 22 Dec 2021	WTHORSE	MR LIAO YUAN SHUN [DIR/CEO] MR LIAO YUAN SHUN [DIR/CEO]	366	20,259	9.18
23 Dec 2021 - 23 Dec 2021	TAMBUN	MR TEH KIAK SENG [DIR/CEO]	2,500	203,388	46.65	22 Dec 2021 - 22 Dec 2021	WTHORSE	MR LIAO SHEN HUA [SSH]	-366	11,467	5.19
0 Dec 2021 - 21 Dec 2021	TAMBUN	MR TEH KIAK SENG [DIR/CEO]	128	200,888	46.07	22 Dec 2021 - 22 Dec 2021	WTHORSE	MR LIAO SHEN YAO [SSH]	366	11,167	5.06
2 Dec 2021 - 22 Dec 2021	TENAGA	KUMPULAN WANG PERSARAAN (DIPERBADANKAN) [SSH]	-500	422,212	7.38	22 Dec 2021 - 22 Dec 2021	WTHORSE	MR LIAO HUNG-CHANG [DIR/CEO]	-1,338	7,838	3.55
1 Dec 2021 - 21 Dec 2021	TIMECOM	EMPLOYEES PROVIDENT FUND BOARD [SSH]	798	212,272	11.627	24 Dec 2021 - 24 Dec 2021	YBS	YONG CHAN CHEAH [DIR/CEO]	523	36,770	14.6
0 Dec 2021 - 20 Dec 2021	TIMECOM	EMPLOYEES PROVIDENT FUND BOARD [SSH]	717	211,475	11.584	24 Dec 2021 - 24 Dec 2021	YBS	YONG CHAN CHEAH [SSH]	523	36,770	14.6
7 Dec 2021 - 17 Dec 2021	TIMECOM	EMPLOYEES PROVIDENT FUND BOARD [SSH]	86	210,757	11.544	24 Dec 2021 - 24 Dec 2021	YBS	YONG SWEE CHUAN [SSH]	523	36,770	14.6
6 Dec 2021 - 16 Dec 2021	TIMECOM	EMPLOYEES PROVIDENT FUND BOARD [SSH]	-272	210,672	11.54	24 Dec 2021 - 24 Dec 2021	YBS	YONG SWEE CHUAN [DIR/CEO]	523	36,770	14.6
5 Dec 2021 - 15 Dec 2021	TIMECOM	EMPLOYEES PROVIDENT FUND BOARD [SSH]	-14	210,944	11.555	24 Dec 2021 - 24 Dec 2021	YBS	LOW HEE CHUNG [DIR/CEO]	100	200	0.07
7 Dec 2021 - 17 Dec 2021 7 Dec 2021 - 17 Dec 2021	TITIJYA	MR LIM POH YIT [SSH] MR LIM POH YIT [DIR/CEO]	3,800 3,800	811,120 811,120	63.564 63.564	24 Dec 2021 - 24 Dec 2021 15 Dec 2021 - 15 Dec 2021	YBS YBS	GOR SIEW YENG [DIR/CEO] CHEAH JIK CAPITAL SDN. BHD. [SSH]	76 36,248	152 36,248	0.06
7 Dec 2021 - 17 Dec 2021 7 Dec 2021 - 17 Dec 2021	TITIJYA	MISS LIM PUAY FUNG [DIR/CEO]	3,800	745,508	58.422	15 Dec 2021 - 15 Dec 2021	YBS	YONG CHAN CHEAH [DIR/CEO]	85,943	36,248	14.6
7 Dec 2021 - 17 Dec 2021	TITIJYA	MISS LIM PUAY FUNG [SH]	3,800	745,508	58.422	15 Dec 2021 - 15 Dec 2021	YBS	YONG CHAN CHEAN [SINCLO]	85,943	36,248	14.6
7 Dec 2021 - 17 Dec 2021	TITIJYA	TITIJAYA GROUP SDN. BHD. [SSH]	3,800	745,018	58.384	15 Dec 2021 - 15 Dec 2021	YBS	INDOWANG SDN. BHD. [SSH]	-9,352	36,248	14.6
3 Dec 2021 - 23 Dec 2021	TJSETIA	ENCIK NOR ADHA BIN YAHYA [DIR/CEO]	-100	150	0.047	15 Dec 2021 - 15 Dec 2021	YBS	MISS KOH PEI SAN [SSH]	36,248	36,248	14.6
1 Dec 2021 - 21 Dec 2021	тм	EMPLOYEE PROVIDENT FUND BOARD (EPF BOARD) [SSH]	1,486	702,381	18.613	15 Dec 2021 - 15 Dec 2021	YBS	YONG SWEE CHUAN [SSH]	-22,800	36,248	14.6
2 Dec 2021 - 22 Dec 2021	тм	KUMPULAN WANG PERSARAAN (DIPERBADANKAN) [SSH]	-72	385,196	10.207	15 Dec 2021 - 15 Dec 2021	YBS	YONG SWEE CHUAN [DIR/CEO]	-22,800	36,248	14.6
0 Dec 2021 - 20 Dec 2021	TM	EMPLOYEE PROVIDENT FUND BOARD (EPF BOARD) [SSH]	1,985	700,895	18.573	21 Dec 2021 - 21 Dec 2021	YINSON	EMPLOYEES PROVIDENT FUND BOARD [SSH]	282	164,175	15.4
7 Dec 2021 - 17 Dec 2021	TM	EMPLOYEE PROVIDENT FUND BOARD (EPF BOARD) [SSH]	674	698,910	18.521	20 Dec 2021 - 20 Dec 2021	YINSON	EMPLOYEES PROVIDENT FUND BOARD [SSH]	412	163,893	15.3
0 Dec 2021 - 20 Dec 2021	TM	KUMPULAN WANG PERSARAAN (DIPERBADANKAN) [SSH]	-500	385,269	10.209	17 Dec 2021 - 17 Dec 2021	YINSON	EMPLOYEES PROVIDENT FUND BOARD [SSH]	239	163,481	15.3
6 Dec 2021 - 16 Dec 2021 5 Dec 2021 - 15 Dec 2021	TM TM	EMPLOYEE PROVIDENT FUND BOARD (EPF BOARD) [SSH] EMPLOYEE PROVIDENT FUND BOARD (EPF BOARD) [SSH]	297 660	698,237 697,940	18.503 18.495	16 Dec 2021 - 16 Dec 2021 15 Dec 2021 - 15 Dec 2021	YINSON	EMPLOYEES PROVIDENT FUND BOARD [SSH] EMPLOYEES PROVIDENT FUND BOARD [SSH]	25	163,242 163,234	15.3
5 Dec 2021 - 15 Dec 2021 1 Dec 2021 - 21 Dec 2021	TOPGLOV	EMPLOYEE PROVIDENT FUND BOARD (EPF BOARD) [SSH]	300	483,774	6.042	15 Dec 2021 - 15 Dec 2021 21 Dec 2021 - 21 Dec 2021	YINSON	EMPLOYEES PROVIDENT FUND BOARD [SSH]	-1,000	455,379	5.62
0 Dec 2021 - 20 Dec 2021	TOPGLOV	EMPLOYEES PROVIDENT FUND BOARD [SSH]	250	483,474	6.038	20 Dec 2021 - 20 Dec 2021	YTLPOWR	EMPLOYEES PROVIDENT FUND BOARD [SSH]	-650	455,379	5.63
7 Dec 2021 - 17 Dec 2021	TOPGLOV	EMPLOYEES PROVIDENT FUND BOARD [SSH]	812	483,224	6.035	17 Dec 2021 - 17 Dec 2021	YTLPOWR	EMPLOYEES PROVIDENT FUND BOARD [SSH]	-1,000	457,029	5.64
6 Dec 2021 - 16 Dec 2021	TOPGLOV	EMPLOYEES PROVIDENT FUND BOARD [SSH]	128	482,411	6.025	16 Dec 2021 - 16 Dec 2021	YTLPOWR	EMPLOYEES PROVIDENT FUND BOARD [SSH]	-1,000	458,029	5.65
5 Dec 2021 - 15 Dec 2021	TOPGLOV	EMPLOYEES PROVIDENT FUND BOARD [SSH]	500	482,283	6.023	15 Dec 2021 - 15 Dec 2021	YTLPOWR	EMPLOYEES PROVIDENT FUND BOARD [SSH]	-1,000	459,829	5.67
4 Dec 2021 - 24 Dec 2021	TSH	TAN AIK PEN [DIR/CEO]	450	246,749	17.878	21 Dec 2021 - 22 Dec 2021	ZECON	DATUK HAJI ZAINAL ABIDIN BIN HAJI AHMAD [DIR/CEO]	84	62,523	42.6
3 Dec 2021 - 23 Dec 2021	тѕн	TAN AIK PEN [SSH]	450	246,299	17.846	21 Dec 2021 - 22 Dec 2021	ZECON	DATUK HAJI ZAINAL ABIDIN BIN HAJI AHMAD [SSH]	84	62,523	42.6
23 Dec 2021 - 23 Dec 2021	TSH	TAN AIK PEN [DIR/CEO]	450	246,299	17.846	17 Dec 2021 - 17 Dec 2021	ZECON	DATUK HAJI ZAINAL ABIDIN BIN HAJI AHMAD (DIR/CEO)	67	62,443	42.5
22 Dec 2021 - 22 Dec 2021	TSH	TAN AIK PEN [SSH]	450	245,849	17.813	17 Dec 2021 - 17 Dec 2021	ZECON	DATUK HAJI ZAINAL ABIDIN BIN HAJI AHMAD [SSH]	67	62.443	42.5

22 Dec 2021 - 22 Dec 2021	TSH	TAN AIK PEN [SSH]	450	245,849	17.813
22 Dec 2021 - 22 Dec 2021	TSH	TAN AIK PEN [DIR/CEO]	450	245,849	17.813

17 Dec 2021 - 17 Dec 2021 ZECON

DATUK HAJI ZAINAL ABIDIN BIN HAJI AHMAD [SSH]

67 62,443 42.561

Disclaimer: The Information in Insider Activity is extracted from www.shareinvestor.com/fundamental/insider trades. The information on this page is provided as a service to readers. It does not constitute financial advice and/or any investment recommendations. We assume no liability for damages resulting from or arising out of the use of such information. Whilst every effort is made to ensure accuracy, the information presented is not the official record of shareholder filings. Readers are advised to read the original filings on the Bursa Malaysia website at www.bursamalaysia.com







Stock Markets Data At Your Fingertips

Powerful browser-based market analytics platform. Access from anywhere

> click here to start your 9 Day free trial





AirAsia Group Berhad

AirAsia Group Berhad **(AIRASIA)** has issued a total of 470,214,214 Placement Shares and raised gross proceeds of RM336.5 million from the Private Placement, via the following tranches: -

- (i) 369,846,852 Placement Shares, being the first tranche of Placement Shares for the Private Placement, was listed on the Main Market of Bursa Securities on 19 February 2021; and
- (ii) 100,367,362 Placement Shares, being the second tranche of Placement Shares for the Private Placement, was listed on the Main Market of Bursa Securities on 17 March 2021.

Further to the above, on behalf of the Board, RHB Investment Bank wishes to announce that the Company has decided not to place out the remaining Placement Shares of the Private Placement. As such, the Private Placement is deemed completed.





FACB Industries Incorporated Berhad

FACB Industries Incorporated Berhad (FACBIND) is pleased to announce that all proposed resolutions at the 42nd Annual General Meeting of FACB Industries Incorporated Berhad held on 1 December 2021 were passed by way of poll. Resolutions 6, 7 and 8 went through a two-tier voting process. The results of the poll were validated by the independent scrutineer Lawco Corporate Services Sdn Bhd.



Hock Seng Lee Berhad

The Board of Directors of Hock Seng Lee Berhad **(HSL)** wishes to

announce that the Company had on 30 December 2021 received notices of change of direct and indirect interests of substantial shareholders from Hock Seng Lee Enterprise Sdn Bhd, the holding company of HSLB, Dato Yu Chee Hoe (Dato Paul) and Tang Sing Ngiik (TSN) (collectively, referred to as Substantial Shareholders). As at 30 December 2021, the collective shareholdings of the Substantial Shareholders in HSLB is 84.19%.

In view of the above, the Company does not comply with the public shareholding spread requirements pursuant to Paragraph 8.02(1) of the Listing Requirements whereby a listed issuer must ensure that at least 25% of its total listed shares (excluding treasury shares) are in the hands of public shareholders. The Company will be writing to HSLE to enquire on its plans, if any, in relation to rectification to the public shareholding spread. In the meantime, the Company will make the necessary application to Bursa Securities for an extension of time to rectify the shortfall in the public shareholding spread.



Malaysia Airports Holdings Berhad

Malaysia Airports Holdings Berhad **(AIRPORT)** is pleased to announce that the Company has, on 30 December 2021, successfully issued the Senior Sukuk Wakalah in aggregate of RM800.0 million in nominal value (Sukuk Issuance) from its Sukuk Wakalah Programme, with the following salient terms:

	Tranche 1	Tranche 2	Tranche 3
Nominal Value	RM475.0 million	RM225.0 million	RM100.0 million
Issue Date	30 December	30 December	30 December
	2021	2021	2021
Maturity Date	30 December	29 December	30 December
	2026	2028	2031
Tenure	5 years	7 years	10 years
Periodic	3.87%	4.14%	4.25%
Distribution Rate			
(per annum,			
payable semi-			
annually)			

The Senior Sukuk Wakalah issued under the Sukuk Wakalah Programme has been assigned a credit rating of "AAA" with a stable outlook by RAM Rating Services Berhad and the proceeds from the Sukuk Issuance shall be utilised by the AIRPORT group of companies for working capital requirements, capital expenditure, general investments, general corporate purposes, refinancing of existing borrowings or financings of AIRPORT group and/or defrayment of fees and expenses under the Sukuk Wakalah Programme, all of which shall be Shariah compliant. The Sukuk Issuance represents a re-tap in the debt capital markets by AIRPORT since its last issuance in 2020. AIRPORT managed to tap on prospects of market recovery and garnered robust demand for its Senior Sukuk Wakalah with a final bid-to-cover ratio of more than 5 times the final issue size. On the back of this, AIRPORT had also successfully tightened the final price of the Senior Sukuk Wakalah substantially from the initial price guidance and the Senior Sukuk Wakalah was subsequently upsized from the initial target issue size of RM500.0 million to RM800.0 million.



HSBC Amanah Malaysia Berhad, Maybank Investment Bank Berhad and RHB Investment Bank Berhad are the Joint Lead Managers for the Sukuk Issuance.

IDIMENSION

ntroduces its first

iDimension Consolidated Berhad

The Board of Directors of iDimension Consolidated Bhd **(IDMENSN)** wishes to inform that all of the resolutions as per the Notice of the Eleventh Annual General Meeting dated 29 October 2021 were duly passed and approved by the shareholders of the Company at the 11th AGM held today. All the resolutions were voted by poll and the results of the poll were validated by Commercial Quest Sdn. Bhd., the independent scrutineer appointed by the Company.



Disclaimer: The information in the Investor Relations page is extracted from individual companies' announcements in www.bursamalaysia. com. The information on this page is provided as a service to readers. We assume no liability for damages resulting from or arising out of the use of such information. Whilst every effort is made to ensure accuracy, the information presented has been simplified for your reading pleasure. Readers are advised to read the original and complete filings on the Bursa Malaysia website at https://www.bursamalaysia.com/market_information/announcements/company_announcement



MNRB Holdings Berhad

MNRB Holdings Berhad **(MNRB)** wishes to announce the various changes to the composition of the Board Committees effective 1 January 2022.

The changes to the compositions are made in line with the following: -

- 1. The consolidation of two (2) Board Committees of MNRB namely Nomination Committee and Remuneration Committee.
- 2. The formation of the Group Nomination & Remuneration Committee ("GNRC") arising from item (1) above, effective 1 January 2022.
- 3. Practice 1.4 of the Malaysian Code on Corporate Governance [As at 28 April 2021] ("MCCG") issued by Securities Commission Malaysia.

The GNRC was approved by the Board of MNRB to be set up with the objective to enhance efficiency, transparency, and governance. It shall function on a Group basis and is empowered to consider related matters across the MNRB Group. The Board views this as an effective way to promote consistency of practices and implementations thus creating Group harmonisation. In adopting Practice 1.4 of the MCCG, the Board of MNRB had resolved for Y.Bhg Datuk Johar Che Mat, Chairman of MNRB to cease as a member of the Audit Committee and he will not be appointed as a member of GNRC.



Get market moving news and analyses. Regular columns include **Behind The Action** and **From The Observer**

Leaderboard • Shariah Hot Stocks • Shariah Momentum Up Stocks • Non Shariah Hot Stocks • Up Trending Stocks • Growth Stocks • Dividend Stocks • Long Companies • Insider Activity • Investor Relations • Regional Markets









We are honoured to receive

Best IR Website (Small Cap)



TAN CHONG MOTOR HOLDINGS BERHAD

Thank you for your trust and recognition.

TAN CHONG MOTOR HOLDINGS BERHAD 197201001333 (12999-P)C+603 4047 8888C +603 4047 8888C +603 4047 8888C +603 4047 8888

The state of the s

REGIONAL MARKETS 25

Over 5 trading days



ShareInvestor WebPro (www.shareinvestor.com/my)
Price > Stock Prices
Select Market: NASDAQ / NYSE / IDX / SET / HKEX / SGX (One bourse at a time)
select Stocks Tab
A select Boolsing Tap Calorer or Tap Looper (Over E Tapling Dava)

select Ranking Top Gainers or Top Losers (Over 5 Trading Days) Mouse over Column Layout > select Edit Customs > select Name > select Last Done Price > select 5 Days Change > select 52 Weeks High > select 52 Weeks Low > Mouse Over Column Layout > select Custom

NASDAQ (USD)

Top Gainers									
Name	Last Done	Change Over 5 Days	52 Weeks High	52 Weeks Low					
MERCADOLIBRE INC	1,356.460	+93.730	2,020.000	1,018.730					
ATRION CORP	699.900	+40.430	805.620	579.960					
EQUINIX INC	845.490	+26.730	885.260	586.730					
HINGHAM INSTITUTION FOR SAVINGS	415.950	+24.410	406.180	210.760					
COCA-COLA CONSOLIDATED INC	616.900	+23.400	619.150	252.140					

Top Losers Change Over 5 Days 52 Weeks 52 Weeks Last Done Name High Low FIRST CITIZENS BANCSHARES INC NRTH 811.020 -53.330 915.400 558.440 3,372.890 AMAZON COM INC -48.480 3,773.078 2,881.000 MICROSTRATEGY 562.340 -34.870 1,315.000 344.000 DEXCOM INC 541.310 -30.700 659.452 318.450 BRIDGEBIO PHARMA INC 14.550 -26.070 73.500 11.200

NYSE (USD)

Top Gainers								
Name	Last Done	Change Over 5 Days	52 Weeks High	52 Weeks Low				
BERKSHIRE HATHAWAY INC	452,700.000	+8046.000	454,550.000	340,816.060				
NVR INC	5,906.030	+121.400	5,982.445	3,885.000				
METTLER-TOLEDO INTERNATIONAL INC	1,702.530	+76.300	1,707.990	1,033.400				
AUTOZONE INC	2,084.520	+70.020	2,110.000	1,111.710				
CABLE ONE INC	1,772.280	+34.150	2,326.800	1,621.186				

Top Losers							
Name	Last Done	Change Over 5 Days	52 Weeks High	52 Weeks Low			
SHOPIFY INC	1,398.240	-41.090	1,762.918	1,005.140			
BIGLARI HOLDINGS INC	697.000	-21.666	948.970	525.000			
HUBSPOT INC	663.250	-11.750	866.000	347.780			
WAYFAIR INC	192.810	-11.560	369.000	183.740			
BOSTON BEER CO INC	514.680	-10.190	1,349.980	435.120			

IDX (Rupiah)

Top Gainers

Name	Last Done	Change Over 5 Days	52 Weeks High	52 Weeks Low
DCI INDONESIA TBK.	43,975.000	+7875.000	4,780.000	525.000
GOLDEN ENERGY MINES TBK.	7,950.000	+1925.000	9,650.000	2,550.000
PIONEERINDO GOURMET INTERNATIONAL TBK.	7,000.000	+1700.000	8,375.000	2,470.000
SINARMAS MULTIARTHA TBK.	11,750.000	+950.000	15,000.000	9,900.000
MNC STUDIOS INTERNATIONAL TBK.	2,480.000	+885.000	2,490.000	142.000

Top Losers								
Name	Last Done	Change Over 5 Days	52 Weeks High	52 Weeks Low				
BANK JAGO TBK.	16,000.000	-1,650.000	19,050.000	3,433.421				
INDOSTERLING TECHNOMEDIA TBK.	6,800.000	-1,425.000	2,380.000	111.000				
BANK MASPION INDONESIA TBK.	1,730.000	-650.000	2,760.000	332.000				
SONA TOPAS TOURISM INDUSTRY TBK.	5,475.000	-525.000	7,400.000	3,720.000				
BANK BUMI ARTA TBK.	3,240.000	-410.000	5,175.000	376.000				

SET (Thai Baht)

-		
Ton	Gaiı	anre

Top Gamers					
Name	Last Done	Change Over 5 Days	52 Weeks High	52 Weeks Low	
BBIK	81.250	+18.500	84.000	27.500	
ADVANC	230.000	+14.000	230.000	164.000	
FE	195.000	+10.000	240.000	140.500	
DITTO	27.250	+8.350	27.750	15.000	
SCC	386.000	+6.000	474.000	364.000	

Top Losers Change 52 Weeks 52 Weeks Name Last Done **Over 5 Days** High Low DELTA 412.000 -6.000 804.000 286.000 95.500 TQM 97.000 -4.500 136.000 MTI 110.500 -4.000 118.500 82.000 SVH 400.000 -4.000 426.000 391.000 TTI 26.750 -3.000 35.250 18.000

HKEX (HKD)

Top Gainers									
Name	Last Done	Change Over 5 Days	52 Weeks High	52 Weeks Low					
GUSHENGTANG HLDGS LTD	35.300	+7.400	35.900	23.150					
SHANGHAI HEARTCARE MEDICAL TECHNOLO	103.300	+5.400	147.500	70.300					
ORIENT OVERSEAS INT	185.800	+4.800	201.600	64.050					
SHANGHAI BIO-HEART BIOLOGICAL TECHN	24.600	+4.200	24.600	18.320					
ASYMCHEM LABORATORIES (TIANJIN) CO	319.600	+3.600	388.000	292.600					

Top Losers					
Name	Last Done	Change Over 5 Days	52 Weeks High	52 Weeks Low	
SENSETIME GRP INC	4.130	-57.170	4.740	3.900	

KINTOR PHARMACEUTICAL LTD	11.940	-35.310	89.000	7.000
BILIBILI INC	332.800	-22.400	1,052.000	328.200
ZAI LAB LIMITED	488.000	-22.000	1,509.000	429.400
TENCENT HOLDINGS LIMITED	443.400	-16.800	775.500	412.200

SGX (SGD)

Top Gainers					Top Losers				
Name	Last Done	Change Over 5 Days	52 Weeks High	52 Weeks Low	Name	Last Done	Change Over 5 Days	52 Weeks High	52 Weeks Low
IFAST	8.450	+0.530	10.100	3.000	AZEUS	7.600	-0.600	10.060	1.400
ISETAN	3.830	+0.270	4.780	2.910	JMH USD	55.580	-0.140	68.880	49.130
UOB	27.000	+0.270	28.170	22.410	AEI^	0.810	-0.130	1.461	0.651
CITYDEV	6.810	+0.180	8.301	6.522	CROMWELL REIT SGD	3.900	-0.070	4.470	3.450
HAW PAR	11.430	+0.180	13.800	10.610	BHG RETAIL REIT	0.570	-0.050	0.625	0.440

Disclaimer: The information on this page is provided as a service to readers. It does not constitute financial advice and/or any investment recommendations. Past performance is not indicative of future results. We assume no liability for damages resulting from or arising out of the use of such information. It would be best if you did your own research to make your personal investment decisions wisely or consult a licenced investment advisor.