





# SHIFT TO HYBRID AGMS AS THE INDUSTRY GOLD STANDARD

(page 25-31)

# Devanesan Evanson

CEO Minority Shareholders Watch Group (MSWG)

# **CONTENTS**

- 04LEADERBOARD
- SPECIAL FEATURE 05 by Principal Malaysia
- SHARIAH HOT STOCKS 10
- 11 **COMPANY SPOTLIGHT**
- SHARIAH MOMENTUM UP 13 STOCKS
- 15 **NON SHARIAH HOT STOCKS**
- 17 **UP TRENDING STOCKS**
- 19 **VALUE STOCKS**

- **GROWTH STOCKS** 20
- 32 **DIVIDEND STOCKS**
- 22 **BROKERS' CALL**
- 23 LONG COMPANIES
- 25 C-suite -**Devanesan Evanson** - CEO Minority **Shareholders Watch** Group (MSWG)
- 32 **MARKET SENTIMENTS**
- 36 **REGIONAL MARKETS**

- **INSIDER ACTIVITY** 37
- **INVESTOR RELATIONS** 40
- 46 CAREERS AT **SHAREINVESTOR**





## **SHAREINVESTOR®**

Invest with Knowledge

#### **CORPORATE**

Managing Director (Malaysia) & Publisher **Edward Stanislaus** edward@shareinvestor.com

#### **SALES & MARKETING**

Director Elizabeth Tan elizabeth.tan@shareinvestor.com

**Online IR, Ads & Sponsorship Sales** Manager Letticia Wong letticia.wong@shareinvestor.com Sharon Lee sharon.lee@shareinvestor.com

#### MARKET DATA ANALYTICS

(marketdata.my@shareinvestor.com) Account Manager Heidee Ahmad heidee.ahmad@shareinvestor.com

Coordinator Watie Nordin watie.nordin@shareinvestor.com

#### **MARKET DATA ANALYTICS & EDITORIAL**

Market Data & Media Coordinator Silas Emmanuel Joseph

Market Data Analyst Nickson Aw

#### MARKETING COMMUNICATIONS

#### Marcomm Manager Danny Ng

danny.ng@shareinvestor.com

**Marcomm Executive** Farah Azwani farah.azwani@shareinvestor.com

#### **CREATIVE & DESIGN**

Manager Asst. Manager Senior Graphic Designer | Anthony Lau Web Developer

| Andric See | Ivy Yap | Nurul Atigah Aiman Jasmin Izwan Rusli

#### **IT APPS**

**Project Manager** Sr. Software Engineer Software Engineer

| Amir Yusoff | Mohd. Oasem | Lian Kok Keong

| Ng Jin Yng

| Christopher Lee

| Lim Dau Hee

| Teo Siew May

#### **FINANCE, ADMIN & HR**

| Shireen Goh Manager Sn. Accounts Executive | Jessie Ho Accounts Assistant

#### SHAREINVESTOR HOLDINGS | Patrick Daniel

Chairman Group CEO Group COO Group CFO



GIVE A MAN A FISH AND YOU FEED HIM FOR A DAY; TEACH A MAN TO FISH AND YOU FEED HIM FOR A LIFETIME

#### ShareInvestor Malavsia Sdn. Bhd.

(200001023956) (526564-M) Unit No. DF2-07-03A. Level 7, Persoft Tower, 6B Persiaran Tropicana, 47410 Petaling Jaya, Selangor Darul Ehsan.

Hotline: 603 7803 1791 Mobile : 011 6343 8939

Website : www.ShareInvestor.com.my www.ShareInvestorHoldings.com www.Facebook.com/ShareInvestorMalaysia

**ADVERTISEMENT ENQUIRY** 









# **LEADERBOARD**

## www.shareinvestor.com - market data at your fingertips



# ShareInvestor WebPro (www.shareinvestor.com/my) Prices > Stock Prices > Bursa > click Stocks tab

- mouse over Ranking > select Top Active > all Shariah stocks are denoted with an [S] > mouse over Column Layout > select Edit Customs > select Name > select Volume > select Last Done Price > Mouse Over Column Layout > select Custom
- mouse over Ranking > select Top Turnover > all Shariah stocks are denoted with an [S] > mouse over Column Layout > select Edit Customs > select Name > select Last Done Price > select Value > Mouse Over Column Layout > select Custom

#### Shariah Top Actives (as at Yesterday)

Name	Price (RM)	Volume
MQTECH [S]	0.050	1,530,222
AHB [S]	0.145	1,105,071
BORNOIL [S]	0.025	672,505
KNM [S]	0.050	587,543
HIBISCS [S]	1.000	482,910
DATAPRP [S]	0.305	472,654
SMTRACK [S]	0.060	440,379
CNASIA [S]	0.300	425,018
SCIB [S]	0.175	388,107
MYEG [S]	0.885	346,340

#### **Top Gainers** (over 5 Trading days as at Yesterday)

Name	Price (RM)	Change (RM)
COMCORP	0.915	+0.825
CFM	2.360	+0.570
LPI	13.120	+0.400
PINEAPP	1.110	+0.380
UTDPLT	15.000	+0.360
COASTAL	2.550	+0.290
BKAWAN	20.880	+0.280
INFOM	1.090	+0.270
RVIEW	3.700	+0.250
AORB	3.040	+0.220

#### Top Losers (over 5 Trading days as at Yesterday)

Name	Price (RM)	Change (RM)
MPI	29.000	-2.700
NESTLE	135.200	-2.300
PETDAG	21.980	-1.020
PANAMY	23.000	-0.900
HAPSENG	6.220	-0.460
HLFG	18.340	-0.420
DLADY	30.600	-0.400
KLK	21.000	-0.400
RALCO	0.880	-0.360
TENAGA	9.150	-0.350

- mouse over Ranking > select Top Gainers (Over 5 Trading Days) > mouse over Column Layout > select Edit Customs
   select Name > select Last Done Price > select 5 Days Change > select 5 Days % Change > Mouse Over Column Layout > select Custom
- 4. mouse over Ranking > select Top Losers (Over 5 Trading Days)
- 5. mouse over Ranking > select Top % Gainers (Over 5 Trading Days)
- 6. mouse over Ranking > select Top % Losers (Over 5 Trading Days)

Name	Price (RM)	Value (RM)
PCHEM [S]	8.410	102,416,294
HIBISCS [S]	1.000	48,965,871
MYEG [S]	0.885	30,847,792
GAMUDA [S]	3.940	29,931,220
IHH [S]	5.850	27,129,651
PERTAMA [S]	1.730	26,667,444
TENAGA [S]	9.150	25,720,803
TOPGLOV [S]	0.805	25,669,843
COMCORP [S]	0.915	21,253,915
HARTA [S]	1.580	19,523,396

#### Shariah Top Turnover (as at Yesterday)

#### Top % Gainers (over 5 Trading days as at Yesterday)

Name	Price (RM)	Change (%)
COMCORP	0.915	+916.67
JERASIA	0.045	+125.00
VSOLAR	0.010	+100.00
DATAPRP	0.305	+84.85
GOCEAN	0.025	+66.67
PARLO	0.110	+57.14
PINEAPP	1.110	+52.05
KGROUP	0.015	+50.00
TRIVE	0.070	+40.00
SMI	0.505	+38.36

Top % Losers	(over 5	Trading of	days as a	at Yesterday)
--------------	---------	------------	-----------	---------------

Name	Price (RM)	Change (%)
EAH	0.010	-33.33
RALCO	0.880	-29.03
IMPIANA	0.100	-20.00
MIKROMB	0.190	-17.39
LIONIND	0.345	-17.27
G3	0.025	-16.67
TECHNAX	0.025	-16.67
MALPAC	1.020	-15.00
GPACKET	0.060	-14.29
MERIDIAN	0.030	-14.29

Disclaimer: The information on this page is provided as a service to readers. It does not constitute financial advice and/or any investment recommendations. Past performance is not indicative of future results. We assume no liability for damages resulting from or arising out of the use of such information. It would be best if you did your own research to make your personal investment decisions wisely or consult a licenced investment advisor.

# PRESERVING Your Capital With MONEY MARKET INSTRUMENTS

With increasing global economic uncertainty and projected volatility<sup>1</sup>, Principal Malaysia ("Principal") indicates money market investment instruments as an alternative to provide shelter in preserving capital. The money market investment instrument alternatives include short-term bonds, strategically leveraged for investors to stay on the defensive whilst still maintaining wealth.

# Principal

Principal In partnership with

Enjoy up to **3.2%\* p.a.** returns by investing RM10 only.

- Principal Islamic Money Market Fund Low risk, no lock in period & Shariah-compliant
- Regulated by the Securities
   Commission Malaysia
- (i) More info

#### Get Started

By proceeding, you agree to share your Personal Data with Principal subjected to the following Terms & Conditions.

# SPECIAL FEATURE

FRIDAY DEC 09, 2022 Invest

6



According to Patrick Chang, chief investment officer, Principal Malaysia and chief investment officer, equities of Principal Southeast Asia, "The world and the investment landscape have been tilting towards a more volatile, and ambiguous outlook<sup>1</sup>. We are currently looking at global headwinds such as the ongoing pandemic recovery plan, supply chain disruptions, global interest rate hikes, and the ongoing geopolitical tensions. In light of this, investors understandably may be looking at safe havens to preserve their capital."

"An alternative we may request investors is to consider money market investment instruments – this includes short-term bonds with a typical maturation period of less than a year. Progressively, money market funds have been gaining popularity and deemed to be a viable option for investors to take shelter amidst market turmoil because of its relatively low volatility<sup>2</sup>" he added.

To weather market volatility, eligible Malaysians can explore investing in Principal Islamic Money Market Fund (the "Fund") through Touch 'n Go eWallet's feature GOinvest. The Shariah-compliant fund provides investors an alternative saving option to fixed deposit products, with the flexibility to manage their finances in the medium to long-term with no fixed tenure and lock-in period.

# Benefits of investing with Principal via GOinvest.

- Low-risk investment
- No maximum investment cap
- $\checkmark$  Save and invest from as low as RM10
- ✓ The return rate is up to 3.2% p.a.\*
- ✓ Shariah-compliant
- ✓ No sales charge

\* The projected return is calculated using the expected gross return rate (per annum) from the Fund over the next 12 months, excluding any management and trustee fees.

# SPECIAL FEATURE

### Performance as of 21st November 2022 FUND

FUND	YID	<b>T</b> M	3M	6M	1 Y	SI	
PRINCIPAL ISLAMIC MONEY MARKET D		3.09	2.88			2.87	

Source: Lipper

- a) The Fund incepted on 7th June 2022
- b) Annualised return with net dividends measure
- c) Performance comparisons with indices are in MYR
- d) Past performance is not indicative of future return

# **ACHIEVE YOUR ASPIRATIONS WITH GOinvest**

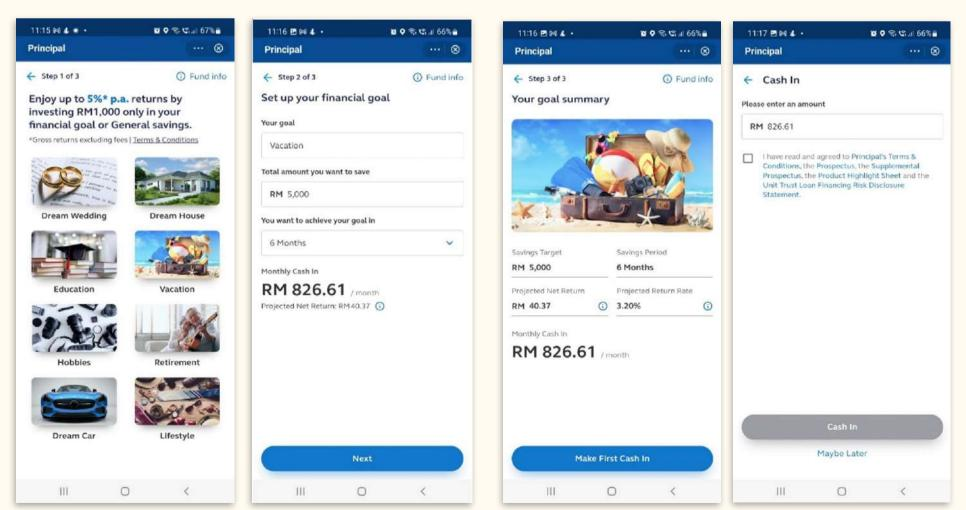
You can now invest with Principal Malaysia through GOinvest. All you need to do is build your personalised financial goals and we will manage your investments for you. To begin investing with GOinvest, you just need to launch your Touch 'n Go eWallet, click on the GOinvest app icon, then choose your financial goal and Cash In.

Step 3:

Review your financial goal and Cash In

## **Step 1:** Choose your financial goal

**Step 2:** Key in your preferred investment amount



# SPECIAL FEATURE

Principal Malaysia recently launched a campaign for eligible Malaysian where GOinvest users can earn up to 5%\* p.a. returns for RM1,000 investment. Campaign valid from now till 31 December 2022. Terms and conditions apply.

FRIDAY DEC 09, 2022 Invest

8



Checkout the promotion here: <u>https://www.principal.com.my/offer/</u> goinvest-5percent

Learn more about the Principal Islamic Money Market Fund and GOinvest as well as the Campaign at <u>www.principal.com.my/en/invest-via-goinvest</u>. You can call Customer Care Centre at 603-7723 7260 or chat via WhatsApp at 016-2999 792 or email your queries to <u>goinvest@principal.com.my</u>.

## Source:

In reference to Bloomberg, Oct/Nov 2022
 In reference to the past fund performance of <u>Principal's money market funds</u>

Disclaimer:

You are advised to read and understand the relevant Prospectus, Information Memorandum and/or Disclosure Document including any supplemental thereof and the Product Highlight Sheet (if any) before Investing. Among others, you should consider the fees and charges involved. The registration of the relevant Prospectus, Information Memorandum and/or Disclosure Document including any supplemental thereof and the Product Highlight Sheet (if any) with the Securities Commission Malaysia (SC) does not amount to nor indicate that the SC recommends or endorses the funds. A copy of the relevant Prospectus, Information Memorandum and/ or Disclosure Document at thereof and the Product Highlight Sheet (if any) may be obtained at our offices, distributors or our website at www.principal.com.my. The issuance of any units to which the relevant Prospectus, Information Memorandum and/or Disclosure Document relates will only be made on receipt of an application referred to in and accompanying a copy of the relevant Prospectus, Information Memorandum and/or Disclosure Document. Please be advised that investment in the relevant <u>unit trust</u> funds, wholesale funds and/ or <u>private retirement scheme</u> carry risk. An outline of the various risks involved are described in the relevant Prospectus, Information Memorandum and/or Disclosure Document. As an investor you should make your own risk assessment and seek professional advice, where necessary. Securities Commission Malaysia does not review advertisements produced by Principal.



English

Intermediate

FREE

Equities

 $\cap$ 

FI ACADEMY

FRIDAY DEC 09, 2022 Invest 19

# TRADING ROUTINES: How to Utilize Your



10.12.2022 (Saturday) 10am - 12pm

**REGISTER FOR FREE** 

# **AFNAN FIRDAUS**

# SHARIAH HOT STOCKS

## Price & Volume Distribution Charts (as at Yesterday)

DEFINITION: Shariah compliant stocks with Technical Analysis showing 5-days & 10-days Moving Average Price below Yesterday's Close over past 3 days and with Volume Spike.

CHART GUIDE: Volume Distribution Chart is a statistical interpretation of the current sentiment on each stock in graphical format. The highest bar categorized as >150k is likely to be traded by institutions or super dealers, while the lowest bar categorized as <15k usually represents retail investors. "Buy Up" refers to more buyers snatching up the lots queued at selling price. "Sell Down" refers to sellers selling their shares to the buying queue



#### A. Criteria > click Add Criteria

TA)>select BURSA>add criteria

• Technical Analysis Conditions tab select (i) Moving Average Below Close (ii) Volume Spike

ShareInvestor WebPro > Screener > Market Screener (FA &

- Fundamental Analysis Conditions tab >select (iii) Revenue
  Prices & Other Conditions tab > select (iv) Is Shariah Compliant Technical Analysis Conditions tab select (v) Moving Average
- Below Close
- Technical Analysis Conditions tab select (vii) Moving Average Below Close
- for type (3) days
- 2. Volume Spike Volume type (1) greater than type (5) days average 3. Revenue ("000) - select (more than) type (1) for the past select (1)
- financial year(s) 4. Is Shariah Compliant - select Yes
- 5. Moving Average Below Close select (MA) type (10) below close price for type (3) days
- Last Done Price select (more than) type (0.3)
- 7. Moving Average Below Close select (EMA) type (5) below close
- **B.** Conditions (Criteria Filters) 1. Moving Average Below Close - select (MA) type (5) below close price
  - > click Save Template > Create New Template type (Shariah Hot Stocks) > click Create > click Save Template as > select Shariah Hot Stocks >

    - > click Screen Now (may take a few minutes)
    - > Sort By: Select (Vol) Select (Desc)

Analysis

Analysis

- - - price for type (3) days

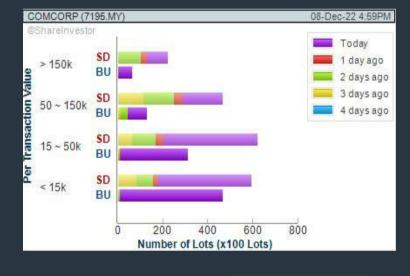
#### **CN ASIA CORPORATION BERHAD (7986)** C<sup>2</sup> Chart





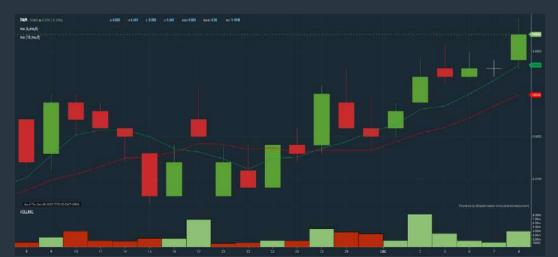
#### **COMINTEL CORPORATION BERHAD (7195)** C<sup>2</sup> Chart

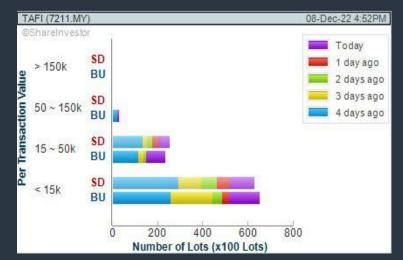




# **TAFI INDUSTRIES BERHAD (7211)**

C<sup>2</sup> Chart





Disclaimer: The information on this page is provided as a service to readers. It does not constitute financial advice and/or any investment recommendations. Past performance is not indicative of future

- > Mouse over stock name > Charts > click C<sup>2</sup> Charts or Volume Distribution



Invest |10

**Technical Analysis** 



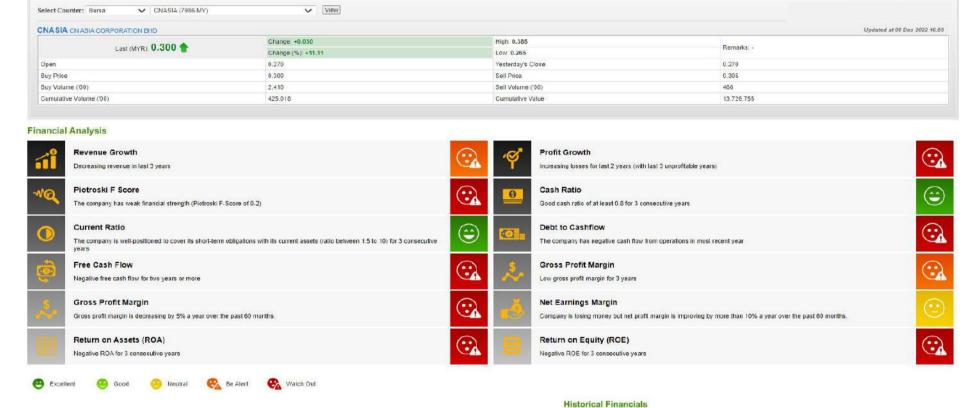
# **COMPANY SPOTLIGHT**

**COMPANY BACKGROUND** 

**CN Asia Corporation Berhad** is an investment holding company, engaged in the manufacture and sale of underground and aboveground skid tanks for the petroleum, logistics, power and general process industries. It produces dish heads and provides plate rolling services for the food and beverage processing, petrochemical, energy, and heavy engineering industries in the Asian region. The company also manufactures road tankers, such as Co2 road tankers, vacuum tankers, combination units, high pressure cleaners and jetters, LPG and chemical tankers. The company's other



main activities include metal forming, pressure vessel, heat treatment, hot flanging, and mechanical and engineering.



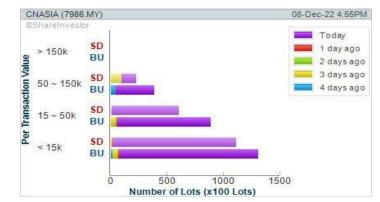




(worth RM9) Sign Up Now







Disclaimer: The information on this page is provided as a service to readers. It does not constitute financial advice and/or any investment recommendations. Past performance is not indicative of future results. We assume no liability for damages resulting from or arising out of the use of such information. It would be best if you did your own research to make your personal investment decisions wisely or consult a licenced investment advisor.

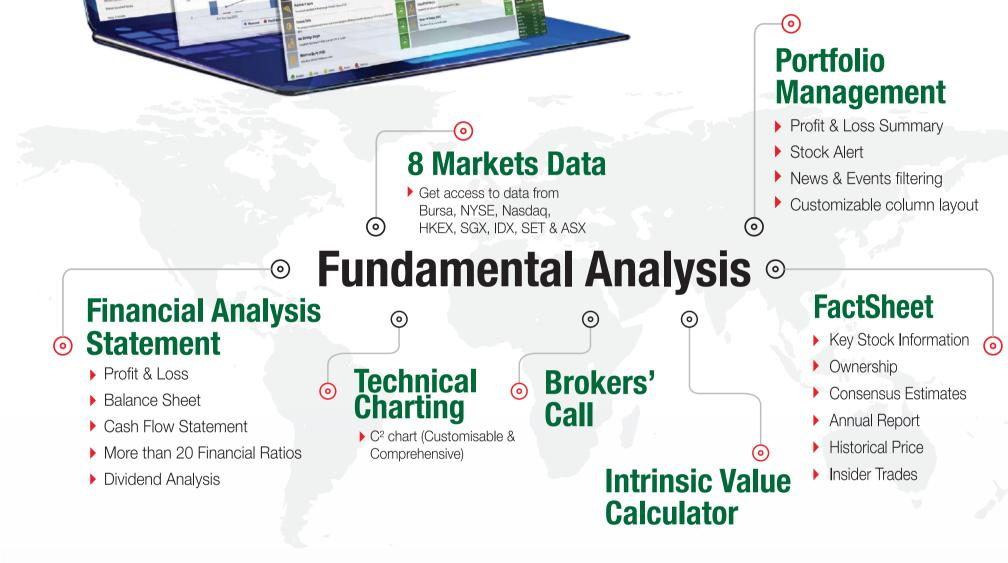
FRIDAY DEC 09, 2022 Invest | 11

FRIDAY DEC 09, 2022 **Inveșt** | 12

# **SHAREINVESTOR** WEBPR

# **STOCK MARKET DATA AT YOUR FINGERTIPS**

Powerful browser-based market analytics platform. Access from anywhere



# Introducing Smiley Grid

#### **Financial Analysis Revenue Growth** Decreasing revenue in last 3 years Profit Growth ncreasing profit in latest year (with last 2 profitable year Piotroski F Score Debt to Cashflow The company has above average financial strength (Piotroski F-Score of 6-7) High debt to cash flow for most recent ve ٢ **Gross Profit Margin** $\odot$ Free Cash Flow Consistently good gross profit margin of 20%-40% for 3 years Negative free cash flow for two years or more Net Earnings Margin Net profit margin is decreasing by 5% a year over the past 60 months. ۲ Net Earnings Margin High net profit margin of at least 20% for most recent year

Smiley Grid makes the Factsheet fast and easy to understand.

It is a shortcut where key financial data have now been interpreted for you, and presented in easy-to-understand, colour coded icons



Click here to start your 9 days FREE trial (Valued at RM10)





# SHARIAH MOMENTUM UP STOCKS

FRIDAY DEC 09. 2022

# Price & Volume Distribution Charts (as at Yesterday)

**DEFINITION:** Shariah compliant stocks with Technical Analysis showing Bullish Momentum and Price Uptrend. The share price closed at the highest price yesterday. The typical price was higher than the previous day's typical price.

**CHART GUIDE**: Volume Distribution Chart is a statistical interpretation of the current sentiment on each stock in graphical format. The highest bar categorized as >150k is likely to be traded by institutions or super dealers, while the lowest bar categorized as <15k usually represents retail investors. "Buy Up" refers to more buyers snatching up the lots queued at selling price. "Sell Down" refers to sellers selling their shares to the buying queue.



#### ShareInvestor WebPro > Screener > Market Screener (FA & TA)>select BURSA>add criteria A. Criteria

- > click Add Criteria
   Fundamental Analysis Conditions tab >select (i) Revenue
   Technical Analysis Conditions tab select (ii) Average Volume
- Technical Analysis Conditions tab select (ii) Average Volume
   Prices & Other Conditions tab > select (iii) Last Done Price
   Prices & Other Conditions tab > select (iv) Is Shariah Compliant
- Prices & Other Conditions tab > select (iv) Is Shariah Complian
   Technical Analysis Conditions tab select (v) RSI Overbought
- Technical Analysis Conditions tab select (vi) Moving Average Below Close
- Technical Analysis Conditions tab select (vii) CCI Overbought

#### B. Conditions (Criteria Filters)

- 1. Revenue (\*000) select (more than) type (1) for the past select (1) financial year(s)
- Average Volume type (1) days average volume greater than type (10000) lots
- 3. Last Done Price select (more than) type (0.3)
- 4. Is Shariah Compliant select Yes 5. RSI Overbought – select RSI 1 above 99 for 1 days
- 6. Moving Average Below Close select (MA) type (10) below close
- price for type (1) days 7. CCI Overbought – select CCI (2) above (0) for (1) days
- > click Save Template > Create New Template type (Shariah Momentum Up Stocks) > click Create
- click Save Template as > select Shariah Momentum

Invest |13

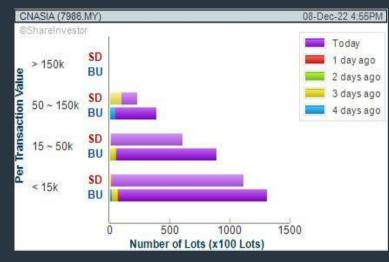
**Technical Analysis** 

- Up Stocks > click Save > click Screen Now (may take a few minutes)
- Sort By: Select (Vol) Select (Desc)
- or Volume Distribution

Analysis

#### CN ASIA CORPORATION BERHAD (7986) C<sup>2</sup> Chart





#### COMINTEL CORPORATION BERHAD (7195) C<sup>2</sup> Chart

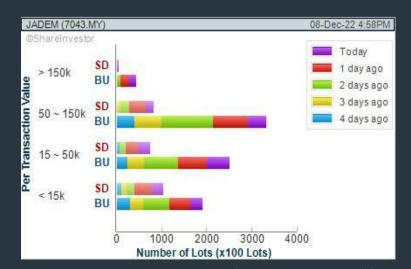




# JADE MARVEL GROUP BERHAD (7043)

C<sup>2</sup> Chart





Disclaimer: The information on this page is provided as a service to readers. It does not constitute financial advice and/or any investment recommendations. Past performance is not indicative of future results. We assume no liability for damages resulting from or arising out of the use of such information. It would be best if you did your own research to make your personal investment decisions wisely or consult a licenced investment advisor

\_\_\_\_\_

Analysis 🔍

Analvsis

# FRIDAY DEC 09, 2022 **Inveșt** | 14

CONTRACTOR OF CONTRACT

# MAKE BETTER TRADING STRATEGIES with SHAREINVESTOR STATION

## 8 Markets Data

 Get access to data from Bursa, NYSE, Nasdaq, HKEX, SGX, IDX, SET & ASX

 $\odot$ 

 $\odot$ 

## Intraday Data

- Market Depth
- Trade Summary Matrix & Chart

 $\odot$ 

- Times & Sales
- Intraday Market Ticker

## Market Screener

- ▶ 96 criteria ranging from FA,
- TA, Consensus Estimate
- Real-time Data

# Dynamic Chart

- Candlestick Pattern Recognition
- 111 Indicators

ña

39 Drawing Tools

 $\odot$ 

 $\odot$ 

▶ Performance Comparison Chart

# Power Frame

 Combining few Dynamic Charts together with intraday information in one frame

 $\odot$ 

# **Technical Analysis**

 $\odot$ 

**Fundamental Analysis** 

## Financial Analysis Statement

- Profit & Loss
- Balance Sheet
- Cash Flow Statement
- More than 20 Financial Ratios
- Dividend Analysis

Start your 18 days FREE trial now (Valued at RM82)



## **FactSheet**

- Key Stock Information
- Ownership
- Consensus Estimates
- Annual Report
- Historical Price
- Insider Trades

# **NON SHARIAH HOT STOCK**

## Price & Volume Distribution Charts (as at Yesterday)

DEFINITION: Stocks with Technical Analysis showing 5-days & 10-days Moving Average Price below Close over past 1 days and with Volume Spike

CHART GUIDE: Volume Distribution Chart is a statistical interpretation of the current sentiment on each stock in graphical format. The highest bar categorized as >150k is likely to be traded by institutions or super dealers, while the lowest bar categorized as <15k usually represents retail investors. "Buy Up" refers to more buyers snatching up the lots queued at selling price. "Sell Down" refers to sellers selling their shares to the buying queue.



#### select BURSA > add criteria A. Criteria

#### > click Add Criteria

 Technical Analysis Conditions tab select (i) Moving Average Below Close (ii) Volume Spike • Fundamental Ánalysis Conditions tab >select (iii) Revenue Prices & Other Conditions tab > select (iv) Is Shariah Compliant Technical Analysis Conditions tab select (v) Moving Average **Below Close** 

ShareInvestor WebPro > Screener > Market Screener (FA & TA) >

• Prices & Other Conditions tab > select (vi) Last Done Price Technical Analysis Conditions tab select (vii) Moving Average Below Close

#### **B.** Conditions (Criteria Filters)

- . Moving Average Below Close select (MA) type (5) below close price for type (3) days 2. Volume Spike - Volume type (1) greater than type (5) days average
- 3. Revenue ("000) select (more than) type (1) for the past select (1) financial year(s)
- 4. Is Shariah Compliant select NO 5. Moving Average Below Close - select (MA) type (10) below close
- 6. Last Done Price select (more than) type (0.3) 7. Moving Average Below Close select (EMA) type (5) below close
- price for type (1) days

> click Save Template > Create New Template type (Non-Shariah Hot Stocks) > click Create

- click Save Template as > select Non-Shariah Hot Stocks > click Save
- Sort By: Select (Vol) Select (Desc)
- or Volume Distribution

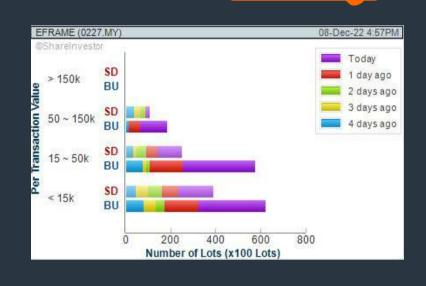
Analysis

Analysis

Analysis

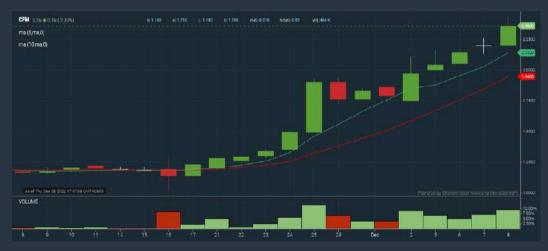
## **ECONFRAME BERHAD (0227)**

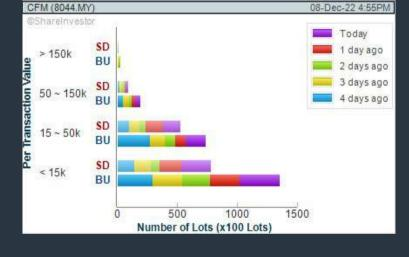




## **COMPUTER FORMS (M) BERHAD (8044)**

#### C<sup>2</sup> Chart

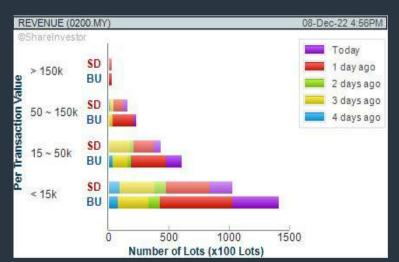




### **REVENUE GROUP BERHAD (0200)**

C<sup>2</sup> Chart





Disclaimer: The information on this page is provided as a service to readers. It does not constitute financial advice and/or any investment recommendations. Past performance is not indicative of future

- Mouse over stock name > Charts > click C<sup>2</sup> Charts tab

Invest |15

**Technical Analysis** 



Martha rocking chair designed by Roberto Lazzeroni Chester Line sofa designed by Poltrona Frau Style & Design Centre

poltronafrau.com



FRIDAY DEC 09, 2022 Invest | 16

# XTRA

The Gardens Mall, Mid Valley City, Lot S-236 & 237 2nd flr Linkaran Syed Putra, Kuala Lumpur T. +603 2282 9088 | xtra@xtrafurniture.com | xtrafurniture.com f XTRAfurniture | xtrafurnituremsia



# **UP TRENDING STOCKS**

FRIDAY DEC 09, 2022 Invest | 17

## Price & Volume Distribution Charts (Over 5 trading days as at Yesterday)

**DEFINITION:** Stocks with Technical Analysis showing Bullish Momentum and Price Uptrend

CHART GUIDE: Volume Distribution Chart is a statistical interpretation of the current sentiment on each stock in graphical format. The highest bar categorized as >150k is likely to be traded by institutions or super dealers, while the lowest bar categorized as <15k usually represents retail investors. "Buy Up" refers to more buyers snatching up the lots queued at selling price. "Sell Down" refers to sellers selling their shares to the buying queue.



#### ShareInvestor WebPro > Screener > Market Screener (FA & TA) > select BURSA > add criteria A. Criteria > click Add Criteria

 Fundamental Analysis Conditions tab >select (i) Revenue Technical Analysis Conditions tab select (ii) Moving Average Below Close Technical Analysis Conditions tab select (iii) Average Volume • Prices & Other Conditions tab > select (iv) Last Done Price Technical Analysis Conditions tab select (v) Moving Average **Below Close** 

 Technical Analysis Conditions tab select (v) Moving Average **Bullish Crossover** 

- **B.** Conditions 1. Revenue - select (more than) type (1) for the past select (1) financial year(s)
- 2. Moving Average Below Close select (MA) type (20) below close price for type (1) days 3. Average Volume - type (5) days average volume type (10000) lots
- 4. Last Done Price select (more than) type (0.3) 5. Moving Average Below Close - select (MA) type (10) below close price for type (1) days

6. Moving Average Bullish Crossover - select (MA) type (5) crossed above select (MA) type (10)

> click Save Template > Create New Template type (Non-Shariah Up-Trending Stocks) > click Create Click Save Template As > select Non-Shariah Up Trending

**Technical Analysis** 

> click Screen Now (may take a few minutes) Sort By: Select (Vol) Select (Desc)

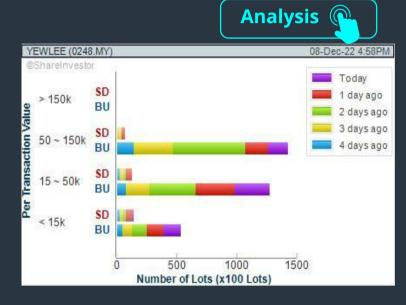
Mouse over stock name > Charts > click C<sup>2</sup> Charts tab or Volume Distribution

Analysis

Analysis

# **YEW LEE PACIFIC GROUP BERHAD (0248)**

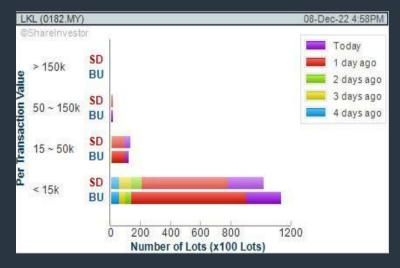




## **LKL INTERNATIONAL BERHAD (0182)**

C<sup>2</sup> Chart

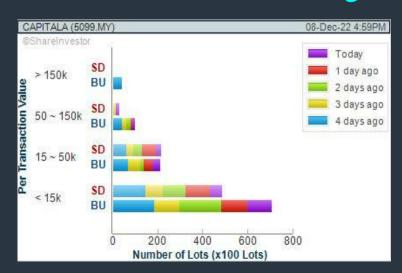




# **CAPITAL A BERHAD (5099)**







# Disclaimer: The information on this page is provided as a service to readers. It does not constitute financial advice and/or any investment recommendations. Past performance is not indicative of future

# Stock Scanning

Technical Analysis

 (TA) Market Scanner
 Fundamental Analysis
 (FA) Market Scanner

# Monitoring

→Portfolio
 →Stock Alerts
 →Price Spread
 Calculator

# Market Data

FRIDAY DEC 09, 2022

BURSASTATION

→Equities
→Derivatives

Professional

# Charts

 →Intraday Charts
 →Interactive Charts
 →Historical Charts
 →Volume Distribution Charts Be The Intelligent Investor

Scan.

Chart.

Analyse.

# **Fundamentals**

→Factsheets
 →Financials
 →Insider Trades



Price Movements

- →Streaming Prices
- →Time & Sales
- →Trade Summary Matrix
- →Quote Movements
- →5 Levels Market Depth
- Historical Price Download

Brought to you as a collaborative effort by ShareInvestor and Bursa Malaysia, **BursaStation Professional** is designed with you, the user, in mind, as a user-friendly yet full of powerful features that will appeal to investors/traders who need instant access to fundamental, technical, and trading data, anytime, anywhere. **BursaStation Professional** is a state-of-the-art Stock Market Tracker with Charting Software that places in your hands the power to make better investment decisions.

# CLICK HERE TO START YOUR 14-DAYS FREE TRIAL

# VALUE STOCKS

## Price & Total Shareholder Return (as at Yesterday)

**DEFINITION:** Share price of a company trading at a lower price as compared to its fundamentals (FA) such as financial performance and dividend, allowing it to be attractive to value investors.

**CHART GUIDE:** Total Shareholder Return (TSR) combines share price appreciation and dividend distributions paid to show the total return to the shareholder expressed as a percentage.



#### ShareInvestor WebPro > Screener > Market Screener (FA & TA) > select BURSA > add criteria A. Criteria

> click Add Criteria
• Fundamental Analysis Conditions tab (i) Price Earnings Ratio

Fundamental Analysis Conditions tab >select (ii) CAGR of Net Earnings
 Fundamental Analysis Conditions tab >select (iii) Net Debt To Equity
 Fundamental Analysis Conditions tab >select (iv) Return On Equity

#### B. Conditions

- 1. Price Earnings Ratio select (less than) type (15) times now 2. CAGR of Net Earnings select (more than) type (10) % for the
- past type (3) financial year(s)
- 3. Net Debt To Equity select (less than) type (1) for the past
- select (1) financial year(s) 4. Return On Equity (ROE) – select (more than) type (10) % for the
- past select (1) financial year(s)

 > click Save Template > Create New Template type (Value Stock) > click Create
 > click Save Template as > select Value Companies >

- click Save
- > click Screen Now (may take a few minutes)
   > Mouse over stock name > Factsheet > looking for
- Total Shareholder Return > Mouse over stock name > Charts > click C2 Charts tab

Analysis

**ANCOM NYLEX BERHAD (4758)** 



## A-RANK BERHAD (7214Y)

C<sup>2</sup> Chart



BINTULU PORT HOLDINGS BERHAD (5032) C<sup>2</sup> Chart



Period		Dividend Capital Received Appreciation		Total Shareholder Return		
	5 Days	100	+0.010	1	+1.05 %	
Short Term Return	10 Days	Sa	+0.040		+4.35 %	
	20 Days	(#1)	+0.030		+3.23 %	
Medium Term Return	3 Months		+0.010		+1.05 %	
	6 Months	17.1	-0.110	1	-10.28 5	
	1 Year	(23)	+0.043	1	+4.69 %	
	2 Veara	94° -	+0.685		+240.00	
Long Term Return	3 Years	100	+0.775		+418.92	
	5 Years		+0.799		+496.27	
Annualised Return	Annualised				+42.92	

Analysis ARANK (7214.MY) Period Dividend Capital Total Shareholder Return Received 5 Days -0.040 -7.08 % Short Term 10 Days -0.015 -2.78 % -3.67 % 20 Days -0.020 0.028 +4.34 % 3 Months -0.005 0.028 +5.33 % 6 Months Term Retur 1 Year 0.050 -0.050 0 0 7 0 -0.105 -5.56 % 2 Years ong Te 3 Years 0.070 +0.015 +16.67 % 5 Years 0.128 -0.125 +0.46 % Annualised Annualised +0.09% Return



Period		Dividend Received	Capital Appreciation	Total Shareholder Re	turn
	5 Days	×.	2		12
Short Term Return	10 Days	2	-0.080		1.62 %
	20 Days	*	-0.130		-2.60 %
	3 Months	0.030	-0.230		-3.92 %
Medium Term Return	6 Months	0,080	-0.540		-8.50 %
Ketur n	1 Year	0,140	+0.120		+5.47 %
	2 Years	0.220	+1.070	1	+33.95 9
Long Term Return	3 Years	0.360	+0.530		+20.51
	5 Years	0.640	-1.080		-7.39 %
Annualised Return	Annualised	*		11	-1.52 %

Disclaimer: The information on this page is provided as a service to readers. It does not constitute financial advice and/or any investment recommendations. Past performance is not indicative of future results. We assume no liability for damages resulting from or arising out of the use of such information. It would be best if you did your own research to make your personal investment decisions wisely or consult a licenced investment advisor.

#### Fundamental Analysis

Invest |19

# **GROWTH STOCKS**

# Price & Total Shareholder Return (as at Yesterday)

**DEFINITION:** Company revenue is growing and making good quality of earnings with positive Free Cash Flow.

CHART GUIDE: Total Shareholder Return (TSR) combines share price appreciation and distributions paid to show the total return to the shareholder expressed as a percentage.

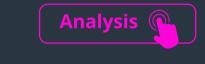
**SHAREINVESTOR** WEBPR step-by-step GUIDE

#### ShareInvestor WebPro > Screener > Market Screener (FA & TA) > select BURSA > add criteria A.Criteria

- 1.Fundamental Analysis Conditions tab >select (i) Free Cash Flow, (ii) Revenue Growth, (iii) Gross Profit (Earnings) Margin, (iv) Quality of Earnings, (v) Total Shareholder Returns,
- > click Add Criteria 2. Fundamental Analysis Conditions tab >select (vi) Total Shareholder Returns > click Add Criteria
- **B.Conditions (Criteria Filters)**
- 1.Free Cash Flow select (more than) type (1) for the past select (1) financial year(s) 2.Revenue Growth - select (more than) type (1) for the past select (1)
- financial year(s) 3.Gross Profit (Earnings) Margin - select (more than) type (30) % for the past select (1) financial year(s)
- 4. Quality of Earnings select (more than) type (1) for the past select (1) financial year(s) 5.Total Shareholder Return - – select (more than) type (5) % for the
- past select (3) financial year(s)
- 6. Total Shareholder Return - select (more than) type (5) % for the
- past select (5) financial year(s)

> click Save Template > Create New Template type (Growth Companies) > click Create

- > click Save Template as > select Growth Companies > click Save > click Screen Now (may take a few minutes)
- > Sort By: Select (Revenue Growth) Select (Desc) > Mouse over stock name > Factsheet > looking for **Total Shareholder Return**







# **HIBISCUS PETROLEUM BERHAD (5199)**



# **INNOPRISE PLANTATIONS BERHAD (6262)**





HIBISCS (5199.MY) Dividen Capital Total Shareholder Retu Appro 5 Days -0.110 -9.91 % Short Term 10 Days -0.050 4.76 % Return 20 Days -0.030 2.91% 3 Months 6 Months 0.010 -0.290 -21.71 % Term Return 1 Year +35.10 % 0.020 +0.245 2 Years 0.025 +0.370 +62.70 % ong T 3 Years 0.025 +0.110 +15.17 % 5 Vears 0.025 -0.170 +23.49 % +4.31% Annualised Return

#### INNO (6262.MY) Total Shareholder Return Dividend Capital 5 Days -0.010 -0.67 % hort Term 10 Days +0.020 +1.37 % Return -0.080 -5.13 % 20 Days 3 Months 0.070 -0.110 -2.52 % 6 Months 0.130 -0.380 -13.44 % Term Retur 1 Year 0.250 +0.130 +28.15 % +66.37 % 2 Years 0.390 +0.356 Long Term Return 3 Years 0.435 +0.583 +113.49 % 5 Years 0.475 +0.317 +68.10 % Annualised +10.95 % Return

Analysis

Analysis

**Fundamental Analysis** 



# **DIVIDEND STOCKS**

select BURSA > add criteria

A. Criteria > click Add Criteria

(Historical)

holder Returns

holder Returns

Dividend Per Share

## Price & Total Shareholder Return (as at Yesterday)

**DEFINITION:** Company is paying out dividend with low or moderate leverage.

Fundamental Analysis Conditions tab >select (ii) Dividend Payout

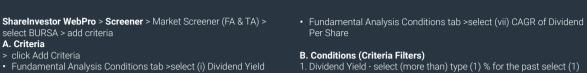
Fundamental Analysis Conditions tab >select (iii) Total Debt To

Fundamental Analysis Conditions tab >select (iv) Total Share-

Fundamental Analysis Conditions tab >select (v) Total Share

Fundamental Analysis Conditions tab / >select (vi) CAGR of

CHART GUIDE: Total Shareholder Return (TSR) combines share price appreciation and distributions paid to show the total return to the shareholder expressed as a percentage.



- 1. Dividend Yield select (more than) type (1) % for the past select (1)
- 2. Dividend Payout (Historical) select (between) type (0.5) to type (1) times for the past select (1) financial year(s) 3. Total Debt to Equity - select (less than) type (1) for the past select
- (1) financial year(s) 4. Total Shareholder Return - - select (more than) type (5) % for the
- past select (3) financial year(s) 5. Total Shareholder Return - - select (more than) type (5) % for the past select (5) financial year(s)

JAYCORP (7152.MY)

Short Term

Retur

Term Retur

Long To

UTDPLT (2089.MY)

5 Days

10 Days

20 Days

3 Months

6 Months

1 Year

2 Years

3 Years

5 Vears

Annualised

Dividend

0.020

0.075

0.190

0 295

0.435

Capital

Apprec -0.015

+0.030

+0 025

-0.065

+0.040

-0.085

+0.010

+0.155

+0.005

- (30) % for the past select (5) financial year(s) 7. CAGR of Dividend Per Share – select (more than) type (1) % for the past select (5) financial year(s)
- > click Save Template > Create New Template type (Dividend Companies) > click Create > click Save Template as > select Dividend Companies >
- > click Screen Now (may take a few minutes)
- > Sort By: Select (Dividend Yield) Select (Desc) > Mouse over stock name > Factsheet > looking for
- Total Shareholder Return



Total Shareholder Retur

i.

Ì

+2.04 %

+4.17 %

+3.45 %

+9.49 %

+8.45%

+1.23 %

+27.03 %

+75.63 %

+59.06 %

+9.73%

## **JAYCORP BERHAD (7152)**



# **UNITED PLANTATIONS BERHAD (2089)**

C<sup>2</sup> Chart

**SHAREINVESTOR** 

WEBPR

step-by-step

GUIDE



# **UCHI TECHNOLOGIES BERHAD (7100)**

C<sup>2</sup> Chart



Period	Dividend Capital Received Appreciation			Total Shareholder Return		
	5 Days	84 C	-0.060		-1.79 5	
Short Term Return	10 Days		+0.010	1	+0.30 *	
	20 Days	8	+0.020	1	+0.61 *	
Medium Term Return	3 Nonths	53	+0.050		+1.54	
	6 Nonths	0.110	+0.210		+10.36	
	1 Year	0.200	+0.120	-	+10.06	
	2 Years	0.370	+0.560		+33.94	
Long Term Return	3 Years	0.530	+0.500		+36.79	
	5 Years	0.920	+0.135		+33.33	
Annualised	Annualised	8		-	+5.92	



Period		Dividend Capital Received Appreciation		Total Shareholder Return		
	5 Days	123	+0.460		+3.16 5	
Short Term Return	10 Days	1	+0.420		+2.88 %	
	20 Days	0.400	+0.360	•	+5.34 %	
	3 Months	0.400	-0.200	1	+1.32 5	
Medium Term Return	6 Monthe	0.400	+0.440		+6.77 %	
	1 Year	1.250	+1.287		+18.50	
	2 Years	2.200	+1.105		+23.79	
Long Term Return	3 Years	3.450	+2.896		+52.43	
	5 Years	6 350	+3.062		+78.84	
Annualised Return	Annualised	127		-	+12.33	

Disclaimer: The information on this page is provided as a service to readers. It does not constitute financial advice and/or any investment recommendations. Past performance is not indicative of future

 $(\bigcirc)$ 

Analysis



Invest |21

**Fundamental Analysis** 

# **BROKERS' CALL**

FRIDAY DEC 09, 2022 Invest | 22

Week: 02 December 2022 – 08 December 2022

More Brokers' Call

AMINVESTMENT BANK	See More	Call	Target Price	Release Date
Bank Islam Malaysia Berhad (5258)		BUY	RM3.20	02 Dec 2022
UEM Sunrise Berhad (5148)		HOLD	RM0.25	05 Dec 2022
Yinson Holdings Berhad (7293)		BUY	RM3.89	06 Dec 2022
CTOS Digital Berhad (5301)		BUY	RM1.80	07 Dec 2022
ΑΡΕΧ	See More	Call	Target Price	Release Date
Axiata Group Berhad (6888)		BUY	RM4.02	07 Dec 2022
CGS CIMB	See More	Call	Target Price	Release Date
Optimax Holdings Berhad (0222)		ADD	RM1.12	02 Dec 2022
Genting Malaysia Berhad (4715)		ADD	RM3.25	06 Dec 2022
KENANGA	See More	Call	Target Price	Release Date
AMMB Holdings Berhad (1015)		OUTPERFORM	RM4.75	05 Dec 2022
Yinson Holdings Berhad (7293)		OUTPERFORM	RM3.15	06 Dec 2022
Wah Seong Corporation Berhad (5142)		OUTPERFORM	RM0.89	08 Dec 2022
MALACCA SECURITIES SDN		Call	Target Price	Release Date
	See More			
Suria Capital Holdings Berhad (6521)		HOLD	RM1.16	06 Dec 2022
MIDF	See More	Call	Target Price	Release Date
SIME Darby Plantation Berhad (5285)		BUY	RM5.50	02 Dec 2022
Gamuda Berhad (5398)		BUY	RM4.71	08 Dec 2022
Muhibbah Engineering (M) Berhad (570	3)	NEUTRAL	RM0.47	08 Dec 2022
UOB KAYHIAN	See More	Call	Target Price	Release Date
Gadang Holdings Berhad (9261)		BUY	RM0.41	02 Dec 2022
Bina Darulaman Berhad (6173)		BUY	RM0.38	05 Dec 2022
JHM Consolidation Berhad (0127)		BUY	RM1.17	06 Dec 2022
Opcom Holdings Berhad (0035)		BUY	RM0.94	07 Dec 2022

Disclaimer: Inve\$t does not accept any liability whatsoever for any direct, indirect or consequential losses (including loss of profit) or damages that may arise from the use of information or opinions in this publication. The information and opinions in Inve\$t are not to be considered as an offer to sell or buy any of the securities discussed. Opinions expressed are subject to change without notice. The Brokers may, from time to time, have interests or positions in the securities mentioned. For the full report on each item listed on this page, please visit <a href="https://www.shareinvestor.com/my/brokers\_call">https://www.shareinvestor.com/my/brokers\_call</a>.

# LONG COMPANIES

Invest |23

DEFINITION: Top 10 stocks with Technical Analysis plus Pattern Matching by 60 pre-defined indicators by the system showing a higher probability of bullish sentiment on the share price. **RESINTECH BERHAD (7232.MY)** 

## **RESINTC**

M

#### Price updated at 08 Dec 2022 16:58

	Change: -	Volume: <b>7,437</b>
Last: <b>0.510</b>	Change (%): -	Range: 0.500 - 0.515

TA Scanner Results based on historical data up	to 08 Dec 2022

Condition	Signal	Explanation
Bollinger Band: Bullish Long Term Volatility Breakout and Trending	Long	<ol> <li>Close price above upper bollinger band(33,1).</li> <li>Volume above average volume(50).</li> <li>Average volume(50) is above 300,000.</li> </ol>
Bollinger Band: Bullish Lower Bollinger Band Support	Long	<ol> <li>Low 1 day ago below lower bollinger band(20,2).</li> <li>Close above close 1 day ago.</li> <li>Average volume(5) is above 100,000.</li> </ol>
Bollinger Band: Bullish Short Term Volatility Breakout and Trending	Long	<ol> <li>Close price above upper bollinger band(33,1).</li> <li>Volume above average volume(10).</li> <li>Average volume(10) is above 300,000.</li> </ol>
Bollinger Band: High Above Upper Bollinger Band	Neutral	<ol> <li>High above upper bollinger band(20,2).</li> <li>Average volume(5) is above 100,000.</li> </ol>
Chaikin Volatility: Increasing Chaikin Volatility	Neutral	Chaikin Volatility(10,10) has been increasing for 5 days
DM: Bullish Directional Movement	Long	-DI(14) crossed below +DI(14)
Donchian Channels: High Above Upper Donchian Channels	Long	High crossed above the upper Donchian Channel(14,4)
MA: Bullish Price Crossover	Long	<ol> <li>Close price crossed above MA(40) within the last 1 day.</li> <li>Previous day close price is below the MA(10) for the last 5 days</li> </ol>
MACD: Bullish MACD Crossover	Long	<ol> <li>MACD(12,26) diff line crossed above the MACD(12,26) signal line.</li> <li>MACD Histogram(12,26) is above 0.</li> </ol>
Parabolic SAR: Bearish Parabolic SAR Reversal	Neutral	<ol> <li>Parabolic SAR 1 day ago above close price 1 day ago for the last 5 days.</li> <li>Parabolic SAR below close price</li> </ol>
RSI: Short Term RSI 50 Bullish Crossover	Long	<ol> <li>RSI(20) crossed above 50 within the last 1 day and RSI(20) 1 day ago below 50 for the last 5 days. 2. Volume above average volume(125).</li> <li>Average volume(5) is above 100,000.</li> </ol>
Volume: Volume Spike	Long	<ol> <li>Volume is more than 500% above average volume(10).</li> <li>Volume above 200000.</li> <li>Close price above 0.10</li> </ol>
Williams %R: Bearish Williams %R	Short	<ol> <li>Williams %R(26) between 0 and -20.</li> <li>Average volume(5) is above 100,000.</li> </ol>

# M

# XIDELANG HOLDINGS LTD (5156.MY)

#### **XDL**

Price updated at 08 Dec 2022 16:50

Price updated at 08 Dec 2022 16:50					
Last: <b>0.025</b>	Change:	-0.005	5	Volume: <b>11,921</b>	
Last: <b>0.025</b>	Change	(%): <b>-16</b>	.67	Range: 0.025 - 0.030	
TA Scanner Resul	ts based	on historio	cal data	up to 08 Dec 2022	
Condition		Signal		Explanation	
Bollinger Band: Bullis Term Volatility Break Trending		Long	band(33 2. Volun	price above upper bollinger ,1). ne above average volume(50). ge volume(50) is above 300,000.	
Bollinger Band: Bullish Short L Term Volatility Breakout and Trending		Long	<ol> <li>Close price above upper bollinger band(33,1).</li> <li>Volume above average volume(10).</li> <li>Average volume(10) is above 300,000.</li> </ol>		
			above upper bollinger band(20,2). ge volume(5) is above 100,000.		

- F F F		<b>J</b>
DM: Bullish Directional Movement	Long	-DI(14) crossed below +DI(14)
Donchian Channels: High Above Upper Donchian Channels	Long	High crossed above the upper Donchian Channel(14,4)
MA: Short Term Bullish Moving Average Crossover	Long	MA(10) crossed above MA(15) within the last 1 day.
MACD: Bullish MACD Crossover	Long	<ol> <li>MACD(12,26) diff line crossed above the MACD(12,26) signal line.</li> <li>MACD Histogram(12,26) is above 0.</li> </ol>



ShareInvestor WebPro > Screener > Predefined TA Screens > select market BURSA > Most Long Signals > click Scan Results or mouse over each company

Mi	BCM ALLIANCE BERHAD (0187.MY)

#### **BCMALL**

Price updated at 08 Dec 2022 16:56					
Last: <b>0.025</b>	Change: -	0.005		Volume	:: <b>23,122</b>
Last: <b>U.U25</b>	Change (%	s): <b>-16.6</b>	57	Range:	0.025 - 0.030
TA Scanner Resu	lts based or	n historica	l data up	to 08 De	ec 2022
Conditio	'n	Signal		Exp	blanation
Bollinger Band: Bulli Term Volatility Brea Trending		Long	band(33, 2. Volum	1). e above av	e upper bollinger rerage volume(50). 50) is above 300,000.
Bollinger Band: Bulli Term Volatility Brea Trending		Long	band(33, 2. Volum	1). e above av	e upper bollinger verage volume(10). 10) is above 300,000.
Bollinger Band: High Upper Bollinger Ban		Neutral			r bollinger band(20,2). 5) is above 100,000.
Donchian Channels: Upper Donchian Cha		Long	High cros Channel(		e the upper Donchian
MA: Bullish Price Cr	ossover	Long	the last 1 2. Previor	day.	sed above MA(40) within se price is below the 5 days
MACD: Bullish MAC	D Crossover	Long	MACD(12	2,26) signa	f line crossed above the I line. n(12,26) is above 0.
RSI: Short Term RSI Crossover	50 Bullish	Long	1 day and the last 5 volume(1	d RSI(20) 1 days. 2. V 25).	above 50 within the last day ago below 50 for ⁄olume above average 5) is above 100,000.
Stochastic: Fast Sto Signal	chastic Buy	Long	20. 2. Fast St below 20	tochastic( for the las	15,5) %K crossed above 15,5) %K 1 day ago was st 5 days. 30) is above 50000

#### OPTIMAX HOLDINGS BERHAD (0222.MY) Mĩ

#### **OPTIMAX**

Price updated at 08 Dec 2022 16:59					
Last: <b>0.780</b>	Change:	-0.025	5	Volume: <b>50,536</b>	
Last: <b>U.70U</b>	Change	(%): <b>-3.</b> *	11	Range: 0.780 - 0.835	
TA Scanner Resu	lts based	on historio	cal data	up to 08 Dec 2022	
Condition		Signal		Explanation	
Bollinger Band: Bulli Term Volatility Breal Trending	•	Long	<ol> <li>Close price above upper bollinger band(33,1).</li> <li>Volume above average volume(50).</li> <li>Average volume(50) is above 300,000.</li> </ol>		
Bollinger Band: Bulli Term Volatility Breal Trending		Long	band(33 2. Volur	e price above upper bollinger 3,1). ne above average volume(10). age volume(10) is above 300,000.	
Bollinger Band: High Upper Bollinger Ban		Neutral		above upper bollinger band(20,2). age volume(5) is above 100,000."	
DM: Bullish Direction Movement	nal	Long	-DI(14)	crossed below +DI(14)	
Donchian Channels: Above Upper Donch Channels		Long	High cro Channe	ossed above the upper Donchian I(14,4)	
MA: Medium Term E Moving Average Cro		Long	MA(25) crossed above MA(50) within the las 1 day.		
Williams %R: Bearis Williams %R	h	Short1. Williams %R(26) between 0 and -20. 2. Average volume(5) is above 100,000.			

Disclaimer:

The information on this page is provided as a service to readers. It does not constitute financial advice and/or any investment recommendations. Past performance is not indicative of future results. We assume no liability for damages resulting from or arising out of the use of such information. It would be best if you did your own research to make your personal investment decisions wisely or consult a licenced investment advisor.



#### CHIN HIN GROUP PROPERTY M BERHAD (7187.MY)

#### CHGP

#### Price updated at 08 Dec 2022 16:58

Last: <b>1.130</b>	Change: <b>+0.010</b>	Volume: <b>12,566</b>
Last: <b>1.130</b>	Change (%): <b>+0.89</b>	Range: <b>1.110 - 1.140</b>

TA Scanner Results based on historical data up to 08 Dec 2022

Condition	Signal	Explanation
Bollinger Band: Bullish Long Term Volatility Breakout and Trending	Long	<ol> <li>Close price above upper bollinger band(33,1).</li> <li>Volume above average volume(50).</li> <li>Average volume(50) is above 300,000.</li> </ol>
Candlestick: Bullish Engulfing	Long	Bullish: Engulfing
MA: Short Term Bullish Moving Average Crossover	Long	MA(10) crossed above MA(15) within the last 1 day.
Volume: 10 Days large value Buy Up trade	Long	<ol> <li>1. 150K value Buy Up greater than Sell Down by 20% for 10 days.</li> <li>2. 50K-100K value Buy Up greater than Sell Down by 20% for 10 days.</li> <li>3. Average volume(10) is above 1000000</li> </ol>
Volume: 5 Days large value Buy Up trade	Long	<ol> <li>1. 150K value Buy Up greater than Sell Down by 20% for 5 days.</li> <li>2. 50K-100K value Buy Up greater than Sell Down by 20% for 5 days.</li> <li>3. Average volume(10) is above 1000000</li> </ol>

#### MALAYAN FLOUR MILLS BERHAD (3662.MY) M

### MFLOUR

#### Price updated at 08 Dec 2022 16:59

Last: 0.825	Change: -0.025	Volume: <b>46,010</b>
Last: <b>U.025</b>	Change (%): -2.94	Range: 0.820 - 0.850

TA Scanner Results based on historical data up to 08 Dec 2022

Condition	Signal	Explanation
Price: New 52 Week High	Long	<ol> <li>Stock reach a new 52 week high.</li> <li>Average volume(30) is above 50000.</li> </ol>
RSI: RSI Overbought	Short	<ol> <li>RSI(20) is above 80.</li> <li>RSI(20) is increasing for the last 3 days.</li> <li>Stock has more than 75 days of historical data.</li> </ol>
Volume: 10 Days large value Buy Up trade	Long	<ol> <li>1. 150K value Buy Up greater than Sell Down by 20% for 10 days.</li> <li>2. 50K-100K value Buy Up greater than Sell Down by 20% for 10 days.</li> <li>3. Average volume(10) is above 1000000</li> </ol>
Volume: 5 Days large value Buy Up trade	Long	<ol> <li>1. 150K value Buy Up greater than Sell Down by 20% for 5 days.</li> <li>2. 50K-100K value Buy Up greater than Sell Down by 20% for 5 days.</li> <li>3. Average volume(10) is above 1000000</li> </ol>
Volume: Consecutive Days Of Increasing Average Volume	Long	<ol> <li>Average Volume(20) has been increasing over the last 2 weeks.</li> <li>Average volume(20) is above 100000</li> </ol>
Williams %R: Bearish Williams %R	Short	1. Williams %R(26) between 0 and -20. 2. Average volume(5) is above 100,000

#### **KEY ALLIANCE GROUP BERHAD** (0036.MY)

### **KGROUP**

Price updated at 08 Dec 2022 16:58	
------------------------------------	--

	Change: -	Volume: <b>30,812</b>
Last: <b>0.015</b>	Change (%): -	Range: 0.010 - 0.015
TA Scanner Resu	Its based on historical data up	to 08 Dec 2022

Condition	Signal	Explanation					
Bollinger Band: Bullish Long Term Volatility Breakout and Trending	Long	<ol> <li>Close price above upper bollinger band(33,1).</li> <li>Volume above average volume(50).</li> <li>Average volume(50) is above 300,000.</li> </ol>					
Bollinger Band: Bullish Lower Bollinger Band Support	Long	<ol> <li>Low 1 day ago below lower bollinger band(20,2).</li> <li>Close above close 1 day ago.</li> <li>Average volume(5) is above 100,000.</li> </ol>					
Bollinger Band: Bullish Short Term Volatility Breakout and Trending	Long	<ol> <li>Close price above upper bollinger band(33,1).</li> <li>Volume above average volume(10).</li> <li>Average volume(10) is above 300,000.</li> </ol>					
Bollinger Band: High Above Upper Bollinger Band	Neutral	<ol> <li>High above upper bollinger band(20,2).</li> <li>Average volume(5) is above 100,000.</li> </ol>					
MA: Medium Term Bullish Moving Average Crossover	Long	MA(25) crossed above MA(50) within the last 1 day.					

## PCCS GROUP BERHAD (6068.MY) M

#### PCCS

#### Price updated at 08 Dec 2022 16:55

Thee updated at a		722 10.00					
Last: <b>0.545</b>	Change:	+0.015	5	Volume: <b>35,927</b>			
Last: <b>0.343</b>	Change	(%): <b>+2.</b> 8	2.83       Range: 0.535 - 0.555         orical data up to 08 Dec 2022         I       Explanation         1. High above upper bollinger band(20,2).         2. Average volume(5) is above 100,000.         -DI(14) crossed below +DI(14)         High crossed above the upper Donchian Channel(14,4)         MA(10) crossed above MA(15) within the last 1 day.         1. RSI(20) crossed above 50 within the last 1				
TA Scanner Resu	lts based	on histori	cal data	a up to 08 Dec 2022			
Condition	Signal	Explanation					
Bollinger Band: High Upper Bollinger Band	Neutral						
DM: Bullish Directior Movement	M: Bullish Directional Iovement			crossed below +DI(14)			
Donchian Channels: Above Upper Donchi Channels		Long	5				
MA: Short Term Bullish Moving Average Crossover		Long					
RSI: Short Term RSI Crossover	50 Bullish	Long					

#### NESTCON BERHAD (0235.MY) MĨ

#### NESTCON

#### Price updated at 08 Dec 2022 16:59

0 470	Change: -0.005	Volume: <b>34,061</b>			
Last: <b>0.470</b>	Change (%): -1.05	Range: <b>0.465 - 0.475</b>			
TA Scanner Results based on historical data up to 08 Dec 2022					

Condition	Signal	Explanation					
Bollinger Band: Bullish Long Term Volatility Breakout and Trending	Long	<ol> <li>Close price above upper bollinger band(33,1).</li> <li>Volume above average volume(50).</li> <li>Average volume(50) is above 300,000.</li> </ol>					
Bollinger Band: Bullish Short Term Volatility Breakout and Trending	Long	<ol> <li>Close price above upper bollinger band(33,1).</li> <li>Volume above average volume(10).</li> <li>Average volume(10) is above 300,000.</li> </ol>					
Volume: 10 Days large value Buy Up trade	Long	<ol> <li>1. 150K value Buy Up greater than Sell Down by 20% for 10 days.</li> <li>2. 50K-100K value Buy Up greater than Sell Down by 20% for 10 days.</li> <li>3. Average volume(10) is above 1000000</li> </ol>					
Volume: 5 Days large value Buy Up trade	Long	<ol> <li>1. 150K value Buy Up greater than Sell Down by 20% for 5 days.</li> <li>2. 50K-100K value Buy Up greater than Sell Down by 20% for 5 days.</li> <li>3. Average volume(10) is above 1000000</li> </ol>					
Williams %R: Bearish Williams %R	Short	1. Williams %R(26) between 0 and -20. 2. Average volume(5) is above 100,000.					

#### KYM HOLDINGS BERHAD (8362.MY) ×11

#### **KYM**

#### Price updated at 08 Dec 2022 16:57

i nee apaatea at i									
Last: <b>0.590</b>	Change: -0.015	Volume: <b>19,508</b>							
Last: <b>0.390</b>	Change (%): -2.48	Range: <b>0.585 - 0.620</b>							
TA Scanner Results based on historical data up to 08 Dec 2022									

Condition	Signal	Explanation
Bollinger Band: Bullish Long Term Volatility Breakout and Trending	Long	<ol> <li>Close price above upper bollinger band(33,1).</li> <li>Volume above average volume(50).</li> <li>Average volume(50) is above 300,000.</li> </ol>
Bollinger Band: Bullish Short Term Volatility Breakout and Trending	Long	<ol> <li>Close price above upper bollinger band(33,1).</li> <li>Volume above average volume(10).</li> <li>Average volume(10) is above 300,000.</li> </ol>
Bollinger Band: High Above Upper Bollinger Band	Neutral	<ol> <li>High above upper bollinger band(20,2).</li> <li>Average volume(5) is above 100,000.</li> </ol>
Donchian Channels: High Above Upper Donchian Channels	Long	High crossed above the upper Donchian Channel(14,4)
MA: Medium Term Bullish Moving Average Crossover	Long	MA(25) crossed above MA(50) within the last 1 day.

Disclaimer: The information on this page is provided as a service to readers. It does not constitute financial advice and/or any investment recommendations. Past performance is not indicative of future results. We assume no liability for damages resulting from or arising out of the use of such information. It would be best if you did your own research to make your personal investment decisions wisely or consult a licenced investment advisor.

# SHIFT TO HYBRID AGMS AS THE INDUSTRY GOLD STANDARD

Devanesan Evanson, CEO Minority Shareholders Watch Group (MSWG) believes that hybrid AGMs remain the gold standard, according to the code of corporate governance issued by the Securities Commission, compared to physical or virtual meetings due to the flexibility it offers, allowing shareholders to attend from remote locations, and simultaneously

permitting physical

presence for those

who are able to attend.

Verything moved online during the pandemic, and the Annual General Meetings (AGM) of Malaysian public listed companies (PLC) were no exception. While many have resumed holding AGMs in-person, and some took on the challenge to host hybrid meetings, the virtual or online method is still being implemented.

Devanesan Evanson, CEO Minority Shareholders Watch Group (MSWG) believes that hybrid AGMs remain the gold standard, according to the code of corporate governance issued by the Securities Commission, compared to physical or virtual meetings due to the flexibility it offers, allowing shareholders to attend from remote locations, and simultaneously permitting physical presence for those who are able to attend.

"To-date, based on the PLCs monitored by MSWG, four PLCs have adopted hybrid AGMs. Sure, it costs a bit more, but you get the best of both worlds and follow the gold standard," he told participants at the "Conducting A Better AGM" seminar organised by MSWG last week.

Many companies find hybrid AGMs a bit more costly due to the dual costs involved.

"They [PLCs] have to book a venue and prepare door gifts, food etc. At the same time, they will incur costs for an online hosting platform to enable shareholders to login for virtual attendance," he explained.

In a hybrid model, the meetings logistics will stretch across two different platforms. Registering attendees via physical and online platforms while fielding questions from both mediums can be challenging, apart from costly.

"Logistics of handling physical questions, while questions are also coming in from the online medium could be another reason it has not gained traction yet," he reckoned.

The head of the local shareholder activism body expressed his hopes that more PLCs will consider jumping on board hybrid AGMs as it presents the 'best of both worlds.' With the voting system now utilising digital devices, it facilitates online and physical votes and hastens vote count time. Devanesan also suggested that PLCs allow shareholders to cast their vote anytime during the physical AGM rather than wait for polling to start at the stipulated later time according to the agenda.

"Some shareholders are already resolute in their vote, and should not be made to sit through the AGM for the voting time to arrive before allowing them to cast their vote. Digitalisation should make this possible," he opined.



PLCs should look into ways to circumvent the cost and logistic challenges and move into the hybrid AGM space.

# DRIVING TRANSPARENCY THROUGH BETTER AGM CONDUCT

A key issue when it comes to fairness at AGMs according to Devanesan, is when boards provide vague and dismissive answers to questions raised by shareholders.

"This is more likely to happen at virtual AGMs where there is also a risk of virtual questions being completely ignored. Such behaviour does not encourage shareholder activism," he said.

Devanesan also stressed that physical AGMs are good for shareholder activism as shareholders are better able to articulate

# **C-suite**





Adequate response to shareholder queries is pertinent, but at the same time, frivolous questions such as pertaining to door gifts must be managed in the best interest of all present.

their questions using intonation and body language and there is no risk of a question being completely ignored as with a virtual AGM.

"But virtual AGMs do enable participation from remote locations, while with physical AGMs, shareholders from remote locations can still participate through the use of proxies. On a balance of benefits, the physical AGM is preferred to the virtual AGM," he noted.

Devanesan said the second key issue at AGMs was the nonresponse to questions. He urged Malaysian PLCs to encourage shareholder activism and respond to all relevant questions. Facilities should be in place to allow shareholders to submit their questions related to the company's business before the AGM to permit adequate response. Companies can also predict AGM questions for key issues and prepare their response, but Devanesan discouraged the practice of non-response or informing shareholders that their questions will be responded to later.

Thirdly, he said the company chairperson must be 'firm yet fair'. The chairperson must be diplomatic and firm enough to dismiss

# **C-suite**

irrelevant questions by stating why it is irrelevant. Repeat questions can be addressed by stating that they have been answered and that the answers will all be posted on the corporate website.

"Shareholders prefer crisp, to the point AGMs. Not one laden with irrelevant, frivolous, and repeat questions," he added.

The active participation and responsible actions by minority shareholders play a crucial role in motivating effective market discipline and upholding a corporate governance culture. The ASEAN Corporate Governance Scorecard, also works to uphold corporate governance culture as it assesses all PLCs on a standard set of questions along with bonus and penalty points.

The scorecard is based on the Organisation for Economic Co-operation and Development (OECD) principles and adopted by ASEAN countries across the board. Once every two years, there is a regional assessment using the same scorecard where the top PLCs from individual participating countries are recognised and acknowledged.

"The caveat is that CG is substantially conformance – it is but one side of the coin – the other being performance. Minority shareholders must consider conformance, performance, and other factors before making their investing decisions. CG is but a means to an end and not an end in itself," Devanesan reminded.

# **STRIVING FOR ROBUST ECOSYSTEMS**

Currently, barely 10% of the PLCs subscribe to MSWG's scorecard subscriber services. These services enable a company to be aware of their scorecard scores and to discuss with MSWG on areas where there are opportunities for improvement. Established as a government initiative more than 20 years ago, it is a part of a broader capital market framework to protect the interests of minority shareholders through shareholder activism and an avenue for market discipline to encourage good governance amongst PLCs with the objective of raising shareholder value over time.

FRIDAY DEC 09, 2022 **Inveșt** | 30



66

If more PLCs come on board, there will be a more robust yardstick to measure and monitor the level of CG among listed entities, providing potential investors increased transparency of operations.



The benefits of subscribing to MSWG is having your organisation assessed for corporate governance compliance. The watchdog organisation also offers engagement services where it breaks down noncompliance issued towards better accountability and transparency. MSWG also attends AGMs and EGMs and provides guidance and feedback to both shareholders and organisations.

"Most PLCs are very receptive towards MSWG and even present our AGM questions and their answers through media presentations at their AGMs," Devanesan explained.

He hopes to see more PLCs coming on board as subscribers to elevate the corporate governance landscape of listed entities in Malaysia.

"We publish the results of the CG rankings and this helps with branding, creates better perspective in the eyes of investors," he added.

# **C-suite**

Having served at Bursa Malaysia for 18 years, Devanesan found himself intrigued by the behavioural aspects of investors - how fear and emotions impact share prices regardless of the fundamentals of a company.

FRIDAY DEC 09, 2022 **Invest** | 31

"Having seen it from a regulator's perspective, it would be interesting to see it from a minority shareholder's perspective," he said when asked of his role at MSWG.

While most PLCs rank high in transparency and disclosure, Devanesan hopes to see less ambiguous and boiler-plate responses such as 'pursuing other interests' or 'not aware of reasons for unusual market activity' when responding to Bursa Malaysia queries.

He also hoped for less negligent or reckless reporting of financial results especially material deviations between quarterly results and audited results.

Stakeholders, he noted were playing a more significant role in recent times especially in areas of sustainability, forced labour practices, workers living conditions and destructive environmental practices.

"There is a real nexus between sustainability issues and bottom-line performance and share prices. Take the example of export markets, when a Withhold Release Order (WRO) on certain products is issued or there is a boycott of some of products, you cannot export those products to foreign markets. Profits then drop and share price suffers," he pointed out.

Devanesan said some positive changes were observed in the area of responsibilities of the board. This was due to the increased awareness of board responsibilities from training and education conducted and sanctions imposed on a personal basis on directors as opposed to on a corporate basis.

"So, increasingly, directors are doing their own due diligence when joining corporate boards and are prepared to walk away from risky board positions," he added.

# FBM KLCI LIKELY TO HIT 1,700 NEXT YEAR – MIDF RESEARCH

FRIDAY DEC 09, 2022 **Inveșt** | 32

A coording to MIDF Research director/head of research Imran Yassin Md Yusof, the research house expects the equity market to rebound next year, with the FBM KLCI reaching 1,700 points at an implied price-earnings ratio 2023 (PER23) of 15 times. The rebound is anticipated despite economic headwinds, as pressure on valuation stemming from external factors, is expected to start dissipating. In the equities market, the FBM KLCI started the year on a positive note on the back of the reopening of the economy. Despite the unexpected eruption of the Ukraine-Russia conflict, the first quarter of 2022 saw the FBM KLCI registering a 1.3% rise. However, the aggressiveness of the US Federal Reserve (Fed) in raising its federal fund rate by 375 basis points year-to-date had caused the performance of the FBM KLCI turning negative, where it is registering a 6.1% decline as of Dec 5, 2022. He was speaking at a media briefing on the market outlook for 2023.

# **MARKET SENTIMENTS**

This impact was not confined to Malaysia's equity market only as global markets were similarly impacted or had it worse. Hence, he expects external factors such as the decision of the Fed will continue to be an influencing factor for the Malaysian equity market in 2023. In this regard, it is expected that the Fed will start to decelerate its pace of rate hikes in 2023. In general, the baseline expectation going into 2023 is that the Fed is pivoting, the risk of US recession is not insignificant, no escalation in the Russia-Ukraine war beyond the borders of Ukraine, and the authorities in China would be adept in handling its domestic economic situation (limiting the risk of cross border contagion).

FRIDAY DEC 09, 2022 **Invest** 133

The research house said the equity market would become more bullish principally due to the unwinding or subsiding pressure on required return as the upside risk diminishes with the end of the tightening cycle. The market would also be expected to tread cautiously due to the heightened risk of an impending US recession, the unsettling situation in Ukraine which could change drastically, as well as uncertainty surrounding the real situation of China's economy. As such, in 2023, the equity market is expected to be supported by a less hostile monetary environment, but equity valuation would continue to remain subpar relative to its historical range due to these limiting factors.

Besides the equity market, the aggressive Fed had led to a strong US dollar in 2022. But with the pivot by the Fed, the Ringgit is expected to move forward to average stronger at RM4.30 per US dollar and ending 2023 at RM4.23. Commodities' prices are expected to remain elevated despite normalising. The research house forecasts Brent crude oil price to average at US\$96 (RM422) per barrel and crude palm oil to average at RM3,500 per tonne.

# EMPHASIS ON DIGITALISATION, NATION BUILDING FOR PLCS - BURSA

Bursa Malaysia has launched the final two digital guidebooks under the Public-Listed Companies Transformation Programme, aimed at

# **MARKET SENTIMENTS**

transforming Malaysian PLCs into high-performing organisations. According to chairman Tan Sri Abdul Wahid Omar, Guidebook 4 titled "Being Digitally Enabled", focuses on the imperatives, opportunities, and benefits for businesses to become more digitally-enabled, which can lead to significant improvements in their overall performance, in line with technological advancements. Meanwhile, Guidebook 5 titled "Contributing Towards Nation Building", emphasises how the growth initiatives of businesses can fundamentally and profoundly benefit not only the companies themselves, but also directly shape the growth of the economy, community and nation.

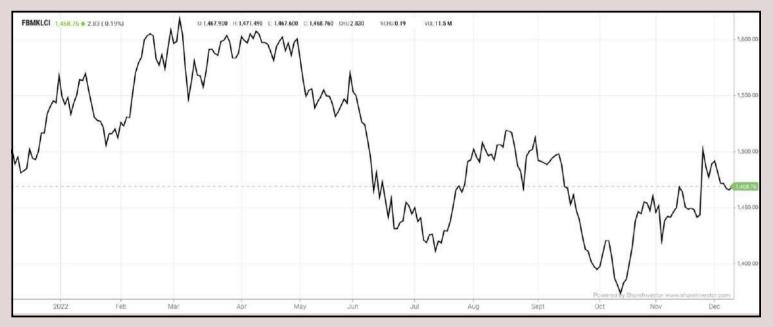
FRIDAY DEC 09, 2022 **Inveșt** | 34

Speaking at the launch of the PLC Transformation Programme's latest guidebooks, he said that with targeted strategies that are aligned to their respective business purpose and national agendas, PLCs can be more competitive, enhance capabilities of the workforce, and help the nation have stronger standing in global supply chains. These final two books are timely as the two-year COVID-19 pandemic has demonstrated how digitally enabled and agile businesses not only survived but thrived amid difficult times. The PLCs' earnings performance, as measured by growth in Malaysia's Index earnings per share (EPS) has been muted since the global financial crisis. Earnings fell to a 10-year low in 2020 and only began to recover last year. Similarly, Malaysia's weightage in the Morgan Stanley Capital International (MSCI) Emerging Markets Index has been generally declining since 2019, negatively impacting the ability to capture larger fractions of global funds. He noted that that the weightage has recently increased to 1.62 per cent in October 2022, up from 1.39 per cent in 2021. Hence the PLCs clearly need to take deliberate and committed actions to improve their performance.

He urged all PLCs to actively participate in the PLC Transformation Programme's upcoming planned activities which span multiple years, up to 2025. To date, more than 100 PLCs have committed to participate in the PLC Transformation Programme. Bursa Malaysia launched the PLC Transformation Programme in March with the aim to steer and support Corporate Malaysia to higher performance levels by nudging actions and strengthening the growth narrative of PLCs of all sizes. Whilst the first guidebook focused on building purpose and performance-driven organisations, the second was on sustainable, socially responsible and ethical practises and the third guidebook was on strengthening stakeholder management and investor relations. All <u>five digital guidebooks are now available for download</u> on the Bursa Malaysia website, as a resource for all PLCs and even private companies, especially the small and medium enterprises.

# **EYE ON THE MARKETS**

This week, on Friday (9Dec), the Ringgit opened at 4.3965 against the USD from 4.3810 on Monday (5Dec). Meanwhile, the Ringgit was 3.2512 to the Sing Dollar on Friday (7Dec). On Monday (5Dec), the FBM KLCI opened at 1482.08. As at Friday (9Dec) 10:00am, the FBM KLCI is down 13.88 points for the week at 1468.20. Over in US, the overnight Dow Jones Industrial Average closed up 183.56 points (+0.55%) to 33,781.48 whilst the NASDAQ gained 123.45 points (+1.13%) to 11,082.00.



**KLCI 1 Year Chart** 

# **REGIONAL MARKETS**

Over 5 trading days

SHAREINVESTC WEBPR step-by-step GUIDF

ShareInvestor WebPro (www.shareinvestor.com/my)

- Price > Stock Prices
   Select Market: NASDAQ / NYSE / IDX / SET / HKEX / SGX (One bourse at a time)
   select Stocks Tab
- select Ranking Top Gainers or Top Losers (Over 5 Trading Days)
   Mouse over Column Layout > select Edit Customs > select Name > select Last Done Price > select 5 Days Change > select 52 Weeks High > select 52 Weeks Low > Mouse Over Column Layout > select Custom

Invest |36

NASDAQ (USD)										
Top Gainers					Top Losers					
Name	Last Done	Change Over 5 Days	52 Weeks High	52 Weeks Low	Name	Last Done	Change Over 5 Days	52 Weeks High	52 Weeks Low	
PROMETHEUS BIOSCIENCES INC	117.210	+77.210	63.130	21.500	BOOKING HOLDINGS INC	2,010.760	-74.680	2,715.660	1,616.850	
MONGODB INC	194.430	+32.490	570.580	135.150	MERCADOLIBRE INC	884.240	-56.770	1,365.970	600.685	
SOLAREDGE TECHNOLOGIES INC	315.510	+19.740	375.900	190.150	MIRATI THERAPEUTICS INC	43.850	-47.650	154.170	32.960	
MODIVCARE INC	91.410	+14.660	154.310	73.060	AVIS BUDGET GROUP INC	185.990	-32.580	327.800	131.830	
CASEY S GENERAL STORES INC	248.630	+13.840	244.420	170.820	KARUNA THERAPEUTICS INC	202.100	-27.880	278.253	92.260	

NYSE (USD)											
	Top Gain	ers				Top Losers					
Name	Last Done	Change Over 5 Days	52 Weeks High	52 Weeks Low	Name	Last Done	Change Over 5 Days	52 Weeks High	52 Weeks Low		
PENUMBRA INC	228.270	+18.160	290.360	114.865	BERKSHIRE HATHAWAY INC	462,780.000	-14,622.980	544,389.260	393,012.250		
DOLLAR GENERAL CORP	248.700	+12.360	262.205	183.250	TEXAS PACIFIC LAND CORPORATION	2,412.670	-145.630	2,739.000	946.290		
UNITEDHEALTH GROUP INC	547.920	+11.010	558.100	445.735	AUTOZONE INC	2,488.900	-64.070	2,610.050	1,703.320		
ESTEE LAUDER COMPANIES INC	242.620	+10.660	374.200	186.470	CHIPOTLE MEXICAN GRILL	1,531.000	-73.880	1,776.670	1,196.280		
NORTHROP GRUMMAN CORP	540.550	+10.250	556.270	360.890	MARKEL CORP	1,289.360	-55.240	1,519.245	1,064.090		

IDX (Rupiah)											
	Top Gaine	ers			Top Losers						
Name	Last Done	Change Over 5 Days	52 Weeks High	52 Weeks Low	Name	Last Done	Change Over 5 Days	52 Weeks High	52 Weeks Low		
BAYAN RESOURCES TBK	14,550.000	+5100.000	16,275.000	2,580.000	UNITED TRACTORS	27,300.000	-3,375.000	36,200.000	21,250.000		
MASKAPAI REASURANSI INDONESIA TBK	4,800.000	+850.000	5,500.000	2,870.000	INDO TAMBANGRAYA MEGAH TBK	40,650.000	-1,350.000	45,650.000	19,325.000		
					TRANSCOAL PACIFIC TBK	9,625.000	-1,150.000	11,800.000	7,750.000		
CITRA BORNEO UTAMA TBK	1,420.000	+565.000	1,475.000	690.000	SOLUSI TUNAS PRATAMA TBK PT	37,500.000	-850.000	70.975.000	15.350.000		
M CASH INTEGRASI TBK	9,225.000	+425.000	14,450.000	7,300.000							
MITRA KELUARGA KARYASEHAT TBK PT	3,090.000	+280.000	3,400.000	2,080.000	DCI INDONESIA TBK	35,650.000	-750.000	51,200.000	31,975.000		

SET (Thai Baht)											
	Top Gainers				Top Losers						
Name	Last Done	Change Over 5 Days	52 Weeks High	52 Weeks Low	Name	Last Done	Change Over 5 Days	52 Weeks High	52 Weeks Low		
МЕТСО	290.000	+20.000	293.000	224.000	DELTA	682.000	-82.000	796.000	287.000		
BE8	62.000	+5.250	66.750	29.000	OHTL	468.000	-14.000	610.000	316.000		
AEONTS	172.000	+5.000	209.000	152.000	PTTEP	172.500	-13.500	195.000	115.500		
PRI	22.700	+4.600	25.000	18.000	INSURE	221.000	-8.000	700.000	27.750		
кwс	246.000	+3.000	320.000	233.000	SCC	331.000	-8.000	402.000	307.000		

				HKE	EX (⊦	łKD)				
	Top Gainers						Top Losers			
Name	Last Done	Change Over 5 Days	52 Weeks High	52 Weeks Low		Name	Last Done	Change Over 5 Days	52 Weeks High	52 Weeks Low
BILIBILI INC	189.000	+57.600	484.400	66.100		ORIENT OVERSEAS INT	136.800	-5.500	284.800	112.000
JD HEALTH INTERNATIONAL INC	89.300	+23.900	89.450	31.400		CANSINO BIOLOGICS INC	85.500	-4.300	195.600	40.050
TENCENT HOLDINGS LIMITED	317.400	+23.000	488.000	198.600		SHANGHAI BIO-HEART BIOLOGICAL TECHN	8.760	-4.240	75.550	8.500
BYD COMPANY LIMITED	212.800	+19.300	333.000	161.700		SIRNAOMICS LTD	53.550	-4.100	101.000	53.300
HONG KONG EXCHANGES & CLEARING	335.600	+18.400	483.600	208.200		SHANGHAI FUDAN MICROELECTRONICS GRO	32.350	-4.000	42.000	17.720

SGX (SGD)												
Top Gainers						Top Losers						
Name	Last Done	Change Over 5 Days	52 Weeks High	52 Weeks Low		Name	Last Done	Change Over 5 Days	52 Weeks High	52 Weeks Low		
NIO Inc. USD OV	13.090	+0.970	25.350	9.000		JARDINE C&C	28.160	-1.670	36.850	20.120		
SHANGRI-LA HKD	5.880	+0.730	7.200	4.300		DBS	33.350	-1.600	37.490	29.450		
DFIRG USD	2.930	+0.360	3.090	1.950		UOB	30.730	-0.600	33.330	25.910		
PEGASUS SPAC	4.600	+0.290	5.020	4.300		JMH USD	49.250	-0.430	62.100	42.600		
HONGKONGLAND USD	4.450	+0.280	5.800	3.800		CITYDEV	8.150	-0.160	8.579	6.309		

Disclaimer: The information on this page is provided as a service to readers. It does not constitute financial advice and/or any investment recommendations. Past performance is not indicative of future results. We assume no liability for damages resulting from or arising out of the use of such information. It would be best if you did your own research to make your personal investment decisions wisely or consult a licenced investment advisor.

# **INSIDER ACTIVITY**

**DEFINITION:** Insider Activity shows the trades made by substantial shareholders or directors of the company. Purchases by the directors and company share buyback may indicate the share price is undervalued and brings confidence to the price trend of the share price.



ShareInvestor WebPro > Fundamental > Insider Trades > click Search tab > Select Bursa > click Stock name > scroll up and leave at <Select Counter> Type Date Range for Announcement Date > click Search

Invest |37

Notice Period is 27 Nove	mber – 03 D	ecember 2022				Notice
Effective Change Date	Stock Name	Buyer/ Seller Name [Classification]	Bought / (Sold) ['000]	No. of S After T ['00	rade	Effectiv
			Total	Total	% Held	
30 Nov 2022 - 01 Dec 2022	ЗA	MR TEO KWEE HOCK [SSH]	413	42,039	8.597	30 Nov 2
24 Nov 2022 - 25 Nov 2022	ЗA	MR TEO KWEE HOCK [SSH]	261	41,626	8.512	30 Nov 2
24 Nov 2022 - 24 Nov 2022	ABMB	EMPLOYEES PROVIDENT FUND BOARD [SSH]	-1,235	164,993	10.658	
23 Nov 2022 - 23 Nov 2022	ABMB	EMPLOYEES PROVIDENT FUND BOARD [SSH]	-345	166,228	10.738	30 Nov 2
29 Nov 2022 - 29 Nov 2022	AEON	EMPLOYEES PROVIDENT FUND BOARD [SSH]	2	149,722	10.664	30 Nov 2
25 Nov 2022 - 25 Nov 2022	AEON	EMPLOYEES PROVIDENT FUND BOARD [SSH]	1,102	149,719	10.664	25 Nov 2
23 Nov 2022 - 23 Nov 2022	AEON	EMPLOYEES PROVIDENT FUND BOARD [SSH]	166	148,617	10.585	25 Nov 2
29 Nov 2022 - 29 Nov 2022	AEONCR	ABRDN PLC [SSH]	-8	12,976	5.083	25 Nov 2
29 Nov 2022 - 29 Nov 2022	AEONCR	ABRDN HOLDINGS LIMITED (FORMERLY KNOWN AS ABER- DEEN ASSET MANAGEMENT PLC) [SSH]	-8	12,976	5.083	25 Nov 20
01 Dec 2022 - 01 Dec 2022	AIRPORT	KUMPULAN WANG PERSARAAN (DIPERBADANKAN) [SSH]	421	102,062	6.151	25 Nov 2
29 Nov 2022 - 29 Nov 2022	AIRPORT	EMPLOYEES PROVIDENT FUND BOARD [SSH]	-250	259,667	15.65	25 Nov 2
25 Nov 2022 - 25 Nov 2022	AIRPORT	EMPLOYEES PROVIDENT FUND BOARD [SSH]	9	259,917	15.665	25 Nov 20 01 Dec 20
29 Nov 2022 - 29 Nov 2022	AIRPORT	KUMPULAN WANG PERSARAAN (DIPERBADANKAN) [SSH]	347	101,641	6.126	01 Dec 20
25 Nov 2022 - 25 Nov 2022	AIRPORT	KUMPULAN WANG PERSARAAN (DIPERBADANKAN) [SSH]	-386	101,294	6.105	01 Dec 20
25 Nov 2022 - 25 Nov 2022	ALLIANZ	EMPLOYEES PROVIDENT FUND BOARD [SSH]	14	13,670	7.681	01 Dec 20
24 Nov 2022 - 24 Nov 2022	ALLIANZ	EMPLOYEES PROVIDENT FUND BOARD [SSH]	9	13,656	7.673	01 Dec 20
23 Nov 2022 - 23 Nov 2022	ALLIANZ	EMPLOYEES PROVIDENT FUND BOARD [SSH]	1	13,647	7.668	01 Dec 20
24 Nov 2022 - 24 Nov 2022	AMBANK	EMPLOYEES PROVIDENT FUND BOARD [SSH]	-4,000	328,436	9.917	01 Dec 20
23 Nov 2022 - 23 Nov 2022	AMBANK	EMPLOYEES PROVIDENT FUND BOARD [SSH]	-2,000	332,436	10.038	01 Dec 20
23 Nov 2022 - 23 Nov 2022	ANCOMNY	MR LEE CHEUN WEI [SSH]	1,000	66,000	7.404	01 Dec 20
23 Nov 2022 - 23 Nov 2022	ANCOMNY	MR LEE CHEUN WEI [DIR/CEO]	1,000	66,000	7.404	30 Nov 2
25 Nov 2022 - 25 Nov 2022	APM	EMPLOYEES PROVIDENT FUND BOARD [SSH]	-3	10,453	5.347	30 Nov 2
29 Nov 2022 - 29 Nov 2022	ASB	PUAN SRI DATIN MASRI KHAW ABDULLAH [DIR/CEO]	-6,000	10,000	0.395	30 Nov 2
30 Nov 2022 - 30 Nov 2022	ASTRA	DATIN WONG MUH RONG [SSH]	1,752	45,354	16.664	30 Nov 2
30 Nov 2022 - 30 Nov 2022	ASTRA	DATIN WONG MUH RONG [DIR/CEO]	1,752	45,354	16.664	30 Nov 2
29 Nov 2022 - 29 Nov 2022	ASTRO	EMPLOYEES PROVIDENT FUND BOARD ("EPF") [SSH]	-542	320,892	6.154	30 Nov 2
24 Nov 2022 - 24 Nov 2022	ASTRO	EMPLOYEES PROVIDENT FUND BOARD ("EPF") [SSH]	-1,995	321,433	6.164	30 Nov 2
25 Nov 2022 - 25 Nov 2022	AXREIT	EMPLOYEES PROVIDENT FUND BOARD [SSH]	-210	259,623	15.82	30 Nov 2
24 Nov 2022 - 24 Nov 2022	AXREIT	EMPLOYEES PROVIDENT FUND BOARD [SSH]	-689	259,833	15.833	29 Nov 2
29 Nov 2022 - 29 Nov 2022	BAUTO	EMPLOYEES PROVIDENT FUND BOARD [SSH]	417	194,279	16.709	25 Nov 2
29 Dec 2022 - 29 Dec 2022	BAUTO	ABRDN PLC [SSH]	-56	70,190	6.037	29 Nov 2
29 Nov 2022 - 29 Nov 2022	BAUTO	ABRDN HOLDINGS LIMITED (FORMERLY KNOWN AS ABER- DEEN ASSET MANAGEMENT PLC) [SSH]	-56	70,190	6.037	29 Nov 2
25 Nov 2022 - 25 Nov 2022	BAUTO	EMPLOYEES PROVIDENT FUND BOARD [SSH]	750	193,862	16.673	29 Nov 2
24 Nov 2022 - 24 Nov 2022	BAUTO	EMPLOYEES PROVIDENT FUND BOARD [SSH]	102	193,112	16.608	25 Nov 2
30 Nov 2022 - 30 Nov 2022	BJCORP	TAN SRI DATO' SERI VINCENT TAN CHEE YIOUN [DIR/CEO]	-24,000	1,971,414	34.992	29 Nov 2
30 Nov 2022 - 30 Nov 2022	BJCORP	TAN SRI DATO' SERI VINCENT TAN CHEE YIOUN [SSH]	-24,000	1,944,145	34.508	24 Nov 2
29 Nov 2022 - 30 Nov 2022	BJFOOD	TAN SRI DATO' SERI VINCENT TAN CHEE YIOUN [SSH]	-4,137	983,111	56.041	23 Nov 2
29 Nov 2022 - 30 Nov 2022 29 Nov 2022 - 30 Nov 2022	BJFOOD	BERJAYA CORPORATION BERHAD [SSH] BERJAYA GROUP BERHAD [SSH]	-2,637 -2,637	956,601 956,601	54.53 54.53	25 Nov 20 24 Nov 20
29 Nov 2022 - 30 Nov 2022	BJF00D	JUARA SEJATI SDN BHD [SSH]	-2,637	232,298	13.242	22 Nov 2
25 Nov 2022 - 25 Nov 2022	BJFOOD	TAN SRI DATO' SERI VINCENT TAN CHEE YIOUN [SSH]	-1,795	987,248	56.277	21 Nov 2
25 Nov 2022 - 25 Nov 2022	BJFOOD	BERJAYA GROUP BERHAD [SSH]	-1,795	959,238	54.68	01 Dec 20
25 Nov 2022 - 25 Nov 2022	BJFOOD	BERJAYA CORPORATION BERHAD [SSH]	-1,795	959,238	54.68	29 Nov 2
25 Nov 2022 - 25 Nov 2022	BJFOOD	JUARA SEJATI SDN BHD [SSH]	-1,795	234,935	13.392	30 Nov 2
25 Nov 2022 - 25 Nov 2022	BURSA	EMPLOYEES PROVIDENT FUND BOARD [SSH]	200	80,450	9.941	30 Nov 2
24 Nov 2022 - 24 Nov 2022	BURSA	EMPLOYEES PROVIDENT FUND BOARD [SSH]	124	80,250	9.916	01 Dec 20
30 Nov 2022 - 30 Nov 2022	CAREPLS	MADAM YEW YEE PENG [SSH]	-300	57,978	10.125	01 Dec 20
30 Nov 2022 - 30 Nov 2022	CAREPLS	MADAM YEW YEE PENG [DIR/CEO]	-300	57,978	10.125	01 Dec 20
29 Nov 2022 - 30 Nov 2022	CAREPLS	MR YEW NIENG CHOON [DIR/CEO]	-5,444	28,651	5.004	29 Nov 2
29 Nov 2022 - 30 Nov 2022	CAREPLS	MR YEW NIENG CHOON [SSH]	-5,444	28,651	5.004	25 Nov 2
29 Nov 2022 - 30 Nov 2022	CAREPLS	MADAM CHAN PEK HARN @ CHAN WAI HAR [SSH]	-5,444	28,651	5.004	24 Nov 2
25 Nov 2022 - 25 Nov 2022	CBIP	DATUK LIM CHAI BENG [DIR/CEO]	203	186,122	38.941	23 Nov 2
25 Nov 2022 - 25 Nov 2022	CBIP	DATUK LIM CHAI BENG [SSH]	203	186,122	38.941	01 Dec 20
01 Dec 2022 - 01 Dec 2022	CCK-WA	MR KUEH CHUNG PENG [DIR/CEO]	-762	464	0.147	01 Dec 20
29 Nov 2022 - 29 Nov 2022	CCK-WA	MR LAU LIONG KII [DIR/CEO]	-3,827	13,748	4.359	29 Nov 2
25 Nov 2022 - 25 Nov 2022	CCK-WA	MR LAU LIONG KII [DIR/CEO]	-3,383	17,575	5.572	25 Nov 2
25 Nov 2022 - 25 Nov 2022	CCK-WA	MR KUEH CHUNG PENG [DIR/CEO]	-2,034	1,227	0.389	24 Nov 2
30 Nov 2022 - 30 Nov 2022	CEPAT	TAN SRI DR MAH KING THIAN @ MAH KING THIAM [SSH]	89	119,367	38.634	29 Nov 2
30 Nov 2022 - 30 Nov 2022	CEPAT	MHC PLANTATIONS BHD. [SSH]	89	119,367	38.634	30 Nov 2
30 Nov 2022 - 30 Nov 2022	CEPAT	DATO' SERI MAH KING SENG [DIR/CEO]	89	119,367	38.634	25 Nov 2
		tivity is extracted from www.shareinvestor.com/fundam				

Notice Period is 27 Nove	mber – 03 D	ecember 2022	Bought	No. of S	hares
	Stock		/ (Sold)	After T	rade
Effective Change Date	Name	Buyer/ Seller Name [Classification]	['000]	-	0] %
			Total	Total	Held
30 Nov 2022 - 30 Nov 2022	CEPAT	DATO' SERI MAH KING SENG [SSH]	89	119,367	38.634
30 Nov 2022 - 30 Nov 2022	CEPAT	TAN SRI DR MAH KING THIAN @ MAH KING THIAM [DIR/ CEO]	89	119,367	38.634
30 Nov 2022 - 30 Nov 2022	CEPAT	DATO' MAH POOI SOO REALTY SDN. BHD. [SSH]	89	119,367	38.634
30 Nov 2022 - 30 Nov 2022	CEPAT	DATIN SERI OOI AH THIN [SSH]	89	119,367	38.634
25 Nov 2022 - 25 Nov 2022	CEPAT	DATO' MAH POOI SOO REALTY SDN. BHD. [SSH]	50	119,278	38.605
25 Nov 2022 - 25 Nov 2022	CEPAT	DATO' SERI MAH KING SENG [SSH]	50	119,278	38.605
25 Nov 2022 - 25 Nov 2022	CEPAT	TAN SRI DR MAH KING THIAN @ MAH KING THIAM [SSH]	50	119,278	38.605
25 Nov 2022 - 25 Nov 2022	CEPAT	TAN SRI DR MAH KING THIAN @ MAH KING THIAM [DIR/ CEO]	50	119,278	38.605
25 Nov 2022 - 25 Nov 2022	CEPAT	MHC PLANTATIONS BHD. [SSH]	50	119,278	38.606
25 Nov 2022 - 25 Nov 2022	CEPAT	DATIN SERI OOI AH THIN [SSH]	50	119,278	38.605
25 Nov 2022 - 25 Nov 2022	CEPAT	DATO' SERI MAH KING SENG [DIR/CEO]	50	119,278	38.605
01 Dec 2022 - 01 Dec 2022	CFM	TAN SRI DATUK SERI (DR) MAZLAN BIN LAZIM [DIR/CEO]	-184	952	0.365
01 Dec 2022 - 01 Dec 2022	CHGP	DATUK SERI CHIAU BENG TEIK [SSH]	2,100	310,822	65.633
01 Dec 2022 - 01 Dec 2022	CHGP	DATUK SERI CHIAU BENG TEIK [DIR/CEO]	2,100	310,822	65.633
01 Dec 2022 - 01 Dec 2022 01 Dec 2022 - 01 Dec 2022	CHGP	MR CHIAU HAW CHOON [SSH] CHIN HIN GROUP BERHAD [SSH]	2,100 2,100	299,822 299,822	63.31 63.31
01 Dec 2022 - 01 Dec 2022 01 Dec 2022 - 01 Dec 2022	CHGP	CHIN HIN GROUP BERHAD [SSH] MR CHIAU HAW CHOON [DIR/CEO]	2,100	299,822	63.31
01 Dec 2022 - 01 Dec 2022	CHGP	PP CHIN HIN REALTY SDN BHD [SSH]	2,100	299,822	63.31
01 Dec 2022 - 01 Dec 2022	CHGP	DIVINE INVENTIONS SDN BHD [SSH]	2,100	299,822	63.31
01 Dec 2022 - 01 Dec 2022	CHGP	DATIN SERI WONG MEE LENG [SSH]	2,100	299,822	63.31
30 Nov 2022 - 01 Dec 2022	CHGP	DATUK SERI CHIAU BENG TEIK [DIR/CEO]	16,150	308,722	65.19
30 Nov 2022 - 01 Dec 2022	CHGP	DATUK SERI CHIAU BENG TEIK [SSH]	16,150	308,722	65.19
30 Nov 2022 - 30 Nov 2022	CHGP	PP CHIN HIN REALTY SDN BHD [SSH]	5,150	297,722	62.867
30 Nov 2022 - 30 Nov 2022	CHGP	MR CHIAU HAW CHOON [DIR/CEO]	5,150	297,722	62.867
30 Nov 2022 - 30 Nov 2022	CHGP	MR CHIAU HAW CHOON [SSH]	5,150	297,722	62.867
30 Nov 2022 - 30 Nov 2022	CHGP	CHIN HIN GROUP BERHAD [SSH]	5,150	297,722	62.867
30 Nov 2022 - 30 Nov 2022	CHGP	DATIN SERI WONG MEE LENG [SSH]	5,150	297,722	62.867
30 Nov 2022 - 30 Nov 2022	CHGP	DIVINE INVENTIONS SDN BHD [SSH]	5,150	297,722	62.867
29 Nov 2022 - 29 Nov 2022	CHGP	DATIN LEE TEOH KEE [SSH]	-80	37,466	7.911
25 Nov 2022 - 25 Nov 2022	CHGP	DATIN LEE TEOH KEE [SSH]	-200	37,546	7.928
29 Nov 2022 - 30 Dec 2022	CHINHIN	DATUK SERI CHIAU BENG TEIK JP [SSH]	4,014	975,896	55.153
29 Nov 2022 - 02 Dec 2022	CHINHIN	DATUK SERI CHIAU BENG TEIK JP [DIR/CEO]	4,014	975,896	55.153
29 Nov 2022 - 29 Nov 2022	CIMB	EMPLOYEES PROVIDENT FUND BOARD [SSH]	-12,352	1,400,680	13.13 13.25
25 Nov 2022 - 25 Nov 2022 29 Nov 2022 - 29 Nov 2022	CIMB	EMPLOTEES PROVIDENT FOND BOARD [SSH] KUMPULAN WANG PERSARAAN (DIPERBADANKAN) [SSH]	-11,862	1,413,031 690,677	6.47
24 Nov 2022 - 24 Nov 2022	СІМВ	EMPLOYEES PROVIDENT FUND BOARD [SSH]	-11,227	1,424,894	13.36
23 Nov 2022 - 23 Nov 2022	CIMB	EMPLOYEES PROVIDENT FUND BOARD [SSH]	-6,000	1,436,121	13.47
25 Nov 2022 - 25 Nov 2022	СІМВ	KUMPULAN WANG PERSARAAN (DIPERBADANKAN) [SSH]	-1,900	691,177	6.48
24 Nov 2022 - 24 Nov 2022	СІМВ	KUMPULAN WANG PERSARAAN (DIPERBADANKAN) [SSH]	-1,983	693,077	6.5
22 Nov 2022 - 22 Nov 2022	СІМВ	EMPLOYEES PROVIDENT FUND BOARD [SSH]	-1,276	1,442,121	13.52
21 Nov 2022 - 21 Nov 2022	СІМВ	EMPLOYEES PROVIDENT FUND BOARD [SSH]	254	1,443,396	13.53
01 Dec 2022 - 01 Dec 2022	CNOUHUA	MR CHIN KUAN HAOK @ CHEN KOH FOOK [SSH]	54	84,975	12.721
29 Nov 2022 - 30 Nov 2022	CNOUHUA	MR CHIN KUAN HAOK @ CHEN KOH FOOK [SSH]	356	84,922	12.713
30 Nov 2022 - 30 Nov 2022	COMCORP	DATUK TAN KAK SENG [SSH]	145,000	145,000	37.908
30 Nov 2022 - 30 Nov 2022	COMCORP	JT CONGLOMERATE SDN BHD [SSH]	145,000	145,000	37.908
01 Dec 2022 - 01 Dec 2022	CRG	DATO' SRI CHIANG FONG YEE [DIR/CEO]	406	277,564	34.452
01 Dec 2022 - 01 Dec 2022	CRG	DATO' SRI CHIANG FONG YEE [SSH]	406	253,394	31.452
01 Dec 2022 - 01 Dec 2022	CTOS	MR WONG PAU MIN [DIR/CEO]	-100	500	0.022
29 Nov 2022 - 29 Nov 2022 25 Nov 2022 - 25 Nov 2022	CTOS CTOS	EMPLOYEES PROVIDENT FUND BOARD [SSH] EMPLOYEES PROVIDENT FUND BOARD [SSH]	415 -451	152,996 152,581	6.623 6.605
25 Nov 2022 - 25 Nov 2022 24 Nov 2022 - 24 Nov 2022	CTOS	EMPLOYEES PROVIDENT FUND BOARD [SSH]	906	152,581	6.625
23 Nov 2022 - 23 Nov 2022	стоз	EMPLOYEES PROVIDENT FUND BOARD [SSH]	835	152,126	6.586
01 Dec 2022 - 01 Dec 2022	CYL	TAN SRI ABU TALIB BIN OTHMAN [SSH]	-15	10,021	10.021
01 Dec 2022 - 01 Dec 2022	CYL	TAN SRI ABU TALIB BIN OTHMAN [DIR/CEO]	-15	10,021	10.021
29 Nov 2022 - 29 Nov 2022	DAYANG	EMPLOYEES PROVIDENT FUND BOARD [SSH]	-68	61,371	5.301
25 Nov 2022 - 25 Nov 2022	DAYANG	EMPLOYEES PROVIDENT FUND BOARD [SSH]	-319	61,440	5.307
24 Nov 2022 - 24 Nov 2022	DAYANG	EMPLOYEES PROVIDENT FUND BOARD [SSH]	-316	61,759	5.334
29 Nov 2022 - 29 Nov 2022	DIALOG	EMPLOYEES PROVIDENT FUND BOARD [SSH]	-238	812,043	14.39
30 Nov 2022 - 30 Nov 2022	DIALOG	KUMPULAN WANG PERSARAAN (DIPERBADANKAN) [SSH]	958	526,838	9.34
25 Nov 2022 - 25 Nov 2022	DIALOG	EMPLOYEES PROVIDENT FUND BOARD [SSH]	796	812,281	14.4

Disclaimer: The Information in Insider Activity is extracted from www.shareinvestor.com/fundamental/insider trades. The information on this page is provided as a service to readers. It does not constitute financial advice and/or any investment recommendations. We assume no liability for damages resulting from or arising out of the use of such information. Whilst every effort is made to ensure accuracy, the information presented is not the official record of shareholder filings. Readers are advised to read the original filings on the Bursa Malaysia website at www.bursamalaysia.com



ESCAPEN FORGED CARBON PLAY



1010101000

**PURNELL ASIA TEL.:** +65.9817.3378

Cent.

NOTION OF BRIDE

EMAIL: SALES.SG@PURNELLWATCHES.COM @ PURNELL\_OFFICIAL

WWW.PURNELLWATCHES.COM

# **INSIDER ACTIVITY**

FRIDAY DEC 09, 2022

Notice Period is 27 Noven	nber – 03 D	ecember 2022				Notice Period is 27 Nove	mber – 03 D	ecember 2022			
Effective Change Date	Stock Name	Buyer/ Seller Name [Classification]	Bought / (Sold) ['000]	No. of S After T ['00	rade	Effective Change Date	Stock Name	Buyer/ Seller Name [Classification]	Bought / (Sold) ['000]	No. of S After 1 ['00	Trade
			Total	Total	Held		ITRONICO		Total	Total	Held
29 Nov 2022 - 29 Nov 2022 24 Nov 2022 - 24 Nov 2022	DIALOG	KUMPULAN WANG PERSARAAN (DIPERBADANKAN) [SSH]	273 1,482	525,880 811,485	9.32 14.38	29 Nov 2022 - 29 Nov 2022 30 Nov 2022 - 30 Nov 2022	ITRONIC JADEM	DATUK CHU BOON TIONG [DIR/CEO] MR CHONG WEI CHUAN [DIR/CEO]	278 800	13,685 25,743	3.128 6.149
25 Nov 2022 - 25 Nov 2022	DIALOG	KUMPULAN WANG PERSARAAN (DIPERBADANKAN) [SSH]	204	525,608	9.32	30 Nov 2022 - 30 Nov 2022	JADEM	MR CHONG WEI CHUAN [SSH]	800	25,743	6.149
23 Nov 2022 - 23 Nov 2022	DIALOG	EMPLOYEES PROVIDENT FUND BOARD [SSH]	348	810,003	9.32	29 Nov 2022 - 29 Nov 2022	JADEM	MR CHONG WEI CHUAN [DIR/CEO]	3,200	24,943	5.958
25 Nov 2022 - 25 Nov 2022	DIGI	EMPLOYEES PROVIDENT FUND BOARD [SSH]	-890	1,147,589	9.782	29 Nov 2022 - 29 Nov 2022	JADEM	MR CHONG WEI CHUAN [SSH]	3,200	24,943	5.958
24 Nov 2022 - 24 Nov 2022	DIGI	EMPLOYEES PROVIDENT FUND BOARD [SSH]	-2,049	1,148,479	9.79	29 Nov 2022 - 29 Nov 2022	JAG	DATO' NG AIK KEE [SSH]	800	166,391	28.267
30 Nov 2022 - 30 Nov 2022	DIGI	TELENOR MOBILE HOLDING AS [SSH]	73,379	3,883,129	33.1	29 Nov 2022 - 01 Dec 2022	КАВ	MR KINGTON TONG KUM LOONG [SSH]	11,748	275,629	15.25
30 Nov 2022 - 30 Nov 2022	DIGI	AXIATA GROUP BERHAD [SSH]	3,883,129	3,883,129	33.1	25 Nov 2022 - 25 Nov 2022	КАВ	MR KINGTON TONG KUM LOONG [SSH]	5,000	263,881	14.6
30 Nov 2022 - 30 Nov 2022	DIGI	TELENOR ASIA PTE LTD [SSH]	73,379	3,883,129	33.1	29 Nov 2022 - 29 Nov 2022	KAREX	MADAM GOH YIN [SSH]	100	140,545	13.342
30 Nov 2022 - 30 Nov 2022	DIGI	TELENOR MOBILE COMMUNICATIONS AS [SSH]	73,379	3,883,129	33.1	29 Nov 2022 - 29 Nov 2022	KAREX	MADAM LAM JIUAN JIUAN [DIR/CEO]	-30,000	281,490	26.721
30 Nov 2022 - 30 Nov 2022	DIGI	TELENOR ASA [SSH]	73,379	3,883,129	33.1	29 Nov 2022 - 29 Nov 2022 29 Nov 2022 - 29 Nov 2022	KAREX	MR ALBERT LAM YIU PANG [SSH] MADAM LAM JIUAN JIUAN [SSH]	-15,000 -30,000	281,490 281,490	26.72 26.721
24 Nov 2022 - 24 Nov 2022	DIGI	EMPLOYEES PROVIDENT FUND BOARD [SSH]	-2,049	1,148,479	14.771	25 Nov 2022 - 25 Nov 2022	KARYON	TEOH KOOI KIM [SSH]	-8,000	100,511	21.13
29 Nov 2022 - 29 Nov 2022	DPHARMA	EMPLOYEES PROVIDENT FUND BOARD [SSH]	538	94,368	9.91	25 Nov 2022 - 25 Nov 2022	KARYON	DR CHUA KEE LAM [SSH]	-8,000	67,548	14.2
25 Nov 2022 - 25 Nov 2022	DPHARMA	EMPLOYEES PROVIDENT FUND BOARD [SSH]	206	93,830	9.854	25 Nov 2022 - 25 Nov 2022	KARYON	CHUA LING HONG [SSH]	-12,000	67,548	14.2
25 Nov 2022 - 25 Nov 2022	DPHARMA	PERMODALAN NASIONAL BERHAD [SSH]	159	413,033	43.375	25 Nov 2022 - 25 Nov 2022	KARYON	CHUA LING HONG [DIR/CEO]	-8,000	67,548	14.2
25 Nov 2022 - 25 Nov 2022	DPHARMA	YAYASAN PELABURAN BUMIPUTRA [SSH]	159	413,033	43.375	25 Nov 2022 - 25 Nov 2022	KARYON	CHUA LING LEE [SSH]	-8,000	67,548	14.2
24 Nov 2022 - 24 Nov 2022	DPHARMA	EMPLOYEES PROVIDENT FUND BOARD [SSH]	58	93,624	9.832	25 Nov 2022 - 25 Nov 2022	KARYON	YEOH ENG HOW [SSH]	-4,000	48,519	10.2
24 Nov 2022 - 24 Nov 2022	DPHARMA	YAYASAN PELABURAN BUMIPUTRA [SSH]	1,322	412,874	43.358	25 Nov 2022 - 25 Nov 2022	KARYON	MR YEOH ENG HOW [DIR/CEO]	-4,000	48,519	10.2
24 Nov 2022 - 24 Nov 2022	DPHARMA	PERMODALAN NASIONAL BERHAD [SSH]	1,322	412,874	43.358	25 Nov 2022 - 30 Nov 2022	ККВ	DATO SRI KHO KAK BENG [DIR/CEO]	24	117,870	40.824
25 Nov 2022 - 25 Nov 2022	DRBHCOM	EMPLOYEES PROVIDENT FUND BOARD [SSH]	-900	203,125	10.507	25 Nov 2022 - 30 Nov 2022 25 Nov 2022 - 30 Nov 2022	ККВ ККВ	DATO SRI KHO KAK BENG [SSH] MADAM KHO POH LIN [DIR/CEO]	24 24	117,382 113,542	40.655 39.325
23 Nov 2022 - 23 Nov 2022	DSONIC	URUSHARTA JAMAAH SDN. BHD. [SSH]	-1,000	259,405	9.158	25 Nov 2022 - 30 Nov 2022 25 Nov 2022 - 30 Nov 2022	ККВ	MR KHO POK TONG [DIR/CEO]	24	113,542	39.325
29 Nov 2022 - 29 Nov 2022 29 Nov 2022 - 29 Nov 2022	DUFU	LEE WEN-JUNG [SSH]	105 8,893	51,799 77,794	9.773 16.933	25 Nov 2022 - 30 Nov 2022	ККВ	MR KHO POK TONG [SH]	24	113,149	39.189
29 Nov 2022 - 29 Nov 2022 29 Nov 2022 - 29 Nov 2022	EDEN	TAN SRI ABD RAHIM BIN MOHAMAD [DIR/CEO] TAN SRI ABD RAHIM BIN MOHAMAD [SSH]	8,893 8,893	77,794	16.933	25 Nov 2022 - 30 Nov 2022	ккв	MADAM KHO POH LIN [SSH]	24	112,942	39.117
29 Nov 2022 - 29 Nov 2022 29 Nov 2022 - 29 Nov 2022	EDEN	DATIN FARA NADIA BINTI ABD RAHIM [DIR/CEO]	6,050	14,943	3.253	25 Nov 2022 - 30 Nov 2022	ККВ	DATIN SRI LIEW MOI FAH [SSH]	24	112,620	39.006
29 Nov 2022 - 29 Nov 2022 29 Nov 2022 - 01 Dec 2022	EDEN	PUAN SRI FADZILAH BINTI MD ARIFF [DIR/CEO]	1,950	6,812	3.253	25 Nov 2022 - 30 Nov 2022	ккв	MADAM KHO POH JOO [SSH]	24	112,516	38.97
01 Dec 2022 - 01 Dec 2022	ENGKAH	MR CHUA IT CHIT [DIR/CEO]	1,950	281	0.24	25 Nov 2022 - 30 Nov 2022	ккв	KHO KAK BENG HOLDING COMPANY SDN. BHD. [SSH]	24	112,324	38.903
29 Nov 2022 - 29 Nov 2022	ENGTEX	DATO' NG HOOK [SSH]	3,000	130,136	29.936	29 Nov 2022 - 29 Nov 2022	KLK	EMPLOYEES PROVIDENT FUND BOARD [SSH]	70	108,586	10.071
29 Nov 2022 - 29 Nov 2022	ENGTEX	DATO' NG HOOK [DIR/CEO]	3,000	130,136	29.936	25 Nov 2022 - 25 Nov 2022	KLK	EMPLOYEES PROVIDENT FUND BOARD [SSH]	-22	108,516	10.065
29 Nov 2022 - 29 Nov 2022	ENGTEX	DATIN YAP SENG KUAN [DIR/CEO]	3,000	130,136	29.936	24 Nov 2022 - 24 Nov 2022	KLK	EMPLOYEES PROVIDENT FUND BOARD [SSH]	24	108,538	10.067
29 Nov 2022 - 29 Nov 2022	ENGTEX	DATIN YAP SENG KUAN [SSH]	3,000	130,136	29.936	23 Nov 2022 - 23 Nov 2022	KLK	EMPLOYEES PROVIDENT FUND BOARD [SSH]	-41	108,514	10.065 74
29 Nov 2022 - 29 Nov 2022	ENGTEX	NH HOLDINGS SDN. BHD. [SSH]	3,000	106,343	24.463	29 Nov 2022 - 29 Nov 2022 29 Nov 2022 - 29 Nov 2022	LEFORM	MR LAW KOK THYE [SSH] MR LAW KOK THYE [DIR/CEO]	74,051 74,051	1,095,949	74
24 Nov 2022 - 25 Nov 2022	ENGTEX	DATO' LIM KIAM LAM [SSH]	-448	26,515	6.099	29 Nov 2022 - 29 Nov 2022	LEFORM	TIANWEN HOLDINGS SDN BHD [SSH]	755,400	755,400	51.006
01 Dec 2022 - 01 Dec 2022	GAMUDA	KUMPULAN WANG PERSARAAN (DIPERBADANKAN) [KWAP]	-1,598	155,046	5.98	29 Nov 2022 - 29 Nov 2022	LEFORM	MISS CHUA LENG LEEK [DIR/CEO]	450	450	0.03
		[SSH]				29 Nov 2022 - 29 Nov 2022	LEFORM	MR LAI CHIN YANG [DIR/CEO]	350	350	0.024
30 Nov 2022 - 30 Nov 2022	GAMUDA	KUMPULAN WANG PERSARAAN (DIPERBADANKAN) [KWAP] [SSH]	-3,815	156,645	6.05	29 Nov 2022 - 29 Nov 2022	LEFORM	DATUK SERI AKHIL BIN BULAT [DIR/CEO]	350	350	0.024
25 Nov 2022 - 25 Nov 2022	GAMUDA	EMPLOYEES PROVIDENT FUND BOARD (EPF BOARD) [SSH]	-1,376	399,234	15.41	29 Nov 2022 - 29 Nov 2022	LEFORM	MISS LEE WEE LENG [DIR/CEO]	300	300	0.02
29 Nov 2022 - 29 Nov 2022	GAMUDA	KUMPULAN WANG PERSARAAN (DIPERBADANKAN) [KWAP]	-1,218	160,460	6.19	29 Nov 2022 - 29 Nov 2022	LEFORM	PUAN ESMARIZA BINTI ISMAIL [DIR/CEO]	210	210	0.014
24 Nov 2022 24 Nov 2022	CAMUDA	[SSH]	700	400.610	15.46	29 Nov 2022 - 29 Nov 2022	LEFORM	MR PHANG YEW CHEONG @ PHANG YEW CHOONG [DIR/ CEO]	200	200	0.014
24 Nov 2022 - 24 Nov 2022 25 Nov 2022 - 25 Nov 2022	GAMUDA	EMPLOYEES PROVIDENT FUND BOARD (EPF BOARD) [SSH] KUMPULAN WANG PERSARAAN (DIPERBADANKAN) [KWAP]	783	400,610 161,678	15.46 6.24	29 Nov 2022 - 29 Nov 2022	MAGNI	MR TAN POAY SENG [DIR/CEO]	237	107,512	24.8
231107 2022 - 231107 2022	GAMODA	[SSH]	-2,000	101,070	0.24	25 Nov 2022 - 25 Nov 2022	MAGNI	MR TAN POAY SENG [DIR/CEO]	2	107,275	24.75
23 Nov 2022 - 23 Nov 2022	GAMUDA	EMPLOYEES PROVIDENT FUND BOARD (EPF BOARD) [SSH]	4,365	399,827	15.43	30 Nov 2022 - 30 Nov 2022	MAYBANK	AMANAHRAYA TRUSTEES BERHAD - AMANAH SAHAM BUMIPUTERA [SSH]	-361	3,897,941	32.337
24 Nov 2022 - 24 Nov 2022	GASMSIA	LEMBAGA TABUNG HAJI [SSH]	-2	91,284	7.11	29 Nov 2022 - 29 Nov 2022	MAYBANK	EMPLOYEES PROVIDENT FUND BOARD [SSH]	-2,814	1,557,318	12.919
24 Nov 2022 - 24 Nov 2022	GCAP	MR LEE POH HIN [SSH]	102	35,951	11.209	29 Nov 2022 - 29 Nov 2022	MAYBANK	AMANAHRAYA TRUSTEES BERHAD - AMANAH SAHAM	-2,568	3,898,302	32.34
30 Nov 2022 - 30 Nov 2022	GENETEC	MR CHEN KHAI VOON [SSH]	164	135,279	19.837			BUMIPUTERA [SSH]			
29 Nov 2022 - 29 Nov 2022	GENETEC	MR CHEN KHAI VOON [SSH]	3,426	135,115	19.813	25 Nov 2022 - 25 Nov 2022	MAYBANK	EMPLOYEES PROVIDENT FUND BOARD [SSH]	-1,280	1,560,131	12.943
25 Nov 2022 - 25 Nov 2022	GFM	MISS TEH SWEE SEE [SSH]	-568	29,000	5.04	25 Nov 2022 - 25 Nov 2022	MAYBANK	AMANAHRAYA TRUSTEES BERHAD - AMANAH SAHAM BUMIPUTERA [SSH]	-5,689	3,900,870	32.361
25 Nov 2022 - 25 Nov 2022	GLOMAC	SHAPADU CAPITAL SDN. BHD. [SSH]	984	82,513	10.751	24 Nov 2022 - 24 Nov 2022	MAYBANK	EMPLOYEES PROVIDENT FUND BOARD [SSH]	5,844	1,561,412	12.953
24 Nov 2022 - 24 Nov 2022	GREATEC	PUAN MARIAMAH BINTI DAUD [DIR/CEO]	-50	835	0.067	24 Nov 2022 - 24 Nov 2022	MAYBANK	AMANAHRAYA TRUSTEES BERHAD - AMANAH SAHAM BUMIPUTERA [SSH]	-13,500	3,906,559	32.408
30 Nov 2022 - 01 Dec 2022 25 Nov 2022 - 25 Nov 2022	HEVEA	MR SUNDRA MOORTHI A/L V.M. KRISHNASAMY [DIR/CEO] DATO' ONG SOON HO [SSH]	498 8,700	7,998	1.413 60.449	29 Nov 2022 - 29 Nov 2022	MBMR	EMPLOYEES PROVIDENT FUND BOARD [SSH]	3	38,711	9.903
25 Nov 2022 - 25 Nov 2022	HEXTAR	DATO' ONG SOON HO [DIR/CEO]	8,700	777,224	60.449	25 Nov 2022 - 25 Nov 2022	MBMR	EMPLOYEES PROVIDENT FUND BOARD [SSH]	47	38,708	9.902
25 Nov 2022 - 25 Nov 2022	HEXTAR	HEXTAR HOLDINGS SDN. BHD. [SSH]	8,700	777,224	60.449	01 Dec 2022 - 01 Dec 2022	MISC	KUMPULAN WANG PERSARAAN (DIPERBADANKAN) (KWAP)	520	241,272	5.4
29 Nov 2022 - 29 Nov 2022	HLBANK	EMPLOYEES PROVIDENT FUND BOARD [SSH]	-437	203,376	9.747	29 Nov 2022 - 29 Nov 2022	MISC	[SSH] EMPLOYEES PROVIDENT FUND BOARD [SSH]	-241	560,979	12.57
25 Nov 2022 - 25 Nov 2022	HLBANK	EMPLOYEES PROVIDENT FUND BOARD [SSH]	-46	203,813	9.768	29 Nov 2022 - 29 Nov 2022 25 Nov 2022 - 25 Nov 2022	MISC	EMPLOYEES PROVIDENT FUND BOARD [SSH]	-241	560,979	12.57
24 Nov 2022 - 24 Nov 2022	HLBANK	EMPLOYEES PROVIDENT FUND BOARD [SSH]	-1,363	203,859	9.77	24 Nov 2022 - 24 Nov 2022 24 Nov 2022 - 24 Nov 2022	MISC	EMPLOYEES PROVIDENT FUND BOARD [SSH]	-1,025	562,245	12.57
23 Nov 2022 - 23 Nov 2022	HLBANK	EMPLOYEES PROVIDENT FUND BOARD [SSH]	995	205,222	9.835	25 Nov 2022 - 25 Nov 2022	MISC	KUMPULAN WANG PERSARAAN (DIPERBADANKAN) (KWAP)	-500	240,752	5.39
30 Nov 2022 - 30 Nov 2022	HUBLINE	DATO RICHARD WEE LIANG HUAT @ RICHARD WEE LIANG	-16,500	977,973	22.797	22 Nov 0000 - 00 N	MICO	[SSH]	000	Eco tor	10.0
20 Nov 2022 - 20 Nov 2022	HURLINE	CHIAT [DIR/CEO]	-16 500	077.070	22 707	23 Nov 2022 - 23 Nov 2022 25 Nov 2022 - 25 Nov 2022	MISC	EMPLOYEES PROVIDENT FUND BOARD [SSH]	920 75	562,495 1,100	12.6 0.045
30 Nov 2022 - 30 Nov 2022	HUBLINE	DATO RICHARD WEE LIANG HUAT @ RICHARD WEE LIANG CHIAT [SSH]	-16,500	977,973	22.797	25 Nov 2022 - 25 Nov 2022 30 Nov 2022 - 30 Nov 2022	MMAG MQTECH	MR CHONG KOON MENG [DIR/CEO] MR CHUNG CHEE YANG [SSH]	75	1,100	0.045
30 Nov 2022 - 30 Nov 2022	HUBLINE	BNDM INCORPORATED HOLDINGS SDN. BHD. [SSH]	-16,500	977,901	22.795	29 Nov 2022 - 30 Nov 2022	MOTECH	SHAPADU CAPITAL SDN. BHD. [SSH]	6	16,454	27.241
29 Nov 2022 - 29 Nov 2022	IBHD	TAN SRI LIM KIM HONG [SSH]	581,887	1,391,034	74.896	01 Dec 2022 - 01 Dec 2022	MYEG	MR WONG THEAN SOON [SSH]	-53,500	2,272,072	30.547
29 Nov 2022 - 29 Nov 2022	IBHD	TAN SRI LIM KIM HONG [DIR/CEO]	581,887	1,391,034	74.896	01 Dec 2022 - 01 Dec 2022	MYEG	MR WONG THEAN SOON [DIR/CEO]	-53,500	2,272,072	30.547
29 Nov 2022 - 29 Nov 2022	IBHD	SUMUR VENTURES SDN BHD [SSH]	513,559	1,331,400	71.685	01 Dec 2022 - 01 Dec 2022	MYEG	ASIA INTERNET HOLDINGS SDN. BHD. [SSH]	-53,500	1,283,966	17.262
29 Nov 2022 - 29 Nov 2022	IBHD	SUMURWANG SDN BHD [SSH]	41,627	1,177,483	63.397	01 Dec 2022 - 01 Dec 2022	MYEG	KUMPULAN WANG PERSARAAN (DIPERBADANKAN) [SSH]	465	524,526	7.052
29 Nov 2022 - 29 Nov 2022	IBHD	PUAN SRI TEY SIEW THUAN [DIR/CEO]	1,345	3,139	0.169	30 Nov 2022 - 30 Nov 2022	MYEG	KUMPULAN WANG PERSARAAN (DIPERBADANKAN) [SSH]	3,010	524,061	7.046
29 Nov 2022 - 29 Nov 2022	ІНН	EMPLOYEES PROVIDENT FUND BOARD [SSH]	1,734	875,074	9.937	24 Nov 2022 - 24 Nov 2022	MYEG	EMPLOYEES PROVIDENT FUND BOARD [SSH]	-5,455	498,742	6.705
25 Nov 2022 - 25 Nov 2022	ІНН	EMPLOYEES PROVIDENT FUND BOARD [SSH]	-3,395	873,340	9.918	25 Nov 2022 - 25 Nov 2022	MYEG	KUMPULAN WANG PERSARAAN (DIPERBADANKAN) [SSH]	-750	521,050	7.006
24 Nov 2022 - 24 Nov 2022	ІНН	EMPLOYEES PROVIDENT FUND BOARD [SSH]	-5,425	876,735	9.956	23 Nov 2022 - 23 Nov 2022 29 Nov 2022 - 29 Nov 2022	MYEG NESTLE	EMPLOYEES PROVIDENT FUND BOARD [SSH] EMPLOYEES PROVIDENT FUND BOARD [SSH]	1,408	504,197 20,420	6.779 8.708
23 Nov 2022 - 23 Nov 2022	IHH	EMPLOYEES PROVIDENT FUND BOARD [SSH]	-672	882,160	10.018	29 Nov 2022 - 29 Nov 2022 25 Nov 2022 - 25 Nov 2022	NESTLE	EMPLOYEES PROVIDENT FUND BOARD [SSH]	-30	20,420	8.708
01 Dec 2022 - 01 Dec 2022	IJM	KUMPULAN WANG PERSARAAN (DIPERBADANKAN) [SSH]	-360	291,349	8.293	24 Nov 2022 - 24 Nov 2022	NESTLE	EMPLOYEES PROVIDENT FUND BOARD [SSH]	-35	20,405	8.714
25 Nov 2022 - 25 Nov 2022 29 Nov 2022 - 29 Nov 2022	IJM	URUSHARTA JAMAAH SDN BHD [SSH]	-36	216,335	6.158 8 303	23 Nov 2022 - 23 Nov 2022	NESTLE	EMPLOYEES PROVIDENT FUND BOARD [SSH]	9	20,471	8.73
	IJM IJM	KUMPULAN WANG PERSARAAN (DIPERBADANKAN) [SSH]	-360 991	291,709	8.303 17.198	24 Nov 2022 - 24 Nov 2022	NEXGRAM	OZURA FIRSTLOGIX SDN BHD [SSH]	771	33,635	7.62
24 Nov 2022 - 24 Nov 2022 24 Nov 2022 - 24 Nov 2022	IJM	EMPLOYEES PROVIDENT FUND BOARD [SSH] URUSHARTA JAMAAH SDN BHD [SSH]	991 -272	604,238 216,370	17.198 6.159	30 Nov 2022 - 30 Nov 2022	NGGB	DATO' LIM THIAM HUAT [SSH]	254	103,689	13.23
24 Nov 2022 - 24 Nov 2022 25 Nov 2022 - 25 Nov 2022	IJM	EMPLOYEES PROVIDENT FUND BOARD [SSH]	792	387,148	6.159 10.371	30 Nov 2022 - 30 Nov 2022	NGGB	DATO' LIM THIAM HUAT [DIR/CEO]	254	103,689	13.23
25 Nov 2022 - 25 Nov 2022 24 Nov 2022 - 24 Nov 2022	INARI	EMPLOYEES PROVIDENT FUND BOARD [SSH] EMPLOYEES PROVIDENT FUND BOARD [SSH]	595	386,356	10.371	30 Nov 2022 - 30 Nov 2022	NGGB	MISS LIM KAH YEN [DIR/CEO]	254	93,764	11.964
24 Nov 2022 - 24 Nov 2022 25 Nov 2022 - 25 Nov 2022	IOICORP	EMPLOYEES PROVIDENT FUND BOARD [SSH]	-15	626,453	10.35	30 Nov 2022 - 30 Nov 2022	NGGB	MISS LIM KAH YEN [SSH]	254	93,764	11.964
24 Nov 2022 - 24 Nov 2022	IOICORP	EMPLOYEES PROVIDENT FUND BOARD [SSH]	-1,778	626,469	10.091	30 Nov 2022 - 01 Dec 2022	NOTION	MR CHOO WING HONG [SSH]	-1,600	37,573	7.286
23 Nov 2022 - 23 Nov 2022	IOICORP	EMPLOYEES PROVIDENT FUND BOARD [SSH]	-18	628,247	10.12	30 Nov 2022 - 01 Dec 2022	NOTION	MR CHOO WING HONG [DIR/CEO]	-1,600	37,573	7.286
29 Nov 2022 - 29 Nov 2022	IOIPG	EMPLOYEES PROVIDENT FUND BOARD [SSH]	472	442,734	8.041	01 Dec 2022 - 01 Dec 2022 30 Nov 2022 - 30 Nov 2022	OKA PA	MR GAN BOON KOO @ GAN BOON KIU [DIR/CEO] DATUK SERI LAU KUAN KAM [DIR/CEO]	-10 400	160	0.065
25 Nov 2022 - 25 Nov 2022	IOIPG	EMPLOYEES PROVIDENT FUND BOARD [SSH]	-500	442,262	8.032	30 Nov 2022 - 30 Nov 2022 01 Dec 2022 - 01 Dec 2022	PA	KUMPULAN WANG PERSARAAN (DIPERBADANKAN) [SSH]	-500	44,861	6.819
									1		1

Disclaimer: The Information in Insider Activity is extracted from <u>www.shareinvestor.com/fundamental/insider trades</u>. The information on this page is provided as a service to readers. It does not constitute financial advice and/or any investment recommendations. We assume no liability for damages resulting from or arising out of the use of such information. Whilst every effort is made to ensure accuracy, the information presented is not the official record of shareholder filings. Readers are advised to read the original filings on the Bursa Malaysia website at www.bursamalaysia.com

# **INSIDER ACTIVITY**

FRIDAY DEC 09, 2022 Invest | 39

Bought / (Sold)

['000]

Total

-277

-277

-277

61

1,380

-150

6,020

6,020

6,020 426

426

-296

259

198

-181

-84

160

199

241

199

100

-100

-4,954

185

-3.550

-2,799

180

-1,872

415

444

-36

-11

72

3,942

3,942

500

500

500

500

500

500

500

500

100

100 13

13

884

-88

-33

-37

-18

-491

-320

40

40

-172

-78

2,875

2.183

888

19

19

40

40

-3,544

1,000

28

852

71

107

171

115

-4

-2,496

-1,430

No. of Shares After Trade ['000]

Total

14,324

14,324

14.324

120,639

404,053

1,411

56,141

56,141

55,141

201,981

201,981

105,754

106,050

105,791

154,222

154,404

419,115

903,695

418,955

418.714

903,490

418,515

43,400

106,088

109.392

112,941

105,903

115,740

105,723

117,613

600,406

394,284

601,836

394,320

604,332

8,265

8,265

327,799

327,299

327,299

326,799

326,799

326,299

326,299

325,799

350

50

49,675

43.882

103,609

135,051

102,724

135,135

102,757

135,169

102,775

135,646

39,886

39,886

75,614

75,786

336,936

334.060

331,877

95,301

95,301

95,281

95,281

,400,262

295,424

295,396

294.544

206,078

494,727

494,555

% Held

6.247

6.247

6.247 9.356

8.26 0.506

7.589

7.589

7.454

53.233

53.233

12.63 12.666

12.635 7.651

7.659

7.29 15.71

7.28

7.28

15.7

7.28

7.93

5.776

5.956

6.15

5.766

6.302

5.756

6.404

15.713

10.319 15.751

10.32 15.816

7.022

7.022

23.751

23.714

23.714

23.678 23.678

23.642

23.642

23.606

0.046

0.007

23.681 20.92

8.868

11.56

8.793

11.567

8.795

11.57

8.797

11.611

27.022

27.022

6.865

6.881

8.78

8.705

8.648

60.1

60.1

60.09

60.09

50.872 8.663

8.663 8.638

7.112

17.074 17.068

1,396,718 50.743

		ecember 2022	Bought	No of	shares	Notice Period is 27 Nove	mber – 03 D	ecember 2022		
	Stock		/ (Sold) ['000]	No. of Shares After Trade ['000]			Stock			
ffective Change Date	Name	Buyer/ Seller Name [Classification]	Total	Total	% Held	Effective Change Date	Name	Buyer/ Seller Name [Classification]		
30 Nov 2022 - 30 Nov 2022	PADINI	KUMPULAN WANG PERSARAAN (DIPERBADANKAN) [SSH]	-200	45,361	6.895	30 Nov 2022 - 30 Nov 2022	SUCCESS	FIL LIMITED [SSH]		
29 Nov 2022 - 29 Nov 2022	PADINI	CHONG CHIN LIN [DIR/CEO]	31	300,885	45.733	30 Nov 2022 - 30 Nov 2022 30 Nov 2022 - 30 Nov 2022	SUCCESS	ABIGAIL P. JOHNSON [SSH]		
29 Nov 2022 - 29 Nov 2022	PADINI	YONG PANG CHAUN [SSH]	31	300,885	45.733	30 Nov 2022 - 30 Nov 2022	SUCCESS	PANDANUS ASSOCIATES INC. [SSH]		
29 Nov 2022 - 29 Nov 2022	PADINI	YONG PANG CHAUN [DIR/CEO]	31	300,885	45.733	23 Nov 2022 - 23 Nov 2022	SUNCON	EMPLOYEES PROVIDENT FUND BOARD [SSH]		
29 Nov 2022 - 29 Nov 2022	PADINI	CHONG CHIN LIN [SSH]	31	300,885	45.733	29 Nov 2022 - 29 Nov 2022	SUNWAY	EMPLOYEES PROVIDENT FUND BOARD [SSH]		
29 Nov 2022 - 29 Nov 2022	PADINI	MR BENJAMIN YONG TZE JET [DIR/CEO]	21	136	0.021	30 Nov 2022 - 30 Nov 2022	SWSCAP	DR LOH YEE FEEI [DIR/CEO]		
25 Nov 2022 - 25 Nov 2022	PADINI	YONG PANG CHAUN [DIR/CEO]	8	300,854	45.729	29 Nov 2022 - 29 Nov 2022	T7GLOBAL	DATUK SERI DR. NIK NORZRUL THANI BIN N. HASSA		
25 Nov 2022 - 25 Nov 2022	PADINI	CHONG CHIN LIN [SSH]	8	300,854	45.728	25 1107 2022 - 25 1107 2022	TIGEOBAE	[SSH]		
25 Nov 2022 - 25 Nov 2022	PADINI	CHONG CHIN LIN [DIR/CEO]	8	300,854	45.728	29 Nov 2022 - 29 Nov 2022	T7GLOBAL	DATUK SERI DR. NIK NORZRUL THANI BIN N. HASSA		
25 Nov 2022 - 25 Nov 2022	PADINI	YONG PANG CHAUN [SSH]	8	300,854	45.729	20 Nov 2022 - 20 Nov 2022	TTOLODAL			
25 Nov 2022 - 25 Nov 2022	PANAMY	EMPLOYEES PROVIDENT FUND BOARD [SSH]	-4	8,074	13.291	29 Nov 2022 - 29 Nov 2022	T7GLOBAL	ABYSSINA RESOURCES (M) SDN. BHD. [SSH]		
29 Nov 2022 - 29 Nov 2022	PARAMON	MR CHEW SUN TEONG [DIR/CEO]	-200	645	0.372	30 Nov 2022 - 30 Nov 2022		DATO' SRI WONG SZE CHIEN [SSH]		
29 Nov 2022 - 29 Nov 2022	PBBANK	EMPLOYEES PROVIDENT FUND BOARD [SSH]	-1,623	2,835,018	14.61	30 Nov 2022 - 30 Nov 2022	TAFI	DATO' SRI WONG SZE CHIEN [DIR/CEO]		
25 Nov 2022 - 25 Nov 2022	PBBANK	EMPLOYEES PROVIDENT FUND BOARD [SSH]	9,653	2,836,642	14.61	29 Nov 2022 - 29 Nov 2022	TAKAFUL	EMPLOYEES PROVIDENT FUND BOARD [SSH]		
24 Nov 2022 - 24 Nov 2022	PBBANK	EMPLOYEES PROVIDENT FUND BOARD [SSH]	4,435	2,826,989	14.56	25 Nov 2022 - 25 Nov 2022	TAKAFUL	EMPLOYEES PROVIDENT FUND BOARD [SSH]		
23 Nov 2022 - 23 Nov 2022	PBBANK	EMPLOYEES PROVIDENT FUND BOARD [SSH]	4,996	2,822,554	14.54	23 Nov 2022 - 23 Nov 2022	TAKAFUL	EMPLOYEES PROVIDENT FUND BOARD [SSH]		
25 Nov 2022 - 30 Nov 2022	PCCS	MISS SOH CHAK BOO [SSH]	407	16,479	7.474	25 Nov 2022 - 25 Nov 2022	TALIWRK	LEMBAGA TABUNG HAJI [SSH]		
25 Nov 2022 - 30 Nov 2022	PCCS	MR MOK PUAY KANG [SSH]	407	16,077	7.291	24 Nov 2022 - 24 Nov 2022	TALIWRK	LEMBAGA TABUNG HAJI [SSH]		
25 Nov 2022 - 30 Nov 2022	PCCS	FEDERLITE HOLDINGS SDN. BHD. [SSH]	407	15,777	7.155	01 Dec 2022 - 01 Dec 2022	TENAGA	KUMPULAN WANG PERSARAAN (DIPERBADANKAN)		
29 Nov 2022 - 29 Nov 2022	PCHEM	EMPLOYEES PROVIDENT FUND BOARD ("EPF BOARD") [SSH]	4,548	686,060	8.576	29 Nov 2022 - 29 Nov 2022	TENAGA	EMPLOYEES PROVIDENT FUND BOARD [SSH]		
25 Nov 2022 - 25 Nov 2022	PCHEM	EMPLOYEES PROVIDENT FUND BOARD ("EPF BOARD") [SSH]	2,478	681,513	8.519	30 Nov 2022 - 30 Nov 2022	TENAGA	KUMPULAN WANG PERSARAAN (DIPERBADANKAN)		
24 Nov 2022 - 24 Nov 2022	PCHEM	EMPLOYEES PROVIDENT FUND BOARD ("EPF BOARD") [SSH]	2,053	679,035	8.488	29 Nov 2022 - 29 Nov 2022	TENAGA	KUMPULAN WANG PERSARAAN (DIPERBADANKAN)		
23 Nov 2022 - 23 Nov 2022	PCHEM	EMPLOYEES PROVIDENT FUND BOARD ("EPF BOARD") [SSH]	1,344	676,982	8.462	24 Nov 2022 - 24 Nov 2022	TENAGA	EMPLOYEES PROVIDENT FUND BOARD [SSH]		
22 Nov 2022 - 22 Nov 2022	PENSONI	MR CHEW CHUON GHEE [DIR/CEO]	1,156	9,860	7.84	25 Nov 2022 - 25 Nov 2022	TENAGA	KUMPULAN WANG PERSARAAN (DIPERBADANKAN)		
25 Nov 2022 - 25 Nov 2022	PENTA	EMPLOYEES PROVIDENT FUND BOARD [SSH]	-131	58,087	8.166	22 Nov 2022 - 24 Nov 2022	THRIVEN	DATO' LIM CHEE MENG [SSH]		
25 Nov 2022 - 25 Nov 2022 25 Nov 2022 - 25 Nov 2022	PETGAS	EMPLOYEES PROVIDENT FUND BOARD [SSH]	495	286,655	14.487	01 Dec 2022 - 01 Dec 2022	TIMECOM	KUMPULAN WANG PERSARAAN (DIPERBADANKAN) ("KWAP") [SSH]		
23 Nov 2022 - 23 Nov 2022 23 Nov 2022 - 23 Nov 2022	PETGAS	EMPLOYEES PROVIDENT FUND BOARD [SSH]	-78	286,160	14.462	29 Nov 2022 - 29 Nov 2022	TIMECOM	EMPLOYEES PROVIDENT FUND BOARD [SSH]		
25 Nov 2022 - 25 Nov 2022 25 Nov 2022 - 25 Nov 2022	PPB	EMPLOYEES PROVIDENT FUND BOARD [SSH]	-78	141,679	9.959	25 Nov 2022 - 25 Nov 2022	TIMECOM	EMPLOYEES PROVIDENT FUND BOARD [SSH]		
24 Nov 2022 - 24 Nov 2022	РРВ	EMPLOYEES PROVIDENT FUND BOARD [SSH]	-231	141,762	9.965	29 Nov 2022 - 29 Nov 2022	TIMECOM	KUMPULAN WANG PERSARAAN (DIPERBADANKAN)		
23 Nov 2022 - 23 Nov 2022	РРВ	EMPLOYEES PROVIDENT FUND BOARD [SSH]	-30	141,994	9.981			("KWAP") [SSH]		
29 Nov 2022 - 01 Dec 2022	PRESTAR	DATO' SIEW MUN WAI [DIR/CEO]	-200	333	0.097	24 Nov 2022 - 24 Nov 2022	TIMECOM	EMPLOYEES PROVIDENT FUND BOARD [SSH]		
			200	000	0.057	25 Nov 2022 - 25 Nov 2022	TIMECOM	KUMPULAN WANG PERSARAAN (DIPERBADANKAN) ("KWAP") [SSH]		
30 Nov 2022 - 30 Nov 2022	PRTASCO	DATO' SRI CHONG KET PEN [DIR/CEO]	548	143,939	29.879	23 Nov 2022 - 23 Nov 2022	TIMECOM	EMPLOYEES PROVIDENT FUND BOARD [SSH]		
30 Nov 2022 - 01 Dec 2022	PRTASCO	DATO' SRI CHONG KET PEN [DIR/CEO]	-106	27,042	25.5	25 Nov 2022 - 25 Nov 2022	тм	EMPLOYEE PROVIDENT FUND BOARD (EPF BOARD)		
24 Nov 2022 - 24 Nov 2022	QL	EMPLOYEES PROVIDENT FUND BOARD [SSH]	-7	125,462	5.155	29 Nov 2022 - 29 Nov 2022	тм	KUMPULAN WANG PERSARAAN (DIPERBADANKAN)		
29 Nov 2022 - 29 Nov 2022	RHBBANK	EMPLOYEES PROVIDENT FUND BOARD [SSH]	-3,000	1,746,525	41.12	24 Nov 2022 - 24 Nov 2022	тм	EMPLOYEE PROVIDENT FUND BOARD (EPF BOARD)		
25 Nov 2022 - 25 Nov 2022	RHBBANK	EMPLOYEES PROVIDENT FUND BOARD [SSH]	-466	1,749,525	41.191	25 Nov 2022 - 25 Nov 2022	тм	KUMPULAN WANG PERSARAAN (DIPERBADANKAN)		
24 Nov 2022 - 24 Nov 2022	RHBBANK	EMPLOYEES PROVIDENT FUND BOARD [SSH]	-1,842	1,749,991	41.202	23 Nov 2022 - 23 Nov 2022	тм	EMPLOYEE PROVIDENT FUND BOARD (EPF BOARD)		
23 Nov 2022 - 23 Nov 2022	RHBBANK	EMPLOYEES PROVIDENT FUND BOARD [SSH]	651	1,751,832	41.245	23 Nov 2022 - 23 Nov 2022	TOYOVEN	MR THAM KUT CHEONG [DIR/CEO]		
30 Nov 2022 - 30 Nov 2022	RL-WA	DATO' WAN HASSAN BIN MOHD JAMIL [DIR/CEO]	-470	828	1.162	23 Nov 2022 - 23 Nov 2022	TOYOVEN	MR THAM KUT CHEONG [SSH]		
30 Nov 2022 - 30 Nov 2022	SAPIND	MR KOH KOK HOOI [SSH]	8	5,748	7.898	02 Dec 2022 - 02 Dec 2022	TSH	TAN AIK PEN [DIR/CEO]		
24 Nov 2022 - 24 Nov 2022	SAPIND	MR KOH KOK HOOI [SSH]	1	5,740	7.887	01 Dec 2022 - 01 Dec 2022	TSH	TAN AIK PEN [SSH]		
25 Nov 2022 - 25 Nov 2022	SERSOL	MR TAN FIE JEN [DIR/CEO]	-1,840	1,910	0.322	01 Dec 2022 - 01 Dec 2022	тзн	TAN AIK PEN [DIR/CEO]		
25 Nov 2022 - 25 Nov 2022	SERSOL	MR TAN FIE JEN [DIR/CEO]	-520	230	0.194	30 Nov 2022 - 30 Nov 2022	TSH	TAN AIK PEN [SSH]		
30 Nov 2022 - 30 Nov 2022	SHANG	ABRDN HOLDINGS LIMITED (FORMERLY KNOWN AS ABER- DEEN ASSET MANAGEMENT PLC) [SSH]	-18	32,583	7.405	30 Nov 2022 - 30 Nov 2022	тѕн	TAN AIK PEN [DIR/CEO]		
30 Nov 2022 - 30 Nov 2022	SHANG	ABRDN PLC [SSH]	-18	32,583	7.405	29 Nov 2022 - 29 Nov 2022	тѕн	TAN AIK PEN [SSH]		
30 Nov 2022 - 30 Nov 2022	SHANG	ABRDN ASIA LIMITED [SSH]	-18	26,094	5.93	29 Nov 2022 - 29 Nov 2022	TSH	TAN AIK PEN [DIR/CEO]		
25 Nov 2022 - 25 Nov 2022	SHANG	ABRDN PLC [SSH]	-11	32,601	7.409	25 Nov 2022 - 25 Nov 2022	TSH	TAN AIK PEN [SSH]		
25 Nov 2022 - 25 Nov 2022	SHANG	ABRDN HOLDINGS LIMITED (FORMERLY KNOWN AS ABER-	-11	32,601	7.409	29 Nov 2022 - 01 Dec 2022	TUNEPRO	MISS AIREEN OMAR [DIR/CEO]		
2011072022 2011072022	ONANO	DEEN ASSET MANAGEMENT PLC) [SSH]	<u> </u>	02,001	7.405	29 Nov 2022 - 01 Dec 2022	TUNEPRO	MISS AIREEN OMAR [DIR/CEO]		
25 Nov 2022 - 25 Nov 2022	SHANG	ABRDN ASIA LIMITED [SSH]	-11	26,112	5.935	23 Nov 2022 - 25 Nov 2022	UMCCA	DATO' SRI TEE LIP SIN [DIR/CEO]		
24 Nov 2022 - 24 Nov 2022	SHANG	ABRDN PLC [SSH]	-40	32,612	7.412	23 Nov 2022 - 25 Nov 2022	UMCCA	MR TEE CHENG HUA [DIR/CEO]		
24 Nov 2022 - 24 Nov 2022	SHANG	ABERDEEN ASSET MANAGEMENT PLC [SSH]	-40	32,612	7.412	01 Dec 2022 - 01 Dec 2022	UMW	KUMPULAN WANG PERSARAAN (DIPERBADANKAN		
24 Nov 2022 - 24 Nov 2022	SHANG	ABRDN ASIA LIMITED [SSH]	-40	26,123	5.937			[SSH]		
30 Nov 2022 - 30 Nov 2022	SIME	AMANAHRAYA TRUSTEES BERHAD - AMANAH SAHAM	-3,956	2,634,900	38.692	29 Nov 2022 - 29 Nov 2022	UMW	EMPLOYEES PROVIDENT FUND BOARD [SSH]		
20 Nov 2022 - 20 Nov 2022	CIME	BUMIPUTERA [SSH]	4.600	710 710	10.560	30 Nov 2022 - 30 Nov 2022	UMW	KUMPULAN WANG PERSARAAN (DIPERBADANKAN		
29 Nov 2022 - 29 Nov 2022	SIME	EMPLOYEES PROVIDENT FUND BOARD [SSH]	4,689	719,718	10.569 38.75	25 Nov 2022 - 25 Nov 2022	UMW	[SSH] EMPLOYEES PROVIDENT FUND BOARD [SSH]		
	SIME	AMANAHRAYA TRUSTEES BERHAD - AMANAH SAHAM BUMIPUTERA [SSH]	-3,037	2,638,856	38.75					
29 Nov 2022 - 29 Nov 2022	011.15	EMPLOYEES PROVIDENT FUND BOARD [SSH]	1,748	715,029	10.5	29 Nov 2022 - 29 Nov 2022	UMW	KUMPULAN WANG PERSARAAN (DIPERBADANKAN [SSH]		
29 Nov 2022 - 29 Nov 2022 25 Nov 2022 - 25 Nov 2022	SIME		1				UMW	EMPLOYEES PROVIDENT FUND BOARD [SSH]		
	SIME	KUMPULAN WANG PERSARAAN (DIPERBADANKAN) [SSH]	916	535,132	7.858	24 Nov 2022 - 24 Nov 2022		KUMPULAN WANG PERSARAAN (DIPERBADANKAN		
25 Nov 2022 - 25 Nov 2022	-	AMANAHRAYA TRUSTEES BERHAD - AMANAH SAHAM	916 -2,795	535,132 2,641,893	7.858 38.795	24 Nov 2022 - 24 Nov 2022 25 Nov 2022 - 25 Nov 2022	UMW			
25 Nov 2022 - 25 Nov 2022 29 Nov 2022 - 29 Nov 2022 25 Nov 2022 - 25 Nov 2022	SIME	AMANAHRAYA TRUSTEES BERHAD - AMANAH SAHAM BUMIPUTERA [SSH]	-2,795	2,641,893	38.795	25 Nov 2022 - 25 Nov 2022		[SSH]		
25 Nov 2022 - 25 Nov 2022 29 Nov 2022 - 29 Nov 2022 25 Nov 2022 - 25 Nov 2022 24 Nov 2022 - 24 Nov 2022	SIME SIME SIME	AMANAHRAYA TRUSTEES BERHAD - AMANAH SAHAM BUMIPUTERA [SSH] EMPLOYEES PROVIDENT FUND BOARD [SSH]	-2,795 252	2,641,893 713,281	38.795 10.474	25 Nov 2022 - 25 Nov 2022 23 Nov 2022 - 23 Nov 2022	UMW	[SSH] EMPLOYEES PROVIDENT FUND BOARD [SSH]		
25 Nov 2022 - 25 Nov 2022 29 Nov 2022 - 29 Nov 2022 25 Nov 2022 - 25 Nov 2022 24 Nov 2022 - 24 Nov 2022 25 Nov 2022 - 25 Nov 2022	SIME SIME SIME SIME	AMANAHRAYA TRUSTEES BERHAD - AMANAH SAHAM BUMIPUTERA [SSH] EMPLOYEES PROVIDENT FUND BOARD [SSH] KUMPULAN WANG PERSARAAN (DIPERBADANKAN) [SSH]	-2,795 252 1,748	2,641,893 713,281 534,216	38.795 10.474 7.845	25 Nov 2022 - 25 Nov 2022 23 Nov 2022 - 23 Nov 2022 25 Nov 2022 - 29 Nov 2022	UMW	[SSH] EMPLOYEES PROVIDENT FUND BOARD [SSH] DATO' SERI LIM CHEAH CHOOI [SSH]		
25 Nov 2022 - 25 Nov 2022 29 Nov 2022 - 29 Nov 2022 25 Nov 2022 - 25 Nov 2022 24 Nov 2022 - 24 Nov 2022	SIME SIME SIME	AMANAHRAYA TRUSTEES BERHAD - AMANAH SAHAM BUMIPUTERA [SSH] EMPLOYEES PROVIDENT FUND BOARD [SSH] KUMPULAN WANG PERSARAAN (DIPERBADANKAN) [SSH] AMANAHRAYA TRUSTEES BERHAD - AMANAH SAHAM	-2,795 252	2,641,893 713,281	38.795 10.474	25 Nov 2022 - 25 Nov 2022 23 Nov 2022 - 23 Nov 2022 25 Nov 2022 - 29 Nov 2022 25 Nov 2022 - 29 Nov 2022	UMW UNIMECH UNIMECH	[SSH] EMPLOYEES PROVIDENT FUND BOARD [SSH] DATO' SERI LIM CHEAH CHOOI [SSH] DATO' SERI LIM CHEAH CHOOI [DIR/CEO]		
25 Nov 2022 - 25 Nov 2022 29 Nov 2022 - 29 Nov 2022 25 Nov 2022 - 25 Nov 2022 24 Nov 2022 - 24 Nov 2022 25 Nov 2022 - 25 Nov 2022	SIME SIME SIME SIME	AMANAHRAYA TRUSTEES BERHAD - AMANAH SAHAM BUMIPUTERA [SSH] EMPLOYEES PROVIDENT FUND BOARD [SSH] KUMPULAN WANG PERSARAAN (DIPERBADANKAN) [SSH] AMANAHRAYA TRUSTEES BERHAD - AMANAH SAHAM BUMIPUTERA [SSH]	-2,795 252 1,748 -10,272	2,641,893 713,281 534,216 2,644,688	38.795 10.474 7.845	25 Nov 2022 - 25 Nov 2022 23 Nov 2022 - 23 Nov 2022 25 Nov 2022 - 29 Nov 2022 25 Nov 2022 - 29 Nov 2022 29 Nov 2022 - 29 Nov 2022	UMW UNIMECH UNIMECH UWC	[SSH] EMPLOYEES PROVIDENT FUND BOARD [SSH] DATO' SERI LIM CHEAH CHOOI [SSH] DATO' SERI LIM CHEAH CHOOI [DIR/CEO] EMPLOYEES PROVIDENT FUND BOARD [SSH]		
25 Nov 2022 - 25 Nov 2022 29 Nov 2022 - 29 Nov 2022 25 Nov 2022 - 25 Nov 2022 24 Nov 2022 - 24 Nov 2022 25 Nov 2022 - 25 Nov 2022 24 Nov 2022 - 24 Nov 2022	SIME SIME SIME SIME SIME	AMANAHRAYA TRUSTEES BERHAD - AMANAH SAHAM BUMIPUTERA [SSH] EMPLOYEES PROVIDENT FUND BOARD [SSH] KUMPULAN WANG PERSARAAN (DIPERBADANKAN) [SSH] AMANAHRAYA TRUSTEES BERHAD - AMANAH SAHAM	-2,795 252 1,748	2,641,893 713,281 534,216	38.795 10.474 7.845 38.836	25 Nov 2022 - 25 Nov 2022 23 Nov 2022 - 23 Nov 2022 25 Nov 2022 - 29 Nov 2022 25 Nov 2022 - 29 Nov 2022 29 Nov 2022 - 29 Nov 2022 25 Nov 2022 - 29 Nov 2022 25 Nov 2022 - 25 Nov 2022	UMW UNIMECH UNIMECH UWC UWC	[SSH] EMPLOYEES PROVIDENT FUND BOARD [SSH] DATO' SERI LIM CHEAH CHOOI [SSH] DATO' SERI LIM CHEAH CHOOI [DIR/CEO] EMPLOYEES PROVIDENT FUND BOARD [SSH] EMPLOYEES PROVIDENT FUND BOARD [SSH]		
25 Nov 2022 - 25 Nov 2022 29 Nov 2022 - 29 Nov 2022 25 Nov 2022 - 25 Nov 2022 25 Nov 2022 - 24 Nov 2022 25 Nov 2022 - 25 Nov 2022 24 Nov 2022 - 24 Nov 2022 23 Nov 2022 - 23 Nov 2022 29 Nov 2022 - 29 Nov 2022	SIME SIME SIME SIME SIME SIME SIMEPLT	AMANAHRAYA TRUSTEES BERHAD - AMANAH SAHAM BUMIPUTERA [SSH] EMPLOYEES PROVIDENT FUND BOARD [SSH] KUMPULAN WANG PERSARAAN (DIPERBADANKAN) [SSH] AMANAHRAYA TRUSTEES BERHAD - AMANAH SAHAM BUMIPUTERA [SSH] EMPLOYEES PROVIDENT FUND BOARD [SSH] EMPLOYEES PROVIDENT FUND BOARD [SSH]	-2,795 252 1,748 -10,272 5,377 2,302	2,641,893 713,281 534,216 2,644,688 713,029 951,146	38.795 10.474 7.845 38.836 10.47 13.753	25 Nov 2022 - 25 Nov 2022 23 Nov 2022 - 23 Nov 2022 25 Nov 2022 - 29 Nov 2022 25 Nov 2022 - 29 Nov 2022 29 Nov 2022 - 29 Nov 2022 25 Nov 2022 - 29 Nov 2022 25 Nov 2022 - 25 Nov 2022 01 Dec 2022 - 01 Dec 2022	UMW UNIMECH UNIMECH UWC UWC VS	[SSH] EMPLOYEES PROVIDENT FUND BOARD [SSH] DATO' SERI LIM CHEAH CHOOI [SSH] DATO' SERI LIM CHEAH CHOOI [DIR/CEO] EMPLOYEES PROVIDENT FUND BOARD [SSH] EMPLOYEES PROVIDENT FUND BOARD [SSH] KUMPULAN WANG PERSARAAAN [SSH]		
25 Nov 2022 - 25 Nov 2022 29 Nov 2022 - 29 Nov 2022 25 Nov 2022 - 25 Nov 2022 25 Nov 2022 - 25 Nov 2022 24 Nov 2022 - 24 Nov 2022 24 Nov 2022 - 24 Nov 2022 23 Nov 2022 - 23 Nov 2022 29 Nov 2022 - 29 Nov 2022 25 Nov 2022 - 25 Nov 2022	SIME SIME SIME SIME SIME SIME SIMEPLT SIMEPLT	AMANAHRAYA TRUSTEES BERHAD - AMANAH SAHAM BUMIPUTERA [SSH] EMPLOYEES PROVIDENT FUND BOARD [SSH] KUMPULAN WANG PERSARAAN (DIPERBADANKAN) [SSH] AMANAHRAYA TRUSTEES BERHAD - AMANAH SAHAM BUMIPUTERA [SSH] EMPLOYEES PROVIDENT FUND BOARD [SSH] EMPLOYEES PROVIDENT FUND BOARD [SSH] EMPLOYEES PROVIDENT FUND BOARD [SSH]	-2,795 252 1,748 -10,272 5,377 2,302 1,696	2,641,893 713,281 534,216 2,644,688 713,029 951,146 948,843	38.795 10.474 7.845 38.836 10.47 13.753 13.72	25 Nov 2022 - 25 Nov 2022 23 Nov 2022 - 23 Nov 2022 25 Nov 2022 - 29 Nov 2022 25 Nov 2022 - 29 Nov 2022 29 Nov 2022 - 29 Nov 2022 25 Nov 2022 - 29 Nov 2022 25 Nov 2022 - 25 Nov 2022 01 Dec 2022 - 01 Dec 2022 30 Nov 2022 - 30 Nov 2022	UMW UNIMECH UNIMECH UWC UWC VS VS	[SSH] EMPLOYEES PROVIDENT FUND BOARD [SSH] DATO' SERI LIM CHEAH CHOOI [SSH] DATO' SERI LIM CHEAH CHOOI [DIR/CEO] EMPLOYEES PROVIDENT FUND BOARD [SSH] EMPLOYEES PROVIDENT FUND BOARD [SSH] KUMPULAN WANG PERSARAAAN [SSH]		
25 Nov 2022 - 25 Nov 2022 29 Nov 2022 - 29 Nov 2022 25 Nov 2022 - 25 Nov 2022 25 Nov 2022 - 25 Nov 2022 25 Nov 2022 - 24 Nov 2022 24 Nov 2022 - 24 Nov 2022 23 Nov 2022 - 23 Nov 2022 29 Nov 2022 - 29 Nov 2022 25 Nov 2022 - 25 Nov 2022 23 Nov 2022 - 23 Nov 2022 23 Nov 2022 - 23 Nov 2022	SIME SIME SIME SIME SIME SIME SIMEPLT SIMEPLT	AMANAHRAYA TRUSTEES BERHAD - AMANAH SAHAM BUMIPUTERA [SSH] EMPLOYEES PROVIDENT FUND BOARD [SSH] KUMPULAN WANG PERSARAAN (DIPERBADANKAN) [SSH] AMANAHRAYA TRUSTEES BERHAD - AMANAH SAHAM BUMIPUTERA [SSH] EMPLOYEES PROVIDENT FUND BOARD [SSH] EMPLOYEES PROVIDENT FUND BOARD [SSH] EMPLOYEES PROVIDENT FUND BOARD [SSH] EMPLOYEES PROVIDENT FUND BOARD [SSH]	-2,795 252 1,748 -10,272 5,377 2,302 1,696 2,595	2,641,893 713,281 534,216 2,644,688 713,029 951,146 948,843 947,147	38.795 10.474 7.845 38.836 10.47 13.753 13.72 13.696	25 Nov 2022 - 25 Nov 2022 23 Nov 2022 - 23 Nov 2022 25 Nov 2022 - 29 Nov 2022 25 Nov 2022 - 29 Nov 2022 29 Nov 2022 - 29 Nov 2022 25 Nov 2022 - 29 Nov 2022 25 Nov 2022 - 25 Nov 2022 01 Dec 2022 - 01 Dec 2022	UMW UNIMECH UNIMECH UWC UWC VS	[SSH] EMPLOYEES PROVIDENT FUND BOARD [SSH] DATO' SERI LIM CHEAH CHOOI [SSH] DATO' SERI LIM CHEAH CHOOI [DIR/CEO] EMPLOYEES PROVIDENT FUND BOARD [SSH] EMPLOYEES PROVIDENT FUND BOARD [SSH] KUMPULAN WANG PERSARAAAN [SSH]		
25 Nov 2022 - 25 Nov 2022 29 Nov 2022 - 29 Nov 2022 25 Nov 2022 - 25 Nov 2022 25 Nov 2022 - 25 Nov 2022 25 Nov 2022 - 24 Nov 2022 24 Nov 2022 - 24 Nov 2022 23 Nov 2022 - 23 Nov 2022 29 Nov 2022 - 29 Nov 2022 25 Nov 2022 - 25 Nov 2022 23 Nov 2022 - 23 Nov 2022 23 Nov 2022 - 23 Nov 2022 22 Nov 2022 - 22 Nov 2022	SIME SIME SIME SIME SIME SIME SIMEPLT SIMEPLT SIMEPLT	AMANAHRAYA TRUSTEES BERHAD - AMANAH SAHAM BUMIPUTERA [SSH] EMPLOYEES PROVIDENT FUND BOARD [SSH] KUMPULAN WANG PERSARAAN (DIPERBADANKAN) [SSH] AMANAHRAYA TRUSTEES BERHAD - AMANAH SAHAM BUMIPUTERA [SSH] EMPLOYEES PROVIDENT FUND BOARD [SSH]	-2,795 252 1,748 -10,272 5,377 2,302 1,696 2,595 3,345	2,641,893 713,281 534,216 2,644,688 713,029 951,146 948,843 947,147 944,553	38.795           10.474           7.845           38.836           10.47           13.753           13.72           13.696           13.658	25 Nov 2022 - 25 Nov 2022 23 Nov 2022 - 23 Nov 2022 25 Nov 2022 - 29 Nov 2022 25 Nov 2022 - 29 Nov 2022 29 Nov 2022 - 29 Nov 2022 25 Nov 2022 - 29 Nov 2022 30 Nov 2022 - 01 Dec 2022 30 Nov 2022 - 30 Nov 2022 29 Sep 2022 - 29 Sep 2022 29 Nov 2022 - 29 Nov 2022	UMW UNIMECH UNIMECH UWC UWC VS VS VS VS WANGZNG	[SSH] EMPLOYEES PROVIDENT FUND BOARD [SSH] DATO' SERI LIM CHEAH CHOOI [SSH] DATO' SERI LIM CHEAH CHOOI [DIR/CEO] EMPLOYEES PROVIDENT FUND BOARD [SSH] EMPLOYEES PROVIDENT FUND BOARD [SSH] KUMPULAN WANG PERSARAAAN [SSH] KUMPULAN WANG PERSARAAAN [SSH] KUMPULAN WANG PERSARAAAN [SSH] MR HUI CHING CHI [DIR/CEO]		
25 Nov 2022 - 25 Nov 2022 29 Nov 2022 - 29 Nov 2022 25 Nov 2022 - 25 Nov 2022 25 Nov 2022 - 25 Nov 2022 24 Nov 2022 - 24 Nov 2022 24 Nov 2022 - 23 Nov 2022 23 Nov 2022 - 23 Nov 2022 25 Nov 2022 - 29 Nov 2022 23 Nov 2022 - 25 Nov 2022 23 Nov 2022 - 23 Nov 2022 22 Nov 2022 - 22 Nov 2022 22 Nov 2022 - 25 Nov 2022 25 Nov 2022 - 25 Nov 2022	SIME SIME SIME SIME SIME SIME SIMEPLT SIMEPLT SIMEPLT SIMEPROP	AMANAHRAYA TRUSTEES BERHAD - AMANAH SAHAM BUMIPUTERA [SSH] EMPLOYEES PROVIDENT FUND BOARD [SSH] KUMPULAN WANG PERSARAAN (DIPERBADANKAN) [SSH] AMANAHRAYA TRUSTEES BERHAD - AMANAH SAHAM BUMIPUTERA [SSH] EMPLOYEES PROVIDENT FUND BOARD [SSH]	-2,795 252 1,748 -10,272 5,377 2,302 1,696 2,595 3,345 -267	2,641,893 713,281 534,216 2,644,688 713,029 951,146 948,843 947,147 944,553 625,933	38.795 10.474 7.845 38.836 10.47 13.753 13.72 13.696 13.658 9.204	25 Nov 2022 - 25 Nov 2022 23 Nov 2022 - 23 Nov 2022 25 Nov 2022 - 29 Nov 2022 25 Nov 2022 - 29 Nov 2022 29 Nov 2022 - 29 Nov 2022 25 Nov 2022 - 25 Nov 2022 25 Nov 2022 - 25 Nov 2022 30 Nov 2022 - 30 Nov 2022 29 Sep 2022 - 29 Sep 2022 29 Nov 2022 - 29 Nov 2022 29 Nov 2022 - 29 Nov 2022	UMW UNIMECH UNIMECH UWC UWC VS VS VS VS WANGZNG WANGZNG	[SSH] EMPLOYEES PROVIDENT FUND BOARD [SSH] DATO' SERI LIM CHEAH CHOOI [SSH] DATO' SERI LIM CHEAH CHOOI [DIR/CEO] EMPLOYEES PROVIDENT FUND BOARD [SSH] EMPLOYEES PROVIDENT FUND BOARD [SSH] KUMPULAN WANG PERSARAAAN [SSH] KUMPULAN WANG PERSARAAAN [SSH] KUMPULAN WANG PERSARAAAN [SSH] MR HUI CHING CHI [DIR/CEO] MR HUI CHING CHI [SSH]		
25 Nov 2022 - 25 Nov 2022 29 Nov 2022 - 29 Nov 2022 25 Nov 2022 - 25 Nov 2022 25 Nov 2022 - 25 Nov 2022 25 Nov 2022 - 24 Nov 2022 24 Nov 2022 - 24 Nov 2022 23 Nov 2022 - 23 Nov 2022 29 Nov 2022 - 29 Nov 2022 25 Nov 2022 - 25 Nov 2022 23 Nov 2022 - 22 Nov 2022 22 Nov 2022 - 22 Nov 2022 25 Nov 2022 - 25 Nov 2022 25 Nov 2022 - 25 Nov 2022 29 Nov 2022 - 29 Nov 2022	SIME SIME SIME SIME SIME SIMEPLT SIMEPLT SIMEPLT SIMEPROP SIMEPROP	AMANAHRAYA TRUSTEES BERHAD - AMANAH SAHAM BUMIPUTERA [SSH] EMPLOYEES PROVIDENT FUND BOARD [SSH] KUMPULAN WANG PERSARAAN (DIPERBADANKAN) [SSH] AMANAHRAYA TRUSTEES BERHAD - AMANAH SAHAM BUMIPUTERA [SSH] EMPLOYEES PROVIDENT FUND BOARD [SSH]	-2,795 252 1,748 -10,272 5,377 2,302 1,696 2,595 3,345 -267 -377	2,641,893 713,281 534,216 2,644,688 713,029 951,146 948,843 947,147 944,553 625,933 432,550	38.795 10.474 7.845 38.836 10.47 13.753 13.72 13.696 13.658 9.204 6.36	25 Nov 2022 - 25 Nov 2022           23 Nov 2022 - 23 Nov 2022           25 Nov 2022 - 29 Nov 2022           26 Nov 2022 - 29 Nov 2022           27 Nov 2022 - 25 Nov 2022           30 Nov 2022 - 30 Nov 2022           29 Sep 2022 - 29 Sep 2022           29 Nov 2022 - 29 Nov 2022           24 Nov 2022 - 24 Nov 2022	UMW UNIMECH UNIMECH UWC UWC VS VS VS WANGZNG WANGZNG WANGZNG	[SSH] EMPLOYEES PROVIDENT FUND BOARD [SSH] DATO' SERI LIM CHEAH CHOOI [SSH] DATO' SERI LIM CHEAH CHOOI [DIR/CEO] EMPLOYEES PROVIDENT FUND BOARD [SSH] EMPLOYEES PROVIDENT FUND BOARD [SSH] KUMPULAN WANG PERSARAAAN [SSH] KUMPULAN WANG PERSARAAAN [SSH] KUMPULAN WANG PERSARAAAN [SSH] MR HUI CHING CHI [DIR/CEO] MR HUI CHING CHI [SSH] MR HUI CHING CHI [SSH]		
25 Nov 2022 - 25 Nov 2022           29 Nov 2022 - 29 Nov 2022           25 Nov 2022 - 25 Nov 2022           24 Nov 2022 - 24 Nov 2022           25 Nov 2022 - 25 Nov 2022           24 Nov 2022 - 24 Nov 2022           24 Nov 2022 - 23 Nov 2022           24 Nov 2022 - 23 Nov 2022           23 Nov 2022 - 23 Nov 2022           29 Nov 2022 - 23 Nov 2022           21 Nov 2022 - 23 Nov 2022           22 Nov 2022 - 23 Nov 2022           23 Nov 2022 - 25 Nov 2022           24 Nov 2022 - 20 Nov 2022           29 Nov 2022 - 20 Nov 2022           20 Nov 2022 - 20 Nov 2022           21 Nov 2022 - 20 Nov 2022           22 Nov 2022 - 20 Nov 2022           29 Nov 2022 - 20 Nov 2022           29 Nov 2022 - 20 Nov 2022	SIME SIME SIME SIME SIME SIMEPLT SIMEPLT SIMEPLT SIMEPROP SIMEPROP SIMEPROP	AMANAHRAYA TRUSTEES BERHAD - AMANAH SAHAM BUMIPUTERA [SSH] EMPLOYEES PROVIDENT FUND BOARD [SSH] KUMPULAN WANG PERSARAAN (DIPERBADANKAN) [SSH] AMANAHRAYA TRUSTEES BERHAD - AMANAH SAHAM BUMIPUTERA [SSH] EMPLOYEES PROVIDENT FUND BOARD [SSH]	-2,795 252 1,748 -10,272 5,377 2,302 1,696 2,595 3,345 -267 -377 72	2,641,893 713,281 534,216 2,644,688 713,029 951,146 948,843 947,147 944,553 625,933 432,550 84,163	38.795           10.474           7.845           38.836           10.47           13.753           13.72           13.696           13.658           9.204           6.36           5.387	25 Nov 2022 - 25 Nov 2022           23 Nov 2022 - 23 Nov 2022           25 Nov 2022 - 29 Nov 2022           25 Nov 2022 - 25 Nov 2022           26 Nov 2022 - 30 Nov 2022           29 Sep 2022 - 29 Sep 2022           29 Nov 2022 - 29 Nov 2022           29 Nov 2022 - 29 Nov 2022           29 Nov 2022 - 24 Nov 2022           24 Nov 2022 - 24 Nov 2022	UMW UNIMECH UNIMECH UWC UWC VS VS VS WANGZNG WANGZNG WANGZNG WANGZNG	[SSH] EMPLOYEES PROVIDENT FUND BOARD [SSH] DATO' SERI LIM CHEAH CHOOI [SSH] DATO' SERI LIM CHEAH CHOOI [DIR/CEO] EMPLOYEES PROVIDENT FUND BOARD [SSH] EMPLOYEES PROVIDENT FUND BOARD [SSH] KUMPULAN WANG PERSARAAAN [SSH] KUMPULAN WANG PERSARAAAN [SSH] KUMPULAN WANG PERSARAAAN [SSH] MR HUI CHING CHI [DIR/CEO] MR HUI CHING CHI [SSH] MR HUI CHING CHI [DIR/CEO]		
25 Nov 2022 - 25 Nov 2022           29 Nov 2022 - 29 Nov 2022           25 Nov 2022 - 25 Nov 2022           24 Nov 2022 - 24 Nov 2022           25 Nov 2022 - 25 Nov 2022           24 Nov 2022 - 24 Nov 2022           24 Nov 2022 - 24 Nov 2022           24 Nov 2022 - 23 Nov 2022           23 Nov 2022 - 23 Nov 2022           29 Nov 2022 - 25 Nov 2022           23 Nov 2022 - 25 Nov 2022           23 Nov 2022 - 25 Nov 2022           25 Nov 2022 - 25 Nov 2022           29 Nov 2022 - 25 Nov 2022           29 Nov 2022 - 25 Nov 2022           29 Nov 2022 - 29 Nov 2022	SIME SIME SIME SIME SIME SIMEPLT SIMEPLT SIMEPLT SIMEPROP SIMEPROP SIMEPROP SIMEPROP	AMANAHRAYA TRUSTEES BERHAD - AMANAH SAHAM BUMIPUTERA [SSH] EMPLOYEES PROVIDENT FUND BOARD [SSH] KUMPULAN WANG PERSARAAN (DIPERBADANKAN) [SSH] AMANAHRAYA TRUSTEES BERHAD - AMANAH SAHAM BUMIPUTERA [SSH] EMPLOYEES PROVIDENT FUND BOARD [SSH]	-2,795 252 1,748 -10,272 5,377 2,302 1,696 2,595 3,345 -267 -377 72 148	2,641,893 713,281 534,216 2,644,688 713,029 951,146 948,843 947,147 944,553 625,933 432,550 84,163 84,090	38.795 10.474 7.845 38.836 10.47 13.753 13.72 13.696 13.658 9.204 6.36 5.387 5.382	25 Nov 2022 - 25 Nov 2022           23 Nov 2022 - 23 Nov 2022           25 Nov 2022 - 29 Nov 2022           26 Nov 2022 - 29 Nov 2022           27 Nov 2022 - 25 Nov 2022           30 Nov 2022 - 30 Nov 2022           29 Sep 2022 - 29 Sep 2022           29 Nov 2022 - 29 Nov 2022           24 Nov 2022 - 24 Nov 2022	UMW UNIMECH UNIMECH UWC UWC VS VS VS WANGZNG WANGZNG WANGZNG	[SSH] EMPLOYEES PROVIDENT FUND BOARD [SSH] DATO' SERI LIM CHEAH CHOOI [SSH] DATO' SERI LIM CHEAH CHOOI [DIR/CEO] EMPLOYEES PROVIDENT FUND BOARD [SSH] EMPLOYEES PROVIDENT FUND BOARD [SSH] KUMPULAN WANG PERSARAAAN [SSH] KUMPULAN WANG PERSARAAAN [SSH] KUMPULAN WANG PERSARAAAN [SSH] MR HUI CHING CHI [DIR/CEO] MR HUI CHING CHI [SSH] MR HUI CHING CHI [DIR/CEO]		
25 Nov 2022 - 25 Nov 2022           29 Nov 2022 - 29 Nov 2022           25 Nov 2022 - 25 Nov 2022           24 Nov 2022 - 24 Nov 2022           25 Nov 2022 - 25 Nov 2022           24 Nov 2022 - 24 Nov 2022           24 Nov 2022 - 23 Nov 2022           29 Nov 2022 - 23 Nov 2022           29 Nov 2022 - 23 Nov 2022           23 Nov 2022 - 23 Nov 2022           23 Nov 2022 - 25 Nov 2022           23 Nov 2022 - 25 Nov 2022           29 Nov 2022 - 25 Nov 2022           29 Nov 2022 - 25 Nov 2022           29 Nov 2022 - 29 Nov 2022           29 Nov 2022 - 29 Nov 2022           29 Nov 2022 - 29 Nov 2022           29 Nov 2022 - 25 Nov 2022           25 Nov 2022 - 25 Nov 2022           25 Nov 2022 - 25 Nov 2022           25 Nov 2022 - 25 Nov 2022	SIME SIME SIME SIME SIME SIMEPLT SIMEPLT SIMEPLT SIMEPROP SIMEPROP SKPRES SKPRES SMILE	AMANAHRAYA TRUSTEES BERHAD - AMANAH SAHAM BUMIPUTERA [SSH] EMPLOYEES PROVIDENT FUND BOARD [SSH] KUMPULAN WANG PERSARAAN (DIPERBADANKAN) [SSH] AMANAHRAYA TRUSTEES BERHAD - AMANAH SAHAM BUMIPUTERA [SSH] EMPLOYEES PROVIDENT FUND BOARD [SSH]	-2,795 252 1,748 -10,272 5,377 2,302 1,696 2,595 3,345 -267 -377 72 148 15	2,641,893 713,281 534,216 2,644,688 713,029 951,146 948,843 947,147 944,553 625,933 432,550 84,163 84,090 135,304	38.795           10.474           7.845           38.836           10.47           13.753           13.753           13.696           13.658           9.204           6.36           5.387           5.382           54.03	25 Nov 2022 - 25 Nov 2022           23 Nov 2022 - 23 Nov 2022           25 Nov 2022 - 29 Nov 2022           25 Nov 2022 - 25 Nov 2022           26 Nov 2022 - 30 Nov 2022           29 Sep 2022 - 29 Sep 2022           29 Nov 2022 - 29 Nov 2022           29 Nov 2022 - 29 Nov 2022           29 Nov 2022 - 24 Nov 2022           24 Nov 2022 - 24 Nov 2022	UMW UNIMECH UNIMECH UWC UWC VS VS VS WANGZNG WANGZNG WANGZNG WANGZNG	[SSH] EMPLOYEES PROVIDENT FUND BOARD [SSH] DATO' SERI LIM CHEAH CHOOI [SSH] DATO' SERI LIM CHEAH CHOOI [DIR/CEO] EMPLOYEES PROVIDENT FUND BOARD [SSH] EMPLOYEES PROVIDENT FUND BOARD [SSH] KUMPULAN WANG PERSARAAAN [SSH] KUMPULAN WANG PERSARAAAN [SSH] KUMPULAN WANG PERSARAAAN [SSH] MR HUI CHING CHI [DIR/CEO] MR HUI CHING CHI [SSH] MR HUI CHING CHI [DIR/CEO] TAN SRI MUHAMMAD IKMAL OPAT BIN ABDULLAH		
25 Nov 2022 - 25 Nov 2022           29 Nov 2022 - 29 Nov 2022           25 Nov 2022 - 25 Nov 2022           26 Nov 2022 - 25 Nov 2022           27 Nov 2022 - 24 Nov 2022           28 Nov 2022 - 24 Nov 2022           29 Nov 2022 - 23 Nov 2022           29 Nov 2022 - 23 Nov 2022           29 Nov 2022 - 29 Nov 2022           23 Nov 2022 - 25 Nov 2022           23 Nov 2022 - 25 Nov 2022           29 Nov 2022 - 29 Nov 2022           29 Nov 2022 - 25 Nov 2022           29 Nov 2022 - 25 Nov 2022           25 Nov 2022 - 25 Nov 2022	SIME SIME SIME SIME SIME SIMEPLT SIMEPLT SIMEPLT SIMEPROP SIMEPROP SKPRES SKPRES SMILE SMILE	AMANAHRAYA TRUSTEES BERHAD - AMANAH SAHAM BUMIPUTERA [SSH] EMPLOYEES PROVIDENT FUND BOARD [SSH] KUMPULAN WANG PERSARAAN (DIPERBADANKAN) [SSH] AMANAHRAYA TRUSTEES BERHAD - AMANAH SAHAM BUMIPUTERA [SSH] EMPLOYEES PROVIDENT FUND BOARD [SSH]	-2,795 252 1,748 -10,272 5,377 2,302 1,696 2,595 3,345 -267 -377 72 148 15 15	2,641,893 713,281 534,216 2,644,688 713,029 951,146 948,843 947,147 944,553 625,933 432,550 84,163 84,090 135,304	38.795         10.474         7.845         38.836         10.47         13.753         13.753         13.658         9.204         6.36         5.387         54.03         54.03	25 Nov 2022 - 25 Nov 2022           23 Nov 2022 - 23 Nov 2022           25 Nov 2022 - 29 Nov 2022           25 Nov 2022 - 25 Nov 2022           01 Dec 2022 - 01 Dec 2022           30 Nov 2022 - 29 Nov 2022           29 Sep 2022 - 29 Sep 2022           29 Nov 2022 - 29 Nov 2022           29 Nov 2022 - 29 Nov 2022           24 Nov 2022 - 24 Nov 2022           24 Nov 2022 - 24 Nov 2022           01 Dec 2022 - 01 Dec 2022	UMW UNIMECH UNIMECH UWC UWC VS VS VS WANGZNG WANGZNG WANGZNG WANGZNG WANGZNG	[SSH] EMPLOYEES PROVIDENT FUND BOARD [SSH] DATO' SERI LIM CHEAH CHOOI [SSH] DATO' SERI LIM CHEAH CHOOI [DIR/CEO] EMPLOYEES PROVIDENT FUND BOARD [SSH] EMPLOYEES PROVIDENT FUND BOARD [SSH] KUMPULAN WANG PERSARAAAN [SSH] KUMPULAN WANG PERSARAAAN [SSH] KUMPULAN WANG PERSARAAAN [SSH] MR HUI CHING CHI [DIR/CEO] MR HUI CHING CHI [SSH] MR HUI CHING CHI [DIR/CEO] TAN SRI MUHAMMAD IKMAL OPAT BIN ABDULLAH		
25 Nov 2022 - 25 Nov 2022           29 Nov 2022 - 29 Nov 2022           25 Nov 2022 - 25 Nov 2022           26 Nov 2022 - 24 Nov 2022           27 Nov 2022 - 24 Nov 2022           28 Nov 2022 - 24 Nov 2022           29 Nov 2022 - 23 Nov 2022           29 Nov 2022 - 23 Nov 2022           29 Nov 2022 - 29 Nov 2022           23 Nov 2022 - 29 Nov 2022           23 Nov 2022 - 25 Nov 2022           29 Nov 2022 - 20 Nov 2022           29 Nov 2022 - 20 Nov 2022           29 Nov 2022 - 29 Nov 2022           29 Nov 2022 - 29 Nov 2022           29 Nov 2022 - 20 Nov 2022           20 Nov 2022 - 20 Nov 2022           25 Nov 2022 - 25 Nov 2022	SIME SIME SIME SIME SIME SIMEPLT SIMEPLT SIMEPLT SIMEPROP SIMEPROP SKPRES SKPRES SMILE SMILE	AMANAHRAYA TRUSTEES BERHAD - AMANAH SAHAM BUMIPUTERA [SSH] EMPLOYEES PROVIDENT FUND BOARD [SSH] KUMPULAN WANG PERSARAAN (DIPERBADANKAN) [SSH] AMANAHRAYA TRUSTEES BERHAD - AMANAH SAHAM BUMIPUTERA [SSH] EMPLOYEES PROVIDENT FUND BOARD [SSH] EMPLOYES PROVIDENT FUND BOARD [SSH] DATO' DR WONG RUEN YUAN [DIR/CEO] DATO NONG CHIEN YUE [SSH]	-2,795 252 1,748 -10,272 5,377 2,302 1,696 2,595 3,345 -267 -377 72 148 15 15 15 15	2,641,893 713,281 534,216 2,644,688 713,029 951,146 948,843 947,147 944,553 625,933 432,550 84,163 84,090 135,304 135,304 135,304	38.795           10.474           7.845           38.836           10.47           13.753           13.753           13.754           9.204           6.36           5.387           5.4.03           54.03           53.892	25 Nov 2022 - 25 Nov 2022           23 Nov 2022 - 23 Nov 2022           25 Nov 2022 - 29 Nov 2022           29 Nov 2022 - 29 Nov 2022           29 Nov 2022 - 29 Nov 2022           29 Nov 2022 - 29 Nov 2022           30 Nov 2022 - 30 Nov 2022           29 Sep 2022 - 29 Sep 2022           29 Nov 2022 - 29 Nov 2022           29 Nov 2022 - 29 Nov 2022           29 Nov 2022 - 29 Nov 2022           24 Nov 2022 - 24 Nov 2022           01 Dec 2022 - 01 Dec 2022           01 Dec 2022 - 01 Dec 2022           22 Nov 2022 - 22 Nov 2022	UMW UNIMECH UNIMECH UWC UWC VS VS VS WANGZNG WANGZNG WANGZNG WANGZNG WANGZNG WANGZNG WANGZNG	[SSH] EMPLOYEES PROVIDENT FUND BOARD [SSH] DATO' SERI LIM CHEAH CHOOI [SSH] DATO' SERI LIM CHEAH CHOOI [DIR/CEO] EMPLOYEES PROVIDENT FUND BOARD [SSH] KUMPULAN WANG PERSARAAN [SSH] KUMPULAN WANG PERSARAAN [SSH] KUMPULAN WANG PERSARAAN [SSH] MR HUI CHING CHI [DIR/CEO] MR HUI CHING CHI [SSH] MR HUI CHING CHI [SSH] MR HUI CHING CHI [DIR/CEO] TAN SRI MUHAMMAD IKMAL OPAT BIN ABDULLAH TAN SRI MUHAMMAD IKMAL OPAT BIN ABDULLAH		
25 Nov 2022 - 25 Nov 2022           29 Nov 2022 - 29 Nov 2022           25 Nov 2022 - 25 Nov 2022           25 Nov 2022 - 25 Nov 2022           25 Nov 2022 - 24 Nov 2022           24 Nov 2022 - 24 Nov 2022           24 Nov 2022 - 24 Nov 2022           24 Nov 2022 - 23 Nov 2022           23 Nov 2022 - 23 Nov 2022           23 Nov 2022 - 25 Nov 2022           23 Nov 2022 - 25 Nov 2022           23 Nov 2022 - 25 Nov 2022           29 Nov 2022 - 25 Nov 2022           25 Nov 2022 - 25 Nov 2022	SIME SIME SIME SIME SIME SIMEPLT SIMEPLT SIMEPLT SIMEPROP SIMEPROP SKPRES SKPRES SMILE SMILE SMILE	AMANAHRAYA TRUSTEES BERHAD - AMANAH SAHAM BUMIPUTERA [SSH] EMPLOYEES PROVIDENT FUND BOARD [SSH] KUMPULAN WANG PERSARAAN (DIPERBADANKAN) [SSH] AMANAHRAYA TRUSTEES BERHAD - AMANAH SAHAM BUMIPUTERA [SSH] EMPLOYEES PROVIDENT FUND BOARD [SSH] DATO' DR WONG RUEN YUAN [DIR/CEO] DATO DR WONG RUEN YUAN [SSH] DATIN WONG CHIEN YUE [SSH] DATIN WONG CHIEN YUE [DIR/CEO]	-2,795 252 1,748 -10,272 5,377 2,302 1,696 2,595 3,345 -267 -377 72 148 15 15 15 15 15	2,641,893 713,281 534,216 2,644,688 713,029 951,146 948,843 947,147 944,553 625,933 432,550 84,163 84,090 135,304 135,304 134,959 134,959	38.795           10.474           7.845           38.836           10.47           13.753           13.753           13.754           13.696           13.658           9.204           6.36           5.387           5.382           54.03           53.892	25 Nov 2022 - 25 Nov 2022           23 Nov 2022 - 23 Nov 2022           25 Nov 2022 - 29 Nov 2022           25 Nov 2022 - 29 Nov 2022           25 Nov 2022 - 29 Nov 2022           29 Nov 2022 - 25 Nov 2022           30 Nov 2022 - 30 Nov 2022           29 Sep 2022 - 29 Sep 2022           29 Nov 2022 - 29 Nov 2022           29 Nov 2022 - 29 Nov 2022           24 Nov 2022 - 24 Nov 2022           21 Dec 2022 - 01 Dec 2022           22 Nov 2022 - 22 Nov 2022           29 Nov 2022 - 22 Nov 2022           29 Nov 2022 - 20 Nov 2022	UMW UNIMECH UNIMECH UWC VS VS VS WANGZNG WANGZNG WANGZNG WANGZNG WANGZNG WANGZNG WIDAD WIDAD	[SSH] EMPLOYEES PROVIDENT FUND BOARD [SSH] DATO' SERI LIM CHEAH CHOOI [SSH] DATO' SERI LIM CHEAH CHOOI [DIR/CEO] EMPLOYEES PROVIDENT FUND BOARD [SSH] EMPLOYEES PROVIDENT FUND BOARD [SSH] KUMPULAN WANG PERSARAAN [SSH] KUMPULAN WANG PERSARAAN [SSH] KUMPULAN WANG PERSARAAN [SSH] MR HUI CHING CHI [DIR/CEO] MR HUI CHING CHI [SSH] MR HUI CHING CHI [SSH] MR HUI CHING CHI [DIR/CEO] TAN SRI MUHAMMAD IKMAL OPAT BIN ABDULLAH TAN SRI MUHAMMAD IKMAL OPAT BIN ABDULLAH EMPLOYEES PROVIDENT FUND BOARD [SSH]		
25 Nov 2022 - 25 Nov 2022           29 Nov 2022 - 29 Nov 2022           25 Nov 2022 - 25 Nov 2022           25 Nov 2022 - 25 Nov 2022           24 Nov 2022 - 24 Nov 2022           25 Nov 2022 - 25 Nov 2022           24 Nov 2022 - 24 Nov 2022           24 Nov 2022 - 23 Nov 2022           23 Nov 2022 - 25 Nov 2022           29 Nov 2022 - 25 Nov 2022           29 Nov 2022 - 25 Nov 2022           29 Nov 2022 - 29 Nov 2022           29 Nov 2022 - 29 Nov 2022           25 Nov 2022 - 25 Nov 2022 <td>SIME SIME SIME SIME SIME SIMEPLT SIMEPLT SIMEPLT SIMEPROP SIMEPROP SKPRES SKPRES SMILE SMILE SMILE SMILE</td> <td>AMANAHRAYA TRUSTEES BERHAD - AMANAH SAHAM BUMIPUTERA [SSH] EMPLOYEES PROVIDENT FUND BOARD [SSH] KUMPULAN WANG PERSARAAN (DIPERBADANKAN) [SSH] AMANAHRAYA TRUSTEES BERHAD - AMANAH SAHAM BUMIPUTERA [SSH] EMPLOYEES PROVIDENT FUND BOARD [SSH] DATO DR WONG RUEN YUAN [DIR/CEO] DATO DR WONG RUEN YUAN [SSH] DATIN WONG CHIEN YUE [SSH] DATIN WONG CHIEN YUE [DIR/CEO] SMILE-LINK RESOURCES (M) SDN. BHD. [SSH]</td> <td>-2,795 252 1,748 -10,272 5,377 2,302 1,696 2,595 3,345 -267 -377 72 148 15 15 15 15 15 15 15</td> <td>2,641,893 713,281 534,216 2,644,688 713,029 951,146 948,843 947,147 944,553 625,933 432,550 84,163 84,090 135,304 135,304 135,304 134,959 134,959</td> <td>38.795           10.474           7.845           38.836           10.47           13.753           13.753           13.754           13.696           13.658           9.204           6.36           5.387           5.382           54.03           53.892           53.892           46.658</td> <td>25 Nov 2022 - 25 Nov 2022           23 Nov 2022 - 23 Nov 2022           25 Nov 2022 - 29 Nov 2022           25 Nov 2022 - 29 Nov 2022           25 Nov 2022 - 29 Nov 2022           29 Nov 2022 - 25 Nov 2022           30 Nov 2022 - 30 Nov 2022           29 Nov 2022 - 29 Nov 2022           29 Nov 2022 - 29 Nov 2022           29 Nov 2022 - 29 Nov 2022           24 Nov 2022 - 24 Nov 2022           21 Dec 2022 - 01 Dec 2022           22 Nov 2022 - 22 Nov 2022           29 Nov 2022 - 29 Nov 2022           25 Nov 2022 - 29 Nov 2022           25 Nov 2022 - 29 Nov 2022</td> <td>UMW UNIMECH UNIMECH UWC VS VS VS WANGZNG WANGZNG WANGZNG WANGZNG WANGZNG WANGZNG WIDAD WIDAD WIDAD WIPTS</td> <td>[SSH] EMPLOYEES PROVIDENT FUND BOARD [SSH] DATO' SERI LIM CHEAH CHOOI [SSH] DATO' SERI LIM CHEAH CHOOI [DIR/CEO] EMPLOYEES PROVIDENT FUND BOARD [SSH] EMPLOYEES PROVIDENT FUND BOARD [SSH] KUMPULAN WANG PERSARAAAN [SSH] KUMPULAN WANG PERSARAAAN [SSH] KUMPULAN WANG PERSARAAAN [SSH] MR HUI CHING CHI [DIR/CEO] MR HUI CHING CHI [DIR/CEO] MR HUI CHING CHI [DIR/CEO] TAN SRI MUHAMMAD IKMAL OPAT BIN ABDULLAH TAN SRI MUHAMMAD IKMAL OPAT BIN ABDULLAH EMPLOYEES PROVIDENT FUND BOARD [SSH] EMPLOYEES PROVIDENT FUND BOARD [SSH] EMPLOYEES PROVIDENT FUND BOARD [SSH]</td>	SIME SIME SIME SIME SIME SIMEPLT SIMEPLT SIMEPLT SIMEPROP SIMEPROP SKPRES SKPRES SMILE SMILE SMILE SMILE	AMANAHRAYA TRUSTEES BERHAD - AMANAH SAHAM BUMIPUTERA [SSH] EMPLOYEES PROVIDENT FUND BOARD [SSH] KUMPULAN WANG PERSARAAN (DIPERBADANKAN) [SSH] AMANAHRAYA TRUSTEES BERHAD - AMANAH SAHAM BUMIPUTERA [SSH] EMPLOYEES PROVIDENT FUND BOARD [SSH] DATO DR WONG RUEN YUAN [DIR/CEO] DATO DR WONG RUEN YUAN [SSH] DATIN WONG CHIEN YUE [SSH] DATIN WONG CHIEN YUE [DIR/CEO] SMILE-LINK RESOURCES (M) SDN. BHD. [SSH]	-2,795 252 1,748 -10,272 5,377 2,302 1,696 2,595 3,345 -267 -377 72 148 15 15 15 15 15 15 15	2,641,893 713,281 534,216 2,644,688 713,029 951,146 948,843 947,147 944,553 625,933 432,550 84,163 84,090 135,304 135,304 135,304 134,959 134,959	38.795           10.474           7.845           38.836           10.47           13.753           13.753           13.754           13.696           13.658           9.204           6.36           5.387           5.382           54.03           53.892           53.892           46.658	25 Nov 2022 - 25 Nov 2022           23 Nov 2022 - 23 Nov 2022           25 Nov 2022 - 29 Nov 2022           25 Nov 2022 - 29 Nov 2022           25 Nov 2022 - 29 Nov 2022           29 Nov 2022 - 25 Nov 2022           30 Nov 2022 - 30 Nov 2022           29 Nov 2022 - 29 Nov 2022           29 Nov 2022 - 29 Nov 2022           29 Nov 2022 - 29 Nov 2022           24 Nov 2022 - 24 Nov 2022           21 Dec 2022 - 01 Dec 2022           22 Nov 2022 - 22 Nov 2022           29 Nov 2022 - 29 Nov 2022           25 Nov 2022 - 29 Nov 2022           25 Nov 2022 - 29 Nov 2022	UMW UNIMECH UNIMECH UWC VS VS VS WANGZNG WANGZNG WANGZNG WANGZNG WANGZNG WANGZNG WIDAD WIDAD WIDAD WIPTS	[SSH] EMPLOYEES PROVIDENT FUND BOARD [SSH] DATO' SERI LIM CHEAH CHOOI [SSH] DATO' SERI LIM CHEAH CHOOI [DIR/CEO] EMPLOYEES PROVIDENT FUND BOARD [SSH] EMPLOYEES PROVIDENT FUND BOARD [SSH] KUMPULAN WANG PERSARAAAN [SSH] KUMPULAN WANG PERSARAAAN [SSH] KUMPULAN WANG PERSARAAAN [SSH] MR HUI CHING CHI [DIR/CEO] MR HUI CHING CHI [DIR/CEO] MR HUI CHING CHI [DIR/CEO] TAN SRI MUHAMMAD IKMAL OPAT BIN ABDULLAH TAN SRI MUHAMMAD IKMAL OPAT BIN ABDULLAH EMPLOYEES PROVIDENT FUND BOARD [SSH] EMPLOYEES PROVIDENT FUND BOARD [SSH] EMPLOYEES PROVIDENT FUND BOARD [SSH]		
25 Nov 2022 - 25 Nov 2022           29 Nov 2022 - 29 Nov 2022           25 Nov 2022 - 25 Nov 2022           25 Nov 2022 - 24 Nov 2022           25 Nov 2022 - 24 Nov 2022           24 Nov 2022 - 24 Nov 2022           24 Nov 2022 - 24 Nov 2022           24 Nov 2022 - 23 Nov 2022           23 Nov 2022 - 29 Nov 2022           23 Nov 2022 - 29 Nov 2022           23 Nov 2022 - 29 Nov 2022           25 Nov 2022 - 29 Nov 2022           29 Nov 2022 - 29 Nov 2022           25 Nov 2022 - 25 Nov 2022 <td>SIME SIME SIME SIME SIME SIMEPLT SIMEPLT SIMEPLT SIMEPLT SIMEPROP SIMEPROP SKPRES SKPRES SMILE SMILE SMILE SMILE SMILE SMILE</td> <td>AMANAHRAYA TRUSTEES BERHAD - AMANAH SAHAM BUMIPUTERA [SSH] EMPLOYEES PROVIDENT FUND BOARD [SSH] KUMPULAN WANG PERSARAAN (DIPERBADANKAN) [SSH] AMANAHRAYA TRUSTEES BERHAD - AMANAH SAHAM BUMIPUTERA [SSH] EMPLOYEES PROVIDENT FUND BOARD [SSH] DATO DR WONG RUEN YUAN [DIR/CEO] DATO DR WONG CHIEN YUE [SSH] DATIN WONG CHIEN YUE [DIR/CEO] SMILE-LINK RESOURCES (M) SDN. BHD. [SSH] EMPLOYEES PROVIDENT FUND BOARD [SSH]</td> <td>-2,795 252 1,748 -10,272 5,377 2,302 1,696 2,595 3,345 -267 -377 72 148 15 15 15 15 15 15 -15 -580</td> <td>2,641,893 713,281 534,216 2,644,688 713,029 951,146 948,843 947,147 944,553 625,933 432,550 84,163 84,090 135,304 135,304 135,304 134,959 134,959 116,842 240,909</td> <td>38.795         10.474         7.845         38.836         10.47         13.753         13.72         13.696         13.658         9.204         6.36         5.387         54.03         54.03         53.892         46.658         5.911</td> <td>25 Nov 2022 - 25 Nov 2022           23 Nov 2022 - 23 Nov 2022           25 Nov 2022 - 29 Nov 2022           25 Nov 2022 - 29 Nov 2022           25 Nov 2022 - 29 Nov 2022           29 Nov 2022 - 29 Nov 2022           30 Nov 2022 - 30 Nov 2022           29 Sep 2022 - 29 Sep 2022           29 Nov 2022 - 29 Nov 2022           29 Nov 2022 - 29 Nov 2022           24 Nov 2022 - 24 Nov 2022           21 Dec 2022 - 01 Dec 2022           22 Nov 2022 - 29 Nov 2022           25 Nov 2022 - 29 Nov 2022           24 Nov 2022 - 24 Nov 2022           25 Nov 2022 - 24 Nov 2022           24 Nov 2022 - 24 Nov 2022           24 Nov 2022 - 24 Nov 2022           25 Nov 2022 - 22 Nov 2022           24 Nov 2022 - 24 Nov 2022           25 Nov 2022 - 25 Nov 2022           24 Nov 2022 - 25 Nov 2022           25 Nov 2022 - 25 Nov 2022           24 Nov 2022 - 24 Nov 2022</td> <td>UMW UNIMECH UNIMECH UWC VS VS VS WANGZNG WANGZNG WANGZNG WANGZNG WANGZNG WANGZNG WIDAD WIDAD WIDAD WPRTS WPRTS</td> <td>[SSH] EMPLOYEES PROVIDENT FUND BOARD [SSH] DATO' SERI LIM CHEAH CHOOI [SSH] DATO' SERI LIM CHEAH CHOOI [DIR/CEO] EMPLOYEES PROVIDENT FUND BOARD [SSH] EMPLOYEES PROVIDENT FUND BOARD [SSH] KUMPULAN WANG PERSARAAN [SSH] KUMPULAN WANG PERSARAAN [SSH] KUMPULAN WANG PERSARAAN [SSH] MR HUI CHING CHI [DIR/CEO] MR HUI CHING CHI [DIR/CEO] MR HUI CHING CHI [DIR/CEO] TAN SRI MUHAMMAD IKMAL OPAT BIN ABDULLAH TAN SRI MUHAMMAD IKMAL OPAT BIN ABDULLAH EMPLOYEES PROVIDENT FUND BOARD [SSH] EMPLOYEES PROVIDENT FUND BOARD [SSH]</td>	SIME SIME SIME SIME SIME SIMEPLT SIMEPLT SIMEPLT SIMEPLT SIMEPROP SIMEPROP SKPRES SKPRES SMILE SMILE SMILE SMILE SMILE SMILE	AMANAHRAYA TRUSTEES BERHAD - AMANAH SAHAM BUMIPUTERA [SSH] EMPLOYEES PROVIDENT FUND BOARD [SSH] KUMPULAN WANG PERSARAAN (DIPERBADANKAN) [SSH] AMANAHRAYA TRUSTEES BERHAD - AMANAH SAHAM BUMIPUTERA [SSH] EMPLOYEES PROVIDENT FUND BOARD [SSH] DATO DR WONG RUEN YUAN [DIR/CEO] DATO DR WONG CHIEN YUE [SSH] DATIN WONG CHIEN YUE [DIR/CEO] SMILE-LINK RESOURCES (M) SDN. BHD. [SSH] EMPLOYEES PROVIDENT FUND BOARD [SSH]	-2,795 252 1,748 -10,272 5,377 2,302 1,696 2,595 3,345 -267 -377 72 148 15 15 15 15 15 15 -15 -580	2,641,893 713,281 534,216 2,644,688 713,029 951,146 948,843 947,147 944,553 625,933 432,550 84,163 84,090 135,304 135,304 135,304 134,959 134,959 116,842 240,909	38.795         10.474         7.845         38.836         10.47         13.753         13.72         13.696         13.658         9.204         6.36         5.387         54.03         54.03         53.892         46.658         5.911	25 Nov 2022 - 25 Nov 2022           23 Nov 2022 - 23 Nov 2022           25 Nov 2022 - 29 Nov 2022           25 Nov 2022 - 29 Nov 2022           25 Nov 2022 - 29 Nov 2022           29 Nov 2022 - 29 Nov 2022           30 Nov 2022 - 30 Nov 2022           29 Sep 2022 - 29 Sep 2022           29 Nov 2022 - 29 Nov 2022           29 Nov 2022 - 29 Nov 2022           24 Nov 2022 - 24 Nov 2022           21 Dec 2022 - 01 Dec 2022           22 Nov 2022 - 29 Nov 2022           25 Nov 2022 - 29 Nov 2022           24 Nov 2022 - 24 Nov 2022           25 Nov 2022 - 24 Nov 2022           24 Nov 2022 - 24 Nov 2022           24 Nov 2022 - 24 Nov 2022           25 Nov 2022 - 22 Nov 2022           24 Nov 2022 - 24 Nov 2022           25 Nov 2022 - 25 Nov 2022           24 Nov 2022 - 25 Nov 2022           25 Nov 2022 - 25 Nov 2022           24 Nov 2022 - 24 Nov 2022	UMW UNIMECH UNIMECH UWC VS VS VS WANGZNG WANGZNG WANGZNG WANGZNG WANGZNG WANGZNG WIDAD WIDAD WIDAD WPRTS WPRTS	[SSH] EMPLOYEES PROVIDENT FUND BOARD [SSH] DATO' SERI LIM CHEAH CHOOI [SSH] DATO' SERI LIM CHEAH CHOOI [DIR/CEO] EMPLOYEES PROVIDENT FUND BOARD [SSH] EMPLOYEES PROVIDENT FUND BOARD [SSH] KUMPULAN WANG PERSARAAN [SSH] KUMPULAN WANG PERSARAAN [SSH] KUMPULAN WANG PERSARAAN [SSH] MR HUI CHING CHI [DIR/CEO] MR HUI CHING CHI [DIR/CEO] MR HUI CHING CHI [DIR/CEO] TAN SRI MUHAMMAD IKMAL OPAT BIN ABDULLAH TAN SRI MUHAMMAD IKMAL OPAT BIN ABDULLAH EMPLOYEES PROVIDENT FUND BOARD [SSH] EMPLOYEES PROVIDENT FUND BOARD [SSH]		
25 Nov 2022 - 25 Nov 2022           29 Nov 2022 - 29 Nov 2022           25 Nov 2022 - 25 Nov 2022           25 Nov 2022 - 25 Nov 2022           25 Nov 2022 - 24 Nov 2022           24 Nov 2022 - 24 Nov 2022           24 Nov 2022 - 24 Nov 2022           24 Nov 2022 - 23 Nov 2022           23 Nov 2022 - 29 Nov 2022           23 Nov 2022 - 29 Nov 2022           23 Nov 2022 - 29 Nov 2022           25 Nov 2022 - 29 Nov 2022           29 Nov 2022 - 29 Nov 2022           25 Nov 2022 - 25 Nov 2022 <td>SIME SIME SIME SIME SIME SIME SIMEPLT SIMEPLT SIMEPLT SIMEPROP SIMEPROP SKPRES SKPRES SMILE SMILE SMILE SMILE SMILE SMILE SMILE SMILE</td> <td>AMANAHRAYA TRUSTEES BERHAD - AMANAH SAHAM BUMIPUTERA [SSH] EMPLOYEES PROVIDENT FUND BOARD [SSH] KUMPULAN WANG PERSARAAN (DIPERBADANKAN) [SSH] AMANAHRAYA TRUSTEES BERHAD - AMANAH SAHAM BUMIPUTERA [SSH] EMPLOYEES PROVIDENT FUND BOARD [SSH] DATO' DR WONG RUEN YUAN [DIR/CEO] DATO DR WONG RUEN YUAN [SSH] DATIN WONG CHIEN YUE [SSH] DATIN WONG CHIEN YUE [SSH] EMPLOYEES PROVIDENT FUND BOARD [SSH] EMPLOYEES PROVIDENT FUND BOARD [SSH] BLIE-LINK RESOURCES (M) SDN. BHD. [SSH] EMPLOYEES PROVIDENT FUND BOARD [SSH] EMPLOYEES PROVIDENT FUND BOARD [SSH]</td> <td>-2,795 252 1,748 -10,272 5,377 2,302 1,696 2,595 3,345 -267 -377 72 148 15 15 15 15 15 15 -980 -277</td> <td>2,641,893 713,281 534,216 2,644,688 713,029 951,146 948,843 947,147 944,553 625,933 432,550 84,163 84,090 135,304 135,304 135,304 134,959 134,959 116,842 240,909 14,324</td> <td>38.795         10.474         7.845         38.836         10.47         13.753         13.753         13.72         13.696         13.658         9.204         6.36         5.387         5.382         54.03         53.892         46.658         5.911         6.247</td> <td>25 Nov 2022 - 25 Nov 2022           23 Nov 2022 - 23 Nov 2022           25 Nov 2022 - 29 Nov 2022           29 Nov 2022 - 29 Nov 2022           29 Nov 2022 - 29 Nov 2022           29 Nov 2022 - 25 Nov 2022           30 Nov 2022 - 30 Nov 2022           29 Nov 2022 - 29 Nov 2022           29 Nov 2022 - 29 Nov 2022           29 Nov 2022 - 29 Nov 2022           24 Nov 2022 - 24 Nov 2022           21 Nov 2022 - 22 Nov 2022           22 Nov 2022 - 29 Nov 2022           25 Nov 2022 - 20 Nov 2022           24 Nov 2022 - 24 Nov 2022           25 Nov 2022 - 25 Nov 2022           24 Nov 2022 - 24 Nov 2022           25 Nov 2022 - 25 Nov 2022           26 Nov 2022 - 25 Nov 2022           27 Nov 2022 - 25 Nov 2022           28 Nov 2022 - 25 Nov 2022           29 Nov 2022 - 25 Nov 2022           25 Nov 2022 - 25 Nov 2022           26 Nov 2022 - 24 Nov 2022           27 Nov 2022 - 25 Nov 2022           28 Nov 2022 - 26 Nov 2022</td> <td>UMW UNIMECH UNIMECH UWC VS VS VS WANGZNG WANGZNG WANGZNG WANGZNG WANGZNG WANGZNG WANGZNG WANGZNG WANGZNG WANGZNG WANGZNG WANGZNG YINSON</td> <td>[SSH] EMPLOYEES PROVIDENT FUND BOARD [SSH] DATO' SERI LIM CHEAH CHOOI [SSH] DATO' SERI LIM CHEAH CHOOI [DIR/CEO] EMPLOYEES PROVIDENT FUND BOARD [SSH] EMPLOYEES PROVIDENT FUND BOARD [SSH] KUMPULAN WANG PERSARAAAN [SSH] KUMPULAN WANG PERSARAAAN [SSH] MR HUI CHING CHI [DIR/CEO] MR HUI CHING CHI [DIR/CEO] MR HUI CHING CHI [DIR/CEO] TAN SRI MUHAMMAD IKMAL OPAT BIN ABDULLAH TAN SRI MUHAMMAD IKMAL OPAT BIN ABDULLAH EMPLOYEES PROVIDENT FUND BOARD [SSH] EMPLOYEES PROVIDENT FUND BOARD [SSH]</td>	SIME SIME SIME SIME SIME SIME SIMEPLT SIMEPLT SIMEPLT SIMEPROP SIMEPROP SKPRES SKPRES SMILE SMILE SMILE SMILE SMILE SMILE SMILE SMILE	AMANAHRAYA TRUSTEES BERHAD - AMANAH SAHAM BUMIPUTERA [SSH] EMPLOYEES PROVIDENT FUND BOARD [SSH] KUMPULAN WANG PERSARAAN (DIPERBADANKAN) [SSH] AMANAHRAYA TRUSTEES BERHAD - AMANAH SAHAM BUMIPUTERA [SSH] EMPLOYEES PROVIDENT FUND BOARD [SSH] DATO' DR WONG RUEN YUAN [DIR/CEO] DATO DR WONG RUEN YUAN [SSH] DATIN WONG CHIEN YUE [SSH] DATIN WONG CHIEN YUE [SSH] EMPLOYEES PROVIDENT FUND BOARD [SSH] EMPLOYEES PROVIDENT FUND BOARD [SSH] BLIE-LINK RESOURCES (M) SDN. BHD. [SSH] EMPLOYEES PROVIDENT FUND BOARD [SSH] EMPLOYEES PROVIDENT FUND BOARD [SSH]	-2,795 252 1,748 -10,272 5,377 2,302 1,696 2,595 3,345 -267 -377 72 148 15 15 15 15 15 15 -980 -277	2,641,893 713,281 534,216 2,644,688 713,029 951,146 948,843 947,147 944,553 625,933 432,550 84,163 84,090 135,304 135,304 135,304 134,959 134,959 116,842 240,909 14,324	38.795         10.474         7.845         38.836         10.47         13.753         13.753         13.72         13.696         13.658         9.204         6.36         5.387         5.382         54.03         53.892         46.658         5.911         6.247	25 Nov 2022 - 25 Nov 2022           23 Nov 2022 - 23 Nov 2022           25 Nov 2022 - 29 Nov 2022           29 Nov 2022 - 29 Nov 2022           29 Nov 2022 - 29 Nov 2022           29 Nov 2022 - 25 Nov 2022           30 Nov 2022 - 30 Nov 2022           29 Nov 2022 - 29 Nov 2022           29 Nov 2022 - 29 Nov 2022           29 Nov 2022 - 29 Nov 2022           24 Nov 2022 - 24 Nov 2022           21 Nov 2022 - 22 Nov 2022           22 Nov 2022 - 29 Nov 2022           25 Nov 2022 - 20 Nov 2022           24 Nov 2022 - 24 Nov 2022           25 Nov 2022 - 25 Nov 2022           24 Nov 2022 - 24 Nov 2022           25 Nov 2022 - 25 Nov 2022           26 Nov 2022 - 25 Nov 2022           27 Nov 2022 - 25 Nov 2022           28 Nov 2022 - 25 Nov 2022           29 Nov 2022 - 25 Nov 2022           25 Nov 2022 - 25 Nov 2022           26 Nov 2022 - 24 Nov 2022           27 Nov 2022 - 25 Nov 2022           28 Nov 2022 - 26 Nov 2022	UMW UNIMECH UNIMECH UWC VS VS VS WANGZNG WANGZNG WANGZNG WANGZNG WANGZNG WANGZNG WANGZNG WANGZNG WANGZNG WANGZNG WANGZNG WANGZNG YINSON	[SSH] EMPLOYEES PROVIDENT FUND BOARD [SSH] DATO' SERI LIM CHEAH CHOOI [SSH] DATO' SERI LIM CHEAH CHOOI [DIR/CEO] EMPLOYEES PROVIDENT FUND BOARD [SSH] EMPLOYEES PROVIDENT FUND BOARD [SSH] KUMPULAN WANG PERSARAAAN [SSH] KUMPULAN WANG PERSARAAAN [SSH] MR HUI CHING CHI [DIR/CEO] MR HUI CHING CHI [DIR/CEO] MR HUI CHING CHI [DIR/CEO] TAN SRI MUHAMMAD IKMAL OPAT BIN ABDULLAH TAN SRI MUHAMMAD IKMAL OPAT BIN ABDULLAH EMPLOYEES PROVIDENT FUND BOARD [SSH] EMPLOYEES PROVIDENT FUND BOARD [SSH]		
25 Nov 2022 - 25 Nov 2022           29 Nov 2022 - 29 Nov 2022           25 Nov 2022 - 25 Nov 2022           25 Nov 2022 - 24 Nov 2022           25 Nov 2022 - 25 Nov 2022           24 Nov 2022 - 24 Nov 2022           24 Nov 2022 - 24 Nov 2022           24 Nov 2022 - 24 Nov 2022           24 Nov 2022 - 25 Nov 2022           23 Nov 2022 - 25 Nov 2022           23 Nov 2022 - 25 Nov 2022           25 Nov 2022 - 25 Nov 2022           25 Nov 2022 - 25 Nov 2022           29 Nov 2022 - 29 Nov 2022           29 Nov 2022 - 29 Nov 2022           25 Nov 2022 - 25 Nov 2022 <td>SIME SIME SIME SIME SIME SIME SIMEPLT SIMEPLT SIMEPLT SIMEPLT SIMEPROP SIMEPROP SKPRES SKPRES SKRES SMILE SMILE SMILE SMILE SMILE SMILE SMILE SMILE SMILE SMILE SMILE SMILE</td> <td>AMANAHRAYA TRUSTEES BERHAD - AMANAH SAHAM BUMIPUTERA [SSH] EMPLOYEES PROVIDENT FUND BOARD [SSH] KUMPULAN WANG PERSARAAN (DIPERBADANKAN) [SSH] AMANAHRAYA TRUSTEES BERHAD - AMANAH SAHAM BUMIPUTERA [SSH] EMPLOYEES PROVIDENT FUND BOARD [SSH] DATO' DR WONG RUEN YUAN [DIR/CEO] DATO DR WONG RUEN YUAN [SSH] DATIN WONG CHIEN YUE [SSH] DATIN WONG CHIEN YUE [SSH] EMPLOYEES PROVIDENT FUND BOARD [SSH] EMPLOYEES PROVIDENT FUND BOARD [SSH] BLUEJAY LUX 1 S.À R.L. [SSH] 483A BAY STREET HOLDINGS MANAGEMENT LLC [SSH]</td> <td>-2,795 252 1,748 -10,272 5,377 2,302 1,696 2,595 3,345 -267 -377 72 148 15 15 15 15 15 15 -980 -277 -277</td> <td>2,641,893 713,281 534,216 2,644,688 713,029 951,146 948,843 947,147 944,553 625,933 432,550 84,163 84,090 135,304 135,304 135,304 134,959 134,959 116,842 240,909 14,324</td> <td>38.795         10.474         7.845         38.836         10.47         13.753         13.72         13.696         13.658         9.204         6.36         5.387         5.382         54.03         53.892         46.658         5.911         6.247</td> <td>25 Nov 2022 - 25 Nov 2022           23 Nov 2022 - 23 Nov 2022           25 Nov 2022 - 29 Nov 2022           29 Nov 2022 - 29 Nov 2022           29 Nov 2022 - 29 Nov 2022           29 Nov 2022 - 25 Nov 2022           30 Nov 2022 - 30 Nov 2022           29 Sep 2022 - 29 Sep 2022           29 Nov 2022 - 29 Nov 2022           29 Nov 2022 - 29 Nov 2022           24 Nov 2022 - 24 Nov 2022           21 Nov 2022 - 24 Nov 2022           22 Nov 2022 - 29 Nov 2022           23 Nov 2022 - 24 Nov 2022           24 Nov 2022 - 25 Nov 2022           25 Nov 2022 - 24 Nov 2022           24 Nov 2022 - 24 Nov 2022           25 Nov 2022 - 25 Nov 2022           24 Nov 2022 - 24 Nov 2022           24 Nov 2022 - 24 Nov 2022           24 Nov 2022 - 24 Nov 2022</td> <td>UMW UNIMECH UNIMECH UWC VS VS VS WANGZNG WANGZNG WANGZNG WANGZNG WANGZNG WANGZNG WANGZNG WANGZNG WANGZNG WANGZNG WANGZNG WANGZNG WANGZNG YINSON</td> <td>[SSH] EMPLOYEES PROVIDENT FUND BOARD [SSH] DATO' SERI LIM CHEAH CHOOI [SSH] DATO' SERI LIM CHEAH CHOOI [DIR/CEO] EMPLOYEES PROVIDENT FUND BOARD [SSH] EMPLOYEES PROVIDENT FUND BOARD [SSH] KUMPULAN WANG PERSARAAN [SSH] KUMPULAN WANG PERSARAAN [SSH] KUMPULAN WANG PERSARAAN [SSH] MR HUI CHING CHI [DIR/CEO] MR HUI CHING CHI [SSH] MR HUI CHING CHI [SSH] MR HUI CHING CHI [SSH] TAN SRI MUHAMMAD IKMAL OPAT BIN ABDULLAH TAN SRI MUHAMMAD IKMAL OPAT BIN ABDULLAH EMPLOYEES PROVIDENT FUND BOARD [SSH] EMPLOYEES PROVIDENT FUND BOARD [SSH]</td>	SIME SIME SIME SIME SIME SIME SIMEPLT SIMEPLT SIMEPLT SIMEPLT SIMEPROP SIMEPROP SKPRES SKPRES SKRES SMILE SMILE SMILE SMILE SMILE SMILE SMILE SMILE SMILE SMILE SMILE SMILE	AMANAHRAYA TRUSTEES BERHAD - AMANAH SAHAM BUMIPUTERA [SSH] EMPLOYEES PROVIDENT FUND BOARD [SSH] KUMPULAN WANG PERSARAAN (DIPERBADANKAN) [SSH] AMANAHRAYA TRUSTEES BERHAD - AMANAH SAHAM BUMIPUTERA [SSH] EMPLOYEES PROVIDENT FUND BOARD [SSH] DATO' DR WONG RUEN YUAN [DIR/CEO] DATO DR WONG RUEN YUAN [SSH] DATIN WONG CHIEN YUE [SSH] DATIN WONG CHIEN YUE [SSH] EMPLOYEES PROVIDENT FUND BOARD [SSH] EMPLOYEES PROVIDENT FUND BOARD [SSH] BLUEJAY LUX 1 S.À R.L. [SSH] 483A BAY STREET HOLDINGS MANAGEMENT LLC [SSH]	-2,795 252 1,748 -10,272 5,377 2,302 1,696 2,595 3,345 -267 -377 72 148 15 15 15 15 15 15 -980 -277 -277	2,641,893 713,281 534,216 2,644,688 713,029 951,146 948,843 947,147 944,553 625,933 432,550 84,163 84,090 135,304 135,304 135,304 134,959 134,959 116,842 240,909 14,324	38.795         10.474         7.845         38.836         10.47         13.753         13.72         13.696         13.658         9.204         6.36         5.387         5.382         54.03         53.892         46.658         5.911         6.247	25 Nov 2022 - 25 Nov 2022           23 Nov 2022 - 23 Nov 2022           25 Nov 2022 - 29 Nov 2022           29 Nov 2022 - 29 Nov 2022           29 Nov 2022 - 29 Nov 2022           29 Nov 2022 - 25 Nov 2022           30 Nov 2022 - 30 Nov 2022           29 Sep 2022 - 29 Sep 2022           29 Nov 2022 - 29 Nov 2022           29 Nov 2022 - 29 Nov 2022           24 Nov 2022 - 24 Nov 2022           21 Nov 2022 - 24 Nov 2022           22 Nov 2022 - 29 Nov 2022           23 Nov 2022 - 24 Nov 2022           24 Nov 2022 - 25 Nov 2022           25 Nov 2022 - 24 Nov 2022           24 Nov 2022 - 24 Nov 2022           25 Nov 2022 - 25 Nov 2022           24 Nov 2022 - 24 Nov 2022           24 Nov 2022 - 24 Nov 2022           24 Nov 2022 - 24 Nov 2022	UMW UNIMECH UNIMECH UWC VS VS VS WANGZNG WANGZNG WANGZNG WANGZNG WANGZNG WANGZNG WANGZNG WANGZNG WANGZNG WANGZNG WANGZNG WANGZNG WANGZNG YINSON	[SSH] EMPLOYEES PROVIDENT FUND BOARD [SSH] DATO' SERI LIM CHEAH CHOOI [SSH] DATO' SERI LIM CHEAH CHOOI [DIR/CEO] EMPLOYEES PROVIDENT FUND BOARD [SSH] EMPLOYEES PROVIDENT FUND BOARD [SSH] KUMPULAN WANG PERSARAAN [SSH] KUMPULAN WANG PERSARAAN [SSH] KUMPULAN WANG PERSARAAN [SSH] MR HUI CHING CHI [DIR/CEO] MR HUI CHING CHI [SSH] MR HUI CHING CHI [SSH] MR HUI CHING CHI [SSH] TAN SRI MUHAMMAD IKMAL OPAT BIN ABDULLAH TAN SRI MUHAMMAD IKMAL OPAT BIN ABDULLAH EMPLOYEES PROVIDENT FUND BOARD [SSH] EMPLOYEES PROVIDENT FUND BOARD [SSH]		
25 Nov 2022 - 25 Nov 2022           29 Nov 2022 - 29 Nov 2022           25 Nov 2022 - 25 Nov 2022           25 Nov 2022 - 25 Nov 2022           25 Nov 2022 - 24 Nov 2022           24 Nov 2022 - 24 Nov 2022           24 Nov 2022 - 24 Nov 2022           24 Nov 2022 - 23 Nov 2022           29 Nov 2022 - 29 Nov 2022           29 Nov 2022 - 25 Nov 2022           23 Nov 2022 - 25 Nov 2022           25 Nov 2022 - 25 Nov 2022           29 Nov 2022 - 25 Nov 2022           29 Nov 2022 - 25 Nov 2022           25 Nov 2022 - 25 Nov 2022           26 Nov 2022 - 30 Nov 2022 <td>SIME SIME SIME SIME SIME SIME SIMEPLT SIMEPLT SIMEPLT SIMEPLT SIMEPROP SIMEPROP SIMEPROP SIMEROP SIMEROP SIMEROP SIMEROP SIMEROP SIMEROP SIMEROP SIMEROP SIMEROP SIMEROP SIMEROP SIMEROP SIMEROP SIMEROP SIMEROP SIMEROP SIMEROP SIMEROP SIMEROP SIMEROP SIMEROP SIMEROP SIMEROP SIMEROP SIMEROP SIMEROP SIMEROP SIMEROP SIMEROP SIMEROP SIMEROP SIMEROP SIMEROP SIMEROP SIMEROP SIMEROP SIMEROP SIMEROP SIMEROP SIMEROP SIMEROP SIMEROP SIMEROP SIMEROP SIMEROP SIMEROP SIMEROP SIMEROP SIMEROP SIMEROP SIMEROP SIMEROP SIMEROP SIMEROP SIMEROP SIMEROP SIMEROP SIMEROP SIMEROP SIMEROP SIMEROP SIMEROP SIMEROP SIMEROP SIMEROP SIMEROP SIMEROP SIMEROP SIMEROP SIMEROP SIMEROP SIMEROP SIMEROP SIMEROP SIMEROP SIMEROP SIMEROP SIMEROP SIMEROP SIMEROP SIMEROP SIMEROP SIMEROP SIMEROP SIMEROP SIMEROP SIMEROP SIMEROP SIMEROP SIMEROP SIMEROP SIMEROP SIMEROP SIMEROP SIMEROP SIMEROP SIMEROP SIMEROP SIMEROP SIMEROP SIMEROP SIMEROP SIMEROP SIMEROP SIMEROP SIMEROP SIMEROP SIMEROP SIMEROP SIMEROP SIMEROP SIMEROP SIMEROP SIMEROP SIMEROP SIMEROP SIMEROP SIMEROP SIMEROP SIMEROP SIMEROP SIMEROP SIMEROP SIMEROP SIMEROP SIMEROP SIMEROP SIMEROP SIMEROP SIMEROP SIMEROP SIMEROP SIMEROP SIMEROP SIMEROP SIMEROP SIMEROP SIMEROP SIMEROP SIMEROP SIMEROP SIMEROP SIMEROP SIMEROP SIMEROP SIMEROP SIMEROP SIMEROP SIMEROP SIMEROP SIMEROP SIMEROP SIMEROP SIMEROP SIMEROP SIMEROP SIMEROP SIMEROP SIMEROP SIMEROP SIMEROP SIMEROP SIMEROP SIMEROP SIMEROP SIMEROP SIMEROP SIMEROP SIMEROP SIMEROP SIMEROP SIMEROP SIMEROP SIMEROP SIMEROP SIMEROP SIMEROP SIMEROP SIMEROP SIMEROP SIMEROP SIMEROP SIMEROP SIMEROP SIMEROP SIMEROP SIMEROP SIMEROP SIMEROP SIMEROP SIMEROP SIMEROP SIMEROP SIMEROP SIMEROP SIMEROP SIMEROP SIMEROP SIMEROP SIMEROP SIMEROP SIMEROP SIMEROP SIMEROP SIMEROP SIMEROP SIMEROP SIMEROP SIMEROP SIMEROP SIMEROP SIMEROP SIMEROP SIMEROP SIMEROP SIMEROP SIMEROP SIMEROP SIMEROP SIMEROP SIMEROP SIMEROP SIMEROP SIMEROP SIMEROP SIMEROP SIMEROP SIMEROP SIMEROP SIMEROP SIMEROP SIMEROP SIMEROP SIMEROP SIMEROP SIMEROP SIMEROP SIMEROP SIMEROP SIMEROP SIMEROP SIMEROP SIMEROP SIMEROP SIME</td> <td>AMANAHRAYA TRUSTEES BERHAD - AMANAH SAHAM BUMIPUTERA [SSH] EMPLOYEES PROVIDENT FUND BOARD [SSH] KUMPULAN WANG PERSARAAN (DIPERBADANKAN) [SSH] AMANAHRAYA TRUSTEES BERHAD - AMANAH SAHAM BUMIPUTERA [SSH] EMPLOYEES PROVIDENT FUND BOARD [SSH] DATO' DR WONG RUEN YUAN [DIR/CEO] DATO DR WONG RUEN YUAN [SSH] DATIN WONG CHIEN YUE [SSH] DATIN WONG CHIEN YUE [SSH] EMPLOYEES PROVIDENT FUND BOARD [SSH] EMPLOYEES PROVIDENT FUND BOARD [SSH] BLUEJAY LUX 1 S.À R.L. [SSH] 483A BAY STREET HOLDINGS MANAGEMENT LLC [SSH]</td> <td>-2,795         252         1,748         -10,272         5,377         2,302         1,696         2,595         3,345         -267         -377         72         148         15         15         15         15         -980         -277         -277</td> <td>2,641,893 713,281 534,216 2,644,688 713,029 951,146 948,843 947,147 944,553 625,933 432,550 84,163 84,090 135,304 135,304 135,304 134,959 134,959 116,842 240,909 14,324 14,324</td> <td>38.795           10.474           7.845           38.836           10.47           13.753           13.72           13.696           13.658           9.204           6.36           5.387           5.382           54.03           53.892           46.658           5.911           6.247           6.247</td> <td>25 Nov 2022 - 25 Nov 2022           23 Nov 2022 - 23 Nov 2022           25 Nov 2022 - 29 Nov 2022           29 Nov 2022 - 29 Nov 2022           25 Nov 2022 - 29 Nov 2022           25 Nov 2022 - 29 Nov 2022           30 Nov 2022 - 30 Nov 2022           29 Sep 2022 - 29 Sep 2022           29 Nov 2022 - 29 Nov 2022           29 Nov 2022 - 29 Nov 2022           24 Nov 2022 - 24 Nov 2022           24 Nov 2022 - 24 Nov 2022           29 Nov 2022 - 20 Nov 2022           29 Nov 2022 - 20 Nov 2022           24 Nov 2022 - 24 Nov 2022           25 Nov 2022 - 25 Nov 2022           29 Nov 2022 - 24 Nov 2022           24 Nov 2022 - 24 Nov 2022           25 Nov 2022 - 25 Nov 2022           24 Nov 2022 - 24 Nov 2022           24 Nov 2022 - 24 Nov 2022           23 Nov 2022 - 24 Nov 2022           23 Nov 2022 - 23 Nov 2022</td> <td>UMW UNIMECH UNIMECH UWC VS VS VS WANGZNG WANGZNG WANGZNG WANGZNG WANGZNG WANGZNG WANGZNG WANGZNG WANGZNG WANGZNG WANGZNG YANGZNG WIDAD WIDAD WIDAD WIDAD WIDAD WIDAD WIDAD WIDAD YINSON YINSON</td> <td>[SSH] EMPLOYEES PROVIDENT FUND BOARD [SSH] DATO' SERI LIM CHEAH CHOOI [SSH] DATO' SERI LIM CHEAH CHOOI [DIR/CEO] EMPLOYEES PROVIDENT FUND BOARD [SSH] EMPLOYEES PROVIDENT FUND BOARD [SSH] KUMPULAN WANG PERSARAAAN [SSH] KUMPULAN WANG PERSARAAAN [SSH] MR HUI CHING CHI [DIR/CEO] MR HUI CHING CHI [SSH] MR HUI CHING CHI [SSH] MR HUI CHING CHI [DIR/CEO] TAN SRI MUHAMMAD IKMAL OPAT BIN ABDULLAH TAN SRI MUHAMMAD IKMAL OPAT BIN ABDULLAH EMPLOYEES PROVIDENT FUND BOARD [SSH] EMPLOYEES PROVIDENT FUND BOARD [SSH] EMPLOYEES PROVIDENT FUND BOARD [SSH] EMPLOYEES PROVIDENT FUND BOARD [SSH]</td>	SIME SIME SIME SIME SIME SIME SIMEPLT SIMEPLT SIMEPLT SIMEPLT SIMEPROP SIMEPROP SIMEPROP SIMEROP SIMEROP SIMEROP SIMEROP SIMEROP SIMEROP SIMEROP SIMEROP SIMEROP SIMEROP SIMEROP SIMEROP SIMEROP SIMEROP SIMEROP SIMEROP SIMEROP SIMEROP SIMEROP SIMEROP SIMEROP SIMEROP SIMEROP SIMEROP SIMEROP SIMEROP SIMEROP SIMEROP SIMEROP SIMEROP SIMEROP SIMEROP SIMEROP SIMEROP SIMEROP SIMEROP SIMEROP SIMEROP SIMEROP SIMEROP SIMEROP SIMEROP SIMEROP SIMEROP SIMEROP SIMEROP SIMEROP SIMEROP SIMEROP SIMEROP SIMEROP SIMEROP SIMEROP SIMEROP SIMEROP SIMEROP SIMEROP SIMEROP SIMEROP SIMEROP SIMEROP SIMEROP SIMEROP SIMEROP SIMEROP SIMEROP SIMEROP SIMEROP SIMEROP SIMEROP SIMEROP SIMEROP SIMEROP SIMEROP SIMEROP SIMEROP SIMEROP SIMEROP SIMEROP SIMEROP SIMEROP SIMEROP SIMEROP SIMEROP SIMEROP SIMEROP SIMEROP SIMEROP SIMEROP SIMEROP SIMEROP SIMEROP SIMEROP SIMEROP SIMEROP SIMEROP SIMEROP SIMEROP SIMEROP SIMEROP SIMEROP SIMEROP SIMEROP SIMEROP SIMEROP SIMEROP SIMEROP SIMEROP SIMEROP SIMEROP SIMEROP SIMEROP SIMEROP SIMEROP SIMEROP SIMEROP SIMEROP SIMEROP SIMEROP SIMEROP SIMEROP SIMEROP SIMEROP SIMEROP SIMEROP SIMEROP SIMEROP SIMEROP SIMEROP SIMEROP SIMEROP SIMEROP SIMEROP SIMEROP SIMEROP SIMEROP SIMEROP SIMEROP SIMEROP SIMEROP SIMEROP SIMEROP SIMEROP SIMEROP SIMEROP SIMEROP SIMEROP SIMEROP SIMEROP SIMEROP SIMEROP SIMEROP SIMEROP SIMEROP SIMEROP SIMEROP SIMEROP SIMEROP SIMEROP SIMEROP SIMEROP SIMEROP SIMEROP SIMEROP SIMEROP SIMEROP SIMEROP SIMEROP SIMEROP SIMEROP SIMEROP SIMEROP SIMEROP SIMEROP SIMEROP SIMEROP SIMEROP SIMEROP SIMEROP SIMEROP SIMEROP SIMEROP SIMEROP SIMEROP SIMEROP SIMEROP SIMEROP SIMEROP SIMEROP SIMEROP SIMEROP SIMEROP SIMEROP SIMEROP SIMEROP SIMEROP SIMEROP SIMEROP SIMEROP SIMEROP SIMEROP SIMEROP SIMEROP SIMEROP SIMEROP SIMEROP SIMEROP SIMEROP SIMEROP SIMEROP SIMEROP SIMEROP SIMEROP SIMEROP SIMEROP SIMEROP SIMEROP SIMEROP SIMEROP SIMEROP SIMEROP SIMEROP SIMEROP SIMEROP SIMEROP SIMEROP SIMEROP SIMEROP SIMEROP SIMEROP SIMEROP SIMEROP SIMEROP SIMEROP SIMEROP SIMEROP SIMEROP SIMEROP SIMEROP SIMEROP SIMEROP SIMEROP SIMEROP SIMEROP SIME	AMANAHRAYA TRUSTEES BERHAD - AMANAH SAHAM BUMIPUTERA [SSH] EMPLOYEES PROVIDENT FUND BOARD [SSH] KUMPULAN WANG PERSARAAN (DIPERBADANKAN) [SSH] AMANAHRAYA TRUSTEES BERHAD - AMANAH SAHAM BUMIPUTERA [SSH] EMPLOYEES PROVIDENT FUND BOARD [SSH] DATO' DR WONG RUEN YUAN [DIR/CEO] DATO DR WONG RUEN YUAN [SSH] DATIN WONG CHIEN YUE [SSH] DATIN WONG CHIEN YUE [SSH] EMPLOYEES PROVIDENT FUND BOARD [SSH] EMPLOYEES PROVIDENT FUND BOARD [SSH] BLUEJAY LUX 1 S.À R.L. [SSH] 483A BAY STREET HOLDINGS MANAGEMENT LLC [SSH]	-2,795         252         1,748         -10,272         5,377         2,302         1,696         2,595         3,345         -267         -377         72         148         15         15         15         15         -980         -277         -277	2,641,893 713,281 534,216 2,644,688 713,029 951,146 948,843 947,147 944,553 625,933 432,550 84,163 84,090 135,304 135,304 135,304 134,959 134,959 116,842 240,909 14,324 14,324	38.795           10.474           7.845           38.836           10.47           13.753           13.72           13.696           13.658           9.204           6.36           5.387           5.382           54.03           53.892           46.658           5.911           6.247           6.247	25 Nov 2022 - 25 Nov 2022           23 Nov 2022 - 23 Nov 2022           25 Nov 2022 - 29 Nov 2022           29 Nov 2022 - 29 Nov 2022           25 Nov 2022 - 29 Nov 2022           25 Nov 2022 - 29 Nov 2022           30 Nov 2022 - 30 Nov 2022           29 Sep 2022 - 29 Sep 2022           29 Nov 2022 - 29 Nov 2022           29 Nov 2022 - 29 Nov 2022           24 Nov 2022 - 24 Nov 2022           24 Nov 2022 - 24 Nov 2022           29 Nov 2022 - 20 Nov 2022           29 Nov 2022 - 20 Nov 2022           24 Nov 2022 - 24 Nov 2022           25 Nov 2022 - 25 Nov 2022           29 Nov 2022 - 24 Nov 2022           24 Nov 2022 - 24 Nov 2022           25 Nov 2022 - 25 Nov 2022           24 Nov 2022 - 24 Nov 2022           24 Nov 2022 - 24 Nov 2022           23 Nov 2022 - 24 Nov 2022           23 Nov 2022 - 23 Nov 2022	UMW UNIMECH UNIMECH UWC VS VS VS WANGZNG WANGZNG WANGZNG WANGZNG WANGZNG WANGZNG WANGZNG WANGZNG WANGZNG WANGZNG WANGZNG YANGZNG WIDAD WIDAD WIDAD WIDAD WIDAD WIDAD WIDAD WIDAD YINSON YINSON	[SSH] EMPLOYEES PROVIDENT FUND BOARD [SSH] DATO' SERI LIM CHEAH CHOOI [SSH] DATO' SERI LIM CHEAH CHOOI [DIR/CEO] EMPLOYEES PROVIDENT FUND BOARD [SSH] EMPLOYEES PROVIDENT FUND BOARD [SSH] KUMPULAN WANG PERSARAAAN [SSH] KUMPULAN WANG PERSARAAAN [SSH] MR HUI CHING CHI [DIR/CEO] MR HUI CHING CHI [SSH] MR HUI CHING CHI [SSH] MR HUI CHING CHI [DIR/CEO] TAN SRI MUHAMMAD IKMAL OPAT BIN ABDULLAH TAN SRI MUHAMMAD IKMAL OPAT BIN ABDULLAH EMPLOYEES PROVIDENT FUND BOARD [SSH] EMPLOYEES PROVIDENT FUND BOARD [SSH] EMPLOYEES PROVIDENT FUND BOARD [SSH] EMPLOYEES PROVIDENT FUND BOARD [SSH]		
25 Nov 2022 - 25 Nov 2022           29 Nov 2022 - 29 Nov 2022           25 Nov 2022 - 25 Nov 2022           24 Nov 2022 - 24 Nov 2022           25 Nov 2022 - 25 Nov 2022           24 Nov 2022 - 24 Nov 2022           24 Nov 2022 - 24 Nov 2022           24 Nov 2022 - 24 Nov 2022           24 Nov 2022 - 25 Nov 2022           23 Nov 2022 - 27 Nov 2022           25 Nov 2022 - 27 Nov 2022           25 Nov 2022 - 27 Nov 2022           25 Nov 2022 - 27 Nov 2022           29 Nov 2022 - 29 Nov 2022           29 Nov 2022 - 29 Nov 2022           29 Nov 2022 - 29 Nov 2022           25 Nov 2022 - 25 Nov 2022 <td>SIME SIME SIME SIME SIME SIME SIMEPLT SIMEPLT SIMEPLT SIMEPLT SIMEPROP SIMEPROP SKPRES SKPRES SKRES SMILE SMILE SMILE SMILE SMILE SMILE SMILE SMILE SMILE SMILE SMILE SMILE</td> <td>AMANAHRAYA TRUSTEES BERHAD - AMANAH SAHAM BUMIPUTERA [SSH] EMPLOYEES PROVIDENT FUND BOARD [SSH] KUMPULAN WANG PERSARAAN (DIPERBADANKAN) [SSH] AMANAHRAYA TRUSTEES BERHAD - AMANAH SAHAM BUMIPUTERA [SSH] EMPLOYEES PROVIDENT FUND BOARD [SSH] DATO' DR WONG RUEN YUAN [DIR/CEO] DATO DR WONG RUEN YUAN [SSH] DATIN WONG CHIEN YUE [SSH] DATIN WONG CHIEN YUE [SSH] EMPLOYEES PROVIDENT FUND BOARD [SSH] EMPLOYEES PROVIDENT FUND BOARD [SSH] BLUEJAY LUX 1 S.À R.L. [SSH] 483A BAY STREET HOLDINGS MANAGEMENT LLC [SSH]</td> <td>-2,795 252 1,748 -10,272 5,377 2,302 1,696 2,595 3,345 -267 -377 72 148 15 15 15 15 15 15 -980 -277 -277</td> <td>2,641,893 713,281 534,216 2,644,688 713,029 951,146 948,843 947,147 944,553 625,933 432,550 84,163 84,090 135,304 135,304 135,304 134,959 134,959 116,842 240,909 14,324</td> <td>38.795         10.474         7.845         38.836         10.47         13.753         13.72         13.696         13.658         9.204         6.36         5.387         5.382         54.03         53.892         46.658         5.911         6.247</td> <td>25 Nov 2022 - 25 Nov 2022           23 Nov 2022 - 23 Nov 2022           25 Nov 2022 - 29 Nov 2022           29 Nov 2022 - 29 Nov 2022           25 Nov 2022 - 29 Nov 2022           25 Nov 2022 - 29 Nov 2022           30 Nov 2022 - 30 Nov 2022           29 Sep 2022 - 29 Sep 2022           29 Nov 2022 - 29 Nov 2022           29 Nov 2022 - 29 Nov 2022           24 Nov 2022 - 24 Nov 2022           24 Nov 2022 - 24 Nov 2022           29 Nov 2022 - 29 Nov 2022           29 Nov 2022 - 20 Nov 2022           24 Nov 2022 - 24 Nov 2022           25 Nov 2022 - 25 Nov 2022           24 Nov 2022 - 24 Nov 2022           25 Nov 2022 - 25 Nov 2022           24 Nov 2022 - 24 Nov 2022           25 Nov 2022 - 24 Nov 2022           24 Nov 2022 - 24 Nov 2022           23 Nov 2022 - 23 Nov 2022           23 Nov 2022 - 23 Nov 2022           23 Nov 2022 - 23 Nov 2022           23 Nov 2022 - 30 Nov 2022</td> <td>UMW UNIMECH UNIMECH UWC VS VS VS WANGZNG WANGZNG WANGZNG WANGZNG WANGZNG WANGZNG WANGZNG WANGZNG WANGZNG YANGZNG YINSON YINSON YINSON YINSON YINSON</td> <td>[SSH] EMPLOYEES PROVIDENT FUND BOARD [SSH] DATO' SERI LIM CHEAH CHOOI [SSH] DATO' SERI LIM CHEAH CHOOI [DIR/CEO] EMPLOYEES PROVIDENT FUND BOARD [SSH] EMPLOYEES PROVIDENT FUND BOARD [SSH] KUMPULAN WANG PERSARAAN [SSH] KUMPULAN WANG PERSARAAN [SSH] MR HUI CHING CHI [DIR/CEO] MR HUI CHING CHI [SSH] MR HUI CHING CHI [SSH] MR HUI CHING CHI [SSH] MR HUI CHING CHI [DIR/CEO] TAN SRI MUHAMMAD IKMAL OPAT BIN ABDULLAH TAN SRI MUHAMMAD IKMAL OPAT BIN ABDULLAH EMPLOYEES PROVIDENT FUND BOARD [SSH] EMPLOYEES PROVIDENT FUND BOARD [SSH]</td>	SIME SIME SIME SIME SIME SIME SIMEPLT SIMEPLT SIMEPLT SIMEPLT SIMEPROP SIMEPROP SKPRES SKPRES SKRES SMILE SMILE SMILE SMILE SMILE SMILE SMILE SMILE SMILE SMILE SMILE SMILE	AMANAHRAYA TRUSTEES BERHAD - AMANAH SAHAM BUMIPUTERA [SSH] EMPLOYEES PROVIDENT FUND BOARD [SSH] KUMPULAN WANG PERSARAAN (DIPERBADANKAN) [SSH] AMANAHRAYA TRUSTEES BERHAD - AMANAH SAHAM BUMIPUTERA [SSH] EMPLOYEES PROVIDENT FUND BOARD [SSH] DATO' DR WONG RUEN YUAN [DIR/CEO] DATO DR WONG RUEN YUAN [SSH] DATIN WONG CHIEN YUE [SSH] DATIN WONG CHIEN YUE [SSH] EMPLOYEES PROVIDENT FUND BOARD [SSH] EMPLOYEES PROVIDENT FUND BOARD [SSH] BLUEJAY LUX 1 S.À R.L. [SSH] 483A BAY STREET HOLDINGS MANAGEMENT LLC [SSH]	-2,795 252 1,748 -10,272 5,377 2,302 1,696 2,595 3,345 -267 -377 72 148 15 15 15 15 15 15 -980 -277 -277	2,641,893 713,281 534,216 2,644,688 713,029 951,146 948,843 947,147 944,553 625,933 432,550 84,163 84,090 135,304 135,304 135,304 134,959 134,959 116,842 240,909 14,324	38.795         10.474         7.845         38.836         10.47         13.753         13.72         13.696         13.658         9.204         6.36         5.387         5.382         54.03         53.892         46.658         5.911         6.247	25 Nov 2022 - 25 Nov 2022           23 Nov 2022 - 23 Nov 2022           25 Nov 2022 - 29 Nov 2022           29 Nov 2022 - 29 Nov 2022           25 Nov 2022 - 29 Nov 2022           25 Nov 2022 - 29 Nov 2022           30 Nov 2022 - 30 Nov 2022           29 Sep 2022 - 29 Sep 2022           29 Nov 2022 - 29 Nov 2022           29 Nov 2022 - 29 Nov 2022           24 Nov 2022 - 24 Nov 2022           24 Nov 2022 - 24 Nov 2022           29 Nov 2022 - 29 Nov 2022           29 Nov 2022 - 20 Nov 2022           24 Nov 2022 - 24 Nov 2022           25 Nov 2022 - 25 Nov 2022           24 Nov 2022 - 24 Nov 2022           25 Nov 2022 - 25 Nov 2022           24 Nov 2022 - 24 Nov 2022           25 Nov 2022 - 24 Nov 2022           24 Nov 2022 - 24 Nov 2022           23 Nov 2022 - 23 Nov 2022           23 Nov 2022 - 23 Nov 2022           23 Nov 2022 - 23 Nov 2022           23 Nov 2022 - 30 Nov 2022	UMW UNIMECH UNIMECH UWC VS VS VS WANGZNG WANGZNG WANGZNG WANGZNG WANGZNG WANGZNG WANGZNG WANGZNG WANGZNG YANGZNG YINSON YINSON YINSON YINSON YINSON	[SSH] EMPLOYEES PROVIDENT FUND BOARD [SSH] DATO' SERI LIM CHEAH CHOOI [SSH] DATO' SERI LIM CHEAH CHOOI [DIR/CEO] EMPLOYEES PROVIDENT FUND BOARD [SSH] EMPLOYEES PROVIDENT FUND BOARD [SSH] KUMPULAN WANG PERSARAAN [SSH] KUMPULAN WANG PERSARAAN [SSH] MR HUI CHING CHI [DIR/CEO] MR HUI CHING CHI [SSH] MR HUI CHING CHI [SSH] MR HUI CHING CHI [SSH] MR HUI CHING CHI [DIR/CEO] TAN SRI MUHAMMAD IKMAL OPAT BIN ABDULLAH TAN SRI MUHAMMAD IKMAL OPAT BIN ABDULLAH EMPLOYEES PROVIDENT FUND BOARD [SSH] EMPLOYEES PROVIDENT FUND BOARD [SSH]		

10 54,588 38.709 EO] 10 54.588 38,709 -54,534 54,073 6.689 FIDELITY INVESTMENTS CANA DA ULC [SSH] -277 14,324 6.247

Disclaimer: The Information in Insider Activity is extracted from <u>www.shareinvestor.com/fundamental/insider\_trades</u>. The information on this page is provided as a service to readers. It does not constitute financial advice and/or any investment recommendations. We assume no liability for damages resulting from or arising out of the use of such information. Whilst every effort is made to ensure accuracy, the information presented is not the official record of shareholder filings. Readers are advised to read the original filings on the Bursa Malaysia website at www.bursamalaysia.com



We refer to the following news articles entitled: "No merger of AirAsia's Aviation business, says Fernandes" featured in The Edge CEO Morning Brief on 6 December 2022; and

"Super Plus app set to spur Capital A" featured in The Star Epaper platform on 6 December 2022.

**AIRASIA X BERHAD (AAX)** wishes to clarify that the proposed plan is not a merger of AirAsia Berhad and AirAsia X, but a potential acquisition of Capital A Berhad's aviation assets in order to form a separate publicly-quoted aviation group comprising six airlines — four short haul Asean airlines and two medium-haul airlines, namely AirAsia Berhad, Thai AirAsia, AirAsia Indonesia, AirAsia Philippines, AirAsia X and Thai AirAsia X.

However, the Company wishes to clarify that the plan remains a work in progress and will be subject to input from our appointed advisers as well as due diligence before being put forward to the Company's Board of Directors for their consideration.

The Company will make the requisite announcement(s) once the plan is finalised.



Disclaimer: The information in the Investor Relations page is extracted from individual companies' announcements in www.bursamalaysia.com. The information on this page is provided as a service to readers. We assume no liability for damages resulting from or arising out of the use of such information. Whilst every effort is made to ensure accuracy, the information presented has been simplified for your reading pleasure. Readers are advised to read the original and complete filings on the Bursa Malaysia website at <a href="https://www.bursamalaysia.com/market\_information/announcements/company\_announcements/company\_announcements/company\_announcements/company\_announcements/company\_announcements/company\_announcements/company\_announcements/company\_announcements/company\_announcements/company\_announcements/company\_announcements/company\_announcements/company\_announcements/company\_announcements/company\_announcements/company\_announcements/company\_announcements/company\_announcements/company\_announcements/company\_announcements/company\_announcements/company\_announcements/company\_announcements/company\_announcements/company\_announcements/company\_announcements/company\_announcements/company\_announcements/company\_announcements/company\_announcements/company\_announcements/company\_announcements/company\_announcements/company\_announcements/company\_announcements/company\_announcements/company\_announcements/company\_announcements/company\_announcements/company\_announcements/company\_announcements/company\_announcements/company\_announcements/company\_announcements/company\_announcements/company\_announcements/company\_announcements/company\_announcements/company\_announcements/company\_announcements/company\_announcements/company\_announcements/company\_announcements/company\_announcements/company\_announcements/company\_announcements/company\_announcements/company\_announcements/company\_announcements/company\_announcements/company\_announcements/company\_announcements/company\_announcements/company\_announcements/company\_announcements/company\_announcements/comp

FRIDAY DEC 09, 2022 **Inveșt** |41



# **AXIATA GROUP BERHAD**

(AXIATA) announced a special tax-exempt dividend of 4 sen under single tier system per ordinary share of the company for the financial year ending 31 December 2022. The dividend was declared following the successful completion of the Celcom Digi merger on 30 November 2022. As part of the transaction, Axiata received a cash



consideration of RM2.5billion from Digi.Com Berhad and RM300 million from Telenor Asia Pte Ltd in accordance with the terms of the Share Purchase Agreement and Master Transaction Agreement respectively.

The bulk of the cash proceeds from the merger exercise will be channelled towards strengthening its balance sheet by paring down Axiata's debt. The special dividend to reward shareholders stems from the remaining cash. In advancing the Group's regional expansion strategy, Axiata remains focused on positioning the business to capture new opportunities as it champions digitalisation for communities across Asia.





We refer to the following news articles entitled:

1. "No merger of AirAsia's Aviation business, says Fernandes" featured

in The Edge CEO Morning Brief on 6 December 2022; and

2. "Super Plus app set to spur Capital A" featured in The Star Epaper platform on 6 December 2022.

**CAPITAL A BERHAD (CAPITALA)** wishes to clarify that the proposed plan is not a merger of AirAsia Berhad and AirAsia X, but a potential disposal of Capital A's aviation assets to AirAsia X, in order to form a separate publicly-quoted aviation group comprising six airlines — four short haul Asean airlines and two medium-haul airlines, namely AirAsia Berhad, Thai AirAsia, AirAsia Indonesia, AirAsia Philippines, AirAsia X and Thai AirAsia X.

However, the Company also wishes to clarify that the plan remains a work in progress, and will be subject to multiple approvals including by the Company's Board of Directors, shareholders, and Bursa Malaysia Securities Berhad.

The Company will make the requisite announcement(s) once the plan is finalised.

# **GAMUDA**

The Board of Directors of **GAMUDA BERHAD** (**GAMUDA**) wishes to announce that Gamuda has on 7 December 2022 executed a subscription and shareholders agreement to

acquire a 30% equity interest in ERS Energy Sdn Bhd via subscription of 4,285,714 new ordinary shares for a total cash consideration of RM200 million only. Upon completion of the proposed ERS Energy Investment, ERS Energy will become a 30%-owned associate company of Gamuda.

This is a voluntary announcement under Paragraph 10.05(2) of the Main Market Listing Requirements of Bursa Malaysia Securities Berhad.



On behalf of the Board of Directors of **ELK-DESA RESOURCES BERHAD** (**ELKDESA**), MIDF Investment wishes to announce that Bursa Malaysia Securities

Berhad has vide its letter dated 1 December 2022, resolved to approve the listing of and quotation of up to 151,603,559 new ELK-Desa Shares to be issued pursuant to the Proposed Bonus Issue.

The approval granted by Bursa Securities for the Proposed Bonus Issue is subject to the following conditions:

- (i) ELK-Desa and MIDF Investment must fully comply with the relevant provisions under the MMLR pertaining to the implementation of the Proposed Bonus Issue;
- (ii) MIDF Investment to inform Bursa Securities upon the completion of the Proposed Bonus Issue;
- (iii) MIDF Investment to furnish to Bursa Securities with a written confirmation of its compliance with the terms and conditions of Bursa Securities' approval once the Proposed Bonus Issue is completed;
- (iv) ELK-Desa is required to make the relevant announcements pursuant to Paragraphs 6.35(2)(a) & (b) and 6.35(4) of the MMLR;
- (v) ELK-Desa or MIDF Investment to furnish Bursa Securities with a certified true copy of the resolution passed by the shareholders at an extraordinary general meeting for the Proposed Bonus Issue;
- (vi) Payment of outstanding processing fee based on the market value of the Bonus Shares to be listed (based on the adjusted price), if applicable. In this respect, the Company is required to furnish Bursa Securities a cheque drawn to the order of Bursa Malaysia Securities Berhad for the outstanding processing fee together with a copy of the details of the computation of the amount of fees payable; and

(vii) To incorporate the comments made in the circular to shareholders.



We refer to the announcements made on 22 July 2022 and 7 November 2022.

On behalf of the Board of **KNUSFORD BERHAD (KNUSFOR)**, UOB Kay Hian wishes to announce that the conditions precedent

under the SPA and Settlement Agreement have been fulfilled, and that the Acquisition and Settlement was completed on 7 December 2022.



The Board of Directors of **SUNSURIA BERHAD (SUNSURIA)** wishes to announce that Tapah Land Development Sdn Bhd, a 65%-owned subsidiary of Sunsuria Everrich Sdn Bhd, which in turn is a 53%-owned subsidiary of Sunsuria Symphony Sdn Bhd, which in turn is a whollyowned subsidiary of the Company, had on 2 December 2022 entered into three (3) Sale & Purchase Agreements with Symphony Hills Sdn Bhd, for the proposed acquisition of seventeen (17) pieces of leasehold lands, situated in Mukim Batang Padang and Mukim Bidor, both in the District of Batang Padang, state of Perak, measuring approximately 1,776.63 acres for a total purchase consideration of RM75,520,075.10.

PROPOSED SPECIAL ISSUE OF UP TO 50,000,000 NEW ORDINARY SHARES IN ECOMATE TO BUMIPUTERA INVESTORS TO BE IDENTIFIED AND/OR APPROVED BY MINISTRY OF INTERNATIONAL TRADE AND INDUSTRY MALAYSIA



On behalf of the Board of Directors of **ECOMATE HOLDINGS BERHAD (ECOMATE)** M&A Securities is pleased to announce that the Company has fixed the issue price of the Special Issue Shares at RM0.81 per Special

FRIDAY DEC 09, 2022 **Invest** 45

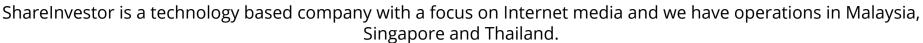
Issue Share to be issued pursuant to the Special Issue.

The aforementioned issue price of RM0.81 per Special Issue Share represents a discount of approximately RM0.0848 or 9.48% from the five (5)-day weighted average market price of Ecomate Shares from 1 December 2022 to 7 December 2022 of approximately RM0.8948 per Share.

Disclaimer: The information in the Investor Relations page is extracted from individual companies' announcements in www.bursamalaysia.com. The information on this page is provided as a service to readers. We assume no liability for damages resulting from or arising out of the use of such information. Whilst every effort is made to ensure accuracy, the information presented has been simplified for your reading pleasure. Readers are advised to read the original and complete filings on the Bursa Malaysia website at <a href="https://www.bursamalaysia.com/market\_information/announcements/company\_announcement">https://www.bursamalaysia.com/market\_information/announcements/company\_announcement</a>



# **CAREER WITH US**



We are the market leader in providing a combination of market data, analysis and news on various platforms to traders and investors.

Our websites include <u>www.shareinvestor.com</u> and <u>www.bursastation.com</u>. More information about our products and services can be found at <u>www.shareinvestorholdings.com</u>

#### We're looking for Drupal Developers who will be in charge of front-end development and backend/module development. This role requires expertise in PHP, HTML, CSS, JS, and an eye for design aesthetics. The candidates should be familiar and have a passion working with content management systems.

Interested candidates are encouraged to apply with full resume, present and expected salary and a recent photograph. Please send these to <u>hr.my@shareinvestor.com</u> for processing. ShareInvestor regrets that only shortlisted candidates shall be notified.

# Drupal Developers (2 vacancies)

#### Job Responsibilities:

- Active participation in all UI / UX decisions
- Contribute actively to the continuous development and maintenance of development projects
- Enhance Drupal development quality
- Provide solutions to issues and suggestions for improvements.
- Designing and implementing new features to the system
- Ensuring optimal performance

#### **Required Skills:**

- At least 3 years of Drupal Theming and Front-End Development experience
- Proficient in PHP, HTML5/XHTML, CSS, Javascript, jQuery, AJAX, XML, Json
- Good Diploma/Degree in Computer Science/Computer Engineering.
- Experience working with Drupal's main modules, such as CTools, Views, Rules, Webform, and so on
- Ability to create custom Drupal modules
- Strong troubleshooting skills to fix bugs

#### **Benefits:**

- Career & growth opportunities
- Interesting projects
- Medical Insurance
- Incentives

Ruby on Rails Developer (1 vacancy)

#### Job Responsibilities:

- Develop quality web-based software modules on schedule with a focus on Ruby and Ruby on Rails applications.
- Explore and utilize the latest web-based technologies.
- Document design specifications, logic concepts and module description.
- Maintain and enhance existing web-based applications.

#### **Required Skills:**

- Experience in web-based programming/scripting is essential. Candidate must be able to explain clearly technical aspects of his/her past experiences and projects.
- Passion for programming and desire to learn new languages like Go.
- Good Diploma/Degree in Computer Science/Computer Engineering.
- Able to work well in a team and be able to follow documentation and coding standards.
- Knowledge in any of the following would be an added advantage
  - Ruby and Ruby on Rails Framework
  - Javascript and jQuery library
  - Go
  - Perl

# **CAREER WITH US**

FRIDAY DEC 09, 2022 Invest |47

# Application Developer (C++/STL) (1 vacancy)

#### Job Responsibilities

- Deliver quality software modules on schedule.
- Document design specifications, conceptions, module description.
- Maintain and enhance existing applications.

#### **Required Skills:**

- Passion for programming and desire to learn.
- Good Diploma/Degree in Computer Science/Computer Engineering.
- Skills in C++ is essential.
- Experience with Visual Studio, networking stack and Golang would be an advantage.
- Proactive, resourceful and self-motivated with strong analytical skills.
- Good interpersonal, written and communication skills.
- Able to work with little supervision.

# Graphic Designer (1 vacancy)

Vacancy Filled

#### Job Responsibilities

- Conceptualise and create visual artwork for inhouse publications, promotional posters, web banners, social media posts, infographics, and other marketing collaterals
- Understand creative directions and objectives
- Experienced in desktop publishing
- Meticulous with housekeeping and good organisational skills to manage design assets

#### **Required Skills**

- Diploma / Degree in Advertising/Visual Communications, Graphic Design or equivalent
- Minimum 2 years of Designer experience
- Highly proficient with Adobe CC apps (Adobe InDesign, Illustrator, Photoshop, etc) and Microsoft Office software
- Proven experience in graphic design with a strong portfolio
- Video production and web design experience will be an advantage

# Marketing Executive (1 vacancy)



### Job Responsibilities

- Assist MarCom Manager in all marketing undertakings
- Coordinating with all relevant parties to ensure timely delivery of projects
- Manage social media assets and digital marketing campaigns
- · Execution of online & on-ground events

#### **Required Skills**

- Graduate with Degree/Diploma in any Marketing disciplines.
- Minimum 1 year experience
- Excellent command of English and BM, both written and spoken.
- Familiar with digital platforms. (Google, Facebook, YouTube, LinkedIn, Instagram, WhatsApp and Telegram).

Interested candidates are encouraged to apply with full resume, present and expected salary and a recent photograph. Please send these to <u>hr.my@shareinvestor.com</u> for processing. ShareInvestor regrets that only shortlisted candidates shall be notified.