A Weekly e-Publication by SHAREINVESTOR.com

**ISSUE** 15 SEPTEMBER 2023



## SC PLANS TO EMBRACE ISSB'S SUSTAINABILITY STANDARDS

## CONSUMER SECTOR TO REMAIN RESILIENT, DRIVEN BY STRONG DEMAND - MIDF See more on pages 23-25

COMPANY **PLUS SPOTLIGHT Hong Leong Bank Berhad** 

**MSWG** Three Edges In Investing

04	<b>LEADERROARD</b>

06 **SHARIAH HOT STOCKS** 

08 SHARIAH MOMENTUM UP STOCKS

10 NON SHARIAH HOT STOCKS 12 **UP TRENDING STOCKS** 

14 **VALUE STOCKS** 

16 **GROWTH STOCKS** 

18 **DIVIDEND STOCKS** 

20 **BROKERS' CALL**  21 LONG COMPANIES

26 **REGIONAL MARKETS** 

30 **INSIDER ACTIVITY** 

34 **INVESTOR RELATIONS** 



#### **INVESTOR PLATFORMS**

#### Director

**Darren Chong** 

darren.chong@shareinvestor.com

#### **Business Development Manager** Jay Cheong

jay.cheong.@shareinvestor.com

#### **Senior Executive**

**Daniel Wong** 

daniel.wong@shareinvestor.com

#### **Executive**

Farah Azwani

farah.azwani@shareinvestor.com

#### **Executive**

Tan Yong Sheng

yongsheng.tan@shareinvestor.com

#### **ADMIN & OPERATIONS**

#### **Senior Executive**

Watie Nordin

watie.nordin@shareinvestor.com

#### **Executive**

Silas Emmanuel Joseph

silas.joseph@shareinvestor.com

#### **INVESTOR RELATIONS**

#### **Group Managing Director & Publisher**

**Edward Stanislaus** 

edward@shareinvestor.com

#### **Senior Manager**

Letticia Wong

letticia.wong@shareinvestor.com

#### **PROCESS AUTOMATION & DATA ANALYTICS**

**Data Analyst** 

Nickson Aw

#### SHAREINVESTOR HOLDINGS **BOARD OF DIRECTORS**

Chairman | Patrick Daniel

**Group CEO** | Christopher Lee

**Group COO** | Lim Dau Hee

**Group CFO** Teo Siew May

**Group MD** | Shanison Lin



### GIVE A MAN A FISH AND YOU FEED HIM FOR A DAY; TEACH A MAN TO FISH AND YOU FEED HIM FOR A LIFETIME

#### ShareInvestor Malaysia Sdn. Bhd.

(200001023956) (526564-M)

Unit No. DF2-07-03A. Level 7,

Persoft Tower, 6B Persiaran Tropicana, 47410 Petaling Jaya, Selangor Darul Ehsan.

Hotline: 603 7803 1791 Mobile : 011 6343 8939

Website: www.ShareInvestor.com.my

www.ShareInvestorHoldings.com

www.Facebook.com/ShareInvestorMalaysia


**ADVERTISEMENT ENQUIRY** 

bulthaup takes care of the details so that you can enjoy a harmonious environment.













StromWatch Asia

Tele: +65.9817.3378 Email: ll.stromasia@gmail.com







## www.shareinvestor.com - market data at your fingertips



## ShareInvestor WebPro (www.shareinvestor.com/my) Prices > Stock Prices > Bursa > click Stocks tab

- 1. mouse over Ranking > select Top Active > all Shariah stocks are denoted with an [S] > mouse over Column Layout > select Edit Customs > select Name > select Volume > select Last Done Price > Mouse Over Column Layout > select Custom
- 2. mouse over Ranking > select Top Turnover > all Shariah stocks are denoted with an [S] > mouse over Column Layout > select Edit Customs > select Name > select Last Done Price > select Value > Mouse Over Column Layout > select Custom
- 3. mouse over Ranking > select Top Gainers (Over 5 Trading Days) > mouse over Column Layout > select Edit Customs > select Name > select Last Done Price > select 5 Days Change > select 5 Days % Change > Mouse Over Column Layout > select Custom
- 4. mouse over Ranking > select Top Losers (Over 5 Trading
- 5. mouse over Ranking > select Top % Gainers (Over 5 Trading Days)
- 6. mouse over Ranking > select Top % Losers (Over 5 Trading

#### **Shariah Top Actives** (as at Yesterday)

Name	Price (RM)	Volume
ICON [S]	0.105	713,808.000
CAPITALA [S]	1.010	659,351.000
EKOVEST [S]	0.525	588,863.000
MRCB [S]	0.455	518,520.000
SCIB [S]	0.470	454,304.000
UEMS [S]	0.685	437,062.000
MQTECH [S]	0.030	433,160.000
WIDAD [S]	0.485	399,787.000
TOPGLOV [S]	0.815	379,494.000
IWCITY [S]	0.655	364,709.000

#### **Shariah Top Turnover** (as at Yesterday)

Name	Price (RM)	Value (RM)
TENAGA [S]	9.970	82,054,889
CAPITALA [S]	1.010	65,565,003
INARI [S]	2.840	49,352,307
PCHEM [S]	7.170	31,504,683
TOPGLOV [S]	0.815	31,448,918
EKOVEST [S]	0.525	30,508,848
UEMS [S]	0.685	29,839,222
BAUTO [S]	2.400	27,092,664
AAX [S]	2.570	24,906,215
HIBISCS [S]	1.080	23,975,280

### **Top Gainers** (over 5 Trading days as at Yesterday)

Name	Price (RM)	Change (RM)
UTDPLT	16.460	+0.520
APOLLO	4.910	+0.490
KLK	21.720	+0.380
RAPID	23.840	+0.360
UWC	3.820	+0.240
NESTLE	130.200	+0.200
SUNMOW	1.400	+0.200
MALPAC	1.270	+0.190
RCECAP	2.570	+0.190
BKAWAN	20.380	+0.180

**Top % Gainers** (over 5 Trading days as at Yesterday)

Name	Price (RM)	Change (%)
KGROUP	0.010	+100.00
PHB	0.010	+100.00
DOLPHIN	0.030	+50.00
JOE	0.015	+50.00
MTRONIC	0.015	+50.00
MMAG	0.015	+50.00
BCMALL	0.020	+33.33
CNOUHUA	0.060	+33.33
LAMBO	0.020	+33.33
NETX	0.100	+33.33

#### **Top Losers** (over 5 Trading days as at Yesterday)

Name	Price (RM)	Change (RM)
PANAMY	19.200	-0.740
HEXTECH	23.780	-0.580
MPI	27.820	-0.400
EWINT	0.320	-0.370
LPI	11.500	-0.340
MAYBANK	8.840	-0.330
PMBTECH	3.630	-0.220
BAT	9.750	-0.200
WPRTS	3.230	-0.200
TM	4.970	-0.190

Top % Losers (over 5 Trading days as at Yesterday)

Name	Price (RM)	Change (%)
IQZAN	0.005	-83.33
EWINT	0.320	-53.62
JADI	0.050	-27.54
MLAB	0.015	-25.00
XDL	0.015	-25.00
ZENTECH	0.015	-25.00
CLASSITA	0.065	-18.75
REKATECH	0.050	-16.67
ALAM	0.030	-14.29
PNEPCB	0.060	-14.29



**SHAREINVESTOR** 

**SHAREINVESTOR** 



**WEBPR** 

BURSASTATION Professional

SUBSCRIBE NOW!

SUBSCRIBE NOW!



Coupon Code: MYMERDEKA23

Valid for 12-month subscription



## Price & Volume Distribution Charts (as at Yesterday)

**Technical Analysis** 

DEFINITION: Shariah compliant stocks with Technical Analysis showing 5-days & 10-days Moving Average Price below Yesterday's Close over past 3 days and with Volume Spike.

CHART GUIDE: Volume Distribution Chart is a statistical interpretation of the current sentiment on each stock in graphical format. The highest bar categorized as >150k is likely to be traded by institutions or super dealers, while the lowest bar categorized as <15k usually represents retail investors. "Buy Up" refers to more buyers snatching up the lots queued at selling price. "Sell Down" refers to sellers selling their shares to the buying queue





ShareInvestor WebPro > Screener > Market Screener (FA &

#### TA)>select BURSA>add criteria

- Technical Analysis Conditions tab select (i) Moving Average Below Close (ii) Volume Spike
- Fundamental Analysis Conditions tab >select (iii) Revenue
   Prices & Other Conditions tab > select (iv) Is Shariah Compliant Technical Analysis Conditions tab select (v) Moving Average
- Technical Analysis Conditions tab select (vii) Moving Average

#### B. Conditions (Criteria Filters)

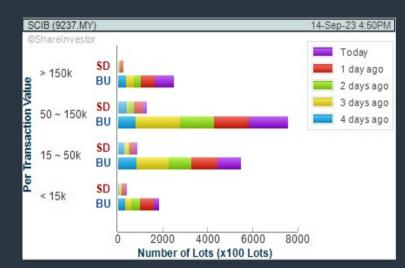
- 1. Moving Average Below Close select (MA) type (5) below close price for type (3) days
- 2. Volume Spike Volume type (1) greater than type (5) days average
- 3. Revenue ("000) select (more than) type (1) for the past select (1) financial year(s)
- 4. Is Shariah Compliant select Yes
- 5. Moving Average Below Close select (MA) type (10) below close price for type (3) days
- Last Done Price select (more than) type (0.3)
- 7. Moving Average Below Close select (EMA) type (5) below close price for type (3) days
- > click Save Template > Create New Template type (Shariah Hot Stocks) > click Create
- > click Save Template as > select Shariah Hot Stocks >
- > click Screen Now (may take a few minutes)
- > Sort By: Select (Vol) Select (Desc)
- > Mouse over stock name > Charts > click C2 Charts or Volume Distribution

## Analysis

## **SARAWAK CONSOLIDATED IND BERHAD (9237)**

#### C<sup>2</sup> Chart



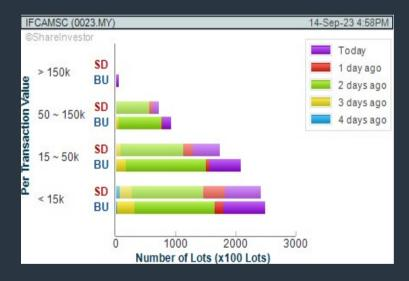


### **IFCA MSC BERHAD (0023)** C<sup>2</sup> Chart







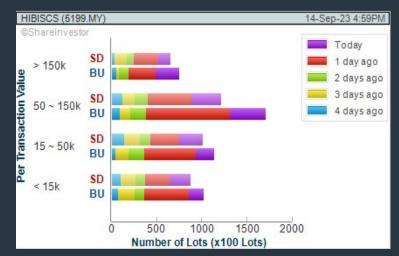


## **HIBISCUS PETROLEUM BERHAD (5199)**

#### C<sup>2</sup> Chart







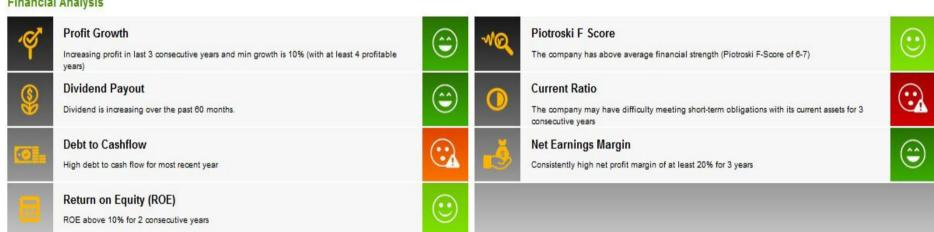
### **COMPANY BACKGROUND**

Hong Leong Bank Berhad is a technology-focused financial services company providing banking services to consumers, private banking and corporate banking to business clients in the region.



Last (MYR): 19.900 🁚	Change: +0.080	High: 20.080	Remarks: s	
	Change (%): +0.40	Low: 19.720		
Open	19.720	Yesterday's Close	19.820	
Buy Price	19.900	Sell Price	19.940	
Buy Volume ('00)	103	Sell Volume ('00)	80	
Cumulative Volume ('00)	7,483	Cumulative Value	14,866,140	

#### **Financial Analysis**







20

Number of Lots (x100 Lots)

30

WebPro 9-Days Free Trial Registration

(worth RM9)

Period		Dividend Received	Capital Appreciation	Total Shareholder Return	
	5 Days		+0.080	1	+0.40 %
Short Term Return	10 Days		-0.060		0.30 %
	20 Days		-0.020		-0.10 %
Medium Term Return	3 Months	10	+1.140	-	+6.00 %
	6 Months		-0 100	1	.0.50 %
	1 Year	10	-0.800	-	3.86%
	2 Years	0.532	+1.120		+8.80 %
Long Term Relum	3 Years	0.880	+5.100		+40,41 %
	5 Years	1.860	-0.760	-	+5.32 %
Annualised Return	Annualised				+1.04%

# **Key Statistics with Total Shareholder Returns** Revenue Profit Before Tax Profit Attributable To Shareholders • Net Profit (Earnings) Margin [%]

Disclaimer: The information on this page is provided as a service to readers. It does not constitute financial advice and/or any investment recommendations. Past performance is not indicative of future results. We assume no liability for damages resulting from or arising out of the use of such information. It would be best if you did your own research to make your personal investment decisions wisely or consult a licenced investment advisor.



## Price & Volume Distribution Charts (as at Yesterday)

**Technical Analysis** 

**DEFINITION:** Shariah compliant stocks with Technical Analysis showing Bullish Momentum and Price Uptrend. The share price closed at the highest price yesterday. The typical price was higher than the previous day's typical price.

CHART GUIDE: Volume Distribution Chart is a statistical interpretation of the current sentiment on each stock in graphical format. The highest bar categorized as >150k is likely to be traded by institutions or super dealers, while the lowest bar categorized as <15k usually represents retail investors. "Buy Up" refers to more buyers snatching up the lots queued at selling price. "Sell Down" refers to sellers selling their shares to the buying queue.

SHAREINVESTOR **WEBPR** step-by-step GUIDE ShareInvestor WebPro > Screener > Market Screener (FA & TA)>select BURSA>add criteria

#### A. Criteria

- > click Add Criteria
- · Fundamental Analysis Conditions tab >select (i) Revenue
- · Technical Analysis Conditions tab select (ii) Average Volume
- Prices & Other Conditions tab > select (iii) Last Done Price Prices & Other Conditions tab > select (iv) Is Shariah Compliant
- Technical Analysis Conditions tab select (v) RSI Overbought
- · Technical Analysis Conditions tab select (vi) Moving Average
- · Technical Analysis Conditions tab select (vii) CCI Overbought

#### **B. Conditions (Criteria Filters)**

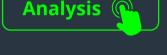
- 1. Revenue ("000) select (more than) type (1) for the past select (1) financial year(s)
- 2. Average Volume type (1) days average volume greater than type
- 3. Last Done Price select (more than) type (0.3)
- 4. Is Shariah Compliant select Yes 5. RSI Overbought select RSI 1 above 99 for 1 days
- 6. Moving Average Below Close select (MA) type (10) below close
- 7. CCI Overbought select CCI (2) above (0) for (1) days
- > click Save Template > Create New Template type (Shariah Momentum Up Stocks) > click Create
- click Save Template as > select Shariah Momentum Up Stocks > click Save
- > click Screen Now (may take a few minutes)

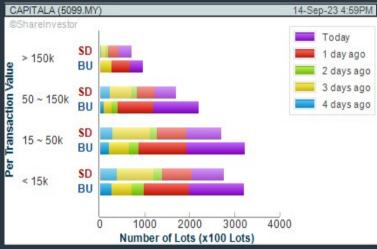
Sort By: Select (Vol) Select (Desc) or Volume Distribution

## **CAPITAL A BERHAD (5099)**

C<sup>2</sup> Chart





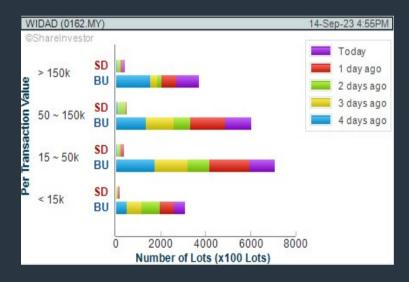


## **WIDAD GROUP BERHAD (0162)**







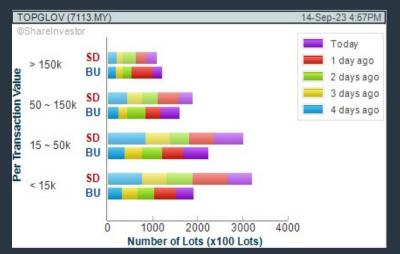


## **TOP GLOVE CORPORATION BERHAD (7113)**

### C<sup>2</sup> Chart











## Price & Volume Distribution Charts (as at Yesterday)

**Technical Analysis** 

**DEFINITION:** Stocks with Technical Analysis showing 5-days & 10-days Moving Average Price below Close over past 1 days and with Volume Spike

CHART GUIDE: Volume Distribution Chart is a statistical interpretation of the current sentiment on each stock in graphical format. The highest bar categorized as >150k is likely to be traded by institutions or super dealers, while the lowest bar categorized as <15k usually represents retail investors. "Buy Up" refers to more buyers snatching up the lots queued at selling price. "Sell Down" refers to sellers selling their shares to the buying queue.



ShareInvestor WebPro > Screener > Market Screener (FA & TA) > select BURSA > add criteria

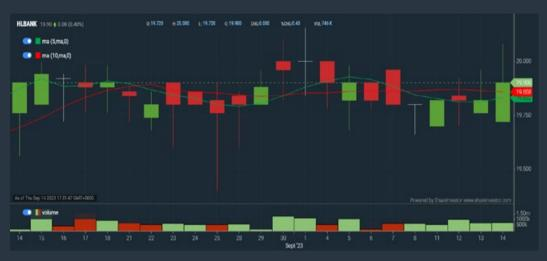
- > click Add Criteria
- Technical Analysis Conditions tab select (i) Moving Average Below Close (ii) Volume Spike
- · Fundamental Ánalysis Conditions tab >select (iii) Revenue
- Prices & Other Conditions tab > select (iv) Is Shariah Compliant Technical Analysis Conditions tab select (v) Moving Average Relow Close
- · Prices & Other Conditions tab > select (vi) Last Done Price
- · Technical Analysis Conditions tab select (vii) Moving Average

#### B. Conditions (Criteria Filters)

- . Moving Average Below Close select (MA) type (5) below close price for type (3) days
- 2. Volume Spike Volume type (1) greater than type (5) days average
- 3. Revenue ("000) select (more than) type (1) for the past select (1) financial year(s)
- 4. Is Shariah Compliant select NO
- 5. Moving Average Below Close select (MA) type (10) below close
- 6. Last Done Price select (more than) type (0.3)
  7. Moving Average Below Close select (EMA) type (5) below close
- > click Save Template > Create New Template type (Non-Shariah Hot Stocks) > click Create
- click Save Template as > select Non-Shariah Hot Stocks > click Save
- Sort By: Select (Vol) Select (Desc) Mouse over stock name > Charts > click C2 Charts tab

## **HONG LEONG BANK BERHAD (5819)**

#### C<sup>2</sup> Chart



## **Analysis**

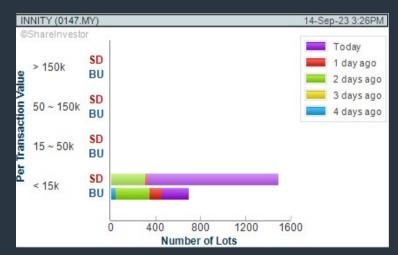


## **INNITY CORPORATION BERHAD (0147)**

#### C<sup>2</sup> Chart





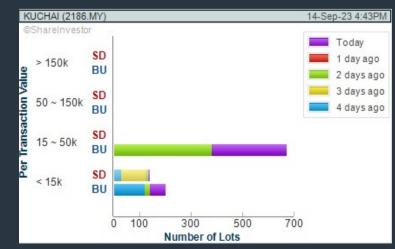


## **KUCHAI DEVELOPMENT BERHAD (2186)**

#### C<sup>2</sup> Chart













# VOTE AND WIN!

HOW TO WIN

13 — 26 SEP 2023



VOTE FOR YOUR FAVOURITE ETF (x1 chance)

COMMENT WHY YOU LIKE IT (x3 chances)

**CLICK HERE TO VOTE** 



50 lucky winners X RM50 worth ETF





## Price & Volume Distribution Charts (Over 5 trading days as at Yesterday)

Technical Analysis

**DEFINITION:** Stocks with Technical Analysis showing Bullish Momentum and Price Uptrend

**CHART GUIDE**: Volume Distribution Chart is a statistical interpretation of the current sentiment on each stock in graphical format. The highest bar categorized as >150k is likely to be traded by institutions or super dealers, while the lowest bar categorized as <15k usually represents retail investors. "Buy Up" refers to more buyers snatching up the lots queued at selling price. "Sell Down" refers to sellers selling their shares to the buying queue.

SHAREINVESTOR
WEBPR
step-by-step
GUIDE

**ShareInvestor WebPro > Screener >** Market Screener (FA & TA) > select BURSA > add criteria

#### A. Criteria

- > click Add Criteria
- Fundamental Analysis Conditions tab >select (i) Revenue
- Technical Analysis Conditions tab select (ii) Moving Average Below Close
- Technical Analysis Conditions tab select (iii) Average Volume
   Prices & Other Conditions tab > select (iv) Last Done Price
- Technical Analysis Conditions tab select (v) Moving Average
- Technical Analysis Conditions tab select (v) Moving Average

  Bullish Crossover

#### **B.** Conditions

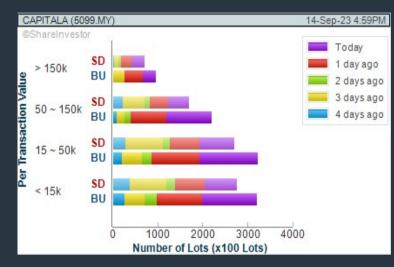
- 1. Revenue select (more than) type (1) for the past select (1) financial year(s)
- 2. Moving Average Below Close select (MA) type (20) below close price for type (1) days
- 3. Average Volume type (5) days average volume type (10000) lots
- 4. Last Done Price select (more than) type (0.3)
- 5. Moving Average Below Close select (MA) type (10) below close price for type (1) days
- 6. Moving Average Bullish Crossover select (MA) type (5) crossed above select (MA) type (10)
- > click Save Template > Create New Template type (Non-Shariah Up-Trending Stocks) > click Create Click Save Template As > select Non-Shariah Up Trending Stocks > click Save
- > click Screen Now (may take a few minutes) Sort By: Select (Vol) Select (Desc)
- Mouse over stock name > Charts > click C<sup>2</sup> Charts tab

## **CAPITAL A BERHAD (5099)**

C<sup>2</sup> Chart





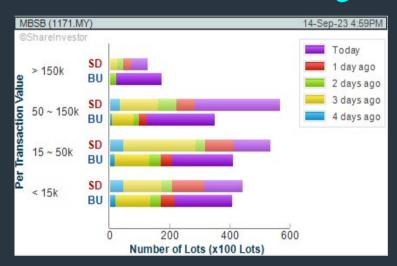


## **MALAYSIA BUILDING SOCIETY BERHAD (1171)**

C<sup>2</sup> Chart





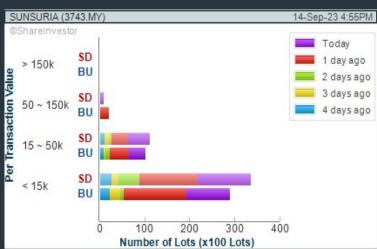


## **SUNSURIA BERHAD (3743)**

C<sup>2</sup> Chart







Disclaimer: The information on this page is provided as a service to readers. It does not constitute financial advice and/or any investment recommendations. Past performance is not indicative of future results. We assume no liability for damages resulting from or arising out of the use of such information. It would be best if you did your own research to make your personal investment decisions wisely or consult a licenced investment advisor.



8 Markets Data

 Get access to data from Bursa, NYSE, Nasdaq, HKEX, SGX, IDX, SET & ASX Portfolio
Management

- Profit & Loss Summary
- Stock Alert
- News & Events filtering
- Customizable column layout

## 

## Financial Analysis Statement

- Profit & Loss
- Balance Sheet
- Cash Flow Statement
- More than 20 Financial Ratios
- Dividend Analysis

## Technical Charting

C<sup>2</sup> chart (Customisable & Comprehensive)

## Brokers'

## Intrinsic Value Calculator

## **FactSheet**

- Key Stock Information
- Ownership
- Consensus Estimates
- Annual Report
- Historical Price
- Insider Trades

## What's new on WebPro (Stable Release 12.1.0)

In our effort to keep our platform at the forefront of trading technology, we have added on some new features onto our C2 Chart in WebPro

#### ADDITIONAL NEW FEATURES:

- Anchor selector for AVWAP, PVAT, and PAV indicators
- Volume profile indicator by date range
- Moving Average Cross indicator
- Guppy Multiple Moving Average (GMMA) indicator
- GoNoGo Trend Signal indicators
- SignallQ SignallQ

So what are you waiting for? Head to our platform today and check out our new trading chart features and indicators. We're confident that you'll love the improvements we've made and that they'll help you become a more successful trader.

Click here to start your 9 days FREE trial (Valued at RM10)





## Price & Total Shareholder Return (as at Yesterday)

**Fundamental Analysis** 

**DEFINITION:** Share price of a company trading at a lower price as compared to its fundamentals (FA) such as financial performance and dividend, allowing it to be attractive to value investors.

CHART GUIDE: Total Shareholder Return (TSR) combines share price appreciation and dividend distributions paid to show the total return to the shareholder expressed as a percentage.



ShareInvestor WebPro > Screener > Market Screener (FA & TA) > select BURSA > add criteria

- > click Add Criteria
- Fundamental Analysis Conditions tab (i) Price Earnings Ratio
- · Fundamental Analysis Conditions tab >select (ii) CAGR of Net Earn-
- Fundamental Analysis Conditions tab >select (iii) Net Debt To Equity • Fundamental Analysis Conditions tab >select (iv) Return On Equity

#### B. Conditions

- 1. Price Earnings Ratio select (less than) type (15) times now 2. CAGR of Net Earnings - select (more than) type (10) % for the past type (3) financial year(s)
- 3. Net Debt To Equity select (less than) type (1) for the past select (1) financial year(s)
- 4. Return On Equity (ROE) select (more than) type (10) % for the
- past select (1) financial year(s)
- > click Save Template > Create New Template type (Value Stock) > click Create
- > click Save Template as > select Value Companies >
- > click Screen Now (may take a few minutes)
- Sort by: Select (PE Ratio) Select (Ascending) > Mouse over stock name > Factsheet > looking for
- Total Shareholder Return

## **SUNMOW HOLDING BERHAD (03050)**

#### C<sup>2</sup> Chart



## **Analysis**

SUNMOW (03	8050.MY)				
Period		Dividend Capital Received Appreciation		Total Shareholder Return	
	5 Days		+0.200	+16.67 %	
Short Term Return	10 Days	,	+0.200	+16.67 %	
	20 Days		+0.200	+16.67 %	
	3 Months		+0.400	+40.00 %	
Medium Term Return	6 Months		+0.750	+115.38 %	
	1 Year		+0.450	+47.37 %	
Annualised Return	Annualised		1	+47.37 %	

## **EDELTEQ HOLDINGS BERHAD (0278)**

#### C<sup>2</sup> Chart





DELTEQ (0278.MY) Period		Nividend Capital Received Appreciation		Total Shareholder Return	
	5 Days		-0.020	•	417%
Short Term Return	10 Days	*	(*)		100
	20 Days		-0.075		-14.029
Medium Term Return	3 Months		4.155		-29.771

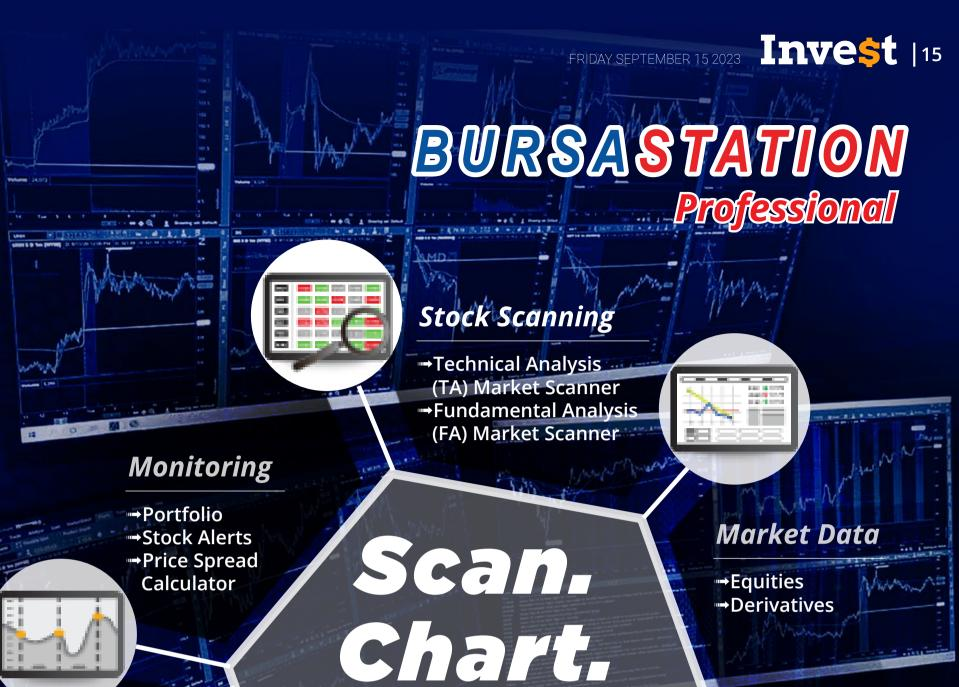
## **SCGM BERHAD (7247)**

#### C<sup>2</sup> Chart





SCGM (7247.N	vIY)				
Period		Dividend Capital Received Appreciation		Total Shareholder Return	
	5 Days		-0.010		4.71%
Short Term Return	10 Days				1
	20 Days	16	4010	1	4.71%
	3 Months	**	-0.005	ı	4.86%
Medium Term Raturn	6 Months		0.006		4.86%
	1 Year		-0.025		4.74%
	2 Years	0.051	-0 030	1	13.47%
Long Term Return	3 Years	0.126	419		4.50%
	5 Years	0.175	+0.213		+138.83 %
Annualised Ficture	Annualised	10		_	+15.62 %



Be The Intelligent Investor

Analyse.



- **→Intraday Charts**
- **→Interactive Charts**
- → Historical Charts
- **→**Volume Distribution Charts



## **Fundamentals**

- **→** Factsheets
- **→** Financials
- **→**Insider Trades





## **Price Movements**

- **→**Streaming Prices
- **→**Time & Sales
- → Trade Summary Matrix
- **→Quote Movements**
- →5 Levels Market Depth
- →Historical Price Download

Brought to you as a collaborative effort by ShareInvestor and Bursa Malaysia, BursaStation Professional is designed with you, the user, in mind, as a user-friendly yet full of powerful features that will appeal to investors/traders who need instant access to fundamental, technical, and trading data, anytime, anywhere. BursaStation Professional is a state-of-the-art Stock Market Tracker with Charting Software that places in your hands the power to make better investment decisions.

CLICK HERE TO START YOUR 14-DAYS FREE TRIAL



## Price & Total Shareholder Return (as at Yesterday)

**Fundamental Analysis** 

**DEFINITION:** Company revenue is growing and making good quality of earnings with positive Free Cash Flow.

CHART GUIDE: Total Shareholder Return (TSR) combines share price appreciation and distributions paid to show the total return to the shareholder expressed as a percentage.



ShareInvestor WebPro > Screener > Market Screener (FA & TA) > select BURSA > add criteria

- A.Criteria
- 1.Fundamental Analysis Conditions tab >select (i) Free Cash Flow, (ii) Revenue Growth, (iii) Gross Profit (Earnings) Margin, (iv) Quality of Earnings, (v) Total Shareholder Returns,
- > click Add Criteria
- 2. Fundamental Analysis Conditions tab > select (vi) Total Shareholder Returns
- > click Add Criteria

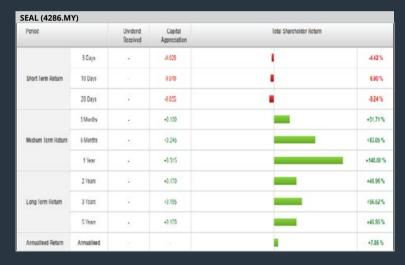
#### **B. Conditions (Criteria Filters)**

- 1.Free Cash Flow select (more than) type (1) for the past select (1) financial year(s)
- 2. Revenue Growth select (more than) type (1) for the past select (1) financial year(s)
- 3.Gross Profit (Earnings) Margin select (more than) type (30) % for the past select (1) financial year(s)
- 4.Quality of Earnings select (more than) type (1) for the past select
- (1) financial year(s) 5.Total Shareholder Return - select (more than) type (5) % for the past select (3) financial year(s)
- 6. Total Shareholder Return - select (more than) type (5) % for the past select (5) financial year(s)
- > click Save Template > Create New Template type (Growth Companies) > click Create
- > click Save Template as > select Growth Companies > click Save
- > click Screen Now (may take a few minutes)
- > Sort By: Select (Revenue Growth) Select (Desc)
- > Mouse over stock name > Factsheet > looking for **Total Shareholder Return**

## **SEAL INCORPORATED BERHAD (4286)**

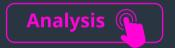






## **HIBISCUS PETROLEUM BERHAD (5199)**






HIBISCS (5199.MY)					
Period		Uwdend Received	Capital Appreciation	Total Shareholder Return	
	5 Cays		+0.040	1	+3.85 %
Short Term Return	10 Days		+0.125	-	+13.09%
	20 Days		+0.110		+11.34%
	3 Months		+2.170	-	+11.68%
Medium Term Return	6 Months		+3 060		+5.88 %
	1 Year		+0.070		+6.93 %
	2 Years		+0.415		+63.41%
Long Term Return	3 Years		+0.560		+107.68 %
	5 Years		+3.070	•	+6.90 %
Annualised Return	Annualised	*	30.53		+1.35 %

## **IGB BERHAD (5606)**





IGBB (5606.MY)					
Ferred		Dividend Received	Capital Appreciation	Total Shareholder Return	
	5 Days	*8	+0.000		+1.42 %
Short Term Return	10 Days	¥0)	+0.060		+4.37 %
	20 Days	23	+£ 050		+2.38 %
	3 Months		+0 130		+5.44 %
Medium Term Return	6 Months	51	+0.350	1	+19.44 %
	1 Year	81	+0.523		+32.16 %
	2 Years	0.158	+0.870	-	+79.69 %
Long Torm Return	3 Years	0.236	+1.782		+548.37 %
	5 Years	0.583	+1,777		+632,71 %
Annualised Return	Annualised	27	1	•	+48.53 %

## **MAKE BETTER TRADING STRATEGIES**

with

## SHAREINVESTOR STATION





## 8 Markets Data

 Get access to data from Bursa, NYSE, Nasdag, HKEX, SGX, IDX, SET & ASX

0

## **Intraday Data**

- Market Depth
- Trade Summary Matrix & Chart

0

- Times & Sales
- Intraday Market Ticker

## **Market Screener**

- 96 criteria ranging from FA, TA. Consensus Estimate
- Real-time Data

## **Dynamic Chart**

- Candlestick Pattern Recognition
- ▶ 111 Indicators

0

- 39 Drawing Tools
- ▶ Performance Comparison Chart

## Power Frame

 Combining few Dynamic Charts together with intraday information in one frame

## **Technical Analysis**

**Fundamental Analysis** 

#### 0 **Financial Analysis** Statement

- Profit & Loss
- Balance Sheet
- Cash Flow Statement
- More than 20 Financial Ratios
- Dividend Analysis

Start your 18 days FREE trial now (Valued at RM82)



## **FactSheet**

- Key Stock Information
- Ownership
- Consensus Estimates
- Annual Report
- Historical Price
- Insider Trades





## Price & Total Shareholder Return (as at Yesterday)

**Fundamental Analysis** 

**DEFINITION:** Company is paying out dividend with low or moderate leverage.

CHART GUIDE: Total Shareholder Return (TSR) combines share price appreciation and distributions paid to show the total return to the shareholder expressed as a percentage.





ShareInvestor WebPro > Screener > Market Screener (FA & TA) > select BURSA > add criteria

#### A. Criteria

- > click Add Criteria
- Fundamental Analysis Conditions tab >select (i) Dividend Yield Fundamental Analysis Conditions tab >select (ii) Dividend Payout
- (Historical) Fundamental Analysis Conditions tab >select (iii) Total Debt To
- Equity
- Fundamental Analysis Conditions tab >select (iv) Total Shareholder Returns
- Fundamental Analysis Conditions tab >select (v) Total Share holder Returns
- Fundamental Analysis Conditions tab / >select (vi) CAGR of Dividend Per Share
- Fundamental Analysis Conditions tab >select (vii) CAGR of Dividend Per Share

#### **B. Conditions (Criteria Filters)**

- 1. Dividend Yield select (more than) type (1) % for the past select (1)
- 2. Dividend Payout (Historical) select (between) type (0.5) to type (1) times for the past select (1) financial year(s)
- 3. Total Debt to Equity select (less than) type (1) for the past select (1) financial year(s)
- 4. Total Shareholder Return - select (more than) type (5) % for the past select (3) financial year(s)
- 5. Total Shareholder Return - select (more than) type (5) % for the past select (5) financial year(s)
- (30) % for the past select (5) financial year(s) 7. CAGR of Dividend Per Share – select (more than)
- type (1) % for the past select (5) financial year(s)
- > click Save Template > Create New Template type (Dividend Companies) > click Create
- > click Save Template as > select Dividend Companies >
- > click Screen Now (may take a few minutes)
- > Sort By: Select (Dividend Yield) Select (Desc)
- > Mouse over stock name > Factsheet > looking for Total Shareholder Return

## **JAYCORP BERHAD (7152)**

#### C<sup>2</sup> Chart



## **Analysis**

JAYCORP (7152.MY)					
Period		Lividend Received	Capital Appreciation	Total Shareholder Return	
	5 Days				
Short Term Return	10 Days		+0.005		10.71%
	20 Days		+9.910	1	44.05
	3 Months		+0.015		+2.18 %
Medium Term Return	5 Months		+0.010		11.43%
	1 Year	*	+0.120	1	+2.90 %
	2 Years	0.055	-0.155		41.56 %
Long Term Return	3 Years	0.173	+0.170		+62.96 %
	5 Years	0.355	+0.260		+136,67%
Annualised Return	Annualised		8	_	+18.80 %

### **FORMOSA PROSONIC INDUSTRIES (9172)**

#### C<sup>2</sup> Chart





FPI (9172.MY)					
Period		Dividend Received	Copital Appreciation	Total Sharcholder Return	
	5 Days		+3.010		+0.38 %
Short Term Return	10 Days		9.050		186%
	20 Days		+0.010		+5.54%
	3 Months		+0.210		+8.57 %
Medium Torm Return	6 Months		4280		-952%
	1 Year		440	-	44.19%
	2 Years	0.200	-1.400		-29.96%
Long Term Return	3 Yoars	0.340	+1.150		(98.88%
	5 Vears	0.550	+1 260	g.	+129.25 %
Annualised Return	Annualised				+11.05%

## **GAS MALAYSIA BERHAD (5209)**

#### C<sup>2</sup> Chart





Period		Dividend Received	Copital Appreciation	Total Shereholder Return	
	5 Days		-0.050		-163%
Short Term Return	10 Days		4.040	1	-131%
	20 Days		4010		433%
	3 Months		-0.090		-290%
Medium Term Return	6 Months		-0.110		-3.53 %
	1 Year		-0 450	_	-12.75
	2 Years	0.177	+0.290		+17.17
Long Term Return	3 Years	0.327	+0.230		+21.04
	5 Years	0.558	+0.120		+23,48
Annualised Return	Annualised				+0.311









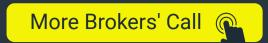
XTRA FURNITURE SDN BHD
The Gardens Mall, Mid Valley City, Lot S-236 & 237
Lingkaran Syed Putra, 59200 Kuala Lumpur
T. +603 2282 9088 | living@xtrafurniture.com | xtrafurniture.com

XTRAfurniture | • xtrafurnituremsia

## **BROKERS' CALL**

FRIDAY SEPTEMBER 15 2023 Invest | 20

Week: 8 Sep – 14 Sep 2023



AMINVESTMENT BANK	See More	Call	Target Price	Release Date
Bermaz Auto Berhad (5248)		BUY	RM3.10	13 Sept 2023
Hektar Real Estate Investment Trust (5	121)	BUY	RM0.75	13 Sept 2023
Sunway Berhad (5211)		BUY	RM2.40	13 Sept 2023
UEM Sunrise Berhad (5148)		HOLD	RM0.60	12 Sept 2023
BIMB	See More	Call	Target Price	Release Date
Bermaz Auto Berhad (5248)		BUY	RM2.68	13 Sept 2023
CGS CIMB	See More	Call	Target Price	Release Date
Beshom Holdings Berhad (7668)		HOLD	RM0.99	08 Sept 2023
KENANGA	See More	Call	Target Price	Release Date
AMMB Holdings Berhad (1015)		OUTPERFORM	RM4.80	11 Sept 2023
Bermaz Auto Berhad (5248)		OUTPERFORM	RM3.22	13 Sept 2023
Thong Guan Industries Berhad (7034)		OUTPERFORM	RM3.05	08 Sept 2023
MIDF	See More	Call	Target Price	Release Date
Bermaz Auto Berhad (5248)		BUY	RM3.36	13 Sept 2023
Cahya Mata Sarawak Berhad (2852)		BUY	RM1.50	12 Sept 2023
Ranhill Utilities Berhad (5272)		BUY	RM0.80	11 Sept 2023
Sunway Berhad (5211)		NEUTRAL	RM1.71	13 Sept 2023
UOB KAY HIAN	See More	Call	Target Price	Release Date
Bermaz Auto Berhad (5248)		BUY	RM2.86	13 Sept 2023
Citaglobal Berhad (7245)		BUY	RM1.69	13 Sept 2023
Cuscapi Berhad (0051)		BUY	RM0.30	13 Sept 2023
Cypark Resources Berhad (5184)		BUY	RM1.00	13 Sept 2023
Hextar Global Berhad (5151)		BUY	RM0.92	12 Sept 2023



**DEFINITION:** Top 9 stocks with Technical Analysis plus Pattern Matching by 60 pre-defined indicators by the system showing a higher probability of bullish sentiment on the share price.



ShareInvestor WebPro > Screener > Predefined TA Screens > select market BURSA > Most Long Signals > click Scan Results or mouse over each company



## BERJAYA LAND BHD (4219.MY)

#### **BJLAND**

Price updated at 14 Sep 2023 16:59

Last: <b>0.275</b>	Change: <b>-0.020</b>	Volume: <b>172,180</b>
Last: U.2/5	Change (%): <b>-6.78</b>	Range: <b>0.275 - 0.300</b>

TA Scanner Results based on historical data up to 14 Sep 2023

Condition	Signal	Explanation
Bollinger Band: Bullish Long Term Volatility Breakout and Trending	Long	"1. Close price above upper bollinger band(33,1). 2. Volume above average volume(50). 3. Average volume(50) is above 300,000."
Bollinger Band: Bullish Short Term Volatility Breakout and Trending	Long	"1. Close price above upper bollinger band(33,1). 2. Volume above average volume(10). 3. Average volume(10) is above 300,000."
Bollinger Band: High Above Upper Bollinger Band	Neutral	"1. High above upper bollinger band(14,2). 2. Average volume(5) is above 100,000."
Candlestick: Indecision Doji	Neutral	Indecision: Doji
DM: Bullish Directional Movement	Long	-DI(14) crossed below +DI(14)
Donchian Channels: High Above Upper Donchian Channels	Long	High crossed above the upper Donchian Channel(14,4)
MACD: Bullish MACD Crossover	Long	"1. MACD(12,26) diff line crossed above the MACD(12,26) signal line. 2. MACD Histogram(12,26) is above 0."
Price: New 52 Week High	Long	"1. Stock reach a new 52 week high. 2. Average volume(30) is above 50000."
Volume: Volume Spike	Long	"1. Volume is more than 500% above average volume(10). 2. Volume above 200000. 3. Close price above 0.10"



## BERMAZ AUTO BERHAD (5248.MY)

#### **BAUTO**

Price updated at 14 Sep 2023 16:59

Last: <b>2.400</b>	Change: <b>+0.100</b>	Volume: <b>113,961</b>
Last: <b>2.400</b>	Change (%): <b>+4.35</b>	Range: <b>2.310 - 2.410</b>

TA Scanner Results based on historical data up to 14 Sep 2023

Condition	Signal	Explanation
Bollinger Band: Bullish Long Term Volatility Breakout and Trending	Long	"1. Close price above upper bollinger band(33,1). 2. Volume above average volume(50). 3. Average volume(50) is above 300,000."
Bollinger Band: Bullish Lower Bollinger Band Support	Long	<ul><li>"1. Low 1 day ago below lower bollinger band(20,2).</li><li>2. Close above close 1 day ago.</li><li>3. Average volume(5) is above 100,000."</li></ul>
Bollinger Band: Bullish Short Term Volatility Breakout and Trending	Long	"1. Close price above upper bollinger band(33,1). 2. Volume above average volume(10). 3. Average volume(10) is above 300,000."
Bollinger Band: High Above Upper Bollinger Band	Neutral	"1. High above upper bollinger band(14,2). 2. Average volume(5) is above 100,000."
DM: Bullish Directional Movement	Long	-DI(14) crossed below +DI(14)
Donchian Channels: High Above Upper Donchian Channels	Long	High crossed above the upper Donchian Channel (14,4)
Parabolic SAR: Bearish Parabolic SAR Reversal	Neutral	"1. Parabolic SAR 1 day ago above close price 1 day ago for the last 5 days. 2. Parabolic SAR below close price"
Price: New 52 Week High	Long	"1. Stock reach a new 52 week high. 2. Average volume(30) is above 50000."

### TRADEPLUS DWA MALAYSIA MOMENTUM TRACKER (0836EA.MY)

#### **MY-MOMETF**

Price updated at 14 Sep 2023 16:30

Last: <b>0.980</b>	Change: -	Volume: -
Last: <b>0.960</b>	Change (%): -	Range: <b>0.980 - 0.980</b>

TA Scanner Results based on historical data up to 14 Sep 2023

Condition	Signal	Explanation
Candlestick: Bullish Kicking	Long	Bullish: Kicking
DM: Bullish Directional Movement	Long	-DI(14) crossed below +DI(14)
Donchian Channels: High Above Upper Donchian Channels	Long	High crossed above the upper Donchian Channel(14,4)
MA: Short Term Bullish Moving Average Crossover	Long	MA(10) crossed above MA(15) within the last 1 day.
MACD: Bullish MACD Crossover	Long	"1. MACD(12,26) diff line crossed above the MACD(12,26) signal line. 2. MACD Histogram(12,26) is above 0."
Parabolic SAR: Bearish Parabolic SAR Reversal	Neutral	"1. Parabolic SAR 1 day ago above close price 1 day ago for the last 5 days. 2. Parabolic SAR below close price"



## WASCO BERHAD (5142.MY)

### **WASCO**

Price updated at 14 Sep 2023 16:56

Last: <b>0.980</b>	Change: -0.030	Volume: <b>13,413</b>
Last: <b>0.960</b>	Change (%): <b>-2.97</b>	Range: <b>0.975 - 1.000</b>

TA Scanner Results based on historical data up to 14 Sep 2023

Condition Signal Explanation		
Bollinger Band: Bullish Long Term Volatility Breakout and Trending	Long	"1. Close price above upper bollinger band(33,1). 2. Volume above average volume(50). 3. Average volume(50) is above 300,000."
Bollinger Band: Bullish Short Term Volatility Breakout and Trending	Long	"1. Close price above upper bollinger band(33,1). 2. Volume above average volume(10). 3. Average volume(10) is above 300,000."
Candlestick: Indecision Doji	Neutral	Indecision: Doji
Donchian Channels: High Above Upper Donchian Channels	Long	High crossed above the upper Donchian Channel(14,4)
Volume: 10 Days large value Buy Up trade	Long	"1. 150K value Buy Up greater than Sell Down by 20% for 10 days. 2. 50K-100K value Buy Up greater than Sell Down by 20% for 10 days. 3. Average volume(10) is above 1000000"
Volume: 5 Days large value Buy Up trade	Long	"1. 150K value Buy Up greater than Sell Down by 20% for 5 days. 2. 50K-100K value Buy Up greater than Sell Down by 20% for 5 days. 3. Average volume(10) is above 1000000"
Williams %R: Bearish Williams %R	Short	"1. Williams %R(26) between 0 and -20. 2. Average volume(5) is above 100,000."

Disclaimer:

The information on this page is provided as a service to readers. It does not constitute financial advice and/or any investment recommendations. Past performance is not indicative of future results. We assume no liability for damages resulting from or arising out of the use of such information. It would be best if you did your own research to make your personal investment decisions wisely or consult a licenced investment advisor.





#### **JTIASA**

Price updated at 14 Sep 2023 16:59

0 015	Change: <b>+0.015</b>	Volume: <b>34,256</b>
Last: <b>0.815</b>	Change (%): <b>+1.88</b>	Range: <b>0.780 - 0.820</b>

TA Scanner Results based on historical data up to 14 Sep 2023

<u> </u>		
Condition	Signal	Explanation
Bollinger Band: Bullish Long Term Volatility Breakout and Trending	Long	"1. Close price above upper bollinger band(33,1). 2. Volume above average volume(50). 3. Average volume(50) is above 300,000."
Bollinger Band: Bullish Short Term Volatility Breakout and Trending	Long	"1. Close price above upper bollinger band(33,1). 2. Volume above average volume(10). 3. Average volume(10) is above 300,000."
Candlestick: Bullish Morning Doji Star	Long	Bullish: Morning Doji Star
Volume: 10 Days large value Buy Up trade	Long	"1. 150K value Buy Up greater than Sell Down by 20% for 10 days. 2. 50K-100K value Buy Up greater than Sell Down by 20% for 10 days. 3. Average volume(10) is above 1000000"
Volume: 5 Days large value Buy Up trade	Long	"1. 150K value Buy Up greater than Sell Down by 20% for 5 days. 2. 50K-100K value Buy Up greater than Sell Down by 20% for 5 days. 3. Average volume(10) is above 1000000"



## UWC BERHAD (5292.MY)

#### **UWC**

Price updated at 14 Sep 2023 16:57

Last: <b>3.820</b>	Change: <b>+0.110</b>	Volume: <b>26,511</b>
Last: <b>3.020</b>	Change (%): <b>+2.96</b>	Range: <b>3.630 - 3.890</b>

TA Scanner Results based on historical data up to 14 Sep 2023

Condition	Signal	Explanation
Bollinger Band: Bullish Long Term Volatility Breakout and Trending	Long	"1. Close price above upper bollinger band(33,1). 2. Volume above average volume(50). 3. Average volume(50) is above 300,000."
Bollinger Band: Bullish Short Term Volatility Breakout and Trending	Long	"1. Close price above upper bollinger band(33,1). 2. Volume above average volume(10). 3. Average volume(10) is above 300,000."
Bollinger Band: High Above Upper Bollinger Band	Neutral	"1. High above upper bollinger band(14,2). 2. Average volume(5) is above 100,000."
Chaikin Volatility: Increasing Chaikin Volatility	Neutral	Chaikin Volatility(10,10) has been increasing for 5 days
Donchian Channels: High Above Upper Donchian Channels	Long	High crossed above the upper Donchian Channel(14,4)
Historical Volatility: Increasing Historical Volatility	Neutral	Historical Volatility(100,365) increasing for the last 10 days
MACD: Bullish MACD Crossover	Long	"1. MACD(12,26) diff line crossed above the MACD(12,26) signal line. 2. MACD Histogram(12,26) is above 0."
Volume: 5 Days large value Buy Up trade	Long	"1. 150K value Buy Up greater than Sell Down by 20% for 5 days. 2. 50K-100K value Buy Up greater than Sell Down by 20% for 5 days. 3. Average volume(10) is above 1000000"
Williams %R: Bearish Williams %R	Short	"1. Williams %R(26) between 0 and -20. 2. Average volume(5) is above 100,000."

## COUNTRY VIEW BHD (5049.MY)

#### **CVIEW**

Price updated at 14 Sep 2023 11:11

Last: <b>1.160</b>	Change: -	Volume: -
Last: 1.100	Change (%): -	Range: <b>1.160 - 1.160</b>

TA Scanner Results based on historical data up to 14 Sep 2023

Condition	Signal	Explanation
DM: Bullish Directional Movement	Long	-DI(14) crossed below +DI(14)
Donchian Channels: High Above Upper Donchian Channels	Long	High crossed above the upper Donchian Channel(14,4)
MA: Bullish Price Crossover	Long	"1. Close price crossed above MA(40) within the last 1 day. 2. Previous day close price is below the MA(10) for the last 5 days"
MACD: Bullish MACD Crossover	Long	"1. MACD(12,26) diff line crossed above the MACD(12,26) signal line. 2. MACD Histogram(12,26) is above 0."
Parabolic SAR: Bearish Parabolic SAR Reversal	Neutral	"1. Parabolic SAR 1 day ago above close price 1 day ago for the last 5 days. 2. Parabolic SAR below close price"



## MICROLINK SOLUTIONS BHD (0126.MY)

#### **MICROLN**

Price updated at 14 Sep 2023 16:50

	Last: <b>0.930</b>	Change: <b>+0.005</b>	Volume: <b>28,824</b>
		Change (%): <b>+0.54</b>	Range: <b>0.920 - 0.930</b>

TA Scanner Results based on historical data up to 14 Sep 2023

Condition	Signal	Explanation
MA: Short Term Bullish Moving Average Crossover	Long	MA(10) crossed above MA(15) within the last 1 day.
Volume: 10 Days large value Buy Up trade	Long	"1. 150K value Buy Up greater than Sell Down by 20% for 10 days. 2. 50K-100K value Buy Up greater than Sell Down by 20% for 10 days. 3. Average volume(10) is above 1000000"
Volume: 5 Days large value Buy Up trade	Long	"1. 150K value Buy Up greater than Sell Down by 20% for 5 days. 2. 50K-100K value Buy Up greater than Sell Down by 20% for 5 days. 3. Average volume(10) is above 1000000"
Volume: Consecutive Days Of Increasing Average Volume	Long	"1. Average Volume(20) has been increasing over the last 2 weeks. 2. Average volume(20) is above 100000"

## M.

## OSK VENTURES INTERNATIONAL BHD (0053.MY)

#### OSKV

Price updated at 14 Sep 2023 16:44

	<u> </u>	
Last: <b>0.525</b>	Change: -0.005	Volume: <b>168</b>
	Change (%): -0.94	Range: <b>0.510 - 0.530</b>

TA Scanner Results based on historical data up to 14 Sep 2023

Condition	Signal	Explanation			
DM: Bullish Directional Movement	Long	-DI(14) crossed below +DI(14)			
Donchian Channels: High Above Upper Donchian Channels	Long	High crossed above the upper Donchian Channel(14,4)			
MA: Short Term Bullish Moving Average Crossover	Long	MA(10) crossed above MA(15) within the last 1 day.			
MACD: Bullish MACD Crossover	Long	"1. MACD(12,26) diff line crossed above the MACD(12,26) signal line. 2. MACD Histogram(12,26) is above 0."			

Disclaimer:

## SC PLANS TO EMBRACE ISSB'S SUSTAINABILITY STANDARDS

ccording to the Securities Commission Malaysia (SC) chairman Datuk Seri Dr Awang Adek Hussin, the SC is planning to adopt the International Sustainability Standards Board's (ISSB) global standards to ensure that sustainability becomes an integral part of local corporations. At the same time, the SC intends to customise the standard to align with local requirements.

Malaysia is at a juncture in its development of domestic renewable energy sources as well as a carbon market, thus we cannot afford to fall short of the environmental, social and corporate governance (ESG) standards. In his opening address at the Business Foresight Forum 2023 on 13 September, he said that we should make full use of the available opportunities. He also lauded the launch of the centralised sustainability reporting platform for Malaysian firms to disclose their ESG data by Bursa Malaysia and the London Stock Exchange, saying that it was a positive move. The synergies and alignment between the shariah and ESG principles are naturally compatible.

Malaysia is in a unique position to take the lead in sustainable finance by leveraging its expertise in the Islamic capital market (ICM). He said that our regulatory frameworks, such as the Sustainable and Responsible Investment (SRI) Sukuk Framework, SRI-Linked



Sukuk Framework, and Waqf-Featured Fund Framework, reflect our commitment to both the sustainability and ICM agendas. He added that waqf is an innovative solution and social finance catalyst that aligns with this commitment to sustainable practices.

## Consumer sector to remain resilient, driven by strong demand - MIDF

According to MIDF Research in a report on September 14, it remains positive on the outlook of the consumer sector, underpinned by resilient demand for staple-related products, and solid domestic consumption backed by a stable labour market. Robust retail trade, increased tourism activities, and better profit margins for food and beverages (F&B) producers, driven by declining global commodities prices also bodes well for the consumer sector. Normalising soybean meal and corn futures prices suggest lower raw material costs for poultry players, further supporting producers' profit margins.

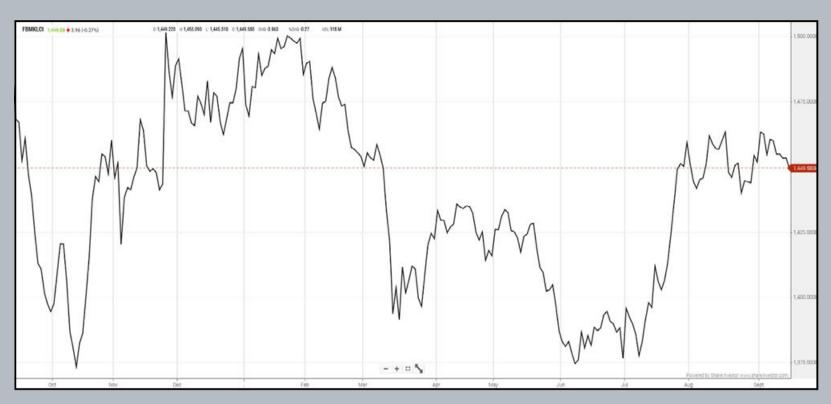
The research house's top picks are consumer staple-related companies that exhibit resilient demand. It has "buy" calls on QL Resources Bhd at a target price (TP) RM6.75, and Fraser & Neave Holdings Bhd (TP: RM33.50).

It favours QL Resources, which is supported by consistent demand for marine and livestock products and F&N because the company is likely to benefit from the rising demand for ready-to-drink beverages, which is being fuelled by an increase in tourist traffic. Most global commodities futures for F&B producers remained below their two-year peak in August 2023. Key raw materials of food producers, such as wheat and crude palm oil (CPO), continued their downward trend during the same period. Looking ahead it foresees decreased raw material costs for food manufacturers due to the lowering of futures prices for key commodities, such as wheat and CPO.

It cited the Department of Statistics Malaysia (DOSM) report on Sept 11 that Malaysia's wholesale and retail trade recorded a sales value of RM139.8 billion in July 2023, up 7.2% year-on-year. This was primarily driven by increased consumer spending in non-specialised stores, F&B and tobacco, automotive fuel, and other goods.

## **Eye On The Markets**

On Thursday (14Sept), the Ringgit closed at 4.6815 against the USD and 3.4404 to the Sing Dollar. On Monday (11Sept), the FBM KLCI opened at 1453.72. As at Thursday (14Sept) 5:00pm, the FBM KLCI closed down 4.14 points at 1449.58. Over in US, the overnight Dow Jones Industrial Average closed up 331.58 points (+0.96%) to 34,907.11 whilst the NASDAQ added 112.47 points (+0.81%) to 13,926.05.



**KLCI 1 Year Chart** 



Learn how to identify Hot Stocks using Technical Analysis (TA) and Fundamental Analysis (FA)

> **SIGN UP** FOR Invest NOW IT'S FREE!!!

> > Click here

Scan me



Via email. every Friday.

Get market moving news and analyses. Regular columns include Behind The Action and From The Observer

Leaderboard · Shariah Hot Stocks · Shariah Momentum Up Stocks · Non Shariah Hot Stocks · Up Trending Stocks · Growth Stocks · Dividend Stocks Long Companies
 Insider Activity
 Investor Relations
 Regional Markets



T SENTIMENTS









## **Over 5 trading days**



- ShareInvestor WebPro (www.shareinvestor.com/my)
- Price > Stock Prices
   Select Market: NASDAQ / NYSE / IDX / SET / HKEX / SGX (One bourse at a time)
   select Stocks Tab

4. select Ranking Top Gainers or Top Losers (Over 5 Trading Days)
5. Mouse over Column Layout > select Edit Customs > select Name > select Last Done Price > select 5 Days Change > select 52 Weeks High > select 52 Weeks Low > Mouse Over Column Layout > select Custom

#### NASDAQ (USD)

Top Gainers						
Name	Last Done	Change Over 5 Days	52 Weeks High	52 Weeks Low		
BOOKING HOLDINGS INC	3,197.560	+54.460	3,251.709	1,616.850		
JP MORGAN ETF TRUST INTERNATIONAL VALUE ETF USD	48.591	+43.341	5.350	3.500		
CASEY S GENERAL STORES INC	279.960	+40.120	267.950	197.220		
FIRST CITIZENS BANCSHARES INC NRTH	1,356.240	+32.470	1,512.070	505.840		
CINTAS CORP	523.380	+28.250	518.710	370.930		

Top Losers					
Name	Last Done	Change Over 5 Days	52 Weeks High	52 Weeks Low	
MERCADOLIBRE INC	1,383.430	-52.920	1,451.560	754.760	
NETFLIX INC	400.490	-42.650	485.000	211.730	
MONOLITHIC POWER SYSTEM INC	479.170	-26.970	595.980	301.690	
OLD DOMINION FREIGHT LINE INC	406.980	-25.770	438.050	240.000	
SAIA INC	413.390	-24.650	443.850	176.700	

#### NYSE (USD)

Top Gainers						
Name	Last Done	Change Over 5 Days	52 Weeks High	52 Weeks Low		
BERKSHIRE HATHAWAY INC	561,739.990	+10,335.110	562,480.990	393,012.250		
WHITE MOUNTAINS INSURANCE GROUP	1,567.070	+49.490	1,617.000	1,172.000		
MARKEL GROUP INC	1,519.650	+48.330	1,519.960	1,064.090		
ALPHA METALLURGICAL RESOURCES INC	244.630	+26.580	245.110	116.860		
MURPHY USA INC	336.840	+25.580	334.655	231.650		

Top Losers					
Name	Last Done	Change Over 5 Days	52 Weeks High	52 Weeks Low	
NVR INC	6,201.250	-204.560	6,525.000	3,816.555	
RH	307.250	-61.300	406.380	227.000	
AUTOZONE INC	2,576.100	-43.190	2,750.000	2,050.210	
TEXAS PACIFIC LAND CORPORATION	1,793.920	-42.470	2,739.000	1,266.210	
BIGLARI HOLDINGS INC	874.000	-37.081	1,058.500	597.000	

#### IDX (Rupiah)

Top Gainers					
Name	Last Done	Change Over 5 Days	52 Weeks High	52 Weeks Low	
METROPOLITAN KENTJ	35,500.000	+2,725.000	46,200.000	16,950.000	
INDAH KIAT PULP & PAPER	10,500.000	+1,025.000	10,850.000	6,775.000	
SIANTAR TOP	11,625.000	+1,000.000	16,900.000	6,800.000	
PABRIK KERTAS TJIWI KIMIA	8,875.000	+950.000	9,150.000	5,600.000	
DIAN SWASTATIKA SENTOSA TBK	50,800.000	+600.000	56,050.000	33,950.000	

lop Losers					
Name	Last Done	Change Over 5 Days	52 Weeks High	52 Weeks Low	
MAHA PROPERTI INDONESIA TBK	1,940.000	-1,840.000	4,750.000	595.000	
INDO TAMBANGRAYA MEGAH TBK	29,350.000	-1,400.000	45,650.000	22,125.000	
HILLCON TBK	2,490.000	-630.000	4,000.000	1,270.000	
INDOSPRING	2,800.000	-620.000	3,750.000	1,855.000	
FKS MULTI AGRO TBK	5,450.000	-525.000	7,575.000	5,450.000	

#### **SET (Thai Baht)**

Top damers					
Name	Last Done	Change Over 5 Days	52 Weeks High	52 Weeks Low	
OHTL	496.000	+18.000	610.000	410.000	
ADVANC	221.000	+5.000	228.000	181.500	
ВН	261.000	+5.000	267.000	203.000	
PRI	32.250	+4.000	43.750	18.000	
NEW	93.000	+4.000	210.000	56.000	

Top Losers				
Name	Last Done	Change Over 5 Days	52 Weeks High	52 Weeks Low
AEONTS	167.000	-4.500	208.000	151.500
PSP	8.500	-4.200	13.900	8.050
ВКІ	314.000	-4.000	321.000	272.000
KYE	295.000	-4.000	331.000	288.000
SPI	65.500	-2.750	80.000	55.250

#### HKEX (HKD)

Top Gainers						
Name	Last Done	Change Over 5 Days	52 Weeks High	52 Weeks Low		
MOG DIGITECH HOLDINGS LTD	76.900	+43.400	104.300	2.700		
YUM CHINA HOLDINGS INC	434.000	+27.200	514.500	300.000		
DPC DASH LTD	70.000	+9.750	70.700	42.000		
YSB INC	48.050	+7.100	64.500	19.000		
REMEGEN CO LTD	38.000	+4.700	74.800	29.700		

10p 200010					
Name	Last Done	Change Over 5 Days	52 Weeks High	52 Weeks Low	
GAUSH MEDITECH LTD	37.250	-9.950	56.100	35.650	
TRIP COM GROUP LTD	281.400	-9.400	330.200	159.800	
BILIBILI INC	108.800	-7.700	228.000	66.100	
SUN HUNG KAI PROPERTIES LTD	80.800	-7.500	115.900	77.100	
SUN HUNG KAI PROPERTIES LTD	75.250	-7.350	93.700	72.300	

## SGX (SGD)

Top Gainers					
Name	Last Done	Change Over 5 Days	52 Weeks High	52 Weeks Low	
DBS	34.090	+0.680	35.855	30.300	
UOB	28.990	+0.390	31.400	25.910	
Venture	13.180	+0.360	18.750	12.600	
SGX	9.840	+0.250	9.850	8.160	
Powermatic Data	2.950	+0.130	3.019	2.311	

Top Losers										
Name	Last Done	Change Over 5 Days	52 Weeks High	52 Weeks Low						
JMH USD	46.700	-1.220	57.800	42.600						
Jardine C&C	31.840	-0.920	36.850	27.250						
AIMS Property	0.710	-0.390	1.180	0.710						
NSL	0.720	-0.390	1.130	0.705						
NIO Inc. USD OV	10.100	-0.320	22.030	7.420						

**Disclaimer:** The information on this page is provided as a service to readers. It does not constitute financial advice and/or any investment recommendations. Past performance is not indicative of future results. We assume no liability for damages resulting from or arising out of the use of such information. It would be best if you did your own research to make your personal investment decisions wisely or consult a licenced investment advisor.

# THREE EDGESIN INVESTING



Devanesan Evanson

**Chief Executive** Officer, Minority **Shareholders Watch** Group

harley Ellis once described the three ways in which investors can beat the market: "One is physically difficult, one is intellectually difficult, and one is emotionally difficult." You can work harder, put in more hours, and outwork everyone else. You can be smarter, see the future differently, and better identify when the market is wrong. You can be better behaved, take a long-term investment approach, and hold on.

To outperform the market, you must know your edge. Your edge will determine your success as an investor. If you play games where other people have the edge and you don't, you are going to lose. What is your edge over other investors?

Basically, there are three advantages that you could have as an investor.

- 1. Informational advantage
- 2. Analytical advantage
- 3. Time horizon advantage



Informational advantage is when you have information that others don't have. It is the easiest to exploit but the hardest to find. During Warren Buffett's early years in investing, he had huge information advantage over everyone else. He went through Moody's Manuals page by page, thousands of them. He found information that others don't have. Buffett made millions simply by looking for bargains using Benjamin Graham's approach.

Most investors focus on information advantage. But this advantage is the most competitive because the Internet has levelled the playing field for all investors. With the advancement in technology, anybody can uncover information at their fingertips. As a result, information edge has decreased significantly over the years.

## **ANALYTICAL ADVANTAGE**

Analytical edge stems from the ability to interpret publicly available information differently from others. Investors may have the same set of data and numbers, but some will come to different conclusions based on their own independent thinking. This edge is gained through indepth research and deep thinking. Moreover, you need to understand accounting. It's the language of practical business life.

As Charlie Munger said, "Without numerical fluency, in the part of life most of us inhibit, you are like a one-legged man in an ass-kicking contest." Investors with strong analytical skills can generate unique insights - on companies and industries – which then lead to well-thought-out decisions. It also requires the courage to bet against the market and appears wrong for the short term, before being proven right over the longer term.

## **TIME HORIZON ADVANTAGE**

Time horizon advantage refers to the ability to adopt a longer-term investment horizon. It means the willingness to maintain a 3-5-year time horizon when most market participants focus on the next quarter. The

longer you can extend your time horizon, the less competitive the market is because there are less players in the game. The less competitive the market, the higher the probability of making outsized returns.

Investors with a time horizon advantage can exploit market inefficiencies arising from short-term market volatility or temporary market dislocations. Usually, investors swing in the wrong direction: they get excited when prices rise and fearful when things go badly. If you can control your emotion and sit through huge drawdowns, you will get the return you deserve. Note that there is a big difference between "market return" and "investor return".

Market return, as measured by the S&P 500, was about 10% over the past 20 years. But how many investors can sit still for 20 years and earn 10% compounded annual return? Most would have sold out during downturn or out of panic. In short, investor behaviour derails compounding. To do well in investing over the long term, you must behave well. If you don't have the patience to hold, you are going to do a lot worse than the market.

## TO SUM IT UP

In summary, there are three edges that investors can gain in investing. Information advantage is the most competitive because that is where most investors focus on. Analytical edge comes from deep thinking and years of continuous learning. Time horizon advantage is the most difficult because it is about how you behave. Something that is hard to teach.

It is a structural advantage given that most investors are short-term oriented. When most investors are playing the short-term game, you should play the long game. Extend your time horizon. Take the less crowded road. Only by looking further out than most investors can you expect to beat them. And it's the most durable edge in investing.

## By Jackson Tan Manager, Corporate Monitoring

Notice Period is 3rd Sept - 9th Sept 2023



**DEFINITION:** Insider Activity shows the trades made by substantial shareholders or directors of the company. Purchases by the directors and company share buyback may indicate the share price is undervalued and brings confidence to the price trend of the share price.



Notice Period is 3rd Sent - 9th Sent 2023

ShareInvestor WebPro > Fundamental > Insider Trades > click Search tab > Select Bursa > click Stock name > scroll up and leave at <Select Counter> Type Date Range for Announcement Date > click Search

Notice Period is 3rd Sep	it – 9th Sept	2023				Notice Period is 3rd Sep	t – 9th Sept	2023			
			Bought /	No. of S	hares				Bought /	No. of S	hares
Effective Change Date	Stock Name	Buyer/ Seller Name [Classification]	(Sold) ['000]	After Tra	de ['000]	Effective Change Date	Stock Name	Buyer/ Seller Name [Classification]	(Sold) ['000]	After Trac	de ['000]
	Hume		Total	Total	% Held		Italiic		Total	Total	% Held
05 SEP 2023 - 06 SEP 2023	3A	MR TEO KWEE HOCK [SSH]	-169	48,606	9.94	05 SEP 2023 - 07 SEP 2023	BPLANT	HIGH QUEST ANSTALT [SSH]	8,165	801,043	35.761
01 SEP 2023 - 04 SEP 2023	3A	MR TEO KWEE HOCK [SSH]	-99	48,775	9.974	05 SEP 2023 - 07 SEP 2023	BPLANT	HIGH QUEST HOLDINGS SDN BHD [SSH]	8,165	801,043	35.761
30 AUG 2023 - 30 AUG 2023	ABMB	EMPLOYEES PROVIDENT FUND BOARD [SSH]	-106	160,796	10.387	05 SEP 2023 - 07 SEP 2023	BPLANT	KUALA LUMPUR KEPONG BERHAD [SSH]	8,165	801,043	35.761
06 SEP 2023 - 06 SEP 2023	ADVPKG	MR PETER LING EE KONG [DIR/CEO]	4	9,201	11.395	05 SEP 2023 - 07 SEP 2023	BPLANT	TAN SRI LEE OI HIAN [SSH]	8,165	801,043	35.761
06 SEP 2023 - 06 SEP 2023	ADVPKG	MR PETER LING EE KONG [SSH]	4	9,201	11.395	05 SEP 2023 - 07 SEP 2023	BPLANT	WAN HIN INVESTMENTS SDN. BERHAD [SSH]	8,165	801,043	35.761
05 SEP 2023 - 05 SEP 2023	AEON	EMPLOYEES PROVIDENT FUND BOARD [SSH]	-108	134,784	9.6	01 SEP 2023 - 04 SEP 2023	BPLANT	ARUSHA ENTERPRISE SDN. BHD. [SSH]	12,135	792,878	35.396
04 SEP 2023 - 04 SEP 2023	AEON	EMPLOYEES PROVIDENT FUND BOARD [SSH]	-1,549	134,892	9.608	01 SEP 2023 - 04 SEP 2023	BPLANT	BATU KAWAN BERHAD [SSH]	12,135	792,878	35.396
01 SEP 2023 - 01 SEP 2023	AEON	EMPLOYEES PROVIDENT FUND BOARD [SSH]	-848	136,441	9.718	01 SEP 2023 - 04 SEP 2023	BPLANT	CUBIC CRYSTAL CORPORATION [SSH]	12,135	792,878	35.396
30 AUG 2023 - 30 AUG 2023	AEON	EMPLOYEES PROVIDENT FUND BOARD [SSH]	-625	137,339	9.782	01 SEP 2023 - 04 SEP 2023	BPLANT	DATO' LEE HAU HIAN [SSH]	12,135	792,878	35.396
07 SEP 2023 - 07 SEP 2023	AIRPORT	KUMPULAN WANG PERSARAAN (DIPERBADANKAN)	126	111832	6.702	01 SEP 2023 - 04 SEP 2023	BPLANT	DI-YI SDN. BHD. [SSH]	12,135	792,878	35.396
		[SSH]				01 SEP 2023 - 04 SEP 2023	BPLANT	GRATEFUL BLESSINGS FOUNDATION [SSH]	12,135	792,878	35.396
05 SEP 2023 - 05 SEP 2023	AIRPORT	EMPLOYEES PROVIDENT FUND BOARD [SSH]	-734	166925	10.004	01 SEP 2023 - 04 SEP 2023	BPLANT	GRATEFUL BLESSINGS INC. [SSH]	12,135	792,878	35.396
06 SEP 2023 - 06 SEP 2023	AIRPORT	KUMPULAN WANG PERSARAAN (DIPERBADANKAN) [SSH]	245	111706	6.694	01 SEP 2023 - 04 SEP 2023	BPLANT	HIGH QUEST ANSTALT [SSH]	12,135	792,878	35.396
04 SEP 2023 - 04 SEP 2023	AIRPORT	EMPLOYEES PROVIDENT FUND BOARD [SSH]	-312	167,659	10.048	01 SEP 2023 - 04 SEP 2023	BPLANT	HIGH QUEST HOLDINGS SDN BHD [SSH]	12,135	792,878	35.396
01 SEP 2023 - 01 SEP 2023	AIRPORT	EMPLOYEES PROVIDENT FUND BOARD [SSH]	-600	167,971	10.048	01 SEP 2023 - 04 SEP 2023	BPLANT	KUALA LUMPUR KEPONG BERHAD [SSH]	12,135	792,878	35.396
						01 SEP 2023 - 04 SEP 2023	BPLANT	TAN SRI LEE OI HIAN [SSH]	12,135	792,878	35.396
04 SEP 2023 - 04 SEP 2023	AIRPORT	KUMPULAN WANG PERSARAAN (DIPERBADANKAN) [SSH]	-740	111,461	6.68	01 SEP 2023 - 04 SEP 2023	BPLANT	WAN HIN INVESTMENTS SDN. BERHAD [SSH]	12,135	792,878	35.396
30 AUG 2023 - 30 AUG 2023	AIRPORT	EMPLOYEES PROVIDENT FUND BOARD [SSH]	-1,217	168,571	10.103	05 SEP 2023 - 05 SEP 2023	BRIGHT	AXEL CONNECTION SDN. BHD. [SSH]	10,400	10,400	5.065
29 AUG 2023 - 29 AUG 2023	AIRPORT	EMPLOYEES PROVIDENT FUND BOARD [SSH]	-329	169,787	10.176	05 SEP 2023 - 05 SEP 2023	BRIGHT	MR LYE JUN FEI [DIR/CEO]	10,400	10,400	5.065
05 SEP 2023 - 05 SEP 2023	ALLIANZ	EMPLOYEES PROVIDENT FUND BOARD [SSH]	-10	12,695	7.133	05 SEP 2023 - 05 SEP 2023	BRIGHT		10,400	10,400	5.065
06 SEP 2023 - 07 SEP 2023	ANCOMNY	MR CHAN THYE SENG [DIR/CEO]	-274	536	0.056			MR LYE JUN FEI [SSH]			
30 AUG 2023 - 01 SEP 2023	APM	DATO' TAN HENG CHEW [DIR/CEO]	30	104,536	53.473	01 SEP 2023 - 01 SEP 2023 05 SEP 2023 - 05 SEP 2023	BSLCORP	CITA REALITI SDN. BHD. [SSH]	2	114,721	5.944
30 AUG 2023 - 01 SEP 2023	APM	DATO TAN HENG CHEW [SSH]	30	96,482	49.353		BURSA	EMPLOYEES PROVIDENT FUND BOARD [SSH]	725	89,974	11.117
06 SEP 2023 - 06 SEP 2023	APOLLO	AMANAHRAYA TRUSTEES BERHAD-AMANAH SAHAM	-100	6,111	7.639	04 SEP 2023 - 04 SEP 2023	BURSA	EMPLOYEES PROVIDENT FUND BOARD [SSH]	120	89,249	11.028
00 SEF 2025 - 00 SEF 2025	AFOLLO	BUMIPUTERA [SSH]	-100	0,111	7.039	01 SEP 2023 - 01 SEP 2023	BURSA	EMPLOYEES PROVIDENT FUND BOARD [SSH]	75	89,129	11.013
05 SEP 2023 - 05 SEP 2023	APOLLO	AMANAHRAYA TRUSTEES BERHAD-AMANAH SAHAM BUMIPUTERA [SSH]	-100	6,211	7.764	30 AUG 2023 - 30 AUG 2023	BURSA	EMPLOYEES PROVIDENT FUND BOARD [SSH]	141	89,054	11.004
01 SEP 2023 - 01 SEP 2023	APOLLO		-271	6,311	7.889	29 AUG 2023 - 29 AUG 2023	BURSA	EMPLOYEES PROVIDENT FUND BOARD [SSH]	303	88,913	10.986
01 SEP 2023 - 01 SEP 2023	APOLLO	AMANAHRAYA TRUSTEES BERHAD-AMANAH SAHAM BUMIPUTERA [SSH]	-2/1	0,311	7.889	06 SEP 2023 - 07 SEP 2023	CAB	MR LOO CHOO GEE [DIR/CEO]	210	5,201	0.742
30 AUG 2023 - 01 SEP 2023	ASTEEL	DATO' SRI VICTOR HII LU THIAN [DIR/CEO]	248	105,483	21.754	05 SEP 2023 - 05 SEP 2023	CAB	MR CHUAH AH BEE [DIR/CEO]	200	320,958	45.763
30 AUG 2023 - 01 SEP 2023	ASTEEL	DATO' SRI VICTOR HII LU THIAN [SSH]	248	70,073	14.451	05 SEP 2023 - 05 SEP 2023	CAB	MR CHUAH AH BEE [SSH]	200	320,958	45.763
30 AUG 2023 - 01 SEP 2023	ASTEEL	DATO' HII NGO SING [SSH]	248	61,101	12.602	04 SEP 2023 - 04 SEP 2023	CAB	MR LOO CHOO GEE [DIR/CEO]	-714	4,992	0.712
30 AUG 2023 - 01 SEP 2023	ASTEEL	DATUK IR MICHAEL HII EE SING [SSH]	248	66,624	13.74	01 SEP 2023 - 01 SEP 2023	CAB	MR LOO CHOO GEE [DIR/CEO]	-871	5,705	0.813
30 AUG 2023 - 01 SEP 2023	ASTEEL	DATUK SERI DR HII WI SING [SSH]	248	88,077	18.165	30 AUG 2023 - 01 SEP 2023	CAB-WB	MR LOO CHOO GEE [DIR/CEO]	-852	1,340	0.573
30 AUG 2023 - 01 SEP 2023	ASTEEL	MR ALEXANDER HII LU KWONG [SSH]	248	61,700	12.725	05 SEP 2023 - 05 SEP 2023	CDB	EMPLOYEES PROVIDENT FUND BOARD [SSH]	689	1,124,726	9.587
30 AUG 2023 - 01 SEP 2023	ASTEEL	MR ARTHUR HII LU CHOON [SSH]	248	60,430	12.463	04 SEP 2023 - 04 SEP 2023	CDB	EMPLOYEES PROVIDENT FUND BOARD [SSH]	76	1,124,036	9.581
30 AUG 2023 - 01 SEP 2023	ASTEEL	MR CHRISTOPHER HII LU MING [DIR/CEO]	248	96,271	19.854	30 AUG 2023 - 30 AUG 2023	CDB	EMPLOYEES PROVIDENT FUND BOARD [SSH]	500	1,123,961	9.581
30 AUG 2023 - 01 SEP 2023	ASTEEL	MR CHRISTOPHER HII LU MING [SSH]	248	60,860	12.551	05 SEP 2023 - 06 SEP 2023	CEPAT	DATIN SERI OOI AH THIN [SSH]	94	120,557	39.02
30 AUG 2023 - 01 SEP 2023	ASTEEL	MR FRANCIS HII LU SHENG [SSH]	248	55,561	11.459	05 SEP 2023 - 06 SEP 2023	CEPAT	DATO' MAH POOI SOO REALTY SDN. BHD. [SSH]	94	120,557	39.02
05 SEP 2023 - 05 SEP 2023	AXIATA	EMPLOYEES PROVIDENT FUND BOARD [SSH]	-140	1,618,603	17.634	05 SEP 2023 - 06 SEP 2023	CEPAT	DATO' SERI MAH KING SENG [DIR/CEO]	94	120,557	39.02
05 SEP 2023 - 05 SEP 2023	BAUTO	EMPLOYEES PROVIDENT FUND BOARD [SSH]	1,136	121,989	10.472	05 SEP 2023 - 06 SEP 2023	CEPAT	DATO' SERI MAH KING SENG [SSH]	94	120,557	39.02
04 SEP 2023 - 04 SEP 2023	BAUTO	EMPLOYEES PROVIDENT FUND BOARD [SSH]	-31	120,854	10.472	05 SEP 2023 - 06 SEP 2023	CEPAT	MHC PLANTATIONS BHD. [SSH]	94	120,557	39.02
	BAUTO		-77	120,885	10.378	05 SEP 2023 - 06 SEP 2023	CEPAT	TAN SRI DR MAH KING THIAN @ MAH KING THIAM	94	120,557	39.02
01 SEP 2023 - 01 SEP 2023		EMPLOYEES PROVIDENT FUND BOARD [SSH]						[DIR/CEO]			
30 AUG 2023 - 30 AUG 2023	BAUTO	EMPLOYEES PROVIDENT FUND BOARD [SSH]	238	120,962	10.384	05 SEP 2023 - 06 SEP 2023	CEPAT	TAN SRI DR MAH KING THIAN @ MAH KING THIAM [SSH]	94	120,557	39.02
30 AUG 2023 - 30 AUG 2023	BAUTO	PRUDENTIAL PLC [SSH]	-580 247	67,711	5.813 10.364	07 SEP 2023 - 07 SEP 2023	CHINHIN	MR CHIAU HAW CHOON [DIR/CEO]	-7,000	768,073	43.408
29 AUG 2023 - 29 AUG 2023		EMPLOYEES PROVIDENT FUND BOARD [SSH]		120,724		04 SEP 2023 - 04 SEP 2023	CHINHIN	DIVINE INVENTIONS SDN BHD [SSH]	-7,000	666,700	37.679
05 SEP 2023 - 05 SEP 2023	BIMB	EMPLOYEES PROVIDENT FUND BOARD [SSH]	300	366,308	16.162	04 SEP 2023 - 04 SEP 2023	CHINHIN	MR CHIAU HAW CHOON [SSH]	-7,000	768,073	43.408
04 SEP 2023 - 04 SEP 2023	BIMB	EMPLOYEES PROVIDENT FUND BOARD [SSH]	1,184	366,008	16.149	04 SEP 2023 - 04 SEP 2023	CHINHIN	PP CHIN HIN REALTY SDN BHD [SSH]	-7,000	666,700	37.679
01 SEP 2023 - 01 SEP 2023	BIMB	EMPLOYEES PROVIDENT FUND BOARD [SSH]	-498	364,824	16.097	05 SEP 2023 - 05 SEP 2023	CIMB	EMPLOYEES PROVIDENT FUND BOARD [SSH]	24,040	1,709,824	16.03
30 AUG 2023 - 30 AUG 2023	BIMB	EMPLOYEES PROVIDENT FUND BOARD [SSH]	-447	365,322	16.119	06 SEP 2023 - 06 SEP 2023	CIMB	KUMPULAN WANG PERSARAAN (DIPERBADANKAN)	573	719,437	6.75
29 AUG 2023 - 29 AUG 2023	BIMB	EMPLOYEES PROVIDENT FUND BOARD [SSH]	100	365,769	16.138			[SSH]			
05 SEP 2023 - 06 SEP 2023	BINACOM	MR NA BON TIAM [SSH]	-760	39,418	10.151	04 SEP 2023 - 04 SEP 2023	CIMB	EMPLOYEES PROVIDENT FUND BOARD [SSH]	6,000	1,685,784	15.81
30 AUG 2023 - 30 AUG 2023	BINACOM	MR NA BON TIAM [SSH]	-1,000	40,178	10.347	05 SEP 2023 - 05 SEP 2023	CIMB	KHAZANAH NASIONAL BERHAD [SSH]	-62,000	2,454,307	23.01
05 SEP 2023 - 05 SEP 2023	BIPORT	EMPLOYEES PROVIDENT FUND BOARD [SSH]	-1	24,145	5.248	05 SEP 2023 - 05 SEP 2023	CIMB	KUMPULAN WANG PERSARAAN (DIPERBADANKAN)	1,298	720,009	6.75
04 SEP 2023 - 04 SEP 2023	BIPORT	EMPLOYEES PROVIDENT FUND BOARD [SSH]	-0.5	24,146	5.25	01.050.000.01.050.000	011.45	[SSH]	4.504	4 470 704	45.75
28 AUG 2023 - 28 AUG 2023	BIPORT	EMPLOYEES PROVIDENT FUND BOARD [SSH]	-5	24,146	5.25	01 SEP 2023 - 01 SEP 2023	CIMB	EMPLOYEES PROVIDENT FUND BOARD [SSH]	6,581	1,679,784	15.75
23 AUG 2023 - 23 AUG 2023	BIPORT	EMPLOYEES PROVIDENT FUND BOARD [SSH]	-100	24,151	5.25	04 SEP 2023 - 04 SEP 2023	CIMB	KUMPULAN WANG PERSARAAN (DIPERBADANKAN) [SSH]	-132	718,711	6.74
05 SEP 2023 - 07 SEP 2023	BPLANT	ARUSHA ENTERPRISE SDN. BHD. [SSH]	8,165	801,043	35.761	01 SEP 2023 - 01 SEP 2023	CIMB	KUMPULAN WANG PERSARAAN (DIPERBADANKAN)	1,367	718,843	6.74
05 SEP 2023 - 07 SEP 2023	BPLANT	BATU KAWAN BERHAD [SSH]	8,165	801,043	35.761			[SSH]			
05 SEP 2023 - 07 SEP 2023	BPLANT	CUBIC CRYSTAL CORPORATION [SSH]	8,165	801,043	35.761	30 AUG 2023 - 30 AUG 2023	CIMB	EMPLOYEES PROVIDENT FUND BOARD [SSH]	704	1,673,204	15.69
05 SEP 2023 - 07 SEP 2023	BPLANT	DATO' LEE HAU HIAN [SSH]	8,165	801,043	35.761	30 AUG 2023 - 30 AUG 2023	CIMB	KUMPULAN WANG PERSARAAN (DIPERBADANKAN) [SSH]	-120	717,477	6.73
05 SEP 2023 - 07 SEP 2023	BPLANT	DI-YI SDN. BHD. [SSH]	8,165	801,043	35.761	29 AUG 2023 - 29 AUG 2023	CIMB	EMPLOYEES PROVIDENT FUND BOARD [SSH]	2,277	1,672,500	15.68
05 SEP 2023 - 07 SEP 2023	BPLANT	GRATEFUL BLESSINGS FOUNDATION [SSH]	8,165	801,043	35.761	28 AUG 2023 - 28 AUG 2023	CIMB	EMPLOYEES PROVIDENT FUND BOARD [SSH]	3,778	1,670,223	15.66
05 SEP 2023 - 07 SEP 2023	BPLANT	GRATEFUL BLESSINGS INC. [SSH]	8,165	801,043	35.761	25 AUG 2023 - 25 AUG 2023	CIMB	EMPLOYEES PROVIDENT FUND BOARD [SSH]	1,796	1,666,446	15.63

**Disclaimer:** The Information in Insider Activity is extracted from <a href="https://www.shareinvestor.com/fundamental/insider\_trades">www.shareinvestor.com/fundamental/insider\_trades</a>. The information on this page is provided as a service to readers. It does not constitute financial advice and/or any investment recommendations. We assume no liability for damages resulting from or arising out of the use of such information. Whilst every effort is made to ensure accuracy, the information presented is not the official record of shareholder filings. Readers are advised to read the original filings on the Bursa Malaysia website at www.bursamalaysia.com



## **INSIDER ACTIVITY**



Notice Period is 3rd Sept – 9th Sept 2023						Notice Period is 3rd Sept – 9th Sept 2023				,	
Effective Change Date	Stock Name	Buyer/ Seller Name [Classification]	Bought / (Sold) ['000] Total	No. of S After Tra Total		Effective Change Date	Stock Name	Buyer/ Seller Name [Classification]	Bought / (Sold) ['000] Total	No. of S After Tra Total	
24 AUG 2023 - 24 AUG 2023	CIMB	EMPLOYEES PROVIDENT FUND BOARD [SSH]	1,340	1,664,650	15.61	30 AUG 2023 - 30 AUG 2023	FFB	EMPLOYEES PROVIDENT FUND BOARD [SSH]	749	160,697	8.585
07 SEP 2023 - 07 SEP 2023	CITAGLB	DATUK TANG VEE MUN [SSH]	-1,400	29,090	6.966	04 SEP 2023 - 04 SEP 2023	FIHB	MR VOON SZE LIN [SSH]	1,730	14,232	10.179
07 SEP 2023 - 07 SEP 2023	CITAGLB	TAN SRI DATO' SRI DR MOHAMAD NORZA BIN ZAKARIA [DIR/CEO]	1,400	144,544	34.614	01 SEP 2023 - 01 SEP 2023	FITTERS	CITA REALITI SDN BHD [SSH]	1	241,471	10.314
07 SEP 2023 - 07 SEP 2023	CITAGLB	TAN SRI DATO' SRI DR MOHAMAD NORZA BIN	1,400	144,544	34.614	01 SEP 2023 - 04 SEP 2023	FRONTKN	MR OOI KENG THYE [SSH]	-1,882	199,473	12.698
		ZAKARIA [SSH]				05 SEP 2023 - 05 SEP 2023	G3	DATUK HAJI KHAN BIN MOHD AKRAM KHAN [SSH]	-180,000	348,675	9.24
07 SEP 2023 - 07 SEP 2023	CLMT	KUMPULAN WANG PERSARAAN (DIPERBADANKAN) [SSH]	252	245,457	9.097	05 SEP 2023 - 05 SEP 2023	G3	DATUK HAJI KHAN BIN MOHD AKRAM KHAN [SSH]	-180,000	348,675	9.24
06 SEP 2023 - 06 SEP 2023	CLMT	KUMPULAN WANG PERSARAAN (DIPERBADANKAN)	407	245,205	9.088	05 SEP 2023 - 05 SEP 2023 05 SEP 2023 - 05 SEP 2023	G3 G3	DATUK WAN KHALIK BIN WAN MUHAMMAD [SSH]  GLOBAL MAN CAPITAL SDN BHD [SSH]	-180,000	348,675 348,675	9.24
04 SEP 2023 - 04 SEP 2023	CLMT	[SSH]  KUMPULAN WANG PERSARAAN (DIPERBADANKAN)	500	244,798	9.073	05 SEP 2023 - 05 SEP 2023 05 SEP 2023 - 05 SEP 2023	GAMUDA	EMPLOYEES PROVIDENT FUND BOARD (EPF BOARD)	-180,000 189	348,675	12.63
04 3EF 2023 - 04 3EF 2023	CLIWIT	[SSH]	300	244,790	9.073		Granobit	[SSH]	103	0-10,023	12.00
30 AUG 2023 - 30 AUG 2023	CLMT	EMPLOYEES PROVIDENT FUND BOARD [SSH]	2,918	381,648	14.145	04 SEP 2023 - 04 SEP 2023	GAMUDA	EMPLOYEES PROVIDENT FUND BOARD (EPF BOARD) [SSH]	4,402	340,340	12.62
01 SEP 2023 - 01 SEP 2023	CLMT	KUMPULAN WANG PERSARAAN (DIPERBADANKAN) [SSH]	56	244,298	9.054	01 SEP 2023 - 01 SEP 2023	GAMUDA	EMPLOYEES PROVIDENT FUND BOARD (EPF BOARD)	86	335,938	12.46
04 SEP 2023 - 04 SEP 2023	стоѕ	ABRDN HOLDINGS LIMITED (FORMERLY KNOWN AS ABERDEEN ASSET MANAGEMENT PLC) [SSH]	476	132,365	5.73	30 AUG 2023 - 30 AUG 2023	GAMUDA	[SSH]  EMPLOYEES PROVIDENT FUND BOARD (EPF BOARD)	-1,000	335,852	12.46
04 SEP 2023 - 04 SEP 2023	CTOS	ABRDN MALAYSIA SDN BHD [SSH]	476	130,647	5.656	30 AUG 2023 - 30 AUG 2023	GAWODA	[SSH]	-1,000	335,652	12.40
04 SEP 2023 - 04 SEP 2023	CTOS	ABRDN PLC [SSH]	476	132,365	5.73	29 AUG 2023 - 29 AUG 2023	GAMUDA	EMPLOYEES PROVIDENT FUND BOARD (EPF BOARD) [SSH]	-1,500	336,852	12.49
01 SEP 2023 - 01 SEP 2023	CTOS	ABRDN HOLDINGS LIMITED (FORMERLY KNOWN AS	1,449	131,889	5.709	05 SEP 2023 - 05 SEP 2023	GASMSIA	EMPLOYEES PROVIDENT FUND BOARD [SSH]	-497	85,449	6.654
		ABERDEEN ASSET MANAGEMENT PLC) [SSH]				04 SEP 2023 - 04 SEP 2023	GASMSIA	EMPLOYEES PROVIDENT FUND BOARD [SSH]	-10	85,946	6.693
01 SEP 2023 - 01 SEP 2023	CTOS	ABRDN MALAYSIA SDN BHD [SSH]	1,449	130,170	5.635	01 SEP 2023 - 01 SEP 2023	GASMSIA	EMPLOYEES PROVIDENT FUND BOARD [SSH]	-20	85,956	6.694
01 SEP 2023 - 01 SEP 2023	CTOS	ABRON PLC [SSH]	1,449	131,889	5.709	30 AUG 2023 - 30 AUG 2023	GASMSIA	EMPLOYEES PROVIDENT FUND BOARD [SSH]	-19	85,976	6.695
04 SEP 2023 - 04 SEP 2023 04 SEP 2023 - 04 SEP 2023	CVIEW	MR WONG CHEE SEAN @ WONG SEAN [DIR/CEO]  MR WONG CHEE SEAN @ WONG SEAN [SSH]	-8,796 -8,796	19,405	19.405 19.405	29 AUG 2023 - 29 AUG 2023	GASMSIA	EMPLOYEES PROVIDENT FUND BOARD [SSH]	-10	85,995	6.697
05 SEP 2023 - 05 SEP 2023	DAYANG	DATIN WONG SIEW HONG [SSH]	-1,000	147,873	12.772	06 SEP 2023 - 06 SEP 2023	GCAP	BAN-SENG PACKAGING SDN BHD [SSH]	1,120	16,320	5.041
05 SEP 2023 - 05 SEP 2023	DAYANG	DATUK LING SUK KIONG [DIR/CEO]	-1,000	147,873	12.773	06 SEP 2023 - 06 SEP 2023	GCAP	MR LEE POH HIN [SSH]	1,120	40,949	12.649
05 SEP 2023 - 05 SEP 2023	DAYANG	DATUK LING SUK KIONG [SSH]	-1,000	147,873	12.773	06 SEP 2023 - 06 SEP 2023	GCAP	MR LEE YEE LONG [SSH]	1,120	38,561	11.911
05 SEP 2023 - 05 SEP 2023	DAYANG	MR JOE LING SIEW LOUNG @ LIN SHOU LONG [DIR/	-1,000	147,873	12.772	06 SEP 2023 - 06 SEP 2023	GENM	DATO INDERA LIM KEONG HUI [DIR/CEO]	-35,376	2,801,273	49.425
0E CED 2022 DE CED 2022	DAYANG	MR TOE LINE SIEW LOUING & LIN SHOULDING ISSUIT	1,000	147.072	10.770	06 SEP 2023 - 06 SEP 2023 06 SEP 2023 - 06 SEP 2023	GENM	DATO INDERA LIM KEONG HUI [SSH]  KIEN HUAT INTERNATIONAL LIMITED [SSH]	-35,376 -35,376	2,801,273	49.425 49.349
05 SEP 2023 - 05 SEP 2023 05 SEP 2023 - 05 SEP 2023	DIALOG	MR JOE LING SIEW LOUNG @ LIN SHOU LONG [SSH]  EMPLOYEES PROVIDENT FUND BOARD [SSH]	-1,000 1,000	147,873 837,998	12.772 14.85	06 SEP 2023 - 06 SEP 2023	GENM	PARKVIEW MANAGEMENT SDN BHD [SSH]	-35,376	2,796,988	49.349
04 SEP 2023 - 04 SEP 2023	DIALOG	EMPLOYEES PROVIDENT FUND BOARD [SSH]	2,000	836,998	14.83	06 SEP 2023 - 06 SEP 2023	GENM	TAN SRI LIM KOK THAY [DIR/CEO]	-35,376	2,796,992	49.349
01 SEP 2023 - 01 SEP 2023	DIALOG	EMPLOYEES PROVIDENT FUND BOARD [SSH]	1,500	834,998	14.8	06 SEP 2023 - 06 SEP 2023	GENM	TAN SRI LIM KOK THAY [SSH]	-35,376	2,796,992	49.349
30 AUG 2023 - 30 AUG 2023	DIALOG	EMPLOYEES PROVIDENT FUND BOARD [SSH]	1,909	833,498	14.77	05 SEP 2023 - 05 SEP 2023	GUH	DATUK SERI KENNETH H'NG BAK TEE [DIR/CEO]	298	6,622	2.354
29 AUG 2023 - 29 AUG 2023	DIALOG	EMPLOYEES PROVIDENT FUND BOARD [SSH]	546	831,589	14.74	22 AUG 2023 - 29 AUG 2023	HEKTAR	HEKTAR BLACK SDN BHD [SSH]	-2,150	127,363	25.534
05 SEP 2023 - 05 SEP 2023	DLADY	CITIGROUP NOMINEES (TEMPATAN) SDN BHD	-6	5,983	9.349	05 SEP 2023 - 05 SEP 2023	HLBANK	EMPLOYEES PROVIDENT FUND BOARD [SSH]	-505	219,156	10.503
29 AUG 2023 - 29 AUG 2023	DLADY	EMPLOYEES PROVIDENT FUND BOARD [SSH]  CITIGROUP NOMINEES (TEMPATAN) SDN BHD	-115	5,989	9.358	04 SEP 2023 - 04 SEP 2023	HLBANK	EMPLOYEES PROVIDENT FUND BOARD [SSH]	135	219,661	10.527
29 AUG 2023 - 29 AUG 2023	DLADY	EMPLOYEES PROVIDENT FUND BOARD [SSH]	-115	5,989	9.358	01 SEP 2023 - 01 SEP 2023	HLBANK	EMPLOYEES PROVIDENT FUND BOARD [SSH]	-133	219,526	10.521
30 AUG 2023 - 30 AUG 2023	DPHARMA	EMPLOYEES PROVIDENT FUND BOARD [SSH]	-125	79,706	8.286	01 SEP 2023 - 01 SEP 2023	HUMEIND	MR HUGO ENRIQUE LOSADA BARRIOLA [DIR/CEO]	10	210	0.041
07 SEP 2023 - 07 SEP 2023	DXN	MISS ONG HUEY MIN [DIR/CEO]	20	140	0.003	05 SEP 2023 - 05 SEP 2023	ICON	DATO' SRI HADIAN BIN HASHIM [DIR/CEO]	2,000	101,216	3.74
05 SEP 2023 - 06 SEP 2023	DXN	MISS ONG HUEY MIN [DIR/CEO]	50	120	0.002	04 SEP 2023 - 04 SEP 2023	IGBB	TAN CHIN NAM SDN BHD ("TCNSB") [SSH]	30	656,966	48.693
06 SEP 2023 - 06 SEP 2023	E&O	DATUK TEE ENG HO [DIR/CEO]	100,000	837,870	50.23	01 SEP 2023 - 04 SEP 2023	IGBCR	TAN CHIN NAM SENDIRIAN BERHAD ("TCNSB") [SSH]	107	1,650,173	70.004
06 SEP 2023 - 06 SEP 2023	E&O E&O	DATUK TEE ENG HO [SSH]	100,000	837,586	50.21	05 SEP 2023 - 05 SEP 2023 01 SEP 2023 - 01 SEP 2023	IHH	EMPLOYEES PROVIDENT FUND BOARD [SSH]  EMPLOYEES PROVIDENT FUND BOARD [SSH]	1,426 3,721	929,109 927,683	10.55
06 SEP 2023 - 06 SEP 2023	E&U	KERJAYA PROSPEK DEVELOPMENT (M) SDN BHD [SSH]	100,000	114,928	6.89	30 AUG 2023 - 30 AUG 2023	IHH	EMPLOYEES PROVIDENT FUND BOARD [SSH]	3,000	924,062	10.492
06 SEP 2023 - 06 SEP 2023	E&O	MR TEE ENG SENG [DIR/CEO]	100,000	837,586	50.21	05 SEP 2023 - 05 SEP 2023	IJM	EMPLOYEES PROVIDENT FUND BOARD [SSH]	200	586,981	16.741
06 SEP 2023 - 06 SEP 2023	E&O	MR TEE ENG SENG [SSH]	100,000	837,586	50.21	04 SEP 2023 - 04 SEP 2023	IJM	URUSHARTA JAMAAH SDN BHD [SSH]	-300	177,024	5.049
06 SEP 2023 - 06 SEP 2023	E&O	KUMPULAN WANG PERSARAAN (DIPERBADANKAN) [SSH]	1,289	102,444	6.14	01 SEP 2023 - 01 SEP 2023	IJM	EMPLOYEES PROVIDENT FUND BOARD [SSH]	800	586,781	16.736
04 SEP 2023 - 04 SEP 2023	E&O	DATO' SERI THAM KA HON [SSH]	-20	81,302	5.22	01 SEP 2023 - 01 SEP 2023	IJM	URUSHARTA JAMAAH SDN BHD [SSH]	-2,000	177,324	5.057
01 SEP 2023 - 01 SEP 2023	E&O	DATO' SERI THAM KA HON [SSH]	-18,045	81,322	5.22	04 SEP 2023 - 04 SEP 2023	IJM	KUMPULAN WANG PERSARAAN (DIPERBADANKAN) [SSH]	495	310,998	8.87
06 SEP 2023 - 06 SEP 2023	E&O-LC	DATUK TEE ENG HO [DIR/CEO]	100,000	605,624	69.5	30 AUG 2023 - 30 AUG 2023	IJM	EMPLOYEES PROVIDENT FUND BOARD [SSH]	1,924	585,981	16.713
06 SEP 2023 - 06 SEP 2023	E&O-LC	MR TEE ENG SENG [DIR/CEO]	100,000	600,391	68.9	30 AUG 2023 - 30 AUG 2023	IJM	URUSHARTA JAMAAH SDN BHD [SSH]	-4,202	179,324	5.115
01 SEP 2023 - 01 SEP 2023	EITA	MISS FU JIA LIK [DIR/CEO]	-14,334	14,334	16.561	01 SEP 2023 - 01 SEP 2023	IJM	KUMPULAN WANG PERSARAAN (DIPERBADANKAN) [SSH]	2,000	310,503	8.856
01 SEP 2023 - 01 SEP 2023	EITA	MISS FU JIA LIK [DIR/CEO]	-43,003	43,045	16.548	29 AUG 2023 - 29 AUG 2023	IJM	URUSHARTA JAMAAH SDN BHD [SSH]	-11,749	183,526	5.234
01 SEP 2023 - 01 SEP 2023	EITA	MISS FU JIA LIK [SSH]	43,003	43,045	16.548	07 SEP 2023 - 07 SEP 2023	INARI	KUMPULAN WANG PERSARAAN (DIPERBADANKAN) [SSH]	17	355,818	9.512
01 SEP 2023 - 01 SEP 2023 01 SEP 2023 - 01 SEP 2023	EITA	MISS FU JIA WEN [SSH]  MR FU MUN WIN [DIR/CEO]	-43,003 -43,003	43,003	16.532 16.532	05 SEP 2023 - 05 SEP 2023 06 SEP 2023 - 06 SEP 2023	INARI	EMPLOYEES PROVIDENT FUND BOARD [SSH]	414	375,816	9.512
01 SEP 2023 - 01 SEP 2023	EITA	MR FU MUN WIN [DIR/CEO]	-14,334	14,334	16.561	06 SEP 2023 - 06 SEP 2023	INARI	KUMPULAN WANG PERSARAAN (DIPERBADANKAN) [SSH]  MR MAI MANG LEE [DIR/CEO]	864	355,801 15,148	0.404
01 SEP 2023 - 01 SEP 2023	EITA	MR FU MUN WIN [SSH]	43,003	43,003	16.532	04 SEP 2023 - 04 SEP 2023	INARI	EMPLOYEES PROVIDENT FUND BOARD [SSH]	-100	375,773	10.046
30 AUG 2023 - 30 AUG 2023	EITA	MADAM LEE PEK SEE [SSH]	-2,197	51,922	19.961	01 SEP 2023 - 01 SEP 2023	INARI	EMPLOYEES PROVIDENT FUND BOARD [SSH]	-300	375,873	10.051
30 AUG 2023 - 30 AUG 2023	EITA	MR FU WING HOONG (DECEASED) [SSH]	-2,197	51,964	19.978	30 AUG 2023 - 30 AUG 2023	INARI	EMPLOYEES PROVIDENT FUND BOARD [SSH]	-303	376,174	10.059
01 SEP 2023 - 01 SEP 2023	ENGTEX	NKG RESOURCES SDN BHD [SSH]	123	24,392	5.526	01 SEP 2023 - 01 SEP 2023	INARI	KUMPULAN WANG PERSARAAN (DIPERBADANKAN) [SSH]	-250	355,387	9.503
01 SEP 2023 - 01 SEP 2023	ENGTEX	PUAN SRI DATIN YAP SENG KUAN [DIR/CEO]	123	133,870	30.33	01 SEP 2023 - 01 SEP 2023	INGENIEU	MADAM CHAN SWEE YING [DIR/CEO]	73,433	187,033	12.991
01 SEP 2023 - 01 SEP 2023	ENGTEX	PUAN SRI DATIN YAP SENG KUAN [SSH]	123	133,870	30.33	01 SEP 2023 - 01 SEP 2023	INGENIEU	MADAM CHAN SWEE YING [SSH]	73,433	187,033	12.991
01 SEP 2023 - 01 SEP 2023	ENGTEX	TAN SRI DATO' NG HOOK [DIR/CEO]	123	133,870	30.33	01 SEP 2023 - 01 SEP 2023	INGENIEU	MADAM CHAN SWEE YING [DIR/CEO]	73,433	187,033	12.991
01 SEP 2023 - 01 SEP 2023	ENGTEX	TAN SRI DATO' NG HOOK [SSH]	123	133,870	30.33	01 SEP 2023 - 01 SEP 2023	INGENIEU	MADAM CHAN SWEE YING [SSH]	73,433	187,033	12.991
07 SEP 2023 - 07 SEP 2023	EWINT	TAN SRI DATO' SRI LIEW KEE SIN [DIR/CEO]	-5,500	284,451	11.853	04 SEP 2023 - 04 SEP 2023	IOICORP	EMPLOYEES PROVIDENT FUND BOARD [SSH]	-146	679,286	10.95
07 SEP 2023 - 07 SEP 2023 05 SEP 2023 - 05 SEP 2023	F&N	TAN SRI DATO' SRI LIEW KEE SIN [SSH]  EMPLOYEES PROVIDENT FUND BOARD [SSH]	-5,500 111	284,451 42,080	11.853	01 SEP 2023 - 01 SEP 2023	IOICORP	EMPLOYEES PROVIDENT FUND BOARD [SSH]	-502	679,432	10.952
04 SEP 2023 - 04 SEP 2023	F&N	EMPLOYEES PROVIDENT FUND BOARD [SSH]	50	41,969	11.443	30 AUG 2023 - 30 AUG 2023 29 AUG 2023 - 29 SEP 2023	IOICORP	EMPLOYEES PROVIDENT FUND BOARD [SSH]  EMPLOYEES PROVIDENT FUND BOARD [SSH]	-723	679,934 679,819	10.96
01 SEP 2023 - 01 SEP 2023	F&N	EMPLOYEES PROVIDENT FUND BOARD [SSH]	-74	41,920	11.429	04 SEP 2023 - 04 SEP 2023	IOICORP	MISS LEE YOKE HAR [DIR/CEO]	11	7050	0.128
30 AUG 2023 - 30 AUG 2023	F&N	EMPLOYEES PROVIDENT FUND BOARD [SSH]	49	41,994	11.449	04 SEP 2023 - 04 SEP 2023	JIANKUN	MADAM TEH HOOI TYUG [SSH]	-250	21,022	5.831
29 AUG 2023 - 29 AUG 2023	F&N	EMPLOYEES PROVIDENT FUND BOARD [SSH]	-138	41,945	11.436	05 SEP 2023 - 06 SEP 2023	JTIASA	GENINE CHAIN LIMITED [SSH]	-3,718	81,055	8.374
04 SEP 2023 - 04 SEP 2023	FAJAR	TAN SRI DATUK TA KIN YAN [SSH]	350	90,392	12.189	05 SEP 2023 - 06 SEP 2023	JTIASA	MR CHANG MENG [SSH]	-3,718	81,055	8.374
04 SEP 2023 - 04 SEP 2023	FFB	EMPLOYEES PROVIDENT FUND BOARD [SSH]	27	159,899	8.542	05 SEP 2023 - 06 SEP 2023	JTIASA	MR HO CHEUNG CHOI [SSH]	-3,718	81,055	8.374
04 SEP 2023 - 04 SEP 2023	FFB	ABRDN HOLDINGS LIMITED (FORMERLY KNOWN AS ABERDEEN ASSET MANAGEMENT PLC) [SSH]	78	101,244	5.409	25 AUG 2023 - 04 SEP 2023	JTIASA	GENINE CHAIN LIMITED [SSH]	-6,282	84,773	8.758
04 SEP 2023 - 04 SEP 2023	FFB	ABRDN MALAYSIA SDN. BHD. [SSH]	51	99,966	5.34	25 AUG 2023 - 04 SEP 2023	JTIASA	MR CHANG MENG [SSH]	-6,282	84,773	8.758
04 SEP 2023 - 04 SEP 2023	FFB	ABRDN PLC [SSH]	78	101,244	5.409	25 AUG 2023 - 04 SEP 2023	JTIASA	MR HO CHEUNG CHOI [SSH]	-6,282	84,773	8.758
01 SEP 2023 - 01 SEP 2023	FFB	EMPLOYEES PROVIDENT FUND BOARD [SSH]	582	160,878	8.594	01 SEP 2023 - 01 SEP 2023	KAREX	MR CHEW FOOK AUN [DIR/CEO]	150	150	0.014
01 SEP 2023 - 01 SEP 2023	FFB	ABRDN HOLDINGS LIMITED (FORMERLY KNOWN AS	1,521	101,166	5.404	05 SEP 2023 - 06 SEP 2023	KFIMA	BHR ENTERPRISE SDN BHD [SSH]	4	150,299	53.254
01.050.000.01.050	FFD	ABERDEEN ASSET MANAGEMENT PLC) [SSH]	1.457	00.015	E 000	05 SEP 2023 - 06 SEP 2023	KFIMA	DATIN ROZILAWATI BINTI HAJI BASIR [DIR/CEO]	4	171,088	60.619
01 SEP 2023 - 01 SEP 2023 01 SEP 2023 - 01 SEP 2023	FFB	ABRDN MALAYSIA SDN. BHD. [SSH]  ABRDN PLC [SSH]	1,457	99,915	5.338	05 SEP 2023 - 06 SEP 2023	KEIMA	DR ROSHAYATI BINTI BASIR [SSH]	4	171,088	60.62
01 3LF 2023 - 01 SEP 2023	110	ADRUM T EO [OOFI]	1,021	101,100	5.404	05 SEP 2023 - 06 SEP 2023	KFIMA	PUAN ROZANA ZETI BINTI BASIR [DIR/CEO]	4	171,088	60.62



Notice Period is 3rd Sep	t – 9th Sept 2	2023				Notice Period is 3rd Sep	t – 9th Sept 2	2023	1	ı	
Effective Change Date	Stock Name	Buyer/ Seller Name [Classification]	Bought / (Sold) ['000] Total	No. of Sha Trade   Total		Effective Change Date	Stock Name	Buyer/ Seller Name [Classification]	Bought / (Sold) ['000] Total	No. of Sha Trade Total	
05 SEP 2023 - 06 SEP 2023	KFIMA	PUAN ROZANA ZETI BINTI BASIR [SSH]	4	171,088	60.62	30 AUG 2023 - 30 AUG 2023	NESTLE	EMPLOYEES PROVIDENT FUND BOARD [SSH]	-38	21,529	9.181
30 AUG 2023 - 04 SEP 2023	KFIMA	BHR ENTERPRISE SDN BHD [SSH]	10	150,295	53.252	29 SEP 2023 - 29 SEP 2023	NESTLE	EMPLOYEES PROVIDENT FUND BOARD [SSH]	14	21,566	9.197
30 AUG 2023 - 04 SEP 2023	KFIMA	DATIN ROZILAWATI BINTI HAJI BASIR [DIR/CEO]	10	171,084	60.618	01 SEP 2023 - 04 SEP 2023	NOVAMSC	MR 00I KENG THYE [SSH]	4,959	189,748	15.977
30 AUG 2023 - 04 SEP 2023	KFIMA	DR ROSHAYATI BINTI BASIR [SSH]	10	171,084	60.619	06 SEP 2023 - 06 SEP 2023	OCB	MR CHEONG POOI LEONG [SSH]	3,000	7,201	7.001
30 AUG 2023 - 04 SEP 2023	KFIMA	PUAN ROZANA ZETI BINTI BASIR [DIR/CEO]	10	171,084	60.619	05 SEP 2023 - 05 SEP 2023	орсом	T & J ASSETS HOLDINGS SDN. BHD. [SSH]	-12,838	77,027	20.058
30 AUG 2023 - 04 SEP 2023	KFIMA	PUAN ROZANA ZETI BINTI BASIR [SSH]	10	171,084	60.619	05 SEP 2023 - 05 SEP 2023	ORIENT	EMPLOYEES PROVIDENT FUND BOARD [SSH]	-50	51,159	8.247
07 SEP 2023 - 07 SEP 2023	KIMLUN	MR PANG TIN @ PANG YON TIN [DIR/CEO]	100	163,207	46.187	04 SEP 2023 - 04 SEP 2023	ORIENT	EMPLOYEES PROVIDENT FUND BOARD [SSH]	-102	51,209	8.255
01 SEP 2023 - 01 SEP 2023	KLCC	EMPLOYEES PROVIDENT FUND BOARD [SSH]	300	183,623	10.171	01 SEP 2023 - 01 SEP 2023	ORIENT	EMPLOYEES PROVIDENT FUND BOARD [SSH]	-397	51,312	8.271
01 SEP 2023 - 01 SEP 2023	KLCC	EMPLOYEES PROVIDENT FUND BOARD [SSH]	300	183,623	10.171	30 AUG 2023 - 30 AUG 2023	ORIENT	EMPLOYEES PROVIDENT FUND BOARD [SSH]	-231	51,708	8.335
05 SEP 2023 - 05 SEP 2023	KLK	EMPLOYEES PROVIDENT FUND BOARD [SSH]	-302	115,985	10.755	29 AUG 2023 - 29 AUG 2023	ORIENT	EMPLOYEES PROVIDENT FUND BOARD [SSH]	-133	51,940	8.372
04 SEP 2023 - 04 SEP 2023	KLK	EMPLOYEES PROVIDENT FUND BOARD [SSH]	-61	116,286	10.783	06 SEP 2023 - 07 SEP 2023	OSKVI	OSK EQUITY HOLDINGS SDN. BHD. [SSH]	55	128,938	65.636
30 AUG 2023 - 30 AUG 2023	KLK	EMPLOYEES PROVIDENT FUND BOARD [SSH]	-215	116,347	10.789	06 SEP 2023 - 07 SEP 2023	OSKVI	TAN SRI ONG LEONG HUAT @ WONG JOO HWA [DIR/CEO]	55	132,174	67.283
29 AUG 2023 - 29 AUG 2023	KLK	EMPLOYEES PROVIDENT FUND BOARD [SSH]	-700	116,562	10.808	06 SEP 2023 - 07 SEP 2023	OSKVI	TAN SRI ONG LEONG HUAT @ WONG JOO HWA	55	129,401	65.872
05 SEP 2023 - 05 SEP 2023	KOSSAN	ABRDN HOLDINGS LIMITED (FORMERLY KNOWN AS ABERDEEN ASSET MANAGEMENT PLC) [SSH]	475	148,267	5.811			[SSH]			
05 SEP 2023 - 05 SEP 2023	KOSSAN	ABRDN MALAYSIA SDN BHD [SSH]	475	145,862	5.716	28 AUG 2023 - 28 AUG 2023	OVERSEA	MR TAY BEN SENG BENSON [DIR/CEO]	1,100	2200	0.097
05 SEP 2023 - 05 SEP 2023	KOSSAN	ABRDN PLC [SSH]	475	148,267	5.811	04 SEP 2023 - 04 SEP 2023	PADINI	EMPLOYEES PROVIDENT FUND BOARD [SSH]	180	35,455	5.389
04 SEP 2023 - 04 SEP 2023	KOSSAN	ABRDN HOLDINGS LIMITED (FORMERLY KNOWN	860	147,793	5.792	01 SEP 2023 - 01 SEP 2023	PADINI	EMPLOYEES PROVIDENT FUND BOARD [SSH]	174	35,275	5.362
		AS ABERDEEN ASSET MANAGEMENT PLC) [SSH]				30 AUG 2023 - 30 AUG 2023	PADINI	EMPLOYEES PROVIDENT FUND BOARD [SSH]	212	35,100	5.335
04 SEP 2023 - 04 SEP 2023	KOSSAN	ABRDN MALAYSIA SDN BHD [SSH]	860	145,388	5.698	29 AUG 2023 - 29 AUG 2023	PADINI	EMPLOYEES PROVIDENT FUND BOARD [SSH]	75	34,888	5.303
04 SEP 2023 - 04 SEP 2023	KOSSAN	ABRDN PLC [SSH]	860	147,793	5.792	01 SEP 2023 - 01 SEP 2023	PARLO	DATUK CHONG LOONG MEN [DIR/CEO]	7,000	39,432	6.559
01 SEP 2023 - 01 SEP 2023	KOSSAN	ABRDN HOLDINGS LIMITED (FORMERLY KNOWN AS ABERDEEN ASSET MANAGEMENT PLC) [SSH]	522	146,932	5.758	01 SEP 2023 - 01 SEP 2023	PARLO	DATUK CHONG LOONG MEN [SSH]	7,000	39,432	6.559
01 SEP 2023 - 01 SEP 2023	KOSSAN	ABRDN MALAYSIA SDN BHD [SSH]	522	144,528	5.664	05 SEP 2023 - 05 SEP 2023	PBBANK	EMPLOYEES PROVIDENT FUND BOARD [SSH]	6,592	2,974,752	15.33
01 SEP 2023 - 01 SEP 2023	KOSSAN	ABRDN PLC [SSH]	522	146,932	5.758	04 SEP 2023 - 04 SEP 2023	PBBANK	EMPLOYEES PROVIDENT FUND BOARD [SSH]	11,382	2,968,160	15.29
05 SEP 2023 - 07 SEP 2023	LAYHONG	DATO' YAP HOONG CHAI [DIR/CEO]	-200	283,459	38.288	01 SEP 2023 - 01 SEP 2023	PBBANK	EMPLOYEES PROVIDENT FUND BOARD [SSH]	10,970 -1,225	2,956,779	15.23
01 SEP 2023 - 01 SEP 2023	LBS	TAN SRI DATO' SRI IR. LIM HOCK SAN JP [DIR/CEO]	100	608,722	39.517	30 AUG 2023 - 30 AUG 2023 29 AUG 2023 - 29 AUG 2023	PBBANK	EMPLOYEES PROVIDENT FUND BOARD [SSH]  EMPLOYEES PROVIDENT FUND BOARD [SSH]	-1,225 1,659	2,945,809 2947034	15.18
01 SEP 2023 - 01 SEP 2023	LBS	TAN SRI DATO' SRI IR. LIM HOCK SAN JP [SSH]	100	603,969	39.208		PCHEM	EMPLOYEES PROVIDENT FUND BOARD ("EPF	622	934080	11.676
07 SEP 2023 - 07 SEP 2023	MAGNI	MR TAN POAY SENG [DIR/CEO]	55	118,388	27.31	05 SEP 2023 - 05 SEP 2023	FONEIVI	BOARD") [SSH]	UZZ	934000	11.076
04 SEP 2023 - 05 SEP 2023	MAGNI	MR TAN POAY SENG [DIR/CEO]	91	118,333	27.3	04 SEP 2023 - 04 SEP 2023	PCHEM	EMPLOYEES PROVIDENT FUND BOARD ("EPF BOARD") [SSH]	998	933458	11.668
30 AUG 2023 - 30 AUG 2023	MALAKOF	EMPLOYEES PROVIDENT FUND BOARD [SSH]	-762	494,912	10.127	01 SEP 2023 - 01 SEP 2023	PCHEM	EMPLOYEES PROVIDENT FUND BOARD ("EPF	1,526	933,492	11.669
29 AUG 2023 - 29 AUG 2023	MALAKOF	EMPLOYEES PROVIDENT FUND BOARD [SSH]	-3,969	495,674	10.142	01 3EF 2023 - 01 3EF 2023	FOREIVI	BOARD") [SSH]	1,320	933,492	11.009
04 SEP 2023 - 04 SEP 2023	MATANG	HUAREN HOLDINGS SDN BHD [SSH]	1,000	396,842	16.61	30 AUG 2023 - 30 AUG 2023	PCHEM	EMPLOYEES PROVIDENT FUND BOARD ("EPF BOARD") [SSH]	4,869	933,151	11.664
04 SEP 2023 - 04 SEP 2023	MATANG	MALAYSIAN CHINESE ASSOCIATION [SSH]	1,000	418,660	17.523	29 AUG 2023 - 29 AUG 2023	PCHEM	EMPLOYEES PROVIDENT FUND BOARD ("EPF	1,135	929,478	11.618
30 AUG 2023 - 30 AUG 2023	MATANG	HUAREN HOLDINGS SDN BHD [SSH]	1,184	395,842	16.568	27/100/2020/207/100/2020	1 OTILIVI	BOARD") [SSH]	1,100	323,470	11.010
30 AUG 2023 - 30 AUG 2023	MATANG	MALAYSIAN CHINESE ASSOCIATION [SSH]	1,184	417,660	17.481	07 SEP 2023 - 07 SEP 2023	PENTA	KUMPULAN WANG PERSARAAN (DIPERBADANKAN) [SSH]	-150	36,419	5.12
05 SEP 2023 - 05 SEP 2023	MATRIX	EMPLOYEES PROVIDENT FUND BOARD [SSH]	-6,236	58,504	4.675	04 SEP 2023 - 04 SEP 2023	PENTA	EMPLOYEES PROVIDENT FUND BOARD [SSH]	-100	51,700	7.268
04 SEP 2023 - 04 SEP 2023	MATRIX	EMPLOYEES PROVIDENT FUND BOARD [SSH]	-2,266	64,741	5.174	05 SEP 2023 - 05 SEP 2023	PENTA	KUMPULAN WANG PERSARAAN	-100	36,569	5.141
01 SEP 2023 - 01 SEP 2023	MATRIX	EMPLOYEES PROVIDENT FUND BOARD [SSH]	-5,482	67,007	5.355			(DIPERBADANKAN) [SSH]		00,000	5
30 AUG 2023 - 30 AUG 2023	MATRIX	EMPLOYEES PROVIDENT FUND BOARD [SSH]	-3,000	72,489	5.793	01 SEP 2023 - 01 SEP 2023	PENTA	EMPLOYEES PROVIDENT FUND BOARD [SSH]	-51	51,799	7.282
30 AUG 2023 - 30 AUG 2023	MAXIS	EMPLOYEES PROVIDENT FUND BOARD ('EPF BOARD') [SSH]	-1,429	879,417	11.228	30 AUG 2023 - 30 AUG 2023	PENTA	EMPLOYEES PROVIDENT FUND BOARD [SSH]	-17	51,850	7.289
29 AUG 2023 - 29 AUG 2023	MAXIS	EMPLOYEES PROVIDENT FUND BOARD	-228	880,847	11.246	06 SEP 2023 - 06 SEP 2023	PERTAMA	ENCIK SABRI BIN AB RAHMAN [DIR/CEO]	-7,534	56,826	12.968
2771002020		('EPF BOARD') [SSH]		000,017		06 SEP 2023 - 06 SEP 2023	PERTAMA	ENCIK SABRI BIN AB RAHMAN [SSH]	-7,534	56,826	12.968
05 SEP 2023 - 05 SEP 2023	MAYBANK	EMPLOYEES PROVIDENT FUND BOARD [SSH]	3,277	1,584,730	13.147	05 SEP 2023 - 05 SEP 2023	PERTAMA	CGS INTERNATIONAL HOLDINGS LIMITED [SSH]	13,250	33,250	7.588
05 SEP 2023 - 05 SEP 2023	MAYBANK	AMANAHRAYA TRUSTEES BERHAD - AMANAH SAHAM BUMIPUTERA [SSH]	5,000	3,802,074	31.542	05 SEP 2023 - 05 SEP 2023	PERTAMA	CGS-CIMB HOLDINGS SDN. BHD. [SSH]	13,250	33,250	7.588
04 SEP 2023 - 04 SEP 2023	MAYBANK	EMPLOYEES PROVIDENT FUND BOARD [SSH]	2,450	1,581,453	13.12	05 SEP 2023 - 05 SEP 2023	PERTAMA	CGS-CIMB SECURITIES SDN. BHD. [SSH]	13,250	33,250	7.588
01 SEP 2023 - 01 SEP 2023	MAYBANK	EMPLOYEES PROVIDENT FUND BOARD [SSH]	5,211	1,579,003	13.099	04 SEP 2023 - 04 SEP 2023	PETDAG	EMPLOYEES PROVIDENT FUND BOARD ("EPF BOARD") [SSH]	-224	120,820	12.162
01 SEP 2023 - 01 SEP 2023	MAYBANK	PERMODALAN NASIONAL BERHAD [SSH]	-1,702	817,121	6.779	01 SEP 2023 - 01 SEP 2023	PETDAG	EMPLOYEES PROVIDENT FUND BOARD ("EPF	-225	120,984	12.178
01 SEP 2023 - 01 SEP 2023	MAYBANK	YAYASAN PELABURAN BUMIPUTRA [SSH]	-1,702	817,121	6.779			BOARD") [SSH]			
30 AUG 2023 - 30 AUG 2023	MAYBANK	EMPLOYEES PROVIDENT FUND BOARD [SSH]	-1,000	1,573,792	13.056	30 AUG 2023 - 30 AUG 2023	PETDAG	EMPLOYEES PROVIDENT FUND BOARD ("EPF BOARD") [SSH]	-190	123,211	12.402
30 AUG 2023 - 30 AUG 2023	MAYBANK	PERMODALAN NASIONAL BERHAD [SSH]	-3,298	818,822	6.793	05 SEP 2023 - 05 SEP 2023	PETGAS	EMPLOYEES PROVIDENT FUND BOARD [SSH]	114	282,141	14.259
30 AUG 2023 - 30 AUG 2023	MAYBANK	YAYASAN PELABURAN BUMIPUTRA [SSH]	-3,298	818,822	6.793	04 SEP 2023 - 04 SEP 2023	PETGAS	EMPLOYEES PROVIDENT FUND BOARD [SSH]	-4	282027	14.253
29 AUG 2023 - 29 AUG 2023	MAYBANK	EMPLOYEES PROVIDENT FUND BOARD [SSH]	3,144	1,574,792	13.064	01 SEP 2023 - 01 SEP 2023	PETGAS	EMPLOYEES PROVIDENT FUND BOARD [SSH]	-246	282031	14.253
05 SEP 2023 - 05 SEP 2023	MBMR	EMPLOYEES PROVIDENT FUND BOARD [SSH]	1,516	26,073	6.67	30 AUG 2023 - 30 AUG 2023	PETGAS	EMPLOYEES PROVIDENT FUND BOARD [SSH]	194	282277	14.266
04 SEP 2023 - 04 SEP 2023	MBMR	EMPLOYEES PROVIDENT FUND BOARD [SSH]	-958	24,555	6.282	29 AUG 2023 - 29 AUG 2023	PETGAS	EMPLOYEES PROVIDENT FUND BOARD [SSH]	-23	282082	14.256
01 SEP 2023 - 01 SEP 2023	MBMR	EMPLOYEES PROVIDENT FUND BOARD [SSH]	736	25,512	6.527	05 SEP 2023 - 05 SEP 2023	PMETAL	MR KOON POH KONG [DIR/CEO]	-12,000	171562	2.082
30 AUG 2023 - 30 AUG 2023	MBMR	EMPLOYEES PROVIDENT FUND BOARD [SSH]	2,353	24,777	6.339	05 SEP 2023 - 05 SEP 2023	PPB	EMPLOYEES PROVIDENT FUND BOARD [SSH]	111	144092	10.129
29 AUG 2023 - 29 AUG 2023	MBMR	EMPLOYEES PROVIDENT FUND BOARD [SSH]	-135	22,423	5.737	04 SEP 2023 - 04 SEP 2023	PPB	EMPLOYEES PROVIDENT FUND BOARD [SSH]	-53	143981	10.121
01 SEP 2023 - 01 SEP 2023	MBRIGHT	DATO' LEE WAI MUN DIMP. JP. [DIR/CEO]	5,100	1,291,670	54.991	01 SEP 2023 - 01 SEP 2023	PPB	EMPLOYEES PROVIDENT FUND BOARD [SSH]	-1,491	144014	10.123
01 SEP 2023 - 01 SEP 2023	MBRIGHT	DATO' LEE WAI MUN DIMP. JP. [SSH]	5,100	1,291,670	54.991	30 AUG 2023 - 30 AUG 2023	PPB	EMPLOYEES PROVIDENT FUND BOARD [SSH]	-15	145505	10.228
01 SEP 2023 - 01 SEP 2023	MBRIGHT	LEADING VENTURES SDN. BHD. [SSH]	5,100	1,291,670	54.991	29 AUG 2023 - 29 AUG 2023	PPB	EMPLOYEES PROVIDENT FUND BOARD [SSH]	-300	145520	10.229
01 SEP 2023 - 01 SEP 2023	MFLOUR	MR AZHARI ARSHAD [DIR/CEO]	35	31,840	3.12	28 AUG 2023 - 28 AUG 2023	PPB	EMPLOYEES PROVIDENT FUND BOARD [SSH]	-21	145820	10.25
05 SEP 2023 - 05 SEP 2023	MISC	EMPLOYEES PROVIDENT FUND BOARD [SSH]	174	575,249	12.887	01 SEP 2023 - 01 SEP 2023	PPJACK	MADAM LEE KOOI LAN [SSH]	1,100	370399	48.216
04 SEP 2023 - 04 SEP 2023	MISC	EMPLOYEES PROVIDENT FUND BOARD [SSH]	-148	575,075	12.883	01 SEP 2023 - 01 SEP 2023	PPJACK	MR LIM BOON HUA [DIR/CEO]	1,100	370399	48.216
01 SEP 2023 - 01 SEP 2023	MISC	EMPLOYEES PROVIDENT FUND BOARD [SSH]	-3,000	575,223	12.887	01 SEP 2023 - 01 SEP 2023	PPJACK	MR LIM BOON HUA [SSH]	1,100	370399	48.216
30 AUG 2023 - 30 AUG 2023	MISC	EMPLOYEES PROVIDENT FUND BOARD [SSH]	-1,559	578,223	12.954	07 SEP 2023 - 07 SEP 2023	PTRANS	DATIN SRI LIM SOW KENG [SSH]	-3,571	216922	29.673
29 AUG 2023 - 29 AUG 2023	MISC	EMPLOYEES PROVIDENT FUND BOARD [SSH]	-336	579,782	12.989	07 SEP 2023 - 07 SEP 2023	PTRANS	DATO' SRI CHEONG KONG FITT [DIR/CEO]	-3,571	216922	29.673
01 SEP 2023 - 01 SEP 2023	MRCB	LEMBAGA TABUNG HAJI [SSH]	-1,000	248,688	5.567	07 SEP 2023 - 07 SEP 2023	PTRANS	DATO' SRI CHEONG KONG FITT [SSH]	-3,571	216922	29.673
05 SEP 2023 - 05 SEP 2023	MRDIY	MR TAN YU YEH [DIR/CEO]	300	4,876,081	51.654	04 SEP 2023 - 04 SEP 2023	PWF	MISS OOI KI WEI [DIR/CEO]	18	1607	0.72
05 SEP 2023 - 05 SEP 2023	MRDIY	MR TAN YU YEH [SSH]	300	4,876,081	51.654	01 SEP 2023 - 01 SEP 2023	PWF	MISS OOI KI WEI [DIR/CEO]	10	1589	0.72
01 SEP 2023 - 01 SEP 2023	MSTGOLF	ALL SPORTZ SDN BHD [SSH]	685	434,072	52.88	05 SEP 2023 - 05 SEP 2023	PWROOT	KUMPULAN WANG PERSARAAN	-10	28392	6.135
01 SEP 2023 - 01 SEP 2023	MSTGOLF	MR LOW KOK POH [DIR/CEO]	805	463,962	56.521	0E CED 2022 OF OFF 2222	DOTRUG	(DIPERBADANKAN) [SSH]	200	205400	26.000
01 SEP 2023 - 01 SEP 2023	MSTGOLF	MR LOW KOK POH [SSH]	805	463,962	56.521	05 SEP 2023 - 05 SEP 2023	RGTBHD	DATUK LIM SEAT HOE [DIR/CEO]	200	285400	26.989
01 SEP 2023 - 01 SEP 2023	MSTGOLF	MR NG YAP SIO [DIR/CEO]	795	496,339	60.466	05 SEP 2023 - 05 SEP 2023	RGTBHD	DATUK LIM SEAT HOE [SSH]	200	285400	26.989
01 SEP 2023 - 01 SEP 2023	MSTGOLF	MR NG YAP SIO [SSH]	795	496,339	60.466	04 SEP 2023 - 04 SEP 2023	RGTBHD	DATO' LIM YONG JIN [DIR/CEO]	200	2300	0.217
04 SEP 2023 - 04 SEP 2023	MYEG	MR WONG THEAN SOON [DIR/CEO]	1,800	2,121,186	28.659	07 SEP 2023 - 07 SEP 2023	RHBBANK	KUMPULAN WANG PERSARAAN (DIPERBADANKAN) [SSH]	-330	250621	5.847
04 SEP 2023 - 04 SEP 2023	MYEG	MR WONG THEAN SOON [SSH]	1,800	2,121,186	28.659	05 SEP 2023 - 05 SEP 2023	RHBBANK	EMPLOYEES PROVIDENT FUND BOARD [SSH]	1,322	1746713	40.751
05 SEP 2023 - 05 SEP 2023	NCT	MR CHIAU HAW CHOON [SSH]	5,400	123,545	8.172	06 SEP 2023 - 06 SEP 2023	RHBBANK	KUMPULAN WANG PERSARAAN	-35	250951	5.855
04 SEP 2023 - 05 SEP 2023	NCT	DATUK SERI CHIAU BENG TEIK [SSH]	8,440	108,804	7.197	04.050.000	DUDD	(DIPERBADANKAN) [SSH]	011	47.50	40.70
05 SEP 2023 - 05 SEP 2023	NESTLE	EMPLOYEES PROVIDENT FUND BOARD [SSH]	69	20,238	8.63	04 SEP 2023 - 04 SEP 2023	RHBBANK	EMPLOYEES PROVIDENT FUND BOARD [SSH]	211	1745392	40.72
04 SEP 2023 - 04 SEP 2023	NESTLE	EMPLOYEES PROVIDENT FUND BOARD [SSH]	8	20,170	8.601	05 SEP 2023 - 05 SEP 2023	RHBBANK	KUMPULAN WANG PERSARAAN (DIPERBADANKAN) [SSH]	296	250986	5.855
			0.4	20,160	8.597	01 SEP 2023 - 01 SEP 2023	RHBBANK	EMPLOYEES PROVIDENT FUND BOARD [SSH]	2,537	1745180	40.715
01 SEP 2023 - 01 SEP 2023	NESTLE	EMPLOYEES PROVIDENT FUND BOARD [SSH]	0.4						_,	1743100	40.710

## **INSIDER ACTIVITY**



Modern CompanyModern	Notice Period is 3rd Sep	ot – 9th Sept	: 2023				Notice Period is 3rd Sep	ot – 9th Sep	t – 9th Sept 2023		No of Ch	anna Aftau
Mean of the color of the col	Effective Change Date	Stock	Puvor/ Sollor Namo [Classification]	Bought / (Sold) ['000]			Effective Change Date		Ruver/ Seller Name (Classification)	Bought / (Sold) ['000]	No. of Shares Afte Trade ['000]	
Mathematical process of the process	Effective Change Date	Name	buyer/ seller Name [classification]		Total	% Held	Linective change bate	Name	bayer, seller radine [classification]	Total	Total	% Held
1000   1000	04 SEP 2023 - 04 SEP 2023	RHBBANK	KUMPULAN WANG PERSARAAN		250690	5.849	29 AUG 2023 - 29 AUG 2023	TECHBND	MR LEE SENG THYE [DIR/CEO]	-13,101	79722	32.296
							29 AUG 2023 - 29 AUG 2023	TECHBND	MR LEE SENG THYE [SSH]	-13,101	79722	32.296
Mathematical particle of the properties of the pro	01 SEP 2023 - 01 SEP 2023	RHBBANK		-1,693	250701	5.849	29 AUG 2023 - 29 AUG 2023	TECHBND	SONICBOND SDN. BHD. [SSH]	-10,851	79722	32.296
Members of the state of the	08 SEP 2023 - 08 SEP 2023	RHONEMA		103	86600	39 146	05 SEP 2023 - 05 SEP 2023				906097	
Memory of the content of the conten										-		
Members of the membe												
Members of the control of the contr				-								
Company <t< td=""><td></td><td></td><td></td><td></td><td></td><td></td><td>01 SEP 2023 - 01 SEP 2023</td><td>TENAGA</td><td>EMPLOYEES PROVIDENT FUND BOARD [SSH]</td><td>3,825</td><td>893912</td><td>15.45</td></t<>							01 SEP 2023 - 01 SEP 2023	TENAGA	EMPLOYEES PROVIDENT FUND BOARD [SSH]	3,825	893912	15.45
Mean color of the color of t							04 SEP 2023 - 04 SEP 2023	TENAGA	KHAZANAH NASIONAL BERHAD [SSH]	-10,000	1359620	23.49
Modern State of the state of							04 SEP 2023 - 04 SEP 2023	TENAGA		388	429959	7.43
Machine Control of the control of t							30 VIIC 3033 - 30 VIIC 3033	TENAGA		6,000	900097	15 20
CHAST COLORS STATE OF THE ST												
Commany colorsMore of the color				330								
Modern Same and the state of				1								
Member belief				2								
Company the company of the company of the company the company of the company of the company the co				1								
Commercial Process of the Co				1			06 SEP 2023 - 06 SEP 2023	TIMECOM		-1,000	110769	5.998
Methods and solve the section of the							04 SEP 2023 - 04 SEP 2023	TIMECOM	EMPLOYEES PROVIDENT FUND BOARD [SSH]	1,197	142128	7.696
Methods of the state of the sta	01 SEP 2023 - 01 SEP 2023	SERNKOU	MR LOW PENG SIAN @ CHUA PENG SIAN [DIR/CEO]	398	297682	27.612	05 SEP 2023 - 05 SEP 2023	TIMECOM	KUMPULAN WANG PERSARAAN	-624	111769	6.052
Membrane series of the	01 SEP 2023 - 01 SEP 2023	SERNKOU	MR LOW PENG SIAN @ CHUA PENG SIAN [SSH]	398	297682	27.612			,,,,,,,,,,,,,,,,,,,,,,,,,,,,,,,,,,,,,,,			
Mathematical color of the co	01 SEP 2023 - 01 SEP 2023	SERSOL	MITSUBISHI UFJ FINANCIAL GROUP INC [SSH]	2,338	45468	6.216						
Address of the control of the contr	01 SEP 2023 - 01 SEP 2023	SERSOL	MORGAN STANLEY [SSH]	2,338	45468	6.216	04 SEP 2023 - 04 SEP 2023	TIMECOM		-1,000	112392	6.086
AMERICAL SIGNEYCOMPANY SIGNEYSECTION STATE OF THE	30 AUG 2023 - 30 AUG 2023	SERSOL	MITSUBISHI UFJ FINANCIAL GROUP INC [SSH]	3,000	43130	5.896	30 AUG 2023 - 30 AUG 2023	TIMECOM	, , , , , , , , ,	237	141585	7.666
Medical contribution of the properties of the prop	30 AUG 2023 - 30 AUG 2023	SERSOL	MORGAN STANLEY [SSH]	3,000	43130	5.896						
American control of the control of	30 AUG 2023 - 01 SEP 2023	SIME		1,581	533997	7.835						
Mathematical Mathemat	04.050.0000.04.050.0000	OBAFDIT	7.5	00	1010007	14.600				0,000	0.0	10.077
Negregation of the section of the se							04 SEP 2023 - 04 SEP 2023	ТМ		661	642116	16.801
Mathematical line of the control of							30 AUG 2023 - 30 AUG 2023	TM	111111111111111111111111111111111111111	5	641456	16 783
Member 1918Generation of the color of the col	05 SEP 2023 - 05 SEP 2023	SIMEPROP	EMPLOYEES PROVIDENT FUND BOARD [SSH]	-635	544355	8.004	30 A00 2023 - 30 A00 2023	1101		J	041430	10.703
MATTER STATES STATES         CONTRESS STATES         CONTR	06 SEP 2023 - 06 SEP 2023	SIMEPROP		2,010	447109	6.574	29 AUG 2023 - 29 AUG 2023	тм		207	641451	16.783
Personal Process of the Company of the Comp	04 SEP 2023 - 04 SEP 2023	SIMEPROP		1.783	544990	8.014	05 CED 2022 06 CED 2022	TTVUD		21 600	99255	10.06
Here the series of the series		-		· ·						7.55		
DescriptionResult of the control of the c	00 der 2020 - 00 der 2020	SIMILFROF		721	443099	0.545	05 SEP 2023 - 06 SEP 2023	LIVHB		-21,600	88255	18.86
Neground the series of the ser	01 SEP 2023 - 01 SEP 2023	SIMEPROP	EMPLOYEES PROVIDENT FUND BOARD [SSH]	1,078	543206	7.988	01 SEP 2023 - 04 SEP 2023	TWL	DATIN SEK CHIAN NEE [DIR/CEO]	1,667	1330918	28.839
ADMINISTRATION OF THE PARTY	04 SEP 2023 - 04 SEP 2023	SIMEPROP		200	444378	6.534	01 SEP 2023 - 04 SEP 2023	TWL	DATIN SEK CHIAN NEE [SSH]	1,667	1330918	28.839
Company <t< td=""><td></td><td></td><td>,,,,,,,,,,,,,,,,,,,,,,,,,,,,,,,,,,,,,,,</td><td></td><td></td><td></td><td>01 SEP 2023 - 04 SEP 2023</td><td>TWL</td><td>DATO' TAN WEI LIAN [DIR/CEO]</td><td>1,667</td><td>1330918</td><td>28.838</td></t<>			,,,,,,,,,,,,,,,,,,,,,,,,,,,,,,,,,,,,,,,				01 SEP 2023 - 04 SEP 2023	TWL	DATO' TAN WEI LIAN [DIR/CEO]	1,667	1330918	28.838
CompanySame type of the companyManuscription of the company1504Series600900100100100100100100100100Company100Manuscription of the company150150160100100100100100100Company100Manuscription of the company150150100100100100100100100Company100Manuscription of the company15015010							01 SEP 2023 - 04 SEP 2023	TWL	DATO' TAN WEI LIAN [SSH]	1,667	1330918	28.838
Methods of the property of the												
Company the component of the company the co										-		
Negregation of the properties							01 SEP 2023 - 04 SEP 2023	TWL				28.838
Hermitian series of the series	01 SEP 2023 - 01 SEP 2023	SINARAN	MITSUBISHI UFJ FINANCIAL GROUP INC [SSH]	3,550	73348	8.017						
OSCIPPINGE         OSCIPPI	01 SEP 2023 - 01 SEP 2023	SINARAN	MORGAN STANLEY [SSH]	3,550	73348	8.017						
Memory of the properties	06 SEP 2023 - 06 SEP 2023	SKPRES		-737	123647	7.914						
Purple のではいまい。 いまで ではいまい ではいまい ではいます ではいます ではいまい ではいまいま ではいまい	01 SEP 2023 - 01 SEP 2023	SKPRES		26	131027	8.386						
Heave the series of the series												
OPENER OF STREET OF STR	04 0E1 2020 04 0E1 2020	OKI KEO			124004	7.501						
Position	01 SEP 2023 - 01 SEP 2023	SKPRES		-1,312	124974	7.999	00001 2020 0001 2020	COADEV		107	200002	10.517
New Proof of the P	20 AUG 2022 - 20 AUG 2022	CVDDEC	,,,,,,,,,,,,,,,,,,,,,,,,,,,,,,,,,,,,,,,	22	121001	0 205	05 SEP 2023 - 05 SEP 2023	UTDPLT	EMPLOYEES PROVIDENT FUND BOARD [SSH]	17	28078	6.769
Mathematical Registration   Mathematical Registration   Mathematical Registration   Registrati							04 SEP 2023 - 04 SEP 2023	UTDPLT	EMPLOYEES PROVIDENT FUND BOARD [SSH]	-96	28061	6.765
Page			-				01 SEP 2023 - 01 SEP 2023	UTDPLT	EMPLOYEES PROVIDENT FUND BOARD [SSH]	40	28157	6.788
Separation							30 AUG 2023 - 30 AUG 2023	UTDPLT	EMPLOYEES PROVIDENT FUND BOARD [SSH]	-3	28068	6.767
Page							29 AUG 2023 - 29 AUG 2023	UTDPLT	EMPLOYEES PROVIDENT FUND BOARD [SSH]	-209	28071	6.768
Part	06 SEP 2023 - 06 SEP 2023	SPSETIA		1,076	408153	10.002	05 SEP 2023 - 05 SEP 2023	UWC	EMPLOYEES PROVIDENT FUND BOARD [SSH]	340	78653	7.139
Page	01 SEP 2023 - 01 SEP 2023	SPSETIA	KUMPULAN WANG PERSARAAN	-211	407078	9.975	29 AUG 2023 - 29 AUG 2023	UWC	EMPLOYEES PROVIDENT FUND BOARD [SSH]	17	78314	7.109
SEP 2023 - OS EPP 2023   SIRO   STOCK HOLY KICHOLY ISSH   S 5			(DIPERBADANKAN) [SSH]				04 SEP 2023 - 04 SEP 2023	VELESTO	DATUK LING KIEN SING [DIR/CEO]	-2,010	2010	0.024
Separation	07 SEP 2023 - 07 SEP 2023	SRIDGE	DATO' KHOO YIK CHOU [DIR/CEO]	35	11566	5.567	07 SEP 2023 - 07 SEP 2023	VS	KUMPULAN WANG PERSARAAAN [SSH]	2,624	349675	9.097
Separation   Sep	07 SEP 2023 - 07 SEP 2023	SRIDGE	DATO' KHOO YIK CHOU [SSH]	35	11566	5.567	06 SEP 2023 - 06 SEP 2023	VS	KUMPULAN WANG PERSARAAAN [SSH]	337	347051	9.029
Separation   Sep	06 SEP 2023 - 06 SEP 2023	SSB8	MR CHAI THAM POH [DIR/CEO]	-1,169	7872	0.347	01 SEP 2023 - 01 SEP 2023	VS	EMPLOYEES PROVIDENT FUND BOARD [SSH]	2,746	259304	6.746
SEP 2023 - OS SEP 2023   SUNCON   SMPLOYEES PROVIDENT FUND BOARD [SSH]   27   26705   9.27   0.4 SEP 2023 - OS SEP 2023   SUNCON   SMPLOYEES PROVIDENT FUND BOARD [SSH]   27   26705   9.27   0.4 SEP 2023 - OS SEP 2023   SUNCON   SMPLOYEES PROVIDENT FUND BOARD [SSH]   26708   9.27   0.4 SEP 2023 - OS SEP 2023   SUNCON   SMPLOYEES PROVIDENT FUND BOARD [SSH]   26708   9.27   0.4 SEP 2023 - OS SEP 2023   SUNCON   SMPLOYEES PROVIDENT FUND BOARD [SSH]   26708   9.27   0.4 SEP 2023 - OS SEP 2023   SUNCON   SMPLOYEES PROVIDENT FUND BOARD [SSH]   3.99   3.41672   6.99   0.4 SEP 2023 - OS SEP 2023   SUNCON   SMPLOYEES PROVIDENT FUND BOARD [SSH]   3.99   3.41672   6.99   0.4 SEP 2023 - OS SEP 2023   SUNCON   SMPLOYEES PROVIDENT FUND BOARD [SSH]   3.99   3.41672   6.99   0.4 SEP 2023 - OS SEP 2023   SUNCON   SMPLOYEES PROVIDENT FUND BOARD [SSH]   3.99   3.41672   6.99   0.4 SEP 2023 - OS SEP 2023   SUNCON   SMPLOYEES PROVIDENT FUND BOARD [SSH]   3.99   3.41672   6.99   0.4 SEP 2023 - OS SEP 2023   SUNCON   SMPLOYEES PROVIDENT FUND BOARD [SSH]   3.99   3.41672   6.99   0.4 SEP 2023 - OS SEP 2023   SUNCON   SMPLOYEES PROVIDENT FUND BOARD [SSH]   3.99   3.41672   6.99   0.4 SEP 2023 - OS SEP 2023   SUNCON   SUNCON   SMPLOYEES PROVIDENT FUND BOARD [SSH]   3.684   3.41714	01 SEP 2023 - 01 SEP 2023	SSB8	MR GAN YEE HIN [DIR/CEO]	500	1489000	65.52	30 AUG 2023 - 30 AUG 2023	VS	EMPLOYEES PROVIDENT FUND BOARD [SSH]	1,773	256558	6.675
Sep 2023 - OS SEP 2023   SUNCON   EMPLOYEES PROVIDENT FUND BOARD [SSH]   185   12678   9.827   0.827   0.827   0.827   0.8287	01 SEP 2023 - 01 SEP 2023	SSB8	MR GAN YEE HIN [SSH]	500	1489000	65.52	01 SEP 2023 - 01 SEP 2023	VS	KUMPULAN WANG PERSARAAAN [SSH]	351	346714	9.021
Sep 2023 - 05 Sep 2023   SUNCON   EMPLOYEES PROVIDENT FUND BOARD [SSH]   25   26   26   27   28   28   28   28   28   28   28	01 SEP 2023 - 01 SEP 2023	STAR	MALAYSIAN CHINESE ASSOCIATION [SSH]	1,000	329941	45.524	07 SEP 2023 - 07 SEP 2023	VS-WB	DATUK BEH KIM LING [DIR/CEO]	-500	75316	9.898
							04 SEP 2023 - 04 SEP 2023	VS-WB	DATUK BEH KIM LING [DIR/CEO]	-500	75816	9.964
SEP 2023 - OI SEP 2023   SUNCON   SUN							07 SEP 2023 - 07 SEP 2023	WIDAD	WIDAD BUSINESS GROUP SDN. BHD. [SSH]	-5,000	1082857	34.971
Separation   Sep							06 SEP 2023 - 07 SEP 2023	WIDAD		-4,682	1190674	38.453
A SEP 2023 - 04 SEP 2023   SUNWAY   EMPLOYEES PROVIDENT FUND BOARD [SSH]   -1,822   345281   6.97     1958   1,823   1												
1   1   1   1   1   1   1   1   1   1							01 SEP 2023 - 01 SEP 2023	WIDAD		-5,275	1195356	38.604
30 AUG 2023 - 30 AUG 2023   SUNWAY   EMPLOYEES PROVIDENT FUND BOARD [SSH]   -3,554   347104   7.01							01 SEP 2023 - 01 SEP 2023	WIDAD		-5,275	1087857	35.132
29 AUG 2023 - 90 SEP 2023  SUNWAY  EMPLOYEES PROVIDENT FUND BOARD [SSH]  -5,786  350657  7.08  05 SEP 2023 - 05 SEP 2023  TAKAFUL  EMPLOYEES PROVIDENT FUND BOARD [SSH]  -63  108496  12.958  04 SEP 2023 - 04 SEP 2023  TAKAFUL  EMPLOYEES PROVIDENT FUND BOARD [SSH]  -63  108496  12.958  05 SEP 2023 - 04 SEP 2023  TAKAFUL  EMPLOYEES PROVIDENT FUND BOARD [SSH]  -63  108496  12.958  06 SEP 2023 - 04 SEP 2023  TAKAFUL  EMPLOYEES PROVIDENT FUND BOARD [SSH]  -63  108496  12.958  06 SEP 2023 - 06 SEP 2023  TAKAFUL  EMPLOYEES PROVIDENT FUND BOARD [SSH]  -63  108496  12.958  06 SEP 2023 - 06 SEP 2023  TAKAFUL  EMPLOYEES PROVIDENT FUND BOARD [SSH]  -63  108496  12.958  06 SEP 2023 - 06 SEP 2023  TAKAFUL  EMPLOYEES PROVIDENT FUND BOARD [SSH]  -63  108496  12.958  06 SEP 2023 - 06 SEP 2023  TAKAFUL  EMPLOYEES PROVIDENT FUND BOARD [SSH]  -63  108496  12.958  06 SEP 2023 - 06 SEP 2023  TAKAFUL  EMPLOYEES PROVIDENT FUND BOARD [SSH]  -530  477826  16.457  06 SEP 2023 - 04 SEP 2023  TAKAFUL  EMPLOYEES PROVIDENT FUND BOARD [SSH]  -530  477826  16.457  16.457  16.457  16.457  16.457  16.457  16.457  16.458  16.457  16.457  16.458  16.457										1		
29 AIG 2023 - 29 SEP 2023   TAKAFUL   EMPLOYEES PROVIDENT FUND BOARD [SSH]   -63   108496   12.958   12.965				-						1		
1998   1998										2,000		
04 SEP 2023 - 04 SEP 2023   TAKAFUL   EMPLOYEES PROVIDENT FUND BOARD [SSH]   300   108496   12.958										-		
30 AUG 2023 - 30 AUG 2023   TAKAFUL   EMPLOYEES PROVIDENT FUND BOARD [SSH]   300   108496   12.958   1										-		
66 SEP 2023 - 06 SEP 2023 TANCO DATO 'SRI ANDREW TAN JUN SUAN [DIR/CEO] 2,500 991035 50.403  06 SEP 2023 - 06 SEP 2023 TANCO DATO 'SRI ANDREW TAN JUN SUAN [SSH] 2,500 991035 50.403  04 SEP 2023 - 04 SEP 2023 TANCO DATO 'SRI ANDREW TAN JUN SUAN [DIR/CEO] 6,000 988535 50.306  04 SEP 2023 - 04 SEP 2023 TANCO DATO 'SRI ANDREW TAN JUN SUAN [SSH] 6,000 988535 50.306  04 SEP 2023 - 04 SEP 2023 TANCO DATO 'SRI ANDREW TAN JUN SUAN [SSH] 6,000 988535 50.306  05 SEP 2023 - 04 SEP 2023 TANCO DATO 'SRI ANDREW TAN JUN SUAN [SSH] 6,000 988535 50.306  06 SEP 2023 - 05 SEP 2023 TANCO DATO 'SRI ANDREW TAN JUN SUAN [SSH] 6,000 988535 50.306						12.958						
66 SEP 2023 - 06 SEP 2023 TANCO DATO 'SRI ANDREW TAN JUN SUAN [SSH] 2,500 991035 50.403  04 SEP 2023 - 04 SEP 2023 TANCO DATO 'SRI ANDREW TAN JUN SUAN [DIR/CEO] 6,000 988535 50.306  04 SEP 2023 - 04 SEP 2023 TANCO DATO 'SRI ANDREW TAN JUN SUAN [SSH] 6,000 988535 50.306  04 SEP 2023 - 04 SEP 2023 TANCO DATO 'SRI ANDREW TAN JUN SUAN [SSH] 6,000 988535 50.306  05 SEP 2023 - 04 SEP 2023 TANCO DATO 'SRI ANDREW TAN JUN SUAN [SSH] 6,000 988535 50.306  06 SEP 2023 - 04 SEP 2023 TANCO DATO 'SRI ANDREW TAN JUN SUAN [SSH] 2,160 476871 16.406  16 SEP 2023 - 04 SEP 2023 TANCO DATO 'SRI ANDREW TAN JUN SUAN [SSH] 2,160 476871 16.406  17 SEP 2023 - 01 SEP 2023 TANCO (DIPERBADANKAN) [SSH] 2,160 476871 16.406  18 SEP 2023 - 01 SEP 2023 TANCO (DIPERBADANKAN) [SSH] 2,160 476871 16.406	06 SEP 2023 - 06 SEP 2023	TANCO	DATO' SRI ANDREW TAN JUN SUAN [DIR/CEO]	2,500	991035	50.403				-		
04 SEP 2023 - 04 SEP 2023 TANCO DATO 'SRI ANDREW TAN JUN SUAN [DIR/CEO] 6,000 988535 50.306  04 SEP 2023 - 04 SEP 2023 TANCO DATO 'SRI ANDREW TAN JUN SUAN [SSH] 6,000 988535 50.306  01 SEP 2023 - 01 SEP 2023 YINSON KUMPULAN WANG PERSARAAN (DIPERBADANKAN) [SSH] -250 184971 6.364	06 SEP 2023 - 06 SEP 2023	TANCO	DATO' SRI ANDREW TAN JUN SUAN [SSH]	2,500	991035	50.403				-		
04 SEP 2023 - 04 SEP 2023 TANCO DATO' SRI ANDREW TAN JUN SUAN [SSH] 6,000 988535 50.306 (DIPERBADANKAN) [SSH]	04 SEP 2023 - 04 SEP 2023	TANCO	DATO' SRI ANDREW TAN JUN SUAN [DIR/CEO]	6,000	988535	50.306						
	04 SEP 2023 - 04 SEP 2023	TANCO	DATO' SRI ANDREW TAN JUN SUAN [SSH]	6,000	988535	50.306	01 SEP 2023 - 01 SEP 2023	TINSUN		-230	1049/1	0.304
29 AUG 2023 - 29	29 AUG 2023 - 29 AUG 2023	TCHONG	EMPLOYEES PROVIDENT FUND BOARD [SSH]	-73	41853	6.421	29 AUG 2023 - 29 AUG 2023	YINSON	EMPLOYEES PROVIDENT FUND BOARD [SSH]	544	474711	16.332





Axiata Group Berhad (AXIATA) is pleased axiata to announce that conditions precedent for Sixth Closing have been fulfilled following

which transfer of 85 sites of Transferred Assets was completed on 8 September 2023. The Sixth Closing constitutes final transfer of sites under the Proposed Acquisition of PLDT Tower Assets of which cumulatively with earlier transfers **READ MORE** 

totalling 2,710 sites.





The Board of Directors of Awanbiru

Technology Berhad (AWANTEC) wishes to announce that it has approved the merging

of the Nomination Committee and Remuneration Committee into a single committee to be known as the Nomination and Remuneration Committee with effect from 12 September 2023. The rationale for the merger of the two (2) Board Committees is aimed to enhance the efficiency and effectiveness of the Board Committees **READ MORE** in discharging their duties and responsibilities.



The Board of Directors of Cypark Resources Berhad (CYPARK) wishes to announce that its wholly-owned subsidiary, Cypark Renewable Energy Sdn. Bhd. on 12 September 2023 issued the second tranche of the Perpetual Sukuk Musharakah of RM100 million in nominal value on an unsecured basis from the issuance size of up

to RM265 million under its Perpetual Sukuk Musharakah Programme. The proceeds raised from the Tranche 2 Issuance shall be utilised for working capital, capital expenditure, repayment of existing financing/



borrowings, defraying costs and other expenses in relation to the issuance of the Perpetual Sukuk Musharakah Programme.





The Board of Directors of Malaysian Genomics Resource Centre Berhad (MGRC) is pleased to announce that MGRC Healthcare Sdn Bhd, a wholly owned subsidiary of the Company, has on 11 September 2023, entered into a Strategic Collaboration Agreement with Persatuan Pentas Anak Seni Malaysia to promote their

respective products, services and/or events via the Collaboration subject to the terms and conditions of the Collaboration.





The Board of Directors of Sarawak **Consolidated Industries Berhad** (SCIB) wishes to announce that the Company had on 12 September 2023 entered into a Memorandum of



Understanding with PT MRT Jakarta (Perseroda) to assess and study potential partnership with regards to the development of the Transit Oriented Development Area in DKI READ MORE Jakarta, Indonesia.



## Upcoming

NAME OF COMPANY	OFFER	PERIOD	ISSUE PRICE (Per Ordinary Share)	LISTING	DATE OF
	OPENING	OPENING CLOSING		SOUGHT	LISTING
MERCURY SECURITIES GROUP BERHAD	28 Aug 2023	05 Sept 2023	RM0.25	ACE MARKET	19 Sept 2023
EVERGREEN MAX CASH CAPITAL BERHAD	29 Aug 2023	12 Sept 2023	RM0.24	ACE MARKET	26 Sept 2023
SSF HOME GROUP BERHAD	08 Sept 2023	27 Sept 2023	RM0.25	ACE MARKET	12 Oct 2023

Disclaimer: The information in the Investor Relations page is extracted from individual companies' announcements in www.bursamalaysia.com. The information on this page is provided as a service to readers. We assume no liability for damages resulting from or arising out of the use of such information. Whilst every effort is made to ensure accuracy, the information presented has been simplified for your reading pleasure. Readers are advised to read the original and complete filings on the Bursa Malaysia website at https://www.bursamalaysia.com/market\_information/announcements/company\_announcement