# Invest

A free weekly e-Publication by SHAREINVESTOR.com





- O2 Malaysia's economy further improving in Q2 Statistics Dept
- 04 LEADERBOARD
- 06 BEHIND THE ACTION
- 08 FROM THE OBSERVER

- 10 SHARIAH HOT STOCKS
- 12 SHARIAH MOMENTUM UP STOCKS
- 13 нот этоскя
- 14 up trending stocks
- 15 GROWTH STOCKS

- 16 DIVIDEND STOCKS
- 17 LONG COMPANIES
- 18 INSIDER ACTIVITY
- 21 INVESTOR RELATIONS
- 23 REGIONAL MARKETS



#### **BROKER'S CALL**

**Valuable BUY/SELL/HOLD calls** 

from leading stock brokers.

All at one easy location

**READ REPORTS NOW** 





#### Invest with Knowledge

#### Corporate

Managing Director (Malaysia) | **Edward Stanislaus** & Publisher | edward@shareinvestor.com

#### Sales & Marketing

Director

| Elizabeth Tan

elizabeth.tan@shareinvestor.com

Online IR

Manager

Manager

| Letticia Wong

letticia.wong@shareinvestor.com

**Advertising & Sponsorship Sales** 

| Sharon Lee sharon.lee@shareinvestor.com

#### Market Data Analytics: (marketdata.my@shareinvestor.com)

Account Manager

| Heidee Ahmad

heidee.ahmad@shareinvestor.com | Foo Yong Jui

Assistant Manager

yongjui.foo@shareinvestor.com

Coordinator | Watie Nordin

#### **Market Data Analytics & Editorial**

Data Analyst Market Data & | Evelyn Yong | Silas Emmanuel Joseph

Market Data & | Silas Emmanuel Joseph
Media Coordinator silas.joseph@shareinvestor.com

#### Marketing Communications Marcomm Manager | Dann

| Danny Ng

#### **Creative & Design**

Manager Asst. Manager Web Developer | Andric See | Ivy Yap | Nurul Atiqah

| Aiman Jasmin | Izwan Rusli | Hamed Bohloul

#### **IT Apps**

Project Manager Sr. Software Engineer Software Engineer | Amir Yusoff | Mohd. Qasem | Lian Kok Keong

#### Finance, Admin & HR

Manager
Accounts Executive

| Shireen Goh | Jessie Ho

#### **Shareinvestor Holdings**

Chairman | Patrick Daniel
Group CEO | Christopher Lee
Group COO | Lim Dau Hee
Group CFO | Teo Siew May



GIVE A MAN A FISH AND YOU FEED HIM FOR A DAY; TEACH A MAN TO FISH AND YOU FEED HIM FOR A LIFETIME

**SI Portal.com Sdn Bhd** (200001023956) (526564-M) Unit No. DF2-07-03A. Level 7,

Persoft Tower, 6B Persiaran Tropicana, 47410 Petaling Jaya, Selangor Darul Ehsan.

Hotline : 603 7803 1791 Mobile : 011 6343 8939 Fax : 603 7803 1792

Website: www.ShareInvestor.com.my www.ShareInvestorHoldings.com www.Facebook.com/ShareInvestorMalaysia

ADVERTISEMENT ENQUIRY

# Malaysia's economy further improving in Q2 - Statistics Dept

ccording to the Department of Statistics Malaysia (DoSM) chief statistician Datuk Seri Dr Mohd Uzir Mahidin, Malaysia's economy is expected to further improve in Q2 2021 especially on the back of a low base as the economy contracted 17.1 per cent in the second quarter of 2020, based on the performance of several key economic indicators. However, the recovery is also highly dependent on the extent to which the infection of Covid-19 could be brought under control and the consequence of movement control order (MCO) 3.0 with tightened standard operating procedures for the economic sectors and social aspects. Further to this, the leading index (LI) for March 2021 achieved strong growth at 17.3 per cent, mainly due to the low base effect of March 2020 following a nationwide lockdown and the better performance of LI components. Taken together, the LI performance and the current state of Covid-19 outbreak, it seems that the near term economic prospect is encouraging but prevailing challenges persist. The utmost commitment in easing the current pandemic situation is vital so as to regain the economic momentum in the upcoming months. Malaysia's economic situation, gross domestic product (GDP) declined marginally by 0.5 per cent in Q1 21, continuing its recovery from a contraction of 3.4 per cent in the preceding quarter. The improvement was supported by the expansion in the manufacturing sector, the rebound of the agriculture sector and the better performance recorded by all economic sectors compared to the last two quarters. Malaysia's economy in this quarter gradually recovered as more economic activities were allowed to operate following MCO 2.0, less stringent than the MCO 1.0 imposed in March 2020. Various stimulus packages introduced also steered the economic recovery and cushioned the potential economic losses of this country. Adding to this, the encouraging economic environment during Q1 2021 was largely driven by the better performance of key economic indicators in March 2021. Malaysia's current account balance continued to record a surplus registering RM12.3 billion in the Q1 2021 compared to RM18.6 billion in the previous quarter, contributed by the positive momentum of the net exports of goods. Whereas foreign direct investment recorded a higher inflow of RM9.1 billion against RM6.8 billion in the preceding quarter owing to higher inflow in equity and reinvestment of earnings and lower inflow in debt instruments. Concurrently, direct investment abroad by Malaysian companies has also increased, gaining from the reopening of the global economy, posting RM7.8 billion in Q1 2021 from RM5.2 billion in the preceding quarter due to the high investment in equity abroad and retained earnings in this quarter. Meanwhile, Malaysia's trade continued to rise, with total trade recording a double-digit increase of 14.8 per cent year-on-year (y-o-y). In line with this, Malaysia's trade balance remained surplus at RM58.6 billion. In terms of the labour market, amid targeted measures to manage the Covid- 19 pandemic in the country, uneven recovery momentum in the

labour market was observed as the number

of employed persons decreased slightly y-o-y by 0.04 per cent to 15.24 million persons while the unemployment rate remained high above four per cent registering 4.8 per cent in the Q1 2021. From the view point of labour demand, the number of jobs in the economic sector decreased marginally as filled jobs declined while vacancies posted a small increase. Overall, the labour market remains in a challenging situation as it has not returned to the way it was during pre-Covid times.

### Malaysia to see 6% to 7.5% GDP growth in 2021 if Covid-19 can be stabilised — Mustapa

According to Minister in the Prime Minister's Department (Economy) Datuk Seri Mustapa Mohamed, Malaysia can achieve its 2021 gross domestic product (GDP) growth target of between 6% and 7.5% if the Covid-19 health crisis can be stabilised after the eventual lifting of the Movement Control Order (MCO 3.0). The availability of vaccines and a comprehensive vaccination rollout for Malaysians would have a positive impact on the country's economy. If assuming that the percentage of Malaysians vaccinated goes according to schedule or can be accelerated, while the Covid-19 situation can be placed under control, then we will be able to see a positive decline in infections. And this will definitely have a positive impact on the position of the Malaysian economy. The Leading Index (IP) surged 17.3% in March 2021, much higher than an increase of 8.2% in January and 8.6% in February. The good performance was in line with the country's GDP growth of 6% in March 2021. This growth momentum would be affected if the government decided to implement full-scale movement restrictions from May 25 to June 7, 2021. Full-pledged movement restrictions will cause the unemployment rate to rise sharply, the number of poor households will increase, the performance of small and large companies will be affected, and the fiscal position will be in a more challenging condition. During an engagement with industry representatives. micro, small and medium enterprises, and hawker associations on May 22 and 23, 2021, most of them agreed with the government's decision to implement MCO 3.0.

#### **Eye On The Markets**

This week, on Thursday (27May), the Ringgit was 4.1390 against the USD from 4.1425 on Monday (24May). Meanwhile, the Ringgit was 3.1257 to the Sing Dollar on Thursday (27May). On Monday (24May), the FBM KLCI opened at 1563.78. As at Friday (28May) 10:00am, the FBM KLCI is up 19.66 points for the week at 1583.44. Over in US, the overnight Dow Jones Industrial Average closed up 141.59 points (+0.41%) to 34,464.64 whilst the NASDAQ shed 1.72 points (+0.01%) to 13,736.28.



KLCI 1 Year Chart







# **BURSA EXCELLENCE** 52020

Rising Together, Achieving Greatness





**Best Overall Derivatives Trading Participant** 1st Runner Up



**Best Retail Derivatives Trading Participant** 1st Runner Up



**Best Institutional Derivatives Trading Participant** 1st Runner Up

Phillip Futures Sdn Bhd (362533-U)

Risk Disclaimer: This advertisement is for general information only and does not constitute a recommendation, offer or solicitation to buy or sell any investment product. It does not have regard to your specific investment objectives, financial situation or particular needs. Investments are subject to investment risks. The risk of loss in Futures trading can be substantial and you could lose in excess of your initial funds. You may wish to seek advice from a registered representative, pursuant to a separate engagement, and to read the governing Terms and Conditions and the Risk Disclosure Statement carefully before making a decision whether or not to invest in such products. The Securities Commission Malaysia has not reviewed this marketing/promotional material and takes no responsibilities for the contents of this marketing/promotional material and expressly disclaims all liability, however arising from this marketing/promotional material.

#### Leaderboard

#### <u>www.shareinvestor.com</u> - market data at your fingertips



#### ShareInvestor WebPro (www.shareinvestor.com/my)

mouse over Ranking > select Top Active > all Shariah stocks are denoted with an [5] > mouse over Column Layout > select Edit Customs > select Name > select Volume > select Last Done Price > Mouse Over Column Layout > select Custom

- mouse over Ranking > select Top Turnover > all Shariah stocks are denoted with an [S] > mouse over Column Layout > select Edit Customs > select Name > select Last Done Price > select Value > Mouse Over Column Layout > select Custom
   mouse over Ranking > select Top Gainers (Over 5 Trading Days) > mouse over Column Layout > select Edit Customs > select Name
- > select Last Done Price > select 5 Days Change > select 5 Days % Change > Mouse Over Column Layout > select Custom

  4. mouse over Ranking > select Top Losers (Over 5 Trading Days)

  5. mouse over Ranking > select Top % Gainers (Over 5 Trading Days)
- 6. mouse over Ranking > select Top % Losers (Over 5 Trading Days)

#### **Shariah Top Actives**

(as at resterday)					
Name	Price (RM)	Volume			
PRIVA [S]	0.305	7,335,976			
DNEX [S]	0.800	5,712,436			
PICORP [S]	0.215	3,390,337			
DGB [S]	0.060	2,351,819			
SMETRIC [S]	0.195	1,543,307			
SCBUILD [S]	0.100	1,537,388			
GAMUDA [S]	3.100	1,511,472			
KANGER [S]	0.100	1,437,627			
SEDANIA [S]	1.370	1,322,620			
AEM [S]	0.060	1,200,374			

#### **Shariah Top Turnover**

Name	Price (RM)	Value (RM)
GAMUDA [S]	3.100	469,531,390
DNEX [S]	0.800	457,891,345
TOPGLOV [S]	5.120	260,078,375
PRIVA [S]	0.305	233,539,551
GENP [S]	8.100	196,144,217
PMETAL [S]	5.200	189,523,861
IHH [S]	5.230	187,599,848
SEDANIA [S]	1.370	181,698,618
HARTA [S]	9.000	128,302,992
TM [S]	5.900	117,198,144

#### **Top Gainers**

5 Trading days as at Yesterday)

Name	Price (RM)	Change (RM)
MPI	37.80	+3.000
HLFG	18.24	+1.540
NESTLE	136.50	+1.400
CARLSBG	22.58	+1.280
SEDANIA	1.37	+0.765
MFCB	7.60	+0.740
UWC	5.59	+0.710
HLBANK	18.26	+0.680
PHARMA	4.79	+0.620
PETGAS	16.42	+0.540

#### **Top % Gainers**

5 Trading days as at Yesterday)

Name	Price (RM)	Change (%)
SEDANIA	1.370	+126.45
PRIVA	0.305	+84.85
PICORP	0.215	+72.00
LAMBO	0.015	+50.00
DAYA	0.020	+33.33
EDUSPEC	0.020	+33.33
CHOOBEE	2.130	+33.12
SAUDEE	0.240	+29.73
TAWIN	0.175	+29.63
UCREST	0.435	+27.94

#### **Top Losers**

(over 5 Trading days as at Yesterday)

Name	Price (RM)	Change (RM)
HARTA	9.00	-0.92
F&N	26.36	-0.64
GENP	8.10	-0.59
Y&G	1.03	-0.47
SUPERMX	4.37	-0.348
WIDETEC	3.08	-0.3
TONGHER	2.78	-0.27
CAREPLS	2.27	-0.26
TOPGLOV	5.12	-0.25
РРВ	18.50	-0.24

#### **Top % Losers**

vs as at Yesterday)

(over 5 Trading days as at resterday)					
Name	Price (RM)	Change (%)			
SANICHI	0.065	-50.00			
MTOUCHE	0.215	-46.25			
Y&G	1.030	-31.33			
DOLMITE	0.055	-26.67			
COMCORP	0.085	-22.73			
FSBM	0.120	-22.58			
VSOLAR	0.020	-20.00			
EKA	0.045	-18.18			
MILUX	0.645	-16.23			
TURIYA	0.225	-13.46			

**Disclaimer:** The information on this page is provided as a service to readers. It does not constitute financial advice and/or any investment recommendations. Past performance is not indicative of future results. We assume no liability for damages resulting from or arising out of the use of such information. It would be best if you did your own research to make your personal investment decisions wisely or consult a licenced investment advisor.



C<sup>2</sup> Chart is WebPro's new feature-packed technical analysis tool for the modern stock investor





#### Over 100 Indicators

Select your preferred indicators to best suit your technical strategies



#### **Drawing Tools**

Multiple drawing tools to easily identify chart patterns



#### **Events Indicators**

Key events can be pinned onto your charts for a better overview



#### **Compare Tool**

Conveniently compare multiple stock prices at the same time



#### **Historical Data**

Extract price data from over 30 years



#### **Over 10 Chart Styles**

Various charts to suit your preferred style



#### No App Needed

Access your charts from any computer or mobile



#### Easy Zoom

Intuitive zooming function on charts

www.sunview.com.my

## GO SOLAR SAVE ELECTRICITY

#### SUNVIEW | DESIGNER OF A SOLAR POWERED FUTURE

We are a leading solar company in Malaysia with operation in ASEAN regions. We are proud to received the Asian GreenTech Fund (AGTF) from a private equity company, which focus development in sustainable energy industry through its financing frameworks to promote green technology in the country. Our services include consultancy, overseeing customers from engineering, procurement, construction, commissioning to financing. We are a TURNKEY system provider and our team has more than 200MW of experience in solar project.



#### **RESIDENTIAL PACKAGE**

The residential Solar PV System that installed on your rooftop provides a double cooling effect for your house. Let's switch to Solar Power System, convert sun rays to electricity and reduce your electricity bills up to 80%!



#### **COMMERCIAL & INDUSTRIAL PACKAGE**

Zero Capex Scheme help to achieve low operational cost and regain your initial investment when you switch to clean energy.





Reduce Bill











Solutions



Low Maintenance













Scan the QR code FREE Consultation





Pankaj C Kumar

#### Risk to Economic & Earnings Growth

#### **Markets**

The Sino-US relationship has taken a new twist since President Joe Biden took office in January. Kurt Campbell, the US coordinator for Indo-Pacific affairs on the National Security Council was quoted as saying that the US is entering into a period of intense competition with China and that the period that was broadly described as engagement has come to an end. With this, there is a strong likelihood that the US-China trade war may escalate again as both nations strive for domination and to remain competitive. Despite the consistent fear of inflationary threat, global markets remained in an upbeat mood as investors weigh in several data points that perhaps reinforced the view that the current rise in commodity prices may be transitory.

#### **Economy**

Over in the US, the US consumer confidence came in at 117.2 for May – a figure that was not only lower than the expected 118.8 but down from 117.5 in the preceding month, while the US housing market saw several disappointing data points. New home sales dropped 5.9% in April to an annualized rate of 863,000, which was way below the forecast of 950,000. The disappointing data came about on the back of rising home prices, which are now higher by some 20% y-o-y. On rates this week, Indonesia left interest rates unchanged as the nation is still battling with the Covid-19 pandemic and in the absence of inflationary pressures.

Locally, while the government avoided a total lockdown under the tighter Movement Control Order (MCO) 3.0 effective May 25, 2021, the corresponding economic and earnings impact may be more than expected for the current 2Q period as restricted movement will probably result in lower aggregate demand. Nevertheless, the current GDP estimate of between

6-7.5% remains on the table for now on the assumption that the current Covid-19 wave can be stabilized within the MCO 3.0 period, which ends on June 7. In other economic news, Malaysia's headline inflation surged to 4.7% y-o-y for April from the preceding month's reading of 1.7% y-o-y, but core inflation remains stable at 0.7%. Meanwhile, Malaysia's international reserves position stood at US\$110.6mil as at May 12, 2021, down US\$0.2bil from the end of April position of US\$110.8bil.

#### **Corporate**

AirAsia X made Bursa Malaysia history when it reported the largest net loss for a quarterly period by a listed issuer of RM5.67bil, mainly due to impairment of its assets, bringing its 15-month financial period net loss to RM7.01bil. Genting and Genting Malaysia too had a bad 1Q period with a net loss of RM331.8mil and RM483.6mil respectively.

On a positive note, several key index-linked stocks saw significant 1Q earnings with Petronas Chemical reporting a net profit of RM1.46bil, up 88.7% y-o-y, while Maybank's 1Q earnings rose by 16.7% y-o-y to RM2.39bil. Tenaga Nasional's 1Q earnings jumped 33.5% to RM958.7mil, while Sime Darby and IOI Corporation too reported strong earnings, as nine months net profit surged by 88.8% and 185.4% y-o-y to RM1.21bil and RM1.03bil respectively. Other stellar results were from Hong Leong Financial and Hong Leong Bank as their nine-month cumulative results rose by 27% and 12.8% to RM1.69bil and RM2.17bil respectively.

Serba Dinamik, a company with more than RM18bil in order book, announced to the Exchange that it is conducting a special independent review after the board was informed by its external auditors on some matters related to its statutory audit.

In corporate exercises this week, Pimpinan Ehsan (PEB) came to the limelight as it

finally announced the details of its plan to acquire renewable energy assets owned by reNIKOLA Holdings Sdn. Bhd. for RM373mil, via the issuance of new PEB shares at RM1.07 per share. Still, on power-related business, KPower, which is also involved in solar power and small hydro projects, plans to undertake a private placement that is expected to raise as much as RM100mil to fund. Other companies that announced plans to raise funds include KNM's private placement of up to 30% of its current share base, to raise up to RM167.9mil.

#### **Equity**

Equity markets were buoyant this week as all markets were firmer, rising by between 0.1% to as much as 7.5% on the Philippines Stock Exchange Composite Index. The KLCI too was firmer this week, rising by 1.2% to close at 1,593.90 pts, aided by some strong quarterly results of key index-linked stocks. For yet another holiday-shortened week, the local retailers and foreigners emerged net buyers with a total inflow of RM106mil and RM81.3mil respectively, leaving the local institutions as net sellers with an outflow of RM187.3mil.

#### **Eye on Week Ahead**

Next week, the Purchasing Managers' Index across Europe, China, Asia, and the US will be the centre of attention while trade data from Malaysia and the US too will be closely watched. Local economic data points include the banking statistics and detailed disclosure of Malaysia's international reserves for April to be released on May 31. On the corporate front, despite the extension granted by Bursa Malaysia for the release of the quarterly results period ended March 31 by a month, most corporates are expected to meet the original deadline and hence expect a slew of quarterly results over the next two market days.

Pankaj is a former CIO and Head of Research, presently focused on economic, market and corporate analyses. The views expressed here are entirely the writer's own.









The advanced analytics software designed for today's active traders

Fully Customisable . Powerful Charting .

Multiple Platform Access . High Speed Updates .

Price Movements . Screener (FA & TA)

Jimat

RM288

apabila anda langgani

SHAREINVESTOR

SHAREINVESTOR STATION

Kod Kupon

MYRAYA21SIS

Tempoh Promosi:

30 April 2021 - 31 Mei 2021

**Langgan Sekarang** 





Devanesan Evanson Chief Executive Officer, Minority Shareholders Watch Group

#### Unanswered questions loom at Cahya Mata

THE recent U-turn by the board of Cahya Mata Sarawak Bhd (CMS) that culminated in the swift return (on 6 May) of deputy group chairman Datuk Seri Mahmud Abu Bekir Taib from his 22 April leave pending an investigation into allegations of conflict of interest by the authorities has surely sparked many unanswered questions in the minds of minority shareholders. Further pitted against the fall of the company's share price, questions abound whether there has been a proper investigation by the authorities, internally by the board or by independent parties.

While Mahmud's case seems to have been cleared, the chief financial officer (CFO) of the company was suspended for allegation of possible financial mismanagement in relation to the Company's investment and operations. As such, many seasoned investors would have readily assumed that CMS is besieged with both a deep and delicate internal predicament. This is especially so considering the shares of CMS tumbled 33 sen or 16.26% to close at RM1.70 with 80.48 million shares traded on 6 May.

#### What is brewing in CMS?

Recall that on 22 April, the Sarawakian conglomerate which is closely linked to the family of Sarawak Governor Tun Abdul Taib Mahmud announced that Mahmud had voluntarily taken leave of absence from all his positions in the group to facilitate a full and transparent investigation by the authorities. This follows allegations of conflict of interest made through the Group's whistleblower channel involving him and former CIO Karl Vink @ Khalid Abdullah. Apparently, the allegations were received through the Group's whistleblower channel. Upon receipt of the whistleblower complaints – and prior to reporting to the authorities - Cahya Mata said its board has acted immediately by conducting a full investigation to discharge its fiduciary duties to protect the best interest of the company and all its stakeholders. In a media statement, the company requested all stakeholders to allow the investigations to proceed and patiently await the outcome. On its part, the board said it would cooperate fully with the authorities and has requested the management to also extend its fullest cooperation. At this juncture, the action

of Mahmud is praiseworthy as he had voluntarily asked to go on leave as opposed to the company 'asking' him to go on leave. After all, leave of absence would allow the company to investigate allegations and conclude investigations on time without the fear of interference - perceived or real - by those involved in the allegations.

#### **Unresolved questions**

Interestingly, as Mahmud went on his voluntary leave, another event was unfolding within CMS. Coming hot-on-the-heels of the conflict of interest allegation against Mahmud, the company's Board suspended its Group CFO Syed Hizam Alsagoff on 5 May with immediate effect for 30 days after receiving a formal complaint from investors on possible financial mismanagement pertaining to the investment and contract losses in the Pan Borneo Highway from 2016 to 2020. At an analysts' briefing, CMS' group managing director clarified that matters relating to its deputy group chairman and Group CFO were unrelated. In relation to Mahmud's position, the Company's Board said it was satisfied that the allegation involving Mahmud had no basis, thus he would be allowed to resume his duties. "The board of directors of CMS has passed a resolution requesting Mahmud to continue his service with the group and not to take leave of absence as announced on April 22," the company pointed out, noting that the issue was related to the award of a contract by CMS I-Systems Sdn Bhd, a wholly-owned subsidiary of CMS, to Vienna Advantage GmbH. What is intriguing here is that the latest media statement of CMS made no mention of the role of the whistleblower or the whistleblower's allegations nor how the board or the authorities (presumably SC and Bursa Malaysia) validated the allegation levelled at Mahmud and former CIO Karl Vink @ Khalid Abdullah.

#### Two intertwined issues

Back to the Group CFO's suspension, CMS said Syed Hizam's duties have been temporarily taken over by Madam Tan Mei Fung, the general manager in group finance, who has been with the company for 24 years. "Based on management's guidance, the total loss incurred was about RM54 million which had already been recognised in the previous financial years," noted TA Securities Research analyst in a company update dated 7 May. "The management guided that no further loss is expected from this incident in the foreseeable future."

Moreover, CMS is said to be in the midst of appointing an external independent party to investigate the allegations and principally to perform internal control reviews, especially on its construction division. This would, among others, entail drawing the terms of reference (ToR) to appoint a consultant, the target of which is by mid-May 2021. "As the ToR would also include a review of the group's control system and risk mitigation measures to ensure no future recurrences, we think that the consultant's work could take a while," opined Maybank IB Research in a company update dated May 7. "Meanwhile, a potential share buyback exercise may cap its (CMS) share price near-term downside.

#### A note on whistleblowing

Regarding the allegation of conflict of interest which came about through the CMS group's whistleblower channel, MSWG wishes to point out that whistleblower policies are a powerful tool to weed out wrongdoings if they operate transparently. Proper protection should be accorded to whistleblowers and they should never be victimised, for fear of nonprotection and victimisation often hinders potential whistleblowers from coming to the fore to divulge wrongdoings. On this note, it may be worthwhile to encourage anonymous whistleblowing although this may pose some disadvantages like the inability to identify the whistleblower for further information. There are good people out there who want to highlight wrongdoings but do not trust the system despite the promises of non-disclosure and non-victimisation. There is also the risk that something may happen to them and/or their families if their identities are known.

Anonymous whistleblowing allows such risk-averse whistleblowers to highlight wrongdoings. Surely the probative effect of a robust anonymous whistleblowing policy clearly outweighs its prejudicial effect; the ends surely justify the means.

This article appeared in the The Observer, a weekly newsletter published by The Minority Shareholders Watch Group (MSWG) and reproduced here with their permission. Do follow MSWG's Twitter account at @MSWGMalaysia and share your thought on their tweets from time to time.





Extraordinary moments happen on ordinary days. Let's set the stage for the extraordinary to happen every day.



#### **XTRA**

XTRA FURNITURE SDN BHD
The Gardens Mall, Mid Valley City
Lot S-201A & B (2nd flr centre escalator)
Lingkaran Syed Putra, 59200 Kuala Lumpur
Facebook @XTRAfurniture
Instagram @xtrafurnituremsia
www.malaysia.bulthaup.com



#### **SHARIAH HOT STOCKS**

#### **Price & Volume Distribution Charts** (As at Yesterday)

**Technical Analysis** 

**Definition** 

Shariah compliant stocks with Technical Analysis showing the closing price Yesterday is higher than previous closing price and 5-days Moving Average Price with Volume Spike



Volume Distribution Chart is a statistical interpretation of the current sentiment on each stock in graphical format. The highest bar categorized as >150k is likely to be traded by institutions or super dealers, while the lowest bar categorized as <15k usually represents retail investors. "Buy Up" refers to more buyers snatching up the lots queued at selling price. "Sell Down" refers to sellers selling their shares to the buying queue





ShareInvestor WebPro > Screener > Market Screener (FA & TA) > select BURSA

- ndamental Analysis Conditions tab >select (i) Revenue
- Technical Analysis Conditions tab select (ii) Moving Average Below Close (iii) select ADX Trend (iv) select Bullish ADX +DI/-DI (v) select Volume Spike (vi) select RSI Overbought
  Prices & Other Conditions tab > select (vii) Is Shariah Compliant

- B.Conditions (Criteria Filters)
- B.Conditions (Criteria Filters)

  Revenue select (more than) type (1) for the past select (1) financial year(s)

  Moving Average Below Close select (MA) type (5) below close price for type (1) days

  ADX Trend ADX type (5) type (1) above type (20) for type (1) days

  Bullish ADX +DI/-DI ADX type (5) type (1): +DI above -DI

  Volume Spike Volume type (1) times greater than type (5) days average

  RSI Overbought RSI type (1) above (99) for (1) days

- Is Shariah Compliant select Yes

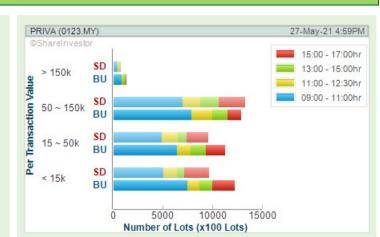
- > click Save Template > Create New Template type (Shariah Hot
- Stocks) > click Create
   click Save Template as > select Shariah Hot Stocks > click Save
   click Screen Now (may take a few minutes)
   Sort By: Select (Vol) Select (Desc)
   Moure agent take names (Bartis > click Interesting Chartes or
- > Mouse over stock name > Charts > click Interactive Charts or

Volume Distribution



**PRIVASIA TECHNOLOGY BERHAD** (0123)







**DAGANG NEXCHANGE BERHAD** (4456)

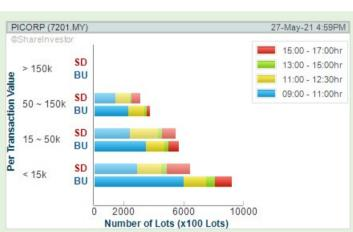






**PROGRESSIVE IMPACT CORPORATION BERHAD** (7201)

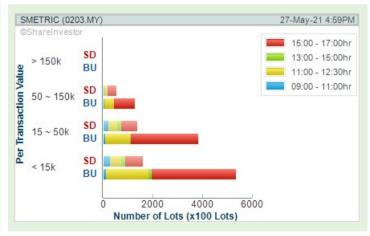






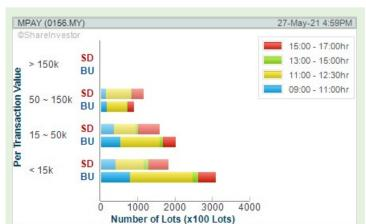
**SECUREMETRIC BERHAD** (0203)





**MANAGEPAY SYSTEMS** BERHAD (0156)









# 

Stock Market Data
At Your Fingertips

Powerful browser-based market analytics platform. Access from anywhere



Jimat

RMS8

apabila anda langgani

SHAREINVESTOR

WEBPR

Kod Kupon
MYRAYA21WP

Tempoh Promosi:

30 April 2021 - 31 Mei 2021

Langgan Sekarang



#### **SHARIAH MOMENTUM UP STOCKS**

#### Price & Volume Distribution Charts (As at Yesterday)

**Technical Analysis** 

Definition

Shariah compliant stocks with Technical Analysis showing Bullish Momentum and Price Uptrend. The share price closed at the highest price yesterday. Both the highest and lowest price were higher than the previous day's highest and lowest price.

**Chart Guide** 

Volume Distribution Chart is a statistical interpretation of the current sentiment on each stock in graphical format. The highest bar categorized as >150k is likely to be traded by institutions or super dealers, while the lowest bar categorized as <15k usually represents retail investors. "Buy Up" refers to more buyers snatching up the lots queued at selling price. "Sell Down" refers to sellers selling their shares to the buying queue.

SHAREINVEST WEBPR GUIDE

ShareInvestor WebPro > Screener > Market Screener (FA & TA) > select BURSA >

- Letteria
  Fundamental Analysis Conditions tab: select (i)Revenue
  Technical Analysis Conditions tab: select (ii) Stochastic Overbrought (iii) select
  Bullish ADX +DI/-DI (iv) select Average Volume (v) select RSI Overbought
  Prices & Other Conditions tab: select (vi) Last Done Price (vii) select Is Shariah

- Revenue select (more than) type (1) for the past select (1) financial year(s) Stochastic Overbrought FatSO type (1), type (1) above type (99) for type (1) days Bullish ADX+DI/-DI ADX Type (1), type (1): +DI above -DI Average Volume type (1) days average volume greater than type (1000) lots RSI Overbought RSI type (1) above (99) for (1) days

- Last Done Price select (more than) type (0.3)

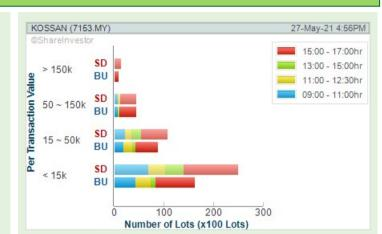
- > click Save Template > Create New Template type (Shariah Momentum Up Stocks) > click Create
- > click Save Template as > select Shariah Momentum Up Stocks >
- click Save > click Screen Now (may take a few minutes)
- Sort By: Select (Vol) Select (Desc) Mouse over stock name > Charts > click Interactive Charts tab or

Volume Distribution



**KOSSAN RUBBER INDUSTRIES BERHAD** (7153)

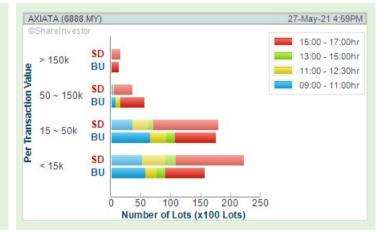






**AXIATA GROUP BERHAD** (6888)

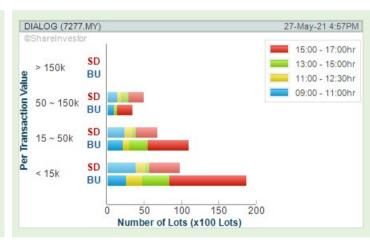






**DIALOG GROUP BERHAD** (7277)

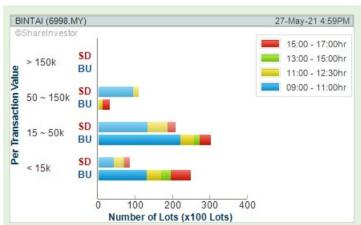






**BINTAI KINDEN** CORPORATION **BERHAD** (6998)

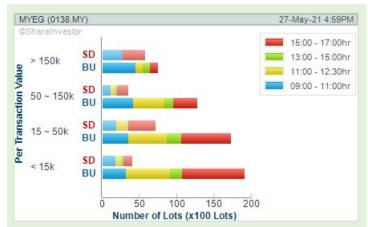






MY E.G. **SERVICES** (0138)





**HOT STOCKS** 

#### **Price & Volume Distribution Charts** (Over 5 trading days As at Yesterday)

**Technical Analysis** 

**Definition** 

Non-Shariah compliant stocks with Technical Analysis showing the closing price Yesterday is higher than previous closing price and 5-days Moving Average Price with Volume Spike

**Chart Guide** 

Volume Distribution Chart is a statistical interpretation of the current sentiment on each stock in graphical format. The highest bar categorized as >150k is likely to be traded by institutions or super dealers, while the lowest bar categorized as <15k usually represents retail investors. "Buy Up" refers to more buyers snatching up the lots queued at selling price. "Sell Down" refers to sellers selling their shares to the buying queue.



ShareInvestor WebPro > Screener > Market Screener (FA & TA) > select

- Fundamental Analysis Conditions tab >select (i) Revenue
- Technical Analysis Conditions tab select (ii) Moving Average Below Close (iii) select Volume Spike (iv) select RSI Overbought Price & Other Conditions tab > select (v) Is Shariah Compliant

- **B.Conditions**
- B.Conditions

  Revenue select (more than) type (1) for the past select (1) financial year(s)

  Moving Average Below Close select (MA) type (5) below close price for type (1) days

  Volume Spike Volume type (1) times greater than type (5) days average

  RSI Overbought - RSI type (1) above (99) for (1) days

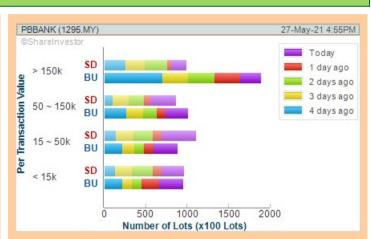
  Is Shariah Compliant select No

- > click Save Template > Create New Template type (Non-Shariah Hot Stocks) > click Create
  > click Save Template as > select Non-Shariah Hot Stocks > click Save
  > click Screen Now (may take a few minutes)
  > Sort By: Select (Vol) Select (Desc)
  > Mouse over stock name > Charts > click Interactive Charts tab or Volume



**PUBLIC BANK** BERHAD (1295)







TA WIN **HOLDINGS BERHAD** (7097)

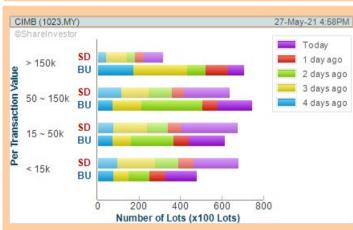






**CIMB GROUP** HOLDINGS **BERHAD** (1023)







HB (5187)







**PETERLABS BERHAD** 





#### **UP TRENDING STOCKS**

#### Price & Volume Distribution Charts (Over 5 trading days As at Yesterday)

**Technical Analysis** 

**Definition** 

Stocks with Technical Analysis showing Bullish Momentum and Price Uptrend.

**Chart Guide** 

Volume Distribution Chart is a statistical interpretation of the current sentiment on each stock in graphical format. The highest bar categorized as >150k is likely to be traded by institutions or super dealers, while the lowest bar categorized as <15k usually represents retail investors. "Buy Up" refers to more buyers snatching up the lots queued at selling price. "Sell Down" refers to sellers selling their shares to the buying queue.



- damental Analysis Conditions tab >select (i) Revenue Technical Analysis Conditions tab (ii) select Moving Average Below Close (iii) select Average Volume (iv) select Bullish ADX +DI/-DI (v) select ADX Trend Prices & Other Conditions tab: select (vi) Last Done Price

- Technical Analysis Conditions tab (vii) select Moving Average Below Close

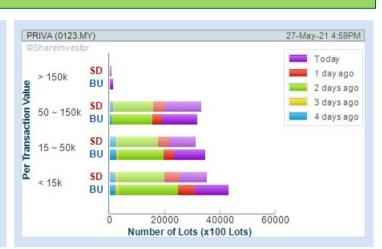
- B. Conditions
  Revenue select (more than) type (1) for the past select (1) financial year(s)
  Moving Average Below Close select (MA) type (20) below close price for type (1) days
  Average Volume type (5) days average volume type (1000) lots
  Last Done Price select (more than) type (0.3)
  Moving Average Below Close select (MA) type (40) below close price for type (1) days
  Bullish ADX ADX type (20) type (1): +DI above -DI
  ADX Trend ADX type (20), type (1) above type (20) for type (1) days

- > click Save Template > Create New Template type (Non-Shariah Up-Trending Stocks) > click Create Click Save Template As > select Non-Shariah Up Trending Stocks > click Save
- · click Screen Now (may take a few minutes)
- Sort By: Select (Vol) Select (Desc)
  Mouse over stock name > Charts > click Interactive Charts tab
  or Volume Distribution



**PRIVASIA TECHNOLOGY BERHAD** (0123)

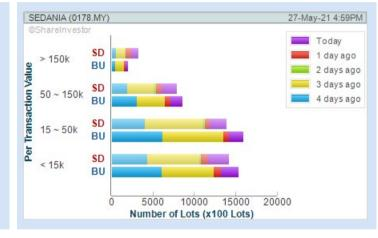






**SEDANIA INNOVATOR BERHAD** (0178)







**UCREST BERHAD** (0005)







**VIVOCOM** INTL **HOLDINGS** BERHAD (0069)

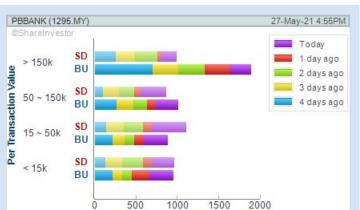






**PUBLIC BANK BERHAD** (1295)





Number of Lots (x100 Lots)



#### **GROWTH STOCKS**

#### Price & Total Shareholder Return (As at Yesterday)

**Fundamental Analysis** 

**Definition** 

A growth company is any company whose business generates significant positive cash flows or earnings which increase at significantly faster rates than the overall economy. A growth company tends to have very profitable reinvestment opportunities for its own retained earnings.

**Chart Guide** 

Total Shareholder Return (TSR) combines share price appreciation and dividends paid to show the total return to the shareholder expressed as a percentage.



- ShareInvestor WebPro > Screener > Market Screener (FA & TA) > select BURSA
- Fundamental Analysis Conditions tab > select (i) Free Cash Flow, (ii) Revenue Growth, (iii) Gross Profit (Earnings) Margin, (iv) Quality of Earnings, (v) Total Shareholder Returns,
- ental Analysis Conditions tab >select (vi) Total Shareholder Returns

- Free Cash Flow select (more than) type (1) for the past select (1) financial year(s) Revenue Growth select (more than) type (1) for the past select (1) financial year(s) Gross Profit (Earnings) Margin select (more than) type (30) % for the past select (1) financial
- year(s) Quality of Earnings select (more than) type (1) for the past select (1) financial year(s) Total Shareholder Return select (more than) type (5) % for the past select (3) financial year(s) Total Shareholder Return select (more than) type (5) % for the past select (5) financial year(s)
- > click Save Template > Create New Template type (Growth
- Companies) > click Create > click Save Template as > select Growth Companies > click

- Save

  > click Screen Now (may take a few minutes)

  > Sort By: Select (Revenue Growth) Select (Desc)

  > Mouse over stock name > Factsheet > looking for Total
  Shareholder Return



**HARTALEGA HOLDINGS BERHAD** (5168)







**RUBBEREX CORPORATION (M) BERHAD** (7803)



Period		Dividend Capital Received Appreciation	Total Shareholder Return		
	5 Days	×	-0.010		-0.86 %
Short Term Return	10 Days		-0.020		-1.71 %
	20 Days		-0.270	1	-19.01 %
3 Months  Medium Term Return 6 Months	3 Months	14	-0.170		-12.88 %
	6 Months	V	-0.780		-40.41 %
	1 Year	V.	+0.440		+61.97 %
	2 Years	0.020	+1.007	V.	+718.18 %
Long Term Return	3 Years	0.038	+0.962		+531.91 %
	5 Years	0.075	+0.877		+348.72 %
Annualised Return	Annualised		*	•	+35.02 %



**FOCUS DYNAMICS GROUP BERHAD** (0116)



Period		Dividend Capital Received Appreciation		Total Shareholder Return	
	5 Days	12	-0.005	1	-8.33 %
Short Term 10 Days		-0.010		-15.38 %	
	20 Days	-	-0.075	-	-57.69 %
3 Months  Medium Term Return 6 Months	3 Months		-0.585	_	-91.41 %
	6 Months		-0.655	_	-92.25 %
	1 Year	-	-0.180	_	-76.60 %
	2 Years		+0.015		+37.50 %
Long Term Return	3 Years		+0.008		+17.02 %
	5 Years	in.	+0.045		+450.00 %
Annualised Return	Annualised	-	- w	-	+40.63 %



**TOP GLOVE** CORPORATION **BERHAD** 



Period		Dividend Capital Received Appreciation		Total Shareholder Return	
	5 Days	96	-0.220	1	-4.12 %
Short Term Return	10 Days		-0.060		-1.16 %
	20 Days	141	-0.660	1	-11.42 %
Madiem Town	3 Months	0.252	-0.550	1	-5.26 %
	6 Months	0.417	-1.680	1	-18.57 %
	1 Year	0.602	+1.180		+45.23 %
	2 Years	0.677	+3.433		+243.63 %
Long Term Return	3 Years	0.797	+3.420	No.	+248.06 %
	5 Years	1.087	+4.275		+634.56 %
Annualised Return	Annualised			•	+49.01 %



**SUPERMAX CORPORATION BERHAD** (7106)



SUPERMX (710	06.MY)				
Period		Dividend Capital Received Appreciation		Total Shareholder Return	
	5 Days	0.130	-0.270		-3.02 %
Short Term Return	10 Days	0.130	-0.260		-2.81 %
	20 Days	0.130	-1.730		-26.23 %
Medium Term	3 Months	0.130	-1.080	į.	-17.43 %
	6 Months	0.168	-3.700		-43.77 %
	1 Year	0.168	+1.495		+57.84 %
	2 Years	0.168	+3.550		+453.41 %
Long Term Return	3 Years	0.233	+3.562		+469.68 %
	5 Years	0.318	+3.743		+647.69 %
Annualised Return	Annualised	-			+49.54 %

as a percentage.

**DIVIDEND STOCKS** 

#### Price & Total Shareholder Return (As at Yesterday)

**Fundamental Analysis** 

**Definition** 

A dividend company is any company that pays out regular dividends. It is usually a well-established company with a track record of distributing earnings back to shareholders.

Total Shareholder Return (TSR) combines share price appreciation and dividends paid to show the total return to the shareholder expressed



**Chart Guide** 

ShareInvestor WebPro > Screener > Market Screener (FA & TA) > select

- Fundamental Analysis Conditions tab > select (i) Dividend Yield, (ii) Dividend Payout, (iii) Total Debt To Equity, (iv) Total Shareholder Returns > click Add Criteria
- · Fundamental Analysis Conditions tab >select (v) Total Shareholder Returns

- Dividend Yield select (more than) type (5) % for the past select (1) financial year(s)
  Dividend Payout (Historical) select (more than) type (0.5) times for the past select (1)
- Total Debt To Equity select (less than) type (1) for the past select (1) financial year(s)
  Total Shareholder Return select (more than) type (5) % for the past select (3) financial
- year(s)
  Total Shareholder Return select (more than) type (5) % for the past select (5) financial
- > click Save Template > Create New Template type (Dividend Companies) > click Create > click Save Template as > select Dividend Companies >

- click Save > click Screen Now (may take a few minutes) > Sort By: Select (Dividend Yield) Select (Desc) > Mouse over stock name > Factsheet > looking for Total Shareholder Return



**ZHULIAN CORPORATION BERHAD** (5131)



Period		Dividend Capital Received Appreciation		Total Shareholder Return	
	5 Days	18	-0.010		-0.53 %
Short Term Return	10 Days		-0.030	1	-1.56 %
	20 Days	0.030	-0.050		-1.03 %
Medium Term Return	3 Months	0.030	+0.210	_	+14.29 %
	6 Months	0.110	+0.421		+36.15 %
	1 Year	0.170	+0.674		+69.41 %
	2 Years	0.300	+0.583		+67.56 %
Long Term Return	3 Years	0.400	+0.490		+63.57 %
	5 Years	0.540	+0.604		+88.96 %
Annualised Return	Annualised			_	+13.57 %



**TALIWORKS CORPORATION BERHAD** (8524)



Period		Dividend Capital Received Appreciation	Total Shareholder Return		
	5 Days	Received	Appreciation		
Short Term Return	10 Days		+0.005		+0.60 %
	20 Days	W	+0.005		+0.60 %
	3 Months	0.017	+0.005	)	<b>+2.63</b> %
Medium Term Return	6 Months	0.033	+0.060	_	+11.92 9
	1 Year	0.066	-0.005		+7.22 %
	2 Years	0.119	-0.135	1	-1.64 %
Long Term Return	3 Years	0.183	+0.327		+99.42 %
	5 Years	0.323	-0.018		+35.55 1
Annualised Return	Annualised	14			+6.27 %



**FIMA CORPORATION BERHAD** (3107)



Period		Dividend Received	Capital Appreciation	Total Shareholder Retur	n
	5 Days	*	+0.020	)	+1.10 %
Short Term Return	10 Days		+0.030		+1.67 %
	20 Days		+0.020	1	+1.10 %
Medium Term Return	3 Months		+0.030		+1.67 %
	6 Months	0.050	+0.070	_	+6.82 %
	1 Year	0.125	+0.410		+37.68 %
	2 Years	0.250	-0.020		+12.43 %
Long Term Return	3 Years	0.375	-0.039		+17.98 9
	5 Years	0.600	-0.342		+11.88 %
Annualised Return	Annualised		- N		+2.27 %



**BURSA** 



Period		Dividend	Capital	Total Shareholder Retu	irn
		Received	Appreciation		
	5 Days	v			12
Short Term Return	10 Days		-0.140	1	-1.68 %
	20 Days		-0.310		-3.65 %
Medium Term Return	3 Months		-0.820	-	-9.11 %
	6 Months		-0.020		-0.24 %
	1 Year	0.170	+0.380		+7.05 %
	2 Years	0.378	+2.260		+44.56 %
Long Term Return	3 Years	0.714	+0.578	-	+17.00 %
	5 Years	1.589	+2.462	6	+70.85 %
Annualised Return	Annualised			_	+11.31 %



**SARAWAK PLANTATION BERHAD** (5135)



	35.MY)				
Period		Dividend Received	Capital Appreciation	Total Shareholder Reti	urn
	5 Days		-0.130		-5.02 %
Short Term Return	10 Days		-0.140		-5.38 %
	20 Days	14	+0.090		+3.80 %
Medium Term Return	3 Months	-	+0.380	_	+18.27 5
	6 Months	0.050	+0.250	_	+13.57 9
	1 Year	0.100	+0.850		+69.01 9
	2 Years	0.150	+0.880		+65.19 9
Long Term Return	3 Years	0.150	+0.830		+60.12 9
	5 Years	0.200	+0.560		+40.00 %
Annualised Return	Annualised				+6.96 %



#### **Long Companies**



**ShareInvestor WebPro** > **Screener** > Predefined TA Screens > select market BURSA > Most Long Signals > click Scan Results or mouse over each company > Charts > click Interactive Charts for Price & Volume Distribution

#### **Definition**

Top 10 stocks with Technical Analysis plus Pattern Matching by 60 pre-defined indicators by the system showing a higher probability of bullish sentiment on the share price.



#### **VIVOCOM INTL HOLDINGS BERHAD (0069)**

#### **VIVOCOM**

Price updated at 27 May 2021 16:59

Last: <b>0.730</b>	Change: +0.020	Volume: <b>925,364</b>
Last: <b>0.730</b>	Change (%): +2.82	Range: <b>0.695 - 0.775</b>
•		

TA Scanner Results based on historical data up to 27 May 2021

A Scanner Results based on historical data up to 27 May 2021				
Condition	Signal	Explanation		
Bollinger Band: Bullish Long Term Volatility Breakout and Trending	Long	Close price above upper bollinger band(33,1).     Volume above average volume(50).     Average volume(50) is above 300,000.		
Bollinger Band: Bullish Lower Bollinger Band Support	Long	Low 1 day ago below lower bollinger band(20,2).     Close above close 1 day ago.     Average volume(5) is above 100,000.		
Bollinger Band: Bullish Short Term Volatility Breakout and Trending	Long	Close price above upper bollinger band(33,1).     Volume above average volume(10).     Average volume(10) is above 300,000.		
Bollinger Band: High Above Upper Bollinger Band	Neutral	1. High above upper bollinger band(20,2). 2. Average volume(5) is above 100,000.		
DM: Bullish Directional Movement	Long	-DI(14) crossed below +DI(14)		
Donchian Channels: High Above Upper Donchian Channels	Long	High crossed above the upper Donchian Channel(14,4)		
MA: Bullish Price Crossover	Long	Close price crossed above MA(40) within the last 1 day.     Previous day close price is below the MA(10) for the last 5 days		
MACD: Bullish MACD Crossover	Long	MACD(12,26) diff line crossed above the MACD(12,26) signal line.     MACD Histogram(12,26) is above 0.		
Parabolic SAR: Bearish Parabolic SAR Reversal	Neutral	Parabolic SAR 1 day ago above close price 1 day ago for the last 5 days.     Parabolic SAR below close price		
RSI: Short Term RSI 50 Bullish Crossover	Long	RSI(20) crossed above 50 within the last 1 day and RSI(20) 1 day ago below 50 for the last 5 days.     Volume above average volume(125).     Average volume(5) is above 100,000.		
Volume: Volume Spike	Long	1. Volume is more than 500% above average volume(10). 2. Volume above 200000. 3. Close price above 0.10		
Williams %R: Bearish Williams %R	Short	1. Williams %R(26) between 0 and -20. 2. Average volume(5) is above 100,000.		



#### MARCO HOLDINGS **BERHAD (3514)**

#### **MARCO**

Price updated at 27 May 2021 16:59

	Last: <b>0.140</b>	Change: +0.005	Volume: <b>34,508</b>			
		Change (%): +3.70	Range: <b>0.135 - 0.140</b>			
	TA Scapper Posults based on historical data up to 27 May 2021					

Condition	Signal	Explanation
Bollinger Band: Bullish Long Term Volatility Breakout and Trending	Long	Close price above upper bollinger band(33,1).     Volume above average volume(50).     Average volume(50) is above 300,000.
Bollinger Band: Bullish Lower Bollinger Band Support	Long	Low 1 day ago below lower bollinger band(20,2).     Close above close 1 day ago.     Average volume(5) is above 100,000.
Bollinger Band: Bullish Short Term Volatility Breakout and Trending	Long	Close price above upper bollinger band(33,1).     Volume above average volume(10).     Average volume(10) is above 300,000.
DM: Bullish Directional Movement	Long	-DI(14) crossed below +DI(14)
RSI: Short Term RSI 50 Bullish Crossover	Long	RSI(20) crossed above 50 within the last 1 day and RSI(20) 1 day ago below 50 for the last 5 days.     Volume above average volume(125).     Average volume(5) is above 100,000.



#### CN ASIA CORPORATION BERHAD (7986)

#### CNASIA

Price updated at 27 May 2021 16:57

Last: <b>1.470</b>	Change: +0.060	Volume: <b>22,697</b>
Last: 1.4/U	Change (%): +4.26	Range: <b>1.410 - 1.520</b>

TA Scanner Results based on historical data up to 27 May 2021

Condition	Signal	Explanation
Bollinger Band: Bullish Lower Bollinger Band Support	Long	Low 1 day ago below lower bollinger band(20,2).     Close above close 1 day ago.     Average volume(5) is above 100,000.
Bollinger Band: Low Below Lower Bollinger Band	Neutral	1. Low below lower bollinger band(20,2). 2. Average volume(5) is above 100,000.
MACD: Bullish MACD Crossover	Long	MACD(12,26) diff line crossed above the MACD(12,26) signal line.     MACD Histogram(12,26) is above 0.
Parabolic SAR: Bearish Parabolic SAR Reversal	Neutral	Parabolic SAR 1 day ago above close price 1 day ago for the last 5 days.     Parabolic SAR below close price
Volume: 10 Days large value Buy Up trade	Long	1. 150K value Buy Up greater than Sell Down by 20% for 10 days.     2. 50K-100K value Buy Up greater than Sell Down by 20% for 10 days.     3. Average volume(10) is above 1000000
Volume: 5 Days large value Buy Up trade	Long	1.150K value Buy Up greater than Sell Down by 20% for 5 days.     2.50K-100K value Buy Up greater than Sell Down by 20% for 5 days.     3. Average volume(10) is above 1000000



#### SECUREMETRIC BERHAD (0203)

#### **SMETRIC**

Price updated at 27 May 2021 16:59

0 10E	Change: +0.030	Volume: <b>1,543,307</b>	
Last: <b>0.195</b>	Change (%): +18.18	Range: <b>0.160 - 0.205</b>	

TA Scanner Results based on historical data up to 27 May 2021

Condition	Signal	Explanation
Bollinger Band: Bullish Long Term Volatility Breakout and Trending	Long	Close price above upper bollinger band(33,1).     Volume above average volume(50).     Average volume(50) is above 300,000.
Bollinger Band: Bullish Short Term Volatility Breakout and Trending	Long	Close price above upper bollinger band(33,1).     Volume above average volume(10).     Average volume(10) is above 300,000.
Bollinger Band: High Above Upper Bollinger Band	Neutral	High above upper bollinger band(20,2).     Average volume(5) is above 100,000.
Donchian Channels: High Above Upper Donchian Channels	Long	High crossed above the upper Donchian Channel(14,4)
MACD: Bullish MACD Crossover	Long	MACD(12,26) diff line crossed above the MACD(12,26) signal line.     MACD Histogram(12,26) is above 0.
Parabolic SAR: Bearish Parabolic SAR Reversal	Neutral	Parabolic SAR 1 day ago above close price 1 day ago for the last 5 days.     Parabolic SAR below close price
Volume: Volume Spike	Long	1. Volume is more than 500% above average volume(10). 2. Volume above 200000. 3. Close price above 0.10



#### HIAP HUAT HOLDINGS **BERHAD (0160)**

#### **HHHCORP**

Price updated at 27 May 2021 16:57

0 140	Change: +0.010	Volume: <b>116,130</b>
Last: <b>0.140</b>	Change (%): +7.69	Range: <b>0.130 - 0.145</b>

TA Scanner Results based on historical data up to 27 May 2021

Condition	Signal	Explanation
Bollinger Band: Bullish Long Term Volatility Breakout and Trending	Long	Close price above upper bollinger band(33,1).     Volume above average volume(50).     Average volume(50) is above 300,000.
Bollinger Band: Bullish Short Term Volatility Breakout and Trending	Long	Close price above upper bollinger band(33,1).     Volume above average volume(10).     Average volume(10) is above 300,000.
Bollinger Band: High Above Upper Bollinger Band	Neutral	1. High above upper bollinger band(20,2). 2. Average volume(5) is above 100,000.
DM: Bullish Directional Movement	Long	-DI(14) crossed below +DI(14)
Donchian Channels: High Above Upper Donchian Channels	Long	High crossed above the upper Donchian Channel(14,4)
MA: Bullish Price Crossover	Long	Close price crossed above MA(40) within the last 1 day.     Previous day close price is below the MA(10) for the last 5 days
MACD: Bullish MACD Crossover	Long	MACD(12,26) diff line crossed above the MACD(12,26) signal line.     MACD Histogram(12,26) is above 0.
Parabolic SAR: Bearish Parabolic SAR Reversal	Neutral	Parabolic SAR 1 day ago above close price     day ago for the last 5 days.     Parabolic SAR below close price
RSI: Short Term RSI 50 Bullish Crossover	Long	1. RSI(20) crossed above 50 within the last 1 day and RSI(20) 1 day ago below 50 for the last 5 days. 2. Volume above average volume(125). 3. Average volume(5) is above 100,000.
Volume: Volume Spike	Long	Volume is more than 500% above average volume(10).     Volume above 200000.     Close price above 0.10



#### PROGRESSIVE IMPACT **CORPORATION BERHAD**

#### **PICORP**

Price updated at 27 May 2021 16:59

0 215	Change: +0.025	Volume: <b>3,390,337</b>
Last: <b>0.215</b>	Change (%): +13.16	Range: <b>0.175 - 0.255</b>
TA Connor Doculto bac	ad an historical data un to 27 M	2021

TA Scanner Results based on historical data up to 27 May 2021

Condition	Signal	Explanation
Bollinger Band: High Above Upper Bollinger Band	Neutral	High above upper bollinger band(20,2).     Average volume(5) is above 100,000.
CCI: Bearish CCI Overbought And Reversing	Short	1. CCl(26) above 100 and CCl(26) 1 day ago increasing for the last 3 days. 2. CCl(26) below CCl(26) 1 day ago
Donchian Channels: High Above Upper Donchian Channels	Long	High crossed above the upper Donchian Channel(14,4)
MA: Short Term Bullish Moving Average Crossover	Long	MA(10) crossed above MA(15) within the last 1 day.
Price: New 52 Week High	Long	1. Stock reach a new 52 week high. 2. Average volume(30) is above 50000.
Volume: Volume Spike	Long	Volume is more than 500% above average volume(10).     Volume above 200000.     Close price above 0.10



#### PIMPINAN EHSAN **BERHAD (5622)**

#### **PEB**

Price updated at 27 May 2021 16:57

. 1 600	Change: -0.070	Volume: <b>2,212</b>	
Last: <b>1.600</b>	Change (%): -4.19	Range: <b>1.540 - 1.670</b>	
TA Scanner Results based on historical data up to 27 May 2021			

Condition	Signal	Explanation
Bollinger Band: Bullish Long Term Volatility Breakout and Trending	Long	Close price above upper bollinger band(33,1).     Volume above average volume(50).     Average volume(50) is above 300,000.
Bollinger Band: Bullish Short Term Volatility Breakout and Trending	Long	Close price above upper bollinger band(33,1).     Volume above average volume(10).     Average volume(10) is above 300,000.
Bollinger Band: High Above Upper Bollinger Band	Neutral	1. High above upper bollinger band(20,2). 2. Average volume(5) is above 100,000.
MA: Short Term Bullish Moving Average Crossover	Long	MA(10) crossed above MA(15) within the last 1 day.
Volume: Volume Spike	Long	Volume is more than 500% above average volume(10).     Volume above 200000.     Close price above 0.10



#### PETERLABS HOLDINGS **BERHAD (0171)**

#### **PLABS**

Price updated at 27 May 2021 16:59

Last: <b>0.245</b>	Change: +0.010	Volume: 205,784	
Last: <b>U.245</b>	Change (%): +4.26	Range: <b>0.235 - 0.255</b>	

TA Scanner Results based on historical data up to 27 May 2021

Condition	Signal	Explanation
Bollinger Band: Bullish Long Term Volatility Breakout and Trending	Long	Close price above upper bollinger band(33,1).     Volume above average volume(50).     Average volume(50) is above 300,000.
Bollinger Band: Bullish Short Term Volatility Breakout and Trending	Long	Close price above upper bollinger band(33,1).     Volume above average volume(10).     Average volume(10) is above 300,000.
Bollinger Band: High Above Upper Bollinger Band	Neutral	High above upper bollinger band(20,2).     Average volume(5) is above 100,000.
DM: Bullish Directional Movement	Long	-DI(14) crossed below +DI(14)
Donchian Channels: High Above Upper Donchian Channels	Long	High crossed above the upper Donchian Channel(14,4)
MACD: Bullish MACD Crossover	Long	1. MACD(12,26) diff line crossed above the MACD(12,26) signal line. 2. MACD Histogram(12,26) is above 0.
Parabolic SAR: Bearish Parabolic SAR Reversal	Neutral	Parabolic SAR 1 day ago above close price 1 day ago for the last 5 days.     Parabolic SAR below close price
RSI: Short Term RSI 50 Bullish Crossover	Long	1. RSI(20) crossed above 50 within the last 1 day and RSI(20) 1 day ago below 50 for the last 5 days. 2. Volume above average volume(125). 3. Average volume(5) is above 100,000.



#### SIME DARBY BERHAD (4197)

#### SIME

Price updated at 27 May 2021 16:59

Last: <b>2.310</b>	Change: <b>+0.030</b>	Volume: <b>140,252</b>
Last: <b>2.3 10</b>	Change (%): +1.32	Range: <b>2.240 - 2.320</b>

TA Scanner Results based on historical data up to 27 May 2021

A Scariner Results based on Historical data up to 27 May 2021			
Condition	Signal	Explanation	
DM: Bullish Directional Movement	Long	-DI(14) crossed below +DI(14)	
MACD: Bullish MACD Crossover	Long	1. MACD(12,26) diff line crossed above the MACD(12,26) signal line. 2. MACD Histogram(12,26) is above 0.	
RSI: Short Term RSI 50 Bullish Crossover	Long	1. RSI(20) crossed above 50 within the last 1 day and RSI(20) 1 day ago below 50 for the last 5 days. 2. Volume above average volume(125). 3. Average volume(5) is above 100,000.	
Volume: 10 Days large value Buy Up trade	Long	1. 150K value Buy Up greater than Sell Down by 20% for 10 days. 2. 50K-100K value Buy Up greater than Sell Down by 20% for 10 days. 3. Average volume(10) is above 1000000	



#### SASBADI HOLDINGS **BERHAD (5252)**

#### **SASBADI**

Price updated at 27 May 2021 16:59

Last: <b>0.245</b>	Change: +0.005	Volume: <b>466,863</b>	
Last: <b>U.245</b>	Change (%): +2.08	Range: <b>0.240 - 0.260</b>	

TA Scanner Results based on historical data up to 27 May 2021

Condition	Signal	Explanation
Bollinger Band: Bullish Long Term Volatility Breakout and Trending	Long	Close price above upper bollinger band(33,1).     Volume above average volume(50).     Average volume(50) is above 300,000.
Bollinger Band: Bullish Short Term Volatility Breakout and Trending	Long	Close price above upper bollinger band(33,1).     Volume above average volume(10).     Average volume(10) is above 300,000.
Bollinger Band: High Above Upper Bollinger Band	Neutral	High above upper bollinger band(20,2).     Average volume(5) is above 100,000.
Donchian Channels: High Above Upper Donchian Channels	Long	High crossed above the upper Donchian Channel(14,4)
Price: New 52 Week High	Long	1. Stock reach a new 52 week high. 2. Average volume(30) is above 50000.

**Disclaimer:** The information on this page is provided as a service to readers. It does not constitute financial advice and/or any investment recommendations. Past performance is not indicative of future results. We assume no liability for damages resulting from or arising out of the use of such information. It would be best if you did your own research to make your personal investment decisions wisely or consult a licenced investment advisor.

#### **Insider Activity**

#### **Definition**

Insider Activity shows the trades made by substantial shareholders or directors of the company. Purchases by the directors and company share buyback may indicate the share price is undervalued and brings confidence to the price trend of the share price.



**ShareInvestor WebPro** > Fundamental > Insider Trades > click Search tab > Select Bursa > **click Stock name** > scroll up and leave at <Select Counter> Type Date Range for Announcement Date > click Search

Washing Change Barr		May 2021)	Bought	No. of Sha	res Afr
Effective Change Date	Stock Name	Buyer/ Seller Name [Classification]	/ (Sold) ['000]	Trade	
	<u> </u>		Total	Total	% Нє
1 May 2021 - 11 May 2021	3A	MR TEO KWEE HOCK [SSH]	350	48,641	9.922
8 May 2021 - 18 May 2021	ACOSTEC	DATO' SRI WONG CHOON LEONG [SSH]	20,471	20,471	5.722
7 May 2021 - 17 May 2021	AEON	EMPLOYEES PROVIDENT FUND BOARD [SSH]	-635	165,778	11.80
1 May 2021 - 11 May 2021	AEON	EMPLOYEES PROVIDENT FUND BOARD [SSH]	-15	166,413	11.85
8 May 2021 - 18 May 2021	AEONCR	STANDARD LIFE ABERDEEN PLC (REFER TO REMARKS) [SSH]	-6	16,149	6.325
8 May 2021 - 18 May 2021	AEONCR	ABERDEEN ASSET MANAGEMENT PLC [SSH]	-6	16,149	6.325
1 May 2021 - 11 May 2021	AIM	DATUK CHONG LOONG MEN [SSH]	997	22,897	9.463
0 May 2021 - 10 May 2021	AIM	DATUK CHONG LOONG MEN [SSH]	9,900	21,900	9.05
7 May 2021 - 17 May 2021	ALLIANZ	EMPLOYEES PROVIDENT FUND BOARD [SSH]	1	10,346	5.83
1 May 2021 - 11 May 2021	ALLIANZ	EMPLOYEES PROVIDENT FUND BOARD [SSH]	13	10,344	5.83
0 May 2021 - 10 May 2021	ALLIANZ	EMPLOYEES PROVIDENT FUND BOARD [SSH]	9	10,331	5.83
7 May 2021 - 17 May 2021	AMBANK	EMPLOYEES PROVIDENT FUND BOARD [SSH]	-200	322,321	9.74
6 May 2021 - 07 May 2021	AMTEL	GAINFACTOR SDN. BHD. [SSH]	-430	8,624	8.84
6 May 2021 - 06 May 2021	AMTEL-WA	GAINFACTOR SDN. BHD. [SSH]	-90	6,037	12.3
1 May 2021 - 11 May 2021	AMWAY	EMPLOYEES PROVIDENT FUND BOARD [SSH]	-4	11,046	6.72
0 May 2021 - 10 May 2021	AMWAY	EMPLOYEES PROVIDENT FUND BOARD [SSH]	-4	11,051	6.72
2 May 2021 - 17 May 2021	ANCOM	DATO' SIEW KA WEI [DIR/CEO]	55	52,811	21.7
2 May 2021 - 17 May 2021	ANCOM	DATO' SIEW KA WEI [SSH]	55	52,811	21.7
0 May 2021 - 10 May 2021	ANCOM	DATO' SIEW KA WEI [DIR/CEO]	31	52,756	21.7
0 May 2021 - 10 May 2021	ANCOM	DATO' SIEW KA WEI [SSH]	31	52,756	21.7
8 May 2021 - 18 May 2021	ARANK	TUAN HAJI AHMED AZHAR BIN ABDULLAH [DIR/CEO]	80	210	0.12
3 May 2021 - 18 May 2021 3 May 2021 - 18 May 2021	ARANK	DATO' SHAHRIR BIN ABDUL JALIL [DIR/CEO]	140	140	0.12
				140	0.08
7 May 2021 - 17 May 2021	ARANK	DATO' SHAHRIR BIN ABDUL JALIL [DIR/CEO]	-140		
7 May 2021 - 17 May 2021	ARANK	TUAN HAJI AHMED AZHAR BIN ABDULLAH [DIR/CEO]	-80	405 87	-
7 May 2021 - 17 May 2021	AWC	DATO' AHMAD KABEER BIN MOHAMED NAGOOR [SSH]	250	105,724	33.4
7 May 2021 - 17 May 2021	AWC	DATO' AHMAD KABEER BIN MOHAMED NAGOOR [DIR/CEO]	250	105,724	33.4
7 May 2021 - 19 May 2021	BAUTO	DATO' AMER HAMZAH BIN AHMAD [SSH]	775	168,178	14.4
7 May 2021 - 19 May 2021	BAUTO	DATO' SRI YEOH CHOON SAN [DIR/CEO]	775	167,223	14.3
7 May 2021 - 19 May 2021	BAUTO	DATO' SRI YEOH CHOON SAN [SSH]	775	167,223	14.3
7 May 2021 - 19 May 2021	BAUTO	DATO' LEE KOK CHUAN [SSH]	885	165,686	14.2
7 May 2021 - 19 May 2021	BAUTO	DATO' LEE KOK CHUAN [DIR/CEO]	885	165,686	14.2
7 May 2021 - 19 May 2021	BAUTO	DYNAMIC MILESTONE SDN BHD [SSH]	775	163,734	14.0
1 May 2021 - 11 May 2021	BAUTO	EMPLOYEES PROVIDENT FUND BOARD [SSH]	200	237,469	20.4
0 May 2021 - 10 May 2021	вімв	EMPLOYEES PROVIDENT FUND BOARD [SSH]	-49	280,335	13.5
7 May 2021 - 18 May 2021	BJCORP	TAN SRI DATO' SERI VINCENT TAN CHEE YIOUN [DIR/CEO]	-1,500	2,462,362	48.9
7 May 2021 - 18 May 2021	BJCORP	ENCIK ABDUL JALIL BIN ABDUL RASHEED [DIR/CEO]	1,800	174,721	3.47
7 May 2021 - 18 May 2021	BJCORP-LD	TAN SRI DATO' SERI VINCENT TAN CHEE YIOUN [DIR/CEO]	-921	318,864	55.6
1 May 2021 - 12 May 2021	BJFOOD		-10,894	240,212	67.6
	-	TAN SRI DATO' SERI VINCENT TAN CHEE YIOUN [SSH]			-
1 May 2021 - 11 May 2021	BJFOOD	BERJAYA CORPORATION BERHAD [SSH]	-11,000	195,630	55.0
1 May 2021 - 11 May 2021	BJFOOD	BERJAYA GROUP BERHAD [SSH]	-11,000	195,630	55.0
1 May 2021 - 11 May 2021	BJFOOD	JUARA SEJATI SDN BHD [SSH]	-11,000	46,330	13.0
11 May 2021 - 11 May 2021	BJFOOD	BERJAYA LAND BERHAD [SSH]	-11,000		
1 May 2021 - 11 May 2021	BJFOOD	TERAS MEWAH SDN BHD [SSH]	-11,000		
2 May 2021 - 12 May 2021	BOILERM	MR ADRIAN CHAIR YONG HUANG [DIR/CEO]			
2 May 2021 - 12 May 2021	DOILLIAM	MICADINAL CHAIR TOTAL HOART [DIIVELO]	15	215	0.04
0 May 2021 - 20 May 2021	BONIA	MR CHIANG SANG SEM [DIR/CEO]		215 142,683	
0 May 2021 - 20 May 2021			15		70.9
0 May 2021 - 20 May 2021 0 May 2021 - 20 May 2021	BONIA	MR CHIANG SANG SEM [DIR/CEO]	15 83	142,683	70.9 64.5
0 May 2021 - 20 May 2021 0 May 2021 - 20 May 2021 9 May 2021 - 19 May 2021	BONIA BONIA	MR CHIANG SANG SEM [DIR/CEO] MR CHIANG SANG SEM [SSH]	15 83 83	142,683 129,816	70.9 64.5 70.9
0 May 2021 - 20 May 2021 0 May 2021 - 20 May 2021 9 May 2021 - 19 May 2021 9 May 2021 - 19 May 2021	BONIA BONIA BONIA	MR CHIANG SANG SEM [DIR/CEO] MR CHIANG SANG SEM [SSH] MR CHIANG SANG SEM [DIR/CEO]	15 83 83 54	142,683 129,816 142,600	70.9 64.5 70.9 64.5
0 May 2021 - 20 May 2021 0 May 2021 - 20 May 2021 9 May 2021 - 19 May 2021 9 May 2021 - 19 May 2021 8 May 2021 - 18 May 2021	BONIA BONIA BONIA	MR CHIANG SANG SEM [DIR/CEO]  MR CHIANG SANG SEM [SSH]  MR CHIANG SANG SEM [DIR/CEO]  MR CHIANG SANG SEM [SSH]	15 83 83 54 54	142,683 129,816 142,600 129,734	70.9 64.5 70.9 64.5 70.9
0 May 2021 - 20 May 2021 0 May 2021 - 20 May 2021 9 May 2021 - 19 May 2021 9 May 2021 - 19 May 2021 8 May 2021 - 18 May 2021 8 May 2021 - 18 May 2021	BONIA BONIA BONIA BONIA	MR CHIANG SANG SEM [DIR/CEO]  MR CHIANG SANG SEM [SSH]  MR CHIANG SANG SEM [DIR/CEO]  MR CHIANG SANG SEM [SSH]  MR CHIANG SANG SEM [DIR/CEO]	15 83 83 54 54 26	142,683 129,816 142,600 129,734 142,547	0.04 70.9 64.5 70.9 64.5 70.9 64.5 70.9
0 May 2021 - 20 May 2021 0 May 2021 - 20 May 2021 9 May 2021 - 19 May 2021 9 May 2021 - 19 May 2021 8 May 2021 - 18 May 2021 8 May 2021 - 18 May 2021 7 May 2021 - 17 May 2021	BONIA BONIA BONIA BONIA BONIA BONIA	MR CHIANG SANG SEM [DIR/CEO]  MR CHIANG SANG SEM [SSH]  MR CHIANG SANG SEM [DIR/CEO]  MR CHIANG SANG SEM [SSH]  MR CHIANG SANG SEM [DIR/CEO]  MR CHIANG SANG SEM [SSH]	15 83 83 54 54 26 26	142,683 129,816 142,600 129,734 142,547 129,680	70.9 64.5 70.9 64.5 70.9 64.5 70.9
0 May 2021 - 20 May 2021 0 May 2021 - 20 May 2021 9 May 2021 - 19 May 2021 9 May 2021 - 19 May 2021 8 May 2021 - 18 May 2021 8 May 2021 - 18 May 2021 7 May 2021 - 17 May 2021 7 May 2021 - 17 May 2021	BONIA BONIA BONIA BONIA BONIA BONIA BONIA	MR CHIANG SANG SEM [DIR/CEO]  MR CHIANG SANG SEM [SSH]  MR CHIANG SANG SEM [DIR/CEO]  MR CHIANG SANG SEM [SSH]  MR CHIANG SANG SEM [DIR/CEO]  MR CHIANG SANG SEM [SSH]  MR CHIANG SANG SEM [SSH]	15 83 83 54 54 26 26 94	142,683 129,816 142,600 129,734 142,547 129,680 142,521	70.9 64.5 70.9 64.5 70.9 64.5 70.9
0 May 2021 - 20 May 2021 0 May 2021 - 20 May 2021 9 May 2021 - 19 May 2021 9 May 2021 - 19 May 2021 8 May 2021 - 18 May 2021 8 May 2021 - 18 May 2021 7 May 2021 - 17 May 2021 7 May 2021 - 17 May 2021 7 May 2021 - 17 May 2021	BONIA	MR CHIANG SANG SEM [DIR/CEO]  MR CHIANG SANG SEM [SSH]  MR CHIANG SANG SEM [DIR/CEO]  MR CHIANG SANG SEM [SSH]  MR CHIANG SANG SEM [SSH]  MR CHIANG SANG SEM [SSH]  MR CHIANG SANG SEM [DIR/CEO]  MR CHIANG SANG SEM [DIR/CEO]  MR CHIANG SANG SEM [SSH]  EMPLOYEES PROVIDENT FUND BOARD [SSH]	15 83 83 54 54 26 26 94 94 500	142,683 129,816 142,600 129,734 142,547 129,680 142,521 129,654 56,934	70.9 64.5 70.9 64.5 70.9 64.5 70.9 64.5 7.03
0 May 2021 - 20 May 2021 0 May 2021 - 20 May 2021 9 May 2021 - 19 May 2021 9 May 2021 - 19 May 2021 8 May 2021 - 18 May 2021 8 May 2021 - 18 May 2021 7 May 2021 - 17 May 2021 2 May 2021 - 12 May 2021	BONIA BURSA BURSA	MR CHIANG SANG SEM [DIR/CEO]  MR CHIANG SANG SEM [SSH]  MR CHIANG SANG SEM [DIR/CEO]  MR CHIANG SANG SEM [SSH]  MR CHIANG SANG SEM [SSH]  MR CHIANG SANG SEM [SSH]  MR CHIANG SANG SEM [DIR/CEO]  MR CHIANG SANG SEM [DIR/CEO]  MR CHIANG SANG SEM [SSH]  EMPLOYEES PROVIDENT FUND BOARD [SSH]  EMPLOYEES PROVIDENT FUND BOARD [SSH]	15 83 83 54 54 26 26 94 94 500 300	142,683 129,816 142,600 129,734 142,547 129,680 142,521 129,654 56,934 56,434	70.9 64.5 70.9 64.5 70.9 64.5 70.9 64.5 7.03 6.97
0 May 2021 - 20 May 2021 0 May 2021 - 20 May 2021 9 May 2021 - 19 May 2021 9 May 2021 - 19 May 2021 8 May 2021 - 18 May 2021 8 May 2021 - 18 May 2021 7 May 2021 - 17 May 2021 2 May 2021 - 12 May 2021 2 May 2021 - 12 May 2021 1 May 2021 - 11 May 2021	BONIA BURSA BURSA BURSA	MR CHIANG SANG SEM [DIR/CEO]  MR CHIANG SANG SEM [SSH]  MR CHIANG SANG SEM [DIR/CEO]  MR CHIANG SANG SEM [SSH]  EMPLOYEES PROVIDENT FUND BOARD [SSH]  EMPLOYEES PROVIDENT FUND BOARD [SSH]  EMPLOYEES PROVIDENT FUND BOARD [SSH]	15 83 83 54 54 26 26 94 94 500 300 700	142,683 129,816 142,600 129,734 142,547 129,680 142,521 129,654 56,934 56,434 56,134	70.9 64.5 70.9 64.5 70.9 64.5 70.9 64.5 7.03 6.97
0 May 2021 - 20 May 2021 0 May 2021 - 20 May 2021 9 May 2021 - 19 May 2021 9 May 2021 - 19 May 2021 8 May 2021 - 18 May 2021 8 May 2021 - 18 May 2021 7 May 2021 - 17 May 2021 7 May 2021 - 17 May 2021 7 May 2021 - 17 May 2021 2 May 2021 - 12 May 2021 1 May 2021 - 11 May 2021 1 May 2021 - 11 May 2021 1 May 2021 - 11 May 2021 0 May 2021 - 11 May 2021	BONIA BURSA BURSA BURSA BURSA	MR CHIANG SANG SEM [DIR/CEO]  MR CHIANG SANG SEM [SSH]  EMPLOYEES PROVIDENT FUND BOARD [SSH]	15 83 83 54 54 26 26 94 94 500 300 700 358	142,683 129,816 142,600 129,734 142,547 129,680 142,521 129,654 56,934 56,434 56,134 55,434	70.99 64.5 70.99 64.5 70.99 64.5 7.03 6.97 6.93 6.85
0 May 2021 - 20 May 2021 0 May 2021 - 20 May 2021 9 May 2021 - 19 May 2021 9 May 2021 - 19 May 2021 8 May 2021 - 18 May 2021 8 May 2021 - 18 May 2021 7 May 2021 - 17 May 2021 7 May 2021 - 17 May 2021 7 May 2021 - 12 May 2021 1 May 2021 - 11 May 2021 1 May 2021 - 11 May 2021 1 May 2021 - 10 May 2021 0 May 2021 - 10 May 2021 7 May 2021 - 10 May 2021	BONIA BURSA BURSA BURSA BURSA CCB	MR CHIANG SANG SEM [DIR/CEO]  MR CHIANG SANG SEM [SSH]  MR CHIANG SANG SEM [DIR/CEO]  MR CHIANG SANG SEM [SSH]  MR CHIANG SANG SEM [DIR/CEO]  MR CHIANG SANG SEM [DIR/CEO]  MR CHIANG SANG SEM [SSH]  EMPLOYEES PROVIDENT FUND BOARD [SSH]	15 83 83 54 54 26 26 94 94 500 300 700 358 2	142,683 129,816 142,600 129,734 142,547 129,680 142,521 129,654 56,934 56,434 56,134 55,434 76,207	70.9 64.5 70.9 64.5 70.9 64.5 7.03 6.97 6.93 6.85 75.6
0 May 2021 - 20 May 2021 0 May 2021 - 20 May 2021 9 May 2021 - 19 May 2021 9 May 2021 - 19 May 2021 8 May 2021 - 18 May 2021 8 May 2021 - 18 May 2021 7 May 2021 - 17 May 2021 7 May 2021 - 17 May 2021 7 May 2021 - 17 May 2021 1 May 2021 - 11 May 2021 1 May 2021 - 11 May 2021 1 May 2021 - 10 May 2021 1 May 2021 - 10 May 2021 7 May 2021 - 10 May 2021 7 May 2021 - 17 May 2021	BONIA CONICA BONIA BONIA CONICA BURSA BURSA BURSA CCB CCB	MR CHIANG SANG SEM [DIR/CEO]  MR CHIANG SANG SEM [SSH]  MR CHIANG SANG SEM [DIR/CEO]  MR CHIANG SANG SEM [SSH]  EMPLOYEES PROVIDENT FUND BOARD [SSH]  JARDINE MATHESON HOLDINGS LIMITED [SSH]	15 83 83 54 54 26 26 94 94 500 300 700 358 2	142,683 129,816 142,600 129,734 142,547 129,680 142,521 129,654 56,934 56,434 56,134 55,434 76,207 76,207	70.9 64.5 70.9 64.5 70.9 64.5 70.9 64.5 7.03 6.93 6.85 75.6
0 May 2021 - 20 May 2021 0 May 2021 - 20 May 2021 9 May 2021 - 19 May 2021 9 May 2021 - 19 May 2021 8 May 2021 - 18 May 2021 8 May 2021 - 18 May 2021 7 May 2021 - 17 May 2021 7 May 2021 - 17 May 2021 2 May 2021 - 17 May 2021 1 May 2021 - 11 May 2021 1 May 2021 - 10 May 2021 1 May 2021 - 10 May 2021 7 May 2021 - 17 May 2021 7 May 2021 - 17 May 2021 7 May 2021 - 17 May 2021	BONIA BURSA BURSA BURSA CCB CCB	MR CHIANG SANG SEM [DIR/CEO]  MR CHIANG SANG SEM [SSH]  MR CHIANG SANG SEM [DIR/CEO]  MR CHIANG SANG SEM [SSH]  EMPLOYEES PROVIDENT FUND BOARD [SSH]  JARDINE STRATEGIC LIMITED [SSH]  JARDINE MATHESON HOLDINGS LIMITED [SSH]  JARDINE STRATEGIC LIMITED [SSH]	15 83 83 54 54 26 26 94 94 90 300 700 358 2	142,683 129,816 142,600 129,734 142,547 129,680 142,521 129,654 56,934 56,934 56,134 55,434 76,207 76,207	70.9 64.5 70.9 64.5 70.9 64.5 70.9 64.5 7.03 6.93 6.85 75.6 75.6
0 May 2021 - 20 May 2021 0 May 2021 - 20 May 2021 9 May 2021 - 19 May 2021 9 May 2021 - 19 May 2021 8 May 2021 - 18 May 2021 8 May 2021 - 18 May 2021 7 May 2021 - 17 May 2021 7 May 2021 - 17 May 2021 2 May 2021 - 17 May 2021 1 May 2021 - 11 May 2021 1 May 2021 - 11 May 2021 1 May 2021 - 11 May 2021 1 May 2021 - 17 May 2021 7 May 2021 - 17 May 2021 7 May 2021 - 17 May 2021 7 May 2021 - 17 May 2021	BONIA BURSA BURSA BURSA CCB CCB	MR CHIANG SANG SEM [DIR/CEO]  MR CHIANG SANG SEM [SSH]  MR CHIANG SANG SEM [DIR/CEO]  MR CHIANG SANG SEM [SSH]  MR CHIANG SANG SEM [SSH]  MR CHIANG SANG SEM [DIR/CEO]  MR CHIANG SANG SEM [DIR/CEO]  MR CHIANG SANG SEM [SSH]  MR CHIANG SANG SEM [SSH]  EMPLOYEES PROVIDENT FUND BOARD [SSH]  JAPLINYESTMENTS LIMITED [SSH]  JARDINE MATHESON HOLDINGS LIMITED [SSH]  JARDINE STRATEGIC LIMITED [SSH]  JSH ASIAN HOLDINGS LIMITED [SSH]	15 83 83 54 54 26 26 94 94 500 300 700 358 2 2	142,683 129,816 142,600 129,734 142,547 129,680 142,521 129,654 56,934 56,434 56,434 76,207 76,207 76,207	70.9 64.5 70.9 64.5 70.9 64.5 70.9 64.5 75.6 75.6 75.6
0 May 2021 - 20 May 2021 0 May 2021 - 20 May 2021 9 May 2021 - 19 May 2021 9 May 2021 - 19 May 2021 8 May 2021 - 18 May 2021 8 May 2021 - 18 May 2021 7 May 2021 - 17 May 2021 7 May 2021 - 17 May 2021 7 May 2021 - 17 May 2021 1 May 2021 - 11 May 2021 1 May 2021 - 11 May 2021 0 May 2021 - 17 May 2021 7 May 2021 - 17 May 2021	BONIA BURSA BURSA CCB CCB CCB	MR CHIANG SANG SEM [DIR/CEO]  MR CHIANG SANG SEM [SSH]  EMPLOYEES PROVIDENT FUND BOARD [SSH]  JAPLINESS PROVIDENT FUND BOARD [SSH]  JAPLINESS PROVIDENT FUND BOARD [SSH]  JAPLINESS PROVIDENT FUND BOARD [SSH]  JARDINE MATHESON HOLDINGS LIMITED [SSH]  JARDINE STRATEGIC LIMITED [SSH]  JARDINE STRATEGIC LIMITED [SSH]  JARDINE STRATEGIC SINGAPORE PTE LTD [SSH]	15 83 83 54 54 26 26 94 94 500 300 700 358 2 2 2	142,683 129,816 142,600 129,734 142,547 129,680 142,521 129,654 56,934 56,434 56,434 76,207 76,207 76,207 76,207	70.9 64.5 70.9 64.5 70.9 64.5 70.9 64.5 75.6 75.6 75.6 75.6
0 May 2021 - 20 May 2021 0 May 2021 - 20 May 2021 9 May 2021 - 19 May 2021 9 May 2021 - 19 May 2021 8 May 2021 - 18 May 2021 8 May 2021 - 18 May 2021 7 May 2021 - 17 May 2021 7 May 2021 - 17 May 2021 7 May 2021 - 17 May 2021 10 May 2021 - 10 May 2021 7 May 2021 - 10 May 2021 7 May 2021 - 17 May 2021	BONIA BURSA BURSA BURSA CCB CCB CCB CCB	MR CHIANG SANG SEM [DIR/CEO] MR CHIANG SANG SEM [SSH] MR CHIANG SANG SEM [SSH] MR CHIANG SANG SEM [DIR/CEO] MR CHIANG SANG SEM [SSH] MR CHIANG SANG SEM [SSH] MR CHIANG SANG SEM [DIR/CEO] MR CHIANG SANG SEM [SSH] MR CHIANG SANG SEM [DIR/CEO] MR CHIANG SANG SEM [SSH] EMPLOYEES PROVIDENT FUND BOARD [SSH] JARDINE STRATEGIC LIMITED [SSH] JARDINE STRATEGIC LIMITED [SSH] JARDINE STRATEGIC LIMITED [SSH] JARDINE STRATEGIC SINGAPORE PTE LTD [SSH] JARDINE STRATEGIC SINGAPORE PTE LTD [SSH] JARDINE STRATEGIC SINGAPORE PTE LTD [SSH]	15 83 83 54 54 26 94 95 500 300 700 358 2 2 2 2	142,683 129,816 142,600 129,734 142,547 129,680 142,521 129,654 56,934 56,134 56,134 76,207 76,207 76,207 76,207 76,207	70.9 64.5 70.9 64.5 70.9 64.5 70.9 64.5 75.6 75.6 75.6 75.6 75.6
0 May 2021 - 20 May 2021 0 May 2021 - 20 May 2021 9 May 2021 - 19 May 2021 9 May 2021 - 19 May 2021 8 May 2021 - 18 May 2021 8 May 2021 - 18 May 2021 7 May 2021 - 17 May 2021 7 May 2021 - 17 May 2021 7 May 2021 - 17 May 2021 2 May 2021 - 17 May 2021 0 May 2021 - 17 May 2021 1 May 2021 - 17 May 2021 7 May 2021 - 17 May 2021	BONIA BURSA BURSA BURSA CCB CCB CCB CCB CCB	MR CHIANG SANG SEM [DIR/CEO]  MR CHIANG SANG SEM [SSH]  MR CHIANG SANG SEM [DIR/CEO]  MR CHIANG SANG SEM [DIR/CEO]  MR CHIANG SANG SEM [DIR/CEO]  MR CHIANG SANG SEM [SSH]  EMPLOYEES PROVIDENT FUND BOARD [SSH]  JAPLINES PROVIDENT FUND BOARD [SSH]  JAPLINES TRATEGIC LIMITED [SSH]  JARDINE STRATEGIC LIMITED [SSH]  JARDINE STRATEGIC SINGAPORE PTE LTD [SSH]  JARDINE CYCLE & CARRIAGE LIMITED [SSH]	15 83 83 54 54 26 26 94 94 500 300 700 358 2 2 2 2 2	142,683 129,816 142,600 129,734 142,547 129,680 142,521 129,654 56,934 56,434 56,134 55,434 76,207 76,207 76,207 76,207 76,207 76,207	70.9 64.5 70.9 64.5 70.9 64.5 7.03 6.97 6.93 75.6 75.6 75.6 75.6 75.6
0 May 2021 - 20 May 2021 0 May 2021 - 20 May 2021 9 May 2021 - 19 May 2021 9 May 2021 - 19 May 2021 8 May 2021 - 18 May 2021 8 May 2021 - 18 May 2021 7 May 2021 - 17 May 2021 7 May 2021 - 17 May 2021 7 May 2021 - 17 May 2021 10 May 2021 - 17 May 2021 7 May 2021 - 17 May 2021	BONIA BURSA BURSA BURSA CCB CCB CCB CCB	MR CHIANG SANG SEM [DIR/CEO] MR CHIANG SANG SEM [SSH] MR CHIANG SANG SEM [SSH] MR CHIANG SANG SEM [DIR/CEO] MR CHIANG SANG SEM [SSH] MR CHIANG SANG SEM [SSH] MR CHIANG SANG SEM [DIR/CEO] MR CHIANG SANG SEM [SSH] MR CHIANG SANG SEM [DIR/CEO] MR CHIANG SANG SEM [SSH] EMPLOYEES PROVIDENT FUND BOARD [SSH] JARDINE STRATEGIC LIMITED [SSH] JARDINE STRATEGIC LIMITED [SSH] JARDINE STRATEGIC LIMITED [SSH] JARDINE STRATEGIC SINGAPORE PTE LTD [SSH] JARDINE STRATEGIC SINGAPORE PTE LTD [SSH] JARDINE STRATEGIC SINGAPORE PTE LTD [SSH]	15 83 83 54 54 26 94 95 500 300 700 358 2 2 2 2	142,683 129,816 142,600 129,734 142,547 129,680 142,521 129,654 56,934 56,134 56,134 76,207 76,207 76,207 76,207 76,207	70.9 64.5 70.9 64.5 70.9 64.5 7.03 6.97 6.93 75.6 75.6 75.6 75.6 75.6
0 May 2021 - 20 May 2021 0 May 2021 - 20 May 2021 9 May 2021 - 19 May 2021 9 May 2021 - 19 May 2021 8 May 2021 - 18 May 2021 8 May 2021 - 18 May 2021 8 May 2021 - 18 May 2021 7 May 2021 - 17 May 2021 7 May 2021 - 17 May 2021 7 May 2021 - 17 May 2021 0 May 2021 - 11 May 2021 1 May 2021 - 17 May 2021 7 May 2021 - 17 May 2021 2 May 2021 - 12 May 2021 2 May 2021 - 12 May 2021 2 May 2021 - 12 May 2021	BONIA BURSA BURSA BURSA CCB CCB CCB CCB CCB	MR CHIANG SANG SEM [DIR/CEO]  MR CHIANG SANG SEM [SSH]  MR CHIANG SANG SEM [DIR/CEO]  MR CHIANG SANG SEM [DIR/CEO]  MR CHIANG SANG SEM [DIR/CEO]  MR CHIANG SANG SEM [SSH]  EMPLOYEES PROVIDENT FUND BOARD [SSH]  JAPLINES PROVIDENT FUND BOARD [SSH]  JAPLINES TRATEGIC LIMITED [SSH]  JARDINE STRATEGIC LIMITED [SSH]  JARDINE STRATEGIC SINGAPORE PTE LTD [SSH]  JARDINE CYCLE & CARRIAGE LIMITED [SSH]	15 83 83 54 54 26 26 94 94 500 300 700 358 2 2 2 2 2 2	142,683 129,816 142,600 129,734 142,547 129,680 142,521 129,654 56,934 56,434 56,134 55,434 76,207 76,207 76,207 76,207 76,207 76,207	70.9 64.5 70.9 64.5 70.9 64.5 70.9 64.5 75.6 75.6 75.6 75.6 75.6 75.6 75.6
0 May 2021 - 20 May 2021 0 May 2021 - 20 May 2021 9 May 2021 - 19 May 2021 9 May 2021 - 19 May 2021 8 May 2021 - 18 May 2021 8 May 2021 - 18 May 2021 8 May 2021 - 17 May 2021 7 May 2021 - 17 May 2021 7 May 2021 - 17 May 2021 2 May 2021 - 11 May 2021 1 May 2021 - 11 May 2021 2 May 2021 - 17 May 2021 7 May 2021 - 17 May 2021 2 May 2021 - 12 May 2021	BONIA BURSA BURSA BURSA CCB CCB CCB CCB CCB CCB	MR CHIANG SANG SEM [DIR/CEO]  MR CHIANG SANG SEM [SSH]  EMPLOYEES PROVIDENT FUND BOARD [SSH]  JAPLINESTMENTS LIMITED [SSH]  JARDINE MATHESON HOLDINGS LIMITED [SSH]  JARDINE STRATEGIC LIMITED [SSH]  JARDINE STRATEGIC SINGAPORE PTE LTD [SSH]  JARDINE STRATEGIC SINGAPORE PTE LTD [SSH]  JARDINE CYCLE & CARRIAGE LIMITED [SSH]  JARDINE STRATEGIC SINGAPORE PTE LTD [SSH]	15 83 83 54 26 26 94 94 500 300 700 358 2 2 2 2 2 2 2	142,683 129,816 142,600 129,734 142,547 129,680 142,521 129,654 56,934 56,434 56,134 55,434 76,207 76,207 76,207 76,207 76,207 76,207 76,207 76,207 76,207 76,207 76,207 76,207 76,207 76,207 76,207	70.9 64.5 70.9 64.5 70.9 64.5 70.9 64.5 75.6 75.6 75.6 75.6 75.6 75.6 75.6 75
0 May 2021 - 20 May 2021 0 May 2021 - 20 May 2021 9 May 2021 - 19 May 2021 9 May 2021 - 19 May 2021 9 May 2021 - 19 May 2021 8 May 2021 - 18 May 2021 8 May 2021 - 18 May 2021 7 May 2021 - 17 May 2021 7 May 2021 - 17 May 2021 7 May 2021 - 17 May 2021 1 May 2021 - 11 May 2021 1 May 2021 - 11 May 2021 7 May 2021 - 17 May 2021 2 May 2021 - 12 May 2021	BONIA BURSA BURSA BURSA CCB CCB CCB CCB CCB CCB CCB CCB CCB CC	MR CHIANG SANG SEM [DIR/CEO]  MR CHIANG SANG SEM [SSH]  EMPLOYEES PROVIDENT FUND BOARD [SSH]  JARDINES TRATEGIC LIMITED [SSH]  JARDINE MATHESON HOLDINGS LIMITED [SSH]  JARDINE STRATEGIC LIMITED [SSH]  JARDINE STRATEGIC SINGAPORE PTE LTD [SSH]  JARDINE CYCLE & CARRIAGE LIMITED [SSH]  JARDINE STRATEGIC SINGAPORE PTE LTD [SSH]  JARDINE STRATEGIC SINIGAPORE PTE LTD [SSH]	15 83 83 54 54 26 26 94 94 500 300 700 358 2 2 2 2 2 2 2 2	142,683 129,816 142,600 129,734 142,547 129,680 142,521 129,654 56,934 56,134 56,134 55,434 76,207 76,207 76,207 76,207 76,207 76,207 76,207 76,207 76,207 76,207 76,207 76,207 76,205 76,205	70.9 64.5 70.9 64.5 70.9 64.5 70.9 64.5 75.6 75.6 75.6 75.6 75.6 75.6 75.6 75
0 May 2021 - 20 May 2021 0 May 2021 - 20 May 2021 9 May 2021 - 19 May 2021 9 May 2021 - 19 May 2021 8 May 2021 - 18 May 2021 8 May 2021 - 18 May 2021 7 May 2021 - 17 May 2021 7 May 2021 - 17 May 2021 2 May 2021 - 17 May 2021 1 May 2021 - 17 May 2021 1 May 2021 - 17 May 2021 2 May 2021 - 17 May 2021 7 May 2021 - 17 May 2021 2 May 2021 - 17 May 2021 2 May 2021 - 17 May 2021 2 May 2021 - 18 May 2021 2 May 2021 - 12 May 2021	BONIA BURSA BURSA BURSA CCB CCB CCB CCCB CCCB CCCB CCCB CCCB	MR CHIANG SANG SEM [DIR/CEO]  MR CHIANG SANG SEM [SSH]  MR CHIANG SANG SEM [DIR/CEO]  MR CHIANG SANG SEM [SSH]  EMPLOYEES PROVIDENT FUND BOARD [SSH]  JMH INVESTMENTS LIMITED [SSH]  JARDINE MATHESON HOLDINGS LIMITED [SSH]  JARDINE STRATEGIC LIMITED [SSH]  JARDINE STRATEGIC SINGAPORE PTE LTD [SSH]  JARDINE STRATEGIC LIMITED [SSH]  JANDINE STRATEGIC LIMITED [SSH]  JANDINE STRATEGIC LIMITED [SSH]	15 83 83 54 54 26 94 94 500 300 700 358 2 2 2 2 2 2 2 9	142,683 129,816 142,600 129,734 142,547 129,680 142,521 129,654 56,934 56,434 56,134 55,434 76,207 76,207 76,207 76,207 76,207 76,207 76,207 76,207 76,207 76,207 76,205 76,205 76,205 76,205 76,205	70.9 64.5 70.9 64.5 70.9 64.5 70.9 64.5 75.6 75.6 75.6 75.6 75.6 75.6 75.6 75
0 May 2021 - 20 May 2021 0 May 2021 - 20 May 2021 9 May 2021 - 19 May 2021 9 May 2021 - 19 May 2021 8 May 2021 - 18 May 2021 8 May 2021 - 18 May 2021 8 May 2021 - 18 May 2021 7 May 2021 - 17 May 2021 7 May 2021 - 17 May 2021 17 May 2021 - 17 May 2021 10 May 2021 - 10 May 2021 10 May 2021 - 11 May 2021 17 May 2021 - 17 May 2021 2 May 2021 - 17 May 2021 2 May 2021 - 18 May 2021 2 May 2021 - 18 May 2021 2 May 2021 - 12 May 2021	BONIA CCB CCB CCB CCB CCB CCB CCB CCB CCB CC	MR CHIANG SANG SEM [DIR/CEO]  MR CHIANG SANG SEM [SSH]  MR CHIANG SANG SEM [DIR/CEO]  MR CHIANG SANG SEM [SSH]  EMPLOYEES PROVIDENT FUND BOARD [SSH]  JMH INVESTMENTS LIMITED [SSH]  JARDINE STRATEGIC LIMITED [SSH]  JARDINE STRATEGIC LIMITED [SSH]  JARDINE STRATEGIC SINGAPORE PTE LTD [SSH]  JARDINE STRATEGIC LIMITED [SSH]	15 83 83 54 54 26 26 94 94 500 300 700 358 2 2 2 2 2 2 9 9 9	142,683 129,816 142,600 129,734 142,547 129,680 142,521 129,654 56,934 56,434 56,434 56,434 56,207 76,207 76,207 76,207 76,207 76,207 76,207 76,207 76,207 76,207 76,207 76,207 76,207 76,205 76,205 76,205 76,205 76,205 76,205 76,205 76,205	70.9 64.5 70.9 64.5 70.9 64.5 70.9 64.5 70.9 6.9 75.6 75.6 75.6 75.6 75.6 75.6 75.6 75.6
0 May 2021 - 20 May 2021 0 May 2021 - 20 May 2021 9 May 2021 - 19 May 2021 9 May 2021 - 19 May 2021 8 May 2021 - 18 May 2021 8 May 2021 - 18 May 2021 8 May 2021 - 18 May 2021 7 May 2021 - 17 May 2021 7 May 2021 - 17 May 2021 1 May 2021 - 17 May 2021 7 May 2021 - 17 May 2021 2 May 2021 - 17 May 2021 2 May 2021 - 17 May 2021 2 May 2021 - 12 May 2021	BONIA CCB CCB CCB CCB CCB CCB CCB CCB CCB CC	MR CHIANG SANG SEM [DIR/CEO]  MR CHIANG SANG SEM [SSH]  EMPLOYEES PROVIDENT FUND BOARD [SSH]  JAPLINES PROVIDENT FUND BOARD [SSH]  JAPLINES PROVIDENT FUND BOARD [SSH]  JARDINE STRATEGIC LIMITED [SSH]  JARDINE STRATEGIC LIMITED [SSH]  JARDINE STRATEGIC SINGAPORE PTE LTD [SSH]  JARDINE STRATEGIC SINGAPORE PTE LTD [SSH]  JARDINE STRATEGIC LIMITED [SSH]  JARDINE STRATEGIC LIMITED [SSH]  JARDINE STRATEGIC SINGAPORE PTE LTD [SSH]  JARDINE STRATEGIC LIMITED [SSH]	15 83 83 54 54 26 26 94 94 500 300 700 358 2 2 2 2 2 9 9 9 9 9 9 9 9 9 9 9 9 9	142,683 129,816 142,600 129,734 142,547 129,680 142,521 129,654 56,934 56,934 56,134 55,434 76,207 76,207 76,207 76,207 76,207 76,207 76,207 76,205	70.9 64.5 70.9 64.5 70.9 64.5 70.9 64.5 75.6 75.6 75.6 75.6 75.6 75.6 75.6 75
0 May 2021 - 20 May 2021 0 May 2021 - 20 May 2021 9 May 2021 - 19 May 2021 9 May 2021 - 19 May 2021 8 May 2021 - 18 May 2021 8 May 2021 - 18 May 2021 8 May 2021 - 18 May 2021 7 May 2021 - 17 May 2021 7 May 2021 - 17 May 2021 7 May 2021 - 17 May 2021 1 May 2021 - 10 May 2021 1 May 2021 - 11 May 2021 0 May 2021 - 11 May 2021 7 May 2021 - 17 May 2021 2 May 2021 - 12 May 2021	BONIA CCB CCB CCB CCCB CCCB CCCB CCCB CCCB	MR CHIANG SANG SEM [DIR/CEO]  MR CHIANG SANG SEM [SSH]  MR CHIANG SANG SEM [SSH]  MR CHIANG SANG SEM [DIR/CEO]  MR CHIANG SANG SEM [SSH]  MR CHIANG SANG SEM [SSH]  MR CHIANG SANG SEM [DIR/CEO]  MR CHIANG SANG SEM [SSH]  EMPLOYEES PROVIDENT FUND BOARD [SSH]  EMPLOYEES PROVIDENT FUND BOARD [SSH]  EMPLOYEES PROVIDENT FUND BOARD [SSH]  JARDINE STRATEGIC LIMITED [SSH]  JARDINE STRATEGIC LIMITED [SSH]  JARDINE STRATEGIC SINGAPORE PTE LTD [SSH]  JARDINE STRATEGIC LIMITED [SSH]  JARDINE CYCLE & CARRIAGE LIMITED [SSH]  JARDINE CYCLE & CARRIAGE LIMITED [SSH]  JARDINE CYCLE & CARRIAGE LIMITED [SSH]  JARDINE STRATEGIC LIMITED [SSH]  JARDINE CYCLE & CARRIAGE LIMITED [SSH]  JARDINE STRATEGIC LIMITED [SSH]  JARDINE CYCLE & CARRIAGE LIMITED [SSH]  JARDINE STRATEGIC LIMITED [SSH]	15 83 83 54 54 26 94 95 90 300 700 358 2 2 2 2 2 9 9 9 9 9 9 9 9 9 9 9 9 9	142,683 129,816 142,600 129,734 142,547 129,680 142,521 129,654 56,934 56,134 56,134 55,434 76,207 76,207 76,207 76,207 76,207 76,207 76,207 76,205	70.9 64.5 70.9 64.5 70.9 64.5 70.9 64.5 75.6 6.9 75.6 75.6 75.6 75.6 75.6 75.6 75.6 75.6
0 May 2021 - 20 May 2021 0 May 2021 - 20 May 2021 9 May 2021 - 19 May 2021 9 May 2021 - 19 May 2021 8 May 2021 - 18 May 2021 8 May 2021 - 18 May 2021 8 May 2021 - 18 May 2021 7 May 2021 - 17 May 2021 7 May 2021 - 17 May 2021 7 May 2021 - 17 May 2021 10 May 2021 - 11 May 2021 10 May 2021 - 17 May 2021 7 May 2021 - 17 May 2021 2 May 2021 - 17 May 2021 2 May 2021 - 12 May 2021	BONIA BURSA BURSA BURSA CCB CCB CCB CCB CCB CCCB CCCB CCCB CC	MR CHIANG SANG SEM [DIR/CEO]  MR CHIANG SANG SEM [SSH]  EMPLOYEES PROVIDENT FUND BOARD [SSH]  JAPLINES PROVIDENT FUND BOARD [SSH]  JAPLINES STRATEGIC LIMITED [SSH]  JARDINE STRATEGIC LIMITED [SSH]  JARDINE STRATEGIC SINGAPORE PTE LTD [SSH]  JARDINE STRATEGIC SINGAPORE PTE LTD [SSH]  JARDINE STRATEGIC LIMITED [SSH]  JARDINE MATHESON HOLDINGS LIMITED [SSH]  JARDINE MATHESON HOLDINGS LIMITED [SSH]  OPEN ROAD ASIA SDN BHD [SSH]  MR BOEY TAK KONG [DIR/CEO]  TAN SRI LEE KIM TIONG @ LEE KIM YEW [SSH]	15 83 83 54 54 26 26 94 94 500 300 700 358 2 2 2 2 2 2 9 9 9 9 9 9 9 9 9 9 9 9 9	142,683 129,816 142,600 129,734 142,547 129,680 142,551 129,654 56,934 56,434 56,134 56,134 56,134 76,207 76,207 76,207 76,207 76,207 76,207 76,205	70.96 64.57 70.99 64.57 70.99 64.57 70.99 6.93 75.66 75.66 75.66 75.66 75.66 75.66 75.66 75.66 75.66 75.66 75.66 75.66 75.66
0 May 2021 - 20 May 2021 0 May 2021 - 20 May 2021 9 May 2021 - 19 May 2021 9 May 2021 - 19 May 2021 8 May 2021 - 18 May 2021 8 May 2021 - 18 May 2021 8 May 2021 - 18 May 2021 7 May 2021 - 17 May 2021 7 May 2021 - 17 May 2021 7 May 2021 - 17 May 2021 10 May 2021 - 17 May 2021 7 May 2021 - 17 May 2021 2 May 2021 - 12 May 2021 9 May 2021 - 14 May 2021 9 May 2021 - 17 May 2021 9 May 2021 - 19 May 2021 9 May 2021 - 19 May 2021	BONIA CCB CCB CCB CCB CCB CCB CCB CCB CCB CC	MR CHIANG SANG SEM [DIR/CEO]  MR CHIANG SANG SEM [SSH]  EMPLOYEES PROVIDENT FUND BOARD [SSH]  JAPLOYEES PROVIDENT FUND BOARD [SSH]  JAPLOYEES PROVIDENT FUND BOARD [SSH]  JAPLOYEES PROVIDENT FUND BOARD [SSH]  JARDINE STRATEGIC LIMITED [SSH]  JARDINE STRATEGIC LIMITED [SSH]  JARDINE STRATEGIC LIMITED [SSH]  JARDINE STRATEGIC SINGAPORE PTE LTD [SSH]  JARDINE STRATEGIC SINGAPORE PTE LTD [SSH]  JARDINE STRATEGIC SINGAPORE PTE LTD [SSH]  JARDINE STRATEGIC LIMITED [SSH]  JARDINE MATHESON HOLDINGS LIMITED [SSH]  JARDINE MATHESON HOLDINGS LIMITED [SSH]  DPEN ROAD ASIA SDN BHD [SSH]  MR BOEY TAK KONG [DIR/CEO]  TAN SRI LEE KIM TIONG @ LEE KIM YEW [DIR/CEO]	15 83 83 54 54 26 26 94 94 500 300 700 358 2 2 2 2 2 2 9 9 9 9 9 9 9 9 9 9 9 9 9	142,683 129,816 142,600 129,734 142,547 129,680 142,521 129,654 56,934 56,434 56,134 56,134 55,434 76,207 76,207 76,207 76,207 76,207 76,205	70.99 64.5.6 70.99 64.5.6 64.5.6 70.99 64.5.6 75.6 75.6 75.6 75.6 75.6 75.6 75.6
0 May 2021 - 20 May 2021 0 May 2021 - 19 May 2021 8 May 2021 - 18 May 2021 8 May 2021 - 18 May 2021 7 May 2021 - 17 May 2021 7 May 2021 - 17 May 2021 17 May 2021 - 17 May 2021 18 May 2021 - 17 May 2021 19 May 2021 - 17 May 2021 19 May 2021 - 17 May 2021 10 May 2021 - 17 May 2021 17 May 2021 - 17 May 2021 18 May 2021 - 18 May 2021 19 May 2021 - 12 May 2021 20 May 2021 - 12 May 2021	BONIA BURSA BURSA BURSA CCB CCB CCB CCB CCB CCCB CCCB CCCB CC	MR CHIANG SANG SEM [DIR/CEO]  MR CHIANG SANG SEM [SSH]  EMPLOYEES PROVIDENT FUND BOARD [SSH]  JARDINE STRATEGIC LIMITED [SSH]  JARDINE STRATEGIC LIMITED [SSH]  JARDINE STRATEGIC SINGAPORE PTE LTD [SSH]  JARDINE STRATEGIC SINGAPORE STRATEGIC SINGAPO	15 83 83 83 54 54 26 26 26 94 94 500 300 700 358 2 2 2 2 2 2 9 9 9 9 9 9 9 9 9 9 9 9 9	142,683 129,816 142,600 129,734 142,547 129,680 142,521 129,680 142,521 129,654 56,934 56,134 56,134 55,434 76,207 76,207 76,207 76,207 76,207 76,205	70.99 64.5.70.9 64.5.70.9 64.5.70.9 64.5.70.9 64.5.70.9 6.97 75.6.75.6 75.6.75.6 75.6.75.6 75.6.75.6 75.6.75.6 75.6.75.6 75.6.75.6 75.6.75.6 75.6.75.6
0 May 2021 - 20 May 2021 0 May 2021 - 20 May 2021 9 May 2021 - 19 May 2021 9 May 2021 - 19 May 2021 8 May 2021 - 18 May 2021 8 May 2021 - 18 May 2021 8 May 2021 - 18 May 2021 7 May 2021 - 17 May 2021 7 May 2021 - 17 May 2021 1 May 2021 - 17 May 2021 7 May 2021 - 17 May 2021 2 May 2021 - 17 May 2021 2 May 2021 - 17 May 2021 2 May 2021 - 12 May 2021	BONIA CCB CCB CCB CCB CCB CCB CCB CCB CCB CC	MR CHIANG SANG SEM [DIR/CEO]  MR CHIANG SANG SEM [SSH]  EMPLOYEES PROVIDENT FUND BOARD [SSH]  JAPLOYEES PROVIDENT FUND BOARD [SSH]  JAPLOYEES PROVIDENT FUND BOARD [SSH]  JAPLOYEES PROVIDENT FUND BOARD [SSH]  JARDINE STRATEGIC LIMITED [SSH]  JARDINE STRATEGIC LIMITED [SSH]  JARDINE STRATEGIC LIMITED [SSH]  JARDINE STRATEGIC SINGAPORE PTE LTD [SSH]  JARDINE STRATEGIC SINGAPORE PTE LTD [SSH]  JARDINE STRATEGIC SINGAPORE PTE LTD [SSH]  JARDINE STRATEGIC LIMITED [SSH]  JARDINE MATHESON HOLDINGS LIMITED [SSH]  JARDINE MATHESON HOLDINGS LIMITED [SSH]  DPEN ROAD ASIA SDN BHD [SSH]  MR BOEY TAK KONG [DIR/CEO]  TAN SRI LEE KIM TIONG @ LEE KIM YEW [DIR/CEO]	15 83 83 54 54 26 26 94 94 500 300 700 358 2 2 2 2 2 2 9 9 9 9 9 9 9 9 9 9 9 9 9	142,683 129,816 142,600 129,734 142,547 129,680 142,521 129,654 56,934 56,434 56,134 56,134 55,434 76,207 76,207 76,207 76,207 76,207 76,205	70.9 64.5 70.9 64.5 70.9 64.5
0 May 2021 - 20 May 2021 0 May 2021 - 20 May 2021 9 May 2021 - 19 May 2021 9 May 2021 - 19 May 2021 8 May 2021 - 18 May 2021 8 May 2021 - 18 May 2021 8 May 2021 - 18 May 2021 7 May 2021 - 17 May 2021 7 May 2021 - 17 May 2021 7 May 2021 - 17 May 2021 10 May 2021 - 17 May 2021 7 May 2021 - 17 May 2021 2 May 2021 - 12 May 2021 9 May 2021 - 19 May 2021 9 May 2021 - 19 May 2021 9 May 2021 - 19 May 2021	BONIA BURSA BURSA BURSA CCB CCB CCB CCB CCB CCCB CCCB CCCB CC	MR CHIANG SANG SEM [DIR/CEO]  MR CHIANG SANG SEM [SSH]  EMPLOYEES PROVIDENT FUND BOARD [SSH]  JARDINE STRATEGIC LIMITED [SSH]  JARDINE STRATEGIC LIMITED [SSH]  JARDINE STRATEGIC SINGAPORE PTE LTD [SSH]  JARDINE STRATEGIC SINGAPORE STRATEGIC SINGAPO	15 83 83 83 54 54 26 26 26 94 94 500 300 700 358 2 2 2 2 2 2 9 9 9 9 9 9 9 9 9 9 9 9 9	142,683 129,816 142,600 129,734 142,547 129,680 142,521 129,680 142,521 129,684 56,434 56,134 55,434 76,207 76,207 76,207 76,207 76,207 76,205	70.99 64.5.70.9 64.5.70.9 64.5.70.9 64.5.70.9 64.5.70.9 6.97 75.6.75.6 75.6.75.6 75.6.75.6 75.6.75.6 75.6.75.6 75.6.75.6 75.6.75.6 75.6.75.6 75.6.75.6

Stock B		Privary Collar Nama (Classification)	Bought / (Sold)	No. of Sha Trade	
ffective Change Date	Name	Buyer/ Seller Name [Classification]	['000]	ļ	
7 May 2021 - 17 May 2021	CMMT	EMPLOYEES PROVIDENT FUND BOARD [SSH]	Total 44	282,323	% H
1 May 2021 - 17 May 2021	CMMT	EMPLOYEES PROVIDENT FUND BOARD [SSH]	24	282,279	13.3
2 May 2021 - 12 May 2021	CMSB	EMPLOYEES PROVIDENT FUND BOARD [SSH]	-612	99,681	10.0
7 May 2021 - 17 May 2021	CMSB	LEMBAGA TABUNG HAJI [SSH]	-50	84,243	
1 May 2021 - 11 May 2021	CMSB	EMPLOYEES PROVIDENT FUND BOARD [SSH]	451	100,293	1
2 May 2021 - 12 May 2021	CMSB	LEMBAGA TABUNG HAJI [SSH]	-126	84,293	
0 May 2021 - 10 May 2021	CMSB	EMPLOYEES PROVIDENT FUND BOARD [SSH]	3,000	99,842	
0 May 2021 - 20 May 2021	COMPLET	MR LAW HEE LING [SSH]	-2,240	22,652	17.6
	COMPLET	MR LAW HEE LING [DIR/CEO]	-2,240	22,652	17.6
0 May 2021 - 20 May 2021	COMPLET	MR LAW HEE LING [SSH]	-2,240	24,892	19.3
9 May 2021 - 19 May 2021				-	-
9 May 2021 - 19 May 2021	DAYANG	LAW HEE LING [DIR/CEO]	-2,000 -340	24,892 94,211	19.3 8.13
2 May 2021 - 12 May 2021	DESTINI	URUSHARTA JAMAAH SDN BHD [SSH]	1,973	312,997	20.5
8 May 2021 - 18 May 2021 8 May 2021 - 18 May 2021	DESTINI	DATO' ROZABIL @ ROZAMUJIB BIN ABDUL RAHMAN [DIR/CEO]  DATO' ROZABIL @ ROZAMUJIB BIN ABDUL RAHMAN [SSH]	1,973	312,997	+
	DESTINI		-20,000	312,997	20.5
7 May 2021 - 17 May 2021		DATO' ROZABIL @ ROZAMUJIB BIN ABDUL RAHMAN [DIR/CEO]			20.3
7 May 2021 - 17 May 2021	DESTINI	DATO' ROZABIL @ ROZAMUJIB BIN ABDUL RAHMAN [SSH]	-20,000	311,024	20.3
8 May 2021 - 18 May 2021	DIALOG	KUMPULAN WANG PERSARAAN (DIPERBADANKAN) [SSH]	1,000	506,814	8.98
7 May 2021 - 17 May 2021	DIALOG	EMPLOYEES PROVIDENT FUND BOARD [SSH]	1,100	610,982	10.8
2 May 2021 - 12 May 2021	DIALOG	EMPLOYEES PROVIDENT FUND BOARD [SSH]	332	609,882	10.8
1 May 2021 - 11 May 2021	DIALOG	EMPLOYEES PROVIDENT FUND BOARD [SSH]	60	609,551	10.8
1 May 2021 - 11 May 2021	DIGI	EMPLOYEES PROVIDENT FUND BOARD [SSH]	558	1,160,128	14.9
8 May 2021 - 18 May 2021	DNONCE	MR LIM SIANG KAI [DIR/CEO]	480	67,150	21.4
8 May 2021 - 18 May 2021	DNONCE	BLACKSTREAM INVESTMENTS PTE LTD [SSH]	480	67,150	21.4
8 May 2021 - 18 May 2021	DNONCE	LIM SIANG KAI [SSH]	480	67,150	21.4
7 May 2021 - 17 May 2021	DPHARMA	EMPLOYEES PROVIDENT FUND BOARD [SSH]	-1,106	66,404	9.40
2 May 2021 - 12 May 2021	DPHARMA	EMPLOYEES PROVIDENT FUND BOARD [SSH]	-545	67,510	9.5
0 May 2021 - 10 May 2021	DPHARMA	PERMODALAN NASIONAL BERHAD [SSH]	-900	333,224	47.
0 May 2021 - 10 May 2021	DPHARMA	YAYASAN PELABURAN BUMIPUTRA [SSH]	-900	333,224	47.
0 May 2021 - 10 May 2021	DPHARMA	EMPLOYEES PROVIDENT FUND BOARD [SSH]	-32	68,055	9.63
7 May 2021 - 17 May 2021	DRBHCOM	EMPLOYEES PROVIDENT FUND BOARD [SSH]	600	181,212	9.3
2 May 2021 - 12 May 2021	DRBHCOM	EMPLOYEES PROVIDENT FUND BOARD [SSH]	639	180,612	9.3
7 May 2021 - 18 May 2021	E&O	DATUK TEE ENG HO [DIR/CEO]	42,606	697,260	48.
	E&O		42,606	696,976	48.6
7 May 2021 - 18 May 2021		DATUK TEE ENG HO (SSH)			-
7 May 2021 - 18 May 2021	E&O	MR TEE ENG SENG [SSH]	42,606	696,976	48.0
7 May 2021 - 18 May 2021	E&O	DATIN TOH SIEW CHUON [SSH]	42,606	553,834	38.0
7 May 2021 - 18 May 2021	E&O	AMAZING PARADE SDN BHD [SSH]	42,606	553,550	38.6
2 May 2021 - 12 May 2021	E&O	DATUK TEE ENG HO [DIR/CEO]	122	654,654	45.
2 May 2021 - 12 May 2021	E&O	DATUK TEE ENG HO [SSH]	122	654,370	45.
2 May 2021 - 12 May 2021	E&O	MR TEE ENG SENG [SSH]	122	654,370	45.
2 May 2021 - 12 May 2021	E&O	DATIN TOH SIEW CHUON [SSH]	122	511,228	35.
2 May 2021 - 12 May 2021	E&O	AMAZING PARADE SDN BHD [SSH]	122	510,944	35.
7 May 2021 - 18 May 2021	EATECH	DATUK DATO' ABDUL HAK BIN MD. AMIN [SSH]	-1,044		
7 May 2021 - 17 May 2021	ECOWLD	DATO' LEONG KOK WAH [SSH]	-400	1,209,194	41.0
7 May 2021 - 17 May 2021	ECOWLD	DATO' LEONG KOK WAH [DIR/CEO]	-400	1,209,194	41.0
7 May 2021 - 17 May 2021	ECOWLD	TAN SRI ABDUL RASHID BIN ABDUL MANAF [DIR/CEO]	-400	239,275	8.12
7 May 2021 - 17 May 2021	ECOWLD	ECO WORLD DEVELOPMENT HOLDINGS SDN. BHD. [SSH]	-400	239,275	8.12
7 May 2021 - 17 May 2021	ECOWLD	TAN SRI ABDUL RASHID BIN ABDUL MANAF [SSH]	-400	239,275	8.12
7 May 2021 - 17 May 2021	F&N	EMPLOYEES PROVIDENT FUND BOARD [SSH]	-50	46,333	12.0
7 May 2021 - 19 May 2021	FAJAR	TAN SRI DATUK TA KIN YAN [SSH]	286	37,436	10.0
7 May 2021 - 18 May 2021	FARLIM	FARLIM HOLDING SDN. BHD. [SSH]	-70	72,559	47.4
1 May 2021 - 12 May 2021	FARLIM	FARLIM HOLDING SDN. BHD. [SSH]	-46	72,629	47.
0 May 2021 - 20 May 2021	FRONTKN	MR NG WAI PIN [SSH]	30	330,937	21.0
0 May 2021 - 20 May 2021	FRONTKN	MR NG WAI PIN [DIR/CEO]	30	330,937	21.0
7 May 2021 - 17 May 2021	GAMUDA	EMPLOYEES PROVIDENT FUND BOARD (EPF BOARD) [SSH]	-4,771	357,721	14.
7 May 2021 - 17 May 2021 7 May 2021 - 17 May 2021	GAMUDA	KUMPULAN WANG PERSARAAN (DIPERBADANKAN) [KWAP] [SSH]	1,000	203,755	8.1
2 May 2021 - 12 May 2021	GAMUDA	KUMPULAN WANG PERSARAAN (DIPERBADANKAN) [KWAP] [SSH]	50	202,755	8.0
7 May 2021 - 07 May 2021	GCAP	MR LEE YEE LONG [SSH]	200	25,900	8.3
7 May 2021 - 07 May 2021 7 May 2021 - 17 May 2021	GENP	EMPLOYEES PROVIDENT FUND BOARD [SSH]	-2,050	118,460	13.
9 May 2021 - 17 May 2021	GPACKET	MR PUAN CHAN CHEONG [DIR/CEO]	-2,050	254,377	20.
					+
9 May 2021 - 19 May 2021	GPACKET	MR PUAN CHAN CHEONG [SSH]	-9,250	254,377	20.
7 May 2021 - 17 May 2021	GREATEC	MR TAN ENG KEE [DIR/CEO]	210	848,041	67.
7 May 2021 - 17 May 2021	GREATEC	MR TAN ENG KEE [SSH]	210	848,041	67.
7 May 2021 - 19 May 2021	GREATEC	MISS OOI HOOI KIANG [DIR/CEO]	20	1,735	0.1
	GREATEC	MR KHOR LEAN HENG [DIR/CEO]	70	947	0.0
7 May 2021 - 17 May 2021	GREATEC	MISS OOI HOOI KIANG [DIR/CEO]	5	1,715	0.13
7 May 2021 - 17 May 2021 1 May 2021 - 11 May 2021		MISS OOI HOOI KIANG [DIR/CEO]	-64	1,710	0.13
7 May 2021 - 17 May 2021 1 May 2021 - 11 May 2021	GREATEC				0.13
	GREATEC GREATEC	MISS OOI HOOI KIANG [DIR/CEO]	5	1,713	
7 May 2021 - 17 May 2021 1 May 2021 - 11 May 2021 6 Apr 2021 - 26 Apr 2021			5 10	1,713 684	0.0
7 May 2021 - 17 May 2021 1 May 2021 - 11 May 2021 6 Apr 2021 - 26 Apr 2021 1 May 2021 - 11 May 2021	GREATEC	MISS OOI HOOI KIANG [DIR/CEO]			_
7 May 2021 - 17 May 2021 1 May 2021 - 11 May 2021 6 Apr 2021 - 26 Apr 2021 1 May 2021 - 11 May 2021 1 May 2021 - 11 May 2021	GREATEC GREATEC	MISS OOI HOOI KIANG [DIR/CEO] DATO' SERI WONG SIEW HAI [DIR/CEO]	10	684	0.0
7 May 2021 - 17 May 2021 1 May 2021 - 11 May 2021 6 Apr 2021 - 26 Apr 2021 1 May 2021 - 11 May 2021 1 May 2021 - 11 May 2021 7 May 2021 - 19 May 2021 7 May 2021 - 19 May 2021	GREATEC GREATEC GTRONIC GTRONIC	MISS OOI HOOI KIANG [DIR/CEO] DATO' SERI WONG SIEW HAI [DIR/CEO] GENERAL PRODUCE AGENCY SDN. BERHAD [SSH] MR NG KWENG CHONG [DIR/CEO]	10 12 12	684 52,867 38,642	0.0
7 May 2021 - 17 May 2021 1 May 2021 - 11 May 2021 6 Apr 2021 - 26 Apr 2021 1 May 2021 - 11 May 2021 1 May 2021 - 11 May 2021 7 May 2021 - 19 May 2021	GREATEC GREATEC GTRONIC GTRONIC GTRONIC	MISS OOI HOOI KIANG [DIR/CEO]  DATO' SERI WONG SIEW HAI [DIR/CEO]  GENERAL PRODUCE AGENCY SDN. BERHAD [SSH]  MR NG KWENG CHONG [DIR/CEO]  MR NG KWENG CHONG [SSH]	10 12 12 12	684 52,867 38,642 35,747	0.0
7 May 2021 - 17 May 2021 1 May 2021 - 11 May 2021 6 Apr 2021 - 26 Apr 2021 1 May 2021 - 11 May 2021 1 May 2021 - 11 May 2021 7 May 2021 - 19 May 2021 0 May 2021 - 10 May 2021	GREATEC GREATEC GTRONIC GTRONIC GTRONIC GTRONIC	MISS OOI HOOI KIANG [DIR/CEO]  DATO' SERI WONG SIEW HAI [DIR/CEO]  GENERAL PRODUCE AGENCY SDN. BERHAD [SSH]  MR NG KWENG CHONG [DIR/CEO]  MR NG KWENG CHONG [SSH]  EMPLOYEES PROVIDENT FUND BOARD ("EPF BOARD") [SSH]	10 12 12 12 12 200	684 52,867 38,642 35,747 127,165	5.7
7 May 2021 - 17 May 2021 1 May 2021 - 11 May 2021 6 Apr 2021 - 26 Apr 2021 1 May 2021 - 11 May 2021 1 May 2021 - 11 May 2021 7 May 2021 - 19 May 2021 0 May 2021 - 10 May 2021 2 May 2021 - 10 May 2021	GREATEC GREATEC GTRONIC GTRONIC GTRONIC GTRONIC HARTA	MISS OOI HOOI KIANG [DIR/CEO]  DATO' SERI WONG SIEW HAI [DIR/CEO]  GENERAL PRODUCE AGENCY SDN. BERHAD [SSH]  MR NG KWENG CHONG [DIR/CEO]  MR NG KWENG CHONG [SSH]  EMPLOYEES PROVIDENT FUND BOARD ("EPF BOARD") [SSH]  EMPLOYEES PROVIDENT FUND BOARD [SSH]	10 12 12 12 12 200 503	684 52,867 38,642 35,747 127,165 253,128	7.38
7 May 2021 - 17 May 2021 1 May 2021 - 11 May 2021 6 Apr 2021 - 26 Apr 2021 1 May 2021 - 11 May 2021 1 May 2021 - 11 May 2021 1 May 2021 - 19 May 2021 7 May 2021 - 19 May 2021 7 May 2021 - 19 May 2021 0 May 2021 - 10 May 2021 2 May 2021 - 12 May 2021 2 May 2021 - 12 May 2021	GREATEC GREATEC GREATEC GTRONIC GTRONIC GTRONIC HARTA HARTA	MISS OOI HOOI KIANG [DIR/CEO]  DATO' SERI WONG SIEW HAI [DIR/CEO]  GENERAL PRODUCE AGENCY SDN. BERHAD [SSH]  MR NG KWENG CHONG [DIR/CEO]  MR NG KWENG CHONG [SSH]  EMPLOYEES PROVIDENT FUND BOARD ("EPF BOARD") [SSH]  EMPLOYEES PROVIDENT FUND BOARD [SSH]  EMPLOYEES PROVIDENT FUND BOARD [SSH]	10 12 12 12 12 200 503 1,410	684 52,867 38,642 35,747 127,165 253,128 252,625	7.38 7.31
7 May 2021 - 17 May 2021 1 May 2021 - 11 May 2021 6 Apr 2021 - 26 Apr 2021 1 May 2021 - 11 May 2021 1 May 2021 - 11 May 2021 7 May 2021 - 19 May 2021 0 May 2021 - 10 May 2021 2 May 2021 - 10 May 2021	GREATEC GREATEC GTRONIC GTRONIC GTRONIC GTRONIC HARTA	MISS OOI HOOI KIANG [DIR/CEO]  DATO' SERI WONG SIEW HAI [DIR/CEO]  GENERAL PRODUCE AGENCY SDN. BERHAD [SSH]  MR NG KWENG CHONG [DIR/CEO]  MR NG KWENG CHONG [SSH]  EMPLOYEES PROVIDENT FUND BOARD ("EPF BOARD") [SSH]  EMPLOYEES PROVIDENT FUND BOARD [SSH]	10 12 12 12 12 200 503	684 52,867 38,642 35,747 127,165 253,128	7.38

**Disclaimer:** The Information in Insider Activity is extracted from <a href="www.shareinvestor.com/fundamental/insider trades">www.shareinvestor.com/fundamental/insider trades</a>. The information on this page is provided as a service to readers. It does not constitute financial advice and/or any investment recommendations. We assume no liability for damages resulting from or arising out of the use of such information. Whilst every effort is made to ensure accuracy, the information presented is not the official record of shareholder filings. Readers are advised to read the original filings on the Bursa Malaysia website at www.bursamalaysia.com





Effective Change Date	Stock Name	Buyer/ Seller Name [Classification]	Bought / (Sold) ['000]	No. of Sha Trade	
17 May 2021 17 May 2021	HHGROUP	POLARGAS SDN. BHD. [SSH]	<b>Total</b> 3,344	<b>Total</b> 9,707	% Held
17 May 2021 - 17 May 2021 17 May 2021 - 17 May 2021	HHGROUP	SKYLITECH RESOURCES SDN. BHD. [SSH]	3,000	8,903	6.419
7 May 2021 - 17 May 2021 7 May 2021 - 17 May 2021	HHGROUP	MADAM TANG AH MOOI [SSH]  DATO' H'NG CHOON SENG [DIR/CEO]	3,000 9,524	8,903 27,785	6.419
7 May 2021 - 17 May 2021 7 May 2021 - 17 May 2021	HHGROUP	DATO H'NG CHOON SENG [SSH]	9,524	27,785	20.032
7 May 2021 - 17 May 2021 7 May 2021 - 17 May 2021	HHGROUP	MR GOH BOON LEONG [SSH]  MR KEE SWEE LAI [SSH]	6,388 3,624	16,069	11.585 7.839
7 May 2021 - 17 May 2021 7 May 2021 - 17 May 2021	HHGROUP	MR KEE SWEE LAI [DIR/CEO]	3,624	10,873	7.839
7 May 2021 - 17 May 2021 7 May 2021 - 17 May 2021	HHGROUP	MR CHEAH AH HOCK [SSH]  MR HO WHYE CHONG [DIR/CEO]	4,183 1,026	9,097 2,957	6.558 2.132
7 May 2021 - 17 May 2021	HLBANK	EMPLOYEES PROVIDENT FUND BOARD [SSH]	-173	216,862	10.393
2 May 2021 - 12 May 2021 1 May 2021 - 11 May 2021	HLBANK HLBANK	EMPLOYEES PROVIDENT FUND BOARD [SSH]  EMPLOYEES PROVIDENT FUND BOARD [SSH]	-500 -443	217,035 217,535	10.401
0 May 2021 - 10 May 2021	HLBANK	EMPLOYEES PROVIDENT FUND BOARD [SSH]	88	217,979	10.447
9 May 2021 - 19 May 2021 9 May 2021 - 19 May 2021	HSL	DATO YU CHEE HOE [DIR/CEO]  DATO YU CHEE HOE [SSH]	10	344,008 22,741	62.602 62.602
7 May 2021 - 18 May 2021	IBHD	TAN SRI LIM KIM HONG [DIR/CEO]	950	761,028	66.988
7 May 2021 - 18 May 2021 7 May 2021 - 18 May 2021	IBHD	TAN SRI LIM KIM HONG [SSH] SUMUR VENTURES SDN BHD [SSH]	950 850	761,028 729,139	66.988
7 May 2021 - 18 May 2021	IBHD	SUMURWANG SDN BHD [SSH]	850	643,549	56.648
2 May 2021 - 12 May 2021 2 May 2021 - 12 May 2021	IBHD	TAN SRI LIM KIM HONG [SSH]  TAN SRI LIM KIM HONG [DIR/CEO]	150 150	760,078 760,078	66.904
7 May 2021 - 19 May 2021	IBHD-PA	TAN SRI LIM KIM HONG [SSH]	2,640	588,388	81.581
7 May 2021 - 19 May 2021 7 May 2021 - 19 May 2021	IBHD-PA	TAN SRI LIM KIM HONG [DIR/CEO] SUMUR VENTURES SDN BHD [SSH]	2,640 1,660	588,388 568,517	81.581 78.826
7 May 2021 - 19 May 2021 7 May 2021 - 19 May 2021	IBHD-PA	SUMURWANG SDN BHD [SSH]	1,660	500,190	69.352
2 May 2021 - 12 May 2021	IBHD-PA	TAN SRI LIM KIM HONG [SSH]	530	585,748	81.215
2 May 2021 - 12 May 2021 2 May 2021 - 12 May 2021	IBHD-PA	TAN SRI LIM KIM HONG [DIR/CEO] SUMUR VENTURES SDN BHD [SSH]	130	585,748 566,857	81.215 78.596
2 May 2021 - 12 May 2021	IBHD-PA	SUMURWANG SDN BHD [SSH]	130	498,530	69.122
0 May 2021 - 20 May 2021 0 May 2021 - 20 May 2021	IGBB IGBB	DATO' SERI ROBERT TAN CHUNG MENG [DIR/CEO]  DATO' SERI ROBERT TAN CHUNG MENG [SSH]	2,415 2,415	268,397 268,397	
0 May 2021 - 20 May 2021 0 May 2021 - 20 May 2021	IGBB	MR TAN BOON LEE [DIR/CEO]	2,568	10,974	
0 May 2021 - 20 May 2021 0 May 2021 - 20 May 2021	IGBB	MR TAN BOON LEE [DIR/CEO]  DATO' SERI ROBERT TAN CHUNG MENG [DIR/CEO]	-2,568 -2,415		
9 May 2021 - 20 May 2021	IGBREIT	DATO' SERI ROBERT TAN CHUNG MENG [DIR/CEO]  KUMPULAN WANG PERSARAAN (DIPERBADANKAN) [SSH]	-2,415	267,660	7.504
8 May 2021 - 18 May 2021	IGBREIT	KUMPULAN WANG PERSARAAN (DIPERBADANKAN) [SSH]	81	267,574	7.502
7 May 2021 - 17 May 2021 2 May 2021 - 12 May 2021	IGBREIT	EMPLOYEES PROVIDENT FUND BOARD ("EPF BOARD") [SSH]  EMPLOYEES PROVIDENT FUND BOARD ("EPF BOARD") [SSH]	23	372,681 372,509	10.449
7 May 2021 - 17 May 2021	IGBREIT	KUMPULAN WANG PERSARAAN (DIPERBADANKAN) [SSH]	172	267,492	7.5
7 May 2021 - 17 May 2021 1 May 2021 - 11 May 2021	IGBREIT	ELIZABETH TAN HUI NING [DIR/CEO]  EMPLOYEES PROVIDENT FUND BOARD ("EPF BOARD") [SSH]	98	3,844	0.108
0 May 2021 - 10 May 2021	IGBREIT	EMPLOYEES PROVIDENT FUND BOARD ("EPF BOARD") [SSH]	30	372,388	10.441
1 May 2021 - 11 May 2021 0 May 2021 - 10 May 2021	IHH	EMPLOYEES PROVIDENT FUND BOARD [SSH]  EMPLOYEES PROVIDENT FUND BOARD [SSH]	-1,410 -2,078	856,534 857,944	9.757 9.773
7 May 2021 - 17 May 2021	IJM	URUSHARTA JAMAAH SDN BHD [SSH]	-309	223,557	6.183
1 May 2021 - 11 May 2021	IJM	URUSHARTA JAMAAH SDN BHD [SSH]	225	223,866	6.191
7 May 2021 - 17 May 2021 1 May 2021 - 11 May 2021	IJMPLNT	EMPLOYEES PROVIDENT FUND BOARD [SSH]  EMPLOYEES PROVIDENT FUND BOARD [SSH]	-242	116,849 117,091	13.27
0 May 2021 - 10 May 2021	IJMPLNT	EMPLOYEES PROVIDENT FUND BOARD [SSH]	-1,637	117,391	13.331
9 May 2021 - 19 May 2021 7 May 2021 - 17 May 2021	INARI	KUMPULAN WANG PERSARAAN (DIPERBADANKAN) [SSH]  EMPLOYEES PROVIDENT FUND BOARD [SSH]	-136 2,219	346,484 300,515	10.359 8.985
7 May 2021 - 17 May 2021	INARI	KUMPULAN WANG PERSARAAN (DIPERBADANKAN) [SSH]	-880	346,620	10.363
2 May 2021 - 12 May 2021 1 May 2021 - 11 May 2021	INARI	KUMPULAN WANG PERSARAAN (DIPERBADANKAN) [SSH]  EMPLOYEES PROVIDENT FUND BOARD [SSH]	2,406	347,500 298,296	10.39 8.919
7 May 2021 - 17 May 2021	IOICORP	EMPLOYEES PROVIDENT FUND BOARD [SSH]	-326	827,687	13.226
2 May 2021 - 12 May 2021 1 May 2021 - 11 May 2021	IOICORP	EMPLOYEES PROVIDENT FUND BOARD [SSH]  EMPLOYEES PROVIDENT FUND BOARD [SSH]	-672 -19	828,013 828,686	13.231
0 May 2021 - 10 May 2021	IOICORP	EMPLOYEES PROVIDENT FUND BOARD [SSH]	-2,384	828,704	13.242
9 May 2021 - 19 May 2021	IRIS	DR POH SOON SIM [DIR/CEO]	422	385,590	12.709
9 May 2021 - 19 May 2021 6 Apr 2021 - 26 Apr 2021	IRIS	DR POH SOON SIM [SSH] MR ONG YOONG NYOCK [SSH]	-4,095	385,590	12.709
7 May 2021 - 17 May 2021	KAB	KINGTON TONG KUM LOONG [SSH]	5,600	161,688	9.557
0 May 2021 - 10 May 2021 7 May 2021 - 19 May 2021	KARYON	KINGTON TONG KUM LOONG [SSH]  MADAM TEOH KOOI KIM [SSH]	2,000	156,088 92,955	9.226
7 May 2021 - 19 May 2021	KARYON	DR CHUA KEE LAM [SSH]	2,000	60,378	12.7
7 May 2021 - 19 May 2021 7 May 2021 - 19 May 2021	KARYON	DR CHUA KEE LAM [DIR/CEO]  MR CHUA LING HONG [SSH]	2,000	60,378 60,378	12.7
7 May 2021 - 19 May 2021	KARYON	MADAM CHUA LING LEE [SSH]	2,000	60,378	12.79
7 May 2021 - 19 May 2021 7 May 2021 - 19 May 2021	KARYON	MR CHUA LING HONG [DIR/CEO]  MR YEOH ENG HOW [SSH]	2,000 3,100	60,378 36,800	12.69 7.74
7 May 2021 - 19 May 2021 7 May 2021 - 19 May 2021	KARYON	MR YEOH ENG HOW [DIR/CEO]	3,100	36,800	7.74
2 May 2021 - 12 May 2021	KARYON KARYON	ASIA POLY HOLDINGS BERHAD [SSH]	800	32,700	6.87 6.87
2 May 2021 - 12 May 2021 1 May 2021 - 17 May 2021	KARYON	ASIA POLY VENTURES SDN. BHD. [SSH] MR YEOH ENG HOW [SSH]	2,150	32,700 33,700	7.08
1 May 2021 - 17 May 2021	KARYON	MR YEOH ENG HOW [DIR/CEO]	2,150	33,700	7.08
1 May 2021 - 11 May 2021 1 May 2021 - 11 May 2021	KARYON	ASIA POLY VENTURES SDN. BHD. [SSH] ASIA POLY HOLDINGS BERHAD [SSH]	5,600	31,900 31,900	6.71
0 May 2021 - 10 May 2021	KARYON	ASIA POLY VENTURES SDN. BHD. [SSH]	2,800	26,300	5.53
0 May 2021 - 10 May 2021 7 May 2021 - 17 May 2021	KARYON	ASIA POLY HOLDINGS BERHAD [SSH] ABERDEEN ASSET MANAGEMENT PLC [SSH]	2,800 36	26,300 2,460	5.53 5.718
7 May 2021 - 17 May 2021	KESM	STANDARD LIFE ABERDEEN PLC AND ITS SUBSIDIARIES [SSH]	36	2,460	5.718
7 May 2021 - 17 May 2021 2 May 2021 - 12 May 2021	KESM	ABERDEEN STANDARD INVESTMENTS (MALAYSIA) SDN. BHD. [SSH]  ABERDEEN ASSET MANAGEMENT PLC [SSH]	33 36	2,335 2,424	5.429 5.634
2 May 2021 - 12 May 2021	KESM	STANDARD LIFE ABERDEEN PLC AND ITS SUBSIDIARIES [SSH]	36	2,424	5.634
2 May 2021 - 12 May 2021 1 May 2021 - 11 May 2021	KESM	ABERDEEN STANDARD INVESTMENTS (MALAYSIA) SDN. BHD. [SSH]  ABERDEEN ASSET MANAGEMENT PLC [SSH]	34 79	2,302 2,387	5.352 5.55
1 May 2021 - 11 May 2021 1 May 2021 - 11 May 2021	KESM	STANDARD LIFE ABERDEEN PLC AND ITS SUBSIDIARIES [SSH]	79	2,387	5.55
1 May 2021 - 11 May 2021 8 May 2021 - 18 May 2021	KESM KGB	ABERDEEN STANDARD INVESTMENTS (MALAYSIA) SDN. BHD. [SSH]  MR SOO YUIT WENG [DIR/CEO]	73	2,269 642	5.274
7 May 2021 - 17 May 2021	KLCC	EMPLOYEES PROVIDENT FUND BOARD [SSH]	20	176,080	9.753
7 May 2021 - 17 May 2021	KLCC	EMPLOYEES PROVIDENT FUND BOARD [SSH]	20 78	176,080	9.753 9.752
1 May 2021 - 11 May 2021 1 May 2021 - 11 May 2021	KLCC	EMPLOYEES PROVIDENT FUND BOARD [SSH] EMPLOYEES PROVIDENT FUND BOARD [SSH]	78	176,059 176,059	9.752
O May 2021 - 10 May 2021	KLCC	EMPLOYEES PROVIDENT FUND BOARD [SSH]	200	175,981	9.748
0 May 2021 - 10 May 2021 7 May 2021 - 17 May 2021	KLCC	EMPLOYEES PROVIDENT FUND BOARD [SSH]  EMPLOYEES PROVIDENT FUND BOARD [SSH]	-16	175,981 162,865	9.748
2 May 2021 - 12 May 2021	KLK	EMPLOYEES PROVIDENT FUND BOARD [SSH]	-58	162,881	15.102
1 May 2021 - 11 May 2021 0 May 2021 - 10 May 2021	KLK	EMPLOYEES PROVIDENT FUND BOARD [SSH]  EMPLOYEES PROVIDENT FUND BOARD [SSH]	-45 -808	162,939 162,984	15.107 15.111
0 May 2021 - 10 May 2021 7 May 2021 - 11 May 2021	KOSSAN	EMPLOYEES PROVIDENT FUND BOARD [SSH]  EMPLOYEES PROVIDENT FUND BOARD [SSH]	-808 4,485	162,984 206,974	8.111
7 May 2021 - 17 May 2021	KPOWER	MUSTAKIM BIN MAT NUN [SSH]	175	67,215	14.859
7 May 2021 - 17 May 2021 9 May 2021 - 19 May 2021	KPOWER KSSC	ENCIK MUSTAKIM BIN MAT NUN [DIR/CEO]  MR YAP CHEE KHENG [SSH]	175 180	67,215 6,845	14.859 5.942
8 May 2021 - 18 May 2021	KSSC	MR YAP CHEE KHENG [SSH]	78	6,665	5.786
7 May 2021 - 17 May 2021 7 May 2021 - 17 May 2021	LBICAP LBICAP	DATO' NG CHIN HENG [DIR/CEO]  DATIN LOW WEE CHIN [DIR/CEO]	-40 -40	157 157	0.4
7 May 2021 - 17 May 2021 7 May 2021 - 17 May 2021	LBICAP	MR RAYMOND NG YEW FOONG [DIR/CEO]	-40	157	0.4
9 May 2021 - 19 May 2021	LITRAK	IR HAJI YUSOFF BIN DAUD [DIR/CEO]	200	600	
9 May 2021 - 19 May 2021 7 May 2021 - 17 May 2021	LITRAK	PUAN NAZLI BINTI MOHD KHIR JOHARI [DIR/CEO]  MR NG MIN LIN [SSH]	500	60 63,596	8.46
7 May 2021 - 17 May 2021	MAG	MR NG MIN LIN [DIR/CEO]	500	63,596	8.46

Effective Charge B	Stock	Buyer/ Saller Name (Classification)	Bought /(Sold)	No. of Sha Trade [	
Effective Change Date	Name	Buyer/ Seller Name [Classification]	['000] Total	Total	·000
12 May 2021 - 12 May 2021	MAYBANK	EMPLOYEES PROVIDENT FUND BOARD [SSH]	200	1,614,159	14.
11 May 2021 - 11 May 2021 12 May 2021 - 12 May 2021	MAYBANK MBMR	EMPLOYEES PROVIDENT FUND BOARD [SSH]  EMPLOYEES PROVIDENT FUND BOARD [SSH]	19 66	1,613,959 34,189	14. 8.7
18 May 2021 - 18 May 2021	MEDIA	MORGAN STANLEY [SSH]	-235	136,183	12.
12 May 2021 - 12 May 2021 11 May 2021 - 11 May 2021	MEDIA MEDIA	MORGAN STANLEY [SSH]  MORGAN STANLEY [SSH]	-3,299 -2,120	136,300 137,950	12. 12.
18 May 2021 - 18 May 2021	MFCB	PROFESOR DATO' DR TAN HUI MENG [DIR/CEO]	41	1,570	0.3
12 May 2021 - 12 May 2021	MGRC	I CONCEPT GLOBAL GROWTH FUND [SSH]	687	10,302	8.6
11 May 2021 - 11 May 2021 11 May 2021 - 11 May 2021	MGRC MGRC	THE RAIN MAKER MGMT SDN. BHD. [SSH]  MUHAMMAD HAFIZ BIN JAMIL [SSH]	-2,265 -2,265	12,035	10
11 May 2021 - 11 May 2021	MGRC	THE RAIN MAKER MGMT PTE LTD [SSH]	-2,265	12,035	10
11 May 2021 - 11 May 2021 11 May 2021 - 11 May 2021	MGRC	CREST ADVISORY BERHAD [SSH]  AJIAH ARIJAN [SSH]	-2,265 -2,265	12,035	10
11 May 2021 - 11 May 2021	МНВ	CITIGROUP NOMINEES (TEMPATAN) SDN BHD [SSH]	-1,109	82,731	5.1
18 May 2021 - 19 May 2021	MICROLN	OMESTI HOLDINGS BERHAD [SSH]	389	128,623	53 53
18 May 2021 - 19 May 2021 12 May 2021 - 17 May 2021	MICROLN	OMESTI BERHAD [SSH] OMESTI BERHAD [SSH]	389 401	128,623 128,234	53
12 May 2021 - 17 May 2021	MICROLN	OMESTI HOLDINGS BERHAD [SSH]	401	128,234	53
17 May 2021 - 17 May 2021 12 May 2021 - 12 May 2021	MIKROMB	MR MICHAEL AW MING HAN [DIR/CEO]  MR LOW KHEK HENG @ LOW CHOON HUAT [SSH]	300 4,110	21,358	3.6
17 May 2021 - 17 May 2021	MISC	EMPLOYEES PROVIDENT FUND BOARD [SSH]	170	498,831	11.
12 May 2021 - 12 May 2021	MISC	EMPLOYEES PROVIDENT FUND BOARD [SSH]  DATO' LIM SOON HUAT [SSH]	801 21	498,661 65,126	11 21
11 May 2021 - 11 May 2021 11 May 2021 - 11 May 2021	MUDA	DATIO LIM SOON HUAT [SSH]  DATIN KHOO SAW SIM [SSH]	21	62,609	20
11 May 2021 - 11 May 2021	MUDA	PRESTIGE ELEGANCE (M) SDN BHD [SSH]	21	62,609	20
11 May 2021 - 11 May 2021 17 May 2021 - 17 May 2021	MUDA	ASIA FILE CORPORATION BHD [SSH] FIL LIMITED AND PANDANUS PARTNERS L.P. [SSH]	-138	62,609 42,414	8.7
17 May 2021 - 17 May 2021	MYEG	MR WONG THEAN SOON [DIR/CEO]	1,500	1,142,001	31
17 May 2021 - 17 May 2021 17 May 2021 - 17 May 2021	MYEG MYEG	MR WONG THEAN SOON [SSH]	1,500 6,500	1,142,001 751,561	31. 20.
17 May 2021 - 17 May 2021	NESTLE	ASIA INTERNET HOLDINGS SDN. BHD. [SSH]  EMPLOYEES PROVIDENT FUND BOARD [SSH]	14	20,843	8.8
12 May 2021 - 12 May 2021	NESTLE	EMPLOYEES PROVIDENT FUND BOARD [SSH]	1	20,830	8.8
11 May 2021 - 11 May 2021 10 May 2021 - 10 May 2021	NESTLE NESTLE	EMPLOYEES PROVIDENT FUND BOARD [SSH]  EMPLOYEES PROVIDENT FUND BOARD [SSH]	12	20,828	8.8
17 May 2021 - 17 May 2021	NEXGRAM	TUAN HAJI MAZRU BIN MAT YUSOF [DIR/CEO]	13,000	13,000	0.4
19 May 2021 - 19 May 2021 10 May 2021 - 17 May 2021	NGGB NGGB	LING SIEW LUAN [SSH]  DATO' GAN KONG HIOK [SSH]	150 911	39,803 117,783	5.7
17 May 2021 - 18 May 2021	NGGB	LING SIEW LUAN [SSH]	641	39,653	5.3
12 May 2021 - 17 May 2021	NYLEX	DATO' SIEW KA WEI [DIR/CEO]	14	100,125	55
12 May 2021 - 17 May 2021 10 May 2021 - 10 May 2021	NYLEX	DATO' SIEW KA WEI [SSH] DATO' SIEW KA WEI [DIR/CEO]	36	100,125	55 55
10 May 2021 - 10 May 2021	NYLEX	DATO' SIEW KA WEI [SSH]	36	100,110	55
12 May 2021 - 12 May 2021 11 May 2021 - 11 May 2021	ОСК	EMPLOYEES PROVIDENT FUND BOARD [SSH]  EMPLOYEES PROVIDENT FUND BOARD [SSH]	1,000	78,768 78,645	7.4
04 May 2021 - 04 May 2021	OIB	GOH SAY SEAH @ GOH SAY SEAK [SSH]	8,088	16,176	5.2
04 May 2021 - 04 May 2021	OIB	GOH SAY SEAH REALTY SDN. BHD. [SSH]	8,088	16,176	5.2
04 May 2021 - 04 May 2021 04 May 2021 - 04 May 2021	OIB	LLSB 1980 HOLDINGS SDN. BHD. [SSH] LLS & SONS SDN. BHD. [SSH]	95,016 95,016	190,033	61 61
04 May 2021 - 04 May 2021	OIB	FAMIVEST SDN. BHD. [SSH]	85,030	170,060	54
04 May 2021 - 04 May 2021 04 May 2021 - 04 May 2021	OIB	JUPITER SUNRISE SDN. BHD. [SSH]  LOW PING KUN [DIR/CEO]	85,030 95,016	170,060 190,033	54 61
10 May 2021 - 10 May 2021	ORIENT	EMPLOYEE PROVIDENT FUND BOARD [SSH]	-6	60,275	9.7
18 May 2021 - 18 May 2021 12 May 2021 - 12 May 2021	PA PANSAR-PA	DATO' WANG SZE YAO @ WANG MING WAY [DIR/CEO]  MR LING LEE CHUON @ JAMES LING CHUNG [DIR/CEO]	200 104,159	19,341 105,121	1.6 45
12 May 2021 - 12 May 2021	PANSAR-PA	DATO JAMES TAI CHEONG @ TAI CHIONG [DIR/CEO]	-104,159	46,967	20
12 May 2021 - 12 May 2021	PANSAR-PA	DATUK TAI HEE [DIR/CEO]	-104,159	46,726	20
17 May 2021 - 17 May 2021 12 May 2021 - 12 May 2021	PBBANK PBBANK	EMPLOYEES PROVIDENT FUND BOARD [SSH]  EMPLOYEES PROVIDENT FUND BOARD [SSH]	1,000 -2,592	2,869,863 2,868,863	14
11 May 2021 - 11 May 2021	PBBANK	EMPLOYEES PROVIDENT FUND BOARD [SSH]	-907	2,871,456	14
10 May 2021 - 10 May 2021 17 May 2021 - 17 May 2021	PBBANK PCHEM	EMPLOYEES PROVIDENT FUND BOARD [SSH]  EMPLOYEES PROVIDENT FUND BOARD ("EPF BOARD") [SSH]	2,396	2,872,363 647,300	8.0
12 May 2021 - 12 May 2021	PCHEM	EMPLOYEES PROVIDENT FUND BOARD ("EPF BOARD") [SSH]	753	644,904	8.0
11 May 2021 - 11 May 2021	PCHEM	EMPLOYEES PROVIDENT FUND BOARD ("EPF BOARD") [SSH]	150	644,151	8.0
10 May 2021 - 10 May 2021 12 May 2021 - 12 May 2021	PCHEM PELIKAN	EMPLOYEES PROVIDENT FUND BOARD ("EPF BOARD") [SSH]  MR LOO HOOI KEAT [DIR/CEO]	-1,572 80	644,001 99,171	16
12 May 2021 - 12 May 2021	PELIKAN	MR LOO HOOI KEAT [SSH]	80	99,032	16
11 May 2021 - 11 May 2021 11 May 2021 - 11 May 2021	PENTA PENTA	EMPLOYEES PROVIDENT FUND BOARD [SSH]  MISS GAN PEI JOO [DIR/CEO]	-33 40	38,517 40	0.0
10 May 2021 - 10 May 2021	PENTA	EMPLOYEES PROVIDENT FUND BOARD [SSH]	-247	38,550	5.4
17 May 2021 - 17 May 2021	PERSTIM	MITSUI & CO. LTD. [SSH]	-2	9,470	7.3
17 May 2021 - 17 May 2021 17 May 2021 - 17 May 2021	POHKONG	DATO CHOON YEE SEIONG [SSH]  DATO CHOON YEE SEIONG [DIR/CEO]	-27 -27	256,821 256,821	
17 May 2021 - 17 May 2021	POHKONG	DATIN HON WEE FONG [DIR/CEO]	-27	252,175	
17 May 2021 - 17 May 2021 17 May 2021 - 17 May 2021	POHKONG POHKONG	DATIN HON WEE FONG [SSH]  DATIN HON WEE FONG [DIR/CEO]	-27 -27	252,175 252,175	
17 May 2021 - 17 May 2021 17 May 2021 - 17 May 2021	PPB	EMPLOYEES PROVIDENT FUND BOARD [SSH]	204	168,533	11
12 May 2021 - 12 May 2021	PPB	EMPLOYEES PROVIDENT FUND BOARD [SSH]	145	168,329	11
11 May 2021 - 11 May 2021 10 May 2021 - 10 May 2021	PPB PPB	EMPLOYEES PROVIDENT FUND BOARD [SSH]  EMPLOYEES PROVIDENT FUND BOARD [SSH]	-115 -696	168,184 168,299	11
17 May 2021 - 19 May 2021	PRESTAR	TUAN HAJI FADZLULLAH SHUHAIMI BIN SALLEH [DIR/CEO]	20	90	0.0
17 May 2021 - 17 May 2021 11 May 2021 - 11 May 2021	PRESTAR PRIVA	ENCIK MD NAHAR BIN NOORDIN [DIR/CEO]  DATO' ROZABIL @ ROZAMUJIB BIN ABDUL RAHMAN [SSH]	110 -2,898	850	0.4
17 May 2021 - 17 May 2021	QL	EMPLOYEES PROVIDENT FUND BOARD [SSH]	1,163	205,954	8.4
12 May 2021 - 12 May 2021 11 May 2021 - 11 May 2021	QL	EMPLOYEES PROVIDENT FUND BOARD (SSH)	85 23	204,791	8.4
11 May 2021 - 11 May 2021 11 May 2021 - 11 May 2021	QL REVENUE	EMPLOYEES PROVIDENT FUND BOARD [SSH]  CIMB COMMERCE TRUSTEE BERHAD [SSH]	108	204,706 25,267	5.
18 May 2021 - 18 May 2021	RHBBANK	KUMPULAN WANG PERSARAAN (DIPERBADANKAN) [SSH]	500	245,775	6.
17 May 2021 - 17 May 2021 12 May 2021 - 12 May 2021	RHBBANK	EMPLOYEES PROVIDENT FUND BOARD [SSH]  EMPLOYEES PROVIDENT FUND BOARD [SSH]	-31 -1,500	1,652,980 1,653,012	41
11 May 2021 - 11 May 2021	RHBBANK	EMPLOYEES PROVIDENT FUND BOARD [SSH]	-1,000	1,654,512	41
10 May 2021 - 10 May 2021 20 May 2021 - 20 May 2021	RHBBANK	EMPLOYEES PROVIDENT FUND BOARD [SSH]  DRIIM BANKFONG [SSH]	-721 30	1,655,512 100.887	41 50
20 May 2021 - 20 May 2021 20 May 2021 - 20 May 2021	RHONEMA	DR LIM BAN KEONG [SSH] DR LIM BAN KEONG [DIR/CEO]	30	100,887	50
19 May 2021 - 19 May 2021	RHONEMA	DR LIM BAN KEONG [DIR/CEO]	42	100,857	50
19 May 2021 - 19 May 2021 17 May 2021 - 18 May 2021	RHONEMA RL-WA	DR LIM BAN KEONG [SSH] MR THIEN CHIET CHAI [DIR/CEO]	42 399	100,857 11,064	50 15
17 May 2021 - 18 May 2021	RL-WA	DATO' WAN HASSAN BIN MOHD JAMIL [DIR/CEO]	399	8,893	12
17 May 2021 - 18 May 2021	ROHAS	TAN SRI NIK AWANG @ WAN AZMI BIN WAN HAMZAH [SSH]	912	207,458	43
17 May 2021 - 18 May 2021 11 May 2021 - 12 May 2021	ROHAS	PUAN SRI NIK ANIDA BINTI NIK MANSHOR [SSH]  TAN SRI NIK AWANG @ WAN AZMI BIN WAN HAMZAH [SSH]	912 1,132	207,458	43
11 May 2021 - 12 May 2021 11 May 2021 - 12 May 2021	ROHAS	PUAN SRI NIK AWANG @ WAN AZMI BIN WAN HAMZAH [SSH]	1,132	206,546	43
12 May 2021 - 12 May 2021	SANICHI	CITA REALITI SDN BHD [SSH]	1,400	36,261	0.6
19 May 2021 - 19 May 2021 17 May 2021 - 17 May 2021	SASBADI SEM	MR LAW KING HUI [DIR/CEO]  TAN SRI DATO' SERI VINCENT TAN CHEE YIOUN [SSH]	400 50	595,142	52
17 May 2021 - 17 May 2021	SERBADK	EMPLOYEES PROVIDENT FUND BOARD [SSH]	500	376,496	10
12 May 2021 - 12 May 2021	SIME	EMPLOYEES PROVIDENT FUND BOARD [SSH]	-128	667,328	9.8
10 May 2021 - 11 May 2021 12 May 2021 - 12 May 2021	SIME	EMPLOYEES PROVIDENT FUND BOARD [SSH]  EMPLOYEES PROVIDENT FUND BOARD [SSH]	-991 1,768	667,456 1,173,213	9.8
17 May 2021 - 17 May 2021	SIMEPROP	EMPLOYEES PROVIDENT FUND BOARD [SSH]	262	654,029	9.6
, 2021 17 Ividy 2021					
12 May 2021 - 17 May 2021 12 May 2021 - 12 May 2021 11 May 2021 - 11 May 2021	SIMEPROP	EMPLOYEES PROVIDENT FUND BOARD [SSH]  EMPLOYEES PROVIDENT FUND BOARD [SSH]	9 -1,198	653,767 653,758	9.6

Notice Period is (16 May 2021 - 22 May 2021)						
Effective Change Date Stock Name		Buyer/ Seller Name [Classification]			No. of Shares After Trade ['000]	
			Total	Total	% Held	
17 May 2021 - 17 May 2021	SNC	CHIN WAN LING [SSH]	-3,069	21,997	21.364	
17 May 2021 - 17 May 2021	SNC	SWISS HOTEL SDN BHD [SSH]	-3,069			
17 May 2021 - 17 May 2021	SNC	FOO AI CHUAN [SSH]	-3,069			
20 May 2021 - 20 May 2021	SNTORIA	DATO GAN KIM LEONG [SSH]	10	300,224	53.834	
20 May 2021 - 20 May 2021	SNTORIA	DATO GAN KIM LEONG [DIR/CEO]	10	300,224	53.834	
19 May 2021 - 19 May 2021	SNTORIA	DATO GAN KIM LEONG [SSH]	139	300,214	53.833	
19 May 2021 - 19 May 2021	SNTORIA	DATO GAN KIM LEONG [DIR/CEO]	139	300,214	53.833	
18 May 2021 - 18 May 2021	SNTORIA	DATO GAN KIM LEONG [DIR/CEO]	195	300,075	53.808	
18 May 2021 - 18 May 2021	SNTORIA	DATO GAN KIM LEONG [SSH]	195	300,075	53.808	
17 May 2021 - 17 May 2021	SNTORIA	DATO GAN KIM LEONG [SSH]	71	299,880	53.773	
17 May 2021 - 17 May 2021	SNTORIA	DATO GAN KIM LEONG [DIR/CEO]	71	299,880	53.773	
17 May 2021 - 17 May 2021	SPSETIA	EMPLOYEES PROVIDENT FUND BOARD [SSH]	-1,500	242,380	5.975	
12 May 2021 - 12 May 2021	SPSETIA	EMPLOYEES PROVIDENT FUND BOARD [SSH]	-180	243,880	6.012	
11 May 2021 - 11 May 2021	SPSETIA	EMPLOYEES PROVIDENT FUND BOARD [SSH]	-1,500	244,059	6.016	
10 May 2021 - 10 May 2021	SPSETIA	EMPLOYEES PROVIDENT FUND BOARD [SSH]	-1,500	245,559	6.053	
12 May 2021 - 12 May 2021	SUNWAY	EMPLOYEES PROVIDENT FUND BOARD [SSH]	-528	452,355	9.25	
11 May 2021 - 11 May 2021	SUNWAY	EMPLOYEES PROVIDENT FUND BOARD [SSH]	-800	452,883	9.26	
10 May 2021 - 10 May 2021	SUNWAY	EMPLOYEES PROVIDENT FUND BOARD [SSH]	-555	453,683	9.28	
17 May 2021 - 17 May 2021	TAANN	EMPLOYEES PROVIDENT FUND BOARD [SSH]	-57	33,073	7.508	
12 May 2021 - 12 May 2021	TAANN	EMPLOYEES PROVIDENT FUND BOARD [SSH]	-60	33,130	7.521	
11 May 2021 - 11 May 2021	TAANN	EMPLOYEES PROVIDENT FUND BOARD [SSH]	-8	33,190	7.535	
10 May 2021 - 10 May 2021	TAANN	EMPLOYEES PROVIDENT FUND BOARD [SSH]	-2,539	33,198	7.537	
19 May 2021 - 19 May 2021	TAMBUN	MR TEH KIAK SENG [SSH]	478	194,606		
19 May 2021 - 19 May 2021	TAMBUN	MR TEH KIAK SENG [DIR/CEO]	478	194,606	44.77	
18 May 2021 - 18 May 2021	TAMBUN	MR TEH KIAK SENG [SSH]	274	194,128		
18 May 2021 - 18 May 2021	TAMBUN	MR TEH KIAK SENG [DIR/CEO]	274	194,128	44.66	
17 May 2021 - 17 May 2021	TAMBUN	MR TEH KIAK SENG [SSH]	356	193,854		
17 May 2021 - 17 May 2021	TAMBUN	MR TEH KIAK SENG [DIR/CEO]	356	193,854	44.6	
19 May 2021 - 19 May 2021	TAWIN	DATO' SRI NGU TIENG UNG JP [DIR/CEO]	-31,000	124,348	14.592	
19 May 2021 - 19 May 2021	TAWIN	DATO' SRI NGU TIENG UNG JP [DINCEO]	-31,000	124,348	14.592	
19 May 2021 - 19 May 2021	TAWIN	ASIA CAPITAL ASSETS LIMITED [SSH]	-31,000	14,282	1.676	
			-			
19 May 2021 - 19 May 2021	TAWIN	TIMUR ENTERPRISE SDN. BHD. [SSH]	-31,000	14,282	1.676	
19 May 2021 - 19 May 2021	TAWIN	ASIA CAPITAL ASSETS LIMITED [SSH]	-31,000			
19 May 2021 - 19 May 2021	TAWIN	TIMUR ENTERPRISE SDN. BHD. [SSH]	-31,000			
17 May 2021 - 17 May 2021	TIGER	MR GOH CHING MUN [SSH]	-2,730	330,881	22.53	
19 May 2021 - 19 May 2021	TIMECOM	KUMPULAN WANG PERSARAAN (DIPERBADANKAN) ("KWAP") [SSH]	-90	33,157	5.483	
18 May 2021 - 18 May 2021	TIMECOM	KUMPULAN WANG PERSARAAN (DIPERBADANKAN) ("KWAP") [SSH]	-151	33,247	5.498	
17 May 2021 - 17 May 2021	TIMECOM	EMPLOYEES PROVIDENT FUND BOARD [SSH]	79	72,833	12.044	
12 May 2021 - 12 May 2021	TIMECOM	EMPLOYEES PROVIDENT FUND BOARD [SSH]	-11	72,754	12.031	
17 May 2021 - 17 May 2021	TIMECOM	KUMPULAN WANG PERSARAAN (DIPERBADANKAN) ("KWAP") [SSH]	-36	33,398	5.523	
11 May 2021 - 11 May 2021	TIMECOM	EMPLOYEES PROVIDENT FUND BOARD [SSH]	260	72,765	12.033	
10 May 2021 - 10 May 2021	TIMECOM	EMPLOYEES PROVIDENT FUND BOARD [SSH]	-15	72,505	11.99	
18 May 2021 - 18 May 2021	TM	KUMPULAN WANG PERSARAAN (DIPERBADANKAN) [SSH]	179	348,294	9.229	
17 May 2021 - 17 May 2021	TM	EMPLOYEE PROVIDENT FUND BOARD (EPF BOARD) [SSH]	240	681,583	18.061	
12 May 2021 - 12 May 2021	TM	EMPLOYEE PROVIDENT FUND BOARD (EPF BOARD) [SSH]	165	681,343	18.055	
11 May 2021 - 11 May 2021	TM	EMPLOYEE PROVIDENT FUND BOARD (EPF BOARD) [SSH]	-1,675	681,177	18.051	
10 May 2021 - 10 May 2021	TM	EMPLOYEE PROVIDENT FUND BOARD (EPF BOARD) [SSH]	-147	682,852	18.095	
17 May 2021 - 17 May 2021	TOPGLOV	EMPLOYEES PROVIDENT FUND BOARD [SSH]	2,356	486,825	6.082	
12 May 2021 - 17 May 2021	TOPGLOV	EMPLOYEES PROVIDENT FOND BOARD [35H]	708	484,469	6.053	
11 May 2021 - 12 May 2021	TOPGLOV	EMPLOYEES PROVIDENT FOND BOARD [35H]	2,121	483,761	6.044	
10 May 2021 - 11 May 2021	TOPGLOV	EMPLOYEES PROVIDENT FUND BOARD [SSH]  EMPLOYEES PROVIDENT FUND BOARD [SSH]	4,553	483,761	6.044	
			-		_	
20 May 2021 - 20 May 2021	TSH	TAN AIK PEN [DIR/CEO]	550	219,299	15.889	

Effective Change Date	Stock Name	Buyer/ Seller Name [Classification]	Bought / (Sold) ['000]	No. of Shares After Trade ['000]	
			Total	Total	% Held
17 May 2021 - 17 May 2021	TSH	EMPLOYEES PROVIDENT FUND BOARD [SSH]	-1,584	91,226	6.61
12 May 2021 - 12 May 2021	TSH	EMPLOYEES PROVIDENT FUND BOARD [SSH]	-4,010	92,810	6.725
11 May 2021 - 11 May 2021	TSH	EMPLOYEES PROVIDENT FUND BOARD [SSH]	988	96,821	7.015
10 May 2021 - 10 May 2021	TSH	EMPLOYEES PROVIDENT FUND BOARD [SSH]	-2,792	95,833	6.944
17 May 2021 - 17 May 2021	UTDPLT	EMPLOYEES PROVIDENT FUND BOARD [SSH]	-151	53,266	12.842
12 May 2021 - 12 May 2021	UTDPLT	EMPLOYEES PROVIDENT FUND BOARD [SSH]	-32	53,417	12.878
11 May 2021 - 11 May 2021	UTDPLT	EMPLOYEES PROVIDENT FUND BOARD [SSH]	-57	53,449	12.886
10 May 2021 - 10 May 2021	UTDPLT	EMPLOYEES PROVIDENT FUND BOARD [SSH]	-160	53,506	12.899
17 May 2021 - 17 May 2021	UWC	EMPLOYEES PROVIDENT FUND BOARD [SSH]	1,487	59,062	5.366
12 May 2021 - 12 May 2021	UWC	EMPLOYEES PROVIDENT FUND BOARD [SSH]	660	57,575	5.231
11 May 2021 - 11 May 2021	UWC	EMPLOYEES PROVIDENT FUND BOARD [SSH]	1,353	56,915	5.171
10 May 2021 - 10 May 2021	UWC	EMPLOYEES PROVIDENT FUND BOARD [SSH]	1,511	55,562	5.048
20 May 2021 - 20 May 2021	VS	DATUK BEH KIM LING [DIR/CEO]	2,655	545,132	14.477
20 May 2021 - 20 May 2021	VS	DATUK BEH KIM LING [SSH]	2,655	545,132	14.477
20 May 2021 - 20 May 2021	VS	MR BEH CHERN WEI [DIR/CEO]	60	136,539	3.626
18 May 2021 - 18 May 2021	VS	KUMPULAN WANG PERSARAAN [SSH]	172,152	344,305	9.144
	VS		500		14.407
19 May 2021 - 19 May 2021 19 May 2021 - 19 May 2021	VS	DATUK BEH KIM LING [SSH]  DATUK BEH KIM LING [DIR/CEO]	500	542,477 542,477	14.407
	VS				_
18 May 2021 - 18 May 2021		DATUK BEH KIM LING [DIR/CEO]	270,988	541,977	14.393
18 May 2021 - 18 May 2021	VS	DATUK BEH KIM LING [SSH]	270,988	541,977	14.393
18 May 2021 - 18 May 2021	VS	DATUK GAN SEM YAM [SSH]	95,966	191,933	5.097
18 May 2021 - 18 May 2021	VS	DATIN LING SOK MOOI [SSH]	95,966	191,933	5.097
18 May 2021 - 18 May 2021	VS	DATUK GAN SEM YAM [DIR/CEO]	95,966	191,933	5.097
18 May 2021 - 18 May 2021	VS	MR BEH CHERN WEI [DIR/CEO]	68,239	136,479	3.624
18 May 2021 - 18 May 2021	VS	DATO' GAN TIONG SIA [DIR/CEO]	31,568	63,136	1.677
18 May 2021 - 18 May 2021	VS	MR GAN PEE YONG [DIR/CEO]	10,733	21,466	0.57
18 May 2021 - 18 May 2021	VS	MR CHONG CHIN SIONG [DIR/CEO]	400	800	0.021
18 May 2021 - 18 May 2021	VS	DATO' CHANG LIK SEAN [DIR/CEO]	200	400	0.011
18 May 2021 - 18 May 2021	VS	MR NG YONG KANG [DIR/CEO]	12	24	0.001
11 May 2021 - 18 May 2021	WCEHB	DATUK SERI PANG TEE NAM [SSH]	180	170,197	9.248
18 May 2021 - 18 May 2021	WIDAD	TAN SRI MUHAMMAD IKMAL OPAT BIN ABDULLAH [SSH]	9,850	1,425,917	52.107
18 May 2021 - 18 May 2021	WIDAD	WIDAD BUSINESS GROUP SDN. BHD. [SSH]	6,850	1,294,271	47.297
18 May 2021 - 18 May 2021	WIDETEC	MR WONG THEAN SOON [SSH]	800	6,300	14.078
12 May 2021 - 12 May 2021	WIDETEC	MR WONG THEAN SOON [SSH]	4,176	5,500	12.29
12 May 2021 - 12 May 2021	WIDETEC	LIM HIAN YU SDN BHD [SSH]	-5,500		
19 May 2021 - 19 May 2021	WPRTS	KUMPULAN WANG PERSARAAN (DIPERBADANKAN) [SSH]	-60	192,163	5.635
18 May 2021 - 18 May 2021	WPRTS	KUMPULAN WANG PERSARAAN (DIPERBADANKAN) [SSH]	-38	192,223	5.637
17 May 2021 - 17 May 2021	WPRTS	EMPLOYEES PROVIDENT FUND BOARD [SSH]	-323	217,452	6.377
12 May 2021 - 12 May 2021	WPRTS	EMPLOYEES PROVIDENT FUND BOARD [SSH]	-22	217,775	6.386
17 May 2021 - 17 May 2021	WPRTS	KUMPULAN WANG PERSARAAN (DIPERBADANKAN) [SSH]	-68	192,261	5.638
18 May 2021 - 18 May 2021	WZSATU	DATUK ABDUL GHANI BIN ABDULLAH [SSH]	216	33,471	6.542
11 May 2021 - 11 May 2021	WZSATU	DATUK ABDUL GHANI BIN ABDULLAH [SSH]	1,484	33,255	6.499
19 May 2021 - 19 May 2021	YINSON	KUMPULAN WANG PERSARAAN (DIPERBADANKAN) [SSH]	89	103,180	9.685
18 May 2021 - 18 May 2021	YINSON	KUMPULAN WANG PERSARAAN (DIPERBADANKAN) [SSH]	-290	103,091	9.676
17 May 2021 - 17 May 2021	YINSON	EMPLOYEES PROVIDENT FUND BOARD [SSH]	500	168,143	15.782
12 May 2021 - 12 May 2021	YINSON	EMPLOYEES PROVIDENT FUND BOARD [SSH]	10	167,643	15.735
17 May 2021 - 17 May 2021	YINSON	KUMPULAN WANG PERSARAAN (DIPERBADANKAN) [SSH]	-447	103,381	9.704
11 May 2021 - 11 May 2021	YINSON	EMPLOYEES PROVIDENT FUND BOARD [SSH]	481	167,633	15.734
10 May 2021 - 10 May 2021	YINSON	EMPLOYEES PROVIDENT FUND BOARD [SSH]	500	167,152	15.689
11 May 2021 - 11 May 2021	YKGI	TAN SRI DATO' SOH THIAN LAI [DIR/CEO]	300	24,806	5.798
11 May 2021 - 11 May 2021	YKGI	MR FONG YOO KAW @ FONG YEE KOW [DIR/CEO]	100	100	0.023
	YTL		-650		
12 May 2021 - 12 May 2021	TIL	EMPLOYEES PROVIDENT FUND BOARD [SSH]	-650	688,527	6.28

**Disclaimer:** The Information in Insider Activity is extracted from <a href="www.shareinvestor.com/fundamental/insider\_trades">www.shareinvestor.com/fundamental/insider\_trades</a>. The information on this page is provided as a service to readers. It does not constitute financial advice and/or any investment recommendations. We assume no liability for damages resulting from or arising out of the use of such information. Whilst every effort is made to ensure accuracy, the information presented is not the official record of shareholder filings. Readers are advised to read the original filings on the Bursa Malaysia website at www.bursamalaysia.com





#### AirAsia Group Berhad

AirAsia Group Berhad (AIRASIA) wishes to announce that it had

provided financial assistance in the form of advances to its associate and subsidiary companies during the first quarter ended 31 March 2021 as follows: -

- On 31 March 2021, USD0.4 million advances (equivalent to RM1.7 million based on the exchange rate of 4.1590 as at 31 March 2021) was provided to Big Pay Pte. Ltd. by the Company, through its wholly-owned subsidiary, AirAsia Digital Sdn. Bhd. (formerly known as Redbeat Ventures Sdn. Bhd.);
- 2. On 25 January 2021, 24 February 2021, 8 March 2021 and 23 March 2021, a total of USD8.1 million advances (equivalent to RM33.7 million based on the exchange rate of 4.1590 as at 31 March 2021) was provided to PT Indonesia AirAsia ("IAA") through its wholly-owned subsidiary, AirAsia Berhad ("AAB");
- 3. On 24 February 2021 and 24 March 2021, a total of USD3.1 million (equivalent to RM12.9 million based on the exchange rate of 4.1590 as at 31 March 2021) advances was provided to AirAsia Inc. ("PAA") by the Company, through its wholly-owned subsidiary AAB.



The Financial Assistance provided was in the ordinary course of business and to facilitate the running of the operations and financial affairs of Big Pay, IAA and PAA.

The Financial Assistance provided does not have any material effect on the earnings per share, net assets per share and gearing of the Company and its subsidiaries.



#### AwanBiru Technology Berhad

AwanBiru Technology Berhad (**AWANTEC**), today reported its current quarter results ended 31 March 2021 for financial year ending 31 June 2021 (FYE21) to Bursa Malaysia Securities Berhad. The Group recorded a revenue of RM28.5 million for the current quarter, which is RM3.3 million higher than the RM25.2 million in the corresponding quarter of the previous year. This was mainly driven by higher revenue contribution from the Software & Services and Talent segment. The Group's profit before tax is RM1.0 million for the current reporting quarter or 133% higher than preceding year loss of RM3.0 million.



#### **Axiata Group Berhad**

Despite protracted lockdowns in most markets, slower economic recovery and competitive pressures, Axiata Group Berhad (AXIATA)

recorded stable YoY revenue at RM6.1 billion (+0.5%) and EBITDA of RM2.7 billion (+7.5%) giving rise to an EBITDA margin at 44.4%.

- Reported PATAMI at RM76 million impacted by accelerated depreciation of RM126 million and the higher one-off gain in Q121; underlying PATAMI however, jumped YoY to RM231 million (+85.0%)
- Operating free cashflow at RM1.1 billion (+70.7%) in line with focus on profit and cash.
- Strong balance sheet cash balance at RM6.6 billion and improved gross debt/EBITDA ratio of 2.5x.
- All OpCos recorded a commendable quarter except for XL and Ncell which faced intense competitive pressures in their respective markets.

#### **FOCUS POINT**

#### Focus Point Holdings Berhad

The Board of Directors of Focus Point Holdings Berhad **(FOCUSP)** wishes to announce that all the resolutions as set out in the Notice of Twelfth Annual General Meeting ("12th AGM") dated 28 April 2021 were passed by way of poll at the 12th AGM held on Thursday, 27 May 2021. Details of the results of the polling in respect of all the resolutions at the 12th AGM are set out below. The results of the poll, which has been verified by the Independent Scrutineer, Asia Securities Sdn Berhad.







#### **Freight** Management **Holdings Berhad**

Pursuant Paragraph 10.06(1) of the Main Market

Listing Requirements of Bursa Malaysia Securities Berhad, the Board of Directors of the Company wishes to announce that Freight Management Holdings Berhad (FREIGHT), a wholly-owned subsidiary of the Company has on 27 May 2021 entered into the following agreements: - (i) A Sale and Purchase Agreement with DS Albedo Sdn. Bhd. for the acquisition of a parcel of leasehold land held under H.S.(M) 42050, PT 65647, Tempat Selat Klang Utara, Mukim Kapar, Dearah Klang, Selangor, measuring approximately 14,146.1 square metres for a cash consideration of RM10,963,238.80; and (ii) A Sale and Purchase Agreement with Irama Utama Sdn. Bhd. for the acquisition of a parcel of leasehold land held under H.S.(M) 42053, PT 65650, Tempat Selat Klang Utara, Mukim Kapar, Daerah Klang, Selangor, measuring approximately 14,911.2 square metres for a cash consideration of RM11,235,186.60. The aggregate cash consideration for the Proposed Acquisitions is approximately RM22.198 million.



#### **Hiap Huat Holdings Berhad**

On behalf of the Board of Directors of Hiap Huat Holdings Berhad (HHHCORP), Hong Leong Investment Bank Berhad wishes to announce that the Company proposes to undertake a private placement of up to 66,660,000 new ordinary shares in Hiap Huat, representing up to approximately 20% of the total number of issued shares of the Company.



#### **ICON OFFSHORE**

#### Icon Offshore Berhad

The Board of Directors of Icon Offshore Berhad (ICON) is pleased to announce that IBSB has received another extension on the charter of its vessel Icon Kayra from ZT. The Second Extension Contract is for the charter of the Vessel by ZT for a primary Contract duration of 17.5 months with a further yearly extension option of 4 years which shall be effective from 15th May 2021. This is a variation to the initial contract that was announced on 9 March 2017, followed by the first extension contract that was announced on 26 November 2019. The Second Extension Contract is valued at approximately RM167,964,465.00 and is expected to contribute positively to the earnings, order book and net assets of ICON for the financial year ending 31 December 2021 and beyond. The Award is not expected to have any material effect on the share capital and shareholding structure of ICON.



#### Reach Energy Berhad

Pursuant to paragraph 9.19(37) of the Main Market Listing Requirements of Bursa Malaysia Securities Berhad, kindly note that Reach Energy Berhad (REACH) external auditors, PricewaterhouseCoopers PLT, have issued an unqualified audit opinion with emphasis of matter on material uncertainty relating to going concern, in view of the impact on operational challenges caused by the Covid-19 pandemic and the suspension of operations of the Group's subsidiary, Emir Oil LLP imposed by the Ministry of Energy of Kazakhstan, in respect of REB's audited financial statements for the financial year ended 31 December 2020.





#### Salcon Berhad

Pursuant to paragraph 8.23(1)(ii) and Practice Note 11 of the Main Market Listing Requirements of

Bursa Malaysia Securities Berhad, Salcon Berhad (SALCON) wishes to announce that the aggregate amount of the financial assistance provided by Kencana Kesuma Sdn Bhd, a wholly-owned subsidiary of Salcon, for the first quarter from 1 January 2021 to 31 March 2021 which is necessary to facilitate the ordinary course of business of the following Companies within the Salcon Group, are as below:-

Company	Type of Financial Assistance Provided	Aggregate amount of Financial Assistance provided (RM)
Satria Megajuta Sdn Bhd	Term Loan	2,400,000.00
JR Engineering Medical Technologies (M) Sdn Bhd	Term Loan	6,000,000.00



**Disclaimer:** The information in the Investor Relations page is extracted from individual companies' announcements bursamalaysia.com. The information on this page is provided as a service to readers. We assume no liability for damages resulting from or arising out of the use of such information. Whilst every effort is made to ensure accuracy, the information presented has been simplified for your reading pleasure. Readers are advised to read the original and complete filings on the Bursa Malaysia website at https://www.bursamalaysia.com/market\_information



#### **Over 5 trading days**



ShareInvestor WebPro (www.shareinvestor.com/my)

1. Price > Stock Prices

2. Select Market: NASDAQ / NYSE / IDX / SET / HKEX / SGX (One bourse at a time)

3. select Stocks Tab

4. select Ranking Top Gainers or Top Losers (Over 5 Trading Days)

5. Mouse over Column Layout > select Edit Customs > select Name > select Last Done Price > select 5 Days Change > select 52 Weeks High > select 52 Weeks Low > Mouse Over Column Layout > select Custom

#### NASDAQ (USD)

Top Gainers							
Name	Last Done	Change Over 5 Days	52 Weeks High	52 Weeks Low			
ALPHABET INC	2,402.510	+57.410	2,452.378	1,347.010			
COCA-COLA CONSOLIDATED INC	401.630	+48.720	388.380	220.000			
TESLA INC	630.850	+44.070	900.400	157.000			
BOOKING HOLDINGS INC	2,334.780	+41.400	2,516.000	1,532.830			
THE TRADE DESK INC	584.580	+41.280	972.800	269.000			

Top Losers								
Name	Last Done	Change Over 5 Days	52 Weeks High	52 Weeks Low				
IAC/INTERACTIVECORP NEW	161.880	-80.360	266.000	100.220				
MERCADOLIBRE INC	1,355.000	-19.990	2,020.000	783.010				
REGENERON PHARMACEUTICALS INC	495.340	-17.870	664.640	441.000				
MADRIGAL PHARMACEUTICALS INC	112.010	-17.760	142.618	97.000				
OREILLY AUTOMOTIVE INC NEW	529.100	-17.420	568.630	397.690				

#### NYSE (USD)

#### **Top Gainers**

Name	Last Done	Change Over 5 Days	52 Weeks High	52 Weeks Low
BERKSHIRE HATHAWAY INC	435,420.000	+2950.960	445,000.000	262,700.000
NVR INC	4,861.290	+138.590	5,308.475	3,050.000
GAMESTOP CORPORATION	254.130	+83.640	483.000	3.770
TRANSDIGM GROUP INC	649.500	+45.980	633.040	405.010
CHIPOTLE MEXICAN GRILL	1,365.600	+35.600	1,579.520	964.502

#### **Top Losers**

Name	Last Done	Change Over 5 Days	52 Weeks High	52 Weeks Low
TEXAS PACIFIC LAND CORPORATION	1,465.700	-84.300	1,773.950	427.690
BIGLARI HOLDINGS INC	780.000	-62.190	870.000	292.000
AUTOZONE INC	1,411.220	-49.040	1,542.300	1,074.450
WHITE MOUNTAINS INSURANCE GROUP	1,184.230	-20.930	1,267.520	752.100
MARKEL CORP	1,233.910	-14.960	1,268.960	880.590

#### IDX (Rupiah)

T	ор	G	ai	n	e	rs
	9	•	•	•	•	

Name	Last Done	Change Over 5 Days	52 Weeks High	52 Weeks Low
INTI BANGUN SEJAHTERA TBK.	9,900.000	+3400.000	9,700.000	5,100.000
BANK JAGO TBK.	12,475.000	+2275.000	12,550.000	713.223
SOLUSI TUNAS PRATAMA TBK.	7,750.000	+1350.000	4,850.000	2,800.000
BAYAN RESOURCES TBK.	15,175.000	+1125.000	16,000.000	11,175.000
CIPTA SELERA MURNI TBK.	2,990.000	+790.000	3,050.000	178.000

_					
10	р	Lo	S	e	rs

<u> </u>				
Name	Last Done	Change Over 5 Days	52 Weeks High	52 Weeks Low
ASTRA AGRO LESTARI TBK.	8,825.000	-1050.000	13,350.000	7,000.000
SINARMAS MULTIARTHA TBK.	11,500.000	-1000.000	18,400.000	10,650.000
PABRIK KERTAS TJIWI KIMIA TBK.	9,100.000	-775.000	17,250.000	3,770.000
TIGARAKSA SATRIA TBK.	8,250.000	-700.000	10,200.000	5,500.000
BARAMULTI SUKSESSARANA TBK.	1,840.000	-600.000	2,440.000	1,145.000

#### SET (Thai Baht)

#### **Top Gainers**

Name	Last Done	Change Over 5 Days	52 Weeks High	52 Weeks Low
DELTA	544.000	+46.000	838.000	52.000
TOPP	220.000	+20.000	232.000	163.000
OHTL	334.000	+9.000	500.000	308.000
KCE	69.250	+5.250	73.500	17.700
HANA	58.000	+5.000	62.000	25.750

#### **Top Losers**

Name	Last Done	Change Over 5 Days	52 Weeks High	52 Weeks Low
SCCC	178.000	-5.500	188.500	115.000
KYE	436.000	-4.000	460.000	299.000
SCC	440.000	-4.000	474.000	320.000
PTTGC	62.750	-2.500	70.000	37.250
ADVANC	168.000	-2.000	204.000	164.000

#### HKEX (HKD)

#### **Top Gainers**

p				
Name	Last Done	Change Over 5 Days	52 Weeks High	52 Weeks Low
X TRNIFTY50	1,585.000	+46.000	1,585.000	937.500
HKEX	483.000	+25.400	587.000	264.000
SHENZHOU INTL	207.600	+21.400	207.600	89.000
SPDR GOLD TRUST	1,381.500	+20.000	1,508.000	1,222.500
SUNNY OPTICAL	195.700	+18.400	241.800	101.100

Top Losers				
Name	Last Done	Change Over 5 Days	52 Weeks High	52 Weeks Low
KUAISHOU-W	204.800	-22.000	417.800	198.500
AUTOHOME-S	150.200	-15.400	199.600	148.000
NEW ORIENTAL-S	77.450	-12.550	1,380.000	70.800
OOIL	95.550	-11.350	153.000	30.100
HUAZHU-S	436.400	-10.200	493.000	302.000

#### SGX (SGD)

#### **Top Gainers**

•				
Name	Last Done	Change Over 5 Days	52 Weeks High	52 Weeks Low
HAW PAR	13.800	+0.780	13.800	9.100
IFAST	8.030	+0.730	8.050	1.030
VENTURE	19.070	+0.680	21.210	15.010
UOB	26.010	+0.540	26.840	18.850
OCBC BANK	12.400	+0.490	12.770	8.360

#### **Top Losers**

TOP LOSCIS				
Name	Last Done	Change Over 5 Days	52 Weeks High	52 Weeks Low
SOUTHERNALLIANCE	0.900	-0.190	1.570	0.260
HOTUNG INV	1.720	-0.170	1.950	1.400
FORTRESSMINERALS	0.590	-0.115	0.890	0.190
KEPPEL DC REIT	2.570	-0.080	3.160	2.370
ASCENDAS-ITRUST	1.360	-0.070	1.620	1.260