A Weekly e-Publication by SHAREINVESTOR.com



- O3 LEADERBOARD
- 05 SHARIAH HOT STOCKS
- 06 COMPANY SPOTLIGHT
- O8 SHARIAH MOMENTUM UP STOCKS
- 10 NON SHARIAH HOT STOCKS
- 12 UP TRENDING STOCKS

- 14 GROWTH STOCKS
- 16 DIVIDEND STOCKS
- 17 BROKERS' CALL
- 18 LONG COMPANIES
- 20 MARKET SENTIMENTS
- 23 REGIONAL MARKETS

- 24 BEHIND THE ACTION
- 29 FROM THE OBSERVER
- 33 INSIDER ACTIVITY
- 36 INVESTOR RELATIONS
- 39 CAREERS AT SHAREINVESTOR



Invest with Knowledge

#### **CORPORATE**

Managing Director (Malaysia) & Publisher **Edward Stanislaus** 

edward@shareinvestor.com

#### **SALES & MARKETING**

Director Elizabeth Tan

elizabeth.tan@shareinvestor.com

**Online IR** Manager Letticia Wong

letticia.wong@shareinvestor.com

**Advertising & Sponsorship Sales** Manager

Sharon Lee sharon.lee@shareinvestor.com

#### **MARKET DATA ANALYTICS**

(marketdata.my@shareinvestor.com)

**Account Manager** Heidee Ahmad

heidee.ahmad@shareinvestor.com

Coordinator

Watie Nordin

watie.nordin@shareinvestor.com

#### **MARKET DATA ANALYTICS & EDITORIAL**

Market Data & Media Coordinator Silas Emmanuel Joseph

silas.joseph@shareinvestor.com

#### **MARKET DATA ANALYTICS** & EDITORIAL

Market Data Analyst Nickson Aw nickson.aw@shareinvestor.com

#### **MARKETING COMMUNICATIONS**

Marcomm Manager Danny Ng

#### **CREATIVE & DESIGN**

Andric See Manager Asst. Manager Ivy Yap Web Developer Nurul Atigah Aiman Jasmin Izwan Rusli

#### **IT APPS**

**Project Manager** Amir Yusoff Sr. Software Engineer | Mohd. Qasem Software Engineer Lian Kok Keong

#### **FINANCE, ADMIN & HR**

| Shireen Goh Manager Sn. Accounts Executive | Jessie Ho | Ng Jin Yng Accounts Assistant

#### **SHAREINVESTOR HOLDINGS**

Chairman | Patrick Daniel **Group CEO** | Christopher Lee **Group COO** | Lim Dau Hee **Group CFO** | Teo Siew May



FOR A DAY; TEACH A MAN TO FISH AND YOU FEED HIM FOR A LIFETIME

ShareInvestor Malaysia Sdn. Bhd. (200001023956) (526564-M) (Formerly known as SI Portal.com Sdn. Bhd.) Unit No. DF2-07-03A. Level 7,

Persoft Tower, 6B Persiaran Tropicana, 47410 Petaling Jaya, Selangor Darul Ehsan.

Hotline : 603 7803 1791 : 011 6343 8939 Mobile : 603 7803 1792 Fax

Website: www.ShareInvestor.com.my

www.ShareInvestorHoldings.com www.Facebook.com/ShareInvestorMalaysia

**ADVERTISEMENT ENQUIRY** 

bulthaup takes care of the details so that you can enjoy a harmonious environment.





### **XTRA**

XTRA FURNITURE SDN BHD The Gardens Mall, Mid Valley City 2nd flr unit 236 + 237 kitchen@xtrafurniture.com xtrafurniture.com/bulthaup fb.com/bulthaupmalaysia



## www.shareinvestor.com - market data at your fingertips



## ShareInvestor WebPro (www.shareinvestor.com/my) Prices > Stock Prices > Bursa > click Stocks tab

- 1. mouse over Ranking > select Top Active > all Shariah stocks are denoted with an [S] > mouse over Column Layout > select Edit Customs > select Name > select Volume > select Last Done Price > Mouse Over Column Layout > select Custom
- 2. mouse over Ranking > select Top Turnover > all Shariah stocks are denoted with an [S] > mouse over Column Layout > select Edit Customs > select Name > select Last Done Price > select Value > Mouse Over Column Layout > select Custom
- 3. mouse over Ranking > select Top Gainers (Over 5 Trading Days) > mouse over Column Layout > select Edit Customs > select Name > select Last Done Price > select 5 Days Change > select 5 Days % Change > Mouse Over Column Layout > select Custom
- 4. mouse over Ranking > select Top Losers (Over 5 Trading
- 5. mouse over Ranking > select Top % Gainers (Over 5 Trading Days)
- 6. mouse over Ranking > select Top % Losers (Over 5 Trading

#### **Shariah Top Actives** (as at Yesterday)

Name	Price (RM)	Volume
MTRONIC [S]	0.075	2,209,199
PUC [S]	0.020	839,389
DNEX [S]	0.880	802,970
ZENTECH [S]	0.030	535,060
SFPTECH [S]	0.920	392,340
TOPGLOV [S]	1.010	374,363
HEXIND [S]	0.315	355,637
MYEG [S]	0.775	337,878
GPACKET [S]	0.050	332,212
CYPARK [S]	0.440	269,798

#### **Shariah Top Turnover** (as at Yesterday)

Name	Price (RM)	Value (RM)
PCHEM [S]	8.860	88,470,544
DNEX [S]	0.880	67,677,440
PMETA [S]	4.950	45,871,985
TOPGLOV [S]	1.010	37,380,769
INARI [S]	2.930	37,200,726
SFPTECH [S]	0.920	35,675,034
TENAGA [S]	8.470	32,871,869
HARTA [S]	2.800	26,782,216
MYEG [S]	0.775	26,348,289
SIME [S]	2.370	24,053,829

### **Top Gainers** (over 5 Trading days as at Yesterday)

10 <b>p</b> 30m1313 (31313	rrading days de d	
Name	Price (RM)	Change (RM)
HEIM	23.800	+1.200
SAM	4.690	+1.190
F&N	22.420	+1.060
PMBTECH	3.350	+0.590
CHINHIN	5.370	+0.540
TENAGA	8.470	+0.410
NESTLE	135.200	+0.400
TELADAN	1.080	+0.395
KOBAY	3.140	+0.340
PPB	16.540	+0.300

**Top % Gainers** (over 5 Trading days as at Yesterday)

Name	Price (RM)	Change (%)
TELADAN	1.080	+57.66
AT	0.015	+50.00
МСОМ	0.150	+50.00
MYTECH	0.600	+37.93
SAM	4.690	+34.00
GOCEAN	0.020	+33.33
PWORTH	0.140	+33.33
RAMSSOL	0.465	+30.99
MERCURY	0.900	+30.43
FPGROUP	0.530	+29.27

#### **Top Losers** (over 5 Trading days as at Yesterday)

Name	Price (RM)	Change (RM)
DLADY	32.300	-0.700
AEONCR	13.900	-0.360
BAT	10.480	-0.320
MGRC	0.755	-0.295
KFIMA	2.260	-0.200
LCTITAN	1.810	-0.200
LPI	13.240	-0.200
HENGYUAN	4.170	-0.180
HLBANK	20.820	-0.180
PETRONM	4.870	-0.180

**Top % Losers** (over 5 Trading days as at Yesterday)

Top to 20010 (evel a mading days as at resteracy)					
Name	Price (RM)	Change (%)			
PUC	0.020	-60.00			
IVORY	0.050	-52.38			
EAH	0.005	-50.00			
VSOLAR	0.005	-50.00			
MTRONIC	0.075	-48.28			
CSH	0.050	-44.44			
MERIDIAN	0.035	-30.00			
MGRC	0.755	-28.10			
DGB	0.015	-25.00			
ZENTECH	0.030	-25.00			

Disclaimer: The information on this page is provided as a service to readers. It does not constitute financial advice and/or any investment recommendations. Past performance is not indicative of future



# YOUR BOATING JOURNEY BEGINS With Us



Boating is accessible, affordable and fun!

Come join us on 5th - 6th Aug at PANC











## Price & Volume Distribution Charts (as at Yesterday)

**Technical Analysis** 

DEFINITION: Shariah compliant stocks with Technical Analysis showing 5-days & 10-days Moving Average Price below Yesterday's Close over past 3 days and with Volume Spike.

CHART GUIDE: Volume Distribution Chart is a statistical interpretation of the current sentiment on each stock in graphical format. The highest bar categorized as >150k is likely to be traded by institutions or super dealers, while the lowest bar categorized as <15k usually represents retail investors. "Buy Up" refers to more buyers snatching up the lots queued at selling price. "Sell Down" refers to sellers selling their shares to the buying queue





ShareInvestor WebPro > Screener > Market Screener (FA &

#### TA)>select BURSA>add criteria

- > click Add Critaria
- Technical Analysis Conditions tab select (i) Moving Average Below Close (ii) Volume Spike
- Fundamental Analysis Conditions tab >select (iii) Revenue
   Prices & Other Conditions tab > select (iv) Is Shariah Compliant
- Prices & Other Conditions tab > select (v) Is Shariah Compilar
   Technical Analysis Conditions tab select (v) Moving Average
- Prices & Other Conditions tab > select (vi) Last Done Price
- Technical Analysis Conditions tab select (vii) Moving Average Below Close

#### B. Conditions (Criteria Filters)

- Moving Average Below Close select (MA) type (5) below close price for type (3) days
- 2. Volume Spike Volume type (1) greater than type (5) days average 3. Revenue (\*000) select (more than) type (1) for the past select (1)
- 3. Revenue ("000) select (more than) type (1) for the past select (1) financial year(s)
- 4. Is Shariah Compliant select Yes
- 5. Moving Average Below Close select (MA) type (10) below close price for type (3) days
- 6. Last Done Price select (more than) type (0.3)
- 7. Moving Average Below Close select (EMA) type (5) below close price for type (3) days
- > click Save Template > Create New Template type (Shariah Hot Stocks) > click Create
- > click Save Template as > select Shariah Hot Stocks > click Save
- > click Screen Now (may take a few minutes)
- > Sort By: Select (Vol) Select (Desc)
- > Mouse over stock name > Charts > click C<sup>2</sup> Charts or Volume Distribution

### **SFP TECH HOLDINGS BERHAD (0251)**

#### C<sup>2</sup> Chart



# Analysis 🕦



## **CORAZA INTEGRATED TECHNOLOGY BERHAD (0240)**





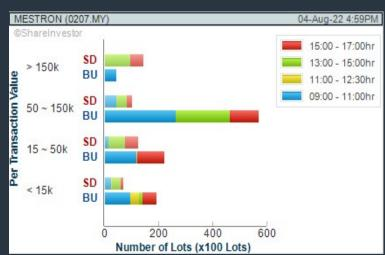


## **MESTRON HOLDINGS BERHAD (0207)**

## C<sup>2</sup> Chart







**Disclaimer:** The information on this page is provided as a service to readers. It does not constitute financial advice and/or any investment recommendations. Past performance is not indicative of future results. We assume no liability for damages resulting from or arising out of the use of such information. It would be best if you did your own research to make your personal investment advisor.

## FRIDAY AUG 05, 2022 **Invest**

#### **COMPANY BACKGROUND**

The principal activities of Ramssol Group Berhad, the Company and its subsidiaries are the provision of human capital management (HCM) solutions and technology. The Company operates in Malaysia, Singapore, Thailand and Indonesia. It is principally involved in provision of HCM and student management solutions, provision of information technology (IT) staff augmentation services, and provision of HCM technology applications.

Ramssol provides HCM solutions to organizations and educational institutions through automating administration processes and streamlining policies. Under the provision of

-0.015

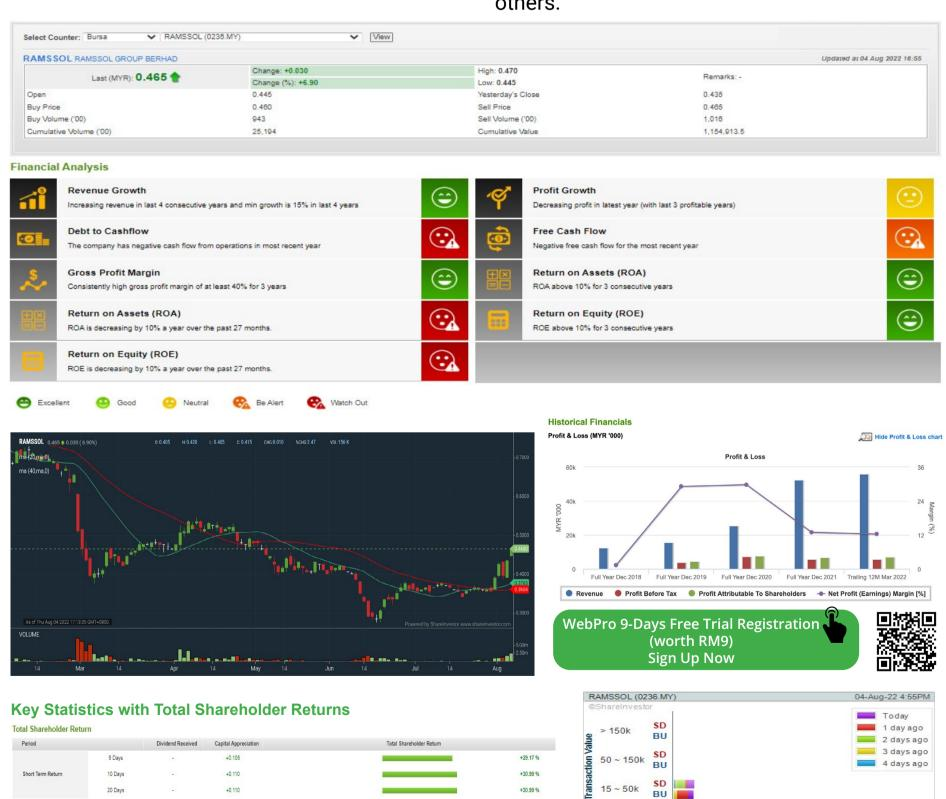
-0.205

-0.280

Annualised Return



HCM technology applications, it provides both in-house and third-party applications, such as Feet's, Lark, Zoom, Oracle PeopleSoft HCM and others.



Disclaimer: The information on this page is provided as a service to readers. It does not constitute financial advice and/or any investment recommendations. Past performance is not indicative of future results. We assume no liability for damages resulting from or arising out of the use of such information. It would be best if you did your own research to make your personal investment decisions wisely or consult a licenced investment advisor.

-3 12 %

-30.60 %

-35.86 %

Per

SD

200

Number of Lots (x100 Lots)



# **Trade Shares CFD**

at only







**Diversify your Portfolio** with Derivatives Listed under



**W** Bursa Shares



**NYSE Shares** 



**NASDAQ Shares** 





# with margin as low as 10%

(Varies depending on selection of CFD)





Scan QR code for more information

## **Start Trading Now**

Promotion valid until 31st October 2022 \*T&C Apply.



Risk Disclaimer: Trading in the above products carry a certain degree of risk and may not be suitable to all investors. The risk of loss in CFD trading can be substantial and you could lose in excess of your initial funds. You must acknowledge that you will not be entitled to deliver of, or be required to deliver, the underlying financial instrument nor ownership thereof or any other interest therein in CFD trading. Before participating in trading these products, you should fully understand the risks involved. You may wish to seek advice from a registered representative, pursuant to a separate engagement, and to read the governing Terms and Conditions and the Risk Disclosure Statement carefully before making a decision whether or not to invest in such products. The Securities Commission Malaysia has not reviewed this marketing/promotional material and takes no responsibilities for the contents of this marketing/promotional material and expressly disclaims all liability, however arising from this marketing/promotional material.



## Price & Volume Distribution Charts (as at Yesterday)

**Technical Analysis** 

**DEFINITION:** Shariah compliant stocks with Technical Analysis showing Bullish Momentum and Price Uptrend. The share price closed at the highest price yesterday. The typical price was higher than the previous day's typical price.

CHART GUIDE: Volume Distribution Chart is a statistical interpretation of the current sentiment on each stock in graphical format. The highest bar categorized as >150k is likely to be traded by institutions or super dealers, while the lowest bar categorized as <15k usually represents retail investors. "Buy Up" refers to more buyers snatching up the lots queued at selling price. "Sell Down" refers to sellers selling their shares to the buying queue.

SHAREINVESTOR **WEBPR** step-by-step GUIDE

ShareInvestor WebPro > Screener > Market Screener (FA &

TA)>select BURSA>add criteria

#### A. Criteria

- · Fundamental Analysis Conditions tab >select (i) Revenue Technical Analysis Conditions tab select (ii) Average Volume
- Prices & Other Conditions tab > select (iii) Last Done Price
- Prices & Other Conditions tab > select (iii) Is Shariah Compliant
- Technical Analysis Conditions tab select (v) RSI Overbought Technical Analysis Conditions tab select (vi) Moving Average
- · Technical Analysis Conditions tab select (vii) CCI Overbought

#### **B. Conditions (Criteria Filters)**

- 1. Revenue ("000) select (more than) type (1) for the past select (1) financial year(s)
- 2. Average Volume type (1) days average volume greater than type
- 3. Last Done Price select (more than) type (0.3)
- 4. Is Shariah Compliant select Yes 5. RSI Overbought select RSI 1 above 99 for 1 days
- 6. Moving Average Below Close select (MA) type (10) below close
- 7. CCI Overbought select CCI (2) above (0) for (1) days
- > click Save Template > Create New Template type (Shariah Momentum Up Stocks) > click Create
- click Save Template as > select Shariah Momentum Up Stocks > click Save
- > click Screen Now (may take a few minutes)

Sort By: Select (Vol) Select (Desc) Mouse over stock name > Charts > click C2 Charts tab

or Volume Distribution

## Analysis

## **DAGANG NEXCHANGE BERHAD (4456)**

C<sup>2</sup> Chart

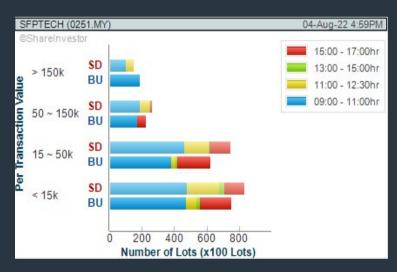




#### **SFP TECH HOLDINGS BERHAD (0251)** C<sup>2</sup> Chart



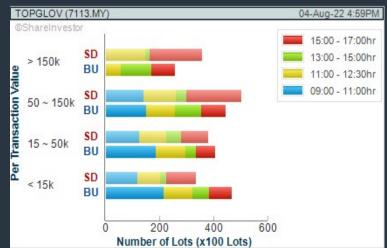




### **TOP GLOVE CORPORATION BERHAD (7113)** C<sup>2</sup> Chart







Disclaimer: The information on this page is provided as a service to readers. It does not constitute financial advice and/or any investment recommendations. Past performance is not indicative of future





# **Smiley Grid**

## Are you struggling to analyse financial information? Do you find financial data overwhelming?

## Worry not, introducing our NEW feature, Smiley Grid

Smiley Grid makes the Factsheet fast and easy to understand.

It is a shortcut where key financial data have now been interpreted for you, and presented in easy-to-understand, colour coded icons.











With just a glance, you can easily identify strong or weak areas of a particular counter.

We do the analysis so you can make faster decisions.



Sign up for our 9 Days Free Trial and give it a try

9-Days FREE TRIAL WORTH



## Price & Volume Distribution Charts (as at Yesterday)

**Technical Analysis** 

**DEFINITION:** Stocks with Technical Analysis showing 5-days & 10-days Moving Average Price below Close over past 1 days and with Volume Spike

CHART GUIDE: Volume Distribution Chart is a statistical interpretation of the current sentiment on each stock in graphical format. The highest bar categorized as >150k is likely to be traded by institutions or super dealers, while the lowest bar categorized as <15k usually represents retail investors. "Buy Up" refers to more buyers snatching up the lots queued at selling price. "Sell Down" refers to sellers selling their shares to the buying queue.

SHARFINVESTOR **WEBPR** step-by-step **GUIDE**  ShareInvestor WebPro > Screener > Market Screener (FA & TA) > select BURSA > add criteria

- > click Add Criteria
- Technical Analysis Conditions tab select (i) Moving Average Below Close (ii) Volume Spike
- · Fundamental Ánalysis Conditions tab >select (iii) Revenue · Prices & Other Conditions tab > select (iv) Is Shariah Compliant
- Technical Analysis Conditions tab select (v) Moving Average Relow Close
- · Prices & Other Conditions tab > select (vi) Last Done Price
- · Technical Analysis Conditions tab select (vii) Moving Average

#### B. Conditions (Criteria Filters)

- . Moving Average Below Close select (MA) type (5) below close price for type (3) days
- 2. Volume Spike Volume type (1) greater than type (5) days average
- 3. Revenue ("000) select (more than) type (1) for the past select (1) financial year(s)
- 4. Is Shariah Compliant select NO
- 5. Moving Average Below Close select (MA) type (10) below close
- 6. Last Done Price select (more than) type (0.3)
  7. Moving Average Below Close select (EMA) type (5) below close
- > click Save Template > Create New Template type (Non-Shariah Hot Stocks) > click Create
- click Save Template as > select Non-Shariah Hot Stocks > click Save
- Sort By: Select (Vol.) Select (Desc.) Mouse over stock name > Charts > click C2 Charts tab

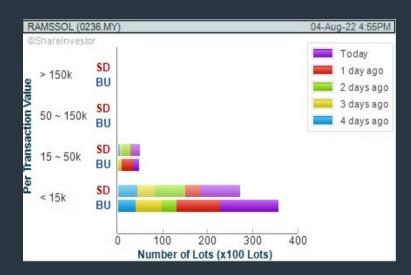
or Volume Distribution

## **RAMSSOL GROUP BERHAD (0236)**





## Analysis

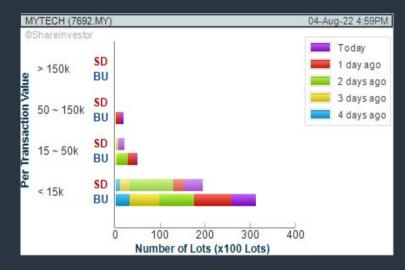


## **MYTECH GROUP BERHAD (7692)**

#### C<sup>2</sup> Chart





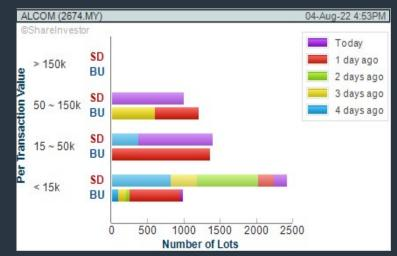


## **ALCOM GROUP BERHAD (2674)**

#### C<sup>2</sup> Chart







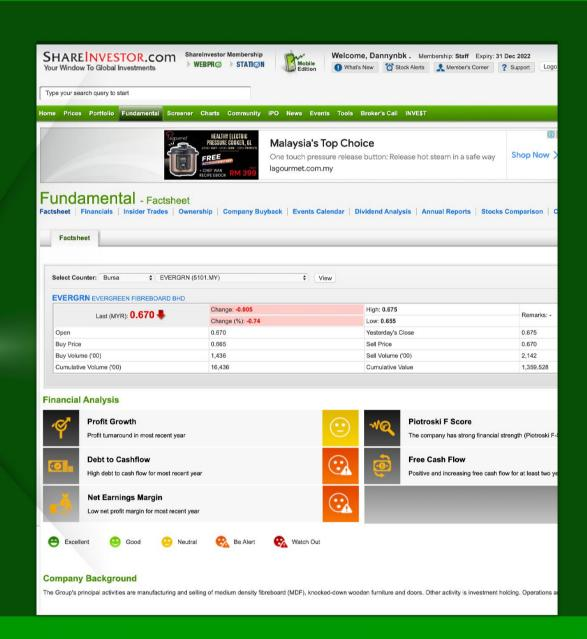
Disclaimer: The information on this page is provided as a service to readers. It does not constitute financial advice and/or any investment recommendations. Past performance is not indicative of future

# **COMPANY ANALYSIS AT YOUR FINGERTIPS**

Click the Analysis buttons to access the Factsheets of any company featured on the Hot Stocks, Momentum-Up, Up-Trending, Growth and Dividend Stocks pages.

## Invest with knowledge





Company Background Candlestick Chart

**Current Price** 

**Key Statistics** 

Peer Comparison Total Shareholder Returns

Price Movements IPO performance

Financial Reports Historical Price Data

**Latest News** 

More



Analysis





## Price & Volume Distribution Charts (Over 5 trading days as at Yesterday)

**Technical Analysis** 

**DEFINITION:** Stocks with Technical Analysis showing Bullish Momentum and Price Uptrend

CHART GUIDE: Volume Distribution Chart is a statistical interpretation of the current sentiment on each stock in graphical format. The highest bar categorized as >150k is likely to be traded by institutions or super dealers, while the lowest bar categorized as <15k usually represents retail investors. "Buy Up" refers to more buyers snatching up the lots queued at selling price. "Sell Down" refers to sellers selling their shares to the buying queue.

SHARFINVESTOR **WEBPR** step-by-step

ShareInvestor WebPro > Screener > Market Screener (FA & TA) > select BURSA > add criteria

- > click Add Criteria
- Fundamental Analysis Conditions tab >select (i) Revenue
- · Technical Analysis Conditions tab select (ii) Moving Average
- Technical Analysis Conditions tab select (iii) Average Volume Prices & Other Conditions tab > select (iv) Last Done Price
- Technical Analysis Conditions tab select (v) Moving Average
- Technical Analysis Conditions tab select (v) Moving Average

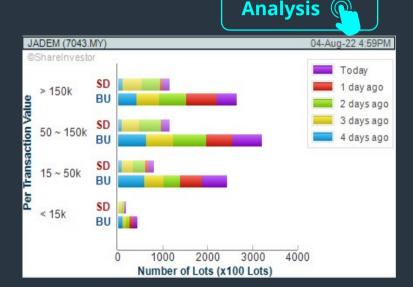
#### **B.** Conditions

- 1. Revenue select (more than) type (1) for the past select (1) financial
- 2. Moving Average Below Close select (MA) type (20) below close price for type (1) days
- 3. Average Volume type (5) days average volume type (10000) lots 4. Last Done Price - select (more than) type (0.3)
- 5. Moving Average Below Close select (MA) type (10) below close
- 6. Moving Average Bullish Crossover select (MA) type (5) crossed above select (MA) type (10)
- > click Save Template > Create New Template type (Non-Shariah Up-Trending Stocks) > click Create Click Save Template As > select Non-Shariah Up Trending
- > click Screen Now (may take a few minutes) Sort By: Select (Vol) Select (Desc)
- Mouse over stock name > Charts > click C2 Charts tab

## **JADE MARVEL GROUP BERHAD (7043)**

#### C<sup>2</sup> Chart



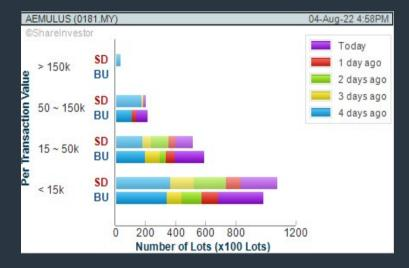


## **AEMULUS HOLDINGS BERHAD (0181)**

#### C<sup>2</sup> Chart





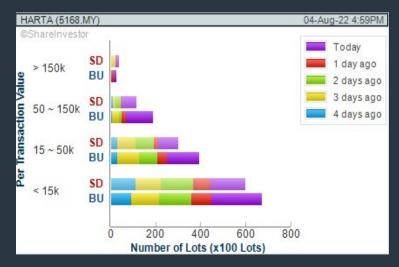


## **HARTALEGA HOLDINGS BERHAD (5168)**

#### C<sup>2</sup> Chart







Disclaimer: The information on this page is provided as a service to readers. It does not constitute financial advice and/or any investment recommendations. Past performance is not indicative of future







# Color is the essence of light, and light is the essence of life.

Felipe Pantone



# Archibald Anniversary Limited Edition

Pelle Frau® Impact Less leather

## **XTRA**

#### X-TRA FURNITURE SDN BHD

The Gardens Mall, Mid Valley City, Lot S-236 & 237, 2nd floor, Lingkaran Syed Putra, 59200 Kuala Lumpur +603 2282 9088 | living@xtrafurniture.com www.xtrafurniture.com







## Price & Total Shareholder Return (as at Yesterday)

**Fundamental Analysis** 

**DEFINITION:** Company revenue is growing and making good quality of earnings with positive Free Cash Flow.

CHART GUIDE: Total Shareholder Return (TSR) combines share price appreciation and distributions paid to show the total return to the shareholder expressed as a percentage.



ShareInvestor WebPro > Screener > Market Screener (FA & TA) > select BURSA > add criteria

- A.Criteria
- 1.Fundamental Analysis Conditions tab >select (i) Free Cash Flow, (ii) Revenue Growth, (iii) Gross Profit (Earnings) Margin, (iv) Quality of Earnings, (v) Total Shareholder Returns,
- > click Add Criteria
- 2. Fundamental Analysis Conditions tab > select (vi) Total Shareholder Returns
- > click Add Criteria

#### **B.Conditions (Criteria Filters)**

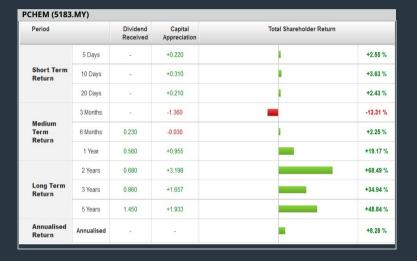
- 1.Free Cash Flow select (more than) type (1) for the past select (1) financial year(s)
- 2. Revenue Growth select (more than) type (1) for the past select (1) financial year(s)
- 3. Gross Profit (Earnings) Margin select (more than) type (30) % for the past select (1) financial year(s)
- 4.Quality of Earnings select (more than) type (1) for the past select
- (1) financial year(s) 5.Total Shareholder Return - select (more than) type (5) % for the past select (3) financial year(s)
- 6. Total Shareholder Return - select (more than) type (5) % for the past select (5) financial year(s)
- > click Save Template > Create New Template type (Growth Companies) > click Create
- > click Save Template as > select Growth Companies > click Save
- > click Screen Now (may take a few minutes)
- > Sort By: Select (Revenue Growth) Select (Desc)
- > Mouse over stock name > Factsheet > looking for **Total Shareholder Return**

## **PETRONAS CHEMICALS GROUP BERHAD (5183)**






# Analysis



## **TA ANN HOLDINGS BERHAD (5012)**





Period		Dividend Capital Received Appreciation		Total Shareholder Return	
	5 Days	a	+0.290		+7.97
Short Term Return	10 Days	-	+0.340	•	+9.47
	20 Days		+0.290	•	+7.97
	3 Months	0.100	-2.220		-34.47
Medium Term Return	6 Months	0.150	+0.360	•	+14.2
recui il	1 Year	0.350	+1.400		+69.1
	2 Years	0.600	+1.050		+57.2
Long Term Return	3 Years	0.650	+1.830		+118.1
	5 Years	0.800	+0.320		+31.0
Annualised Return	Annualised		-	•	+5.55

## **MENANG CORPORATION (M) BERHAD (1694)**





MENANG (16	94.MY)					
Period		Dividend Capital Received Appreciation		Total Shareholder Return		
	5 Days	(2)	+0.010	ı	+1.92 %	
Short Term Return	10 Days	-	+0.005		+0.95 %	
5.0076.000.31000	20 Days	-	9			
	3 Months	-	-0.055	-	-9.40 %	
Medium Term Return	6 Months	9	+0.060	_	+12.77 %	
Keturii	1 Year	-	+0.101		+23.54 %	
	2 Years	-	+0.082		+18.30 %	
Long Term Return	3 Years	141	+0.231		+77.26 %	
	5 Years	-	+0.084		+18.83 %	
Annualised Return	Annualised	-/	-	ı	+3.51 %	



Charts



## **Fundamentals**

- **→** Factsheets
- **→** Financials
- **→**Insider Trades



- **™**Time & Sales
- Trade Summary Matrix
- **→Quote Movements**
- →5 Levels Market Depth
- → Historical Price Download

Brought to you as a collaborative effort by ShareInvestor and Bursa Malaysia, BursaStation Professional is designed with you, the user, in mind, as a user-friendly yet full of powerful features that will appeal to investors/traders who need instant access to fundamental, technical, and trading data, anytime, anywhere. **BursaStation Professional** is a state-of-the-art Stock Market Tracker with Charting Software that places in your hands the power to make better investment decisions.

CLICK HERE TO START YOUR 14-DAYS FREE TRIAL



## Price & Total Shareholder Return (as at Yesterday)

**Fundamental Analysis** 

**DEFINITION:** Company is paying out dividend with low or moderate leverage.

CHART GUIDE: Total Shareholder Return (TSR) combines share price appreciation and distributions paid to show the total return to the shareholder expressed as a percentage.





ShareInvestor WebPro > Screener > Market Screener (FA & TA) > select BURSA > add criteria

#### A. Criteria

- > click Add Criteria
- Fundamental Analysis Conditions tab >select (i) Dividend Yield Fundamental Analysis Conditions tab >select (ii) Dividend Payout
- (Historical) Fundamental Analysis Conditions tab >select (iii) Total Debt To
- Fundamental Analysis Conditions tab >select (iv) Total Shareholder Returns
- Fundamental Analysis Conditions tab >select (v) Total Shareholder Returns
- Fundamental Analysis Conditions tab / >select (vi) CAGR of Dividend Per Share
- Fundamental Analysis Conditions tab >select (vii) CAGR of Dividend Per Share

#### **B. Conditions (Criteria Filters)**

- 1. Dividend Yield select (more than) type (1) % for the past select (1)
- 2. Dividend Payout (Historical) select (between) type (0.5) to type (1) times for the past select (1) financial year(s)
- 3. Total Debt to Equity select (less than) type (1) for the past select (1) financial year(s)
- 4. Total Shareholder Return - select (more than) type (5) % for the past select (3) financial year(s)
- 5. Total Shareholder Return - select (more than) type (5) % for the past select (5) financial year(s)
- (30) % for the past select (5) financial year(s)
  7. CAGR of Dividend Per Share – select (more than)
- type (1) % for the past select (5) financial year(s)
- > click Save Template > Create New Template type (Dividend Companies) > click Create
- > click Save Template as > select Dividend Companies >
- > click Screen Now (may take a few minutes)
- > Sort By: Select (Dividend Yield) Select (Desc)
- > Mouse over stock name > Factsheet > looking for
- Total Shareholder Return

**Analysis** 

## **UCHI TECHNOLOGIES BERHAD (7100)**

#### C<sup>2</sup> Chart



Period		Dividend Capital Received Appreciation		Total Shareholder Return	
	5 Days	1/25	+0.030		+0.99
Short Term Return	10 Days	-	+0.030	l	+0.99
	20 Days	151	+0.090	ı	+3.04
	3 Months	0.110	+0.010	ı	+3.95
Medium Term Return	6 Months	0.110	+0.070	•	+6.04
Return	1 Year	0.200	-0.080	ı,	+3.83
	2 Years	0.370	+0.580		+38.46
Long Term Return	3 Years	0.530	+0.280		+29.24
	5 Years	0.920	+1.267		+122.66
Annualised Return	Annualised			_	+17.36

## **FORMOSA PROSONIC INDUSTRIES (9172)**

#### C<sup>2</sup> Chart





Period		Dividend Received	Capital Appreciation	Total Shareholder Return	
	5 Days	05)	+0.110	1	+3.7
Short Term Return	10 Days	-	+0.230	1	+8.2
	20 Days	(2)	+0.350	•	+13.
3 Months	3 Months	12	-0.220		-6.7
Medium Term Return	6 Months	0.200	-0.450	1	-7.1
Keturii	1 Year	0.200	+0.260	•	+16.
	2 Years	0.340	+1.660		+145
Long Term Return	3 Years	0.450	+1.350		+107
	5 Years	0.630	+1.910		+226
Annualised Return	Annualised			_	+26.

## **UNITED PLANTATIONS BERHAD (2089)**

#### C<sup>2</sup> Chart





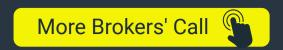
UTDPLT (208	9.MY)				
Period		Dividend Capital Received Appreciation		Total Shareholder Return	
	5 Days	0.0	+0.160		+1.13 %
Short Term Return	10 Days	-	+0.360	I.	+2.57 %
	20 Days	-	+0.480	ľ	+3.46 %
	3 Months	-	-1.340	•	-8.54 %
Medium Term Return	6 Months	0.850	+0.509	•	+9.81 %
Return	1 Year	1.150	+0.944	_	+15.61 %
	2 Years	2.000	+1.045		+22.87 %
Long Term Return	3 Years	3.350	+2.532		+49.73 %
0.0000000000000000000000000000000000000	5 Years	6.250	+2.498		+73.75 %
Annualised Return	Annualised	-	-	_	+11.68 %

Disclaimer: The information on this page is provided as a service to readers. It does not constitute financial advice and/or any investment recommendations. Past performance is not indicative of future

# **BROKERS' CALL**

FRIDAY AUG 05, 2022 Invest | 17

Week: 29 July - 04 August 2022



APEX See More	Call	Target Price	Release Date
Maxis Berhad (6012)	BUY	RM4.44	29 Jul 2022
AMINVESTMENT BANK See More	Call	Target Price	Release Date
Vitrox Corporation Berhad (0097)	BUY	RM9.89	29 Jul 2022
YTL Hospitality Reit (5109)	HOLD	RM1.01	02 Aug 2022
LPI Capital Bhd (8621)	HOLD	RM12.80	03 Aug 2022
BIMB SECURITIES SDN BHD See More	Call	Target Price	Release Date
Lotte Chemical Titan Holding Berhad (5284)	HOLD	RM2.20	29 Jul 2022
Sapura Energy Berhad (5218)	BUY	RM0.12	03 Aug 2022
KENANGA See More	Call	Target Price	Release Date
Unisem (M) Berhad (5005)	OUTPERFORM	RM3.85	29 Jul 2022
7-Eleven Malaysia Holdings Berhad (5250)	OUTPERFORM	RM1.85	02 Aug 2022
LPI Capital Bhd (8621)	MARKET PERFORM	RM14.10	03 Aug 2022
Samaiden Group Berhad (0223)	OUTPERFORM	RM0.74	04 Aug 2022
MIDF See More	Call	Target Price	Release Date
Westports Holdings Berhad (5246)	BUY	RM4.00	29 Jul 2022
Nestle (Malaysia) Berhad (4707)	NEUTRAL	RM141.50	01 Aug 2022
Fraser & Neave Holdings Bhd (3689)	BUY	RM29.70	04 Aug 2022
UOB KAYHIAN See More	Call	Target Price	Release Date
Maxis Berhad (6012)	HOLD	RM3.65	29 Jul 2022
Ann Joo Resources Berhad (6556)	BUY	RM1.52	01 Aug 2022
Kuala Lumpur Kepong Berhad (2445)	BUY	RM24.98	01 Aug 2022
Carlsberg Brewery Malaysia Berhad (2836)	BUY	RM27.90	03 Aug 2022
Heineken Malaysia Berhad (3255)	BUY	RM29.00	03 Aug 2022

FRIDAY AUG 05, 2022



**DEFINITION**: Top 10 stocks with Technical Analysis plus Pattern Matching by 60 pre-defined indicators by the system showing a higher probability of bullish sentiment on the share price.



ShareInvestor WebPro > Screener > Predefined TA Screens > select market BURSA > Most Long Signals > click Scan Results or mouse over each company



# GREEN OCEAN CORPORATION BERHAD (0074.MY)

#### **GOCEAN**

Price updated at 04 Aug 2022 16:06

0.000	Change: -	Volume: -
Last: <b>0.020</b>	Change (%): -	Range: <b>0.020 - 0.020</b>

TA Scanner Results based on historical data up to 04 Aug 2022

Condition	Signal	Explanation
Bollinger Band: Bullish Long Term Volatility Breakout and Trending	Long	<ol> <li>Close price above upper bollinger band(33,1).</li> <li>Volume above average volume(50).</li> <li>Average volume(50) is above 300,000.</li> </ol>
Bollinger Band: Bullish Short Term Volatility Breakout and Trending	Long	<ol> <li>Close price above upper bollinger band(33,1).</li> <li>Volume above average volume(10).</li> <li>Average volume(10) is above 300,000.</li> </ol>
Candlestick: Bullish Engulfing	Long	Bullish: Engulfing
MA: Bullish Price Crossover	Long	Close price crossed above MA(40) within the last 1 day.     Previous day close price is below the MA(10) for the last 5 days
MACD: Bullish MACD Crossover	Long	<ol> <li>MACD(12,26) diff line crossed above the MACD(12,26) signal line.</li> <li>MACD Histogram(12,26) is above 0.</li> </ol>
Price: New 52 Week Low	Short	Stock reach a new 52 week low.     Average volume(30) is above 50000.
RSI: Short Term RSI 50 Bullish Crossover	Long	1. RSI(20) crossed above 50 within the last 1 day and RSI(20) 1 day ago below 50 for the last 5 days. 2. Volume above average volume(125). 3. Average volume(5) is above 100,000.



# GREEN PACKET BERHAD (0082.MY)

#### **GPACKET**

Price updated at 04 Aug 2022 16:59

Last: <b>0.050</b>	Change: -0.010	Volume: <b>332,212</b>
Last: U.U3U	Change (%): -16.67	Range: <b>0.050 - 0.060</b>

TA Scanner Results based on historical data up to 04 Aug 2022

Condition	Signal	Explanation
Bollinger Band: Bullish Long Term Volatility Breakout and Trending	Long	<ol> <li>Close price above upper bollinger band(33,1).</li> <li>Volume above average volume(50).</li> <li>Average volume(50) is above 300,000.</li> </ol>
Bollinger Band: Bullish Short Term Volatility Breakout and Trending	Long	<ol> <li>Close price above upper bollinger band(33,1).</li> <li>Volume above average volume(10).</li> <li>Average volume(10) is above 300,000.</li> </ol>
Bollinger Band: High Above Upper Bollinger Band	Neutral	1. High above upper bollinger band(20,2). 2. Average volume(5) is above 100,000.
CCI: Bearish CCI Overbought And Reversing	Short	1. CCI(26) above 100 and CCI(26) 1 day ago increasing for the last 3 days. 2. CCI(26) below CCI(26) 1 day ago"
DM: Bullish Directional Movement	Long	-DI(14) crossed below +DI(14)
Donchian Channels: High Above Upper Donchian Channels	Long	High crossed above the upper Donchian Channel(14,4)
RSI: Short Term RSI 50 Bullish Crossover	Long	1. RSI(20) crossed above 50 within the last 1 day and RSI(20) 1 day ago below 50 for the last 5 days. 2. Volume above average volume(125). 3. Average volume(5) is above 100,000.

**Disclaimer:** The information on this page is provided as a service to readers. It does not constitute financial advice and/or any investment recommendations. Past performance is not indicative of future results. We assume no liability for damages resulting from or arising out of the use of such information. It would be best if you did your own research to make your personal investment decisions wisely or consult a licenced investment advisor.

## ENRA GROUP BERHAD (8613.MY)

#### **ENRA**

Price updated at 04 Aug 2022 16:32

Last: <b>0.825</b>	Change: <b>+0.050</b>	Volume: 10
Last: <b>U.823</b>	Change (%): <b>+6.45</b>	Range: <b>0.825 - 0.825</b>

TA Scanner Results based on historical data up to 04 Aug 2022

Condition	Signal	Explanation
CCI: Bearish CCI Overbought And Reversing	Short	1. CCI(26) above 100 and CCI(26) 1 day ago increasing for the last 3 days. 2. CCI(26) below CCI(26) 1 day ago
DM: Bullish Directional Movement	Long	-DI(14) crossed below +DI(14)
Donchian Channels: High Above Upper Donchian Channels	Long	High crossed above the upper Donchian Channel(14,4)
MA: Bullish Price Crossover	Long	Close price crossed above MA(40) within the last 1 day.     Previous day close price is below the MA(10) for the last 5 days
MACD: Bullish MACD Crossover	Long	1. MACD(12,26) diff line crossed above the MACD(12,26) signal line. 2. MACD Histogram(12,26) is above 0.
Parabolic SAR: Bearish Parabolic SAR Reversal	Neutral	Parabolic SAR 1 day ago above close price 1 day ago for the last 5 days.     Parabolic SAR below close price



# QL RESOURCES BERHAD (7084.MY)

Price updated at 04 Aug 2022 16:50

	Change: -	Volume: <b>10,852</b>
Last: <b>5.240</b>	Change (%): -	Range: <b>5.200 - 5.290</b>

TA Scanner Results based on historical data up to 04 Aug 2022

Condition	Signal	Explanation
Bollinger Band: Bullish Lower Bollinger Band Support	Long	<ol> <li>Low 1 day ago below lower bollinger band(20,2).</li> <li>Close above close 1 day ago.</li> <li>Average volume(5) is above 100,000.</li> </ol>
Bollinger Band: Low Below Lower Bollinger Band	Neutral	1. Low below lower bollinger band(20,2). 2. Average volume(5) is above 100,000.
Candlestick: Bullish Engulfing	Long	Bullish: Engulfing
DM: Bullish Directional Movement	Long	-DI(14) crossed below +DI(14)
Volume: 5 Days large value Buy Up trade	Long	1. 150K value Buy Up greater than Sell Down by 20% for 5 days. 2. 50K-100K value Buy Up greater than Sell Down by 20% for 5 days. 3. Average volume(10) is above 1000000"

# DATASONIC GROUP BERHAD (5216.MY)

#### **DSONIC**

Price updated at 04 Aug 2022 16:59

Last: <b>0.495</b>	Change: <b>+0.005</b>	Volume: <b>21,414</b>
Last: <b>0.493</b>	Change (%): +1.02	Range: <b>0.490 - 0.500</b>

TA Scanner Results based on historical data up to 04 Aug 2022

Condition	Signal	Explanation
Candlestick: Bullish Engulfing	Long	Bullish: Engulfing
Volume: 10 Days large value Buy Up trade	Long	1. 150K value Buy Up greater than Sell Down by 20% for 10 days.     2. 50K-100K value Buy Up greater than Sell Down by 20% for 10 days.     3. Average volume(10) is above 1000000
Volume: 5 Days large value Buy Up trade	Long	1. 150K value Buy Up greater than Sell Down by 20% for 5 days.     2. 50K-100K value Buy Up greater than Sell Down by 20% for 5 days.     3. Average volume(10) is above 1000000



# CENGILD MEDICAL BERHAD (0243.MY)

#### **CENGILD**

Price updated at 04 Aug 2022 16:58

Last: <b>0.450</b>	Change: -	Volume: <b>25,821</b>
Last: <b>0.430</b>	Change (%): -	Range: <b>0.440 - 0.455</b>

TA Scanner Results based on historical data up to 04 Aug 2022

Condition	Signal	Explanation
Accumulation Distribution: Bullish Accumulation Distribution	Long	Accumulation distribution increasing for the last 7 days
Bollinger Band: High Above Upper Bollinger Band	Neutral	1. High above upper bollinger band(20,2). 2. Average volume(5) is above 100,000.
Chaikin Volatility: Increasing Chaikin Volatility	Neutral	Chaikin Volatility(10,10) has been increasing for 5 days
MA: Medium Term Bullish Moving Average Crossover	Long	MA(25) crossed above MA(50) within the last 1 day.
Volume: 10 Days large value Buy Up trade	Long	1. 150K value Buy Up greater than Sell Down by 20% for 10 days. 2. 50K-100K value Buy Up greater than Sell Down by 20% for 10 days. 3. Average volume(10) is above 1000000
Volume: 5 Days large value Buy Up trade	Long	1. 150K value Buy Up greater than Sell Down by 20% for 5 days. 2. 50K-100K value Buy Up greater than Sell Down by 20% for 5 days. 3. Average volume(10) is above 1000000



# BOUSTEAD HOLDINGS BERHAD (2771.MY)

#### **BSTEAD**

Price updated at 04 Aug 2022 16:59

Last: <b>0.820</b>	Change: <b>+0.010</b>	Volume: <b>27,174</b>	
	Change (%): +1.23	Range: <b>0.805 - 0.820</b>	

TA Scanner Results based on historical data up to 04 Aug 2022

Condition	Signal	Explanation
Bollinger Band: Bullish Long Term Volatility Breakout and Trending	Long	<ol> <li>Close price above upper bollinger band(33,1).</li> <li>Volume above average volume(50).</li> <li>Average volume(50) is above 300,000.</li> </ol>
Bollinger Band: Bullish Short Term Volatility Breakout and Trending	Long	<ol> <li>Close price above upper bollinger band(33,1).</li> <li>Volume above average volume(10).</li> <li>Average volume(10) is above 300,000.</li> </ol>
MA: Medium Term Bullish Moving Average Crossover	Long	MA(25) crossed above MA(50) within the last 1 day.
Volume: 10 Days large value Sell Down trade	Short	1. 150K value Sell Down greater than Buy Up by 20% for 10 days. 2. 50K-100K value Sell Down greater than Buy Up by 20% for 10 days. 3. Average volume(10) is above 1000000
Volume: 5 Days large value Sell Down trade	Short	1. 150K value Sell Down greater than Buy Up by 20% for 5 days. 2. 50K-100K value Sell Down greater than Buy Up by 20% for 5 days. 3. Average volume(10) is above 1000000

#### Disclaimer

The information on this page is provided as a service to readers. It does not constitute financial advice and/or any investment recommendations. Past performance is not indicative of future results. We assume no liability for damages resulting from or arising out of the use of such information. It would be best if you did your own research to make your personal investment decisions wisely or consult a licenced investment advisor.



#### **UNISEM**

Price updated at 04 Aug 2022 16:56

Last: <b>3.050</b>	Change: <b>+0.060</b>	Volume: <b>36,601</b>	
Last: <b>3.030</b>	Change (%): <b>+2.01</b>	Range: <b>3.020 - 3.120</b>	

TA Scanner Results based on historical data up to 04 Aug 2022

Condition	Signal	Explanation
Candlestick: Bullish Engulfing	Long	Bullish: Engulfing
Volume: 10 Days large value Buy Up trade	Long	1. 150K value Buy Up greater than Sell Down by 20% for 10 days. 2. 50K-100K value Buy Up greater than Sell Down by 20% for 10 days. 3. Average volume(10) is above 1000000
Volume: 5 Days large value Buy Up trade	Long	1. 150K value Buy Up greater than Sell Down by 20% for 5 days. 2. 50K-100K value Buy Up greater than Sell Down by 20% for 5 days. 3. Average volume(10) is above 1000000
Williams %R: Bearish Williams %R	Short	1. Williams %R(26) between 0 and -20. 2. Average volume(5) is above 100,000



# SOUTHERN ACIDS (M) BERHAD (5134.MY)

#### **SAB**

Price updated at 04 Aug 2022 16:51

Last: <b>3.740</b>	Change: -0.010	Volume: <b>380</b>
Last: <b>3.740</b>	Change (%): -0.27	Range: <b>3.740 - 3.790</b>

TA Scanner Results based on historical data up to 04 Aug 2022

Condition	Signal	Explanation
CCI: Bearish CCI Overbought And Reversing	Short	CCI(26) above 100 and CCI(26) 1 day ago increasing for the last 3 days.     CCI(26) below CCI(26) 1 day ago
DM: Bullish Directional Movement	Long	-DI(14) crossed below +DI(14)
Donchian Channels: High Above Upper Donchian Channels	Long	High crossed above the upper Donchian Channel(14,4)
MA: Bullish Price Crossover	Long	Close price crossed above MA(40) within the last 1 day.     Previous day close price is below the MA(10) for the last 5 days
MA: Short Term Bullish Moving Average Crossover	Long	MA(10) crossed above MA(15) within the last 1 day.



# IREKA CORPORATION BERHAD (8834.MY)

#### **IREKA**

Price updated at 04 Aug 2022 16:49

0 500	Change: -	Volume: -
Last: <b>0.500</b>	Change (%): -	Range: <b>0.500 - 0.500</b>

TA Scanner Results based on historical data up to 04 Aug 2022

Condition	Signal	Explanation
Accumulation Distribution: Bullish Accumulation Distribution	Long	Accumulation distribution increasing for the last 7 days
Bollinger Band: Bullish Lower Bollinger Band Support	Long	"1. Low 1 day ago below lower bollinger band(20,2). 2. Close above close 1 day ago. 3. Average volume(5) is above 100,000."
Bollinger Band: Low Below Lower Bollinger Band	Neutral	"1. Low below lower bollinger band(20,2). 2. Average volume(5) is above 100,000."
DM: Bullish Directional Movement	Long	-DI(14) crossed below +DI(14)
Parabolic SAR: Bearish Parabolic SAR Reversal	Neutral	<ul><li>"1. Parabolic SAR 1 day ago above close price</li><li>1 day ago for the last 5 days.</li><li>2. Parabolic SAR below close price"</li></ul>

# KWAP Targets RM200b Gross Fund Size By 2025, Eyes Private Market

ccording to The Retirement Fund (Incorporated) (KWAP) CEO Nik Amlizan Mohamed, the fund plans to achieve RM200 billion target in total gross fund size by 2025 from RM159 billion currently through increasing its investments in the private market, which include equity, infrastructure and property domestically and internationally. It is seeing double-digit growth of return in the private market space while the return from the public market has not been on a high trajectory. Currently the fund's asset allocation is towards the public market, that is listed equity as well as the fixed income space. Moving forward the focus is very much on the private market side. He was speaking at the launch of KWAP's three-year programme Teras 5, which was officiated by Finance Minister Tengku Datuk Seri Zafrul Tengku Abdul Aziz.

Currently, KWAP's public and private investment portfolios are at 90% and 10% respectively. Through Teras 5, it plans to increase its private investments to 20% by 2025. KWAP intends to stretch the total return to 7% in three years from 6%, which was its return each year for the past 10 years. Teras 5 is part of the fund's long-term plan to increase the size

## **MARKET SENTIMENTS**



of the fund more effectively and sustainably and further strengthen its capability to benefit government retirees at present and in future.

The programme is based on elevating five enablers, namely structure, governance, people, processes and digital to drive eight workstreams, including organisational structure, enterprise, investment, contribution and retirement services, digital, people and culture, corporate services, and risk, governance and oversight. The programme was entirely developed by the KWAP team with no involvement from external consultants.

## FOREIGN INVESTORS TURNED NET BUYERS, PARTLY LIFTING FBMKLCI IN JULY - CGS-CIMB

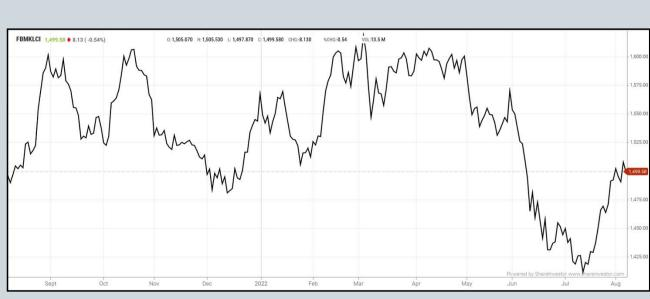
According to CGS-CIMB, foreign investors, which turned net buyers in July, helped contribute to the 3.3% month-on-month (m-o-m) gain of the benchmark FBMKLCI last month. The gain was also partly fuelled by expectation that concerns over a US recession may have been priced in after the recent market selloff. The research house noted that foreign investors emerged as net buyers in the local bourse after Bursa Malaysia witnessed an inflow of RM175 million from foreign funds across all Malaysian securities last month. The net buying by foreign investors comes after a RM1.3 billion net sell in the previous month which was also the highest monthly net sell since July 2021. In total, the cumulative foreign net inflows for the first seven months of the year (7M2022) amounted to RM6.3 billion, which is a stark contrast to the 7M2021 net sell of RM5.5 billion. Citing Bursa Malaysia statistics, sectors that attracted the highest foreign investment last month were financial services (RM237.63 million), healthcare (RM120.31 million) and utilities (RM53.12 million). Local retailers and institutional investors turned net sellers for July at RM16 million and RM41 million respectively. Local retailers 7M2022 net buy of Malaysian equities amounted to RM1.7 billion, compared to 7M2021 net buy of RM9 billion. As for local institutional investors, 7M2022 net sell amounted to RM7.9 billion, higher than the 7M2021 net sell of RM6.3 billion. On average daily trading value (ADTV), the broking firm highlighted ADTV in July fell 29% m-o-m to RM1.4 billion, representing the lowest monthly ADTV since December 2012. The average daily trading volume fell 20% m-o-m

to 2.2 billion units in July. The market capitalisation of Bursa Malaysia's main board grew 2.7% m-o-m to RM1.65 billion as at end-July, a smaller gain than the KLCI's 3.3% m-o-m. Notably, at 3.3% m-o-m gain in July, the KLCI outperformed the MSCI All Country ex-Japan index. Among the benchmark indices of neighbouring countries, namely Indonesia, Singapore and Thailand, it was also the second best performing market in July after Singapore's, which gained 3.5% m-o-m. For the month of August, the performance of the KLCI tends to be negative based on historical data, with average of -0.3% m-o-m returns over the past 10 years. It expects the KLCI to be range-bound in August, with possible downside risk if there are negative surprises from the earnings season. The 2Q22 results seasons have been mixed so far. On the market outlook, the key negative surprises during the results season so far came from glove makers, while REITs that reported results posted better-than-expected earnings. Its top three picks include Genting Malaysia Bhd (target price: RM3.30, MR DIY Group Bhd (target price: RM2.40) and RHB Bank (target price: RM7.70).

## **EYE ON THE MARKETS**

This week, on Friday (5Aug), the Ringgit opened at 4.4565 against the USD from 4.4505 on Monday (1Aug). Meanwhile, the Ringgit was 3.2380 to the Sing Dollar on Friday (5Aug). On Monday (1Aug), the FBM KLCI opened at 1492.67. As at Friday (5Aug) 10:00am, the FBM KLCI is up 7.12 points for the week at 1499.79. Over in US, the overnight Dow Jones Industrial Average closed down 85.68

points (-0.26%) to 32,726.82 whilst the NASDAQ added **52.42** points (+0.41%) to 12,720.58.



**KLCI 1 Year Chart** 

# Invest |23

## **Over 5 trading days**



- ShareInvestor WebPro (www.shareinvestor.com/my)
- Price > Stock Prices
   Select Market: NASDAQ / NYSE / IDX / SET / HKEX / SGX (One bourse at a time)
   select Stocks Tab

4. select Ranking Top Gainers or Top Losers (Over 5 Trading Days)
5. Mouse over Column Layout > select Edit Customs > select Name > select Last Done Price > select 5 Days Change > select 52 Weeks High > select 52 Weeks Low > Mouse Over Column Layout > select Custom

#### NASDAQ (USD)

Top Gainers						
Name	Last Done	Change Over 5 Days	52 Weeks High	52 Weeks Low		
MERCADOLIBRE INC	1,034.830	+231.080	1,970.130	600.685		
TESLA INC	925.900	+83.200	1,243.490	620.570		
ALNYLAM PHARMACEUTICALS INC	224.050	+82.010	220.920	117.580		
MONOLITHIC POWER SYSTEM INC	530.960	+70.850	580.000	348.020		
FIRST CITIZENS BANCSHARES INC NRTH	789.910	+49.060	947.710	598.010		

Top Losers						
Name	Last Done	Change Over 5 Days	52 Weeks High	52 Weeks Low		
SITIME CORPORATION	136.400	-44.730	341.770	129.440		
SOLAREDGE TECHNOLOGIES INC	309.220	-31.970	389.710	200.860		
MOBILE GLOBAL ESPORTS INC	6.550	-29.890	20.740	4.030		
ULTA BEAUTY INC	372.350	-28.410	438.633	330.799		
ATRION CORP	650.580	-24.220	805.620	585.271		

### NYSE (USD)

Top damers						
Name	Last Done	Change Over 5 Days	52 Weeks High	52 Weeks Low		
AMTD DIGITAL INC SPON ADS EACH REP 0.4 ORD SHS	800.000	+399.750	2,555.300	12.050		
BIO RAD LABORATORIES INC	550.670	+66.310	818.600	465.000		
EPAM SYS INC	415.390	+66.140	725.400	168.593		
CABLE ONE INC	1,441.800	+65.120	2,136.135	1,049.810		
SERVICENOW INC	493.000	+56.500	707.600	406.470		

iop Losers					
Name	Last Done	Change Over 5 Days	52 Weeks High	52 Weeks Low	
BERKSHIRE HATHAWAY INC	442,149.000	-9,551.000	544,389.260	396,500.000	
TEXAS PACIFIC LAND CORPORATION	1,641.550	-188.940	1,886.040	946.290	
MARKEL CORP	1,181.860	-92.370	1,519.245	1,171.010	
US PHYSICAL THERAPY	92.720	-37.260	131.500	84.430	
WATERS CORP	334.560	-27.440	428.220	288.320	

#### IDX (Rupiah)

Top Gamers								
Name	Last Done Change Over 5 Days		52 Weeks High	52 Weeks Low				
UNITED TRACTORS TBK.	33,200.000	+1900.000	34,050.000	18,550.000				
INTI BANGUN SEJAHTERA TBK.	10,000.000	+1775.000	10,900.000	3,420.000				
MITRABARA ADIPERDANA TBK.	8,125.000	+800.000	8,400.000	2,920.000				
INDOSAT TBK.	7,150.000	+625.000	8,300.000	5,000.000				
INDOINTERNET TBK.	20,700.000	+600.000	33,400.000	18,300.000				

lop Losers								
Name	Last Done		Last Done Change Over 5 Days		52 Weeks High	52 Weeks Low		
GUDANG GARAM TBK.	25,675.000	-2,875.000	36,050.000	25,025.000				
SOLUSI TUNAS PRATAMA TBK.	34,000.000	-2,550.000	70,975.000	7,000.000				
TRANSCOAL PACIFIC TBK	8,325.000	-2,225.000	11,800.000	7,375.000				
BAYAN RESOURCES TBK.	66,000.000	-2,000.000	85,000.000	13,975.000				
INDO-RAMA SYNTHETICS TBK.	8,100.000	-1,100.000	13,625.000	3,650.000				

#### **SET (Thai Baht)**

Top Gainers								
Name	Last Done	Change Over 5 Days	52 Weeks High	52 Weeks Low				
DELTA	542.000	+68.000	790.000	287.000				
AEONTS	176.000	+10.000	209.000	152.000				
BBIK	77.250	+9.250	90.000	27.500				
SFP	119.000	+9.000	149.000	100.000				
GYT	183.000	+6.500	238.000	173.000				

	lop Losers			
Name	Last Done	Change Over 5 Days	52 Weeks High	52 Weeks Low
KYE	341.000	-9.000	408.000	340.000
PTTEP	154.500	-8.000	178.500	100.500
SCC	365.000	-8.000	436.000	355.000
METCO	230.000	-3.000	324.000	224.000
SPI	67.500	-2.250	71.250	58.250

#### HKEX (HKD)

Top Gainers								
Name	Last Done	Change Over 5 Days	52 Weeks High	52 Weeks Low				
NIO INC	161.000	+9.500	199.200	100.800				
YUM CHINA HOLDINGS INC	375.400	+8.600	500.000	281.000				
AUTOHOME INC	77.900	+6.150	101.000	39.800				
BYD COMPANY LIMITED	295.000	+5.800	333.000	165.000				
ZTO EXPRESS (CAYMAN) INC	207.000	+5.600	261.200	141.200				

Top Losers							
Name	Last Done	Change Over 5 Days	52 Weeks High	52 Weeks Low			
NETEASE INC	139.300	-11.700	188.900	108.300			
HONG KONG EXCHANGES & CLEARING	356.800	-10.800	531.500	314.000			
BILIBILI INC	193.000	-9.000	720.000	125.000			
TENCENT HOLDINGS LIMITED	312.000	-8.800	513.304	288.000			
SIRNAOMICS LTD	62.400	-6.700	101.000	60.850			

#### SGX (SGD)

lop Gainers								
Name	Last Done	Change Over 5 Days	52 Weeks High	52 Weeks Low				
JARDINE C&C	30.900	+3.650	32.000	18.930				
NIO INC. USD OV	20.350	+1.160	25.350	14.200				
DBS	32.410	+0.590	37.490	29.180				
JMH USD	54.030	+0.520	62.100	49.980				
OCBC BANK	12.210	+0.500	13.540	10.980				

	Top Losers			
Name	Last Done	Change Over 5 Days	52 Weeks High	52 Weeks Low
UOB	27.840	-0.420	33.330	25.280
CORTINA	4.040	-0.270	3.522	1.569
AZEUS	6.250	-0.250	10.060	3.020
DIGILIFE TECH	1.780	-0.200	2.110	1.140
DFIRG USD	2.740	-0.180	3.710	2.310

**Disclaimer:** The information on this page is provided as a service to readers. It does not constitute financial advice and/or any investment recommendations. Past performance is not indicative of future results. We assume no liability for damages resulting from or arising out of the use of such information. It would be best if you did your own research to make your personal investment decisions wisely or consult a licenced investment advisor.

# HEIGHTENED GEOPOLITICAL RISK



Pankaj C Kumar

Pankaj is a former **CIO** and Head of Research, presently focused on economic, market and corporate analyses. The views expressed here are entirely the writer's own.

he historic visit by US House Speaker, Nancy Pelosi to Taiwan was surely one of the highlights of the year as far as Sino-American ties are concerned. Her visit to Taiwan, the first by a high-ranking US official in 25 years, was not only watched live by hundreds of thousands around the globe on flight-tracking devices but caused a significant level of alertness between the Chinese military force and the US air and sea defence. With China later announcing plans to conduct military drills near Taiwan, markets turned cautious as attention shifted to rising geopolitical risk. However, as Pelosi left Taiwan in less than 24 hours, the tension between Beijing and Washington cooled off for the time being although China continued its drilling exercise.

## **ECONOMY**

A flurry of Purchasing Managers' Index (PMI) data was also released the past week. The key J.P.Morgan Global Manufacturing PMI revealed that manufacturing activities are slowing down as the July gauge fell to just 51.1, a fresh two-year low. Similarly, the J.P.Morgan Global Composite PMI too fell sharply, down to just 50.8 in July from 53.5 in the preceding month. Interestingly, some of the leading indicators within the J.P.Morgan Global Manufacturing PMI index showed glaring contraction as both New Orders and New Export Orders readings came in below the 50-neutral zone, dropping to 49.0 and 48.0 respectively.

Meanwhile, the Chinese Manufacturing and Non-manufacturing PMI slowed to just 49.0 and 53.8 in July from 50.2 and 54.7 in June respectively. Both the readings were also lower than the market's estimate of 50.4 and 53.9 respectively. The US Institute for Supply Management (ISM) Manufacturing PMI for July dipped to 52.8 from 53.0 in the preceding month, but well ahead of the market's estimate of 52.1, while the ISM Services Index rose to 56.7 in July from 55.3 in June. The final Eurozone S&P Global Manufacturing PMI for July fell off the cliff as the monthly gauge came in at just 49.8, a 25-month low, from the preceding month's print of 52.1, while the final Eurozone S&P Global Composite PMI for the same month fell to a 17-month low of 49.9 from 52.0 in June. However, the ASEAN region showed promising data as the S&P Global Manufacturing PMI for the region rose to 52.2 in July from 52.0 in June.

Out of the US, the June headline Personal Consumption Expenditure (PCE) expanded by 6.8% y-o-y - a fresh 40-year high and within the market forecast. Meanwhile, the core PCE expanded by 4.8% y-o-y, marginally faster than the consensus estimate of a 4.7% gain. In other news, the final University of Michigan Consumer Sentiment Index was slightly firmer than the preliminary reading, coming in at 51.5 against 51.1.

The Eurozone 2Q GDP preliminary data was also out this week, coming in ahead of expectations as the economy expanded at a seasonally

adjusted y-o-y growth rate of 4.0% and a g-o-g growth of 0.7% against forecasts of 3.4% and 0.2% respectively. As expected, both the Reserve Bank of Australia (RBA) and Bank of England (BoE) raised their respective benchmark Cash Rate by another 50bps to 1.85% and 1.75% respectively. The RBA and BoE have now raised rates by as much as 175bps and 150bps this year respectively. Over in Indonesia, headline and core inflation prints remained stubbornly high as the July Consumer Price Index (CPI) rose by 4.9% and 2.9% y-o-y respectively.

Locally, Malaysia's banking statistics showed further improvement as loan growth accelerated by 5.6% y-o-y with the household sector seeing loans growth expanding by 5.9% y-o-y while the non-household segment grew by 5.3% y-o-y. In other news, the S&P Global Manufacturing PMI for Malaysia rose to 50.6 in July from 50.4 in June, suggesting that manufacturing activities have picked up momentum in the final month of the 2Q period.

Meanwhile, the cost of undertaking the multi-billion ringgit Mass Rapid Transit 3 or MRT3 is now estimated at RM50.2bil, inclusive of RM34.3bil in construction cost. In other news, the highly controversial Control of Tobacco Products and Smoking Bill 2022 will now be referred to Parliamentary Special Select Committee after members from both sides of the aisle demanded the bill be further fine-tuned. Parliamentary proceedings this week also revealed that Malaysia's total federal government debt, excluding contingent liabilities, amounted to RM1.045 trillion, translating to a debt to GDP ratio of 63.8% as at 30 June 2020. The Malaysian Rubber Gloves Manufacturers Association was in the news this week as it expects demand for rubber gloves to expand by 12-15% next year after an estimated 19% decline this year to 399bil pieces from 492bil pieces in 2021.

## **CORPORATE**

Ivory Properties has now been classified as an affected issuer under Practice Note 17 of Bursa Malaysia Listing Requirement after its auditors flagged material uncertainties on the company's ability



to continue as a going concern. In contract news, Kellington won a RM117mil contract to undertake bulk and specialty gas system distribution works for a facility in Singapore.

## **EQUITY**

Despite the investors' nervousness about Pelosi's visit to Taiwan, global markets still managed to pull-off solid gains over the past week except for the markets directly impacted by the 24-hour drama, which fell by between 1.3% to as much as 2.8% on the Shanghai Stock Exchange Composite Index. Markets that rose gained between 0.4% to as much as 5.3% on the Nasdaq Composite Index. Locally, the KLCI closed the week mostly firmer, marking the third week of gains, as the index added another 16.51 pts or 1.1% to close at 1,507.71 pts, thanks largely to the strong gains posted on Thursday.

For the week ended August 3, foreign market participants were again net buyers in the market with an inflow of RM164.5mil while local institutions and retailers were net sellers with an outflow of RM59.1mil. and RM105.4mil respectively.

## **EYE ON WEEK AHEAD**

Later today, Bank Negara will be releasing the international reserves position as at 29 July 2022 while out of the US, the allimportant July jobs report is due as the market is looking at nonfarm payrolls to come in at just 250,000 against June's number of 372,000 while the unemployment rate is expected to be held steady at 3.6%. On Sunday, August 7, China will be releasing the July external trade data while on Wednesday, August 10, China's CPI and Producer Price Index for July is due, which is expected to show slight moderation in growth to 2.4% and 6.0% from 2.5% and 6.1% respectively in June. On the same day, the US

too will be releasing the headline CPI is due, with the consensus expecting a slight dip to 8.9% from 9.1% in June. However, the Core CPI is expected to continue to rise, increasing to 6.1% y-o-y from 5.9% in the preceding month.

Locally, on Monday, August 8, the Department of Statistics will be releasing the Services Producer Price Index for June while the next day a slew of reports for June are also due, which among others include the Monthly Manufacturing data, the Malaysian labour market report and the Industrial Production Index. On Thursday, August 11, the Wholesale and Retail Trade data is also due.

Pankaj is a former CIO and Head of Research, presently focused on economic, market and corporate analyses. The views expressed here are entirely the writer's own.



# RISING SHAREHOLDER ACTIVISM ACROSS ASIA



Devanesan Evanson

**Chief Executive** Officer, Minority Shareholders Watch Group

ommonly associated with companies in the West, shareholder activism is gradually gaining traction in other jurisdictions, especially in Asia. Often seen as a relative backwater for shareholder activism, Asian companies have not faced the same level of activism that Western companies have been accustomed to. However, the region is becoming a breeding ground for activist shareholders as the latter seek more opportunities beyond their traditional stronghold in the West. Furthermore, the rise of shareholder activism in the East is also fuelled by growing focus and heightening scrutiny on corporate governance and transparency from the investing public. According to figures from Insightia - a data provider on shareholder activism, shareholder voting and corporate



governance, the number of US companies subjected to activist demands has been falling since 2016 from 662 companies to a new low of 461 companies in 2021. Meanwhile, the number of Asian companies subjected to activist campaigns rose from 95 in 2016 to 134 in 2021. The Asian continent has gone from representing 7.3% of global activist targets in 2015 through consecutive increases to 14.5% in 2021.

## **BOOMING DEMANDS FROM ACTIVISTS**

Shareholder activism is back on the upswing in the aftermath of the COVID-19 pandemic. Notably, the scale of activists' campaigns reached a new height in the first half of 2022 with the number of Asian companies subjected to activists' demands increasing by 34% to 126, compared to 94 companies in the previous corresponding period. (Source: Insightia's Shareholder Activism in H1 2022 report).

In contrast, the number of US companies targeted by activists merely grew 7.4% to 390 in the first half from 363 in the year before. Over the six months, activist shareholders have made 256 demands to Asia-based investee companies. The report showed that most of the demands revolved around the appointment and removal of personnel (28.9%), environmental, social and governance (ESG, 27.34%) and return of cash to shareholders (20.3%).

Sector-wise, companies from the industrial, consumer cyclical and technology industries were subjected to activists demands the most with 25%, 18% and 17% of total companies involved. Japan and Korea continued to top the chart of shareholder activism in Asia by making up more than half of the activist campaigns launched.

## SHAREHOLDERS' CONCERN SHIFT TO ESG

On the other hand, we have seen the ESG agenda which has quickly risen in activists' priorities when launching their campaigns against Asian companies. There is an apparent shift in shareholder activism towards ESG in 2022 (referring to table below). Across Asia, the number of corporate actions related to ESG has grown by approximately 60% in the first half of 2022 from 44 in the previous period. Above all, the number of ESG proposals (70) targeted at Asia-based companies in the first six months of 2022 alone, has surpassed the total ESG proposals (58) tabled in 2021.

## **ASIAN COMPANIES TARGETED BY DEMAND TYPE**

		_						
Domand Type		Full Year			H1 YTD			
Demand Type	2019	2020	2021	2019	2020	2021	2022	
Appointment of personnel	53	55	59	37	37	34	46	
Removal of personnel	45	50	46	30	30	27	28	
Oppose M&A	5	9	12	2	2	6	3	
Push for M&A	8	14	9	4	7	4	4	
Divestiture	15	19	14	11	15	11	17	
Capital structure	5	9	9	3	3	6	10	
Operational	4	11	9	2	7	5	6	
Return cash to shareholders	35	29	34	30	21	27	52	
Environmental	0	1	5	0	1	5	20	
Social	0	1	3	0	1	2	4	
Governance	44	46	50	34	32	37	46	
Remuneration	10	5	14	9	5	11	20	
Total	224	249	264	162	161	175	256	

Source: Insightia's Shareholder Activism in H1 2022 report

Governance continues to be a central issue and board oversight on ESG matters is increasingly important to investors, including heightened interest in specific themes related to climate risk oversight and board composition. Year-to-date, the focuses of activist shareholders in 2022 were highly concentrated on the environmental and governance aspects of the ESG agenda/framework. Of the 22 Asian companies that were subjected to environmental proposals in H1 2022, a majority (18) of them were subjected to demands related to climate change and greenhouse gas (GHG) emissions. Activist shareholders would push their agenda by requesting companies to either amend a policy, provide information, or address a concern relating to climate change and GHG emissions.

On top of that, activists had levelled governance-related demands at 68 companies with most of them related to the amendment of company policy (24), disclosure of information (19), change of board composition (8) and board independence (7). Some of the requests made by activists in making their governance-related claims are: - call for amendment or repeal of bylaw/policy relating to the company's corporate governance - call for reconfiguration of boardroom structure, usually by appointing more independent directors - calls for greater transparency or for the company to clarify certain information, usually regarding the company's books and records, or the results of investigations.

## **DRIVING CHANGE FROM THE BOTTOM UP**

Minority shareholders are often seen in a vulnerable position by virtue of their minority interest in a company. Under the majority rule principle, minority shareholders do not have sufficient voting power to exert their control over a company nor cast a significant influence over the direction of a company. However, gone are the days when minority shareholders passively wait for boards and managements to make the change at the top. Given the global backdrop of rising shareholder activism, minority shareholders too could make changes in companies' policy and management by making their concerns and displeasures known.

This article appeared in the The Observer, a weekly newsletter published by The Minority Shareholders Watch Group (MSWG) and reproduced here with their permission. Do follow MSWG's Twitter account at @MSWGMalaysia and share your thought on their tweets from time to time.





Insider Activity shows the trades made by substantial shareholders or directors of the company. Purchases by the directors and company share buyback may indicate the share price is undervalued and brings confidence to the price trend of the share price.



ShareInvestor WebPro > Fundamental > Insider Trades > click Search tab > Select Bursa > click Stock name > scroll up and leave at <Select Counter> Type Date Range for Announcement Date > click Search

Notice Period is 2		

Notice Period is 24 July 2022 – 3  Effective Change Date		Buyer/ Seller Name [Classification]	Bought / (Sold) ['000]	No. of Shares After Trade ['000]		Notice Period is 24 July 2  Effective Change Date	Stock
Effective change bate	Name	buyer/ seller realite [classification]	Total	Total	%	Effective Change Date	Name
27 Jul 2022 - 27 Jul 2022	3A	MR TEO KWEE HOCK [SSH]	45	49,893	10.203	05 110000 05 110000	000
22 Jul 2022 - 25 Jul 2022	3A	MR TEO KWEE HOCK [SSH]	26	49,893	10.203	26 Jul 2022 - 26 Jul 2022 26 Jul 2022 - 26 Jul 2022	CGB
26 Jul 2022 - 26 Jul 2022	ABMB	EMPLOYEES PROVIDENT FUND BOARD [SSH]	-52	168,388	10.877	26 Jul 2022 - 26 Jul 2022	CGB
25 Jul 2022 - 25 Jul 2022	ABMB	EMPLOYEES PROVIDENT FUND BOARD [SSH]	-515	168,440	10.88	26 Jul 2022 - 26 Jul 2022	CGB
22 Jul 2022 - 22 Jul 2022	ABMB	EMPLOYEES PROVIDENT FUND BOARD [SSH]	-874	168,955	10.914	26 Jul 2022 - 26 Jul 2022	CGB
21 Jul 2022 - 21 Jul 2022	ABMB	EMPLOYEES PROVIDENT FUND BOARD [SSH]	-870	169,830	10.97	28 Jul 2022 - 28 Jul 2022	CHHB-WB
20 Jul 2022 - 20 Jul 2022	ABMB	EMPLOYEES PROVIDENT FUND BOARD [SSH]	-376	170,699	11.026	28 Jul 2022 - 28 Jul 2022	CHHB-WB
26 Jul 2022 - 26 Jul 2022	AEON	EMPLOYEES PROVIDENT FUND BOARD [SSH]	503	147,582	10.512	26 Jul 2022 - 26 Jul 2022	CHHB-WB
25 Jul 2022 - 25 Jul 2022	AEON	EMPLOYEES PROVIDENT FUND BOARD [SSH]	141	147,079	10.476	26 Jul 2022 - 26 Jul 2022	CHHB-WB
22 Jul 2022 - 22 Jul 2022	AEON	EMPLOYEES PROVIDENT FUND BOARD [SSH]	219	146,602	10.442	22 Jul 2022 - 22 Jul 2022	CIMB
25 Jul 2022 - 25 Jul 2022	AIRPORT	KUMPULAN WANG PERSARAAN (DIPERBADANKAN) [SSH]	131	95,291	5.743	21 Jul 2022 - 21 Jul 2022	CIMB
22 Jul 2022 - 22 Jul 2022	AIRPORT	KUMPULAN WANG PERSARAAN (DIPERBADANKAN) [SSH]	262	95,160	5.736	19 Jul 2022 - 19 Jul 2022	CIMB
25 Jul 2022 - 25 Jul 2022 20 Jul 2022 - 20 Jul 2022	ALLIANZ	EMPLOYEES PROVIDENT FUND BOARD [SSH]  EMPLOYEES PROVIDENT FUND BOARD [SSH]	15 21	12,293 12,271	6.908	18 Jul 2022 - 18 Jul 2022	CIMB
26 Jul 2022 - 26 Jul 2022	AMBANK	EMPLOYEES PROVIDENT FUND BOARD [SSH]	1,000	332,277	10.036	15 Jul 2022 - 15 Jul 2022	CIMB
25 Jul 2022 - 25 Jul 2022	AMBANK	EMPLOYEES PROVIDENT FUND BOARD [SSH]	959	331,277	10.006	15 Jul 2022 - 15 Jul 2022 25 Jul 2022 - 25 Jul 2022	CLMT
22 Jul 2022 - 22 Jul 2022	AMBANK	EMPLOYEES PROVIDENT FUND BOARD [SSH]	1,000	330,318	9.977	22 Jul 2022 - 22 Jul 2022	CLMT
20 Jul 2022 - 20 Jul 2022	AMBANK	EMPLOYEES PROVIDENT FUND BOARD [SSH]	3,000	329,318	9.947	21 Jul 2022 - 21 Jul 2022	CLMT
22 Jul 2022 - 22 Jul 2022	AMEDIA	MR OH TEIK KENG [DIR/CEO]	100	200	0.064	21 Jul 2022 - 21 Jul 2022	CLMT
21 Jul 2022 - 21 Jul 2022	AMEDIA	MR TAN CHIA HONG @ GAN CHIA HONG [DIR/CEO]	200	58,006	18.633		
27 Jul 2022 - 27 Jul 2022	ANCOMNY	DATO SIEW KA WEI [DIR/CEO]	40	42,371	26.682	21 Jul 2022 - 25 Jul 2022	CUSCAPI
26 Jul 2022 - 27 Jul 2022	ANCOMNY	DATO SIEW KA WEI [DIR/CEO]	157	185,219	21.61	21 Jul 2022 - 21 Jul 2022	DIGI
26 Jul 2022 - 27 Jul 2022	ANCOMNY	DATO' SIEW KA WEI [SSH]	157	185,219	21.61	20 Jul 2022 - 20 Jul 2022	DIGI
26 Jul 2022 - 27 Jul 2022	ANCOMNY	MR LEE CHEUN WEI [DIR/CEO]	70	51,790	6.032	22 Jul 2022 - 22 Jul 2022 22 Jul 2022 - 25 Jul 2022	DOLPHIN
26 Jul 2022 - 27 Jul 2022	ANCOMNY	MR LEE CHEUN WEI [SSH]	70	51,790	6.032	27 Jul 2022 - 27 Jul 2022	DPHARMA
26 Jul 2022 - 27 Jul 2022	ANCOMNY	MR LEE CHEUN WEI [DIR/CEO]	250	18,660	11.75	27 Jul 2022 - 27 Jul 2022	DPHARMA
21 Jul 2022 - 25 Jul 2022	ANCOMNY	DATO' SIEW KA WEI [SSH]	157	185,062 185,062	21.592	26 Jul 2022 - 26 Jul 2022	DPHARMA
21 Jul 2022 - 25 Jul 2022 21 Jul 2022 - 22 Jul 2022	ARTRONIQ	DATO' SIEW KA WEI [DIR/CEO]  MR HENG KEAR HUAT [SSH]	-11,403	30,550	9.612	26 Jul 2022 - 26 Jul 2022	DPHARMA
26 Jul 2022 - 26 Jul 2022	ASDION	ASAS MERDEKA SDN BHD [SSH]	12,500	27,500	12.2	25 Jul 2022 - 25 Jul 2022	DPHARMA
27 Jul 2022 - 27 Jul 2022	ATLAN	TAN SRI DATO' SERI VINCENT TAN CHEE YIOUN [SSH]	3,000	54,400	21.447	25 Jul 2022 - 25 Jul 2022	DPHARMA
27 Jul 2022 - 27 Jul 2022	ATLAN	BERJAYA CORPORATION BERHAD [SSH]	3,000	54,300	21.408	22 Jul 2022 - 22 Jul 2022	DPHARMA
22 Jul 2022 - 22 Jul 2022	AXIATA	EMPLOYEES PROVIDENT FUND BOARD [SSH]	-1,723	1,538,625	16.766	22 Jul 2022 - 22 Jul 2022	DPHARMA
21 Jul 2022 - 21 Jul 2022	AXIATA	EMPLOYEES PROVIDENT FUND BOARD [SSH]	-651	1,540,348	16.785	21 Jul 2022 - 21 Jul 2022	DPHARMA
20 Jul 2022 - 20 Jul 2022	AXIATA	EMPLOYEES PROVIDENT FUND BOARD [SSH]	-1,770	1,540,998	16.792	21 Jul 2022 - 21 Jul 2022	DPHARMA
25 Jul 2022 - 25 Jul 2022	AXREIT	EMPLOYEES PROVIDENT FUND BOARD [SSH]	200	263,772	16.073	29 Jul 2022 - 29 Jul 2022	DSONIC
21 Jul 2022 - 21 Jul 2022	AXREIT	EMPLOYEES PROVIDENT FUND BOARD [SSH]	437	263,572	16.061	25 Jul 2022 - 25 Jul 2022 27 Jul 2022 - 27 Jul 2022	DSONIC
29 Jul 2022 - 29 Jul 2022	AXTERIA	MR ONG LI TAK [DIR/CEO]	1,800	7,100	1.424	21 Jul 2022 - 21 Jul 2022	DSONIC
26 Jul 2022 - 26 Jul 2022	BAUTO	PRUDENTIAL PLC [SSH]	-123	62,614	5.388	25 Jul 2022 - 25 Jul 2022	DSONIC
27 Jul 2022 - 27 Jul 2022 26 Jul 2022 - 26 Jul 2022	BAUTO	KUMPULAN WANG PERSARAAN (DIPERBADANKAN) [SSH]  KUMPULAN WANG PERSARAAN (DIPERBADANKAN) [SSH]	1,734 -26	63,768 62,035	5.487	25 Jul 2022 - 25 Jul 2022	DSONIC
22 Jul 2022 - 22 Jul 2022	BAUTO	PRUDENTIAL PLC [SSH]	119	62,737	5.398	20 Jul 2022 - 20 Jul 2022	DSONIC
25 Jul 2022 - 26 Jul 2022	BESHOM	MADAM TAN KENG SONG [SSH]	85	79,332	26.435	28 Jul 2022 - 28 Jul 2022	EFORCE
25 Jul 2022 - 26 Jul 2022	BESHOM	MR TAN KENG KANG [SSH]	186	78,849	26.274	26 Jul 2022 - 26 Jul 2022	EFORCE
25 Jul 2022 - 26 Jul 2022	BESHOM	MADAM PHAN VAN DENH [SSH]	186	78,849	26.274	26 Jul 2022 - 27 Jul 2022	EG
25 Jul 2022 - 26 Jul 2022	BESHOM	MR TAN KENG KANG [DIR/CEO]	186	78,849	26.274	26 Jul 2022 - 27 Jul 2022	EG
25 Jul 2022 - 26 Jul 2022	BESHOM	AKINTAN SDN BHD [SSH]	85	25,481	8.491	22 Jul 2022 - 22 Jul 2022	FAJAR
26 Jul 2022 - 26 Jul 2022	ВІМВ	EMPLOYEES PROVIDENT FUND BOARD [SSH]	274	295,141	13.694	21 Jul 2022 - 21 Jul 2022	FFB
25 Jul 2022 - 25 Jul 2022	BIMB	EMPLOYEES PROVIDENT FUND BOARD [SSH]	361	294,867	13.681	15 Jul 2022 - 19 Jul 2022	FGV
22 Jul 2022 - 22 Jul 2022	BIMB	EMPLOYEES PROVIDENT FUND BOARD [SSH]	319	294,507	13.664	28 Jul 2022 - 28 Jul 2022	GAMUDA
28 Jul 2022 - 28 Jul 2022	BORNOIL	DATUK JOSEPH LEE YOK MIN @ AMBROSE [DIR/CEO]	300	1,430,807	17.119	25 Jul 2022 - 25 Jul 2022	GAMUDA
25 Jul 2022 - 25 Jul 2022	BORNOIL	DATUK JOSEPH LEE YOK MIN @ AMBROSE [DIR/CEO]	50	1,430,507	17.118	26 Jul 2022 - 26 Jul 2022	GAMUDA
27 Jul 2022 - 27 Jul 2022	BURSA	KUMPULAN WANG PERSARAAN (DIPERBADANKAN) [SSH]	-43	89,142	11.015	25 Jul 2022 - 25 Jul 2022	GAMUDA
25 Jul 2022 - 25 Jul 2022 22 Jul 2022 - 22 Jul 2022	BURSA	EMPLOYEES PROVIDENT FUND BOARD [SSH]  EMPLOYEES PROVIDENT FUND BOARD [SSH]	358 100	78,535 78,177	9.704	25 Jul 2022 - 25 Jul 2022	GAMODA
27 Jul 2022 - 27 Jul 2022	CAELY	DATO' WIRA NG CHUN HAU [SSH]	-4,500	33,527	12.983	27 Jul 2022 - 29 Jul 2022	GTRONIC
22 Jul 2022 - 22 Jul 2022	CAELY	MISS KOO CHEN YENG [SSH]	10,128	29,382	11.378	27 Jul 2022 - 27 Jul 2022	GTRONIC
22 Jul 2022 - 22 Jul 2022	CAELY	MISS KOO CHEN YENG [DIR/CEO]	10,128	29,382	11.378	26 Jul 2022 - 26 Jul 2022	HARTA
22 Jul 2022 - 22 Jul 2022	CAELY	DATO' SRI TEE YAM [SSH]	10,128	29,382	11.378	25 Jul 2022 - 25 Jul 2022	HARTA
25 Jul 2022 - 25 Jul 2022	CAREPLS	MADAM YEW YEE PENG [DIR/CEO]	-1,500	4,000	0.698	22 Jul 2022 - 22 Jul 2022	HEXTAR
28 Jul 2022 - 28 Jul 2022	CGB	MR CHEW HIAN TAT [SSH]	730	31,640	25.356	25 Jul 2022 - 25 Jul 2022	HLBANK
28 Jul 2022 - 28 Jul 2022	CGB	MR CHEW HIAN TAT [DIR/CEO]	730	31,640	25.356	21 Jul 2022 - 21 Jul 2022	HLBANK
28 Jul 2022 - 28 Jul 2022	CGB	RYRT HOLDINGS SDN. BHD. [SSH]	-730	21,228	17.011	20 Jul 2022 - 20 Jul 2022	HLBANK
28 Jul 2022 - 28 Jul 2022	CGB	MR SOO YU CHAI [SSH]	-730	21,228	17.011	25 Jul 2022 - 25 Jul 2022 22 Jul 2022 - 22 Jul 2022	IGBREIT
28 Jul 2022 - 28 Jul 2022	CGB	MR LEE CHEE VUI [DIR/CEO]	-730	21,228	17.011	22 Jul 2022 - 22 Jul 2022 25 Jul 2022 - 25 Jul 2022	IGBREIT
28 Jul 2022 - 28 Jul 2022	CGB	MR LEE CHEE VUI [SSH]	-730	21,228	17.011	22 Jul 2022 - 22 Jul 2022	IGBREIT
27 Jul 2022 - 27 Jul 2022	CGB	MR CHEW HIAN TAT [DIR/CEO]	14,974	14,974	24	20 Jul 2022 - 20 Jul 2022	IGBREIT
27 Jul 2022 - 27 Jul 2022	CGB	MR LEE CHEE VUI [DIR/CEO]	11,460	11,460	18.367	26 Jul 2022 - 26 Jul 2022	IHH
27 Jul 2022 - 27 Jul 2022	CGB	MR LEE SWEE MENG [DIR/CEO]	157	157	0.251	25 Jul 2022 - 25 Jul 2022	IHH
26 Jul 2022 - 26 Jul 2022	CGB	MR CHEW HIAN TAT [DIR/CEO]	962	30,910	24.771	22 Jul 2022 - 22 Jul 2022	IHH
26 Jul 2022 - 26 Jul 2022 26 Jul 2022 - 26 Jul 2022	CGB	MR CHEW HIAN TAT [SSH]  MR CHEW HIAN TAT [SSH]	962	30,910	24.771	21 Jul 2022 - 21 Jul 2022	IHH
	1.430	LIVIN STIEVE FIRM THE LOOPIE	902	30,910	24.//	_	

Notice Period is 24 July 2	022 30 juli				
Effective Change Date	Stock	Buyer/ Seller Name [Classification]		No. of Shares After Trade ['000]	
	Name		Total	Total	% Held
26 Jul 2022 - 26 Jul 2022	CGB	MR CHEW HIAN TAT [DIR/CEO]	962	30,910	24.771
26 Jul 2022 - 26 Jul 2022	CGB	MR SOO YU CHAI [SSH]	-962	21,958	17.596
26 Jul 2022 - 26 Jul 2022	CGB	MR LEE CHEE VUI [DIR/CEO]	-962	21,958	17.596
26 Jul 2022 - 26 Jul 2022	CGB	RYRT HOLDINGS SDN. BHD. [SSH]	-962	21,958	17.596
26 Jul 2022 - 26 Jul 2022	CGB	MR LEE CHEE VUI [SSH]	-962	21,958	17.596
28 Jul 2022 - 28 Jul 2022	CHHB-WB	TAN SRI LEE KIM TIONG @ LEE KIM YEW [SSH]	-2,000	69,005	53.769
28 Jul 2022 - 28 Jul 2022	CHHB-WB	TAN SRI LEE KIM TIONG @ LEE KIM YEW [DIR/CEO]	-2,000	69,005	53.769
26 Jul 2022 - 26 Jul 2022	CHHB-WB	TAN SRI LEE KIM TIONG @ LEE KIM YEW [SSH]	-1,000	71,005	55.327
26 Jul 2022 - 26 Jul 2022	CHHB-WB	TAN SRI LEE KIM TIONG @ LEE KIM YEW [DIR/CEO]	-1,000	71,005	55.327
22 Jul 2022 - 22 Jul 2022	CIMB	KUMPULAN WANG PERSARAAN (DIPERBADANKAN) [SSH]	398	714,495	6.82
21 Jul 2022 - 21 Jul 2022	CIMB	KUMPULAN WANG PERSARAAN (DIPERBADANKAN) [SSH]	1,000	714,097	6.82
19 Jul 2022 - 19 Jul 2022	CIMB	EMPLOYEES PROVIDENT FUND BOARD [SSH]	-3,000	1,693,302	16.17
18 Jul 2022 - 18 Jul 2022	CIMB	EMPLOYEES PROVIDENT FUND BOARD [SSH]	-2,056	1,696,302	16.19
15 Jul 2022 - 15 Jul 2022	CIMB	KUMPULAN WANG PERSARAAN (DIPERBADANKAN) [SSH]	1,000	713,097	6.81
15 Jul 2022 - 15 Jul 2022	CIMB	EMPLOYEES PROVIDENT FUND BOARD [SSH]	-2,625	1,698,358	16.21
25 Jul 2022 - 25 Jul 2022	CLMT	EMPLOYEES PROVIDENT FUND BOARD [SSH]	-129	291,436	13.522
22 Jul 2022 - 22 Jul 2022	CLMT	EMPLOYEES PROVIDENT FUND BOARD [SSH]	-80	291,566	13.528
21 Jul 2022 - 21 Jul 2022	CLMT	EMPLOYEES PROVIDENT FUND BOARD [SSH]	-10	291,646	13.532
21 Jul 2022 - 21 Jul 2022	CLMT	AMANAHRAYA TRUSTEES BERHAD-AMANAH SAHAM BUMI- PUTERA [SSH]	-8,000	236,467	10.972
21 Jul 2022 - 25 Jul 2022	CUSCAPI	MR WONG THEAN SOON [SSH]	19,000	138,808	14.69
21 Jul 2022 - 21 Jul 2022	DIGI	EMPLOYEE PROVIDENT FUND BOARD [SSH]	30	1,152,044	14.817
20 Jul 2022 - 20 Jul 2022	DIGI	EMPLOYEE PROVIDENT FUND BOARD [SSH]	50	1,152,014	14.817
22 Jul 2022 - 22 Jul 2022	DOLPHIN	DATO' YEO BOON LEONG [SSH]	-6,090	135,347	10.117
22 Jul 2022 - 25 Jul 2022	DOLPHIN	MR YEO BOON HO [DIR/CEO]	-22,819	33,856	2.531
27 Jul 2022 - 27 Jul 2022	DPHARMA	PERMODALAN NASIONAL BERHAD [SSH]	27	407,734	42.818
27 Jul 2022 - 27 Jul 2022	DPHARMA	YAYASAN PELABURAN BUMIPUTRA [SSH]	27	407,734	42.818
26 Jul 2022 - 26 Jul 2022	DPHARMA	PERMODALAN NASIONAL BERHAD [SSH]	134	407,707	42.816
26 Jul 2022 - 26 Jul 2022	DPHARMA	YAYASAN PELABURAN BUMIPUTRA [SSH]	134	407,707	42.816
25 Jul 2022 - 25 Jul 2022	DPHARMA	PERMODALAN NASIONAL BERHAD [SSH]	3,838	407,573	42.801
25 Jul 2022 - 25 Jul 2022	DPHARMA	YAYASAN PELABURAN BUMIPUTRA [SSH]	3,838	407,573	42.801
22 Jul 2022 - 22 Jul 2022	DPHARMA	PERMODALAN NASIONAL BERHAD [SSH]	729	403,734	42.398
22 Jul 2022 - 22 Jul 2022	DPHARMA	YAYASAN PELABURAN BUMIPUTRA [SSH]	729	403,734	42.398
21 Jul 2022 - 21 Jul 2022	DPHARMA	PERMODALAN NASIONAL BERHAD [SSH]	300	403,005	42.321
21 Jul 2022 - 21 Jul 2022	DPHARMA	YAYASAN PELABURAN BUMIPUTRA [SSH]	300	403,005	42.321
29 Jul 2022 - 29 Jul 2022	DSONIC	DATUK HAJI ABU HANIFAH BIN NOORDIN [SSH]	400	196,067	6.845
25 Jul 2022 - 25 Jul 2022	DSONIC	URUSHARTA JAMAAH SDN. BHD. [SSH]	-21	264,685	9.241
27 Jul 2022 - 27 Jul 2022	DSONIC	MR CHEW BEN [SSH]	280	253,304	8.843
21 Jul 2022 - 21 Jul 2022	DSONIC	URUSHARTA JAMAAH SDN. BHD. [SSH]	-100	264,706	9.241
25 Jul 2022 - 25 Jul 2022	DSONIC	MR CHEW BEN [SSH]	511	253,024	8.833
25 Jul 2022 - 25 Jul 2022	DSONIC	MR CHEW BEN BEN [SSH]	2,000	253,024	8.833
20 Jul 2022 - 20 Jul 2022	DSONIC	URUSHARTA JAMAAH SDN. BHD. [SSH]	-115	264,806	9.245
28 Jul 2022 - 28 Jul 2022	EFORCE	ASIA INTERNET HOLDINGS SDN. BHD. [SSH]	-6,000	82,399	14.73
26 Jul 2022 - 26 Jul 2022	EFORCE	ASIA INTERNET HOLDINGS SDN. BHD. [SSH]	-5,000	88,399	15.803
26 Jul 2022 - 27 Jul 2022	EG	DATO' KANG PANG KIANG [DIR/CEO]	384	58,999	14.773
26 Jul 2022 - 27 Jul 2022	EG	DATO' KANG PANG KIANG [SIN/CEO]	384	58,999	14.773
22 Jul 2022 - 27 Jul 2022	FAJAR	DATUK SERI LAU KUAN KAM [DIR/CEO]	100	35,013	4.721
22 Jul 2022 - 22 Jul 2022 21 Jul 2022 - 21 Jul 2022	FFB	EMPLOYEES PROVIDENT FUND BOARD [SSH]	1,000	104,756	5.638
15 Jul 2022 - 21 Jul 2022	FGV	FEDERAL LAND DEVELOPMENT AUTHORITY (FELDA) [SSH]	8,240	2,953,022	80.946
28 Jul 2022 - 28 Jul 2022	GAMUDA	KUMPULAN WANG PERSARAAN (DIPERBADANKAN) [KWAP]	-930	2,953,022	7.98
25 Jul 2022 - 25 Jul 2022	CANTIDA	[SSH]	161	277.250	14.70
25 Jul 2022 - 25 Jul 2022	GAMUDA	EMPLOYEES PROVIDENT FUND BOARD (EPF BOARD) [SSH]	161	377,358	14.78
26 Jul 2022 - 26 Jul 2022	GAMUDA	KUMPULAN WANG PERSARAAN (DIPERBADANKAN) [KWAP] [SSH]	-11	204,754	8.02
25 Jul 2022 - 25 Jul 2022	GAMUDA	KUMPULAN WANG PERSARAAN (DIPERBADANKAN) [KWAP] [SSH]	-134	204,764	8.02
27 Jul 2022 - 29 Jul 2022	GTRONIC	MR NG KWENG CHONG [DIR/CEO]	12	39,530	5.9
27 Jul 2022 - 27 Jul 2022	GTRONIC	MADAM ONG HUEY MIN [DIR/CEO]	10	306	0.05
26 Jul 2022 - 26 Jul 2022	HARTA	EMPLOYEES PROVIDENT FUND BOARD [SSH]	-84	250,475	7.308
25 Jul 2022 - 25 Jul 2022	HARTA	EMPLOYEES PROVIDENT FUND BOARD [SSH]	-554	250,559	7.31
22 Jul 2022 - 22 Jul 2022	HEXTAR	MADAM LEE CHOOI KENG [DIR/CEO]	-100	1,597	0.123
25 Jul 2022 - 25 Jul 2022	HLBANK	EMPLOYEES PROVIDENT FUND BOARD [SSH]	150	211,533	10.138
21 Jul 2022 - 21 Jul 2022	HLBANK	EMPLOYEES PROVIDENT FUND BOARD [SSH]	21	211,383	10.13
20 Jul 2022 - 20 Jul 2022	HLBANK	EMPLOYEES PROVIDENT FUND BOARD [SSH]	249	211,362	10.129
25 Jul 2022 - 25 Jul 2022	IGBREIT	EMPLOYEES PROVIDENT FUND BOARD ("EPF BOARD") [SSH]	60	410,686	11.474
22 Jul 2022 - 22 Jul 2022	IGBREIT	EMPLOYEES PROVIDENT FUND BOARD ("EPF BOARD") [SSH]	46	410,626	11.472
25 Jul 2022 - 25 Jul 2022	IGBREIT	KUMPULAN WANG PERSARAAN (DIPERBADANKAN) [SSH]	30	263,557	7.363
22 Jul 2022 - 22 Jul 2022	IGBREIT	KUMPULAN WANG PERSARAAN (DIPERBADANKAN) [SSH]	23	263,527	7.362
20 Jul 2022 - 20 Jul 2022	IGBREIT	EMPLOYEES PROVIDENT FUND BOARD ("EPF BOARD") [SSH]	244	410,580	11.471
26 Jul 2022 - 26 Jul 2022	IHH	EMPLOYEES PROVIDENT FUND BOARD [SSH]	-162	851,519	9.672
25 Jul 2022 - 25 Jul 2022	ІНН	EMPLOYEES PROVIDENT FUND BOARD [SSH]	-35	851,680	9.673
22 Jul 2022 - 22 Jul 2022	ІНН	EMPLOYEES PROVIDENT FUND BOARD [SSH]	-666	851,715	9.674
21 Jul 2022 - 21 Jul 2022	ІНН	EMPLOYEES PROVIDENT FUND BOARD [SSH]	-1,851	852,381	9.681
			.,501	302,001	5.501
n this page is provided as a se	rvice to reade	ers. It does not constitute financial advice and/or any inve	estment rec	ommendati	ons. We

rne information in insider Activity is extracted from <a href="https://www.shareinvestor.com/fundamental/insider trades">www.shareinvestor.com/fundamental/insider trades</a>. The information on this page is provided as a service to readers. It does not constitute financial advice and/or any investment recommendations. We assume no liability for damages resulting from or arising out of the use of such information. Whilst every effort is made to ensure accuracy, the information presented is not the official record of shareholder filings. Readers are advised to read the original filings on the Bursa Malaysia website at www.bursamalaysia.com



ESCAPE ABSOLUTE SAPPHIRE





Notice Period is 24 July 20	022 – 30 lub	, 2022				Notice Period is 24 July 2	022 - 30 July	, 2022			
Notice remod is 24 july 2	022 - 30 july	7 2022	Bought	No. of S	hares			, 2022	Bought	No. of S	hares
Effective Change Date	Stock	Buyer/ Seller Name [Classification]	/ (Sold) ['000]	After T ['00		Effective Change Date	Stock	Buyer/ Seller Name [Classification]	/ (Sold) ['000]	After T	
Effective Change Date	Name	buyer/ Selier Name [Classification]		Total	%	Effective Change Date	Name	buyer/ seller Name [Classification]		Total	%
			Total		Held				Total		Held
20 Jul 2022 - 20 Jul 2022 25 Jul 2022 - 25 Jul 2022	IHH	EMPLOYEES PROVIDENT FUND BOARD [SSH]  URUSHARTA JAMAAH SDN BHD [SSH]	-440 -213	854,232 214,187	9.702 6.076	22 Jul 2022 - 22 Jul 2022 22 Jul 2022 - 22 Jul 2022	NWP OCK	DATO' SRI KEE SOON LING [SSH]  EMPLOYEES PROVIDENT FUND BOARD [SSH]	-4,100 -3,000	32,800 66,467	6.231
21 Jul 2022 - 21 Jul 2022	IJM	AMANAHRAYA TRUSTEES BERHAD - AMANAH SAHAM	-7,000	255,091	7.236	21 Jul 2022 - 21 Jul 2022	оск	EMPLOYEES PROVIDENT FUND BOARD [SSH]	-184	69,467	6.588
28 Jul 2022 - 28 Jul 2022	INARI	BUMIPUTERA [SSH]	1,095	350,766	9.459	20 Jul 2022 - 20 Jul 2022	оск	EMPLOYEES PROVIDENT FUND BOARD [SSH]	-729	69,651	6.605
28 Jul 2022 - 28 Jul 2022 28 Jul 2022 - 28 Jul 2022	INARI	KUMPULAN WANG PERSARAAN (DIPERBADANKAN) [SSH] YAM TENGKU PUTERI SERI KEMALA TENGKU HAJJAH AISHAH	-200	322	0.009	21 Jul 2022 - 21 Jul 2022	OCNCASH	MR TAN SIEW CHIN [SSH]	20	138,121	52.961
		BINTI ALMARHUM SULTAN HAJI AHMAD SHAH [DIR/CEO]				21 Jul 2022 - 21 Jul 2022 21 Jul 2022 - 21 Jul 2022	OCNCASH	MISS CHEN LEE CHEW [SSH]  MR TAN SIEW CHIN [DIR/CEO]	20	138,121 138,121	52.961 52.961
26 Jul 2022 - 26 Jul 2022 27 Jul 2022 - 27 Jul 2022	INARI	EMPLOYEES PROVIDENT FUND BOARD [SSH]  KUMPULAN WANG PERSARAAN (DIPERBADANKAN) [SSH]	1,252 1,155	326,442 349,671	9.43	25 Jul 2022 - 26 Jul 2022	OIB	JUPITER SUNRISE SDN. BHD. [SSH]	102	269,468	58.003
25 Jul 2022 - 25 Jul 2022	INARI	EMPLOYEES PROVIDENT FUND BOARD [SSH]	697	325,190	8.769	22 Jul 2022 - 22 Jul 2022	OIB	JUPITER SUNRISE SDN. BHD. [SSH]	110	269,366	57.981
22 Jul 2022 - 22 Jul 2022	INARI	KUMPULAN WANG PERSARAAN (DIPERBADANKAN) [SSH]	1,296	348,516	9.398	28 Jul 2022 - 28 Jul 2022	PADINI	KUMPULAN WANG PERSARAAN (DIPERBADANKAN) [SSH]	-500	46,562	7.077
26 Jul 2022 - 26 Jul 2022	IOICORP	EMPLOYEES PROVIDENT FUND BOARD [SSH]	-29	671,850	10.815	26 Jul 2022 - 26 Jul 2022 25 Jul 2022 - 25 Jul 2022	PBBANK PBBANK	EMPLOYEES PROVIDENT FUND BOARD [SSH]  EMPLOYEES PROVIDENT FUND BOARD [SSH]	5,439 3,536	2,989,310 2,983,870	15.4 15.37
25 Jul 2022 - 25 Jul 2022 22 Jul 2022 - 22 Jul 2022	IOICORP	EMPLOYEES PROVIDENT FUND BOARD [SSH]  EMPLOYEES PROVIDENT FUND BOARD [SSH]	-117 -122	671,879 671,996	10.815	22 Jul 2022 - 22 Jul 2022	PBBANK	EMPLOYEES PROVIDENT FUND BOARD [SSH]	2,292	2,980,334	15.35
21 Jul 2022 - 21 Jul 2022	IOICORP	EMPLOYEES PROVIDENT FUND BOARD [SSH]  EMPLOYEES PROVIDENT FUND BOARD [SSH]	-316	672,118	10.817	21 Jul 2022 - 21 Jul 2022	PBBANK	EMPLOYEES PROVIDENT FUND BOARD [SSH]	1,150	2,978,042	15.34
22 Jun 2022 - 22 Jun 2022	IOIPG	DATUK DR TAN KIM HEUNG [DIR/CEO]	-10,000	36,606	0.665	20 Jul 2022 - 20 Jul 2022	PBBANK	EMPLOYEES PROVIDENT FUND BOARD [SSH]	4,060	2,976,892	15.34
29 Jul 2022 - 29 Jul 2022	JADEM	DATO KHOO YIK CHOU [DIR/CEO]	1,100	15,438	4.707	21 Jul 2022 - 27 Jul 2022 25 Jul 2022 - 25 Jul 2022	PCCS	DATO CHAN CHOR NGIAK [DIR/CEO]  EMPLOYEES PROVIDENT FUND BOARD ("EPF BOARD") [SSH]	3,375	4,854 663,471	2.283 8.293
27 Jul 2022 - 28 Jul 2022 27 Jul 2022 - 28 Jul 2022	JADEM JADEM	DATO SRI CHONG WEI CHUAN [SSH]  X INFINITY HOLDING SDN BHD [SSH]	1,850 1,850	27,377	7.312	22 Jul 2022 - 22 Jul 2022	PCHEM	EMPLOYEES PROVIDENT FUND BOARD ("EPF BOARD") [SSH]	4,930	660,096	8.251
27 Jul 2022 - 28 Jul 2022	JADEM	X INFINITY HOLDING SUN BHD [SSH]	1,850	23,985	7.312	21 Jul 2022 - 21 Jul 2022	PCHEM	EMPLOYEES PROVIDENT FUND BOARD ("EPF BOARD") [SSH]	2,814	655,166	8.19
25 Jul 2022 - 26 Jul 2022	JADEM	LEGACY TRUST COMPANY LIMITED [SSH]	-2,975	16,414	5.004	20 Jul 2022 - 20 Jul 2022	PCHEM	EMPLOYEES PROVIDENT FUND BOARD ("EPF BOARD") [SSH]	3,038	652,352	8.154
25 Jul 2022 - 26 Jul 2022	JADEM	GLOBAL LEGACY PARTNERS SDN. BHD. [SSH]	-2,975	16,414	5.004	26 Jul 2022 - 26 Jul 2022	PELIKAN	MR LOO HOO! KEAT [DIR/CEO]	125 125	102,077	16.922 16.899
26 Jul 2022 - 26 Jul 2022 22 Jul 2022 - 22 Jul 2022	JADEM JADEM	DATO KHOO YIK CHOU [DIR/CEO]  DATO SRI CHONG WEI CHUAN [SSH]	1,100	14,338 25,527	4.371 7.782	26 Jul 2022 - 26 Jul 2022 21 Jul 2022 - 21 Jul 2022	PETDAG	MR LOO HOOI KEAT [SSH]  EMPLOYEES PROVIDENT FUND BOARD ("EPF BOARD") [SSH]	-14	101,938 117,421	11.819
22 Jul 2022 - 22 Jul 2022	JADEM	X INFINITY GROUP BERHAD [SSH]	100	22,135	6.748	28 Jul 2022 - 28 Jul 2022	PETGAS	KUMPULAN WANG PERSARAAN (DIPERBADANKAN) [SSH]	17	207,297	10.476
22 Jul 2022 - 22 Jul 2022	JADEM	X INFINITY HOLDING SDN BHD [SSH]	100	22,135	6.748	27 Jul 2022 - 27 Jul 2022	PETGAS	KUMPULAN WANG PERSARAAN (DIPERBADANKAN) [SSH]	2	207,280	10.475
21 Jul 2022 - 22 Jul 2022	JADEM	LEGACY TRUST COMPANY LIMITED [SSH]	-2,700	19,389	5.911	21 Jul 2022 - 21 Jul 2022	POHKONG	DATO CHOON YORE SEIONG [SSH]	100	256,865 255,824	62.6 62.34
21 Jul 2022 - 22 Jul 2022	JADEM	GLOBAL LEGACY PARTNERS SDN. BHD. [SSH]	-2,700	19,389	5.911	21 Jul 2022 - 21 Jul 2022 21 Jul 2022 - 21 Jul 2022	POHKONG	DATO CHOON YOKE YING [SSH]  MR CHOON YEE BIN [SSH]	100	255,824	62.34
25 Jul 2022 - 25 Jul 2022 06 May 2022 - 06 May 2022	KEYASIC KEYASIC	NG GEOK LUI [SSH] NG GEOK LUI [SSH]	25,000 25,000	95,696 70,696	7.02 5.186	21 Jul 2022 - 21 Jul 2022	POHKONG	MADAM CHOON NEE SIEW [SSH]	100	255,663	62.3
25 Jul 2022 - 25 Jul 2022	KLK	EMPLOYEES PROVIDENT FUND BOARD [SSH]	34	117,394	10.888	21 Jul 2022 - 21 Jul 2022	POHKONG	ENCIK MOHD ANNUAR CHOON BIN ABDULLAH [SSH]	100	255,557	62.28
21 Jul 2022 - 21 Jul 2022	KLK	EMPLOYEES PROVIDENT FUND BOARD [SSH]	83	117,340	10.883	21 Jul 2022 - 21 Jul 2022	POHKONG	MADAM CHOON WAN JOO [SSH]	100	255,529	62.27
20 Jul 2022 - 20 Jul 2022	KLK	EMPLOYEES PROVIDENT FUND BOARD [SSH]	17	117,257	10.876	21 Jul 2022 - 21 Jul 2022 21 Jul 2022 - 21 Jul 2022	POHKONG	MR CHOON YEE FOOK [SSH] MADAM CHOON CHING YIH [SSH]	100	255,529 255,429	62.25 62.25
21 Jul 2022 - 21 Jul 2022 21 Jul 2022 - 21 Jul 2022	KNM	MADAM GAN SIEW LIAT [SSH]  IR LEE SWEE ENG [SSH]	-25,116 -25,116	257,520 257,520	7.004	25 Jul 2022 - 25 Jul 2022	PPB	EMPLOYEES PROVIDENT FUND BOARD [SSH]	-180	161,585	11.358
26 Jul 2022 - 26 Jul 2022	KOSSAN	EMPLOYEES PROVIDENT FUND BOARD [SSH]	-2,722	149,108	5.844	21 Jul 2022 - 21 Jul 2022	PPB	EMPLOYEES PROVIDENT FUND BOARD [SSH]	-101	162,157	11.399
25 Jul 2022 - 25 Jul 2022	KOSSAN	EMPLOYEES PROVIDENT FUND BOARD [SSH]	-547	151,830	5.95	20 Jul 2022 - 20 Jul 2022	PPB	EMPLOYEES PROVIDENT FUND BOARD [SSH]	-17	162,257	11.406
22 Jul 2022 - 22 Jul 2022	KOSSAN	EMPLOYEES PROVIDENT FUND BOARD [SSH]	137	152,377	5.972	28 Jul 2022 - 28 Jul 2022 28 Jul 2022 - 28 Jul 2022	PPHB PPHB	MR KOAY CHIEW POH [DIR/CEO]  MADAM OOI SIEW HONG [SSH]	487 292	128,865 118,453	48.555 44.631
21 Jul 2022 - 21 Jul 2022 20 Jul 2022 - 20 Jul 2022	KOSSAN	EMPLOYEES PROVIDENT FUND BOARD [SSH]  EMPLOYEES PROVIDENT FUND BOARD [SSH]	-619 258	152,239 152,858	5.966 5.991	28 Jul 2022 - 28 Jul 2022 28 Jul 2022 - 28 Jul 2022	PPHB	MR KOAY CHIEW KANG [DIR/CEO]	21	12,354	4.654
25 Jul 2022 - 25 Jul 2022	KSENG	MR HO CHUNG KAIN (HE CHONGJING) [DIR/CEO]	45	880	0.245	29 Jul 2022 - 29 Jul 2022	PWROOT	MR WONG TAK KEONG [DIR/CEO]	265	11,763	24.23
20 Jul 2022 - 21 Jul 2022	LBS	TAN SRI DATO' SRI LIM HOCK SAN JP [DIR/CEO]	40	597,695	38.329	29 Jul 2022 - 29 Jul 2022	PWROOT	MR WONG TAK KEONG [SSH]	265	11,763	24.23
20 Jul 2022 - 21 Jul 2022	LBS	TAN SRI DATO' SRI LIM HOCK SAN JP [SSH]	40	592,942	38.024	27 Jul 2022 - 27 Jul 2022	PWROOT	DATO' WONG FUEI BOON [SSH]	26	78,814	18.936
27 Jul 2022 - 27 Jul 2022	LKL	MR ANG KIAN YOU [SSH]	1,000	88,777	9.137	27 Jul 2022 - 27 Jul 2022 26 Jul 2022 - 27 Jul 2022	PWROOT	DATO' WONG FUEI BOON [DIR/CEO]  DATO' HOW SAY SWEE [DIR/CEO]	26 174	78,814 80,182	18.936 19.264
25 Jul 2022 - 25 Jul 2022 22 Jul 2022 - 22 Jul 2022	MALAKOF	LIANG WOOI GEE [DIR/CEO]  KUMPULAN WANG PERSARAAN (DIPERBADANKAN) ("KWAP")	-1,000 -1,329	48,273 447,065	1.597 9.148	26 Jul 2022 - 27 Jul 2022	PWROOT	DATO' HOW SAY SWEE [SSH]	174	80,182	19.264
		[SSH]				26 Jul 2022 - 26 Jul 2022	PWROOT	MR WONG TAK KEONG [SSH]	31	11,498	23.684
25 Jul 2022 - 25 Jul 2022 22 Jul 2022 - 22 Jul 2022	MAXIS	EMPLOYEES PROVIDENT FUND BOARD ('EPF BOARD') [SSH]  EMPLOYEES PROVIDENT FUND BOARD ('EPF BOARD') [SSH]	-8 60	927,486 927,494	11.845	26 Jul 2022 - 26 Jul 2022	PWROOT	MR WONG TAK KEONG [DIR/CEO]	31	11,498	23.684
21 Jul 2022 - 21 Jul 2022	MAXIS	EMPLOYEES PROVIDENT FUND BOARD (EPF BOARD) [SSH]	10	927,434	11.844	26 Jul 2022 - 26 Jul 2022 25 Jul 2022 - 25 Jul 2022	QL QL	EMPLOYEES PROVIDENT FUND BOARD [SSH]  EMPLOYEES PROVIDENT FUND BOARD [SSH]	-1,666 178	156,384 158,050	6.426
20 Jul 2022 - 20 Jul 2022	MAXIS	EMPLOYEES PROVIDENT FUND BOARD ('EPF BOARD') [SSH]	45	927,423	11.844	22 Jul 2022 - 22 Jul 2022	QL	EMPLOYEES PROVIDENT FUND BOARD [SSH]	-632	157,872	6.487
27 Jul 2022 - 27 Jul 2022	MAYBANK	AMANAHRAYA TRUSTEES BERHAD - AMANAH SAHAM BUMIPUTERA [SSH]	1,300	3,997,632	33.397	21 Jul 2022 - 21 Jul 2022	QL	EMPLOYEES PROVIDENT FUND BOARD [SSH]	-547	158,504	6.513
26 Jul 2022 - 26 Jul 2022	MAYBANK	EMPLOYEES PROVIDENT FUND BOARD [SSH]	-270	1,621,978	13.55	20 Jul 2022 - 20 Jul 2022	QL	EMPLOYEES PROVIDENT FUND BOARD [SSH]	-32	159,051	6.535
26 Jul 2022 - 26 Jul 2022	MAYBANK	AMANAHRAYA TRUSTEES BERHAD - AMANAH SAHAM BUMIPUTERA [SSH]	2,275	3,996,332	33.386	28 Jul 2022 - 28 Jul 2022 28 Jul 2022 - 28 Jul 2022	RESINTC	DATIN GAN JEW [DIR/CEO]  DATO DR TEH KIM POO [SSH]	100	77,102 77,102	52.879 52.88
25 Jul 2022 - 25 Jul 2022	MAYBANK	EMPLOYEES PROVIDENT FUND BOARD [SSH]	-1,140	1,622,249	13.553	28 Jul 2022 - 28 Jul 2022	RESINTC	DATIN GAN JEW [SSH]	100	77,102	52.879
25 Jul 2022 - 25 Jul 2022	MAYBANK	AMANAHRAYA TRUSTEES BERHAD - AMANAH SAHAM	3,767	3,994,057	33.367	28 Jul 2022 - 28 Jul 2022	RESINTC	DATO DR TEH KIM POO [DIR/CEO]	100	77,102	52.88
25 Jul 2022 - 25 Jul 2022	MAYBANK	BUMIPUTERA [SSH]  YAYASAN PELABURAN BUMIPUTRA ("YPB") [SSH]	-2,925	831,663	6.948	28 Jul 2022 - 28 Jul 2022	RESINTC	MISS WEI HWEI HONG [DIR/CEO]	100	9,878	6.775
25 Jul 2022 - 25 Jul 2022	MAYBANK	PERMODALAN NASIONAL BERHAD [SSH]	-2,925	831,663	6.948	28 Jul 2022 - 28 Jul 2022 28 Jul 2022 - 28 Jul 2022	RESINTC RESINTC	MR TEH LENG KANG [SSH] MISS WEI HWEI HONG [SSH]	100	9,878 9,878	6.775 6.775
22 Jul 2022 - 22 Jul 2022	MAYBANK	EMPLOYEES PROVIDENT FUND BOARD [SSH]	-2,493	1,623,388	13.562	28 Jul 2022 - 28 Jul 2022	RESINTC	MR TEH LENG KANG [DIR/CEO]	100	9,878	6.775
22 Jul 2022 - 22 Jul 2022	MAYBANK	AMANAHRAYA TRUSTEES BERHAD - AMANAH SAHAM BUMIPUTERA [SSH]	663	3,990,290	33.336	27 Jul 2022 - 27 Jul 2022	RHBBANK	KUMPULAN WANG PERSARAAN (DIPERBADANKAN) [SSH]	-201	225,391	5.351
21 Jul 2022 - 21 Jul 2022	MAYBANK	EMPLOYEES PROVIDENT FUND BOARD [SSH]	-3,000	1,625,882	13.583	25 Jul 2022 - 25 Jul 2022	RHBBANK	EMPLOYEES PROVIDENT FUND BOARD [SSH]	-1,451	1,789,917	42.495
20 Jul 2022 - 20 Jul 2022	MAYBANK	EMPLOYEES PROVIDENT FUND BOARD [SSH]	-501	1,628,882	13.608	26 Jul 2022 - 26 Jul 2022 22 Jul 2022 - 22 Jul 2022	RHBBANK	KUMPULAN WANG PERSARAAN (DIPERBADANKAN) [SSH]  EMPLOYEES PROVIDENT FUND BOARD [SSH]	-226 -1,500	225,592 1,791,368	5.356 42.529
27 Jul 2022 - 27 Jul 2022	MBMR	LEMBAGA TABUNG HAJI [SSH]	-9 36	19,920	5.096 9.943	25 Jul 2022 - 25 Jul 2022	RHBBANK	KUMPULAN WANG PERSARAAN (DIPERBADANKAN) [SSH]	-300	225,818	5.361
25 Jul 2022 - 25 Jul 2022 26 Jul 2022 - 26 Jul 2022	MBMR MBMR	EMPLOYEES PROVIDENT FUND BOARD [SSH]  LEMBAGA TABUNG HAJI [SSH]	-88	38,867 19,930	5.099	21 Jul 2022 - 21 Jul 2022	RHBBANK	EMPLOYEES PROVIDENT FUND BOARD [SSH]	-1,356	1,792,868	42.565
21 Jul 2022 - 21 Jul 2022	MBMR	EMPLOYEES PROVIDENT FUND BOARD [SSH]	-304	38,831	9.934	22 Jul 2022 - 22 Jul 2022	RHBBANK	KUMPULAN WANG PERSARAAN (DIPERBADANKAN) [SSH]	304	226,118	5.368
26 Jul 2022 - 26 Jul 2022	МІ	EMPLOYEES PROVIDENT FUND BOARD [SSH]	-295	45,567	5.086	19 Jul 2022 - 20 Jul 2022	RL RL	DATO' WAN HASSAN BIN MOHD JAMIL [DIR/CEO]	-242 -242	89,794	30.916 30.916
25 Jul 2022 - 25 Jul 2022	MI	EMPLOYEES PROVIDENT FUND BOARD [SSH]	79	45,862	5.118	19 Jul 2022 - 20 Jul 2022 19 Jul 2022 - 20 Jul 2022	RL-WA	DATO' WAN HASSAN BIN MOHD JAMIL [SSH] DATO' WAN HASSAN BIN MOHD JAMIL [DIR/CEO]	-242 -51	9,164	12.862
22 Jul 2022 - 22 Jul 2022 21 Jul 2022 - 21 Jul 2022	МІ	EMPLOYEES PROVIDENT FUND BOARD [SSH]  EMPLOYEES PROVIDENT FUND BOARD [SSH]	121 81	45,782 45,661	5.11	26 Jul 2022 - 26 Jul 2022	SAPIND	MR KOK KOK HOOI [SSH]	2	5,169	7.102
20 Jul 2022 - 20 Jul 2022	МІ	EMPLOYEES PROVIDENT FUND BOARD [SSH]	-222	45,580	5.087	25 Jul 2022 - 25 Jul 2022	SAPIND	MR KOH KOK HOOI [SSH]	31	5,167	7.099
27 Jul 2022 - 27 Jul 2022	MISC	KUMPULAN WANG PERSARAAN (DIPERBADANKAN) (KWAP)	1,000	238,212	5.34	27 Jul 2022 - 27 Jul 2022	SAPNRG	AMANAHRAYA TRUSTEES BERHAD - AMANAH SAHAM BUMIPUTERA [SSH]	99,333	4,615,096	28.88
26 Jul 2022 - 26 Jul 2022	MISC	KUMPULAN WANG PERSARAAN (DIPERBADANKAN) (KWAP)	500	237,212	5.32	25 Jul 2022 - 25 Jul 2022	SEALINK	MR YONG KIAM SAM [DIR/CEO]	500	223,180	44.636
		[SSH]				25 Jul 2022 - 25 Jul 2022	SEALINK	MR YONG FOH CHOI [SSH]	500	223,180	44.63
21 Jul 2022 - 21 Jul 2022 22 Jul 2022 - 22 Jul 2022	MSNIAGA MTRONIC	SHAPADU CAPITAL SDN. BHD. [SSH]  CITA REALITI SDN BHD [SSH]	5 7,000	16,244 314,719	26.892	25 Jul 2022 - 25 Jul 2022 27 Jul 2022 - 27 Jul 2022	SEALINK SEM	MR YONG KIAM SAM [SSH]  TAN SRI DATO' SERI VINCENT TAN CHEE YIOUN [SSH]	500 8,500	68,382 462,864	44.636 41.095
28 Jul 2022 - 28 Jul 2022	MYEG	KUMPULAN WANG PERSARAAN (DIPERBADANKAN) [SSH]	1,400	523,595	7.09	27 Jul 2022 - 27 Jul 2022	SEM	BERJAYA CORPORATION BERHAD [SSH]	8,500	104,568	9.284
27 Jul 2022 - 27 Jul 2022	MYEG	KUMPULAN WANG PERSARAAN (DIPERBADANKAN) [SSH]	-4,339	522,195	7.071	27 Jul 2022 - 27 Jul 2022	SEM	BERJAYA GROUP BERHAD [SSH]	3,500	85,658	7.605
25 Jul 2022 - 25 Jul 2022	MYEG	EMPLOYEES PROVIDENT FUND BOARD [SSH]	5,650	424,819	5.752	27 Jul 2022 - 27 Jul 2022	SEM	JUARA SEJATI SDN BHD [SSH]	3,500	82,458	7.321
25 Jul 2022 - 25 Jul 2022 25 Jul 2022 - 27 Jul 2022	MYEG NCT	ASIA INTERNET HOLDINGS SDN. BHD. [SSH]  DATO' SRI YAP NGAN CHOY [DIR/CEO]	-15,000 3,731	1,386,974 601,092	18.78 56.454	27 Jul 2022 - 27 Jul 2022	SEM	BERJAYA LAND BERHAD [SSH]	3,500	65,408	5.807
25 Jul 2022 - 27 Jul 2022 25 Jul 2022 - 27 Jul 2022	NCT	DATO' SRI YAP NGAN CHOY [DIR/CEO]  DATO' SRI YAP NGAN CHOY [SSH]	3,731	601,092	56.454	27 Jul 2022 - 27 Jul 2022	SIME	AMANAHRAYA TRUSTEES BERHAD - AMANAH SAHAM BUMIPUTERA [SSH]	7,345	2,755,000	40.456
25 Jul 2022 - 27 Jul 2022	NCT	DATO' YAP FOOK CHOY [SSH]	3,731	599,172	56.274	26 Jul 2022 - 26 Jul 2022	SIME	EMPLOYEES PROVIDENT FUND BOARD [SSH]	3,000	638,964	9.383
25 Jul 2022 - 27 Jul 2022	NCT	DATO' YAP FOOK CHOY [DIR/CEO]	3,731	599,172	56.274	26 Jul 2022 - 26 Jul 2022	SIME	AMANAHRAYA TRUSTEES BERHAD - AMANAH SAHAM BUMIPUTERA [SSH]	2,470	2,747,655	40.348
25 Jul 2022 - 27 Jul 2022	NCT	YBG YAP CONSOLIDATED SDN. BHD. [SSH]	3,731	594,385	55.824	25 Jul 2022 - 25 Jul 2022	SIME	EMPLOYEES PROVIDENT FUND BOARD [SSH]	3,939	635,964	9.339
21 Jul 2022 - 22 Jul 2022 21 Jul 2022 - 22 Jul 2022	NCT	DATO' SRI YAP NGAN CHOY [DIR/CEO]  DATO' SRI YAP NGAN CHOY [SSH]	2,875 2,875	597,360 597,360	56.103 56.103	26 Jul 2022 - 26 Jul 2022	SIME	KUMPULAN WANG PERSARAAN (DIPERBADANKAN) [SSH]	-1,701	518,678	7.617
21 Jul 2022 - 22 Jul 2022	NCT	DATO YAP FOOK CHOY [SSH]	2,875	595,441	55.923	25 Jul 2022 - 25 Jul 2022	SIME	AMANAHRAYA TRUSTEES BERHAD - AMANAH SAHAM BUMIPUTERA [SSH]	1,584	2,745,186	40.312
21 Jul 2022 - 22 Jul 2022	NCT	DATO' YAP FOOK CHOY [DIR/CEO]	2,875	595,441	55.923	22 Jul 2022 - 22 Jul 2022	SIME	EMPLOYEES PROVIDENT FUND BOARD [SSH]	2,074	632,025	9.281
21 Jul 2022 - 22 Jul 2022	NCT	YBG YAP CONSOLIDATED SDN. BHD. [SSH]	2,875	590,654	55.473	21 Jul 2022 - 21 Jul 2022	SIME	EMPLOYEES PROVIDENT FUND BOARD [SSH]  AMANAHRAYA TRUSTEES BERHAD - AMANAH SAHAM	3,000	629,951	9.25
22 Jul 2022 - 22 Jul 2022 25 Jul 2022 - 25 Jul 2022	NESTCON NESTLE	MR NOR AZZAM BIN ABDUL JALIL [DIR/CEO]  EMPLOYEES PROVIDENT FUND BOARD [SSH]	-25 -0.1	175 21,645	9.23	22 Jul 2022 - 22 Jul 2022	SIIVIE	BUMIPUTERA [SSH]	1,366	2,743,602	40.288
21 Jul 2022 - 21 Jul 2022	NESTLE	EMPLOYEES PROVIDENT FUND BOARD [SSH]	-35	21,726	9.265	20 Jul 2022 - 20 Jul 2022	SIME	AMANAHRAYA TRUSTEES BERHAD - AMANAH SAHAM BUMIPUTERA [SSH]	2,063	2,742,236	40.268
20 Jul 2022 - 20 Jul 2022	NESTLE	EMPLOYEES PROVIDENT FUND BOARD [SSH]	-9	21,761	9.28	19 Jul 2022 - 20 Jul 2022	SIME	EMPLOYEES PROVIDENT FUND BOARD [SSH]	8,000	626,951	9.206
25 Jul 2022 - 25 Jul 2022	NGGB	DATO' GAN KONG HIOK [SSH]	3,800	158,527	20.592	27 Jul 2022 - 27 Jul 2022	SIMEPLT	KUMPULAN WANG PERSARAAN (DIPERBADANKAN) [SSH]	-100	457,679	6.618



Notice Period is 24 July 2022 - 30 July 2022						
Effective Change Date Stock Name		Buyer/ Seller Name [Classification]	Bought / (Sold) ['000]	No. of Shares After Trade ['000]		
			Total	Total	% Held	
26 Jul 2022 - 26 Jul 2022	SIMEPLT	KUMPULAN WANG PERSARAAN (DIPERBADANKAN) [SSH]	-661	457,779	6.62	
28 Jul 2022 - 28 Jul 2022	SKPRES	KUMPULAN WANG PERSARAAN (DIPERBADANKAN) [SSH]	-329	139,096	8.903	
27 Jul 2022 - 27 Jul 2022	SKPRES	KUMPULAN WANG PERSARAAN (DIPERBADANKAN) [SSH]	-196	139,426	8.924	
26 Jul 2022 - 26 Jul 2022	SKPRES	KUMPULAN WANG PERSARAAN (DIPERBADANKAN) [SSH]	76	139,622	8.936	
25 Jul 2022 - 26 Jul 2022	SMILE	DATO DR. WONG RUEN YUAN [DIR/CEO]	350	134,556	53.735	
25 Jul 2022 - 26 Jul 2022	SMILE	DATO DR. WONG RUEN YUAN [SSH]	350	134,556	53.735	
25 Jul 2022 - 26 Jul 2022	SMILE	DATIN WONG CHIEN YUE [SSH]	350	134,041	53.449	
25 Jul 2022 - 26 Jul 2022	SMILE	DATIN WONG CHIEN YUE [DIR/CEO]	350	133,841	53.449	
25 Jul 2022 - 25 Jul 2022	SMILE	SMILE-LINK RESOURCES (M) SDN BHD [SSH]	100	116,234	46.419	
20 Jul 2022 - 20 Jul 2022	SOLUTN	ENCIK MOHD SHAHRIN BIN SAPARIN @ ABD RAHMAN [DIR/ CEO]	-100	1,104	0.251	
20 Jul 2022 - 22 Jul 2022	STRAITS	RITHAUDDIN HUSSEIN JAMALATIFF BIN JAMALUDDIN [SSH]	1,056	70,181	7.704	
21 Apr 2022 - 10 May 2022	SWSCAP	DR LOH YEE FEEI [DIR/CEO]	400	1,405	0.664	
26 Jul 2022 - 26 Jul 2022	TAANN	DATUK AMAR ABDUL HAMED BIN HAJI SEPAWI [SSH]	20	150,047	34.066	
26 Jul 2022 - 26 Jul 2022	TAANN	DATUK AMAR ABDUL HAMED BIN HAJI SEPAWI [DIR/CEO]	20	150,047	34.066	
25 Jul 2022 - 25 Jul 2022	TAANN	DATUK AMAR ABDUL HAMED BIN HAJI SEPAWI [SSH]	20	150,027	34.061	
25 Jul 2022 - 25 Jul 2022	TAANN	DATUK AMAR ABDUL HAMED BIN HAJI SEPAWI [DIR/CEO]	20	150,027	34.061	
22 Jul 2022 - 22 Jul 2022	TAANN	DATUK AMAR ABDUL HAMED BIN HAJI SEPAWI [DIR/CEO]	50	150,007	34.057	
22 Jul 2022 - 22 Jul 2022	TAANN	DATUK AMAR ABDUL HAMED BIN HAJI SEPAWI [SSH]	50	150,007	34.057	
26 Jul 2022 - 26 Jul 2022	TAKAFUL	EMPLOYEES PROVIDENT FUND BOARD [SSH]	282	95,915	11.455	
25 Jul 2022 - 25 Jul 2022	TAKAFUL	EMPLOYEES PROVIDENT FUND BOARD [SSH]	34	95,634	11.422	
22 Jul 2022 - 22 Jul 2022	TAKAFUL	EMPLOYEES PROVIDENT FUND BOARD [SSH]	11	95,600	11.418	
21 Jul 2022 - 21 Jul 2022	TAKAFUL	EMPLOYEES PROVIDENT FUND BOARD [SSH]	20	95,589	11.416	
20 Jul 2022 - 20 Jul 2022	TAKAFUL	EMPLOYEES PROVIDENT FUND BOARD [SSH]	236	95,569	11.414	
27 Jul 2022 - 27 Jul 2022	TALIWRK	LEMBAGA TABUNG HAJI [SSH]	-10	156,440	7.761	
26 Jul 2022 - 26 Jul 2022	TIMECOM	EMPLOYEES PROVIDENT FUND BOARD [SSH]	-122	192,811	10.498	
27 Jul 2022 - 27 Jul 2022	TIMECOM	KUMPULAN WANG PERSARAAN (DIPERBADANKAN) ("KWAP") [SSH]	-126	97,709	5.32	
22 Jul 2022 - 22 Jul 2022	TIMECOM	EMPLOYEES PROVIDENT FUND BOARD [SSH]	-21	192,932	10.516	
25 Jul 2022 - 25 Jul 2022	TIMECOM	KUMPULAN WANG PERSARAAN (DIPERBADANKAN) ("KWAP") [SSH]	-138	97,834	5.332	
21 Jul 2022 - 21 Jul 2022	TIMECOM	EMPLOYEES PROVIDENT FUND BOARD [SSH]	-182	192,954	10.517	
22 Jul 2022 - 22 Jul 2022	TIMECOM	KUMPULAN WANG PERSARAAN (DIPERBADANKAN) ("KWAP") [SSH]	-82	97,972	5.366	
20 Jul 2022 - 20 Jul 2022	TIMECOM	EMPLOYEES PROVIDENT FUND BOARD [SSH]	-170	193,136	10.579	
28 Jul 2022 - 28 Jul 2022	ТМ	KUMPULAN WANG PERSARAAN (DIPERBADANKAN) [SSH]	-141	399,168	10.578	
26 Jul 2022 - 26 Jul 2022	ТМ	EMPLOYEE PROVIDENT FUND BOARD (EPF BOARD) [SSH]	16	717,188	19.005	
27 Jul 2022 - 27 Jul 2022	TM	KUMPULAN WANG PERSARAAN (DIPERBADANKAN) [SSH]	166	399,309	10.581	
25 Jul 2022 - 25 Jul 2022	TM	EMPLOYEE PROVIDENT FUND BOARD (EPF BOARD) [SSH]	680	717,172	19.004	
26 Jul 2022 - 26 Jul 2022	ТМ	KUMPULAN WANG PERSARAAN (DIPERBADANKAN) [SSH]	778	399,143	10.577	
22 Jul 2022 - 22 Jul 2022	ТМ	EMPLOYEE PROVIDENT FUND BOARD (EPF BOARD) [SSH]	310	716,492	18.986	
25 Jul 2022 - 25 Jul 2022	ТМ	KUMPULAN WANG PERSARAAN (DIPERBADANKAN) [SSH]	25	398,365	10.557	
20 Jul 2022 - 20 Jul 2022	ТМ	EMPLOYEE PROVIDENT FUND BOARD (EPF BOARD) [SSH]	430	716,182	18.978	
29 Jul 2022 - 29 Jul 2022	TOCEAN	MICROPLUS ELITE SDN. BHD. [SSH]	-3,000	9,000	13.825	
29 Jul 2022 - 29 Jul 2022	TOCEAN	TAN SRI DATO' SURIN UPATKOON [SSH]	-3,000	9,000	13.825	
29 Jul 2022 - 29 Jul 2022	TSH	TAN AIK PEN [DIR/CEO]	500	286,149	20.733	
28 Jul 2022 - 28 Jul 2022	TSH	TAN AIK PEN [SSH]	500	285,649	20.697	
28 Jul 2022 - 28 Jul 2022	TSH	TAN AIK PEN [DIR/CEO]	500	285,649	20.697	
27 Jul 2022 - 27 Jul 2022	TSH	TAN AIK PEN [SSH]	500	285,149	20.66	
27 Jul 2022 - 27 Jul 2022	TSH	TAN AIK PEN [DIR/CEO]	500	285,149	20.66	
26 Jul 2022 - 26 Jul 2022	TSH	TAN AIK PEN [SSH]	500	284,649	20.624	
26 Jul 2022 - 26 Jul 2022	TSH	TAN AIK PEN [DIR/CEO]	500	284,649	20.624	
			300		20.027	

Notice Period is 24 July 2	022 – 30 July	/ 2022			
Effective Change Date	Stock Name	Buyer/ Seller Name [Classification]	Bought No. of Sh /(Sold) After Tra ['000] ['000]		rade 0]
			Total	Total	% Held
25 Jul 2022 - 25 Jul 2022 TSH		TAN AIK PEN [SSH]	500	284,149	20.588
25 Jul 2022 - 25 Jul 2022	TSH	TAN AIK PEN [DIR/CEO]	500	284,149	20.588
22 Jul 2022 - 22 Jul 2022	TSH	TAN AIK PEN [SSH]	500	283,649	20.552
26 Jul 2022 - 27 Jul 2022	TWL	DATO' TAN WEI LIAN [SSH]	27,807	1,010,616	27.093
26 Jul 2022 - 27 Jul 2022	TWL	TWL CAPITAL BERHAD [SSH]	27,807	1,010,616	27.093
26 Jul 2022 - 27 Jul 2022	TWL	MISS TAN LEE CHIN [DIR/CEO]	27,807	1,010,616	27.093
26 Jul 2022 - 27 Jul 2022	TWL	DATO' TAN WEI LIAN [DIR/CEO]	27,807	1,010,616	27.093
26 Jul 2022 - 27 Jul 2022	TWL	MISS TAN LEE CHIN [SSH]	27,807	1,010,616	27.093
26 Jul 2022 - 27 Jul 2022	TWL	DATIN SEK CHIAN NEE [SSH]	27,807	1,010,616	27.093
26 Jul 2022 - 27 Jul 2022	TWL	DATIN SEK CHIAN NEE [DIR/CEO]	27,807	1,010,616	27.093
30 Jun 2022 - 07 Jul 2022	UMCCA	DATO' SRI TEE LIP SIN [DIR/CEO]	250	48,993	23.356
30 Jun 2022 - 07 Jul 2022	UMCCA	MR TEE CHENG HUA [DIR/CEO]	250	43,230	20.609
25 Jul 2022 - 26 Jul 2022	UMCCA	DATO' SRI TEE LIP SIN [DIR/CEO]	30	48,743	23.237
25 Jul 2022 - 26 Jul 2022	UMCCA	MR TEE CHENG HUA [DIR/CEO]	30	42,980	20.49
21 Jul 2022 - 21 Jul 2022	UMCCA	DATO' SRI TEE LIP SIN [DIR/CEO]	22	48,712	23.222
21 Jul 2022 - 21 Jul 2022	UMCCA	MR TEE CHENG HUA [DIR/CEO]	22	42,950	20.475
21 Jul 2022 - 21 Jul 2022	UMW	AMANAHRAYA TRUSTEES BERHAD-AMANAH SAHAM BUMI- PUTERA [SSH]	-8,500	496,763	42.74
20 Jul 2022 - 20 Jul 2022	UTDPLT	EMPLOYEES PROVIDENT FUND BOARD [SSH]	13	38,541	9.292
25 Jul 2022 - 26 Jul 2022	VERSATL	LIM AH CHAI [SSH]	716	100,465	35.868
25 Jul 2022 - 26 Jul 2022	VERSATL	LIM AH CHUAN [SSH]	716	100,465	35.868
25 Jul 2022 - 26 Jul 2022	VERSATL	LIM CHOU BU [SSH]	716	100,465	35.868
25 Jul 2022 - 26 Jul 2022	VERSATL	NSK TRADING SDN BHD [SSH]	716	100,465	35.868
21 Jul 2022 - 22 Jul 2022	VERSATL	LIM AH CHAI [SSH]	585	99,749	35.612
21 Jul 2022 - 22 Jul 2022	VERSATL	LIM CHOU BU [SSH]	585	99,749	35.612
21 Jul 2022 - 22 Jul 2022	VERSATL	LIM AH CHUAN [SSH]	585	99,749	35.612
21 Jul 2022 - 22 Jul 2022	VERSATL	NSK TRADING SDN BHD [SSH]	585	99,749	35.612
25 Jul 2022 - 25 Jul 2022	VERTICE	MR LAW NGIA MENG [DIR/CEO]	100	2,181	0.683
28 Jul 2022 - 28 Jul 2022	VS	KUMPULAN WANG PERSARAAAN [SSH]	371	332,836	8.692
27 Jul 2022 - 27 Jul 2022	VS	KUMPULAN WANG PERSARAAAN [SSH]	280	332,464	8.683
27 Jul 2022 - 27 Jul 2022	VS	MR BEH CHERN WEI [DIR/CEO]	-118	128,699	3.361
26 Jul 2022 - 26 Jul 2022	VS	KUMPULAN WANG PERSARAAAN [SSH]	206	332,184	8.675
25 Jul 2022 - 27 Jul 2022	VS	MR BEH CHERN WEI [DIR/CEO]	-1,950	128,817	3.364
25 Jul 2022 - 25 Jul 2022	VS	KUMPULAN WANG PERSARAAAN [SSH]	468	331,979	8.67
25 Jul 2022 - 25 Jul 2022	WIDAD	TAN SRI MUHAMMAD IKMAL OPAT BIN ABDULLAH [SSH]	-4,000	1,395,956	50.716
22 Jul 2022 - 22 Jul 2022	WIDAD	TAN SRI MUHAMMAD IKMAL OPAT BIN ABDULLAH [SSH]	15,405	1,399,956	50.861
26 Jul 2022 - 26 Jul 2022	WPRTS	EMPLOYEES PROVIDENT FUND BOARD [SSH]	29	272,654	7.996
27 Jul 2022 - 27 Jul 2022	WPRTS	KUMPULAN WANG PERSARAAN (DIPERBADANKAN) [SSH]	-781	225,170	6.603
25 Jul 2022 - 25 Jul 2022	WPRTS	EMPLOYEES PROVIDENT FUND BOARD [SSH]	205	271,600	7.965
26 Jul 2022 - 26 Jul 2022	WPRTS	KUMPULAN WANG PERSARAAN (DIPERBADANKAN) [SSH]	-221	225,951	6.626
22 Jul 2022 - 22 Jul 2022	WPRTS	EMPLOYEES PROVIDENT FUND BOARD [SSH]	1,236	271,395	7.959
21 Jul 2022 - 21 Jul 2022	WPRTS	EMPLOYEES PROVIDENT FUND BOARD [SSH]	638	270,159	7.923
21 Jul 2022 - 22 Jul 2022	WTK	MR WONG KIE CHIE [SSH]	169	165,540	35.339
22 Jul 2022 - 22 Jul 2022	YINSON	EMPLOYEES PROVIDENT FUND BOARD [SSH]	1,184	483,869	16.582
21 Jul 2022 - 21 Jul 2022	YINSON	EMPLOYEES PROVIDENT FUND BOARD [SSH]	450	482,686	16.536
21 Jul 2022 - 22 Jul 2022	YINSON	MR LIM HAN WENG [DIR/CEO]	1,000	94,681	26.17
21 Jul 2022 - 22 Jul 2022	YINSON	MADAM BAH KIM LIAN [DIR/CEO]	1,000	84,006	23.218
26 Jul 2022 - 26 Jul 2022	YTLPOWR	EMPLOYEES PROVIDENT FUND BOARD [SSH]	-1,000	445,332	5.496
25 Jul 2022 - 25 Jul 2022	ZECON	DATUK HAJI ZAINAL ABIDIN BIN HAJI AHMAD [SSH]	12	63,576	43.13
25 Jul 2022 - 25 Jul 2022	ZECON	DATUK HAJI ZAINAL ABIDIN BIN HAJI AHMAD [DIR/CEO]	12	63,576	43.13

Disclaimer: The information in Insider Activity is extracted from <a href="https://www.snareinvestor.com/fundamental/insider\_trades">www.snareinvestor.com/fundamental/insider\_trades</a>. The information on this page is provided as a service to readers, it does not constitute financial advice and/or any investment recommendations. We assume no liability for damages resulting from or arising out of the use of such information. Whilst every effort is made to ensure accuracy, the information presented is not the official record of shareholder filings. Readers are advised to read the original filings on the Bursa Malaysia website at www.bursamalaysia.com



Learn how to identify Hot Stocks using Technical Analysis (TA) and Fundamental Analysis (FA)

SIGN UP
FOR Inve\$t Now
IT'S 厚尾!!!

**Click here** 

Scan me



Via email, every Friday.

Get market moving news and analyses. Regular columns include **Behind The Action** and **From The Observer** 

Leaderboard · Shariah Hot Stocks · Shariah Momentum Up Stocks · Non Shariah Hot Stocks · Up Trending Stocks · Growth Stocks · Dividend Stocks · Long Companies · Insider Activity · Investor Relations · Regional Markets









# **AEMULUS HOLDINGS BERHA**

The Board of Directors of **Aemulus Holdings Berhad** (AEMULUS) is pleased to announce that Aemulus



Corporation Sdn. Bhd., a wholly-owned subsidiary of the Company had secured new orders worth approximately RM37.9 million to be fulfilled from August 2022 until June 2026. The new secured orders are from existing customer based in Malaysia from the automotive industry for the test systems for automotive devices. The revenue from the said new orders shall be recognised progressively upon delivery of the systems. The secured orders are expected to contribute positively to earnings of the Company for the financial year ending 30 September 2022 and the subsequent financial years.



# **AFFIN BANK BERHAD**

On behalf of the Board of Affin Bank Berhad (AFFIN), Affin Hwang IB wishes to announce that the Divestment has been completed on 29 July 2022 following the receipt of Affin Hwang IB's share of the Agreed Pre-Closing Dividend of RM63 million which was received over 2 installments on 9 May 2022 and 25 July 2022 and payment of RM1,354.5 million by the Purchaser to Affin Hwang IB on 29 July 2022, being RM1,417.5 million in aggregate. Following the completion of the Divestment, Affin Hwang Asset Management Berhad shall cease to be a subsidiary of Affin Hwang IB.







# **HEINEKEN MALAYSIA BERHAD**

The Board wishes to inform that Heineken Malaysia Berhad (HEIM) has scheduled to release its financial report for the second quarter and six months ended 30 June 2022 on Friday, 12 August 2022.

The Company benefitted from the recovery in Asia Pacific and the on-trade in Europe as consumers returned to the bars, with demand resilient until now despite mounting inflationary pressures on consumers' disposable income. Their business performed well in the first half of 2022 and grew ahead of the industry in more than half of our markets and the Heineken® brand again showed strong momentum, boosted by stepped up brand support.

In Malaysia, beer volume increased organically in the high-thirties, primarily driven by a strong activation of the year of the Tiger in the first quarter and the lifting of restrictions and on-trade reopening in the second quarter. Premium outperformed our broader portfolio, led by Heineken® and Edelweiss. Revenue management, premiumisation and positive channel mix effects contributed to a strong revenue performance.

Disclaimer:



# **KEJURUTERAAN ASASTERA BERHAD**

Kejuruteraan Asastera Berhad (KAB) is eyeing higher revenue contributions from its sustainable

energy solutions segment, after successfully completing the acquisition of its first mini hydro power plant in North Sumatera, Indonesia. The concession for the Kombih III mini hydro power plant is expected to generate at least RM270 million revenue for the Group over the concession period of 20 years. Kejuruteraan Asastera Berhad announced today that its wholly owned subsidiary KAB Energy Holdings Sdn Bhd had entered into a Share Sale Agreement with Sarawak Cable Berhad to acquire the entire issued share capital of the latter's subsidiary PT Inpola Mitra Elektrindo for RM10,000 purchase consideration.



# SARAWAK **CONSOLIDATED INDUSTRIES BERHAD**

The Board of Directors of Sarawak Consolidated Industries Berhad (SCIB) wishes to announce that the Company had on 3 August 2022 entered into a Memorandum of Understanding with PT Semesta Noor Berkarya and PT Envy Manajemen Konsultansi to establish a cooperation and collaboration in



5th Aug 2022	UNIQUE FIRE HOLDINGS BERHAD (ACE MARKET)
18th Aug 2022	AGMO HOLDINGS BERHAD (ACE MARKET)
2 Sept 2022	SNS NETWORK TECHNOLOGY BERHAD (ACE MARKET)

Disclaimer:

the Base Transceiver Station 4G Infrastructure Works project.



ShareInvestor is a technology based company with a focus on Internet media and we have operations in Malaysia, Singapore and Thailand.

We are the market leader in providing a combination of market data, analysis and news on various platforms to traders and investors.

Our websites include <u>www.shareinvestor.com</u> and <u>www.bursastation.com</u>. More information about our products and services can be found at www.shareinvestorholdings.com

We're looking for Drupal Developers who will be in charge of front-end development and backend/module development. This role requires expertise in PHP, HTML, CSS, JS, and an eye for design aesthetics. The candidates should be familiar and have a passion working with content management systems.

Interested candidates are encouraged to apply with full resume, present and expected salary and a recent photograph. Please send these to <a href="https://www.nr.my@shareinvestor.com">hr.my@shareinvestor.com</a> for processing. ShareInvestor regrets that only shortlisted candidates shall be notified.

# Drupal Developers (2 vacancies)

#### Job Responsibilities:

- Active participation in all UI / UX decisions
- Contribute actively to the continuous development and maintenance of development projects
- Enhance Drupal development quality
- Provide solutions to issues and suggestions for improvements.
- Designing and implementing new features to the system
- Ensuring optimal performance

#### **Required Skills:**

- At least 3 years of Drupal Theming and Front-End Development experience
- Proficient in PHP, HTML5/XHTML, CSS, Javascript, jQuery, AJAX, XML, Json
- Good Diploma/Degree in Computer Science/Computer Engineering.
- Experience working with Drupal's main modules, such as CTools, Views, Rules, Webform, and so on
- Ability to create custom Drupal modules
- Strong troubleshooting skills to fix bugs

#### **Benefits:**

- Career & growth opportunities
- Interesting projects
- Medical Insurance
- Incentives

# Ruby on Rails Developer (1 vacancy)

#### Job Responsibilities:

- Develop quality web-based software modules on schedule with a focus on Ruby and Ruby on Rails applications.
- Explore and utilize the latest web-based technologies.
- Document design specifications, logic concepts and module description.
- Maintain and enhance existing web-based applications.

#### **Required Skills:**

- Experience in web-based programming/scripting is essential. Candidate must be able to explain clearly technical aspects of his/her past experiences and projects.
- Passion for programming and desire to learn new languages like Go.
- Good Diploma/Degree in Computer Science/Computer Engineering.
- · Able to work well in a team and be able to follow documentation and coding standards.
- Knowledge in any of the following would be an added advantage
  - Ruby and Ruby on Rails Framework
  - Javascript and jQuery library
  - Go
  - Perl



Application Developer (C++/STL) (1 vacancy)

#### Job Responsibilities

- Deliver quality software modules on schedule.
- Document design specifications, conceptions, module description.
- Maintain and enhance existing applications.

#### Required Skills:

- Passion for programming and desire to learn.
- Good Diploma/Degree in Computer Science/Computer Engineering.
- Skills in C++ is essential.
- Experience with Visual Studio, networking stack and Golang would be an advantage.
- Proactive, resourceful and self-motivated with strong analytical skills.
- Good interpersonal, written and communication skills.
- Able to work with little supervision.

# Graphic Designer (1 vacancy)

#### Job Responsibilities

- Conceptualise and create visual artwork for inhouse publications, promotional posters, web banners, social media posts, infographics, and other marketing collaterals
- Understand creative directions and objectives
- Experienced in desktop publishing
- Meticulous with housekeeping and good organisational skills to manage design assets

#### **Required Skills**

- Diploma / Degree in Advertising/Visual Communications, Graphic Design or equivalent
- Minimum 2 years of Designer experience
- Highly proficient with Adobe CC apps (Adobe InDesign, Illustrator, Photoshop, etc) and Microsoft Office software
- Proven experience in graphic design with a strong portfolio
- Video production and web design experience will be an advantage

# Marketing **Executive** (1 vacancy)

#### **Job Responsibilities**

- Assist MarCom Manager in all marketing undertakings
- Coordinating with all relevant parties to ensure timely delivery of projects
- Manage social media assets and digital marketing campaigns
- Execution of online & on-ground events

#### Required Skills

- Graduate with Degree/Diploma in any Marketing disciplines.
- Minimum 1 year experience
- Excellent command of English and BM, both written and spoken.
- Familiar with digital platforms. (Google, Facebook, YouTube, LinkedIn, Instagram, WhatsApp and Telegram).

Interested candidates are encouraged to apply with full resume, present and expected salary and a recent photograph. Please send these to <a href="https://www.nr.my@shareinvestor.com">hr.my@shareinvestor.com</a> for processing. ShareInvestor regrets that only shortlisted candidates shall be notified.