

A Weekly e-Publication by SHAREINVESTOR.com

ISSUE

FRIDAY 26 AUGUST

2022

O3 LEADERBOARD

05 SHARIAH HOT STOCKS

- 06 COMPANY SPOTLIGHT
- O8 SHARIAH MOMENTUM UP STOCKS
- 10 NON SHARIAH HOT STOCKS
- 12 UP TRENDING STOCKS

14 GROWTH STOCKS

DEMICLEV

PR

- 16 DIVIDEND STOCKS
- 17 BROKERS' CALL
- 18 LONG COMPANIES
- 20 MARKET SENTIMENTS
- 23 REGIONAL MARKETS

24 BEHIND THE ACTION

(page 28)

Scan/Click QR to Register

Via email, every Friday

- 28 FROM THE OBSERVER
- 32 INSIDER ACTIVITY
- 35 INVESTOR RELATIONS
- 39 CAREERS AT SHAREINVESTOR



Invest with Knowledge

CORPORATE

Managing Director (Malaysia) & Publisher **Edward Stanislaus** edward@shareinvestor.com

SALES & MARKETING

Director Elizabeth Tan elizabeth.tan@shareinvestor.com

Online IR Manager Letticia Wong letticia.wong@shareinvestor.com

Advertising & Sponsorship Sales Manager Sharon Lee sharon.lee@shareinvestor.com

MARKET DATA ANALYTICS

(marketdata.my@shareinvestor.com) Account Manager Heidee Ahmad heidee.ahmad@shareinvestor.com Coordinator Watie Nordin watie.nordin@shareinvestor.com

MARKET DATA ANALYTICS

& EDITORIAL Market Data & Media Coordinator Silas Emmanuel Joseph silas.joseph@shareinvestor.com

MARKET DATA ANALYTICS & EDITORIAL

Market Data Analyst Nickson Aw nickson.aw@shareinvestor.com

MARKETING COMMUNICATIONS

Marcomm Manager Danny Ng

CREATIVE & DESIGN

Manager Asst. Manager Web Developer Andric See Ivy Yap Nurul Atiqah Aiman Jasmin Izwan Rusli

IT APPS

Project Manager Sr. Software Engineer | Software Engineer

Amir Yusoff T Mohd. Qasem Lian Kok Keong

| Ng Jin Yng

FINANCE, ADMIN & HR | Shireen Goh

Manager Sn. Accounts Executive | Jessie Ho Accounts Assistant

SHAREINVESTOR HOLDINGS

- Chairman Group CEO Group COO Group CFO
- | Patrick Daniel | Christopher Lee | Lim Dau Hee | Teo Siew May

in our dealings with others	cisions through Collective Leadership
SUCCESS through our People	Customer Satisfaction
GIVE A MAN A FISH A FOR A DAY; TEACH A I YOU FEED HIM FO	MAN TO FISH AND 🚽 🚽
ShareInvestor Malaysia Sdn. (Formerly known as SI Porta Unit No. DF2-07-03A. Level 7, Persoft Tower, 6B Persiaran Trop 47410 Petaling Jaya, Selangor D	I.com Sdn. Bhd.) icana,
Hotline : 603 7803 1791 Mobile : 011 6343 8939 Fax : 603 7803 1792	

Website : www.ShareInvestor.com.my www.ShareInvestorHoldings.com www.Facebook.com/ShareInvestorMalaysia

ADVERTISEMENT ENQUIRY

XTRA

Humanscale[®] FREEDOM HEADREST

"THE GOLD STANDARD IN OFFICE SEATING"

as voted by The New York Times



LEADERBOARD

3

www.shareinvestor.com - market data at your fingertips



ShareInvestor WebPro (www.shareinvestor.com/my) Prices > Stock Prices > Bursa > click Stocks tab

- mouse over Ranking > select Top Active > all Shariah stocks are denoted with an [S] > mouse over Column Layout > select Edit Customs > select Name > select Volume > select Last Done Price > Mouse Over Column Layout > select Custom
- mouse over Ranking > select Top Turnover > all Shariah stocks are denoted with an [S] > mouse over Column Layout > select Edit Customs > select Name > select Last Done Price > select Value > Mouse Over Column Layout > select Custom

Shariah Top Actives (as at Yesterday)

Name	Price (RM)	Volume
SERBADK [S]	0.035	1,124,386
TWL [S]	0.055	910,660
HIBISCS [S]	1.020	678,516
DNEX [S]	0.880	569,911
CNERGEN [S]	1.010	561,185
G3 [S]	0.025	460,919
JADEM [S]	0.845	410,791
TOPGLOV [S]	0.840	360,318
SFPTECH [S]	1.400	335,993
MYEG [S]	0.770	289,169

Top Gainers (over 5 Trading days as at Yesterday)

Name	Price (RM)	Change (RM)
HENGYUAN	5.810	+1.720
PETRONM	5.800	+1.090
MPI	33.000	+0.920
KHIND	3.210	+0.400
F&N	23.100	+0.380
PMBTECH	3.560	+0.300
APB	1.290	+0.280
DKSH	4.480	+0.230
DRBHCOM	1.510	+0.230
PETGAS	17.500	+0.200

Top Losers (over 5 Trading days as at Yesterday)

Name	Price (RM)	Change (RM)
KLK	21.760	-1.120
PETDAG	22.000	-1.020
NESTLE	135.200	-0.900
PANAMY	26.100	-0.900
DLADY	32.460	-0.540
SIMEPLT	4.170	-0.540
CHINTEK	8.520	-0.530
CARLSBG	23.620	-0.380
РРВ	16.780	-0.360
HAPSENG	7.270	-0.270

- mouse over Ranking > select Top Gainers (Over 5 Trading Days) > mouse over Column Layout > select Edit Customs
 select Name > select Last Done Price > select 5 Days Change > select 5 Days % Change > Mouse Over Column Layout > select Custom
- 4. mouse over Ranking > select Top Losers (Over 5 Trading Days)
- 5. mouse over Ranking > select Top % Gainers (Over 5 Trading Days)
- 6. mouse over Ranking > select Top % Losers (Over 5 Trading Days)

Name	Price (RM)	Value (RM)
PCHEM [S]	8.650	82,675,832
HIBISCS [S]	1.020	68,850,497
TM [S]	5.950	56,129,499
IHH [S]	6.370	55,595,662
CNERGEN [S]	1.010	55,296,181
HENGYUAN [S]	5.810	50,221,462
DNEX [S]	0.880	49,605,237
HARTA [S]	1.750	45,804,205
SFPTECH [S]	1.400	43,701,973
PMETAL [S]	4.890	35,355,089

Shariah Top Turnover (as at Yesterday)

Top % Gainers (over 5 Trading days as at Yesterday)

Name	Price (RM)	Change (%)
EAH	0.010	+100.00
VSOLAR	0.010	+100.00
HENGYUAN	5.810	+42.05
DGB	0.020	+33.33
MQTECH	0.040	+33.33
TALAMT	0.020	+33.33
MTRONIC	0.065	+30.00
APB	1.290	+27.72
AMLEX	0.600	+27.66
CNOUHUA	0.070	+27.27

Top % Losers	over 5 Trading days as at Y	(esterday)

Top to Locate (over a maang days do dt reaterday)					
Name	Price (RM)	Change (%)			
SERBADK	0.035	-63.16			
CLOUD	0.060	-40.00			
AT	0.010	-33.33			
CAP	0.010	-33.33			
DOLPHIN	0.025	-28.57			
GDB	0.190	-28.30			
AEM	0.015	-25.00			
PASUKGB	0.015	-25.00			
TECHNAX	0.030	-25.00			
SRIDGE	0.085	-19.05			

Disclaimer: The information on this page is provided as a service to readers. It does not constitute financial advice and/or any investment recommendations. Past performance is not indicative of future results. We assume no liability for damages resulting from or arising out of the use of such information. It would be best if you did your own research to make your personal investment decisions wisely or consult a licenced investment advisor.

FRIDAY AUG 26, 2022 Invest 4



Purnell Asia Tel.:+65.9817.3378 Email:sales.sg@purnellwatches.com @ Purnell_Official www.purnellwatches.com



SHARIAH HOT STOCKS

Price & Volume Distribution Charts (as at Yesterday)

DEFINITION: Shariah compliant stocks with Technical Analysis showing 5-days & 10-days Moving Average Price below Yesterday's Close over past 3 days and with Volume Spike.

CHART GUIDE: Volume Distribution Chart is a statistical interpretation of the current sentiment on each stock in graphical format. The highest bar categorized as >150k is likely to be traded by institutions or super dealers, while the lowest bar categorized as <15k usually represents retail investors. "Buy Up" refers to more buyers snatching up the lots queued at selling price. "Sell Down" refers to sellers selling their shares to the buying queue



A. Criteria > click Add Criteria

TA)>select BURSA>add criteria

• Technical Analysis Conditions tab select (i) Moving Average Below Close (ii) Volume Spike

ShareInvestor WebPro > Screener > Market Screener (FA &

- Fundamental Analysis Conditions tab >select (iii) Revenue
 Prices & Other Conditions tab > select (iv) Is Shariah Compliant
- **B. Conditions (Criteria Filters)** 1. Moving Average Below Close - select (MA) type (5) below close price
 - for type (3) days
- 2. Volume Spike Volume type (1) greater than type (5) days average 3. Revenue ("000) - select (more than) type (1) for the past select (1)
- financial year(s)
- Is Shariah Compliant select Yes
 Moving Average Below Close select (MA) type (10) below close price for type (3) days
- Last Done Price select (more than) type (0.3)
- 7. Moving Average Below Close select (EMA) type (5) below close price for type (3) days

Inve\$t

- > click Save Template > Create New Template type (Shariah Hot Stocks) > click Create > click Save Template as > select Shariah Hot Stocks >
- > Sort By: Select (Vol) Select (Desc)
- > Mouse over stock name > Charts > click C² Charts or Volume Distribution

Analysis

- - Technical Analysis Conditions tab select (v) Moving Average Below Close

 - Technical Analysis Conditions tab select (vii) Moving Average Below Close

HIBISCUS PETROLEUM BERHAD (5199) C² Chart dian provide



CNERGENZ BERHAD (0246)



CNERGEN (0246.MY) 25-Aug-22 4:59PM ShareInvestor 15:00 - 17:00hr SD 13:00 - 15:00hr > 150k BU Value 11:00 - 12:30hr 09:00 - 11:00hr SD ransaction 50~150k BU SD 15~50k BU SD < 15k BU 1000 1500 500 0 Number of Lots (x100 Lots)


JADE MARVEL GROUP BERHAD (7043)

C² Chart





Disclaimer: The information on this page is provided as a service to readers. It does not constitute financial advice and/or any investment recommendations. Past performance is not indicative of future





TUTORIAL VIDEO

5


COMPANY SPOTLIGHT

COMPANY BACKGROUND

YTL Corporation Berhad is a global holding company which operates through seven segments, which includes Construction, Information technology & e-commerce related business, Hotel operations, Cement and building materials industry, Management services & others, Property investment & development, and Utilities. YTL mainly generates revenue from selling electricity, water, and other goods, such as cement and real estate. The company's primary geographic areas include Malaysia, the U.K., and Singapore.



	Change: +0.005	High: 0.575			
Last (MYR): 0.570 👚	Change (%): +0.88	Low: 0.565	Remarks: s	Remarks: s 👔	
pen	0.565	Yesterday's Close	0.565		
uy Price	0.570	Sell Price	0.575		
uy Volume ('00)	8,592	Sell Volume ('00)	6,723		
umulative Volume ('00)	42,783	Cumulative Value	2,432,445		
ncial Analysis					
		Piotroski F Score		0	
Profit Growth		The company has below a			





Watch Ou

Key Statistics with Total Shareholder Returns

Excellen

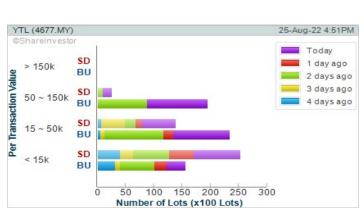
Good

Neutral





(worth RM9) Sign Up Now



Disclaimer: The information on this page is provided as a service to readers. It does not constitute financial advice and/or any investment recommendations. Past performance is not indicative of future results. We assume no liability for damages resulting from or arising out of the use of such information. It would be best if you did your own research to make your personal investment decisions wisely or consult a licenced investment advisor.



SOLDEN OPPORTUNIE For the 28% Calebrack

Earn up to 28% Cashbac BY TRADING CME GROUP PRODUCTS

TRADE NOW

*Terms & Conditions apply

Kenanga Futures Sdn Bhd 199501024398 (353603-X)

Level 6, Kenanga Tower, 237 Jalan Tun Razak, 50400 Kuala Lumpur, Malaysia. T: +603 2172 3860 E: futures @kenanga.com.my W: www.kenangafutures.com.my

Disclaimer:

Listed derivatives products are based on highly leveraged margin trading. These contracts carry a very high degree of risk and trading such instruments may expose investors to substantial losses as well as gains. The price of the products offered may fluctuate higher or lower, and under circumstances an investor may sustain total loss of their investment. As investor should make an appraisal of the risks involved in investing these products and should consult their own legal, financial, tax, accounting and other professional advisors, to ensure that any decision made is suitable with regards to the investor's circumstances and financial positions. This document has been prepared solely for marketing purposes and for the use of the recipient.

SHARIAH MOMENTUM UP STOCKS

FRIDAY AUG 26, 2022

Price & Volume Distribution Charts (as at Yesterday)

DEFINITION: Shariah compliant stocks with Technical Analysis showing Bullish Momentum and Price Uptrend. The share price closed at the highest price yesterday. The typical price was higher than the previous day's typical price.

CHART GUIDE: Volume Distribution Chart is a statistical interpretation of the current sentiment on each stock in graphical format. The highest bar categorized as >150k is likely to be traded by institutions or super dealers, while the lowest bar categorized as <15k usually represents retail investors. "Buy Up" refers to more buyers snatching up the lots queued at selling price. "Sell Down" refers to sellers selling their shares to the buying queue.



ShareInvestor WebPro > Screener > Market Screener (FA & TA)>select BURSA>add criteria A. Criteria

- > click Add Criteria
 Fundamental Analysis Conditions tab >select (i) Revenue
 Technical Analysis Conditions tab select (ii) Average Volume
 Prices & Other Conditions tab > select (iii) Last Done Price
 Prices & Other Conditions tab > select (iv) Is Shariah Compliant
- Prices & Other Conditions tab > select (iv) Is Shariah Compliar
 Technical Analysis Conditions tab select (v) RSI Overbought
 Technical Analysis Conditions tab select (vi) Moving Average
- Below Close • Technical Analysis Conditions tab select (vii) CCI Overbought

B. Conditions (Criteria Filters)

- 1. Revenue ("000) select (more than) type (1) for the past select (1) financial year(s) $% \left(\frac{1}{2}\right) =0$
- Average Volume type (1) days average volume greater than type (10000) lots
- 3. Last Done Price select (more than) type (0.3)
- 4. Is Shariah Compliant select Yes 5. RSI Overbought – select RSI 1 above 99 for 1 days
- Moving Average Below Close select (MA) type (10) below close price for type (1) days
- 7. CCI Overbought select CCI (2) above (0) for (1) days
- > click Save Template > Create New Template type

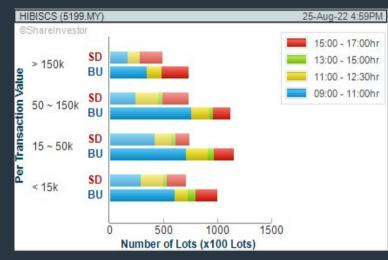
Inves

- (Shariah Momentum Up Stocks) > click Create > click Save Template as > select Shariah Momentum
- Up Stocks > click Save > click Screen Now (may take a few minutes)
- Sort By: Select (Vol) Select (Desc) Mouse over stock name > Charts > click C² Charts tab
- or Volume Distribution

Analysis

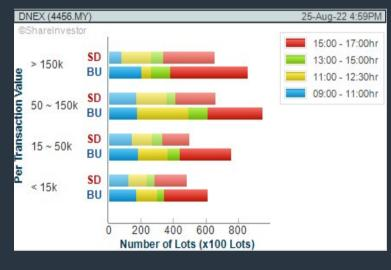
HIBISCUS PETROLEUM BERHAD (5199) C² Chart





DAGANG NEXCHANGE BERHAD (4456) C² Chart





CNERGENZ BERHAD (0246) C² Chart





Disclaimer: The information on this page is provided as a service to readers. It does not constitute financial advice and/or any investment recommendations. Past performance is not indicative of future results. We assume no liability for damages resulting from or arising out of the use of such information. It would be best if you did your own research to make your personal investment decisions wisely or consult a licenced investment advisor

Analysis

Analysis

Technical Analysis

8



SHARE INVESTOR WEBPRE

<section-header><section-header>

22 August 2022 – 30 September 2022

ENJOY

when you Subscribe, Renew or Extend

Coupon Code MYMERDEKA22

SUBSCRIBE NOW

Valid for 12 months subscriptions only

NON SHARIAH HOT STOCK

FRIDAY AUG 26, 2022

Price & Volume Distribution Charts (as at Yesterday)

DEFINITION: Stocks with Technical Analysis showing 5-days & 10-days Moving Average Price below Close over past 1 days and with Volume Spike

CHART GUIDE: Volume Distribution Chart is a statistical interpretation of the current sentiment on each stock in graphical format. The highest bar categorized as >150k is likely to be traded by institutions or super dealers, while the lowest bar categorized as <15k usually represents retail investors. "Buy Up" refers to more buyers snatching up the lots queued at selling price. "Sell Down" refers to sellers selling their shares to the buying queue.



select BURSA > add criteria A. Criteria

> click Add Criteria

 Technical Analysis Conditions tab select (i) Moving Average Below Close (ii) Volume Spike • Fundamental Ánalysis Conditions tab >select (iii) Revenue Prices & Other Conditions tab > select (iv) Is Shariah Compliant Technical Analysis Conditions tab select (v) Moving Average Below Close • Prices & Other Conditions tab > select (vi) Last Done Price

ShareInvestor WebPro > Screener > Market Screener (FA & TA) >

 Technical Analysis Conditions tab select (vii) Moving Average Below Close

B. Conditions (Criteria Filters)

- . Moving Average Below Close select (MA) type (5) below close price for type (3) days 2. Volume Spike - Volume type (1) greater than type (5) days average
- 3. Revenue ("000) select (more than) type (1) for the past select (1) financial year(s)
- 4. Is Shariah Compliant select NO 5. Moving Average Below Close - select (MA) type (10) below close
- 6. Last Done Price select (more than) type (0.3) 7. Moving Average Below Close select (EMA) type (5) below close
- price for type (1) days

ransaction Value

Per

> click Save Template > Create New Template type (Non-Shariah Hot Stocks) > click Create

Invest |10

Technical Analysis

- click Save Template as > select Non-Shariah Hot Stocks > click Save > click Screen Now (may take a few minutes)
- Sort By: Select (Vol) Select (Desc)
- Mouse over stock name > Charts > click C² Charts tab or Volume Distribution

Analysis

Analysis

YTL CORPORATION BERHAD (4677)





YINSON HOLDINGS BERHAD (7293) C² Chart







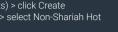


Number of Lots (x100 Lots)

Disclaimer: The information on this page is provided as a service to readers. It does not constitute financial advice and/or any investment recommendations. Past performance is not indicative of future

YINSON (7293.MY) 25-Aug-22 4:50PM ShareInvestor Today SD 1 day ago > 150k BU 2 days ago 3 days ago SD 50~150k 4 days ago BU SD 15~50k BU SD < 15k

BU 50 100 150 200 250 0 Number of Lots (x100 Lots)









Color is the essence of light, and light is the essence of life.

Felipe Pantone



Archibald Anniversary Limited Edition

Pelle Frau[®] Impact Less leather



X-TRA FURNITURE SDN BHD

The Gardens Mall, Mid Valley City, Lot S-236 & 237, 2nd floor, Lingkaran Syed Putra, 59200 Kuala Lumpur +603 2282 9088 | living@xtrafurniture.com www.xtrafurniture.com



Archibald | designed by Jean-Marie Massaud

UP TRENDING STOCKS

FRIDAY AUG 26, 2022 Invest | 12

Price & Volume Distribution Charts (Over 5 trading days as at Yesterday)

DEFINITION: Stocks with Technical Analysis showing Bullish Momentum and Price Uptrend

CHART GUIDE: Volume Distribution Chart is a statistical interpretation of the current sentiment on each stock in graphical format. The highest bar categorized as >150k is likely to be traded by institutions or super dealers, while the lowest bar categorized as <15k usually represents retail investors. "Buy Up" refers to more buyers snatching up the lots queued at selling price. "Sell Down" refers to sellers selling their shares to the buying queue.



ShareInvestor WebPro > Screener > Market Screener (FA & TA) > select BURSA > add criteria A. Criteria > click Add Criteria

Fundamental Analysis Conditions tab >select (i) Revenue
Technical Analysis Conditions tab select (ii) Moving Average Below Close
Technical Analysis Conditions tab select (iii) Average Volume
Prices & Other Conditions tab > select (iv) Last Done Price
Technical Analysis Conditions tab select (v) Moving Average Below Close
Technical Analysis Conditions tab select (v) Moving Average

Lechnical Analysis Conditions tab select (v) Moving Average
Bullish Crossover

B. Conditions 1. Revenue - select (more than) type (1) for the past select (1) financial year(s) 2. Maximum Alagona Palaw Class - select (114) type (20) below class

- Moving Average Below Close select (MA) type (20) below close price for type (1) days
 Average Volume - type (5) days average volume type (10000) lots
- Last Done Price select (more than) type (0.3)
 Moving Average Below Close select (MA) type (10) below close price for type (1) days

 6. Moving Average Bullish Crossover - select (MA) type (5) crossed above select (MA) type (10) > click Save Template > Create New Template type (Non-Shariah Up-Trending Stocks) > click Create Click Save Template As > select Non-Shariah Up Trending Stocks > click Save

Technical Analysis

> click Screen Now (may take a few minutes) Sort By: Select (Vol) Select (Desc)

Mouse over stock name > Charts > click C² Charts tab or Volume Distribution

Analysis

Analysis

JADE MARVEL GROUP BERHAD (7043) C² Chart



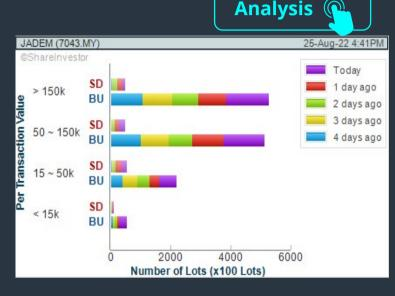
FOUNDPAC GROUP BERHAD (5277)

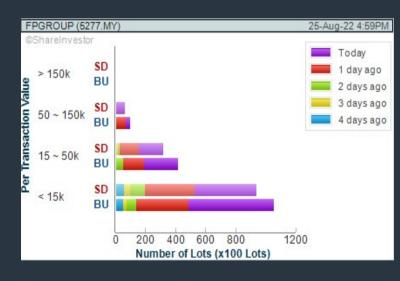
C² Chart



EG INDUSTRIES BERHAD (8907) C² Chart









Disclaimer: The information on this page is provided as a service to readers. It does not constitute financial advice and/or any investment recommendations. Past performance is not indicative of future results. We assume no liability for damages resulting from or arising out of the use of such information. It would be best if you did your own research to make your personal investment decisions wisely or consult a licenced investment advisor.

SHARE INVESTOR STATION

<text>

22 August 2022 – 30 September 2022

OFF

when you Subscribe, Renew or Extend

Coupon Code MYMERDEKA22

ENJOY



Valid for 12 months subscriptions only

<u>GROWTH STOCKS</u>

A.Criteria

Price & Total Shareholder Return (as at Yesterday)

DEFINITION: Company revenue is growing and making good quality of earnings with positive Free Cash Flow.

CHART GUIDE: Total Shareholder Return (TSR) combines share price appreciation and distributions paid to show the total return to the shareholder expressed as a percentage.



ShareInvestor WebPro > Screener > Market Screener (FA & TA) > select BURSA > add criteria

- 1.Fundamental Analysis Conditions tab >select (i) Free Cash Flow,
- (ii) Revenue Growth, (iii) Gross Profit (Earnings) Margin, (iv) Quality of Earnings, (v) Total Shareholder Returns, > click Add Criteria
- 2. Fundamental Analysis Conditions tab >select (vi) Total Shareholder Returns > click Add Criteria
- **B.Conditions (Criteria Filters)**
- 1.Free Cash Flow select (more than) type (1) for the past select (1) financial year(s) 2.Revenue Growth - select (more than) type (1) for the past select (1)
- financial year(s) 3.Gross Profit (Earnings) Margin - select (more than) type (30) % for
- the past select (1) financial year(s) 4. Quality of Earnings - select (more than) type (1) for the past select
- (1) financial year(s) 5.Total Shareholder Return - select (more than) type (5) % for the
- past select (3) financial year(s) 6.Total Shareholder Return – select (more than) type (5) % for the
- past select (5) financial year(s)

> click Save Template > Create New Template type (Growth Companies) > click Create

> click Save Template as > select Growth Companies > click Save

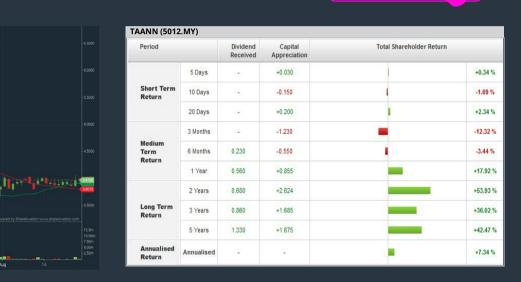
Invest |14

Fundamental Analysis

> click Screen Now (may take a few minutes) > Sort By: Select (Revenue Growth) Select (Desc) > Mouse over stock name > Factsheet > looking for **Total Shareholder Return**

Analysis





MENANG CORPORATION (M) BERHAD (1694)



INNOPRISE PLANTATIONS BERHAD (6262)





Analysis 🜘

Period		Dividend Capital Received Appreciation		Total Shareholder Return	
	5 Days	171	+0.090		+2.37 %
Short Term Return	10 Days	()	-0.010		-0.26 %
	20 Days		+0.300		+8.36 %
Medium Term Return	3 Months	0.100	-1.570		-26.92 %
	6 Months	0.150	-0.410		-6.05 %
No tan II	1 Year	0.350	+1.200		+57.62 9
	2 Years	0.600	+1.060		+58.66 9
Long Term Return	3 Years	0.650	+1.790		+116.19
	5 Years	0.800	+0.390		+34.00 %
Annualised Return	Annualised				+6.03 %

Period		Dividend Capital Received Appreciation		Total Shareholder Return	
	5 Days	25	+0.020	1	+3.77 %
Short Term Return	10 Days	(m)	+0.015	2 6 1	+2.80 %
	20 Days		+0.025	4	+4.76 %
	3 Months		+0.010	1	+1.85 9
Medium Term Return	6 Months	22	-0.030		-5.17 9
Return	1 Year	12	+0.074		+15.55
	2 Years	100	+0.121		+28.21
Long Term Return	3 Years	353	+0.270		+96.43
	5 Years	1275	+0.109		+24.72
Annualised Return	Annualised	12	21		+4.52

Disclaimer: The information on this page is provided as a service to readers. It does not constitute financial advice and/or any investment recommendations. Past performance is not indicative of future

Stock Scanning

Technical Analysis

 (TA) Market Scanner
 Fundamental Analysis
 (FA) Market Scanner

Monitoring

→Portfolio
 →Stock Alerts
 →Price Spread
 Calculator

Market Data

Professional

Invest |15

FRIDAY AUG 26, 2022

BURSASTATION

→Equities
→Derivatives

Charts

 →Intraday Charts
 →Interactive Charts
 →Historical Charts
 →Volume Distribution Charts Be The Intelligent Investor

Analyse.

Scan.

Chart.

Fundamentals

→Factsheets
 →Financials
 →Insider Trades



Price Movements

- →Streaming Prices
- →Time & Sales
- →Trade Summary Matrix
- →Quote Movements
- →5 Levels Market Depth
- Historical Price Download

Brought to you as a collaborative effort by ShareInvestor and Bursa Malaysia, **BursaStation Professional** is designed with you, the user, in mind, as a user-friendly yet full of powerful features that will appeal to investors/traders who need instant access to fundamental, technical, and trading data, anytime, anywhere. **BursaStation Professional** is a state-of-the-art Stock Market Tracker with Charting Software that places in your hands the power to make better investment decisions.

CLICK HERE TO START YOUR 14-DAYS FREE TRIAL

DIVIDEND STOCKS

select BURSA > add criteria

Price & Total Shareholder Return (as at Yesterday)

DEFINITION: Company is paying out dividend with low or moderate leverage.

CHART GUIDE: Total Shareholder Return (TSR) combines share price appreciation and distributions paid to show the total return to the shareholder expressed as a percentage.



• Fundamental Analysis Conditions tab >select (vii) CAGR of Dividend Per Share

- 2. Dividend Payout (Historical) select (between) type (0.5) to type (1)
- 3. Total Debt to Equity select (less than) type (1) for the past select
- 4. Total Shareholder Return - select (more than) type (5) % for the
- past select (3) financial year(s) 5. Total Shareholder Return - - select (more than) type (5) % for the past select (5) financial year(s)

Invest |16

Fundamental Analysis



A. Criteria > click Add Criteria • Fundamental Analysis Conditions tab >select (i) Dividend Yield Fundamental Analysis Conditions tab >select (ii) Dividend Payout

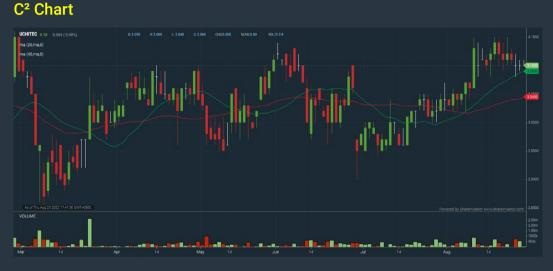
ShareInvestor WebPro > Screener > Market Screener (FA & TA) >

- (Historical) Fundamental Analysis Conditions tab >select (iii) Total Debt To
- Fundamental Analysis Conditions tab >select (iv) Total Share-
- holder Returns Fundamental Analysis Conditions tab >select (v) Total Share-
- holder Returns
- Fundamental Analysis Conditions tab / >select (vi) CAGR of Dividend Per Share
- **B. Conditions (Criteria Filters)**
- 1. Dividend Yield select (more than) type (1) % for the past select (1)
- times for the past select (1) financial year(s)
- (1) financial year(s)
- (30) % for the past select (5) financial year(s) 7. CAGR of Dividend Per Share – select (more than) type (1) % for the past select (5) financial year(s)
- > click Save Template > Create New Template type (Dividend Companies) > click Create
- > click Save Template as > select Dividend Companies >
- click Screen Now (may take a few minutes) > Sort By: Select (Dividend Yield) Select (Desc)
- Mouse over stock name > Factsheet > looking for

Analysis



UCHI TECHNOLOGIES BERHAD (7100)



ORIENTAL HOLDINGS BERHAD (4006)





KIM LOONG RESOURCES BERHAD (5027)

C² Chart



Period		Dividend Capital Received Appreciation		Total Shareholder Return	
	5 Days		-0.020		-0.64
Short Term Return	10 Days				-
	20 Days	-	+0.080		+2.65
Medium Term Return	3 Months	0.110	+0.080		+6.29
	6 Months	0.110	+0.030		+4.56
Return	1 Year	0.200	-0.060		+4.43
Long Term Return	2 Years	0.370	+0.330		+25.2
	3 Years	0.530	+0.240		+26.9
	5 Years	0.920	+1.063		+97.3
Annualised Return	Annualised	-		-	+14.5

Period		Dividend Received	Capital Appreciation	Total Shareholder Re	turn
	5 Days		-0.040		-0.59
Short Term Return	10 Days		-0.060	1	-0.88
	20 Days	-	+0.320		+5.00
	3 Months	0.100	-0.280		-2.57
Medium Term Return	6 Months	0.300	+0.850	_	+19.59
Keturn	1 Year	0.400	+1.620		+39.61
	2 Years	0.600	+1.520		+40.77
Long Term Return	3 Years	0.900	+0.464		+21.80
	5 Years	1.700	+0.535		+36.14
Annualised Return	Annualised			-	+6.36



Period		Dividend Received	Capital Appreciation	Total Shareholder Re	turn
	5 Days		-0.010		-0.59
Short Term Return	10 Days	0.050	-0.020		+1.7
	20 Days	0.050	+0.030		+4.8
101100	3 Months	0.050	-0.230		-9.38
Medium Term Return	6 Months	0.050	-0.210		-8.42
Keturn	1 Year	0.140	+0.245		+26.6
	2 Years	0.240	+0.389		+48.3
Long Term Return	3 Years	0.270	+0.599		+79.
	5 Years	0.510	+0.499		+84.
Annualised Return	Annualised	-	1.01		+13.

Disclaimer: The information on this page is provided as a service to readers. It does not constitute financial advice and/or any investment recommendations. Past performance is not indicative of future

- Total Shareholder Return

TUTORIAL VIDEO

BROKERS' CALL



Week: 19 August - 25 August 2	2022		More Br	okers' Call
ΑΡΕΧ	See More	Call	Target Price	Release Date
CCK Consolidated Holdings Berhad (70	35)	BUY	RM0.67	24 Aug 2022
QES Group Berhad (0196)		BUY	RM0.66	25 Aug 2022
AMINVESTMENT BANK	See More	Call	Target Price	Release Date
Petronas Chemicals Group Berhad (51)	33)	BUY	RM10.13	23 Aug 2022
Lagenda Properties Berhad (7179)		BUY	RM1.79	24 Aug 2022
BIMB SECURITIES SDN BHI	See More	Call	Target Price	Release Date
Sarawak Plantation Berhad (5135)		BUY	RM2.85	24 Aug 2022
Hibiscus Petroleum Berhad (5199)		BUY	RM1.30	25 Aug 2022
CGS CIMB	See More	Call	Target Price	Release Date
FM Global Logistics Holdings Berhad (7210)	ADD	RM0.82	23 Aug 2022
IOI Corporation Berhad (1961)		HOLD	RM4.24	24 Aug 2022
KENANGA	See More	Call	Target Price	Release Date
Kerjaya Prospek Group Berhad (7161)		OUTPERFORM	RM1.42	23 Aug 2022
UOA Development Berhad (5200)				
		MARKET PERFORM	RM1.75	24 Aug 2022
Telekom Malaysia Berhad (4863)		MARKET PERFORM	RM1.75 RM7.95	24 Aug 2022 25 Aug 2022
Telekom Malaysia Berhad (4863)	BHD See More			-
		OUTPERFORM	RM7.95	25 Aug 2022
MALACCA SECURITIES SDN	See More	OUTPERFORM Call	RM7.95 Target Price	25 Aug 2022 Release Date
MALACCA SECURITIES SDN ELK-Desa Resources Berhad (5228)	See More	OUTPERFORM Call BUY	RM7.95 Target Price RM1.46	25 Aug 2022 Release Date 22 Aug 2022
MALACCA SECURITIES SDN ELK-Desa Resources Berhad (5228) Supercomnet Technologies Berhad (00	See More 01) See More	OUTPERFORM Call BUY BUY	RM7.95 Target Price RM1.46 RM1.51	25 Aug 2022 Release Date 22 Aug 2022 24 Aug 20222
MALACCA SECURITIES SDN ELK-Desa Resources Berhad (5228) Supercomnet Technologies Berhad (00 MIDF	See More 01) See More	OUTPERFORM Call BUY BUY Call	RM7.95 Target Price RM1.46 RM1.51 Target Price	25 Aug 2022 Release Date 22 Aug 2022 24 Aug 20222 Release Date
MALACCA SECURITIES SDN ELK-Desa Resources Berhad (5228) Supercomnet Technologies Berhad (00 MIDF Petronas Chemicals Group Berhad (518	See More 01) See More	OUTPERFORM Call BUY BUY Call BUY	RM7.95 Target Price RM1.46 RM1.51 Target Price RM11.93	25 Aug 2022 Release Date 22 Aug 2022 24 Aug 20222 Release Date 23 Aug 2022
MALACCA SECURITIES SDN ELK-Desa Resources Berhad (5228) Supercomnet Technologies Berhad (00 MIDF Petronas Chemicals Group Berhad (514) Gabungan AQRS Berhad (5226)	See More 01) See More	OUTPERFORM Call BUY BUY Call BUY BUY	RM7.95 Target Price RM1.46 RM1.51 Target Price RM11.93 RM0.52	25 Aug 2022 Release Date 22 Aug 2022 24 Aug 20222 Release Date 23 Aug 2022 24 Aug 2022
MALACCA SECURITIES SDN ELK-Desa Resources Berhad (5228) Supercomnet Technologies Berhad (00 MIDF Petronas Chemicals Group Berhad (518) Gabungan AQRS Berhad (5226) Petronas Dagangan Berhad (5681)	See More 01) See More 33)	OUTPERFORM Call BUY BUY Call BUY BUY BUY	RM7.95 Target Price RM1.46 RM1.51 Target Price RM11.93 RM0.52 RM23.97	25 Aug 2022 Release Date 22 Aug 2022 24 Aug 20222 Release Date 23 Aug 2022 24 Aug 2022 25 Aug 2022

Disclaimer: Inve\$t does not accept any liability whatsoever for any direct, indirect or consequential losses (including loss of profit) or damages that may arise from the use of information or opinions in this publication. The information and opinions in Inve\$t are not to be considered as an offer to sell or buy any of the securities discussed. Opinions expressed are subject to change without notice. The Brokers may, from time to time, have interests or positions in the securities mentioned. For the full report on each item listed on this page , please visit https://www.shareinvestor.com/my/brokers_call.

LONG COMPANIES

DEFINITION: Top 10 stocks with Technical Analysis plus Pattern Matching by 60 pre-defined indicators by the system showing a higher probability of bullish sentiment on the share price.

ShareInvestor WebPro > Screener > Predefined TA Screens > select market BURSA > Most Long Signals > click Scan Results or mouse over each company

POS MALAYSIA BERHAD (4634.MY)

POS

M

Price updated at 25 Aug 2022 16:50

	Change	+0.00	5	Volume: 10,674		
Last: 0.645	Change (%): +0.78			Range: 0.640 - 0.660		
TA Scanner Resu	lts based	to 25 Aug 2022				
Condition Signal				Explanation		
Bollinger Band: Bullish Long		Long	1. Close pri	ce above upper bollinger		

Term Volatility Breakout and Trending		band(33,1). 2. Volume above average volume(50). 3. Average volume(50) is above 300,000.
Bollinger Band: Bullish Short Term Volatility Breakout and Trending	Long	 Close price above upper bollinger band(33,1). Volume above average volume(10). Average volume(10) is above 300,000.
Bollinger Band: High Above Upper Bollinger Band	Neutral	 High above upper bollinger band(20,2). Average volume(5) is above 100,000.
Chaikin Volatility: Increasing Chaikin Volatility	Neutral	Chaikin Volatility(10,10) has been increasing for 5 days
Donchian Channels: High Above Upper Donchian Channels	Long	High crossed above the upper Donchian Channel(14,4)
MA: Short Term Bullish Moving Average Crossover	Long	MA(10) crossed above MA(15) within the last 1 day.
Parabolic SAR: Bearish Parabolic SAR Reversal	Neutral	 Parabolic SAR 1 day ago above close price 1 day ago for the last 5 days. Parabolic SAR below close price
Volume: Volume Spike	Long	 Volume is more than 500% above average volume(10). Volume above 200000. Close price above 0.10

PAPPAJACK BERHAD (0242.MY) мĩ

PPJACK

Last: 0.495

Price updated at 25 Aug 2022 16:56

Change: +0.005 Volume: **62,684** Change (%): +1.02 Range: 0.485 - 0.515 TA Scanner Results based on historical data up to 25 Aug 2022

Condition Explanation Signal Bollinger Band: Bullish Long Long 1. Close price above upper bollinger Term Volatility Breakout and band(33,1). Trending 2. Volume above average volume(50). 3. Average volume(50) is above 300,000. Bollinger Band: Bullish Short Long 1. Close price above upper bollinger Term Volatility Breakout and band(33,1). Trending 2. Volume above average volume(10). 3. Average volume(10) is above 300,000. DM: Bullish Directional Long -DI(14) crossed below +DI(14) Movement 1. MACD(12,26) diff line crossed above the MACD: Bullish MACD Long MACD(12,26) signal line. Crossover 2. MACD Histogram(12,26) is above 0. Parabolic SAR: Bearish Neutral 1. Parabolic SAR 1 day ago above close price 1 day ago for the last 5 days. Parabolic SAR Reversal 2. Parabolic SAR below close price Volume: 5 Days large value Long 1. 150K value Buy Up greater than Sell Down Buy Up trade by 20% for 5 days. 2. 50K-100K value Buy Up greater than Sell Down by 20% for 5 days. 3. Average volume(10) is above 1000000 Williams %R: Bearish Short 1. Williams %R(26) between 0 and -20. Williams %R 2. Average volume(5) is above 100,000.

The information on this page is provided as a service to readers. It does Disclaimer: not constitute financial advice and/or any investment recommendations. Past performance is not indicative of future results. We assume no liability for damages resulting from or arising out of the use of such information. It would be best if you did your own research to make your personal investment decisions wisely or consult a licenced investment advisor.

SOUTH MALAYSIA INDUSTRIES MĨ BERHAD (4375.MY)

SMI

Price updated at 25 Aug 2022 16:59						
Last: 0.455	Change: -0.050			Volume:	110,3	80
Last: 0.433	Change	(%): -9.	90	Range: 0	.445 -	0.505
TA Scanner Resu	ts based	on historio	cal data	a up to 25 A	Aug 2022	2
Condition		Signal		Ex	planation	
Price: New 52 Week	Price: New 52 Week High			k reach a new age volume(3		0
Volume: 10 Days large value Buy Up trade		Long	 1. 150K value Buy Up greater than Sell Down by 20% for 10 days. 2. 50K-100K value Buy Up greater than Sell Down by 20% for 10 days. 3. Average volume(10) is above 1000000 			ter than Sell
Volume: 5 Days large value Buy Up trade		Long	 1. 150K value Buy Up greater than Sell Down 20% for 5 days. 2. 50K-100K value Buy Up greater than Sell Down by 20% for 5 days. 3. Average volume(10) is above 1000000 		ter than Sell	
Volume: Consecutive Days Of Increasing Average Volume		Long	over the	age Volume(2 e last 2 weeks age volume(2	s.	en increasing e 100000

PERTAMA DIGITAL BERHAD M (8532.MY)

PERTAMA

Price updated at 25 Aug 2022 16:59

Last: 1.120	Change: +0.040	Volume: 57,486
Last: I.IZU	Change (%): +3.70	Range: 1.070 - 1.120

TA Scanner Results based on historical data up to 25 Aug 2022

Condition	Signal	Explanation		
Bollinger Band: High Above Upper Bollinger Band	Neutral	 High above upper bollinger band(20,2). Average volume(5) is above 100,000. 		
Donchian Channels: High Above Upper Donchian Channels	Long	High crossed above the upper Donchian Channel(14,4)		
Price: New 52 Week High	Long	 Stock reach a new 52 week high. Average volume(30) is above 50000. 		
Volume: 10 Days large value Buy Up trade	Long	 1. 150K value Buy Up greater than Sell Down by 20% for 10 days. 2. 50K-100K value Buy Up greater than Sell Down by 20% for 10 days. 3. Average volume(10) is above 1000000 		
Volume: 5 Days large value Buy Up trade	Long	 1. 150K value Buy Up greater than Sell Down by 20% for 5 days. 2. 50K-100K value Buy Up greater than Sell Down by 20% for 5 days. 3. Average volume(10) is above 1000000 		

KHIND HOLDINGS BERHAD (7062.MY) **M**

KHIND

Price updated at					
Last: 3.210	Change: -			Volume: 903	
Last: 3.210	Change (%): -			Range: 3.100 - 3.220	
TA Scanner Resu	lts based or	historical	data up	to 25 Aug 2022	
Conditio	n	Signal		Explanation	
Bollinger Band: High Above Upper Bollinger Band		Neutral	 High above upper bollinger band(20,2). Average volume(5) is above 100,000. 		
DM: Bullish Direction	nal Movement	Long	-DI(14) crossed below +DI(14)		
Donchian Channels: Upper Donchian Cha	•	Long	High crossed above the upper Donchian Channel(14,4)		
MACD: Bullish MACD Crossover		Long	MACD(1	(12,26) diff line crossed above the 2,26) signal line. Histogram(12,26) is above 0.	
Parabolic SAR: Bearish Parabolic SAR Reversal		Neutral	1. Parabolic SAR 1 day ago above close price 1 day ago for the last 5 days. 2. Parabolic SAR below close price		
Volume: Volume Spi	ke	Long	volume(2. Volum	e is more than 500% above average 10). le above 200000. price above 0.10	



GUIDE ╘



CAPITAL A BERHAD (5099.MY)

CAPITALA

Price updated at 25 Aug 2022 16:59

Last: 0.625	Change: -0.005	Volume: 55,676
Last: U.023	Change (%): -0.79	Range: 0.620 - 0.635
T A O D		1 05 1 0000

TA Scanner Results based on historical data up to 25 Aug 2022

Condition	Signal	Explanation
Bollinger Band: Bearish Long Term Volatility Breakout and Trending	Short	 Close price below lower bollinger band(33,1). Volume above average volume(50). Average volume(50) is above 300,000.
CCI: Bullish CCI Oversold And Reversing	Long	 CCI(26) below -100 and CCI(26) 1 day ago decreasing for the last 3 days. CCI(26) above CCI(26) 1 day ago
MA: Short Term Bullish Moving Average Crossover	Long	MA(10) crossed above MA(15) within the last 1 day.
Volume: 10 Days large value Buy Up trade	Long	 1. 150K value Buy Up greater than Sell Down by 20% for 10 days. 2. 50K-100K value Buy Up greater than Sell Down by 20% for 10 days. 3. Average volume(10) is above 1000000
Volume: 5 Days large value Buy Up trade	Long	 1. 150K value Buy Up greater than Sell Down by 20% for 5 days. 2. 50K-100K value Buy Up greater than Sell Down by 20% for 5 days. 3. Average volume(10) is above 1000000
Williams %R: Bullish Williams %R	Long	1. Williams %R(26) between -80 and -100. 2. Average volume(5) is above 100,000.

APB RESOURCES BERHAD (5568.MY)

APB

Price updated at 25 Aug 2022 16:58

Last: 1.290	Change:	+0.030		Volume: 16,686	
Last: 1.290	Change (%	6): +2.3	8	Range: 1.250 - 1.300	
TA Scanner Resu	TA Scanner Results based on historical data up to 25 Aug 2022				
Conditio	n	Signal		Explanation	
Bollinger Band: High Above Upper Bollinger Band		Neutral		above upper bollinger band(20,2). ge volume(5) is above 100,000.	
Donchian Channels: High Above Upper Donchian Channels		Long	High crossed above the upper Donchian Channel(14,4)		
Price: Consecutive Days Gains		Long	 Close price has been increasing over the last 5 days. Average volume(5) above 100,000. 		
Price: New 52 Week High		Long	 Stock reach a new 52 week high. Average volume(30) is above 50000. 		
Volume: Consecutive Days Of Increasing Average Volume		Long	 Average Volume(20) has been increasi over the last 2 weeks. Average volume(20) is above 100000 		
Williams %R: Bearis %R	h Williams	Short		ms %R(26) between 0 and -20. ge volume(5) is above 100,000.	

CLASSIC SCENIC BERHAD (7202.MY)

CSCENIC

Price updated at 25 Aug 2022 16:59 Change: -0.010 Volume: 31.433

1 0 0 0				
Last: 1.020	Change (%): -0.97	Range: 1.000 - 1.040		
TA Scanner Resu	Its based on historical data	up to 25 Aug 2022		

		1 5
Condition	Signal	Explanation
Price: New 52 Week High	Long	 Stock reach a new 52 week high. Average volume(30) is above 50000.
Volume: 10 Days large value Buy Up trade	Long	 1. 150K value Buy Up greater than Sell Down by 20% for 10 days. 2. 50K-100K value Buy Up greater than Sell Down by 20% for 10 days. 3. Average volume(10) is above 1000000

TMC LIFE SCIENCES BERHAD (0101.MY)

TMCLIFE

Price updated	at 25 Aug	2022	16:56
---------------	-----------	------	-------

Last: 0.560	Change: +0.005 Volume: 4,991					
Last: 0.300	Change (%): +0.90	Range: 0.540 - 0.570				
TA Scanner Results based on historical data up to 25 Aug 2022						

Condition	Signal	Explanation
Bollinger Band: Bullish Short Term Volatility Breakout and Trending	Long	 Close price above upper bollinger band(33,1). Volume above average volume(10). Average volume(10) is above 300,000.
Bollinger Band: High Above Upper Bollinger Band	Neutral	 High above upper bollinger band(20,2). Average volume(5) is above 100,000.
Candlestick: Indecision Doji	Neutral	Indecision: Doji
DM: Bullish Directional Movement	Long	-DI(14) crossed below +DI(14)
Donchian Channels: High Above Upper Donchian Channels	Long	High crossed above the upper Donchian Channel(14,4)
Volume: Volume Spike	Long	 Volume is more than 500% above average volume(10). Volume above 200000. Close price above 0.10

CHINA OUHUA WINERY HLDGS LTD (5188.MY)

CNOUHUA

Price updated at 25 Aug 2022 14:46

. 0.070	Change: -			Volume: -	
Last: 0.070	(%): -		Range: 0.070 - 0.070		
TA Scanner Resu	lts based	on historio	cal data up	to 25 Aug 2022	
Condition		Signal		Explanation	
Bollinger Band: Bullish Long Term Volatility Breakout and Trending		Long	 Close price above upper bollinger band(33,1). Volume above average volume(50). Average volume(50) is above 300,000. 		
Bollinger Band: Bullish Short Term Volatility Breakout and Trending		Long	 Close price above upper bollinger band(33,1). Volume above average volume(10). Average volume(10) is above 300,000. 		
Bollinger Band: High Upper Bollinger Ban		Neutral	 High above upper bollinger band(20,2). Average volume(5) is above 100,000. 		
DM: Bullish Directio Movement	DM: Bullish Directional Movement		-DI(14) crossed below +DI(14)		
Donchian Channels: High Above Upper Donchian Channels		Long	High crossed above the upper Donchian Channel(14,4)		
Parabolic SAR: Bearish Parabolic SAR Reversal		Neutral	1 day ago f	c SAR 1 day ago above close price or the last 5 days. c SAR below close price	

Disclaimer: The information on this page is provided as a service to readers. It does not constitute financial advice and/or any investment recommendations. Past performance is not indicative of future results. We assume no liability for damages resulting from or arising out of the use of such information. It would be best if you did your own research to make your personal investment decisions wisely or consult a licenced investment advisor.

Condition	Signal	Explanation
Volume: 5 Days large value Buy Up trade	Long	 1. 150K value Buy Up greater than Sell Down by 20% for 5 days. 2. 50K-100K value Buy Up greater than Sell Down by 20% for 5 days. 3. Average volume(10) is above 1000000
Volume: Consecutive Days Of Increasing Average Volume	Long	 Average Volume(20) has been increasing over the last 2 weeks. Average volume(20) is above 100000
Williams %R: Bearish Williams %R	Short	"1. Williams %R(26) between 0 and -20. 2. Average volume(5) is above 100,000.

MALAYSIA'S LEADING INDEX UP 5.3% Y-O-Y IN JUNE 2022, SIGNALS ECONOMIC GROWTH CONFIDENCE - DOSM

A coording to the Department of Statistics Malaysia (DoSM), Malaysia's leading index (LI) rebounded 5.3 per cent year-on-year to 111.7 points in June 2022 after a rise of 2.3 per cent in May 2022 (111.3 points). The increase was mainly backed by the increment in real imports of other basic precious and other non-ferrous metals driven by the import of platinum-based metals and influenced by the low base effect from the previous year (June 2021: 106.1 points). Concomitantly, the monthly change of LI increased 0.4 per cent in the reference month attributed mainly by real imports of other basic precious and other non-ferrous metals (0.6 per cent) and the number of new companies registered (0.6 per cent).

In June 2022, the LI which shows the ability to anticipate the future direction of the economy, signals confidence towards further growth in the coming months through smoothed long-term trend index movements that are intact above 100.0 points. This is in line with the

MARKET SENTIMENTS

anticipated promising signs of strong domestic and export demand as well as the reopening of international borders amid slow global economic growth.

FRIDAY AUG 26, 2022 **Invest** | 21

For the current economic scenario, the coincident index (CI) spiked 12.6 per cent y-o-y to record 121.5 points in June 2022 in tandem with the economic performance in the second quarter of this year where strong growth was recorded in June 2022. Furthermore, the CI registered 0.2 per cent month-on-month led by the increases in industrial production index (0.9 per cent), capacity utilisation in the manufacturing sector (0.7 per cent) and total employment in the manufacturing sector (0.2 per cent). The diffusion index for LI recorded 42.9 per cent in June 2022. At the same time, the diffusion index for CI remained at 100.0 per cent since December 2021 representing that all the CI components increased over the past six months. The full publication of the Malaysian Economic Indicators: Leading, Coincident & Lagging Indexes, June 2022 can be downloaded through eStatistik portal.

FOREIGN BUYING OF MALAYSIAN EQUITIES ROSE 36% TO RM615.5M LAST WEEK - MIDF

According to MIDF Research, foreign buying of Malaysian equities rose 36% week-on-week to RM615.5 million for the week ended Aug 19, from RM451.69 million the prior week. In its weekly fund flow report on Monday (Aug 22), the MIDF Research team noted that last week saw net buying activities by foreigners for every trading day. The amount of net inflows recorded was RM120.4 million last Monday, RM163.9 million last Tuesday, RM153.3 million last Wednesday, and RM132.7 million last Thursday. Friday was also a net buying day, but at a lower rate of RM45.2 million.

Local institutions continued to be net sellers every day last week, with a total net weekly outflow of RM675.9 million. Last Tuesday saw the highest net money outflow of RM193.1 million. To note, local institutions have been net sellers for 13 consecutive days since the week ended Aug 3. Local retailers remained as net buyers for the

MARKET SENTIMENTS

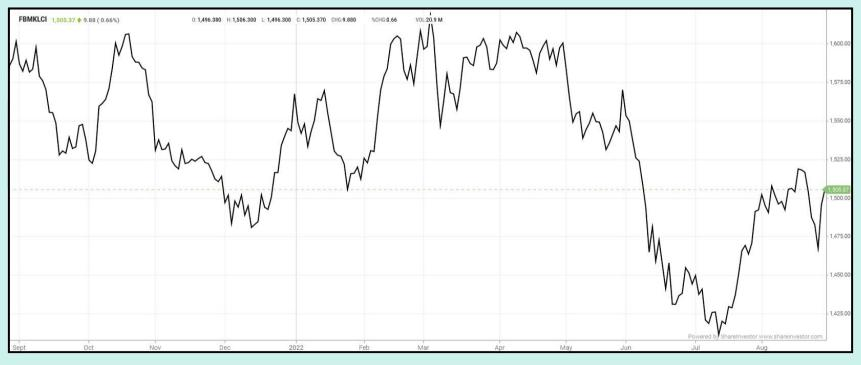
second consecutive week, with a total net inflow of RM60.4 million. They were net buyers last Monday to Wednesday but turned net sellers last Thursday and Friday.

FRIDAY AUG 26, 2022 **Invest** | 22

To date, international investors were net buyers for 22 out of 33 weeks of 2022, with a total net inflow of RM7.72 billion. Local institutions were net sellers for 26 out of 33 weeks, with a total net outflow of RM9.48 billion. Local retailers were net buyers for 21 out of 33 weeks of 2022. Year-to-date, they have net bought RM1.76 billion. In terms of participation, there was an increase in average daily trade value among all investor classes, with retail investors at 21.3%, institutional investors at 20.7%, and foreign investors at 11.7%.

EYE ON THE MARKETS

This week, on Friday (26Aug), the Ringgit opened at 4.4740 against the USD from 4.4850 on Monday (22Aug). Meanwhile, the Ringgit was 3.2179 to the Sing Dollar on Friday (26Aug). On Monday (22Aug), the FBM KLCI opened at 1501.61. As at Friday (26Aug) 10:00am, the FBM KLCI is up 3.76 points for the week at 1505.37. Over in US, the overnight Dow Jones Industrial Average closed up 322.55 points (0.98%) to 33,291.78 whilst the NASDAQ added 207.74 (1.67%) to 12.639.26.



KLCI 1 Year Chart

REGIONAL MARKETS



Over 5 trading days

\$	SHAREINVESTOR WEBPR step-by-step GUIDE

Price > Stock Prices
 Select Market: NASDAQ / NYSE / IDX / SET / HKEX / SGX (One bourse at a time)
 select Stocks Tab

ShareInvestor WebPro (www.shareinvestor.com/my)

 select Ranking Top Gainers or Top Losers (Over 5 Trading Days)
 Mouse over Column Layout > select Edit Customs > select Name st Done Price > select 5 Days

Change > select 52 Weeks High	> select 52 Weeks Low > Mouse Over Column Layout > select Custom	
ondinge - belebe of the mound inght		

NASDAQ (USD)									
	Top Gainers					Top Losers			
Name	Last Done	Change Over 5 Days	52 Weeks High	52 Weeks Low	Name	Last Done	Change Over 5 Days	52 Weeks High	52 Weeks Low
PALO ALTO NETWORKS INC	575.580	+57.730	640.900	421.548	TESLA INC	296.070	-612.540	1,243.490	620.570
BAIDU INC SPON ADS EACH REP 8 ORD SHS	151.020	+21.890	182.600	101.617	BOOKING HOLDINGS INC	2,008.540	-136.190	2,715.660	1,669.340
					MERCADOLIBRE INC	919.180	-58.340	1,970.130	600.685
LANCASTER COLONY CORP	167.260	+19.060	186.150	116.850	MICROSTRATEGY	272.810	-51.570	891.380	134.090
CELSIUS HOLDINGS INC	116.100	+17.820	117.130	38.310	GOLDEN SUN EDUCATION GROUP LIM	TED 37.330	-28.820	95.000	13.410
VALUE LINE INC	97.680	+17.110	98.690	30.441				0.000	

				NYSE	E (USD)
	Top Gain	iers			
Name	Last Done	Change Over 5 Days	52 Weeks High	52 Weeks Low	Name
BERKSHIRE HATHAWAY INC	448,000.000	+845.010	544,389.260	396,500.000	AUTOZONE INC
WHITE MOUNTAINS INSURANCE GROUP	1,359.240	+60.060	1,373.985	978.505	CABLE ONE INC
SNOWFLAKE INC	196.280	+34.530	405.000	110.265	MARKEL CORP
ALBEMARLE CORP	295.680	+25.660	298.170	169.930	METTLER-TOLEDO INTERNATIONAL
CVR PARTNERS LP	139.000	+24.380	179.740	52.559	INC

Top Losers							
Name	Last Done	Change Over 5 Days	52 Weeks High	52 Weeks Low			
AUTOZONE INC	2,223.600	-108.490	2,362.240	1,503.300			
CABLE ONE INC	1,241.210	-95.760	2,136.135	1,049.810			
NVR INC	4,364.990	-75.140	5,982.445	3,576.010			
MARKEL CORP	1,232.310	-39.580	1,519.245	1,162.000			
METTLER-TOLEDO INTERNATIONAL INC	1,323.960	-34.760	1,714.750	1,082.780			

		IDX (Rupiah)												
	Top Gain	ers			Top Losers									
Name	Last Done	Change Over 5 Days	52 Weeks High	52 Weeks Low	Name	Last Done	Change Over 5 Days	52 Weeks High	52 Weeks Low					
DCI INDONESIA TBK.	38,150.000	+2300.000	53,000.000	31,975.000	BANK JAGO TBK.	8,700.000	-775.000	19,500.000	6,600.000					
INDO TAMBANGRAYA MEGAH TBK.	38,500.000	+1700.000	41,275.000	15,100.000	SIANTAR TOP TBK.	7,200.000	-600.000	9,450.000	6,575.000					
UNITED TRACTORS TBK.	32,950.000	+950.000	34,050.000	19,125.000	INDOSTERLING TECHNOMEDIA	6.300.000	5,300.000 -400.000	10.200.000	2,960.000					
MNC DIGITAL ENTERTAINMENT TBK.	5,700.000	+720.000	6,475.000	476.000										
BANK PAN INDONESIA TBK	2,250.000	+665.000	2,280.000	720.000	BANK NEGARA INDONESIA (PERSERO) TBK.	8,275.000	-375.000	9,900.000	5,025.000					
					ASAHIMAS FLAT GLASS TBK.	5,700.000	-350.000	8,475.000	3,600.000					

	SET (Thai Baht)												
	Top Gainers					Top Losers							
Name	Last Done	Change Over 5 Days	52 Weeks High	52 Weeks Low		Name	Last Done	Change Over 5 Days	52 Weeks High	52 Weeks Low			
OHTL	428.000	+98.000	462.000	300.000		NSI	140.000	-30.000	186.000	77.000			
ВН	219.000	+25.500	214.000	128.500		DELTA	558.000	-18.000	790.000	287.000			
INSURE	432.000	+18.000	700.000	22.000		СРН	42.500	-7.750	53.000	3.100			
РТТЕР	168.000	+13.000	178.500	105.000		ADVANC	192.500	-7.500	242.000	180.500			
ввік	95.250	+8.750	97.250	27.500		SFP	120.500	-7.500	162.000	106.000			

	HKEX (HKD)													
	Top Gainers				Top Losers									
Name	Last Done	Change Over 5 Days	52 Weeks High	52 Weeks Low	Name	Last Done	Change Over 5 Days	52 Weeks High	52 Weeks Low					
CHINA TOURISM GROUP DUTY FREE CORP	158.000	+151.760	159.300	120.000	AMCO UNITED HLDGS LTD	0.165	-71.335	0.172	0.130					
JD.COM INC	246.200	+28.600	365.000	160.100	BYD COMPANY LIMITED	262.200	-21.200	333.000	165.000					
TRIP COM GROUP LTD	223.000	+21.600	261.200	123.300	SHANGHAI BIO-HEART BIOLOGICAL TECHN	56.300	-14.300	75.550	18.320					
BILIBILI INC	198.800	+16.400	720.000	125.000	ZTO EXPRESS (CAYMAN) INC	198.000	-12.800	261.200	141.200					
YUM CHINA HOLDINGS INC	385.200	+14.800	500.000	281.000	SUNNY OPTICAL TECHNOLOGY GROUP	109.600	-10.100	258.000	93.550					

SGX (SGD)													
	Top Gainers					Top Losers							
Name	Last Done	Change Over 5 Days	52 Weeks High	52 Weeks Low		Name	Last Done	Change Over 5 Days	52 Weeks High	52 Weeks Low			
JARDINE C&C	33.260	+1.360	33.500	18.930		NIO INC. USD OV	19.280	-0.760	25.350	14.200			
SP CORP	1.560	+0.970	1.570	0.550		LS 2 HOLDINGS	0.275	-0.505	1.600	0.225			
DBS	33.000	+0.560	37.490	29.180		JMH USD	51.360	-0.450	62.100	49.500			
UOB	27.510	+0.510	33.330	25.280		UOL	7.130	-0.370	7.570	6.730			
THEHOURGLASS	2.350	+0.140	2.580	1.390		IFAST	4.430	-0.310	10.100	3.700			

Disclaimer: The information on this page is provided as a service to readers. It does not constitute financial advice and/or any investment recommendations. Past performance is not indicative of future results. We assume no liability for damages resulting from or arising out of the use of such information. It would be best if you did your own research to make your personal investment decisions wisely or consult a licenced investment advisor.

WHAT'S THE NUMBER?



Pankaj C Kumar

Pankaj is a former CIO and Head of Research, presently focused on economic, market and corporate analyses. The views expressed here are entirely the writer's own. Ver the past week, the Fed Fund Futures has been pricing in greater expectations that the Federal Open Market Committee (FOMC) may trigger the third 75bps hike in its coming meeting next month. The FOMC is also expected to raise rates by another 25bps each in its November and December meeting, taking the Fed Fund rate to between 3.50%-3.75%. The more aggressive stance for the September meeting comes from St. Louis Fed President, Jim Bullard, who opines that another big move will help to tackle inflationary pressure much quicker. The comment led to markets turning cautious as benchmark yields rose while equity markets gave up recent gains.

FRIDAY AUG 26, 2022 Invest | 24

ECONOMY

Out of the US, the New Home Sales for July fell by 12.6% m-o-m to 511,000 annualized pace in July - the lowest level since early 2016, and well below

BEHIND THE ACTION

the median estimate of 575,000 predicted by the market. The Index of Pending Home Sales too turned lower as the July data fell by 1% to 89.8. In other news, Durable Goods Order for July came in flat against the market forecast of a 1% gain. Meanwhile, out of Europe, the August S&P Global Flash Eurozone Composite Purchasing Managers' Index (PMI) deteriorated to 49.2 – a new 18-month low, and lower than last month's print of 49.9.

FRIDAY AUG 26, 2022 **Invest** | 25

In other news, just a week after cutting rates on other benchmark rates, the People's Bank of China (PBoC) cut both its 1-year Loan Prime Rate (LPR) and the 5-year LPR by 5bps and 15bps to 3.65% and 4.30% from 3.70% and 4.45%. China's move is seen to address the slump in economic momentum post-Covid-19 lockdowns, which Beijing recognizes the significance of it with the release of yet another economic stimulus package worth some 1 trillion yuan or US\$146bil.

Bank Indonesia (BI) now joins other central banks in raising rates as the central bank unexpectedly lifted the 7-day reverse repurchase rate by 25bps to 3.75%. BI also raised its forecasts for headline and core inflation and said it could exceed the 2%-4% target for this year and 2023. Bank of Korea (BoK) too was in the news as it raised the key benchmark 7-day repurchase rate by another 25bps to 2.5%, bringing the total rate hikes to 200bps since the first hike was initiated exactly two years ago. Across the causeway, Singapore headline and core inflation prints hit fresh new highs as inflation increased to 7% and 4.8% in July respectively – the highest level since 2008.

Locally, Malaysia's international reserves as at August 15, 2022 rose by US\$1.7bil to US\$110.9bil from US\$109.2bil as at end of September. In Ringgit terms, the international reserves were higher by RM7.7bil to RM488.47bil from RM480.77bil a fortnight ago. Meanwhile, Malaysia's external trade data remains robust as July exports surged 38% y-o-y to RM134.1bil while imports increased by 41.9% to RM118.6bil, resulting in a trade surplus of RM15.5bil, up 14.3% y-o-y. For the first seven months of 2022, Malaysia's total exports increased by 27.8% to RM873.1bil while imports jumped 32.5% to RM734.5bil, giving rise to a trade surplus of RM138.6bil, up a modest 7.4% y-o-y.

BEHIND THE ACTION

FRIDAY AUG 26, 2022 Invest | 26

CORPORATE

TCS Group won a RM108.4mil contract from IOI City Hotel Sdn Bhd for the construction of the main building works of a 19-storey single block Moxy Hotel Putrajaya to be carried out over 16 months. Meanwhile, an interim liquidator has been appointed by the Kuala Lumpur High Court to take control over Serba Dinamik Holdings and three of its subsidiaries after the company breached a Consent Order that required the company to make payments to six banks for a syndicated loan. In land deals, Matrix Concepts has entered into an agreement with NS Corporation (NSC) to purchase 1,382.2 acres of landbank that forms part of the Malaysian Vision Valley 2.0 for RM460mil or RM7.64 per sqft. As part of the land deal, Matrix and NSC will form an 85:15 joint venture company to develop the land.

EQUITY

After weeks of gains, global markets succumbed to selling pressure the past week on the back of concerns that the Fed will be more aggressive than initially thought. Except for a 0.5% and 1.0% gain on Bangkok's SET Index and Hong Kong's Hang Seng Index respectively, all other markets fell for the week with losses ranging between 0.2% to as much as 3.9% on the Nasdaq Composite Index. Despite solid gains on Thursday, the local bourse too closed on a weaker note as the benchmark KLCI lost 21.13 pts or 1.4% for the week in review to close at 1,495.49 pts. For the week ended August 24, both the foreign and retail market participants sustained their buying interest but net inflows were reduced to just RM159.1mil and RM74.0mil respectively. Local institutions remained net sellers with an outflow of RM233.1mil.

EYE ON WEEK AHEAD

Later today, the US Bureau of Economic Analysis will release the headline Personal Consumption Expenditure (PCE) for July

FRIDAY AUG 26, 2022 Inveșt | 27

as well as the Core PCE which the market expects to see some moderation with a growth of 4.7% y-o-y from 4.8% in June. All eyes will also be at the Jackson Hole Symposium where the Fed Chair, Jerome Powell, is expected to deliver his speech. Investors will be looking at clues on the pace of the coming September rate hike as well as the Fed's plan to reduce the size of its balance sheet and an update on the US economic outlook.

On Monday, August 29, the Department of Statistics will be releasing the July Producer Price Index (PPI) as well as the headline and core inflation data for the same month. Investors will likely be watching closely the core inflation print, which increased by 3.0% last month on a y-o-y basis. The next day, Bank Negara will be releasing the Monthly Statistical Bulletin as well as the July banking statistics and the detailed breakdown of the country's international reserves as at end of July 2022. Over in the US, the Conference Board's August Consumer Confidence data is due. On Wednesday, August 31, China will be releasing both the August Manufacturing and the Non-Manufacturing PMI data. On Thursday, September 1, the S&P Global Manufacturing PMI for Malaysia and the Eurozone are due while the JPMorgan Global Manufacturing PMI and the US Institute for Supply Management's (ISM) Manufacturing PMI are also expected to be released on the same day.

Pankaj is a former CIO and Head of Research, presently focused on economic, market and corporate analyses. The views expressed here are entirely the writer's own.



FRIDAY AUG 26, 2022 Inveșt | 28

INCESSANT BLOODBATH DRAGS GLOVE STOCK PRICES BELOW PRE-PANDEMIC LEVELS



Devanesan Evanson

Chief Executive Officer, Minority Shareholders Watch Group w Malaysia's big four glove makers have 'fallen flat' due to the vicious cycle of price corrections in two years is nothing short of astonishing. Lately, weak industry prospects have resulted in glove stocks being sold down further with Hartalega Holdings Berhad and Kossan Rubber Industries Berhad incurring the wrath of investors given declining/normalising average selling prices (ASPs) and stiff competition from China.

Recall that on 14 October 2020 the share price of Top Glove Corporation Berhad reached its

FROM THE OBSERVER

FRIDAY AUG 26, 2022 **Inveșt** | 29

all-time high of RM9.48 (ex-bonus issue of 2:1), valuing the world's largest glove maker at RM77.59 billion. This was when Top Glove was only 52 sen away from overtaking Maybank as the largest company on Bursa Malaysia (Maybank's market cap then was RM81.39 billion) (theedgemarkets.com, 15 October 2020).

Fast forward to recent times, the tables have turned on the big four and other smaller players, including those who had joined the glove bandwagon after being lured by supernormal profits reported by the existing glove companies due to soaring glove ASPs. While Maybank's market cap has climbed 31.9% to RM107.37 billion as of 17 August 2022 (from RM81.39 billion on 14 October 2020), Top Glove's fortune has nosedived 90.9% to RM7.06 billion.

LOWER THAN PRE-PANDEMIC LEVELS

To make the reality even harsher, all four big glove makers are currently trading below their pre-pandemic levels based on share prices as of 31 December 2019. Hartalega which recently announced a dismal first quarter performance for its financial period ended 30 June 2022, was off its pre-pandemic price by 68.25% at RM1.74 as of 17 August from RM5.48 on 31 December 2019.

Hartalega has in recent times come under heavy selling pressure not only due to poor prospects but also amid consistent share disposals by Employees Provident Fund (EPF).The institutional fund has ceased to be a substantial shareholder of Hartalega with its interest dipping below 5%. As of 15 August, EPF's stake in Hartalega has dwindled to 4.96% or 170.01 million shares from 8% or equivalent to 273.97 million shares on 3 January.

Closing at 86 sen on 17 August, Top Glove was 81.7% off its prepandemic price of RM4.70 while Kossan closed at RM1.02 or 75.48% lower than its pre-pandemic price of RM4.16. Supermax Corporation Berhad which was last traded at 77.5 sen on 17 August was 68.25% off

FROM THE OBSERVER

FRIDAY AUG 26, 2022 Inveșt | 30

its pre-pandemic price of RM1.39 sen.

*Shares prices stated above are extracted from the Bursa Malaysia website and are adjusted for corporate exercises announced by glove makers

INDUSTRY LULL

The near-term prospect remains bleak for glove makers given the current weak demand with customers keeping low inventory levels. An abundance of supply in the market and price cutting by Chinese glove manufacturers are the two key factors affecting the prospect of glove makers. As a result of massive capacity expansion by incumbent players, and influx of new players during the pandemic years, analysts estimated that the global glove manufacturing capacity has jumped by 22% to 511 billion pieces in 2022. The demand-supply imbalance will persist although some of the new entrants have started to shut down their production facilities while most of the big players in the industry have deferred their expansion plans.

Analysts opine that the demand-supply situation will only head towards equilibrium starting in 2025 when the growth of new capacity taper off while demand for glove continues to be underpinned by better hygiene awareness. On top of that, glovemakers are expected to further lower their ASPs to remain competitive in the near term. The Chinese glovemakers are currently selling below cost, at US\$16-17 per 1,000 pieces against Malaysian players at around US\$20-25 per 1,000 pieces. However, doing so suggests that glove makers are unable to fully pass on the cost increase to buyers due to dwindling ASPs and a more competitive operating environment.

BEARISH OUTLOOK

Premised on the above, research houses continue to be bearish on glove stocks. For instance, CGS-CIMB Research has recently downgraded Hartalega to "reduce" from "hold" while slashing its target price by half to RM2.30 from RM4.70 previously. UOB Kay

FROM THE OBSERVER

Charts

undamenta

OneValley Passport supports Startups with

essential tools, services

Prices

ASIAPAG
 DNEX [S
 GOCEAN

Hian Research also downgraded the call on Hartalega to "sell" from "hold" with a lower target price of RM2.25 from RM2.55. Meanwhile, against the backdrop of bearish sentiments on the sector given the stiff competition, Maybank IB Research has reiterated its "sell" call on Hartalega with a lower target price of RM1.86 compared to RM2.48 earlier.

Facing a similar fate is Kossan. Its three-month revenue for the financial period ended 30 June 2022 fell by 73.64% year-on-year (y-o-y) to RM589.86 million from RM2.24 billion due to lower ASPs and sales volume. This has resulted in its net profit plunging 95.68% y-o-y to RM45.99 million (Q2FY2021: RM1.06 billion). With that, Kenanga Research has lowered its target price for Kossan to RM1.03 from RM1.20, while retaining its "underperform" rating on the glove maker. Lastly, PublicInvest Research maintained its "neutral" call on Kossan with a lower target price of RM1.40 (from RM1.73).

This article appeared in the The Observer, a weekly newsletter published by The Minority Shareholders Watch Group (MSWG) and reproduced here with their permission. Do follow MSWG's Twitter account at @MSWGMalaysia and share your thought on their tweets from time to time.



Multiple Selectio

Stock Market Data At Your Fingertips

FRIDAY AUG 26, 2022 **Invest** | 31

Powerful browser-based market analytics platform. Access from anywhere



click here to start your 9 Day free trial

INSIDER ACTIVITY

DEFINITION: Insider Activity shows the trades made by substantial shareholders or directors of the company. Purchases by the directors and company share buyback may indicate the share price is undervalued and brings confidence to the price trend of the share price.



ShareInvestor WebPro > Fundamental > Insider Trades > click Search tab > Select Bursa > click Stock name > scroll up and leave at <Select Counter> Type Date Range for Announcement Date > click Search

Invest |32

Notice Period is 14 August 2022 – 20 August 2022						Notice Period is 14 August 2022 – 20 August 2022						
			Bought	No. of S	hares				Bought	No. of S	hares	
	Stock		/ (Sold)	After T	rade		a. 1		/ (Sold)	After 1		
Effective Change Date	Stock Name	Buyer/ Seller Name [Classification]	['000]	['00	-	Effective Change Date	Stock Name	Buyer/ Seller Name [Classification]	['000]	['00	-	
			Total	Total	% Held		Hume		Total	Total	%	
18 Aug 2022 - 18 Aug 2022	ABLEGLOB	MR NG KENG HOE (HUANG QINGHE) [DIR/CEO]	400	38,321	12.46	10 4	01140			006 601	Held	
	ABLEGLOB		400	38,321	12.40	10 Aug 2022 - 10 Aug 2022	BIMB	EMPLOYEES PROVIDENT FUND BOARD [SSH]	-6	296,681	13.765	
18 Aug 2022 - 18 Aug 2022		MADAM LAI SHIN LIN [SSH]				12 Aug 2022 - 12 Aug 2022	BONIA	MR CHIANG SANG SEM [DIR/CEO]	47	144,845	72.064	
18 Aug 2022 - 18 Aug 2022	ABLEGLOB	MR NG KENG HOE (HUANG QINGHE) [SSH]	400	38,321	12.46	12 Aug 2022 - 12 Aug 2022	BONIA	MR CHIANG SANG SEM [SSH]	47	133,083	66.212	
16 Aug 2022 - 16 Aug 2022	ABMB	EMPLOYEES PROVIDENT FUND BOARD [SSH]	-418	165,241	10.674	17 Aug 2022 - 17 Aug 2022	BORNOIL	DATUK JOSEPH LEE YOK MIN @ AMBROSE [DIR/CEO]	50	1,431,007	16.522	
15 Aug 2022 - 15 Aug 2022	ABMB	EMPLOYEES PROVIDENT FUND BOARD [SSH]	-84	165,659	10.701	16 Aug 2022 - 16 Aug 2022	BORNOIL	DATO AWANG BIN AHMAD @ AWANG ARIFFIN [SSH]	10,900	605,356	6.989	
12 Aug 2022 - 12 Aug 2022	ABMB	EMPLOYEES PROVIDENT FUND BOARD [SSH]	-507	165,743	10.706	16 Aug 2022 - 16 Aug 2022	BORNOIL	AA DAMAI SENTRAL SDN BHD [SSH]	10,900	605,356	6.989	
11 Aug 2022 - 11 Aug 2022	ABMB	EMPLOYEES PROVIDENT FUND BOARD [SSH]	-564	166,250	10.739	16 Aug 2022 - 16 Aug 2022	BORNOIL	JANE BINTI RANJAH [SSH]	10,900	605,356	6.989	
10 Aug 2022 - 10 Aug 2022	ABMB	EMPLOYEES PROVIDENT FUND BOARD [SSH]	-349	166,814	10.775	16 Aug 2022 - 16 Aug 2022	BORNOIL	MT 23 RESOURCES LTD [SSH]	10,900	605,356	6.989	
18 Aug 2022 - 18 Aug 2022	AIRPORT	KUMPULAN WANG PERSARAAN (DIPERBADANKAN) [SSH]	424	98,015	5.907	15 Aug 2022 - 15 Aug 2022	BORNOIL	MT 23 RESOURCES LTD [SSH]	32,730	594,456	6.864	
16 Aug 2022 - 16 Aug 2022	AIRPORT	EMPLOYEES PROVIDENT FUND BOARD [SSH]	171	256,054	15.432	15 Aug 2022 - 15 Aug 2022	BORNOIL	AA DAMAI SENTRAL SDN BHD [SSH]	32,730	594,456	6.864	
17 Aug 2022 - 17 Aug 2022	AIRPORT	KUMPULAN WANG PERSARAAN (DIPERBADANKAN) [SSH]	189	97,591	5.882	15 Aug 2022 - 15 Aug 2022	BORNOIL	JANE BINTI RANJAH [SSH]	32,730	594,456	6.864	
15 Aug 2022 - 15 Aug 2022	AIRPORT	EMPLOYEES PROVIDENT FUND BOARD [SSH]	152	255,882	15.422	15 Aug 2022 - 15 Aug 2022	BORNOIL		32,730	594,456	6.864	
16 Aug 2022 - 16 Aug 2022	AIRPORT	KUMPULAN WANG PERSARAAN (DIPERBADANKAN) [SSH]	117	97,402	5.87			DATO AWANG BIN AHMAD @ AWANG ARIFFIN [SSH]				
						11 Aug 2022 - 11 Aug 2022	BURSA	EMPLOYEES PROVIDENT FUND BOARD [SSH]	126	79,724	9.851	
12 Aug 2022 - 12 Aug 2022	AIRPORT	EMPLOYEES PROVIDENT FUND BOARD [SSH]	158	255,731	15.413	17 Aug 2022 - 18 Aug 2022	CCB	JARDINE CYCLE & CARRIAGE LIMITED [SSH]	784	94,730	94.03	
15 Aug 2022 - 15 Aug 2022	AIRPORT	KUMPULAN WANG PERSARAAN (DIPERBADANKAN) [SSH]	102	97,285	5.863	17 Aug 2022 - 18 Aug 2022	CCB	JSH ASIAN HOLDINGS LIMITED [SSH]	784	94,730	94.03	
11 Aug 2022 - 11 Aug 2022	AIRPORT	EMPLOYEES PROVIDENT FUND BOARD [SSH]	407	255,572	15.403	17 Aug 2022 - 18 Aug 2022	CCB	JARDINE STRATEGIC LIMITED [SSH]	784	94,730	94.03	
12 Aug 2022 - 12 Aug 2022	AIRPORT	KUMPULAN WANG PERSARAAN (DIPERBADANKAN) [SSH]	107	97,183	5.857	17 Aug 2022 - 18 Aug 2022	CCB	JARDINE STRATEGIC SINGAPORE PTE LTD [SSH]	784	94,730	94.03	
17 Aug 2022 - 18 Aug 2022	AJIYA	MR LEE KOING @ LEE KIM SIN [SSH]	-5,300	17,491	6.121	17 Aug 2022 - 18 Aug 2022	CCB	JARDINE MATHESON HOLDINGS LIMITED [SSH]	784	94,730	94.03	
15 Aug 2022 - 15 Aug 2022	ALLIANZ	EMPLOYEES PROVIDENT FUND BOARD [SSH]	3	12,405	6.971	17 Aug 2022 - 18 Aug 2022	ССВ	JMH INVESTMENTS LIMITED [SSH]	784	94,730	94.03	
12 Aug 2022 - 12 Aug 2022	ALLIANZ	EMPLOYEES PROVIDENT FUND BOARD [SSH]	57	12,403	6.969	15 Aug 2022 - 16 Aug 2022	ССВ	JARDINE CYCLE & CARRIAGE LIMITED [SSH]	360	93,946	93.252	
16 Aug 2022 - 16 Aug 2022	AMBANK	EMPLOYEES PROVIDENT FUND BOARD [SSH]	-426	337,204	10.176	15 Aug 2022 - 16 Aug 2022	CCB	JARDINE STRATEGIC LIMITED [SSH]	360	93,946	93.252	
15 Aug 2022 - 15 Aug 2022	AMBANK	EMPLOYEES PROVIDENT FUND BOARD [SSH]	-388	337,630	10.188	15 Aug 2022 - 16 Aug 2022	CCB	JARDINE MATHESON HOLDINGS LIMITED [SSH]	360	93,946	93.252	
12 Aug 2022 - 12 Aug 2022	AMBANK	EMPLOYEES PROVIDENT FUND BOARD [SSH]	-200	338,018	10.2	15 Aug 2022 - 16 Aug 2022	CCB	JSH ASIAN HOLDINGS LIMITED [SSH]	360	93,946	93.252	
10 Aug 2022 - 10 Aug 2022	AMBANK	EMPLOYEES PROVIDENT FUND BOARD [SSH]	344	338,218	10.206							
	AMEDIA	MR OH TEIK KENG [DIR/CEO]	200	400	0.128	15 Aug 2022 - 16 Aug 2022	CCB	JMH INVESTMENTS LIMITED [SSH]	360	93,946	93.252	
16 Aug 2022 - 16 Aug 2022						15 Aug 2022 - 16 Aug 2022	CCB	JARDINE STRATEGIC SINGAPORE PTE LTD [SSH]	360	93,946	93.252	
17 Aug 2022 - 17 Aug 2022	ANCOMNY	MR LEE CHEUN WEI [SSH]	8,000	59,835	6.899	12 Aug 2022 - 12 Aug 2022	CCB	JARDINE CYCLE & CARRIAGE LIMITED [SSH]	68	93,586	92.894	
17 Aug 2022 - 17 Aug 2022	ANCOMNY	MR LEE CHEUN WEI [DIR/CEO]	8,000	59,835	6.899	12 Aug 2022 - 12 Aug 2022	CCB	JARDINE STRATEGIC SINGAPORE PTE LTD [SSH]	68	93,586	92.894	
16 Aug 2022 - 18 Aug 2022	ANCOMNY	DATO' SIEW KA WEI [SSH]	101	185,749	21.415	12 Aug 2022 - 12 Aug 2022	CCB	JSH ASIAN HOLDINGS LIMITED [SSH]	68	93,586	92.894	
16 Aug 2022 - 18 Aug 2022	ANCOMNY	DATO SIEW KA WEI [DIR/CEO]	101	185,749	21.415	12 Aug 2022 - 12 Aug 2022	CCB	JARDINE STRATEGIC LIMITED [SSH]	68	93,586	92.894	
16 Aug 2022 - 17 Aug 2022	ANCOMNY	MR LEE CHEUN WEI [DIR/CEO]	15	10,780	7.179	12 Aug 2022 - 12 Aug 2022	CCB	JARDINE MATHESON HOLDINGS LIMITED [SSH]	68	93,586	92.894	
11 Aug 2022 - 15 Aug 2022	ANCOMNY	DATO SIEW KA WEI [DIR/CEO]	87	185,648	21.623	12 Aug 2022 - 12 Aug 2022	ССВ	JMH INVESTMENTS LIMITED [SSH]	68	93,586	92.894	
11 Aug 2022 - 15 Aug 2022	ANCOMNY	DATO' SIEW KA WEI [SSH]	87	185,648	21.623	15 Aug 2022 - 16 Aug 2022	CFM	DATUK SERI TAN CHOON HWA [DIR/CEO]	168	4,632	2.26	
16 Aug 2022 - 16 Aug 2022	APM	EMPLOYEES PROVIDENT FUND BOARD [SSH]	-71	10,953	5.603	15 Aug 2022 - 16 Aug 2022	CFM	DATUK SERI TAN CHOON HWA [DIR/CEO]	336	4,800	2.342	
12 Aug 2022 - 16 Aug 2022	ASDION	ASAS MERDEKA SDN BHD [SSH]	-12,400	15,100	6.7	16 Aug 2022 - 16 Aug 2022	CGB	MR CHEW HIAN TAT [DIR/CEO]	842	20,479	32.823	
16 Aug 2022 - 18 Aug 2022	ASIAFLE	FMR LLC [SSH]	-519	12,271	6.3	18 Aug 2022 - 18 Aug 2022	СННВ		-1,770	183,055	61.689	
16 Aug 2022 - 18 Aug 2022	ASIAFLE	ABIGAIL P. JOHNSON [SSH]	-519	12,271	6.3							
						18 Aug 2022 - 18 Aug 2022	СННВ	TAN SRI LEE KIM TIONG @ LEE KIM YEW [DIR/CEO]	-1,770	183,055	61.689	
16 Aug 2022 - 18 Aug 2022	ASIAFLE	FIDELITY MANAGEMENT & RESEARCH COMPANY LLC [SSH]	-484	11,620	5.966	18 Aug 2022 - 18 Aug 2022	СННВ	COUNTRY HEIGHTS INTERNATIONAL SDN BHD [SSH]	-1,770	39,532	13.322	
12 Aug 2022 - 12 Aug 2022	ASIAFLE	FMR LLC [SSH]	-25	12,790	6.566	18 Aug 2022 - 18 Aug 2022	СННВ	COUNTRY HEIGHTS INTERNATIONAL SDN BHD [DIR/CEO]	-1,770	39,532	13.322	
12 Aug 2022 - 12 Aug 2022	ASIAFLE	ABIGAIL P. JOHNSON [SSH]	-25	12,790	6.566	05 Aug 2022 - 05 Aug 2022	CHOOBEE	MADAM LIM MEE HWA [SSH]	3,850	11,550	5.86	
12 Aug 2022 - 12 Aug 2022	ASIAFLE	FIDELITY MANAGEMENT & RESEARCH COMPANY LLC [SSH]	-13	12,104	6.214	05 Aug 2022 - 05 Aug 2022	CHOOBEE	YEOMAN CAPITAL MANAGEMENT PTE LTD [SSH]	3,438	10,312	5.232	
15 Aug 2022 - 15 Aug 2022	ASTRO	EMPLOYEES PROVIDENT FUND BOARD ("EPF") [SSH]	-400	346,466	6.644	05 Aug 2022 - 05 Aug 2022	CHOOBEE	YEOMAN 3-RIGHTS VALUE ASIA FUND VCC [SSH]	3,362	10,088	5.118	
11 Aug 2022 - 11 Aug 2022	ASTRO	EMPLOYEES PROVIDENT FUND BOARD ("EPF") [SSH]	-822	346,866	6.652	20 Apr 2022 - 20 Apr 2022	CHOOBEE	YEOMAN 3-RIGHTS VALUE ASIA FUND VCC [SSH]	-6,725	6,725	5.144	
10 Aug 2022 - 10 Aug 2022	ASTRO	EMPLOYEES PROVIDENT FUND BOARD ("EPF") [SSH]	-74	347,688	6.668	16 Aug 2022 - 16 Aug 2022	CIMB	KUMPULAN WANG PERSARAAN (DIPERBADANKAN) [SSH]	-1,871	707,675	6.76	
15 Aug 2022 - 15 Aug 2022	ATRIUM	KWEK HOLDINGS PTE LTD [SSH]	5,500	20,872	8.5	12 Aug 2022 - 12 Aug 2022	CIMB	EMPLOYEES PROVIDENT FUND BOARD [SSH]	-8,761	1,618,752	15.45	
15 Aug 2022 - 15 Aug 2022	ATRIUM	DAVOS INVESTMENT HOLDINGS PRIVATE LIMITED [SSH]	5,500	20,872	8.5	15 Aug 2022 - 15 Aug 2022	CIMB	KUMPULAN WANG PERSARAAN (DIPERBADANKAN) [SSH]	-834	709,546	6.78	
15 Aug 2022 - 15 Aug 2022	ATRIUM	HONG LEONG INVESTMENT HOLDINGS PTE. LTD. [SSH]	5,500	20,872	8.5	11 Aug 2022 - 11 Aug 2022	CIMB	EMPLOYEES PROVIDENT FUND BOARD [SSH]	-11,000	1,627,513	15.54	
15 Aug 2022 - 15 Aug 2022	ATRIUM	HONG REALTY (PRIVATE) LIMITED [SSH]	5,500	20,872	8.5	10 Aug 2022 - 10 Aug 2022	CIMB	EMPLOYEES PROVIDENT FUND BOARD [SSH]	-7,082	1,638,513	15.64	
15 Aug 2022 - 15 Aug 2022	ATRIUM	HONG LEONG COMPANY (MALAYSIA) BERHAD [SSH]	5,500	20,872	8.5							
	ATRIUM	KWEK LENG BENG [SSH]	5,500	20,872	8.5	11 Aug 2022 - 11 Aug 2022	CIMB	KUMPULAN WANG PERSARAAN (DIPERBADANKAN) [SSH]	422	710,380	6.78	
15 Aug 2022 - 15 Aug 2022						09 Aug 2022 - 09 Aug 2022	CIMB	EMPLOYEES PROVIDENT FUND BOARD [SSH]	-5,550	1,645,595	15.71	
15 Aug 2022 - 15 Aug 2022	ATRIUM	TAN SRI QUEK LENG CHAN [SSH]	5,500	20,872	8.5	08 Aug 2022 - 08 Aug 2022	CIMB	EMPLOYEES PROVIDENT FUND BOARD [SSH]	-6,000	1,651,145	15.76	
15 Aug 2022 - 15 Aug 2022	ATRIUM	KWEK LENG KEE [SSH]	5,500	20,872	8.5	08 Aug 2022 - 08 Aug 2022	CIMB	KUMPULAN WANG PERSARAAN (DIPERBADANKAN) [SSH]	-1,000	709,958	6.77	
15 Aug 2022 - 15 Aug 2022	ATRIUM	GUOLINE CAPITAL ASSETS LIMITED [SSH]	5,500	20,872	8.5	05 Aug 2022 - 05 Aug 2022	CIMB	EMPLOYEES PROVIDENT FUND BOARD [SSH]	-5,498	1,657,145	15.82	
15 Aug 2022 - 15 Aug 2022	ATRIUM	HL HOLDINGS SDN BHD [SSH]	5,500	20,872	8.5	04 Aug 2022 - 04 Aug 2022	CIMB	EMPLOYEES PROVIDENT FUND BOARD [SSH]	-8,669	1,662,643	15.87	
15 Aug 2022 - 15 Aug 2022	ATRIUM	DAVOS INVESTMENT HOLDINGS PRIVATE LIMITED [SSH]	5,500	20,872	8.5	10 Aug 2022 - 10 Aug 2022	CLMT	EMPLOYEES PROVIDENT FUND BOARD [SSH]	-300	290,774	13.492	
15 Aug 2022 - 15 Aug 2022	ATRIUM	HONG LEONG INVESTMENT HOLDINGS PTE. LTD. [SSH]	5,500	20,872	8.5	16 Aug 2022 - 16 Aug 2022	CRESBLD	MR YONG SHANG MING [DIR/CEO]	1,033	70,081	43.231	
15 Aug 2022 - 15 Aug 2022	ATRIUM	HONG REALTY (PRIVATE) LIMITED [SSH]	5,500	20,872	8.5	16 Aug 2022 - 16 Aug 2022	CRESBLD	SC YONG HOLDINGS SDN BHD [SSH]	1,033	70,081	43.231	
15 Aug 2022 - 15 Aug 2022	ATRIUM	HONG LEONG COMPANY (MALAYSIA) BERHAD [SSH]	5,500	20,872	8.5	16 Aug 2022 - 16 Aug 2022	CRESBLD	MADAM KOH HUA LAN [DIR/CEO]	1,033	70,081	43.231	
15 Aug 2022 - 15 Aug 2022	ATRIUM	KWEK LENG BENG [SSH]	5,500	20,872	8.5	16 Aug 2022 - 16 Aug 2022	CRESBLD	MR YONG SHANG MING [SSH]	1,033	70,081	43.231	
15 Aug 2022 - 15 Aug 2022	AXIATA	EMPLOYEES PROVIDENT FUND BOARD [SSH]	-155	1,533,346	16.709	16 Aug 2022 - 16 Aug 2022	CRESBLD	MADAM KOH HUA LAN [SSH]	1,033	70,081	43.231	
11 Aug 2022 - 11 Aug 2022	AXIATA	EMPLOYEES PROVIDENT FUND BOARD [SSH]	-302	1,533,501	16.711							
						16 Aug 2022 - 16 Aug 2022	CRESBLD	MISS YONG TIOK CHIN [SSH]	1,033	70,081	43.231	
16 Aug 2022 - 16 Aug 2022	AXREIT	EMPLOYEES PROVIDENT FUND BOARD [SSH]	-402	265,130	16.156	16 Aug 2022 - 16 Aug 2022	CRESBLD	MISS YONG TIOK KENG [DIR/CEO]	1,033	70,081	43.231	
15 Aug 2022 - 15 Aug 2022	AXREIT	EMPLOYEES PROVIDENT FUND BOARD [SSH]	-321	265,533	16.181	16 Aug 2022 - 16 Aug 2022	CRESBLD	MISS YONG TIOK NEE [SSH]	1,033	70,081	43.231	
10 Aug 2022 - 10 Aug 2022	AXREIT	EMPLOYEES PROVIDENT FUND BOARD [SSH]	-24	265,854	16.2	16 Aug 2022 - 16 Aug 2022	CRESBLD	MISS YONG TIOK KENG [SSH]	1,033	70,081	43.231	
16 Aug 2022 - 16 Aug 2022	BAUTO	PRUDENTIAL PLC [SSH]	-95	62,423	5.371	18 Aug 2022 - 18 Aug 2022	CRG	DATO' SRI CHIANG FONG YEE [DIR/CEO]	24	275,795	34.232	
16 Aug 2022 - 17 Aug 2022	BAUTO	LEMBAGA TABUNG HAJI [SSH]	110	59,648	5.133	18 Aug 2022 - 18 Aug 2022	CRG	DATO' SRI CHIANG FONG YEE [SSH]	24	202,155	25.092	
12 Aug 2022 - 15 Aug 2022	BAUTO	LEMBAGA TABUNG HAJI [SSH]	200	59,538	5.123	15 Aug 2022 - 15 Aug 2022	CRG	DATO' SRI CHIANG FONG YEE [DIR/CEO]	20	275,770	34.229	
15 Aug 2022 - 16 Aug 2022	BESHOM	MADAM TAN KENG SONG [SSH]	60	79,556	26.51	15 Aug 2022 - 15 Aug 2022	CRG	DATO' SRI CHIANG FONG YEE [SSH]	20	202,131	25.089	
15 Aug 2022 - 16 Aug 2022	BESHOM	MADAM PHAN VAN DENH [SSH]	60	79,073	26.349	12 Aug 2022 - 12 Aug 2022	CRG	DATO' SRI CHIANG FONG YEE [DIR/CEO]	95	275,750	34.227	
15 Aug 2022 - 16 Aug 2022	BESHOM	MR TAN KENG KANG [SSH]	60	79,073	26.349	12 Aug 2022 - 12 Aug 2022	CRG	DATO' SRI CHIANG FONG YEE [SSH]	95	202,111	25.087	
15 Aug 2022 - 16 Aug 2022	BESHOM	MR TAN KENG KANG [DIR/CEO]	60	79,073	26.349							
						11 Aug 2022 - 11 Aug 2022	CTOS	EMPLOYEES PROVIDENT FUND BOARD [SSH]	1,726	145,628	6.304	
12 Aug 2022 - 12 Aug 2022	BIMB	EMPLOYEES PROVIDENT FUND BOARD [SSH]	-210	296,176	13.742	15 Aug 2022 - 15 Aug 2022	CYPARK	MR CHUNG CHEE YANG [SSH]	1,000	31,000	5.265	
11 Aug 2022 - 11 Aug 2022	BIMB	EMPLOYEES PROVIDENT FUND BOARD [SSH]	-295	296,386	13.752	12 Aug 2022 - 12 Aug 2022	DAYANG	URUSHARTA JAMAAH SDN. BHD. [SSH]	960	89,455	7.73	

Disclaimer: The Information in Insider Activity is extracted from www.shareinvestor.com/fundamental/insider_trades. The information on this page is provided as a service to readers. It does not constitute financial advice and/or any investment recommendations. We assume no liability for damages resulting from or arising out of the use of such information. Whilst every effort is made to ensure accuracy, the information presented is not the official record of shareholder filings. Readers are advised to read the original filings on the Bursa Malaysia website at www.bursamalaysia.com







StromWatch Asia Tele :+65.9817.3378 Email : II.stromasia@gmail.com WWW.STROMWATCH.SWISS

INSIDER ACTIVITY

Notice Period is 14 August 2022 – 20 August 2022

				FRI	DAY AUG 26, 2022	'e	t	33
			Notice Period is 14 Augu	st 2022 – 20	August 2022			
Bought / (Sold) ['000]	No. of S After T ['00	Trade	Effective Change Date	Stock	Buyer/ Seller Name [Classification]	Bought / (Sold) ['000]	No. of S After 1 ['00	Trade
ſotal	Total	% Held		Name		Total	Total	% Held
186	801,131	14.2	10 Aug 2022 - 10 Aug 2022	INARI	EMPLOYEES PROVIDENT FUND BOARD [SSH]	-496	327,657	8.833
28	4,978	7.779	16 Aug 2022 - 16 Aug 2022	IOICORP	EMPLOYEES PROVIDENT FUND BOARD [SSH]	-2,056	655,483	10.551
-			15 Aug 2022 - 15 Aug 2022	IOICORP	EMPLOYEES PROVIDENT FUND BOARD [SSH]	-3,000	657,540	10.584
15	4,950	7.734	12 Aug 2022 - 12 Aug 2022	IOICORP	EMPLOYEES PROVIDENT FUND BOARD [SSH]	-1,994	660,540	10.633
15	4,935	7.711	11 Aug 2022 - 11 Aug 2022	IOICORP	EMPLOYEES PROVIDENT FUND BOARD [SSH]	-2,284	662,534	10.665
			10 Aug 2022 - 10 Aug 2022	IOICORP	EMPLOYEES PROVIDENT FUND BOARD [SSH]	-926	664,818	10.702
2,777	406,057	42.642	16 Aug 2022 - 16 Aug 2022	IOIPG	EMPLOYEES PROVIDENT FUND BOARD [SSH]	-500	443,971	8.063
2,777	406,057	42.642	12 Aug 2022 - 12 Aug 2022	IOIPG	EMPLOYEES PROVIDENT FUND BOARD [SSH]	-32	444,471	8.072
60	408,834	42.934	19 Aug 2022 - 19 Aug 2022	IWCITY	MR LIM CHEN HERNG [DIR/CEO]	51	51	0.006
60	408,834	42.934	17 Aug 2022 - 17 Aug 2022	JADEM	DATO' SRI CHONG WEI CHUAN [SSH]	700	25,597	7.803
163	408,894	42.94	17 Aug 2022 - 17 Aug 2022	JADEM	X INFINITY HOLDING SDN. BHD. [SSH]	700	22,205	6.769
163	408,894	42.94	17 Aug 2022 - 17 Aug 2022	JADEM	X INFINITY GROUP BERHAD [SSH]	700	22,205	6.769
73	409,057	42.957	15 Aug 2022 - 15 Aug 2022	JADEM	DATO' SRI CHONG WEI CHUAN [SSH]	-580	24,897	7.59
73	409,057	42.957	15 Aug 2022 - 15 Aug 2022	JADEM	X INFINITY GROUP BERHAD [SSH]	-580	21,505	6.556
163	209,326	10.828	15 Aug 2022 - 15 Aug 2022	JADEM	X INFINITY HOLDING SDN. BHD. [SSH]	-580	21,505	6.556
80	209,489	10.836	11 Aug 2022 - 12 Aug 2022	JADEM	DATO' SRI CHONG WEI CHUAN [SSH]	-1,150	25,477	7.767
5000	219 600	7.626				1.150		4 700

Notice Period is 14 Augus	st 2022 – 20	20 August 2022				Notice P
			Bought	No. of S		
Effective Change Date	Stock	Buyer/ Seller Name [Classification]	/ (Sold) ['000]	After T ['00		Effective
	Name		Total	Total	%	
	-				Held	
12 Aug 2022 - 12 Aug 2022	DIALOG	EMPLOYEES PROVIDENT FUND BOARD [SSH]	186	801,131	14.2	10 Aug 202
17 Aug 2022 - 17 Aug 2022	DLADY	AMANAHRAYA TRUSTEES BERHAD - AMANAH SAHAM BUMIPUTERA [SSH]	28	4,978	7.779	16 Aug 202
12 Aug 2022 - 12 Aug 2022	DLADY	AMANAHRAYA TRUSTEES BERHAD - AMANAH SAHAM BUMIPUTERA [SSH]	15	4,950	7.734	12 Aug 202
11 Aug 2022 - 11 Aug 2022	DLADY	AMANAHRAYA TRUSTEES BERHAD - AMANAH SAHAM	15	4,935	7.711	11 Aug 202
11 Aug 2022 - 11 Aug 2022	DEADT	BUMIPUTERA [SSH]	10	4,500	7.711	10 Aug 202
17 Aug 2022 - 17 Aug 2022	DPHARMA	PERMODALAN NASIONAL BERHAD [SSH]	-2,777	406,057	42.642	16 Aug 202
17 Aug 2022 - 17 Aug 2022	DPHARMA	YAYASAN PELABURAN BUMIPUTRA [SSH]	-2,777	406,057	42.642	12 Aug 202
16 Aug 2022 - 16 Aug 2022	DPHARMA	PERMODALAN NASIONAL BERHAD [SSH]	-60	408,834	42.934	19 Aug 202
16 Aug 2022 - 16 Aug 2022	DPHARMA	YAYASAN PELABURAN BUMIPUTRA [SSH]	-60	408,834	42.934	17 Aug 202
15 Aug 2022 - 15 Aug 2022	DPHARMA	PERMODALAN NASIONAL BERHAD [SSH]	-163 -163	408,894	42.94 42.94	17 Aug 202
15 Aug 2022 - 15 Aug 2022 11 Aug 2022 - 11 Aug 2022	DPHARMA DPHARMA	YAYASAN PELABURAN BUMIPUTRA [SSH] PERMODALAN NASIONAL BERHAD [SSH]	-103	408,894 409,057	42.94	17 Aug 202
11 Aug 2022 - 11 Aug 2022 11 Aug 2022 - 11 Aug 2022	DPHARMA	YAYASAN PELABURAN BUMIPUTRA [SSH]	-73	409,057	42.957	15 Aug 202 15 Aug 202
16 Aug 2022 - 16 Aug 2022	DRBHCOM	EMPLOYEES PROVIDENT FUND BOARD [SSH]	-163	209,326	10.828	15 Aug 202
15 Aug 2022 - 15 Aug 2022	DRBHCOM	EMPLOYEES PROVIDENT FUND BOARD [SSH]	-80	209,489	10.836	11 Aug 202
19 Aug 2022 - 19 Aug 2022	DSONIC	DATUK HAJI ABU HANIFAH BIN NOORDIN [SSH]	5,000	218,699	7.636	11 Aug 202
18 Aug 2022 - 18 Aug 2022	DSONIC	DATUK HAJI ABU HANIFAH BIN NOORDIN [SSH]	3,453	213,699	7.461	11 Aug 202
15 Jul 2022 - 15 Jul 2022	DSONIC	URUSHARTA JAMAAH SDN. BHD. [SSH]	-490	264,006	9.217	16 Aug 202
15 Aug 2022 - 15 Aug 2022	DSONIC	DATUK HAJI ABU HANIFAH BIN NOORDIN [SSH]	1,648	210,246	7.34	15 Aug 202
12 Aug 2022 - 12 Aug 2022	DSONIC	MR CHEW BEN BEN [SSH]	-3,850	235,454	8.22	15 Aug 202
12 Aug 2022 - 12 Aug 2022	DSONIC	DATUK HAJI ABU HANIFAH BIN NOORDIN [SSH]	1,716	208,580	7.283	15 Aug 202
15 Aug 2022 - 15 Aug 2022	DSONIC	DATUK HAJI ABU HANIFAH BIN NOORDIN [SSH]	1,648	210,228	7.34	17 Aug 202
16 Aug 2022 - 16 Aug 2022 16 Aug 2022 - 16 Aug 2022	ECOFIRS ECOFIRS	DATO' TIONG KWING HEE [DIR/CEO] DATO' TIONG KWING HEE [SSH]	75 75	76,192 76,192	6.516 6.516	17 Aug 202
15 Aug 2022 - 15 Aug 2022	ECOFIRS	MR TEOH SENG AUN [SSH]	1,100	85,750	7.333	16 Aug 202
15 Aug 2022 - 15 Aug 2022	ECOFIRS	DATO' TIONG KWING HEE [SSH]	125	76,116	6.509	16 Aug 202 16 Aug 202
15 Aug 2022 - 15 Aug 2022	ECOFIRS	DATO' TIONG KWING HEE [DIR/CEO]	125	76,116	6.509	12 Aug 202
12 Aug 2022 - 12 Aug 2022	ECOFIRS	MR TAN YOU TIONG [SSH]	-1,500	162,694	13.913	15 Aug 202
12 Aug 2022 - 12 Aug 2022	ECOFIRS	ASPIREWELL SDN BHD [SSH]	-1,500	83,000	7.098	10 Aug 202
15 Aug 2022 - 16 Aug 2022	EG	DATO' KANG PANG KIANG [DIR/CEO]	814	60,064	15.039	16 Aug 202
15 Aug 2022 - 16 Aug 2022	EG	DATO' KANG PANG KIANG [SSH]	814	60,064	15.039	15 Aug 202
18 Aug 2022 - 18 Aug 2022	ENGTEX	DATO' NG HOOK [DIR/CEO]	300	125,018	28.758	15 Aug 202
18 Aug 2022 - 18 Aug 2022	ENGTEX	DATO' NG HOOK [SSH]	300	125,018	28.758	15 Aug 202
18 Aug 2022 - 18 Aug 2022	ENGTEX	DATIN YAP SENG KUAN [SSH]	300	125,018	28.758	12 Aug 202
18 Aug 2022 - 18 Aug 2022	ENGTEX	DATIN YAP SENG KUAN [DIR/CEO]	300	125,018	28.758	12 Aug 202
17 Aug 2022 - 17 Aug 2022 17 Aug 2022 - 17 Aug 2022	ENGTEX	DATO' NG HOOK [SSH] DATIN YAP SENG KUAN [DIR/CEO]	210 210	124,718 124,718	28.689 28.689	10 Aug 202
17 Aug 2022 - 17 Aug 2022	ENGTEX	DATO' NG HOOK [DIR/CEO]	210	124,718	28.689	10 Aug 202
17 Aug 2022 - 17 Aug 2022	ENGTEX	DATIN YAP SENG KUAN [SSH]	210	124,718	28.689	15 Aug 202
16 Aug 2022 - 16 Aug 2022	F&N	EMPLOYEES PROVIDENT FUND BOARD [SSH]	79	48,127	13.122	12 Aug 202
12 Aug 2022 - 12 Aug 2022	F&N	EMPLOYEES PROVIDENT FUND BOARD [SSH]	-86	48,049	13.1	11 Aug 202
11 Aug 2022 - 11 Aug 2022	F&N	EMPLOYEES PROVIDENT FUND BOARD [SSH]	19	48,135	13.124	10 Aug 202
12 Aug 2022 - 12 Aug 2022	FFB	EMPLOYEES PROVIDENT FUND BOARD [SSH]	233	106,462	5.73	16 Aug 202
11 Aug 2022 - 11 Aug 2022	FFB	EMPLOYEES PROVIDENT FUND BOARD [SSH]	478	106,229	5.718	15 Aug 202
10 Aug 2022 - 10 Aug 2022	FFB	EMPLOYEES PROVIDENT FUND BOARD [SSH]	861	105,751	5.692	12 Aug 202
17 Aug 2022 - 18 Aug 2022	FIAMMA	MR NGO WEE BIN [SSH]	-4,000	59,888	11.792	12 Aug 202
16 Aug 2022 - 16 Aug 2022	GAMUDA	EMPLOYEES PROVIDENT FUND BOARD (EPF BOARD) [SSH]	-522	374,904	14.68	12 Aug 202
16 Aug 2022 - 19 Aug 2022	GAMUDA	RAJA DATO' SERI ELEENA BINTI ALMARHUM SULTAN AZLAN MUHIBBUDDIN SHAH AL-MAGHFUR-LAH [DIR/CEO]	-663	113,065	4.43	12 Aug 202
15 Aug 2022 - 15 Aug 2022	GAMUDA	EMPLOYEES PROVIDENT FUND BOARD (EPF BOARD) [SSH]	-597	375,426	14.7	12 Aug 202
12 Aug 2022 - 12 Aug 2022	GAMUDA	EMPLOYEES PROVIDENT FUND BOARD (EPF BOARD) [SSH]	-584	376,023	14.72	12 Aug 202 12 Aug 202
15 Aug 2022 - 15 Aug 2022	GAMUDA	KUMPULAN WANG PERSARAAN (DIPERBADANKAN) [KWAP] [SSH]	-107	201,540	7.89	10 Aug 202
11 Aug 2022 - 11 Aug 2022	GAMUDA	EMPLOYEES PROVIDENT FUND BOARD (EPF BOARD) [SSH]	-255	376,607	14.75	12 Aug 202
16 Aug 2022 - 16 Aug 2022	GASMSIA	EMPLOYEES PROVIDENT FUND BOARD [SSH]	-360	64,369	5.013	17 Aug 202
15 Aug 2022 - 15 Aug 2022	GASMSIA	EMPLOYEES PROVIDENT FUND BOARD [SSH]	172	64,729	5.041	17 Aug 202
12 Aug 2022 - 12 Aug 2022	GASMSIA	EMPLOYEES PROVIDENT FUND BOARD [SSH]	-231	64,557	5.028	17 Aug 202
10 Aug 2022 - 10 Aug 2022	GASMSIA	EMPLOYEES PROVIDENT FUND BOARD [SSH]	-320	64,788	5.046	11 Aug 202
19 Aug 2022 - 19 Aug 2022	GCB-WB	MR HIA CHENG [DIR/CEO]	-400	7,263	7.234	10 Aug 202
19 Aug 2022 - 19 Aug 2022	GLOMAC	DATUK FONG LOONG TUCK [DIR/CEO]	1	133,296	17.359	16 Aug 202
16 Aug 2022 - 19 Aug 2022	GTRONIC	MR NG KWENG CHONG [DIR/CEO]	16	39,578	5.91	16 Aug 202
15 Aug 2022 - 15 Aug 2022	HARTA	EMPLOYEES PROVIDENT FUND BOARD [SSH]	-26,723	170,014	4.96	16 Aug 202 15 Aug 202
12 Aug 2022 - 12 Aug 2022 11 Aug 2022 - 11 Aug 2022	HARTA	EMPLOYEES PROVIDENT FUND BOARD [SSH] EMPLOYEES PROVIDENT FUND BOARD [SSH]	-23,603 -8,184	196,737 220,340	5.74 6.428	15 Aug 202
10 Aug 2022 - 10 Aug 2022	HARTA	EMPLOYEES PROVIDENT FUND BOARD [SSH]	-5,092	228,524	6.667	15 Aug 202
10 Aug 2022 - 10 Aug 2022	HEKTAR	HEKTAR BLACK SDN BHD [SSH]	-175	143,792	30.512	15 Aug 202
16 Aug 2022 - 16 Aug 2022	HLBANK	EMPLOYEES PROVIDENT FUND BOARD [SSH]	1,596	215,979	10.351	17 Aug 202
15 Aug 2022 - 15 Aug 2022	HLBANK	EMPLOYEES PROVIDENT FUND BOARD [SSH]	-318	214,383	10.274	16 Aug 202
12 Aug 2022 - 12 Aug 2022	HLBANK	EMPLOYEES PROVIDENT FUND BOARD [SSH]	-288	214,701	10.289	16 Aug 202 15 Aug 202
11 Aug 2022 - 11 Aug 2022	HLBANK	EMPLOYEES PROVIDENT FUND BOARD [SSH]	-394	214,990	10.303	12 Aug 202
10 Aug 2022 - 10 Aug 2022	HLBANK	EMPLOYEES PROVIDENT FUND BOARD [SSH]	-141	215,384	10.322	11 Aug 202
17 Aug 2022 - 17 Aug 2022	НРРНВ	MR KOK HON SENG [SSH]	100	237,992	61.271	10 Aug 202
17 Aug 2022 - 17 Aug 2022	НРРНВ	MADAM NG SOH HOON [DIR/CEO]	100	237,992	61.27	16 Aug 202
17 Aug 2022 - 17 Aug 2022 17 Aug 2022 - 17 Aug 2022	НРРНВ	MR KOK HON SENG [DIR/CEO] MADAM NG SOH HOON [SSH]	100 100	237,992 237,992	61.271 61.27	11 Aug 202
19 Aug 2022 - 19 Aug 2022	HUBLINE	MR ROYSTON LING ING DING [DIR/CEO]	11,000	105,290	2.455	10 Aug 202
19 Aug 2022 - 19 Aug 2022	HUBLINE	MISS KATRINA LING SHIEK NGEE [DIR/CEO]	11,000	105,290	2.455	18 Aug 202
19 Aug 2022 - 19 Aug 2022	HUBLINE	MR DENNIS LING LI KUANG [DIR/CEO]	11,000	105,290	2.454	17 Aug 202
16 Aug 2022 - 16 Aug 2022	IGBCR	MR TAN BOON LEE [DIR/CEO]	500	14,964	0.643	16 Aug 202
18 Aug 2022 - 18 Aug 2022	IGBREIT	KUMPULAN WANG PERSARAAN (DIPERBADANKAN) [SSH]	68	263,848	7.363	16 Aug 202
16 Aug 2022 - 16 Aug 2022	IGBREIT	EMPLOYEES PROVIDENT FUND BOARD ("EPF BOARD") [SSH]	35	411,261	11.478	17 Aug 202
17 Aug 2022 - 17 Aug 2022	IGBREIT	KUMPULAN WANG PERSARAAN (DIPERBADANKAN) [SSH]	41	263,780	7.361	15 Aug 202
16 Aug 2022 - 16 Aug 2022	IGBREIT	KUMPULAN WANG PERSARAAN (DIPERBADANKAN) [SSH]	18	263,739	7.36	12 Aug 202
10 Aug 2022 - 10 Aug 2022	IGBREIT	EMPLOYEES PROVIDENT FUND BOARD ("EPF BOARD") [SSH]	80	411,226	11.477	11 Aug 202
16 Aug 2022 - 16 Aug 2022	IHH	EMPLOYEES PROVIDENT FUND BOARD [SSH]	-1,273	838,245	9.519	12 Aug 202
15 Aug 2022 - 15 Aug 2022	ІНН	EMPLOYEES PROVIDENT FUND BOARD [SSH] EMPLOYEES PROVIDENT FUND BOARD [SSH]	-87 -335	839,518 839.606	9.533 9.534	16 Aug 202
12 Aug 2022 - 12 Aug 2022 11 Aug 2022 - 11 Aug 2022	ІНН	EMPLOYEES PROVIDENT FUND BOARD [SSH] EMPLOYEES PROVIDENT FUND BOARD [SSH]	-335 -586	839,606 839,940	9.534 9.538	16 Aug 202
10 Aug 2022 - 10 Aug 2022	IHH	EMPLOYEES PROVIDENT FUND BOARD [SSH]	-362	840,526	9.545	12 Aug 202
10 Aug 2022 - 10 Aug 2022	IJM	URUSHARTA JAMAAH SDN BHD [SSH]	309	216,432	6.14	12 Aug 202
12 Aug 2022 - 12 Aug 2022	IMPIANA	DATO' SERI ISMAIL @ FAROUK BIN ABDULLAH [DIR/CEO]	-250	644,321	44.61	28 Jul 2022
12 Aug 2022 - 12 Aug 2022	IMPIANA	DATO' SERI ISMAIL @ FAROUK BIN ABDULLAH [SSH]	-250	644,321	44.61	28 Jul 2022
12 Aug 2022 - 12 Aug 2022	IMPIANA	IMPIANA SDN BHD [SSH]	-250	350,577	24.272	16 Aug 202
18 Aug 2022 - 18 Aug 2022	INARI	KUMPULAN WANG PERSARAAN (DIPERBADANKAN) [SSH]	-883	350,780	9.456	16 Aug 202
15 Aug 2022 - 15 Aug 2022	INARI	EMPLOYEES PROVIDENT FUND BOARD [SSH]	618	329,575	8.885	16 Aug 202
12 Aug 2022 - 12 Aug 2022	INARI	EMPLOYEES PROVIDENT FUND BOARD [SSH]	1,300	328,957	8.868	12 Aug 202

12 Aug 2022: 1 Aug 202200000P00000PC FIND BOAD DISAID1.9.480.9.4811 Aug 2022: 1 Aug 202200000EMPLOYEES PROVIDENT FUND BOAD DISAID3.0.4044.0.7114 Aug 2022: 1 Aug 202200000EMPLOYEES PROVIDENT FUND BOAD DISAID3.0044.0.7117 Aug 2022: 1 Aug 2022:00000EMPLOYEES PROVIDENT FUND BOAD DISAID3.003.0018 Aug 2022: 1 Aug 2022:AUG 201MAID 201MAID 2013.003.003.0017 Aug 2022: 1 Aug 2022:AUG 201AUG 201MAID 2013.003.003.003.0017 Aug 2022: 1 Aug 2022:AUG 201N.NENNY FOLDINE DISAID BIG SIGI3.002.003.003.0015 Aug 2022: 1 Aug 2022:AUG 201N.NENNY FOLDINE SIN HIG SIGI3.1002.003.003.0016 Aug 2022: 1 Aug 2022:JADMX.INENNY FOLDINE SIN HIG SIGI3.1002.003.003.0011 Aug 2022: 1 Aug 2022:JADMX.INENNY FOLDINE SIN HIG SIGI3.1001.1003.001.10016 Aug 2022: 1 Aug 2022:JADMX.INENNY FOLDINE SIN HIG SIGI3.1001.1003.001.10016 Aug 2022: 1 Aug 2022:JADMNAIN FETH KAN AN [SIGI]3.1001.1001.1001.10016 Aug 2022: 1 Aug 2022:JADMAUT SETH KAN AN [SIGI]3.001.1001.1001.10016 Aug 2022: 1 Aug 2022:JADMAUT SETH KAN AN [SIGI]3.001.1001.1001.10016 Aug 2022: 1 Aug 2022:JADMAUT SETH KAN AN [SIGI]3.00 <th>10.58410.63310.64510.7028.0638.07028.0636.7696.7596.7596.7596.7596.7596.7596.7306.7316.7336.7346.7497.7096.9346.4937.7096.9346.9437.7097.9447.70910.73010.73110.73210.73248.4870.71248.485</th>	10.58410.63310.64510.7028.0638.07028.0636.7696.7596.7596.7596.7596.7596.7596.7306.7316.7336.7346.7497.7096.9346.4937.7096.9346.9437.7097.9447.70910.73010.73110.73210.73248.4870.71248.485
11 Aug 2022 - 1 Aug 2022100099Derive Pervioant Fund Board [Sin]2,3444,24312 Aug 2022 - 1 Aug 202210070Derivortis Pervioant Fund Board [Sin]34,44413 Aug 2022 - 1 Aug 202210070Derivortis Pervioant Fund Board [Sin]34,44414 Aug 2022 - 1 Aug 2022JADRMELL MCSHERKE [Sin]CEID310217 Aug 2022 - 7 Aug 2022JADRMELL MCSHERKE [Sin]CEID33217 Aug 2022 - 7 Aug 2022JADRX.INNIYY MCL MCS BOARD [Sin]33215 Aug 2022 - 1 Aug 2022JADRNINNIY MCL MCS BOARD [Sin]33215 Aug 2022 - 1 Aug 2022JADRX.INNIYY MCL MCS BOARD [Sin]432215 Aug 2022 - 1 Aug 2022JADRX.INNIYY MCL MCS BOARD [Sin]41,1302216 Aug 2022 - 1 Aug 2022JADRX.INNIYY MCL MCS BOARD [Sin]4,13022217 Aug 2022 - 1 Aug 2022JADRX.INNIYY MCL MCS BOARD [Sin]4,3001,3001,500116 Aug 2022 - 1 Aug 2022JADRX.INNIYY MCL MCS BOARD [Sin]4,3001,3001,500116 Aug 2022 - 1 Aug 2022JADRK.INNIY MCL MCS BOARD [Sin]3,3001,500111,3001,3001,3001,50016 Aug 2022 - 1 Aug 2022JADRAUR AND [Sin]JADR1,3001,3001,3001,50011,3001,3001,3001,3001,3001,3001,3001,3001,3001,300 <td< td=""><td>10.665 10.702 8.063 8.702 0.006 7.803 6.759 6.556 6.733 6.733 6.733 6.733 6.733 6.733 6.733 6.733 6.734 6.735 6.733 6.733 6.734 6.735 6.944 6.444 6.434 7.07 7.049 12.94 7.707 7.049 10.055 10.055 10.055 10.055 10.054 10.054 10.754 10.754 10.754 10.754</td></td<>	10.665 10.702 8.063 8.702 0.006 7.803 6.759 6.556 6.733 6.733 6.733 6.733 6.733 6.733 6.733 6.733 6.734 6.735 6.733 6.733 6.734 6.735 6.944 6.444 6.434 7.07 7.049 12.94 7.707 7.049 10.055 10.055 10.055 10.055 10.054 10.054 10.754 10.754 10.754 10.754
10.4.0.022-10.4.0.2022 00070 EMPLOYES PROVIDENT PLAND BOARD [Stri] 4050 443371 15.4.0.2022-16.4.0.2022 00970 EMPLOYES PROVIDENT PLAND BOARD [Stri] 32 444171 15.4.0.2022-16.4.0.2022 00970 EMPLOYES PROVIDENT PLAND BOARD [Stri] 370 24,000 17.4.0.2022-17.4.0.2022 JOBM XINNITY HOLMNE SCH. BEND [Stri] 700 22,005 17.4.0.2022-17.4.0.2022 JOBM XINNITY HOLMNE SCH. BEND [Stri] 700 22,005 15.4.0.2022-15.4.0.2022 JOBM XINNITY HOLMNE SCH. BEND [Stri] 700 22,005 15.4.0.2022-15.4.0.2022 JOBM XINNITY HOLMNE SCH. BEND [Stri] 1,100 24,007 14.0.4.0.222-12.4.0.2022 JOBM XINNITY HOLMNE SCH. BEND [Stri] 1,100 24,007 14.0.4.0.222-12.4.0.2022 JOBM XINNITY HOLMNE SCH. BEND [Stri] 1,100 24,007 15.4.0.2022-15.4.0.2022 JOBM XINNITY HOLMNE SCH. BEND [Stri] 1,100 24,007 16.4.0.2022-16.4.0.2022 JOBM XINNITY HOLMNE SCH. BEND [Stri] 1,100 1,100 16.4.0.2022-16.4.0.202 JOBM	10.702 8.063 8.072 8.063 8.072 0.006 7.803 6.759 6.556 6.757 6.733 6.733 6.733 6.734 6.735 6.094 6.094 6.094 6.434 6.433 5.34 7.07 7.09 6.094 6.433 5.34 7.07 7.09 10.354 10.055 10.055 10.054 10.054 10.054 10.739 10.739
15 A.g. 2022: 1 A.g. 2022OPCOPC/PES PROVIDER TRADE DOADE [SH]50043.9712 A.g. 2022: 1 A.g. 2022ORCYMELLAN CERSE PROVIDER TRADE DOADE [SH]70025.0717 A.g. 2022: 1 A.g. 2022JOEMDATO SIN CHOME VEI CHAUNE [SH]70025.0717 A.g. 2022: 1 A.g. 2022JOEMX INNITY HOLINE SON HEID [SH]70022.0515 A.g. 2022: 1 A.g. 2022JOEMX INNITY HOLINE SON HEID [SH]70022.0515 A.g. 2022: 1 A.g. 2022JOEMX INNITY HOLINE SON HEID [SH]71022.0515 A.g. 2022: 1 A.g. 2022JOEMX INNITY HOLINE SON HEID [SH]71022.0516 A.g. 2022: 1 A.g. 2022JOEMX INNITY HOLINE SON HEID [SH]71022.0517 A.g. 2022: 1 A.g. 2022JOEMX INNITY HOLINE SON HEID [SH]71022.0516 A.g. 2022: 1 A.g. 2022JOEMX INNITY HOLINE SON HEID [SH]71071071017 A.g. 2022: 1 A.g. 2022JOEMK INNITY HOLINE SON HEID [SH]71071071018 A.g. 2022: 1 A.g. 2022JOEMDATIVE TEH MAN AN [DIPCO]71071071017 A.g. 2022: 1 A.g. 2022JOENDATIVE TEH MAN AN [DIPCO]710071071017 A.g. 2022: 1 A.g. 2022JOENDATIVE TEH MAN AN [DIPCO]30016.0016.0016 A.g. 2022: 1 A.g. 2022JOENDATIVE TEH MAN AN [DIPCO]30016.0016.0017 A.g. 2022: 1 A.g. 2022JOENDATIVE TEH MAN AN [DIPCO]30016.0016.00 <trr<tr>17 A.g. 2022: 1 A.g. 2022<td>8.063 8.072 0.006 7.803 6.769 6.556 6.556 6.737 6.733 6.733 6.734 6.735 6.733 6.733 6.733 6.734 6.434 6.434 6.434 6.434 6.434 6.434 6.434 6.434 6.434 6.434 6.434 6.434 6.434 6.434 6.434 6.434 6.434 6.434 12.94 7.07 7.09 10.055 10.055 10.054 10.054 10.739 10.734</td></trr<tr>	8.063 8.072 0.006 7.803 6.769 6.556 6.556 6.737 6.733 6.733 6.734 6.735 6.733 6.733 6.733 6.734 6.434 6.434 6.434 6.434 6.434 6.434 6.434 6.434 6.434 6.434 6.434 6.434 6.434 6.434 6.434 6.434 6.434 6.434 12.94 7.07 7.09 10.055 10.055 10.054 10.054 10.739 10.734
12 Aug 2022: 1 Aug 20220 INCTYMICHY MCHEN FERNICEAL FINDE DAMD [Sinf]3.204.41711 Pad 2022: 1 Aug 2022JADEMDATO SIG CHOMA VICICUMA [Sinf]7002.20511 Aug 2022: 1 Aug 2022JADEMX INFINITY OLUNIA SIN Fallo SInf]7002.20511 Aug 2022: 1 Aug 2022JADEMX INFINITY OLUNIA SIN Fallo SING]7002.20511 Aug 2022: 1 Aug 2022JADEMX INFINITY OLUNIA SIN Fallo SING]7002.20511 Aug 2022: 1 Aug 2022JADEMX INFINITY OLUNIA SIN Fallo SING]71002.20711 Aug 2022: 1 Aug 2022JADEMX INFINITY OLUNIA SIN Fallo SING]711002.20751 Aug 2022: 1 Aug 2022JADEMX INFINITY OLUNIA SIN Fallo SING]711002.20751 Aug 2022: 1 Aug 2022JADEMX INFINITY OLUNIA SIN Fallo SING]7130071001 Aug 2022: 1 Aug 2022JADEMX INFINITY OLUNIA SIN Fallo SING]7100071001 Aug 2022: 1 Aug 2022JADEMAUT SIN FILM ANA AUG [SING]7100071001 Aug 2022: 1 Aug 2022JANEMDATO SING ILUNZA MISING TUNING FILM ILUNG SING]7000710001 Aug 2022: 1 Aug 2022JANEMDATO SING ILUNZA MISING TUNING SING ILUNG SING]7000710001 Aug 2022: 1 Aug 2022KABGANT CUNING SING ILUNZA MISING710071001 Aug 2022: 1 Aug 2022KABGANT CUNING SING ILUNZA MISING710071001 Aug 2022: 1 Aug 2022KABGANT CUNING SING ILUNZA MISING710071001 Aug 2022: 1 Aug 2022KABGAN	8.072 0.006 7.803 6.769 6.556 6.556 6.556 6.767 6.733 6.733 9.516 6.034 6.044 6.493 6.044 6.493 5.34 6.493 12.94 12.94 12.94 12.94 12.94 12.94 12.94 12.94 12.94 12.94 12.94 12.94 12.94 12.94 12.94 12.94 10.055 10.055 10.055 10.055 10.055 10.055 10.055 10.055 10.054 10.055 1
12 Aug 2022: 1 Aug 20220 INCTYMICHY MCHEN FERNICEAL FINDE DAMD [Sinf]3.204.41711 Pad 2022: 1 Aug 2022JADEMDATO SIG CHOMA VICICUMA [Sinf]7002.20511 Aug 2022: 1 Aug 2022JADEMX INFINITY OLUNIA SIN Fallo SInf]7002.20511 Aug 2022: 1 Aug 2022JADEMX INFINITY OLUNIA SIN Fallo SING]7002.20511 Aug 2022: 1 Aug 2022JADEMX INFINITY OLUNIA SIN Fallo SING]7002.20511 Aug 2022: 1 Aug 2022JADEMX INFINITY OLUNIA SIN Fallo SING]71002.20711 Aug 2022: 1 Aug 2022JADEMX INFINITY OLUNIA SIN Fallo SING]711002.20751 Aug 2022: 1 Aug 2022JADEMX INFINITY OLUNIA SIN Fallo SING]711002.20751 Aug 2022: 1 Aug 2022JADEMX INFINITY OLUNIA SIN Fallo SING]7130071001 Aug 2022: 1 Aug 2022JADEMX INFINITY OLUNIA SIN Fallo SING]7100071001 Aug 2022: 1 Aug 2022JADEMAUT SIN FILM ANA AUG [SING]7100071001 Aug 2022: 1 Aug 2022JANEMDATO SING ILUNZA MISING TUNING FILM ILUNG SING]7000710001 Aug 2022: 1 Aug 2022JANEMDATO SING ILUNZA MISING TUNING SING ILUNG SING]7000710001 Aug 2022: 1 Aug 2022KABGANT CUNING SING ILUNZA MISING710071001 Aug 2022: 1 Aug 2022KABGANT CUNING SING ILUNZA MISING710071001 Aug 2022: 1 Aug 2022KABGANT CUNING SING ILUNZA MISING710071001 Aug 2022: 1 Aug 2022KABGAN	8.072 0.006 7.803 6.769 6.556 6.556 6.556 6.767 6.733 6.733 9.516 6.034 6.044 6.493 6.044 6.493 5.34 6.493 12.94 12.94 12.94 12.94 12.94 12.94 12.94 12.94 12.94 12.94 12.94 12.94 12.94 12.94 12.94 12.94 10.055 10.055 10.055 10.055 10.055 10.055 10.055 10.055 10.054 10.055 1
199000000000000000000000000000000000000	0.006 7.803 6.759 6.759 6.556 6.556 7.767 6.733 9.516 6.733 9.516 6.034 6.493 6.493 6.493 6.493 6.493 6.493 6.493 6.493 10.34 12.94 12.94 12.94 12.94 12.94 12.94 12.94 12.94 12.94 12.94 12.94 12.94 12.94 12.94 12.94 12.94 12.94 12.94 12.94 10.055 10.055 10.055 10.055 10.054 10.055
TY Aug 2022: Y Aug 2022ADBMADV SIG CLANA WIT CHANNASSH70023.057TA Aug 2022: Y Aug 2022JADBMX INFINITY HOLINNS SON BHG. [S3H]70022.057TA Aug 2022: Y Aug 2022JADBMX INFINITY CHOLINNS SON BHG. [S3H]84902.105TA Aug 2022: Y Aug 2022JADBMX INFINITY CHOLINNS SON BHG. [S3H]84902.105TA Aug 2022: Y Aug 2022JADBMX INFINITY CHOLINNS SON BHG. [S3H]1.1052.205TA Aug 2022: Y Aug 2022JADBMX INFINITY CHOLINNS SON BHG. [S3H]1.1052.205TA Aug 2022: Y Aug 2022JADBMX INFINITY CHOLINNS SON BHG. [S3H]1.1052.205TA Aug 2022: Y Aug 2022JADBMX INFINITY CHOLINNS SON BHG. [S3H]1.1052.206TA Aug 2022: Y Aug 2022JADBMX INFINITY CHOLINNS SON BHG. [S3H]1.3001.500TA Aug 2022: Y Aug 2022JADBMDATU K THAKAM AN [JBP/CFO]3.0001.500TA Aug 2022: Y Aug 2022JANAKMDATU K THAKAM AN [JBP/CFO]3.0009.550TA Aug 2022: Y Aug 2022KABDATU K THAKAM AN [JBP/CFO]3.0009.550TA Aug 2022: Y Aug 2022KABDATU K THAKAM AN [JBP/CFO]3.0009.550TA Aug 2022: Y Aug 2022KABDATU K THAKAM AN [JBP/CFO]3.0009.560TA Aug 2022: Y Aug 2022KABDATU K THAKAM AN [JBP/CFO]3.0009.560TA Aug 2022: Y Aug 2022KABDATU K THAKAM AN [JBP/CFO]3.0009.560TA Aug 2022: Y Aug 2022KABDATU K THAKAM AN [JBP/CFO]3.000 <td< td=""><td>7.803 6.759 6.759 6.556 6.556 7.767 6.733 9.516 6.733 9.516 6.044 6.493 6.493 6.493 6.493 6.493 6.493 6.493 6.493 6.493 10.34 12.94 12.94 12.94 12.94 12.94 12.94 12.94 10.055 10.055 10.055 10.055 10.054 10.044 10.044 10.582 10.044 10.044 10.582 10.044 10.044 10.582 10.044 10.044 10.582 10.044 10.044 10.582 10.044 10</td></td<>	7.803 6.759 6.759 6.556 6.556 7.767 6.733 9.516 6.733 9.516 6.044 6.493 6.493 6.493 6.493 6.493 6.493 6.493 6.493 6.493 10.34 12.94 12.94 12.94 12.94 12.94 12.94 12.94 10.055 10.055 10.055 10.055 10.054 10.044 10.044 10.582 10.044 10.044 10.582 10.044 10.044 10.582 10.044 10.044 10.582 10.044 10.044 10.582 10.044 10
17 Aug. 2022 JADEM XINFNITY HOLDING SIN HIPLESPI 700 22.285 17 Aug. 2022 JADEM XINFNITY GRUP BERMAD [San] 700 22.285 18 Aug. 2022 JADEM XINFNITY GRUP BERMAD [San] 380 21.595 18 Aug. 2022 JADEM XINFNITY GRUP BERMAD [San] 580 21.595 11 Aug. 2022 JADEM XINFNITY GRUP BERMAD [San] 11.50 2.507 11 Aug. 2022 JADEM XINFNITY GRUP BERMAD [San] 1.150 2.508 11 Aug. 2022 JADEM XINFNITY GRUP BERMAD [San] 1.150 2.508 13 Aug. 2022 JADEM XINFNITY GRUP BERMAD [San] 1.500 1.0100 14 Aug. 2022 JADEM XINFNITY GRUP BERMAD [San] 1.500 1.0100 14 Aug. 2022 JADEM XINFNITY GRUP BERMAD [San] 1.500 1.0100 15 Aug. 2022 JADEM XINFNITY GRUP BERMAD [San] 1.500 1.500 14 Aug. 2022 JADEM	6.769 6.759 7.59 6.556 6.756 7.767 6.733 9.516 7.09 6.094 6.044 5.34 5.34 5.34 5.34 12.94 7.07 7.049 10.055 10.055 10.055 10.055 10.055 10.055 10.055 10.054 10.044 10.582 10.044 10.542 10.044 10.044 10.542 10.044 10.542 10.044 10.542 10.044 10.542 10.044 10.542 10.044 10.542 10.044 10.542 10.044 10.542 10.044 10.542 10.044 10.542 10.044 10.044 10.542 10.044 10.045 10.055
17 17<	6.769 7.59 6.556 7.767 6.733 9.516 6.733 9.516 6.094 6.493 6.493 5.34 5.34 5.34 5.34 12.94 7.07 12.94 12.94 12.94 10.055
15 Aug 2022-15 Aug 2022 JADEM DATY SIN CHAM WEI CHAMA [SSH] 580 24.897 13 Aug 2022-13 Aug 2022 JADEM XINFNITY GOLD PRADA [SSH] 580 21.505 11 Aug 2022-12 Aug 2022 JADEM XINFNITY GOLD PRADA [SSH] 1.150 2.6477 11 Aug 2022-12 Aug 2022 JADEM XINFNITY GOLD PRADA [SSH] 1.150 2.6855 11 Aug 2022-12 Aug 2022 JADEM XINFNITY GOLD PRADA [SSH] 1.150 2.6855 13 Aug 2022-14 Aug 2022 JADEM XINFNITY GOLD PRADA [SSH] 1.1500 1.1000 15 Aug 2022-15 Aug 2022 JADEM XINFNITY GOLD PRADA [SSH] 1.5000 1.1500 15 Aug 2022-16 Aug 2022 JADEM MIKNITY GOLD PRADA [SSH] 3.000 1.5000 17 Aug 2022-17 Aug 2022 JADEM DATU THA HAAN AN [SSH] 3.000 9.6540 16 Aug 2022-16 Aug 2022 KAB CREEST FAVILINA SIM HANDO YOLSOF DLAIP [SIN/COLD 3.000 9.6540 16 Aug 2022-16 Aug 2022 KAB KINFRY MONCONG COLD AUN [SSH] 3.000 9.6540 17 Aug 2022-17 Aug 2022 KAB KINFRY MANDE NONCONLININ [SSH]	7.59 6.556 7.67 6.733 6.733 9.516 7.09 6.044 6.433 5.34 5.34 5.34 12.94 7.049 10.055 10.055 10.055 10.055 10.055 10.054 10.44 10.552 10.648 10.739 10.739 10.739 10.739
IS Aug 2022-16 Aug 2022 JADEM XIMPINITY CROUP EREMAD [SSH] 580 21.505 IS Aug 2022-12 Aug 2022 JADEM XIMPINITY HOLDING SDN. BHD. [SSH] 1.150 22.685 II Aug 2022-12 Aug 2022 JADEM XIMPINITY HOLDING SDN. BHD. [SSH] 1.150 22.685 II Aug 2022-12 Aug 2022 JADEM XIMPINITY HOLDING SDN. BHD. [SSH] 1.500 2.605 IS Aug 2022-15 Aug 2022 JETSON MIK MINITY HOLDING SDN. BHD. [SSH] 1.500 1.500 IS Aug 2022-15 Aug 2022 JETSON MIK MINITY HOLDING SDN. BHD. [SSH] 1.500 1.500 IS Aug 2022-17 Aug 2022 JATSON DATUL THI KAAN AN [DIV/CED] 3.500 1.500 IS Aug 2022-17 Aug 2022 JANKIN DATO SAFLE, NAZA MIS MINOHO VISOFF DLAP [SINH] 5.000 96.540 IS Aug 2022-16 Aug 2022 KAB CATS SUCCESS (M) SDN BHD [SSH] 5.000 96.540 IS Aug 2022-16 Aug 2022 KAB MADM CHERRY ANE [SINH] 5.000 96.540 IS Aug 2022-16 Aug 2022 KAB MADM CHERRY ANE [SINH] 5.000 96.540 IS Aug 2022-16 Aug 2022 KRB <td< td=""><td>6.556 6.757 6.733 9.516 7.09 6.034 6.433 5.34 5.34 5.34 7.049 10.355 10.055 10.055 10.055 10.055 10.054 10.444 10.552 10.654 10.7798 48.487 0.012</td></td<>	6.556 6.757 6.733 9.516 7.09 6.034 6.433 5.34 5.34 5.34 7.049 10.355 10.055 10.055 10.055 10.055 10.054 10.444 10.552 10.654 10.7798 48.487 0.012
15 Aug 212.22 1.3 Aug 22.22 1.3 Aug 22.23 11 Aug 22.22 12 Aug 22.20 2.40EM AUX OS NIC-ONA WIG LOUAN ISSNI #IDI [SSH] 1.150 2.2477 11 Aug 22.22 12 Aug 22.208 1.150 2.2085 1.150 2.2085 11 Aug 22.21 24 Aug 22.208 MIR NINTY ONE NUM LOONE (SSH] 5.500 2.500 15 Aug 22.22 15 Aug 22.208 MIR NINTY ONE NUM LOONE (SSH] 1.500 1.514 17 Aug 22.21 75 Aug 22.21 JETSON MIR NINTY ONE NUM LOONE (SSH] 1.500 1.514 17 Aug 22.22 17 Aug 22.22 JANKINN DATU STHK HAAN AN [SSH] 4.500 9.540 16 Aug 22.22 16 Aug 22.22 KAB CATSUCCESS (N) SON BHD [SSH] 5.000 9.540 12 Aug 22.22 16 Aug 22.22 KAB MINCTON TONS NULLOONE (SSH] 5.000 9.540 12 Aug 22.22 16 Aug 22.22 KAB MINCTON TONS NULLOONE (SSH] 5.000 9.5450 12 Aug	6.556 7.767 6.733 9.516 7.09 6.044 6.433 5.34 5.34 5.34 7.049 10.955 10.055 10.055 10.055 10.054 10.054 10.44 10.552 10.648 10.7798 48.487 0.012
11 Aug 2022 - 12 Aug 2022 JADEM DATY SIR CHOM WEI CHUAN [SH] -1.150 22,477 11 Aug 2022 - 12 Aug 2022 JADEM X INFINITY GROUP ERIFANG [SH] -1,500 22,585 14 Aug 2022 - 12 Aug 2022 JETSOM M KINGTON TONK KUL LOOKG [SH] 5,500 15,500 15 Aug 2022 - 13 Aug 2022 JETSOM M KINGTON TONK KUL LOOKG [SH] 3,500 16,140 17 Aug 2022 - 13 Aug 2022 JATKOM DATUK TEH KIAN AN [SH] 43,500 15,500 17 Aug 2022 - 13 Aug 2022 JANKOM DATUK TEH KIAN AN [SH] 3,500 15,500 16 Aug 2022 - 16 Aug 2022 JANKOM DATOK STEH KAULON SON BIND [SH] 3,500 96,540 16 Aug 2022 - 16 Aug 2022 KRA VICREST PAVILION SON BIND [SH] 5,500 96,540 16 Aug 2022 - 16 Aug 2022 KRA INADAM CHERRY ANDE TONK CHUN LONG [SH] 3,500 233,840 15 Aug 2022 - 16 Aug 2022 KRA INADAM CHERRY ANDE TONK CHUN LONG [SH] 3,000 135,020 16 Aug 2022 - 16 Aug 2022 KLK INADAM CHERRY ANDE TONK CHUN LONG [SH] 1,000 13,020 15 Aug 2022 - 16 Aug 2022	7.767 6.733 9.516 7.09 6.094 6.044 6.493 5.34 5.34 5.34 5.34 7.07 7.049 19.088 18.506 10.055 10.057 10.055
11 Aug 2022 JADEM X INFINITY HOLDING SON. BHD [SSH] -1,150 22,885 11 Aug 2022 JADEM X INFINITY GOLD BERHAD [SSH] -1,150 22,885 15 Aug 2022 JESMO MK KINGTON TONK KUL LOOKG [SSH] 13,500 15,014 15 Aug 2022 JESMO DATUK TEH KANA AN [BIV/CEO] 3,800 15,000 15 Aug 2022 JESMO DATUK TEH KANA AN [BIV/CEO] 3,800 15,000 17 Aug 2022 JANKUN DATO' SANTLU, NZAM BIN MOHO YUSGFE DLI MP [DRI/CEO] 3,800 15,000 16 Aug 2022 KAB CAT'SUCCESS (M) SON BHD [SSH] -5,000 96,540 16 Aug 2022 KAB MARAM CHERKY ANNE TONG CHUN LING [SSH] -5,000 96,540 15 Aug 2022 KAB MARAM CHERKY ANNE TONG CHUN LING [SSH] 2,800 23,849 15 Aug 2022 KAB MARAM CHERKY ANNE TONG CHUN LING [SSH] 2,800 23,849 15 Aug 2022 KAB MARAM CHERKY ANNE TONG CHUN LING [SSH] 3,840 18,822 <td>6.733 9.516 7.09 6.094 6.044 6.493 5.34 5.34 12.94 7.07 7.049 19.088 18.506 10.055 10.055 10.055 10.055 10.055 10.054 10.055 10.054 10.055 10.05</td>	6.733 9.516 7.09 6.094 6.044 6.493 5.34 5.34 12.94 7.07 7.049 19.088 18.506 10.055 10.055 10.055 10.055 10.055 10.054 10.055 10.054 10.055 10.05
11 Aug 2022 - 12 Aug 2022 JADISM X HEFMITY GROUP BERHAD (SSH) -11.50 22.085 13 Aug 2022 - 15 Aug 2022 JETSOM MK KINGTON TOK KULU CONG [SSH] 15.00 15.04 15 Aug 2022 - 15 Aug 2022 JETSOM DATUK TEH KANA AU [DIV/CEO] -11.50 15.194 15 Aug 2022 - 17 Aug 2022 JATSOM DATUK TEH KANA AU [DIV/CEO] 3.000 15.900 17 Aug 2022 - 17 Aug 2022 JANKUN DATO'S SAFLU, NIZAM BIN MOHD YUSOFF DI JAR [SSH] 3.000 15.900 16 Aug 2022 - 16 Aug 2022 KAB CATS SUCCES (S) SON BHO DISH) -5.000 95.540 16 Aug 2022 - 16 Aug 2022 KAB CATS SUCCES (S) SON BHO DISH) 2.000 95.540 16 Aug 2022 - 16 Aug 2022 KAB KINGTON TOK GUNL LOKG [SSH] 2.000 95.840 15 Aug 2022 - 16 Aug 2022 KAB KINGTON TOK GUNL LOKG [SSH] 2.00 95.840 15 Aug 2022 - 16 Aug 2022 KLR KINFERT FOWIDENT FUND BOARD [SSH] 2.00 98.895 16 Aug 2022 - 16 Aug 2022 KLR EMPLOYES PROVIDENT FUND BOARD [SSH] 1.00 18.15.22 15 Aug 2022 - 16 Aug 2022	6.733 9.516 7.09 6.094 6.493 5.34 5.34 5.34 7.07 7.049 19.088 10.055 10.055 10.055 10.055 10.054 10.054 10.054 10.582 10.054 10.582 10.648 10.582 10.582 10.582 10.582
16 Aug 2022 - 18 Aug 2022 JETSOM MR KINGTON TONG KUM LOOKG [SSH] 6.500 25.000 15 Aug 2022 - 15 Aug 2022 JETSOM DATUK TEH KAAN AN [JRC/EG) 13.500 16.194 15 Aug 2022 - 17 Aug 2022 JETSOM DATUK TEH KAAN AN [JRC/EG) 13.500 15.194 17 Aug 2022 - 17 Aug 2022 JANKIN DATO SAFUL NIZAM BIM MOHD VISOFF DLIM P [JRI;CE) 3.000 15.500 16 Aug 2022 - 16 Aug 2022 KAB CAT SUCCESS (M SIDN HID [SSH] -5.000 95.640 16 Aug 2022 - 16 Aug 2022 KAB CAT SUCCESS (M SIDN HID [SSH] -5.000 95.640 17 Aug 2022 - 17 Aug 2022 KAB MADAM CHERRY ANNE TONG GHUN LING [SSH] 2.600 28.349 15 Aug 2022 - 16 Aug 2022 KERA EMPLOYES PROVIDENT FIND BOARD [SSH] 100 88.89 16 Aug 2022 - 16 Aug 2022 KLR EMPLOYES PROVIDENT FIND BOARD [SSH] 100 18.522 15 Aug 2022 KLR EMPLOYES PROVIDENT FIND BOARD [SSH] 10 18.423 16 Aug 2022 KLC EMPLOYES PROVIDENT FIND BOARD [SSH] 110 18.426 16 Aug 2022 KLC <td< td=""><td>9.516 7.09 6.094 6.493 6.493 5.34 5.34 7.07 7.049 19.088 18.506 10.055 10.055 10.055 10.055 10.055 10.054 10.582 10.648 10.648 10.648 10.676 10.739 10.798</td></td<>	9.516 7.09 6.094 6.493 6.493 5.34 5.34 7.07 7.049 19.088 18.506 10.055 10.055 10.055 10.055 10.055 10.054 10.582 10.648 10.648 10.648 10.676 10.739 10.798
16 Aug 2022 - 18 Aug 2022 JETSOM MR KINGTON TONG KUM LOOKG [SSH] 6.500 25.000 15 Aug 2022 - 15 Aug 2022 JETSOM DATUK TEH KAAN AN [JRC/EG) 13.500 16.194 15 Aug 2022 - 17 Aug 2022 JETSOM DATUK TEH KAAN AN [JRC/EG) 13.500 15.194 17 Aug 2022 - 17 Aug 2022 JANKIN DATO SAFUL NIZAM BIM MOHD VISOFF DLIM P [JRI;CE) 3.000 15.500 16 Aug 2022 - 16 Aug 2022 KAB CAT SUCCESS (M SIDN HID [SSH] -5.000 95.640 16 Aug 2022 - 16 Aug 2022 KAB CAT SUCCESS (M SIDN HID [SSH] -5.000 95.640 17 Aug 2022 - 17 Aug 2022 KAB MADAM CHERRY ANNE TONG GHUN LING [SSH] 2.600 28.349 15 Aug 2022 - 16 Aug 2022 KERA EMPLOYES PROVIDENT FIND BOARD [SSH] 100 88.89 16 Aug 2022 - 16 Aug 2022 KLR EMPLOYES PROVIDENT FIND BOARD [SSH] 100 18.522 15 Aug 2022 KLR EMPLOYES PROVIDENT FIND BOARD [SSH] 10 18.423 16 Aug 2022 KLC EMPLOYES PROVIDENT FIND BOARD [SSH] 110 18.426 16 Aug 2022 KLC <td< td=""><td>9.516 7.09 6.094 6.493 6.493 5.34 5.34 7.07 7.049 19.088 18.506 10.055 10.055 10.055 10.055 10.055 10.054 10.582 10.648 10.648 10.648 10.676 10.739 10.798</td></td<>	9.516 7.09 6.094 6.493 6.493 5.34 5.34 7.07 7.049 19.088 18.506 10.055 10.055 10.055 10.055 10.055 10.054 10.582 10.648 10.648 10.648 10.676 10.739 10.798
15 Aug 2022 - 15 Aug 2022 JETSON MR KINGTON TONG KUM LOOKG [SSH] 12,500 16,104 15 Aug 2022 - 15 Aug 2022 JETSON DATUK TEH KANA AN [SH] -15,500 16,104 15 Aug 2022 - 17 Aug 2022 JARKIN DATO'S SAFUL NIZAM BIN MOHO YUSOFF DI JAN [DIR/CEO] 3300 15,900 17 Aug 2022 - 17 Aug 2022 JANKIN DATO'S SAFUL NIZAM BIN MOHO YUSOFF DI JAN [DIR/CEO] 3,900 15,900 16 Aug 2022 - 16 Aug 2022 KAB CATS SUCCES (M) SIN BHID [SSH] -5,000 96,540 16 Aug 2022 - 16 Aug 2022 KAB EVEREST PAVILION SIN BHD [SSH] 2,600 95,540 16 Aug 2022 - 16 Aug 2022 KAB KINGTON TONG KUN LOGG [SSH] 2,800 98,540 15 Aug 2022 - 16 Aug 2022 KERLAYA EMPLOYEST PROVIDENT FUND BOARD [SSH] 2,840 064,76 15 Aug 2022 - 16 Aug 2022 KICC EMPLOYEST PROVIDENT FUND BOARD [SSH] 100 18,1522 15 Aug 2022 - 16 Aug 2022 KICC EMPLOYEST PROVIDENT FUND BOARD [SSH] 110 18,1292 15 Aug 2022 - 16 Aug 2022 KICC EMPLOYEST PROVIDENT FUND BOARD [SSH] 110 18,1292	7.09 6.094 6.493 6.493 5.34 5.34 12.94 7.07 7.049 19.088 18.506 10.055 10.055 10.055 10.055 10.054 10.054 10.582 10.648 10.648 10.648 10.648 10.676
15 Aug 2022 - 16 Aug 2022 JETSOM DATUK TEH KIAN AN [DIR/GE0] -13.500 16,149 13 Aug 2022 - 16 Aug 2022 JARKIM DATUK TEH KIAN AN [SSH] -13.500 15.900 17 Aug 2022 - 17 Aug 2022 JARKIM DATO'S SAFUL, NIZAM BIN MOHD YUSOFF DI M P [DR/CE0] 3,000 15.900 16 Aug 2022 - 16 Aug 2022 KAB GAT SUCESS (M) SDN BHD [DSH] -5000 96,540 16 Aug 2022 - 16 Aug 2022 KAB EVEREST PAVILION SDN BHD [DSH] -5000 96,540 12 Aug 2022 - 16 Aug 2022 KAB KINGTON FORK (MI LOONG (SSH] 233.84 91,521 14 Aug 2022 - 16 Aug 2022 KIRAVA EMPLOYESS PROVIDENT FUND BOARD [SSH] 300 18,522 15 Aug 2022 - 16 Aug 2022 KIRAVA EMPLOYESS PROVIDENT FUND BOARD [SSH] 100 18,522 15 Aug 2022 - 16 Aug 2022 KICC EMPLOYESS PROVIDENT FUND BOARD [SSH] 110 18,122 16 Aug 2022 - 16 Aug 2022 KICC EMPLOYESS PROVIDENT FUND BOARD [SSH] 110 18,122 12 Aug 2022 - 16 Aug 2022 KICC EMPLOYESS PROVIDENT FUND BOARD [SSH] 110 18,1220 12 Aug 2022 -	6.094 6.043 6.493 5.34 5.34 12.94 7.07 7.049 19.088 10.055 10.055 10.055 10.054 10.044
15 Aug 2022 - 15 Aug 2022 JETSON DATUK TEH KANA AN [SSH] -13,500 14,194 17 Aug 2022 - 17 Aug 2022 JANKUN DATO' SAUTUL NIZAM BIN MOHD VUSOFF D.I.M.P [DIV/CE0] 3,000 15,000 16 Aug 2022 - 16 Aug 2022 KAB GAT SUCCESS (M) SON BHD [SSH] -5,000 96,540 16 Aug 2022 - 16 Aug 2022 KAB MADAM CHERY ANNE TON CHINL ING [SSH] -5,000 96,540 16 Aug 2022 - 16 Aug 2022 KAB KABAM CHERY ANNE TON CHINL ING [SSH] 2,500 23,849 15 Aug 2022 - 16 Aug 2022 KER MADAM CHERY ANNE TON CHINL ING [SSH] 2,630 89,152 16 Aug 2022 - 16 Aug 2022 KEREL EMPLOYEES PROVIDENT FUND BOARD [SSH] 3,246 106,476 15 Aug 2022 - 15 Aug 2022 KIPRET DATO ONG CHOO MENG [SSH] 1,730 113,220 15 Aug 2022 - 12 Aug 2022 KICC EMPLOYEES PROVIDENT FUND BOARD [SSH] 3,0 115,222 14 Aug 2022 - 12 Aug 2022 KICC EMPLOYEES PROVIDENT FUND BOARD [SSH] 4,1 113,20 16 Aug 2022 - 12 Aug 2022 KICC EMPLOYEES PROVIDENT FUND BOARD [SSH] 4,1 113,20	6.044 6.493 5.34 5.34 12.94 7.07 7.049 19.088 10.055 10.055 10.055 10.054 10.04
17 Aug 2022 JANKUM DATO SAIFUL NIZAM BIN MOHD VUSOFF D.I.M.P [DRI/CEO] 3,000 15,000 17 Aug 2022 JANKUM DATO SAIFUL NIZAM BIN MOHD VUSOFF D.I.M.P [SNI] 3,000 15,000 16 Aug 2022 - 16 Aug 2022 KAB GATSUCCESS (M) SIDM BIN [DSNI] 5,000 96,540 16 Aug 2022 - 16 Aug 2022 KAB KINSCHORG (DSNI) 2,500 233,849 15 Aug 2022 - 15 Aug 2022 KAB KINSCHORG (DSNI) 2,500 233,849 15 Aug 2022 - 15 Aug 2022 KERJAYA EMPLOYEES PROVIDENT FUND BOARD [SSH] 2,600 233,849 16 Aug 2022 - 16 Aug 2022 KERJAYA EMPLOYEES PROVIDENT FUND BOARD [SSH] 100 88,890 16 Aug 2022 - 16 Aug 2022 KICPET DATO ONC CHOO MENG [SSH] 3,246 108,472 15 Aug 2022 - 12 Aug 2022 KLCC EMPLOYEES PROVIDENT FUND BOARD [SSH] 110 181,429 12 Aug 2022 - 12 Aug 2022 KLCC EMPLOYEES PROVIDENT FUND BOARD [SSH] 110 181,429 12 Aug 2022 - 12 Aug 2022 KLCC EMPLOYEES PROVIDENT FUND BOARD [SSH] 110 181,429 12 Aug 2022 - 14 Aug 2022 <	6.493 6.493 5.34 5.34 12.94 7.07 7.049 19.088 18.506 10.055 10.055 10.055 10.055 10.054 10.04
17 Aug 2022 - 17 Aug 2022 JIANKUN DATO SAIFUL NIZAM BIN MOHD VISOFF DL M P [SSH] 3,000 15,800 16 Aug 2022 - 16 Aug 2022 KAB CAT SUCCESS (M) SON BHD [SSH] -5,000 9,6540 16 Aug 2022 - 16 Aug 2022 KAB EVEREST PAVILION SON BHD [SSH] -5,000 9,6540 16 Aug 2022 - 16 Aug 2022 KAB IVAREST PAVILION SON BHD [SSH] 2,600 233,849 15 Aug 2022 - 16 Aug 2022 KERLINX EMPLOYEES PROVIDENT FUND BOARD [SSH] 100 88,899 16 Aug 2022 - 16 Aug 2022 KERLINX EMPLOYEES PROVIDENT FUND BOARD [SSH] 302 16,720 15 Aug 2022 - 15 Aug 2022 KIPERT DATO ONC CHOO MENG [SSH] 324 100,476 15 Aug 2022 - 15 Aug 2022 KICC EMPLOYEES PROVIDENT FUND BOARD [SSH] 93 181,522 12 Aug 2022 - 12 Aug 2022 KICC EMPLOYEES PROVIDENT FUND BOARD [SSH] 110 181,429 12 Aug 2022 - 14 Aug 2022 KICC EMPLOYEES PROVIDENT FUND BOARD [SSH] 41 181,220 10 Aug 2022 - 10 Aug 2022 KICC EMPLOYEES PROVIDENT FUND BOARD [SSH] 41 181,220 10 Aug 202	6.493 5.34 5.34 12.94 7.07 7.049 19.088 18.506 10.055 10.055 10.055 10.055 10.054 10.648 10.648 10.648 10.648 10.739 10.739
16 Aug 2022 - 16 Aug 2022 KAB GAT SUCCESS (M) SDN BHD [SNI] -6.000 96.540 16 Aug 2022 - 16 Aug 2022 KAB MADAM CHERRY ANNE TONG CHUN LING [SNI] -5.000 96.540 16 Aug 2022 - 16 Aug 2022 KAB MADAM CHERRY ANNE TONG CHUN LING [SNI] 2.500 233.849 16 Aug 2022 - 16 Aug 2022 KEB LIVA EMPLOYEES PROVIDENT FUND BOARD [SNI] 2.68 95.152 16 Aug 2022 - 16 Aug 2022 KERLAVA EMPLOYEES PROVIDENT FUND BOARD [SNI] 3.246 106.476 15 Aug 2022 - 16 Aug 2022 KIPRET DATO ONG CHOO MENG [SNI] 3.246 106.476 15 Aug 2022 - 15 Aug 2022 KICC EMPLOYEES PROVIDENT FUND BOARD [SNI] 9.30 181.522 15 Aug 2022 - 15 Aug 2022 KICC EMPLOYEES PROVIDENT FUND BOARD [SNI] 110 181.429 12 Aug 2022 - 12 Aug 2022 KICC EMPLOYEES PROVIDENT FUND BOARD [SNI] 41 181.320 16 Aug 2022 - 16 Aug 2022 KIK EMPLOYEES PROVIDENT FUND BOARD [SNI] 41 181.429 12 Aug 2022 - 16 Aug 2022 KIK EMPLOYEES PROVIDENT FUND BOARD [SNI] 41 181.320 16	5.34 5.34 12.94 7.07 7.049 19.088 18.506 10.055 10.055 10.055 10.054 10.648 10.648 10.648 10.648 10.648 10.798 48.487
16 Aug 2022 - 16 Aug 2022 KAB EVERST PAVILION SDN BHD [SSH] 5.000 96.540 16 Aug 2022 - 16 Aug 2022 KAB MADAM CHERRY ANNE TONG CHUN LING [SSH] 2.500 233.849 15 Aug 2022 - 16 Aug 2022 KERJAYA EMPLOYEES PROVIDENT FUND BOARD [SSH] 263 89.152 10 Aug 2022 - 16 Aug 2022 KERJAYA EMPLOYEES PROVIDENT FUND BOARD [SSH] 100 88.89 16 Aug 2022 - 16 Aug 2022 KIPREIT DATC ONG CHOO MENG [SSH] 1730 103.230 15 Aug 2022 - 15 Aug 2022 KLCC EMPLOYEES PROVIDENT FUND BOARD [SSH] 93 181.522 15 Aug 2022 - 12 Aug 2022 KLCC EMPLOYEES PROVIDENT FUND BOARD [SSH] 110 181.429 10 Aug 2022 - 12 Aug 2022 KLCC EMPLOYEES PROVIDENT FUND BOARD [SSH] 110 181.429 10 Aug 2022 - 10 Aug 2022 KLCC EMPLOYEES PROVIDENT FUND BOARD [SSH] 41 181.20 16 Aug 2022 - 10 Aug 2022 KLK EMPLOYEES PROVIDENT FUND BOARD [SSH] 41 181.20 16 Aug 2022 - 10 Aug 2022 KLK EMPLOYEES PROVIDENT FUND BOARD [SSH] 462 115.100 15 Aug 2022 - 1	5.34 5.34 12.94 7.07 19.088 18.506 10.055 10.055 10.055 10.055 10.054 10.648 10.648 10.676 10.739 10.798 48.487
16 Aug 2022 - 16 Aug 2022 KAB MADAM CHERRY ANNE TONG CHUN LING [SH] 5.000 9.6540 12 Aug 2022 - 12 Aug 2022 KAB KINCTON TON KUM LOONG [SH] 2.500 233.49 15 Aug 2022 - 16 Aug 2022 KERLAYA EMPLOYEES PROVIDENT FUND BOARD [SH] 3.246 106.476 15 Aug 2022 - 16 Aug 2022 KERLAYA EMPLOYEES PROVIDENT FUND BOARD [SH] 3.246 106.476 15 Aug 2022 - 15 Aug 2022 KAPEIT DATO ONG CHOO MENG [SSH] 3.246 106.476 15 Aug 2022 - 15 Aug 2022 KLCC EMPLOYEES PROVIDENT FUND BOARD [SSH] 93 181.522 12 Aug 2022 - 12 Aug 2022 KLCC EMPLOYEES PROVIDENT FUND BOARD [SSH] 110 181.429 12 Aug 2022 - 12 Aug 2022 KLCC EMPLOYEES PROVIDENT FUND BOARD [SSH] 41 181.429 16 Aug 2022 - 16 Aug 2022 KLCC EMPLOYEES PROVIDENT FUND BOARD [SSH] 41 181.429 14 Aug 2022 KLK EMPLOYEES PROVIDENT FUND BOARD [SSH] 41 181.429 14 Aug 2022 - 16 Aug 2022 KLK EMPLOYEES PROVIDENT FUND BOARD [SSH] 434 115.782 14 Aug 2022 - 16 Aug 2022 <td>5.34 12.94 7.07 19.088 18.506 10.055 10.055 10.055 10.054 10.054 10.054 10.644 10.644 10.644 10.676 10.739 10.739 48.487</td>	5.34 12.94 7.07 19.088 18.506 10.055 10.055 10.055 10.054 10.054 10.054 10.644 10.644 10.644 10.676 10.739 10.739 48.487
16 Aug 2022 KAB MADAM CHERRY ANNE TONG CHUN LING [SSH] 5.000 96.540 12 Aug 2022 KAB KINCTON TON KUM LOONG [SSH] 2.500 233.849 15 Aug 2022 KAB KINCTON TON KUM LOONG [SSH] 263 89.152 10 Aug 2022 KERJAYA EMPLOYEES PROVIDENT FUND BOARD [SSH] 3.246 106.476 15 Aug 2022 KAUG 2022 KIPPEIT DATO ONG CHOO MENG [SSH] 3.246 106.476 15 Aug 2022 Staug 2022 KLCC EMPLOYEES PROVIDENT FUND BOARD [SSH] 93 181.522 12 Aug 2022 I2 Aug 2022 KLCC EMPLOYEES PROVIDENT FUND BOARD [SSH] 110 181.429 12 Aug 2022 I2 Aug 2022 KLCC EMPLOYEES PROVIDENT FUND BOARD [SSH] 41 181.320 10 Aug 2022 IA Jug 2022 KLCC EMPLOYEES PROVIDENT FUND BOARD [SSH] 41 181.429 12 Aug 2022 KLK EMPLOYEES PROVIDENT FUND BOARD [SSH] 41 181.429 10 Aug 2022 KLK EMPLOYEES PROVIDENT FUND BOARD [SSH] 434 115.702 13 Aug 2022 KLK <td>12.94 7.07 7.049 19.088 18.506 10.055 10.055 10.05 10.044 10.044 10.582 10.648 10.676 10.739 10.798 48.487 0.012</td>	12.94 7.07 7.049 19.088 18.506 10.055 10.055 10.05 10.044 10.044 10.582 10.648 10.676 10.739 10.798 48.487 0.012
12 Aug 2022 - 12 Aug 2022 KAB KINGTON TONG KUM LOONG [SSH] 2,500 233,849 15 Aug 2022 - 16 Aug 2022 KERJAYA EMPLOYEES PROVIDENT FUND BOARD [SSH] 100 88,869 16 Aug 2022 - 16 Aug 2022 KERJAYA EMPLOYEES PROVIDENT FUND BOARD [SSH] 3,246 106,476 15 Aug 2022 - 15 Aug 2022 KIPREIT DATO ONG CHOO MENG [SSH] 3,246 106,476 15 Aug 2022 - 15 Aug 2022 KLCC EMPLOYEES PROVIDENT FUND BOARD [SSH] 93 181,522 12 Aug 2022 - 13 Aug 2022 KLCC EMPLOYEES PROVIDENT FUND BOARD [SSH] 110 181,429 12 Aug 2022 - 14 Aug 2022 KLCC EMPLOYEES PROVIDENT FUND BOARD [SSH] 110 181,429 16 Aug 2022 - 10 Aug 2022 KLCC EMPLOYEES PROVIDENT FUND BOARD [SSH] 41 181,320 16 Aug 2022 - 10 Aug 2022 KLK EMPLOYEES PROVIDENT FUND BOARD [SSH] 41 118,320 16 Aug 2022 - 10 Aug 2022 KLK EMPLOYEES PROVIDENT FUND BOARD [SSH] 41 118,320 16 Aug 2022 - 10 Aug 2022 KLK EMPLOYEES PROVIDENT FUND BOARD [SSH] 544 115,702 16 Aug 2022 -	12.94 7.07 7.049 19.088 18.506 10.055 10.055 10.05 10.044 10.044 10.582 10.648 10.676 10.739 10.798 48.487 0.012
15 Aug 2022 - 15 Aug 2022 KERJAYA EMPLOYEES PROVIDENT FUND BOARD [SSH] 263 09,152 10 Aug 2022 - 10 Aug 2022 KERJAYA EMPLOYEES PROVIDENT FUND BOARD [SSH] 100 08,889 16 Aug 2022 - 15 Aug 2022 KIPREIT DATO ONG CHOO MENG [SSH] 3.246 106,476 15 Aug 2022 - 15 Aug 2022 KIDREIT DATO ONG CHOO MENG [SSH] 93 181,522 15 Aug 2022 - 12 Aug 2022 KLCC EMPLOYEES PROVIDENT FUND BOARD [SSH] 93 181,522 12 Aug 2022 - 12 Aug 2022 KLCC EMPLOYEES PROVIDENT FUND BOARD [SSH] 110 181,429 12 Aug 2022 - 12 Aug 2022 KLCC EMPLOYEES PROVIDENT FUND BOARD [SSH] 41 181,429 10 Aug 2022 - 16 Aug 2022 KLC EMPLOYEES PROVIDENT FUND BOARD [SSH] 41 181,20 14 Aug 2022 - 16 Aug 2022 KLK EMPLOYEES PROVIDENT FUND BOARD [SSH] -718 114,089 15 Aug 2022 - 16 Aug 2022 KLK EMPLOYEES PROVIDENT FUND BOARD [SSH] -634 115,782 10 Aug 2022 - 16 Aug 2022 KLK EMPLOYEES PROVIDENT FUND BOARD [SSH] -634 115,782 11 Aug 2022 - 16	7.07 7.049 19.088 18.506 10.055 10.055 10.05 10.044 10.044 10.582 10.648 10.676 10.739 10.739 48.487 0.012
10 Aug 2022 10 Aug 2022 KERJAVA EMPLOYEES PROVIDENT FUND BOARD [SSH] 100 88,89 16 Aug 2022 16 Aug 2022 KIPREIT DATO ONG CHOO MENG [SSH] 3,746 16,6476 15 Aug 2022 15 Aug 2022 KIPREIT DATO ONG CHOO MENG [SSH] 17,300 103,230 15 Aug 2022 15 Aug 2022 KLCC EMPLOYEES PROVIDENT FUND BOARD [SSH] 93 115,222 12 Aug 2022 12 Aug 2022 KLCC EMPLOYEES PROVIDENT FUND BOARD [SSH] 110 181,429 10 Aug 2022 10 Aug 2022 KLCC EMPLOYEES PROVIDENT FUND BOARD [SSH] 41 181,429 10 Aug 2022 10 Aug 2022 KLCC EMPLOYEES PROVIDENT FUND BOARD [SSH] 41 181,429 16 Aug 2022 10 Aug 2022 KLK EMPLOYEES PROVIDENT FUND BOARD [SSH] 41 181,429 12 Aug 2022 12 Aug 2022 KLK EMPLOYEES PROVIDENT FUND BOARD [SSH] 682 115,100 11 Aug 2022 10 Aug 2022 KLK EMPLOYEES PROVIDENT FUND BOARD [SSH] 682 115,100 11 Aug 2022 10 Aug 2022 KLK EMPLOYEES PROVIDENT FUND BOARD [SSH] 690 1,246,340 12 Aug 2022 10 Aug 2022 <t< td=""><td>7.049 19.088 18.506 10.055 10.055 10.05 10.044 10.044 10.582 10.648 10.676 10.739 10.738 48.487 0.012</td></t<>	7.049 19.088 18.506 10.055 10.055 10.05 10.044 10.044 10.582 10.648 10.676 10.739 10.738 48.487 0.012
16 Aug 2022 16 Aug 2022 KIPREIT DATO'ONG CHOO MENG [SSH] 3.246 16,476 15 Aug 2022 15 Aug 2022 KIPREIT DATO ONG CHOO MENG [SSH] 1,730 103,230 15 Aug 2022 15 Aug 2022 KLCC EMPLOYEES PROVIDENT FUND BOARD [SSH] 93 181,522 12 Aug 2022 12 Aug 2022 KLCC EMPLOYEES PROVIDENT FUND BOARD [SSH] 110 181,429 12 Aug 2022 12 Aug 2022 KLCC EMPLOYEES PROVIDENT FUND BOARD [SSH] 110 181,429 10 Aug 2022 10 Aug 2022 KLCC EMPLOYEES PROVIDENT FUND BOARD [SSH] 41 181,320 16 Aug 2022 16 Aug 2022 KLK EMPLOYEES PROVIDENT FUND BOARD [SSH] -718 114,089 15 Aug 2022 16 Aug 2022 KLK EMPLOYEES PROVIDENT FUND BOARD [SSH] -682 115,762 16 Aug 2022 16 Aug 2022 KLK EMPLOYEES PROVIDENT FUND BOARD [SSH] -682 115,762 16 Aug 2022 KLK EMPLOYEES PROVIDENT FUND BOARD [SSH] -682 116,415 16 Aug 2022 16 Aug 2022 KLK	19.088 18.506 10.055 10.05 10.05 10.044 10.044 10.648 10.676 10.739 48.487 0.012
15 Aug 2022 15 Aug 2022 KIPREIT DATO ONG CHOO MENG [SSH] 1,730 103,230 15 Aug 2022 15 Aug 2022 KLCC EMPLOYEES PROVIDENT FUND BOARD [SSH] 93 181,522 15 Aug 2022 12 Aug 2022 KLCC EMPLOYEES PROVIDENT FUND BOARD [SSH] 110 181,429 12 Aug 2022 12 Aug 2022 KLCC EMPLOYEES PROVIDENT FUND BOARD [SSH] 110 181,429 16 Aug 2022 10 Aug 2022 KLCC EMPLOYEES PROVIDENT FUND BOARD [SSH] 41 181,320 16 Aug 2022 16 Aug 2022 KLC EMPLOYEES PROVIDENT FUND BOARD [SSH] 718 114,089 15 Aug 2022 16 Aug 2022 KLK EMPLOYEES PROVIDENT FUND BOARD [SSH] 682 115,100 11 Aug 2022 12 Aug 2022 KLK EMPLOYEES PROVIDENT FUND BOARD [SSH] 691 115,762 10 Aug 2022 10 Aug 2022 KLK EMPLOYEES PROVIDENT FUND BOARD [SSH] 691 115,762 16 Aug 2022 10 Aug 2022 KLK EMPLOYEES PROVIDENT FUND BOARD [SSH] 691 116,762 16 Aug 2022 10 Aug 2022 KOSSAN MR LIM KIAIT TAN [INF/CEO] 300 124,6430 12 Aug 2022 10 Aug 2022 K	18.506 10.055 10.05 10.05 10.044 10.044 10.582 10.648 10.676 10.739 48.487 0.012
15 Aug 2022 15 Aug 2022 KLCC EMPLOYEES PROVIDENT FUND BOARD [SSH] 93 181,522 15 Aug 2022 15 Aug 2022 KLCC EMPLOYEES PROVIDENT FUND BOARD [SSH] 110 181,429 12 Aug 2022 12 Aug 2022 KLCC EMPLOYEES PROVIDENT FUND BOARD [SSH] 110 181,429 12 Aug 2022 12 Aug 2022 KLCC EMPLOYEES PROVIDENT FUND BOARD [SSH] 41 181,320 10 Aug 2022 16 Aug 2022 KLCC EMPLOYEES PROVIDENT FUND BOARD [SSH] 41 181,320 16 Aug 2022 16 Aug 2022 KLK EMPLOYEES PROVIDENT FUND BOARD [SSH] 41 181,320 15 Aug 2022 17 Aug 2022 KLK EMPLOYEES PROVIDENT FUND BOARD [SSH] 420 114,807 12 Aug 2022 17 Aug 2022 KLK EMPLOYEES PROVIDENT FUND BOARD [SSH] 682 115,100 11 Aug 2022 16 Aug 2022 KLK EMPLOYEES PROVIDENT FUND BOARD [SSH] 691 116,415 16 Aug 2022 16 Aug 2022 KLK EMPLOYEES PROVIDENT FUND BOARD [SSH] 600 1,237,212 12 Aug 2022 16 Aug 2022 KLK EMPLOYEES PROVIDENT FUND BOARD [SSH] 600 1,246,430 12 Aug 2022 16 Aug 2022 KOSSAN ME LIM EMANG SIA [SSH] 600 1,246,430 </td <td>10.055 10.05 10.05 10.04 10.044 10.582 10.648 10.676 10.739 10.798 48.487 0.012</td>	10.055 10.05 10.05 10.04 10.044 10.582 10.648 10.676 10.739 10.798 48.487 0.012
15 Aug 2022 - 15 Aug 2022 KLCC EMPLOYEES PROVIDENT FUND BOARD [SSH] 93 181,522 12 Aug 2022 - 12 Aug 2022 KLCC EMPLOYEES PROVIDENT FUND BOARD [SSH] 110 181,429 10 Aug 2022 - 10 Aug 2022 KLCC EMPLOYEES PROVIDENT FUND BOARD [SSH] 41 181,320 10 Aug 2022 - 10 Aug 2022 KLCC EMPLOYEES PROVIDENT FUND BOARD [SSH] 41 181,320 16 Aug 2022 - 16 Aug 2022 KLK EMPLOYEES PROVIDENT FUND BOARD [SSH] -718 114,089 15 Aug 2022 - 16 Aug 2022 KLK EMPLOYEES PROVIDENT FUND BOARD [SSH] -922 114,089 11 Aug 2022 - 16 Aug 2022 KLK EMPLOYEES PROVIDENT FUND BOARD [SSH] -932 114,087 12 Aug 2022 - 10 Aug 2022 KLK EMPLOYEES PROVIDENT FUND BOARD [SSH] -991 116,415 16 Aug 2022 - 16 Aug 2022 KOSSAN MR LIM SIAU TIAN [IM KUANG SAH [SSH] -000 124,320 12 Aug 2022 - 15 Aug 2022 KOSSAN TAN SIN DATO LIM KUANG SAH [SSH] 5000 124,6340 12 Aug 2022 - 15 Aug 2022 KOSSAN MR LIM KUANG SANG [SSH] 5000 1246,340 12 Aug 2	10.055 10.05 10.04 10.044 10.582 10.648 10.676 10.739 10.798 48.487
12 Aug 2022 - 12 Aug 2022 KLCC EMPLOYEES PROVIDENT FUND BOARD [SSH] 110 181.429 12 Aug 2022 - 12 Aug 2022 KLCC EMPLOYEES PROVIDENT FUND BOARD [SSH] 110 181.429 10 Aug 2022 - 10 Aug 2022 KLCC EMPLOYEES PROVIDENT FUND BOARD [SSH] 41 181.320 10 Aug 2022 - 16 Aug 2022 KLCC EMPLOYEES PROVIDENT FUND BOARD [SSH] 41 181.320 16 Aug 2022 - 16 Aug 2022 KLK EMPLOYEES PROVIDENT FUND BOARD [SSH] -718 114.089 11 Aug 2022 - 16 Aug 2022 KLK EMPLOYEES PROVIDENT FUND BOARD [SSH] -682 115.00 11 Aug 2022 - 10 Aug 2022 KLK EMPLOYEES PROVIDENT FUND BOARD [SSH] -691 116.415 16 Aug 2022 - 16 Aug 2022 KLK EMPLOYEES PROVIDENT FUND BOARD [SSH] -691 116.415 12 Aug 2022 - 16 Aug 2022 KOSSAN ME LIM KLANG SIA [SSH] 5000 1.237.212 12 Aug 2022 - 15 Aug 2022 KOSSAN TAN SRI DATC LIM KUANG SIA [SIH] 5000 1.246.340 12 Aug 2022 - 15 Aug 2022 KOSSAN ME LIM KUANG SIA [SIH] 5000 1.236.431 12 Aug 2022 - 15 Au	10.05 10.04 10.044 10.582 10.648 10.676 10.739 10.798 48.487
12 Aug 2022 - 12 Aug 2022 KLCC EMPLOYEES PROVIDENT FUND BOARD [SSH] 110 181,429 10 Aug 2022 - 10 Aug 2022 KLCC EMPLOYEES PROVIDENT FUND BOARD [SSH] 41 181,320 16 Aug 2022 - 10 Aug 2022 KLCC EMPLOYEES PROVIDENT FUND BOARD [SSH] 41 181,320 16 Aug 2022 - 16 Aug 2022 KLK EMPLOYEES PROVIDENT FUND BOARD [SSH] -718 114,099 15 Aug 2022 - 12 Aug 2022 KLK EMPLOYEES PROVIDENT FUND BOARD [SSH] -682 115,100 11 Aug 2022 - 14 Aug 2022 KLK EMPLOYEES PROVIDENT FUND BOARD [SSH] -684 115,782 10 Aug 2022 - 16 Aug 2022 KLK EMPLOYEES PROVIDENT FUND BOARD [SSH] -694 11,272 15 Aug 2022 - 16 Aug 2022 KOSSAN MR LIM ENG BUNG [SSH] -691 11,243,202 12 Aug 2022 - 15 Aug 2022 KOSSAN MR LIM KUANG SIA [SSH] 5,000 1,246,340 12 Aug 2022 - 15 Aug 2022 KOSSAN MR LIM KUANG SIA [SSH] 5,000 1,246,343 12 Aug 2022 - 15 Aug 2022 KOSSAN MR LIM KUANG SIA [SSH] 5,000 1,236,443 12 Aug 2022 - 15 Aug 2022	10.05 10.044 10.582 10.648 10.676 10.739 10.798 48.487 0.012
10 Aug 2022 10 Aug 2022 KLCC EMPLOYEES PROVIDENT FUND BOARD [SSH] 41 181,320 10 Aug 2022 10 Aug 2022 KLCC EMPLOYEES PROVIDENT FUND BOARD [SSH] 718 114,089 15 Aug 2022 16 Aug 2022 KLK EMPLOYEES PROVIDENT FUND BOARD [SSH] 718 114,089 15 Aug 2022 12 Aug 2022 KLK EMPLOYEES PROVIDENT FUND BOARD [SSH] 642 115,100 11 Aug 2022 12 Aug 2022 KLK EMPLOYEES PROVIDENT FUND BOARD [SSH] 643 115,782 10 Aug 2022 16 Aug 2022 KLK EMPLOYEES PROVIDENT FUND BOARD [SSH] 642 115,100 11 Aug 2022 16 Aug 2022 KOSSAN MR LIM SIAU TIAN [DIR/CEO] 317 317 12 Aug 2022 15 Aug 2022 KOSSAN TAN SRI DATO' LIM KUANG SIA [SH] 5,000 1,246,340 12 Aug 2022 15 Aug 2022 KOSSAN MR LIM SUANG YANG [SSH] 5,635 1,237,378 12 Aug 2022 15 Aug 2022 KOSSAN MR LIM KUANG YANG [SSH] 5,000 1,246,340 12 Aug 2022 15 Aug 2022 KOSSAN MR LIM KUANG YANG [SSH] 5,000 1,236,143 12 Aug 2022 15 Aug 2022 KOSSAN	10.044 10.044 10.582 10.648 10.676 10.739 10.798 48.487 0.012
10 Aug 2022 10 Aug 2022 KLCC EMPLOYEES PROVIDENT FUND BOARD [SSH] 41 181,320 10 Aug 2022 10 Aug 2022 KLCC EMPLOYEES PROVIDENT FUND BOARD [SSH] 718 114,089 15 Aug 2022 16 Aug 2022 KLK EMPLOYEES PROVIDENT FUND BOARD [SSH] 718 114,089 15 Aug 2022 12 Aug 2022 KLK EMPLOYEES PROVIDENT FUND BOARD [SSH] 642 115,100 11 Aug 2022 12 Aug 2022 KLK EMPLOYEES PROVIDENT FUND BOARD [SSH] 643 115,782 10 Aug 2022 16 Aug 2022 KLK EMPLOYEES PROVIDENT FUND BOARD [SSH] 642 115,100 11 Aug 2022 16 Aug 2022 KOSSAN MR LIM SIAU TIAN [DIR/CEO] 317 317 12 Aug 2022 15 Aug 2022 KOSSAN TAN SRI DATO' LIM KUANG SIA [SH] 5,000 1,246,340 12 Aug 2022 15 Aug 2022 KOSSAN MR LIM SUANG YANG [SSH] 5,635 1,237,378 12 Aug 2022 15 Aug 2022 KOSSAN MR LIM KUANG YANG [SSH] 5,000 1,246,340 12 Aug 2022 15 Aug 2022 KOSSAN MR LIM KUANG YANG [SSH] 5,000 1,236,143 12 Aug 2022 15 Aug 2022 KOSSAN	10.044 10.044 10.582 10.648 10.676 10.739 10.798 48.487 0.012
10 Aug 2022 10 Aug 2022 KLCC EMPLOYEES PROVIDENT FUND BOARD [SSH] 41 181,320 16 Aug 2022 16 Aug 2022 KLK EMPLOYEES PROVIDENT FUND BOARD [SSH] -718 114,099 15 Aug 2022 17 Aug 2022 KLK EMPLOYEES PROVIDENT FUND BOARD [SSH] -292 114,807 11 Aug 2022 11 Aug 2022 KLK EMPLOYEES PROVIDENT FUND BOARD [SSH] -682 115,702 10 Aug 2022 11 Aug 2022 KLK EMPLOYEES PROVIDENT FUND BOARD [SSH] -991 116,415 16 Aug 2022 16 Aug 2022 KLK EMPLOYEES PROVIDENT FUND BOARD [SSH] -991 116,415 16 Aug 2022 16 Aug 2022 KOSSAN MR LIM ISJAI TIAN [DIR/CEO] 317 317 12 Aug 2022 15 Aug 2022 KOSSAN TAN SRI DATO' LIM KUANG SIA [ISSH] 5.000 1.246,340 12 Aug 2022 15 Aug 2022 KOSSAN MR LIM KUANG YONG [SSH] 5.000 1.236,812 12 Aug 2022 15 Aug 2022 KOSSAN MR LIM KUANG YONG [SSH] 5.000 1.236,812 12 Aug 2022 15 Aug 2022 KOSSAN MR LIM KUANG YONG [SSH] 5.000 1.236,812 12 Aug 2022 15 Aug 2022 KOSSAN <td>10.044 10.582 10.648 10.676 10.739 10.798 48.487 0.012</td>	10.044 10.582 10.648 10.676 10.739 10.798 48.487 0.012
16 Aug 2022 16 Aug 2022 KLK EMPLOYEES PROVIDENT FUND BOARD [SSH] -718 114,089 15 Aug 2022 12 Aug 2022 KLK EMPLOYEES PROVIDENT FUND BOARD [SSH] -292 114,807 11 Aug 2022 12 Aug 2022 KLK EMPLOYEES PROVIDENT FUND BOARD [SSH] -682 115,702 11 Aug 2022 10 Aug 2022 KLK EMPLOYEES PROVIDENT FUND BOARD [SSH] -691 116,415 16 Aug 2022 16 Aug 2022 KLK EMPLOYEES PROVIDENT FUND BOARD [SSH] 400 1,237,212 15 Aug 2022 15 Aug 2022 KOSSAN MR LIM EING BUNG [SSH] 400 1,237,212 15 Aug 2022 15 Aug 2022 KOSSAN TAN SRI DATO' LIM KUANG SIA [SISH] 5000 1,246,340 12 Aug 2022 15 Aug 2022 KOSSAN TAN SRI DATO' LIM KUANG SIA [DIR/CEO] 5,000 1,246,340 12 Aug 2022 15 Aug 2022 KOSSAN MR LIM KUANG YONG [SSH] 5,000 1,236,643 12 Aug 2022 15 Aug 2022 KOSSAN MR LIM LENG BUNG [SSH] 5,000 1,236,143 12 Aug 2022 15 Aug 2022 KOSSAN MCLDINGS (M) SDN BHD [SSH] 5,000 1,236,143 12 Aug 2022 15 Aug 2022 <t< td=""><td>10.582 10.648 10.676 10.739 10.798 48.487 0.012</td></t<>	10.582 10.648 10.676 10.739 10.798 48.487 0.012
15 Aug 2022 15 Aug 2022 KLK EMPLOYEES PROVIDENT FUND BOARD [SSH] -292 114,807 12 Aug 2022 12 Aug 2022 KLK EMPLOYEES PROVIDENT FUND BOARD [SSH] -682 115,100 11 Aug 2022 10 Aug 2022 KLK EMPLOYEES PROVIDENT FUND BOARD [SSH] -634 115,782 10 Aug 2022 10 Aug 2022 KLK EMPLOYEES PROVIDENT FUND BOARD [SSH] -991 116,415 16 Aug 2022 16 Aug 2022 KOSSAN MR LIM LENG BUNG [SSH] 400 1,237,212 15 Aug 2022 15 Aug 2022 KOSSAN MR LIM SIAU TIAN [DIR/CEO] 317 317 12 Aug 2022 15 Aug 2022 KOSSAN TAN SRI DATO' LIM KUANG SIA [SSH] 5,000 1,246,340 12 Aug 2022 15 Aug 2022 KOSSAN MR LIM KUANG YONG [SSH] 5,600 1,236,143 12 Aug 2022 15 Aug 2022 KOSSAN MR LIM KUANG YONG [SSH] 5,000 1,236,143 12 Aug 2022 15 Aug 2022 KOSSAN KOSSAN HOLDINGS (M) SON BHD [SSH] 5,000 1,236,143 12 Aug 2022 15 Aug 2022 KOSSAN ESTATE OF LATE MR LIM KWAN HWA [SSH] 5,000 1,236,143 12 Aug 2022 13 Aug 2022 KOSSAN ESTATE OF LATE MR LIM KWAN HWA [SSH] 5,000 1,236,143 <td>10.648 10.676 10.739 10.798 48.487 0.012</td>	10.648 10.676 10.739 10.798 48.487 0.012
12 Aug 2022 12 Aug 2022 KLK EMPLOYEES PROVIDENT FUND BOARD [SSH] -682 115,100 11 Aug 2022 11 Aug 2022 KLK EMPLOYEES PROVIDENT FUND BOARD [SSH] -634 115,782 10 Aug 2022 10 Aug 2022 KLK EMPLOYEES PROVIDENT FUND BOARD [SSH] -991 116,415 16 Aug 2022 15 Aug 2022 KOSSAN MR LIM LENG BUNG [SSH] 400 1,237,212 15 Aug 2022 15 Aug 2022 KOSSAN MR LIM LENG BUNG [SSH] 5.000 1,246,340 12 Aug 2022 15 Aug 2022 KOSSAN TAN SRI DATO' LIM KUANG SIA [SIR/] 5.000 1,246,340 12 Aug 2022 15 Aug 2022 KOSSAN MR LIM KUANG YONG [SSH] 5.000 1,226,843 12 Aug 2022 15 Aug 2022 KOSSAN MR LIM KUANG YONG [SSH] 5.000 1,236,613 12 Aug 2022 15 Aug 2022 KOSSAN MR LIM LENG BUNG [SSH] 5.000 1,236,143 12 Aug 2022 15 Aug 2022 KOSSAN MC LIM LENG BUNG [SSH] 5.000 1,236,143 12 Aug 2022 15 Aug 2022 KOSSAN ESTATE OF LATE MR LIM KWAN HWA [SSH] 5.000 1,236,143 12 Aug 2022 17 Aug 2022 KPSCB	10.676 10.739 10.798 48.487 0.012
11 Aug 2022 11 Aug 2022 KLK EMPLOYEES PROVIDENT FUND BOARD [SSH] -634 115,782 10 Aug 2022 10 Aug 2022 KLK EMPLOYEES PROVIDENT FUND BOARD [SSH] -991 116,415 16 Aug 2022 16 Aug 2022 KOSSAN MR LIM LENG BUNG [SSH] 400 1,237,212 15 Aug 2022 15 Aug 2022 KOSSAN MR LIM SLAU TIAN [DIR/CEO] 317 317 12 Aug 2022 15 Aug 2022 KOSSAN TAN SRI DATO' LIM KUANG SIA [SSH] 5,000 1,246,340 12 Aug 2022 15 Aug 2022 KOSSAN MR LIM KUANG SIA [SSH] 5,600 1,236,643 12 Aug 2022 15 Aug 2022 KOSSAN MR LIM KUANG YONG [SSH] 5,6635 1,237,378 12 Aug 2022 15 Aug 2022 KOSSAN MR LIM KUANG YONG [SSH] 5,000 1,236,131 12 Aug 2022 15 Aug 2022 KOSSAN MC LIM KWANG YONG [SSH] 5,000 1,236,143 12 Aug 2022 15 Aug 2022 KOSSAN ESTATE OF LATE MR LIM KWAN HWA [SSH] 5,000 1,236,143 12 Aug 2022 17 Aug 2022 KOSSAN ESTATE OF LATE MR LIM KWAN HWA [SSH] 5,000 1,236,143 12 Aug 2022 17 Aug 2022 KPSCB	10.739 10.798 48.487 0.012
10 Aug 2022 KLK EMPLOYEES PROVIDENT FUND BOARD [SSH] -991 116,415 16 Aug 2022 16 Aug 2022 KOSSAN MR LIM LENG BUNG [SSH] 400 1,237,212 15 Aug 2022 15 Aug 2022 KOSSAN MR LIM SIAU TIAN [DIR/CEO] 317 317 12 Aug 2022 15 Aug 2022 KOSSAN TAN SRI DATO' LIM KUANG SIA [DIR/CEO] 5,000 1,246,340 12 Aug 2022 15 Aug 2022 KOSSAN TAN SRI DATO' LIM KUANG SIA [DIR/CEO] 5,000 1,246,340 12 Aug 2022 15 Aug 2022 KOSSAN MR LIM KUANG WANG [SSH] 5,605 1,236,643 12 Aug 2022 15 Aug 2022 KOSSAN MR LIM KUANG WANG [SSH] 5,000 1,236,143 12 Aug 2022 15 Aug 2022 KOSSAN KOSSAN KOSSAN MR LIM KUANG YON [SSH] 5,000 1,236,143 12 Aug 2022 15 Aug 2022 KOSSAN ESTATE OF LATE MR LIM KWAN HWA [SSH] 5,000 1,236,143 10 Aug 2022 17 Aug 2022 KOSSAN EM	10.798 48.487 0.012
16 Aug 2022 - 16 Aug 2022 KOSSAN MR LIM LENG BUNG [SSH] 400 1,237,212 15 Aug 2022 - 15 Aug 2022 KOSSAN MR LIM SIAU TIAN [DIR/CEO] 317 317 12 Aug 2022 - 15 Aug 2022 KOSSAN TAN SRI DATO' LIM KUANG SIA [SSH] 5,000 1,246,340 12 Aug 2022 - 15 Aug 2022 KOSSAN TAN SRI DATO' LIM KUANG SIA [DIR/CEO] 5,000 1,246,340 12 Aug 2022 - 15 Aug 2022 KOSSAN MR LIM KUANG WANG [SSH] 5,500 1,238,643 12 Aug 2022 - 15 Aug 2022 KOSSAN MR LIM KUANG WANG [SSH] 5,000 1,236,812 12 Aug 2022 - 15 Aug 2022 KOSSAN MR LIM LENG BUNG [SSH] 5,000 1,236,143 10 Aug 2022 - 15 Aug 2022 KOSSAN ESTATE OF LATE MR LIM KWAN HWA [SSH] 5,000 1,236,143 10 Aug 2022 15 Aug 2022 KOSSAN EMPLOYEES PROVIDENT FUND BOARD [SSH] 4,860 137,777 12 Aug 2022 12 Aug	48.487 0.012
15 Aug 2022 - 15 Aug 2022 KOSSAN MR LIM SIAU TIAN [DIR/CEO] 317 317 12 Aug 2022 - 15 Aug 2022 KOSSAN TAN SRI DATO' LIM KUANG SIA [SSH] 5,000 1,246,340 12 Aug 2022 - 15 Aug 2022 KOSSAN TAN SRI DATO' LIM KUANG SIA [DIR/CEO] 5,000 1,246,340 12 Aug 2022 - 15 Aug 2022 KOSSAN MR LIM KUANG YONG [SSH] 5,600 1,236,433 12 Aug 2022 - 15 Aug 2022 KOSSAN MR LIM KUANG YONG [SSH] 5,000 1,236,812 12 Aug 2022 - 15 Aug 2022 KOSSAN MR LIM LENG BUNG [SSH] 5,000 1,236,143 12 Aug 2022 - 15 Aug 2022 KOSSAN ESTATE OF LATE MR LIM KWAN HWA [SSH] 5,000 1,236,143 12 Aug 2022 - 17 Aug 2022 KOSSAN ESTATE OF LATE MR LIM KWAN HWA [SSH] 5,000 1,236,143 10 Aug 2022 - 17 Aug 2022 KOSSAN ESTATE OF LATE MR LIM KWAN HWA [SSH] 5,000 1,236,143 10 Aug 2022 - 17 Aug 2022 KSSC MR KOH POH SENG [SSH] 17 68,174 17 Aug 2022 - 17 Aug 2022 KSSC MR YAP CHEE KHENG [DIR/CEO] 30 10,695 17 Aug 2022 - 17 Aug 2022 KSSC MR YAP CHEE KHENG [DIR/CEO] 30 10,695	0.012
12 Aug 2022 - 15 Aug 2022 KOSSAN TAN SRI DATO'LIM KUANG SIA [SSH] 5,000 1,246,340 12 Aug 2022 - 15 Aug 2022 KOSSAN TAN SRI DATO'LIM KUANG SIA [DIR/CEO] 5,000 1,246,340 12 Aug 2022 - 15 Aug 2022 KOSSAN MR LIM KUANG WANG [SSH] 5,500 1,238,643 12 Aug 2022 - 15 Aug 2022 KOSSAN MR LIM KUANG YONG [SSH] 5,635 1,237,378 12 Aug 2022 - 15 Aug 2022 KOSSAN MR LIM LENG BUNG [SSH] 5,000 1,236,812 12 Aug 2022 - 15 Aug 2022 KOSSAN KOSSAN KOSSAN KOSSAN 5,000 1,236,812 12 Aug 2022 - 15 Aug 2022 KOSSAN ESTATE OF LATE MR LIM KWAN HWA [SSH] 5,000 1,236,143 12 Aug 2022 - 15 Aug 2022 KOSSAN ESTATE OF LATE MR LIM KWAN HWA [SSH] 5,000 1,236,143 10 Aug 2022 - 17 Aug 2022 KOSSAN EMPLOYEES PROVIDENT FUND BOARD [SSH] 4,860 137,777 12 Aug 2022 - 17 Aug 2022 KSSC MR KOH POH SENG [SSH] 30 10,695 17 Aug 2022 - 17 Aug 2022 KSSC MR YAP CHEE KHENG [SH] 30 10,695 17 Aug 2022 - 17 Aug 2022 KSC MR YAP CHEE KHENG [DIR/CEO] 30	
12 Aug 2022 - 15 Aug 2022 KOSSAN TAN SRI DATO' LIM KUANG SIA [DIR/CE0] 5,000 1,246,340 12 Aug 2022 - 15 Aug 2022 KOSSAN MR LIM KUANG WANG [SSH] 5,500 1,238,643 12 Aug 2022 - 15 Aug 2022 KOSSAN MR LIM KUANG YONG [SSH] 5,635 1,237,378 12 Aug 2022 - 15 Aug 2022 KOSSAN MR LIM LENG BUNG [SSH] 5,000 1,236,812 12 Aug 2022 - 15 Aug 2022 KOSSAN KOSSAN KOSSAN HOLDINGS (M) SDN BHD [SSH] 5,000 1,236,143 12 Aug 2022 - 15 Aug 2022 KOSSAN ESTATE OF LATE MR LIM KWAN HWA [SSH] 5,000 1,236,143 10 Aug 2022 - 11 Aug 2022 KOSSAN ESTATE OF LATE MR LIM KWAN HWA [SSH] 5,000 1,236,143 10 Aug 2022 - 17 Aug 2022 KOSSAN EMPLOYEES PROVIDENT FUND BOARD [SSH] -4,860 137,777 12 Aug 2022 - 17 Aug 2022 KSSC MR YAP CHEE KHENG [SSH] 30 10,695 17 Aug 2022 - 17 Aug 2022 KSSC MR YAP CHEE KHENG [SH] -7,200 37,607 11 Aug 2022 - 17 Aug 2022 KTB LENGKAP SUCI SDN. BHD [SSH] 100 33,295 10 Aug 2022 - 10 Aug 2022 MALKOF URUSHARTA JAMAAH SDN. BHD [SSH] 1,	48.845
12 Aug 2022 - 15 Aug 2022 KOSSAN TAN SRI DATO' LIM KUANG SIA [DIR/CE0] 5,000 1,246,340 12 Aug 2022 - 15 Aug 2022 KOSSAN MR LIM KUANG WANG [SSH] 5,500 1,238,643 12 Aug 2022 - 15 Aug 2022 KOSSAN MR LIM KUANG YONG [SSH] 5,635 1,237,378 12 Aug 2022 - 15 Aug 2022 KOSSAN MR LIM LENG BUNG [SSH] 5,000 1,236,812 12 Aug 2022 - 15 Aug 2022 KOSSAN KOSSAN KOSSAN HOLDINGS (M) SDN BHD [SSH] 5,000 1,236,143 12 Aug 2022 - 15 Aug 2022 KOSSAN ESTATE OF LATE MR LIM KWAN HWA [SSH] 5,000 1,236,143 10 Aug 2022 - 11 Aug 2022 KOSSAN ESTATE OF LATE MR LIM KWAN HWA [SSH] 5,000 1,236,143 10 Aug 2022 - 17 Aug 2022 KOSSAN EMPLOYEES PROVIDENT FUND BOARD [SSH] -4,860 137,777 12 Aug 2022 - 17 Aug 2022 KSSC MR YAP CHEE KHENG [SSH] 30 10,695 17 Aug 2022 - 17 Aug 2022 KSSC MR YAP CHEE KHENG [SH] -7,200 37,607 11 Aug 2022 - 17 Aug 2022 KTB LENGKAP SUCI SDN. BHD [SSH] 100 33,295 10 Aug 2022 - 10 Aug 2022 MALKOF URUSHARTA JAMAAH SDN. BHD [SSH] 1,	
12 Aug 2022 - 15 Aug 2022 KOSSAN MR LIM KUANG WANG [SSH] 5,500 1,238,643 12 Aug 2022 - 15 Aug 2022 KOSSAN MR LIM KUANG YONG [SSH] 5,635 1,237,378 12 Aug 2022 - 15 Aug 2022 KOSSAN MR LIM LENG BUNG [SSH] 5,000 1,236,812 12 Aug 2022 - 15 Aug 2022 KOSSAN KOSSAN KOSSAN HOLDINGS (M) SDN BHD [SSH] 5,000 1,236,143 12 Aug 2022 - 15 Aug 2022 KOSSAN ESTATE OF LATE MR LIM KWAN HWA [SSH] 5,000 1,236,143 10 Aug 2022 - 11 Aug 2022 KOSSAN ESTATE OF LATE MR LIM KWAN HWA [SSH] 5,000 1,236,143 10 Aug 2022 - 17 Aug 2022 KOSSAN EMPLOYEES PROVIDENT FUND BOARD [SSH] -4,860 137,777 12 Aug 2022 - 17 Aug 2022 KSSC MR YAP CHEE KHENG [SSH] 30 10,695 17 Aug 2022 - 17 Aug 2022 KSSC MR YAP CHEE KHENG [DIR/CEO] 30 10,695 14 Aug 2022 - 17 Aug 2022 KTB LENGKAP SUCI SDN. BHD. [SSH] -7,200 37,607 11 Aug 2022 - 17 Aug 2022 MALKOF URUSHARTA JAMAAH SDN. BHD. [SSH] 1,00 32,955 10 Aug 2022 - 10 Aug 2022 MALKOF URUSHARTA JAMAAH SDN. BHD. [SSH] 1,562	48.845
12 Aug 2022 - 15 Aug 2022 KOSSAN MR LIM KUANG YONG [SSH] 5,635 1,237,378 12 Aug 2022 - 15 Aug 2022 KOSSAN MR LIM LENG BUNG [SSH] 5,000 1,236,812 12 Aug 2022 - 15 Aug 2022 KOSSAN KOSSAN KOSSAN HOLDINGS (M) SDN BHD [SSH] 5,000 1,236,143 12 Aug 2022 - 15 Aug 2022 KOSSAN ESTATE OF LATE MR LIM KWAN HWA [SSH] 5,000 1,236,143 10 Aug 2022 - 11 Aug 2022 KOSSAN ESTATE OF LATE MR LIM KWAN HWA [SSH] 5,000 1,236,143 10 Aug 2022 - 17 Aug 2022 KOSSAN EMPLOYEES PROVIDENT FUND BOARD [SSH] -4,860 137,777 12 Aug 2022 - 17 Aug 2022 KSSC MR KOH POH SENG [SSH] 30 10,695 17 Aug 2022 - 17 Aug 2022 KSSC MR YAP CHEE KHENG [DIR/CEO] 30 10,695 17 Aug 2022 - 17 Aug 2022 KTB LENGKAP SUCI SDN. BHD. [SSH] -7,200 37,607 11 Aug 2022 - 10 Aug 2022 MALKOF URUSHARTA JAMAAH SDN. BHD. [SSH] 1,00 32,295 10 Aug 2022 - 10 Aug 2022 MALKOF URUSHARTA JAMAAH SDN. BHD. [SSH] 1,562 4,414 16 Aug 2022 - 18 Aug 2022 MASTER MWAC NGAN BOON @ MAC YIN BOON [SSH] <td< td=""><td>48.845</td></td<>	48.845
12 Aug 2022 - 15 Aug 2022 KOSSAN MR LIM LENG BUNG [SSH] 5,000 1,236,812 12 Aug 2022 - 15 Aug 2022 KOSSAN KOSSAN HOLDINGS (M) SDN BHD [SSH] 5,000 1,236,143 12 Aug 2022 - 15 Aug 2022 KOSSAN ESTATE OF LATE MR LIM KWAN HWA [SSH] 5,000 1,236,143 10 Aug 2022 - 11 Aug 2022 KOSSAN ESTATE OF LATE MR LIM KWAN HWA [SSH] 5,000 1,236,143 10 Aug 2022 - 12 Aug 2022 KOSSAN EMPLOYEES PROVIDENT FUND BOARD [SSH] -4,860 137,777 12 Aug 2022 - 17 Aug 2022 KSSC MR KOH POH SENG [SSH] 30 10,695 17 Aug 2022 - 17 Aug 2022 KSSC MR YAP CHEE KHENG [DIR/CEO] 30 10,695 17 Aug 2022 - 17 Aug 2022 KTB LENGKAP SUCI SDN. BHD. [SSH] -7,200 37,607 11 Aug 2022 - 11 Aug 2022 LITRAK EMPLOYEES PROVIDENT FUND BOARD [SSH] 100 33,295 10 Aug 2022 - 10 Aug 2022 MALKOF URUSHARTA JAMAAH SDN. BHD. [SSH] 100 33,295 10 Aug 2022 - 18 Aug 2022 MASTER MR MC NGAN BOON @ MAC YIN BOON [SSH] 1,562 4,414 16 Aug 2022 - 18 Aug 2022 MASTER MUHIBBAH ENGINEERING (M) BHD [SSH] 1,562	
12 Aug 2022 - 15 Aug 2022 KOSSAN KOSSAN HOLDINGS (M) SDN BHD [SSH] 5,000 1,236,143 12 Aug 2022 - 15 Aug 2022 KOSSAN ESTATE OF LATE MR LIM KWAN HWA [SSH] 5,000 1,236,143 10 Aug 2022 - 11 Aug 2022 KOSSAN EMPLOYEES PROVIDENT FUND BOARD [SSH] -4,860 137,777 12 Aug 2022 - 12 Aug 2022 KPSCB MR KOH POH SENG [SSH] 17 68,174 17 Aug 2022 - 17 Aug 2022 KSSC MR YAP CHEE KHENG [SSH] 30 10,695 17 Aug 2022 - 17 Aug 2022 KSSC MR YAP CHEE KHENG [DIR/CEO] 30 10,695 17 Aug 2022 - 17 Aug 2022 KTB LENGKAP SUCI SDN. BHD. [SSH] -7,200 37,607 11 Aug 2022 - 11 Aug 2022 LITRAK EMPLOYEES PROVIDENT FUND BOARD [SSH] 100 33,295 10 Aug 2022 - 10 Aug 2022 MALKOF URUSHARTA JAMAAH SDN. BHD. [SSH] 100 33,295 10 Aug 2022 - 18 Aug 2022 MASTER MR MC NGAN BOON @ MAC YIN BOON [SSH] 1,562 4,414 16 Aug 2022 - 18 Aug 2022 MASTER ITS KONSORTIUM SDN BHD [SSH] 1,562 4,346 15 Aug 2022 - 15 Aug 2022 MASTER ITS KONSORTIUM SDN @ MAC YIN BOON [SSH] 1,562 4,3	48.494
12 Aug 2022 - 15 Aug 2022 KOSSAN ESTATE OF LATE MR LIM KWAN HWA [SSH] 5,000 1,236,143 10 Aug 2022 - 11 Aug 2022 KOSSAN EMPLOYEES PROVIDENT FUND BOARD [SSH] -4,860 137,777 12 Aug 2022 - 12 Aug 2022 KPSCB MR KOH POH SENG [SSH] 17 68,174 17 Aug 2022 - 17 Aug 2022 KSSC MR YAP CHEE KHENG [SSH] 30 10,695 17 Aug 2022 - 17 Aug 2022 KSSC MR YAP CHEE KHENG [DIR/CEO] 30 10,695 17 Aug 2022 - 17 Aug 2022 KTB LENGKAP SUCI SDN. BHD. [SSH] -7,200 37,607 11 Aug 2022 - 11 Aug 2022 LITRAK EMPLOYEES PROVIDENT FUND BOARD [SSH] 100 33,295 10 Aug 2022 - 10 Aug 2022 MALKOF URUSHARTA JAMAAH SDN. BHD. [SSH] 1,500 500,000 16 Aug 2022 - 18 Aug 2022 MASTER MR MC NGAN BOON @ MAC YIN BOON [SSH] 1,562 4,414 16 Aug 2022 - 18 Aug 2022 MASTER ITS KONSORTIUM SDN BHD [SSH] 1,562 4,346 15 Aug 2022 - 15 Aug 2022 MASTER ITS KONSORTIUM SDN BHD [SSH] 191 2,852 15 Aug 2022 - 15 Aug 2022 MASTER ITS KONSORTIUM SDN BHD [SSH] 191 2,783	48.471
10 Aug 2022 - 11 Aug 2022 KOSSAN EMPLOYEES PROVIDENT FUND BOARD [SSH] -4,860 137,777 12 Aug 2022 - 12 Aug 2022 KPSCB MR KOH POH SENG [SSH] 17 68,174 17 Aug 2022 - 17 Aug 2022 KSSC MR KOH POH SENG [SSH] 30 10,695 17 Aug 2022 - 17 Aug 2022 KSSC MR YAP CHEE KHENG [DIR/CEO] 30 10,695 17 Aug 2022 - 17 Aug 2022 KSSC MR YAP CHEE KHENG [DIR/CEO] 30 10,695 17 Aug 2022 - 17 Aug 2022 KTB LENGKAP SUCI SDN. BHD. [SSH] -7,200 37,607 11 Aug 2022 - 10 Aug 2022 MALAKOF URUSHARTA JAMAAH SDN. BHD. [SSH] 100 33,295 10 Aug 2022 MASTER MR MC NGAN BOON @ MAC YIN BOON [SSH] 1,562 4,414 16 Aug 2022 - 18 MASTER MSCNORTIUM SDN BHD [SSH] 1,562 4,346 15 Aug 2022 MASTER MSCNORTIUM SDN BHD [SSH] 1,562 4,346 15	48.445
12 Aug 2022 - 12 Aug 2022 KPSCB MR KOH POH SENG [SSH] 17 68,174 17 Aug 2022 - 17 Aug 2022 KSSC MR YAP CHEE KHENG [SSH] 30 10,695 17 Aug 2022 - 17 Aug 2022 KSSC MR YAP CHEE KHENG [SSH] 30 10,695 17 Aug 2022 - 17 Aug 2022 KSSC MR YAP CHEE KHENG [DIR/CEO] 30 10,695 17 Aug 2022 - 17 Aug 2022 KTB LENGKAP SUCI SDN. BHD. [SSH] -7,200 37,607 11 Aug 2022 - 11 Aug 2022 LITRAK EMPLOYEES PROVIDENT FUND BOARD [SSH] 100 33,295 10 Aug 2022 - 10 Aug 2022 MALAKOF URUSHARTA JAMAAH SDN. BHD. [SSH] 1,500 500,000 16 Aug 2022 - 18 Aug 2022 MASTER MR MCA NGAN BOON @ MAC YIN BOON [SSH] 1,562 4,414 16 Aug 2022 - 18 Aug 2022 MASTER ITS KONSORTIUM SDN BHD [SSH] 1,562 4,346 15 Aug 2022 - 15 Aug 2022 MASTER ITS KONSORTIUM SDN @ MAC YIN BOON [SSH] 191 2,852 15 Aug 2022 - 15 Aug 2022 MASTER MWHIBBAH ENGINEERING (M) BHD [SSH] 191 2,784 15 Aug 2022 - 15 Aug 2022 MASTER ITS KONSORTIUM SDN BHD [SSH] 191 2,784 <td< td=""><td>48.445</td></td<>	48.445
17 Aug 2022 - 17 Aug 2022 KSSC MR YAP CHEE KHENG [SSH] 30 10.695 17 Aug 2022 - 17 Aug 2022 KSSC MR YAP CHEE KHENG [DIR/CEO] 30 10.695 17 Aug 2022 - 17 Aug 2022 KSSC MR YAP CHEE KHENG [DIR/CEO] 30 10.695 17 Aug 2022 - 17 Aug 2022 KTB LENGKAP SUCI SDN. BHD. [SSH] -7,200 37,607 11 Aug 2022 - 11 Aug 2022 LITRAK EMPLOYEES PROVIDENT FUND BOARD [SSH] 100 33,295 10 Aug 2022 - 10 Aug 2022 MALAKOF URUSHARTA JAMAAH SDN. BHD. [SSH] 1,500 500,000 16 Aug 2022 - 18 Aug 2022 MASTER MR MAC NGAN BOON @ MAC YIN BOON [SSH] 1,562 4,414 16 Aug 2022 - 18 Aug 2022 MASTER MUHIBBAH ENGINEERING (M) BHD [SSH] 1,562 4,346 15 Aug 2022 - 15 Aug 2022 MASTER ITS KONSORTIUM SDN BHD [SSH] 1,562 4,346 15 Aug 2022 - 15 Aug 2022 MASTER MR MAC NGAN BOON @ MAC YIN BOON [SSH] 191 2,852 15 Aug 2022 - 15 Aug 2022 MASTER MI HIBBAH ENGINEERING (M) BHD [SSH] 191 2,784 15 Aug 2022 - 15 Aug 2022 MASTER ITS KONSORTIUM SDN BHD [SSH] 191 2,7835 <td>5.4</td>	5.4
17 Aug 2022 - 17 Aug 2022 KSSC MR YAP CHEE KHENG [DIR/CEO] 30 10.695 17 Aug 2022 - 17 Aug 2022 KTB LENGKAP SUCI SDN. BHD. [SSH] -7,200 37,607 11 Aug 2022 - 11 Aug 2022 LITRAK EMPLOYEES PROVIDENT FUND BOARD [SSH] 100 33,295 10 Aug 2022 - 10 Aug 2022 MALAKOF URUSHARTA JAMAAH SDN. BHD. [SSH] 1,500 500,000 16 Aug 2022 - 18 Aug 2022 MASTER MR MAC NGAN BOON @ MAC YIN BOON [SSH] 1,562 4,414 16 Aug 2022 - 18 Aug 2022 MASTER MUHIBBAH ENGINEERING (M) BHD [SSH] 1,562 4,346 15 Aug 2022 - 18 Aug 2022 MASTER ITS KONSORTIUM SDN BHD [SSH] 1,562 4,346 16 Aug 2022 - 15 Aug 2022 MASTER ITS KONSORTIUM SDN BHD [SSH] 1,562 4,346 15 Aug 2022 - 15 Aug 2022 MASTER MR MAC NGAN BOON @ MAC YIN BOON [SSH] 1,91 2,852 15 Aug 2022 - 15 Aug 2022 MASTER ITS KONSORTIUM SDN BHD [SSH] 191 2,852 15 Aug 2022 - 15 Aug 2022 MASTER ITS KONSORTIUM SDN BHD [SSH] 191 2,784	46.117
17 Aug 2022 - 17 Aug 2022 KTB LENGKAP SUCI SDN. BHD. [SSH] -7,200 37,607 11 Aug 2022 - 11 Aug 2022 LITRAK EMPLOYEES PROVIDENT FUND BOARD [SSH] 100 33,295 10 Aug 2022 - 10 Aug 2022 MALAKOF URUSHARTA JAMAAH SDN. BHD. [SSH] 1,500 500,000 16 Aug 2022 - 18 Aug 2022 MASTER MR MAC NGAN BOON @ MAC YIN BOON [SSH] 1,562 4,414 16 Aug 2022 - 18 Aug 2022 MASTER MUHIBBAH ENGINEERING (M) BHD [SSH] 1,562 4,346 15 Aug 2022 - 18 Aug 2022 MASTER MUHIBBAH ENGINEERING (M) BHD [SSH] 1,562 4,346 15 Aug 2022 - 15 Aug 2022 MASTER MR MAC NGAN BOON @ MAC YIN BOON [SSH] 191 2,852 15 Aug 2022 - 15 Aug 2022 MASTER MUHIBBAH ENGINEERING (M) BHD [SSH] 191 2,852 15 Aug 2022 - 15 Aug 2022 MASTER ITS KONSORTIUM SDN BHD [SSH] 191 2,852 15 Aug 2022 - 15 Aug 2022 MASTER ITS KONSORTIUM SDN BHD [SSH] 191 2,784 15 Aug 2022 - 15 Aug 2022 MAXIS EMPLOYEES PROVIDENT FUND BOARD (EPF BOARD) [SSH] 200 927,835 17 Aug 2022 - 17 Aug 2022 MAYBANK AMANAHRAYA TRUSTEES BERHAD - AMANAH SAHAM </td <td>8.252</td>	8.252
17 Aug 2022 - 17 Aug 2022 KTB LENGKAP SUCI SDN. BHD. [SSH] -7,200 37,607 11 Aug 2022 - 11 Aug 2022 LITRAK EMPLOYEES PROVIDENT FUND BOARD [SSH] 100 33,295 10 Aug 2022 - 10 Aug 2022 MALAKOF URUSHARTA JAMAAH SDN. BHD. [SSH] 1,500 500,000 16 Aug 2022 - 18 Aug 2022 MASTER MR MAC NGAN BOON @ MAC YIN BOON [SSH] 1,562 4,414 16 Aug 2022 - 18 Aug 2022 MASTER MUHIBBAH ENGINEERING (M) BHD [SSH] 1,562 4,346 15 Aug 2022 - 18 Aug 2022 MASTER MUHIBBAH ENGINEERING (M) BHD [SSH] 1,562 4,346 15 Aug 2022 - 15 Aug 2022 MASTER MR MAC NGAN BOON @ MAC YIN BOON [SSH] 191 2,852 15 Aug 2022 - 15 Aug 2022 MASTER MUHIBBAH ENGINEERING (M) BHD [SSH] 191 2,852 15 Aug 2022 - 15 Aug 2022 MASTER ITS KONSORTIUM SDN BHD [SSH] 191 2,852 15 Aug 2022 - 15 Aug 2022 MASTER ITS KONSORTIUM SDN BHD [SSH] 191 2,784 15 Aug 2022 - 15 Aug 2022 MAXIS EMPLOYEES PROVIDENT FUND BOARD (EPF BOARD) [SSH] 200 927,835 17 Aug 2022 - 17 Aug 2022 MAYBANK AMANAHRAYA TRUSTEES BERHAD - AMANAH SAHAM </td <td>8.252</td>	8.252
11 Aug 2022 - 11 Aug 2022 LITRAK EMPLOYEES PROVIDENT FUND BOARD [SSH] 100 33,295 10 Aug 2022 - 10 Aug 2022 MALAKOF URUSHARTA JAMAAH SDN. BHD. [SSH] 1,500 500,000 16 Aug 2022 - 18 Aug 2022 MASTER MR MAC NGAN BOON @ MAC YIN BOON [SSH] 1,562 4,414 16 Aug 2022 - 18 Aug 2022 MASTER MUHIBBAH ENGINEERING (M) BHD [SSH] 1,562 4,414 16 Aug 2022 - 18 Aug 2022 MASTER MUHIBBAH ENGINEERING (M) BHD [SSH] 1,562 4,346 15 Aug 2022 - 15 Aug 2022 MASTER ITS KONSORTIUM SDN BHD [SSH] 1,91 2,852 15 Aug 2022 - 15 Aug 2022 MASTER MUHIBBAH ENGINEERING (M) BHD [SSH] 191 2,852 15 Aug 2022 - 15 Aug 2022 MASTER ITS KONSORTIUM SDN BHD [SSH] 191 2,784 15 Aug 2022 - 15 Aug 2022 MASTER ITS KONSORTIUM SDN BHD [SSH] 191 2,784 15 Aug 2022 - 15 Aug 2022 MAXIS EMPLOYEES PROVIDENT FUND BOARD (EPF BOARD') [SSH] 200 927,835 17 Aug 2022 - 17 Aug 2022 MAYBANK AMANAHRAYA TRUSTEES BERHAD - AMANAH SAHAM 871 4,016,145	8.005
10 Aug 2022 - 10 Aug 2022 MALAKOF URUSHARTA JAMAAH SDN. BHD. [SSH] 1,500 500,000 16 Aug 2022 - 18 Aug 2022 MASTER MR MAC NGAN BOON @ MAC YIN BOON [SSH] 1,562 4,414 16 Aug 2022 - 18 Aug 2022 MASTER MR MAC NGAN BOON @ MAC YIN BOON [SSH] 1,562 4,414 16 Aug 2022 - 18 Aug 2022 MASTER MUHIBBAH ENGINEERING (M) BHD [SSH] 1,562 4,346 15 Aug 2022 - 18 Aug 2022 MASTER ITS KONSORTIUM SDN BHD [SSH] 1,562 4,346 15 Aug 2022 - 15 Aug 2022 MASTER ITS KONSORTIUM SDN BHD [SSH] 191 2,852 15 Aug 2022 - 15 Aug 2022 MASTER ITS KONSORTIUM SDN BHD [SSH] 191 2,852 15 Aug 2022 - 15 Aug 2022 MASTER ITS KONSORTIUM SDN BHD [SSH] 191 2,784 15 Aug 2022 - 15 Aug 2022 MASTER ITS KONSORTIUM SDN BHD [SSH] 200 927,835 17 Aug 2022 - 17 Aug 2022 MAXIS EMPLOYEES PROVIDENT FUND BOARD (EPF BOARD) [SSH] 200 927,835 16 Aug 2022 - 16 Aug 2022 MAYBANK AMANAHRAYA TRUSTEES BERHAD - AMANAH SAHAM -871 4,016,145 16 A	6.167
16 Aug 2022 - 18 Aug 2022 MASTER MR MAC NGAN BOON @ MAC YIN BOON [SSH] 1,562 4,414 16 Aug 2022 - 18 Aug 2022 MASTER MUHIBBAH ENGINEERING (M) BHD [SSH] 1,562 4,414 16 Aug 2022 - 18 Aug 2022 MASTER MUHIBBAH ENGINEERING (M) BHD [SSH] 1,562 4,346 15 Aug 2022 - 15 Aug 2022 MASTER ITS KONSORTIUM SDN BHD [SSH] 191 2,852 15 Aug 2022 - 15 Aug 2022 MASTER MR MAC NGAN BOON @ MAC YIN BOON [SSH] 191 2,852 15 Aug 2022 - 15 Aug 2022 MASTER MUHIBBAH ENGINEERING (M) BHD [SSH] 191 2,852 15 Aug 2022 - 15 Aug 2022 MASTER ITS KONSORTIUM SDN BHD [SSH] 191 2,784 15 Aug 2022 - 15 Aug 2022 MASTER ITS KONSORTIUM SDN BHD [SSH] 200 927,835 17 Aug 2022 - 17 Aug 2022 MAXIS EMPLOYEES PROVIDENT FUND BOARD (EPF BOARD) [SSH] 200 927,835 16 Aug 2022 - 17 Aug 2022 MAYBANK AMANAHRAYA TRUSTEES BERHAD - AMANAH SAHAM -871 4,016,145 16 Aug 2022 - 16 Aug 2022 MAYBANK EMPLOYEES PROVIDENT FUND BOARD [SSH] -5,744 1,565,656	
16 Aug 2022 - 18 Aug 2022 MASTER MUHIBBAH ENGINEERING (M) BHD [SSH] 1,562 4,414 16 Aug 2022 - 18 Aug 2022 MASTER ITS KONSORTIUM SDN BHD [SSH] 1,562 4,346 15 Aug 2022 - 15 Aug 2022 MASTER ITS KONSORTIUM SDN BHD [SSH] 191 2,852 15 Aug 2022 - 15 Aug 2022 MASTER MR MAC NGAN BOON @ MAC YIN BOON [SSH] 191 2,852 15 Aug 2022 - 15 Aug 2022 MASTER MUHIBBAH ENGINEERING (M) BHD [SSH] 191 2,852 15 Aug 2022 - 15 Aug 2022 MASTER ITS KONSORTIUM SDN BHD [SSH] 191 2,784 15 Aug 2022 - 15 Aug 2022 MASTER ITS KONSORTIUM SDN BHD [SSH] 200 927,835 17 Aug 2022 - 17 Aug 2022 MAXIS EMPLOYEES PROVIDENT FUND BOARD (EPF BOARD) [SSH] 200 927,835 16 Aug 2022 - 17 Aug 2022 MAYBANK AMANAHRAYA TRUSTEES BERHAD - AMANAH SAHAM -871 4,016,145 BUMIPUTERA [SSH] 64 4,022 - 16 Aug 2022 MAYBANK EMPLOYEES PROVIDENT FUND BOARD [SSH] -5,744 1,565,656 15 Aug 2022 - 15 Aug 2022 MAYBANK EMPLOYEES PROVIDENT FUND BOARD [SSH] -4,286 <td>10.231</td>	10.231
16 Aug 2022 - 18 Aug 2022 MASTER ITS KONSORTIUM SDN BHD [SSH] 1,562 4,346 15 Aug 2022 - 15 Aug 2022 MASTER MR MAC NGAN BOON @ MAC YIN BOON [SSH] 191 2,852 15 Aug 2022 - 15 Aug 2022 MASTER MUHIBBAH ENGINEERING (M) BHD [SSH] 191 2,852 15 Aug 2022 - 15 Aug 2022 MASTER MUHIBBAH ENGINEERING (M) BHD [SSH] 191 2,842 15 Aug 2022 - 15 Aug 2022 MASTER ITS KONSORTIUM SDN BHD [SSH] 191 2,784 15 Aug 2022 - 15 Aug 2022 MAXIS EMPLOYEES PROVIDENT FUND BOARD (EPF BOARD) [SSH] 200 927,835 17 Aug 2022 - 17 Aug 2022 MAYBANK AMANAHRAYA TRUSTEES BERHAD - AMANAH SAHAM -871 4,016,145 16 Aug 2022 - 16 Aug 2022 MAYBANK EMPLOYEES PROVIDENT FUND BOARD [SSH] -5,744 1,565,656 15 Aug 2022 - 15 Aug 2022 MAYBANK EMPLOYEES PROVIDENT FUND BOARD [SSH] -4,286 1,51,400	8.08
15 Aug 2022 - 15 Aug 2022 MASTER MR MAC NGAN BOON @ MAC YIN BOON [SSH] 191 2,852 15 Aug 2022 - 15 Aug 2022 MASTER MUHIBBAH ENGINEERING (M) BHD [SSH] 191 2,852 15 Aug 2022 - 15 Aug 2022 MASTER ITS KONSORTIUM SDN BHD [SSH] 191 2,784 15 Aug 2022 - 15 Aug 2022 MAXIS EMPLOYEES PROVIDENT FUND BOARD (EPF BOARD) [SSH] 200 927,835 17 Aug 2022 - 17 Aug 2022 MAYBANK AMANAHRAYA TRUSTEES BERHAD - AMANAH SAHAM BUMIPUTERA [SSH] -871 4,016,145 16 Aug 2022 - 16 Aug 2022 MAYBANK EMPLOYEES PROVIDENT FUND BOARD [SSH] -5,744 1,56,565 15 Aug 2022 - 15 Aug 2022 MAYBANK EMPLOYEES PROVIDENT FUND BOARD [SSH] -4,286 1,571,400	8.08
15 Aug 2022 - 15 Aug 2022 MASTER MUHIBBAH ENGINEERING (M) BHD [SSH] 191 2,852 15 Aug 2022 - 15 Aug 2022 MASTER ITS KONSORTIUM SDN BHD [SSH] 191 2,784 15 Aug 2022 - 15 Aug 2022 MASTER ITS KONSORTIUM SDN BHD [SSH] 191 2,784 15 Aug 2022 - 15 Aug 2022 MAXIS EMPLOYEES PROVIDENT FUND BOARD (EPF BOARD) [SSH] 200 927,835 17 Aug 2022 - 17 Aug 2022 MAYBANK AMANAHRAYA TRUSTEES BERHAD - AMANAH SAHAM -871 4,016,145 16 Aug 2022 - 16 Aug 2022 MAYBANK EMPLOYEES PROVIDENT FUND BOARD [SSH] -5,744 1,56,556 15 Aug 2022 - 15 Aug 2022 MAYBANK EMPLOYEES PROVIDENT FUND BOARD [SSH] -4,286 1,571,400	7.96
15 Aug 2022 - 15 Aug 2022 MASTER ITS KONSORTIUM SDN BHD [SSH] 191 2,784 15 Aug 2022 - 15 Aug 2022 MAXIS EMPLOYEES PROVIDENT FUND BOARD (EPF BOARD) [SSH] 200 927,835 17 Aug 2022 - 17 Aug 2022 MAXIS EMPLOYEES PROVIDENT FUND BOARD (EPF BOARD) [SSH] 200 927,835 16 Aug 2022 - 16 Aug 2022 MAYBANK EMPLOYEES PROVIDENT FUND BOARD [SSH] -5,744 1,56,565 15 Aug 2022 - 15 Aug 2022 MAYBANK EMPLOYEES PROVIDENT FUND BOARD [SSH] -4,286 1,57,400	5.22
15 Aug 2022 - 15 Aug 2022 MAXIS EMPLOYEES PROVIDENT FUND BOARD (EPF BOARD) [SSH] 200 927.835 17 Aug 2022 - 17 Aug 2022 MAYBANK AMANAHRAYA TRUSTEES BERHAD - AMANAH SAHAM -871 4,016,145 16 Aug 2022 - 16 Aug 2022 MAYBANK EMPLOYEES PROVIDENT FUND BOARD [SSH] -5,744 1,565,656 15 Aug 2022 - 15 Aug 2022 MAYBANK EMPLOYEES PROVIDENT FUND BOARD [SSH] -4,286 1,571,400	5.22
17 Aug 2022 - 17 Aug 2022 MAYBANK AMANAHRAYA TRUSTEES BERHAD - AMANAH SAHAM -871 4,016,145 16 Aug 2022 - 16 Aug 2022 MAYBANK EMPLOYEES PROVIDENT FUND BOARD [SSH] -5,744 1,565,656 15 Aug 2022 - 15 Aug 2022 MAYBANK EMPLOYEES PROVIDENT FUND BOARD [SSH] -4,286 1,571,400	5.1
17 Aug 2022 - 17 Aug 2022 MAYBANK AMANAHRAYA TRUSTEES BERHAD - AMANAH SAHAM -871 4,016,145 16 Aug 2022 - 16 Aug 2022 MAYBANK EMPLOYEES PROVIDENT FUND BOARD [SSH] -5,744 1,565,656 15 Aug 2022 - 15 Aug 2022 MAYBANK EMPLOYEES PROVIDENT FUND BOARD [SSH] -4,286 1,571,400	11.849
BUMIPUTERA [SSH] 5,744 1,565,556 16 Aug 2022 - 16 Aug 2022 MAYBANK EMPLOYEES PROVIDENT FUND BOARD [SSH] -5,744 1,565,556 15 Aug 2022 - 15 Aug 2022 MAYBANK EMPLOYEES PROVIDENT FUND BOARD [SSH] -4,286 1,571,400	33.552
15 Aug 2022 - 15 Aug 2022 MAYBANK EMPLOYEES PROVIDENT FUND BOARD [SSH] -4,286 1,571,400	
	13.08
12 Aug 2022 - 12 Aug 2022 MAYBANK EMPLOYEES PROVIDENT FUND BOARD [SSH] -6,454 1,575,686	13.128
	13.164
11 Aug 2022 - 11 Aug 2022 MAYBANK EMPLOYEES PROVIDENT FUND BOARD [SSH] -6,000 1,582,140	13.218
	13.268
16 Aug 2022 - 16 Aug 2022 MBMR EMPLOYEES PROVIDENT FUND BOARD [SSH] -113 39,001	9.977
11 Aug 2022 - 11 Aug 2022 MBMR EMPLOYEES PROVIDENT FUND BOARD [SSH] -300 39,114	
	10.006
	10.006
	10.083
17 Aug 2022 - 17 Aug 2022 MICROLN MR MONTEIRO GERARD CLAIR [DIR/CEO] 156 32,832	10.083 1.71
	10.083 1.71 3.072
16 Aug 2022 - 16 Aug 2022 MISC EMPLOYEES PROVIDENT FUND BOARD [SSH] 270 569,856	10.083 1.71 3.072 3.057
17 Aug 2022 - 17 Aug 2022 MISC KUMPULAN WANG PERSARAAN (DIPERBADANKAN) (KWAP) -18 239,190	10.083 1.71 3.072
	10.083 1.71 3.072 3.057
	10.083 1.71 3.072 3.057 12.77 5.36
12 Aug 2022 - 12 Aug 2022 MISC EMPLOYEES PROVIDENT FUND BOARD [SSH] 157 570,262	10.083 1.71 3.072 3.057 12.77 5.36 12.76
11 Aug 2022 - 11 Aug 2022 MISC EMPLOYEES PROVIDENT FUND BOARD [SSH] -500 570,175	10.083 1.71 3.072 3.057 12.77 5.36
12 Aug 2022 - 12 Aug 2022 MISC KUMPULAN WANG PERSARAAN (DIPERBADANKAN) (KWAP) -4 239,208	10.083 1.71 3.072 3.057 12.77 5.36 12.76
[SSH]	10.083 1.71 3.072 3.057 12.77 5.36 12.76 12.78
16 Aug 2022 - 16 Aug 2022 MPAY DATO' CHEW CHEE SENG [SSH] 10,400 210,222	10.083 1.71 3.072 3.057 12.77 5.36 12.76 12.78 12.77
16 Aug 2022 - 16 Aug 2022 MPAY DATO' CHEW CHEE SENG [DIR/CEO] 10,400 210,222	10.083 1.71 3.072 3.057 12.77 5.36 12.76 12.78 12.77
12 Aug 2022 - 12 Aug 2022 MPAY DATO' CHEW CHEE SENG [SSH] 600 199,822	10.083 1.71 3.072 3.057 12.77 5.36 12.76 12.78 12.77 5.36
12 Aug 2022 - 12 Aug 2022 MPAY DATO' CHEW CHEE SENG [DIR/CEO] 600 199,822	10.083 1.71 3.072 3.057 12.77 5.36 12.78 12.78 12.77 5.36 24.405
	10.083 1.71 3.072 3.057 12.77 5.36 12.76 12.78 12.77 5.36 24.405 24.405
	10.083 1.71 3.072 3.057 12.77 5.36 12.76 12.78 12.77 5.36 24.405 24.405 23.198
	10.083 1.71 3.072 3.057 12.77 5.36 12.78 12.78 12.77 5.36 24.405 23.198 23.198 15.29
	10.083 1.71 3.072 3.057 12.77 12.76 12.78 12.78 12.77 5.36 24.405 23.198 23.198 15.29 15.29
	10.083 1.71 3.072 3.057 12.77 5.36 12.78 12.78 12.77 5.36 24.405 24.405 24.405 23.198 23.198 15.29 15.29 31.592
	10.083 1.71 3.072 3.057 12.77 5.36 12.78 12.78 12.78 12.78 24.405 24.405 23.198 23.198 15.29 15.29 15.29 31.592
12 Aug 2022 - 12 Aug 2022 MUH MR ANG KIM CHENG @ ANG TENG KOK [DIR/CEO] 15 17,809	10.083 1.71 3.072 3.057 12.77 5.36 12.78 12.78 12.77 5.36 24.405 24.405 24.405 23.198 23.198 15.29 15.29 31.592

Disclaimer: The Information in Insider Activity is extracted from <u>www.shareinvestor.com/fundamental/insider_trades</u>. The information on this page is provided as a service to readers. It does not constitute financial advice and/or any investment recommendations. We assume no liability for damages resulting from or arising out of the use of such information. Whilst every effort is made to ensure accuracy, the information presented is not the official record of shareholder filings. Readers are advised to read the original filings on the Bursa Malaysia website at www.bursamalaysia.com

INSIDER ACTIVITY

Notice Period is 14 August 2022 - 20 August 2022

Notice Period is 14 August 2022 – 20 August 2022

Invest |34

Notice Period is 14 Augus	st 2022 - 20	August 2022	·		Notice Period is 14 August 2022 – 20 August 2022		- 14				
			Bought / (Sold)	No. of S After T					Bought / (Sold)	No. of S After T	
Effective Change Date	Stock	Buyer/ Seller Name [Classification]	['000]	['00		Effective Change Date	Stock	Buyer/ Seller Name [Classification]	['000]	['00	
	Name		Total	Total	%		Name		Total	Total	%
					Held						Held
12 Aug 2022 - 12 Aug 2022	MUH	MR ANG KIM CHENG @ ANG TENG KOK [SSH]	15	17,809	31.566	12 Aug 2022 - 12 Aug 2022	SIMEPROP	KUMPULAN WANG PERSARAAN (DIPERBADANKAN) [SSH]	560	435,026	6.397
12 Aug 2022 - 12 Aug 2022	MUH	MADAM CHEONG CHIEW YOON [SSH]	15	17,784	31.521	16 Aug 2022 - 16 Aug 2022	SKPRES	KUMPULAN WANG PERSARAAN (DIPERBADANKAN) [SSH]	-230	138,457	8.862
16 Aug 2022 - 16 Aug 2022	MYEG	EMPLOYEES PROVIDENT FUND BOARD [SSH]	4,292	429,586	5.817	11 Aug 2022 - 11 Aug 2022	SKPRES	EMPLOYEES PROVIDENT FUND BOARD [SSH]	162	84,581	5.414
17 Aug 2022 - 18 Aug 2022	MYNEWS	MR DANG TALWEN (CR/CEO)	592	396,090	58.065	15 Aug 2022 - 16 Aug 2022	STRAITS		530	78,157	8.3
17 Aug 2022 - 18 Aug 2022	MYNEWS	MR DANG TALUK [SSH]	592	396,090	58.065	11 Aug 2022 - 12 Aug 2022	STRAITS	RITHAUDDIN HUSSEIN JAMALATIFF BIN JAMALUDDIN [SSH]	235	77,627	8.265
17 Aug 2022 - 18 Aug 2022 17 Aug 2022 - 18 Aug 2022	MYNEWS	MR DANG TAI LUK [SSH]	592 592	396,090	58.065	16 Aug 2022 - 16 Aug 2022	SUNWAY	EMPLOYEES PROVIDENT FUND BOARD [SSH]	-64 570	407,620	8.34
	MYNEWS MYNEWS	MR DANG TAI HOCK [SSH]	592	396,090	58.065 58.065	15 Aug 2022 - 15 Aug 2022 11 Aug 2022 - 11 Aug 2022	SUNWAY SUNWAY	EMPLOYEES PROVIDENT FUND BOARD [SSH] EMPLOYEES PROVIDENT FUND BOARD [SSH]	-83	407,684 407,114	8.34 8.33
17 Aug 2022 - 18 Aug 2022	NESTLE	MR DANG TAI LUK [DIR/CEO]		396,090	9.052		SUNWAY		-83	407,114	8.33
15 Aug 2022 - 15 Aug 2022	NESTLE	EMPLOYEES PROVIDENT FUND BOARD [SSH]	-32 -31	21,228 21,260	9.052	10 Aug 2022 - 10 Aug 2022	TAKAFUL	EMPLOYEES PROVIDENT FUND BOARD [SSH]	21	96,990	11.584
12 Aug 2022 - 12 Aug 2022 11 Aug 2022 - 11 Aug 2022	NESTLE	EMPLOYEES PROVIDENT FUND BOARD [SSH] EMPLOYEES PROVIDENT FUND BOARD [SSH]	-31	21,200	9.066	15 Aug 2022 - 15 Aug 2022 11 Aug 2022 - 11 Aug 2022	TAKAFUL	EMPLOYEES PROVIDENT FUND BOARD [SSH] EMPLOYEES PROVIDENT FUND BOARD [SSH]	-137	96,990	11.584
10 Aug 2022 - 10 Aug 2022	NESTLE	EMPLOYEES PROVIDENT FUND BOARD [SSH]	-20	21,290	9.079	10 Aug 2022 - 10 Aug 2022	TAKAFUL	EMPLOYEES PROVIDENT FOND BOARD [SSH]	-137	97,106	11.597
15 Aug 2022 - 15 Aug 2022	NGGB	DATO' GAN KONG HIOK [SSH]	50	155,607	20.002	17 Aug 2022 - 17 Aug 2022	TALIWRK	LEMBAGA TABUNG HAJI [SSH]	-23	156,422	7.76
15 Aug 2022 - 15 Aug 2022	OCNCASH	MR TAN SIEW CHIN [SSH]	20	138,141	52.969	18 Aug 2022 - 18 Aug 2022	TENAGA	KUMPULAN WANG PERSARAAN (DIPERBADANKAN) [SSH]	-36	418,515	7.28
15 Aug 2022 - 15 Aug 2022	OCNCASH	MISS CHEN LEE CHEW [SSH]	20	138,141	52.969	16 Aug 2022 - 16 Aug 2022	TENAGA	EMPLOYEES PROVIDENT FUND BOARD [SSH]	-500	901,448	15.67
15 Aug 2022 - 15 Aug 2022	OCNCASH	MR TAN SIEW CHIN [DIR/CEO]	20	138,141	52.969	17 Aug 2022 - 17 Aug 2022	TENAGA	KUMPULAN WANG PERSARAAN (DIPERBADANKAN) [SSH]	-4	418,552	7.28
17 Aug 2022 - 17 Aug 2022	PADINI	KUMPULAN WANG PERSARAAN (DIPERBADANKAN) [SSH]	-924	45,078	6.851	12 Aug 2022 - 12 Aug 2022	TENAGA	EMPLOYEES PROVIDENT FUND BOARD [SSH]	-300	901,923	15.68
16 Aug 2022 - 16 Aug 2022	PADINI	KUMPULAN WANG PERSARAAN (DIPERBADANKAN) [SSH]	-161	46,002	6.992	12 Aug 2022 - 12 Aug 2022	TENAGA	KUMPULAN WANG PERSARAAN (DIPERBADANKAN) [SSH]	174	418,556	7.28
15 Aug 2022 - 15 Aug 2022	PAVREIT	EMPLOYEES PROVIDENT FUND BOARD [SSH]	50	307,325	10.057	16 Aug 2022 - 16 Aug 2022	TFP	DATUK CHU BOON TIONG [DIR/CEO]	909	8,256	1.412
16 Aug 2022 - 16 Aug 2022	PBBANK	EMPLOYEES PROVIDENT FUND BOARD [SSH]	-2,050	2,942,169	15.16	16 Aug 2022 - 16 Aug 2022	TIMECOM	EMPLOYEES PROVIDENT FUND BOARD [SSH]	438	186,848	10.174
15 Aug 2022 - 15 Aug 2022	PBBANK	EMPLOYEES PROVIDENT FUND BOARD [SSH]	-6,000	2,944,219	15.17	15 Aug 2022 - 15 Aug 2022	TIMECOM	EMPLOYEES PROVIDENT FUND BOARD [SSH]	-400	186,411	10.15
12 Aug 2022 - 12 Aug 2022	PBBANK	EMPLOYEES PROVIDENT FUND BOARD [SSH]	-7,921	2,950,219	15.2	12 Aug 2022 - 12 Aug 2022	TIMECOM	EMPLOYEES PROVIDENT FUND BOARD [SSH]	-748	186,810	10.172
11 Aug 2022 - 11 Aug 2022	PBBANK	EMPLOYEES PROVIDENT FUND BOARD [SSH]	-8,671	2,958,139	15.24	11 Aug 2022 - 11 Aug 2022	TIMECOM	EMPLOYEES PROVIDENT FUND BOARD [SSH]	-134	187,559	10.212
10 Aug 2022 - 10 Aug 2022	PBBANK	EMPLOYEES PROVIDENT FUND BOARD [SSH]	-4,174	2,966,810	15.28	10 Aug 2022 - 10 Aug 2022	TIMECOM	EMPLOYEES PROVIDENT FUND BOARD [SSH]	-1,000	187,693	10.22
16 Aug 2022 - 16 Aug 2022	PCHEM	EMPLOYEES PROVIDENT FUND BOARD ("EPF BOARD") [SSH]	-998	671,196	8.39	18 Aug 2022 - 18 Aug 2022	тм	KUMPULAN WANG PERSARAAN (DIPERBADANKAN) [SSH]	150	397,578	10.497
15 Aug 2022 - 15 Aug 2022	PCHEM	EMPLOYEES PROVIDENT FUND BOARD ("EPF BOARD") [SSH]	-729	672,194	8.402	16 Aug 2022 - 16 Aug 2022	тм	EMPLOYEE PROVIDENT FUND BOARD (EPF BOARD) [SSH]	490	710,942	18.77
12 Aug 2022 - 12 Aug 2022	PCHEM	EMPLOYEES PROVIDENT FUND BOARD ("EPF BOARD") [SSH]	-2,670	672,923	8.412	17 Aug 2022 - 17 Aug 2022	тм	KUMPULAN WANG PERSARAAN (DIPERBADANKAN) [SSH]	-964	397,428	10.493
11 Aug 2022 - 11 Aug 2022	PCHEM	EMPLOYEES PROVIDENT FUND BOARD ("EPF BOARD") [SSH]	-2,055	675,593	8.445	15 Aug 2022 - 15 Aug 2022	тм	EMPLOYEE PROVIDENT FUND BOARD (EPF BOARD) [SSH]	-4,500	710,452	18.757
10 Aug 2022 - 10 Aug 2022	PCHEM	EMPLOYEES PROVIDENT FUND BOARD ("EPF BOARD") [SSH]	-3,000	677,648	8.471	16 Aug 2022 - 16 Aug 2022	тм	KUMPULAN WANG PERSARAAN (DIPERBADANKAN) [SSH]	123	398,393	10.519
18 Aug 2022 - 18 Aug 2022	PELIKAN	MR LOO HOOI KEAT [DIR/CEO]	80	102,575	17.005	12 Aug 2022 - 12 Aug 2022	тм	EMPLOYEE PROVIDENT FUND BOARD (EPF BOARD) [SSH]	-828	714,952	18.876
18 Aug 2022 - 18 Aug 2022	PELIKAN	MR LOO HOOI KEAT [SSH]	80	102,436	16.982	15 Aug 2022 - 15 Aug 2022	тм	KUMPULAN WANG PERSARAAN (DIPERBADANKAN) [SSH]	-34	398,270	10.515
16 Aug 2022 - 16 Aug 2022	PELIKAN	MR LOO HOOI KEAT [DIR/CEO]	88	102,495	16.992	11 Aug 2022 - 11 Aug 2022	тм	EMPLOYEE PROVIDENT FUND BOARD (EPF BOARD) [SSH]	-3,610	715,780	18.898
16 Aug 2022 - 16 Aug 2022	PELIKAN	MR LOO HOOI KEAT [SSH]	88	102,356	16.969	10 Aug 2022 - 10 Aug 2022	тм	EMPLOYEE PROVIDENT FUND BOARD (EPF BOARD) [SSH]	-636	719,390	18.993
15 Aug 2022 - 15 Aug 2022	PENTA	LEMBAGA TABUNG HAJI [SSH]	-60	38,866	5.463	17 Aug 2022 - 17 Aug 2022	TOCEAN	TAN SRI DATO' SURIN UPATKOON [SSH]	-1,500	6,000	9.217
16 Aug 2022 - 16 Aug 2022	PETGAS	EMPLOYEES PROVIDENT FUND BOARD [SSH]	-143	274,243	13.86	17 Aug 2022 - 17 Aug 2022	TOCEAN	MICROPLUS ELITE SDN. BHD. [SSH]	-1,500	6,000	9.217
15 Aug 2022 - 15 Aug 2022	PETGAS	EMPLOYEES PROVIDENT FUND BOARD [SSH]	-54	274,385	13.867	12 Aug 2022 - 15 Aug 2022	TOPGLOV	TAN SRI DR LIM WEE CHAI [SSH]	2,800	2,892,335	36.122
12 Aug 2022 - 12 Aug 2022	PETGAS	EMPLOYEES PROVIDENT FUND BOARD [SSH]	-40	274,439	13.869	12 Aug 2022 - 15 Aug 2022	TOPGLOV	PUAN SRI TONG SIEW BEE [SSH]	2,800	2,892,335	36.122
11 Aug 2022 - 11 Aug 2022	PETGAS	EMPLOYEES PROVIDENT FUND BOARD [SSH]	-38	274,479	13.871	12 Aug 2022 - 15 Aug 2022	TOPGLOV	TAN SRI DR LIM WEE CHAI [DIR/CEO]	2,800	2,892,335	36.122
10 Aug 2022 - 10 Aug 2022	PETGAS	EMPLOYEES PROVIDENT FUND BOARD [SSH]	-2	274,517	13.873	12 Aug 2022 - 15 Aug 2022	TOPGLOV	MR LIM HOOI SIN [SSH]	2,800	2,892,135	36.12
16 Aug 2022 - 16 Aug 2022	PPB	EMPLOYEES PROVIDENT FUND BOARD [SSH]	-353	158,591	11.148	12 Aug 2022 - 15 Aug 2022	TOPGLOV	MR LIM HOOI SIN [DIR/CEO]	2,800	2,892,135	36.12
15 Aug 2022 - 15 Aug 2022	PPB	EMPLOYEES PROVIDENT FUND BOARD [SSH]	-129	158,944	11.173	12 Aug 2022 - 15 Aug 2022	TOPGLOV	MR LIM JIN FENG [SSH]	2,800	2,792,273	34.872
12 Aug 2022 - 12 Aug 2022	PPB	EMPLOYEES PROVIDENT FUND BOARD [SSH]	-304	159,073	11.182	19 Aug 2022 - 19 Aug 2022	TSH	TAN AIK PEN [DIR/CEO]	500	293,649	21.276
11 Aug 2022 - 11 Aug 2022	PPB	EMPLOYEES PROVIDENT FUND BOARD [SSH]	-379	159,377	11.203	18 Aug 2022 - 18 Aug 2022	TSH	TAN AIK PEN [SSH]	500	293,149	21.24
10 Aug 2022 - 10 Aug 2022	PPB	EMPLOYEES PROVIDENT FUND BOARD [SSH]	-150	159,757	11.23	18 Aug 2022 - 18 Aug 2022	TSH	TAN AIK PEN [DIR/CEO]	500	293,149	21.24
15 Aug 2022 - 15 Aug 2022	QL	EMPLOYEES PROVIDENT FUND BOARD [SSH]	-572	150,914	6.201	17 Aug 2022 - 17 Aug 2022	TSH	TAN AIK PEN [SSH]	500	292,649	21.204
12 Aug 2022 - 12 Aug 2022	QL	EMPLOYEES PROVIDENT FUND BOARD [SSH]	-252	151,487	6.225	17 Aug 2022 - 17 Aug 2022	TSH	TAN AIK PEN [DIR/CEO]	500	292,649	21.204
11 Aug 2022 - 11 Aug 2022	QL	EMPLOYEES PROVIDENT FUND BOARD [SSH]	-556	151,739	6.235	16 Aug 2022 - 16 Aug 2022	TSH	TAN AIK PEN [SSH]	500	292,149	21.168
10 Aug 2022 - 10 Aug 2022	QL	EMPLOYEES PROVIDENT FUND BOARD [SSH]	-524	152,295	6.258	16 Aug 2022 - 16 Aug 2022	TSH	TAN AIK PEN [DIR/CEO]	500	292,149	21.168
17 Aug 2022 - 17 Aug 2022	RCECAP	TAN SRI AZMAN HASHIM [SSH]	18	427,196	58.337	15 Aug 2022 - 15 Aug 2022	TSH	TAN AIK PEN [SSH]	500	291,649	21.131
17 Aug 2022 - 17 Aug 2022	RCECAP	CEMPAKA EMPAYAR SDN BHD [SSH]	18	391,800	53.503	15 Aug 2022 - 15 Aug 2022	TSH	TAN AIK PEN [DIR/CEO]	500	291,649	21.131
17 Aug 2022 - 17 Aug 2022	RCECAP	CLEAR GOAL SDN BHD [SSH]	18	391,800	53.503	12 Aug 2022 - 12 Aug 2022	TSH	TAN AIK PEN [SSH]	500	291,149	21.095
17 Aug 2022 - 17 Aug 2022	RCECAP	AMCORP GROUP BERHAD [SSH]	18	391,800	53.503	17 Aug 2022 - 18 Aug 2022	TWL	DATIN SEK CHIAN NEE [SSH]	59,726	1,136,750	30.475
15 Aug 2022 - 15 Aug 2022	RCECAP	TAN SRI AZMAN HASHIM [SSH]	63	427,178	58.334	17 Aug 2022 - 18 Aug 2022	TWL	DATO' TAN WEI LIAN [SSH]	59,726	1,136,750	30.475
15 Aug 2022 - 15 Aug 2022	RCECAP	CLEAR GOAL SDN BHD [SSH]	63	391,782	53.501	17 Aug 2022 - 18 Aug 2022	TWL	MISS TAN LEE CHIN [SSH]	59,726	1,136,750	30.474
15 Aug 2022 - 15 Aug 2022	RCECAP	AMCORP GROUP BERHAD [SSH]	63	391,782	53.501	17 Aug 2022 - 18 Aug 2022	TWL	MISS TAN LEE CHIN [DIR/CEO]	59,726	1,136,750	30.474
15 Aug 2022 - 15 Aug 2022	RCECAP	CEMPAKA EMPAYAR SDN BHD [SSH]	63	391,782	53.501	17 Aug 2022 - 18 Aug 2022	TWL	TWL CAPITAL BERHAD [SSH]	59,726	1,136,750	30.475
18 Aug 2022 - 18 Aug 2022	RHBBANK	KUMPULAN WANG PERSARAAN (DIPERBADANKAN) [SSH]	-44	221,964	5.269	17 Aug 2022 - 18 Aug 2022	TWL	DATO' TAN WEI LIAN [DIR/CEO]	59,726	1,136,750	30.475
16 Aug 2022 - 16 Aug 2022	RHBBANK	EMPLOYEES PROVIDENT FUND BOARD [SSH]	-337	1,769,208	42.003	17 Aug 2022 - 18 Aug 2022	TWL	DATIN SEK CHIAN NEE [DIR/CEO]	59,726	1,136,750	30.475
17 Aug 2022 - 17 Aug 2022	RHBBANK	KUMPULAN WANG PERSARAAN (DIPERBADANKAN) [SSH]	-108	222,008	5.27	16 Aug 2022 - 16 Aug 2022	UCHITEC	PRUDENTIAL PLC [SSH]	100	22,744	5.02
15 Aug 2022 - 15 Aug 2022	RHBBANK	EMPLOYEES PROVIDENT FUND BOARD [SSH]	-1,740	1,769,545	42.011	10 Aug 2022 - 10 Aug 2022	UEMS	URUSHARTA JAMAAH SDN BHD [SSH]	1,956	317,498	6.277
12 Aug 2022 - 12 Aug 2022	RHBBANK	EMPLOYEES PROVIDENT FUND BOARD [SSH]	-1,221	1,771,286	42.053	12 Jul 2022 - 12 Jul 2022	UMCCA	DATO' SRI TEE LIP SIN [DIR/CEO]	51	49,184	23.447
11 Aug 2022 - 11 Aug 2022	RHBBANK	EMPLOYEES PROVIDENT FUND BOARD [SSH]	-258	1,772,507	42.082	08 Jul 2022 - 12 Jul 2022	UMCCA	MR TEE CHENG HUA [DIR/CEO]	21	43,392	20.686
10 Aug 2022 - 10 Aug 2022	RHBBANK	EMPLOYEES PROVIDENT FUND BOARD [SSH]	-1,500	1,772,764	42.088	15 Aug 2022 - 15 Aug 2022	UMCCA	DATO' SRI TEE LIP SIN [DIR/CEO]	3	49,133	23.423
18 Aug 2022 - 18 Aug 2022	RL	MR THIEN CHIET CHAI [DIR/CEO]	300	99,105	34.122	15 Aug 2022 - 15 Aug 2022	UMCCA	MR TEE CHENG HUA [DIR/CEO]	3	43,371	20.676
18 Aug 2022 - 18 Aug 2022	RL	MR THIEN CHIET CHAI [SSH]	300	99,105	34.122	11 Aug 2022 - 12 Aug 2022	UMCCA	DATO' SRI TEE LIP SIN [DIR/CEO]	33	49,130	23.421
18 Aug 2022 - 18 Aug 2022	RL	DATO' WAN HASSAN BIN MOHD JAMIL [DIR/CEO]	300	91,194	31.398	11 Aug 2022 - 12 Aug 2022	UMCCA	MR TEE CHENG HUA [DIR/CEO]	33	43,368	20.674
18 Aug 2022 - 18 Aug 2022	RL	DATO' WAN HASSAN BIN MOHD JAMIL [SSH]	300	91,194	31.398	16 Aug 2022 - 16 Aug 2022	UMW	EMPLOYEES PROVIDENT FUND BOARD [SSH]	45	145,012	12.412
18 Aug 2022 - 18 Aug 2022	RL	ENCIK MAD HAIMI BIN ABU HASSAN [SSH]	300	84,226	28.999	16 Aug 2022 - 16 Aug 2022	UOADEV	EMPLOYEES PROVIDENT FUND BOARD ("EPF BOARD") [SSH]	112	247,209	10.269
18 Aug 2022 - 18 Aug 2022	RL	RESERVOIR LINK HOLDINGS SDN BHD [SSH]	300	81,600	28.095	16 Aug 2022 - 16 Aug 2022	UTDPLT	EMPLOYEES PROVIDENT FUND BOARD [SSH]	-172	38,279	9.229
17 Aug 2022 - 17 Aug 2022	RL	MR THIEN CHIET CHAI [DIR/CEO]	200	98,805	34.019	11 Aug 2022 - 11 Aug 2022	UTDPLT	EMPLOYEES PROVIDENT FUND BOARD [SSH]	-232	38,450	9.27
17 Aug 2022 - 17 Aug 2022	RL	MR THIEN CHIET CHAI [SSH]	200	98,805	34.019	18 Aug 2022 - 18 Aug 2022	VS	KUMPULAN WANG PERSARAAAN [SSH]	586	332,841	8.692
17 Aug 2022 - 17 Aug 2022	RL	DATO' WAN HASSAN BIN MOHD JAMIL [DIR/CEO]	200	90,894	31.295	12 Aug 2022 - 12 Aug 2022	VS	EMPLOYEES PROVIDENT FUND BOARD [SSH]	900	197,157	5.149
17 Aug 2022 - 17 Aug 2022	RL	DATO' WAN HASSAN BIN MOHD JAMIL [SSH]	200	90,894	31.295	11 Aug 2022 - 11 Aug 2022	VS	EMPLOYEES PROVIDENT FUND BOARD [SSH]	1,889	196,257	5.125
17 Aug 2022 - 17 Aug 2022	RL	ENCIK MAD HAIMI BIN ABU HASSAN [SSH]	200	83,926	28.896	18 Aug 2022 - 18 Aug 2022	WIDAD	TAN SRI MUHAMMAD IKMAL OPAT BIN ABDULLAH [SSH]	-12,815	1,421,650	51.649
17 Aug 2022 - 17 Aug 2022	RL	RESERVOIR LINK HOLDINGS SDN BHD [SSH]	200	81,300	27.992	18 Aug 2022 - 18 Aug 2022	WIDAD	WIDAD BUSINESS GROUP SDN. BHD. [SSH]	-12,815	1,266,304	46.006
15 Aug 2022 - 15 Aug 2022	SAPIND	MR KOH KOK HOOI [SSH]	7	5,222	7.175	16 Aug 2022 - 16 Aug 2022	WPRTS	EMPLOYEES PROVIDENT FUND BOARD [SSH]	21	281,024	8.241
12 Aug 2022 - 12 Aug 2022	SAPIND	MR KOH KOK HOOI [SSH]	12	5,215	7.165	17 Aug 2022 - 17 Aug 2022	WPRTS	KUMPULAN WANG PERSARAAN (DIPERBADANKAN) [SSH]	677	228,376	6.697
11 Aug 2022 - 11 Aug 2022	SAPIND	MR KOH KOK HOOI [SSH]	5	5,203	7.149	15 Aug 2022 - 15 Aug 2022	WPRTS	EMPLOYEES PROVIDENT FUND BOARD [SSH]	170	281,003	8.241
15 Aug 2022 - 15 Aug 2022	SCIB	ENCIK NOOR AZRI BIN DATO' SRI NOOR AZERAI [DIR/CEO]	100	2,300	0.395	16 Aug 2022 - 16 Aug 2022	WPRTS	KUMPULAN WANG PERSARAAN (DIPERBADANKAN) [SSH]	12	227,699	6.678
11 Aug 2022 - 15 Aug 2022	SEDANIA	DATUK SERI MOHAMED FAROZ BIN MOHAMED JAKEL [SSH]	-4,483	20,112	5.79	12 Aug 2022 - 12 Aug 2022	WPRTS	EMPLOYEES PROVIDENT FUND BOARD [SSH]	351	280,833	8.236
15 Aug 2022 - 15 Aug 2022	SHH	SX CAPITAL SDN. BHD. [SSH]	3,998	8,351	8.351	15 Aug 2022 - 15 Aug 2022	WPRTS	KUMPULAN WANG PERSARAAN (DIPERBADANKAN) [SSH]	16	227,687	6.677
17 Aug 2022 - 17 Aug 2022	SIME	AMANAHRAYA TRUSTEES BERHAD - AMANAH SAHAM BUMIPUTERA [SSH]	-4,732	2,740,000	40.235	11 Aug 2022 - 11 Aug 2022	WPRTS	EMPLOYEES PROVIDENT FUND BOARD [SSH]	264	280,482	8.225
15 Aug 2022 - 16 Aug 2022	SIME	AMANAHRAYA TRUSTEES BERHAD - AMANAH SAHAM	-5,569	2,744,732	40.305	10 Aug 2022 - 10 Aug 2022	WPRTS	EMPLOYEES PROVIDENT FUND BOARD [SSH]	589	280,218	8.218
		BUMIPUTERA [SSH]				17 Aug 2022 - 17 Aug 2022	YBS	MUSHARAKA TECH VENTURE SDN BHD [SSH]	-311	18,274	7.261
12 Aug 2022 - 15 Aug 2022	SIME	EMPLOYEES PROVIDENT FUND BOARD [SSH]	937	658,712	9.672	15 Aug 2022 - 16 Aug 2022	YBS	MUSHARAKA TECH VENTURE SDN BHD [SSH]	-998	18,585	7.385
15 Aug 2022 - 15 Aug 2022	SIME	KUMPULAN WANG PERSARAAN (DIPERBADANKAN) [SSH]	2,000	522,290	7.67	12 Aug 2022 - 12 Aug 2022	YBS	MUSHARAKA TECH VENTURE SDN BHD [SSH]	-417	19,583	7.781
12 Aug 2022 - 12 Aug 2022	SIME	AMANAHRAYA TRUSTEES BERHAD - AMANAH SAHAM	-1,699	2,750,301	40.387	10 Aug 2022 - 10 Aug 2022	YINSON	EMPLOYEES PROVIDENT FUND BOARD [SSH]	1,000	485,529	16.673

Disclaimer: The Information in Insider Activity is extracted from <u>www.shareinvestor.com/fundamental/insider_trades</u>. The information on this page is provided as a service to readers. It does not constitute financial advice and/or any investment recommendations. We assume no liability for damages resulting from or arising out of the use of such information. Whilst every effort is made to ensure accuracy, the information presented is not the official record of shareholder filings. Readers are advised to read the original filings on the Bursa Malaysia website at www.bursamalaysia.com

657,775

2,752,000

934,119

621.248

-68

184

-92

-1,782

9.659

40.412

13.507

9,134

AMANAHRAYA TRUSTEES BERHAD - AMANAH SAHAM

AMANAHRAYA TRUSTEES BERHAD - AMANAH SAHAM BUMIPUTERA [SSH]

EMPLOYEES PROVIDENT FUND BOARD [SSH]

EMPLOYEES PROVIDENT FUND BOARD [SSH]

EMPLOYEES PROVIDENT FUND BOARD [SSH]

BUMIPUTERA [SSH]

10 Aug 2022 - 11 Aug 2022

11 Aug 2022 - 11 Aug 2022

12 Aug 2022 - 12 Aug 2022

15 Aug 2022 - 15 Aug 2022

SIME

SIME

SIMEPLT

SIMEPROP

16 Aug 2022 - 16 Aug 2022

12 Aug 2022 - 12 Aug 2022

18 Aug 2022 - 18 Aug 2022

15 Aug 2022 - 15 Aug 2022

11 Aug 2022 - 11 Aug 2022

YTL

YTL

ZECON

ZECON

ZECON

EMPLOYEES PROVIDENT FUND BOARD [SSH]

EMPLOYEES PROVIDENT FUND BOARD [SSH]

TAN SRI TOMMY BIN BIN BUGO [SSH]

TAN SRI TOMMY BIN BIN BUGO [SSH]

TAN SRI TOMMY BIN BIN BUGO [SSH]

3,000

-2,148

183

200

152

640,309

643,309

20,287

20,103

19,903

5.84

5.867

13.763


13.639

13.503

INVESTOR RELATIONS

Disclaimer:

FRIDAY AUG 26, 2022 **Invest** | 35



The Board of Directors of APM Automotive Holdings Berhad **(APM)** wishes to announce that PT. APM Mekar Armada Investama, an indirect subsidiary of the Company, had entered into a joint venture agreement with Highly Marelli Holdings Co., Limited to establish a joint venture company in Indonesia as a vehicle to undertake the business of manufacturing, selling, wholesaling, importing and exporting Highly Marelli designed or Highly Marelli procured



heating, ventilation and air-conditioning products, subject to the terms and conditions as stipulated.

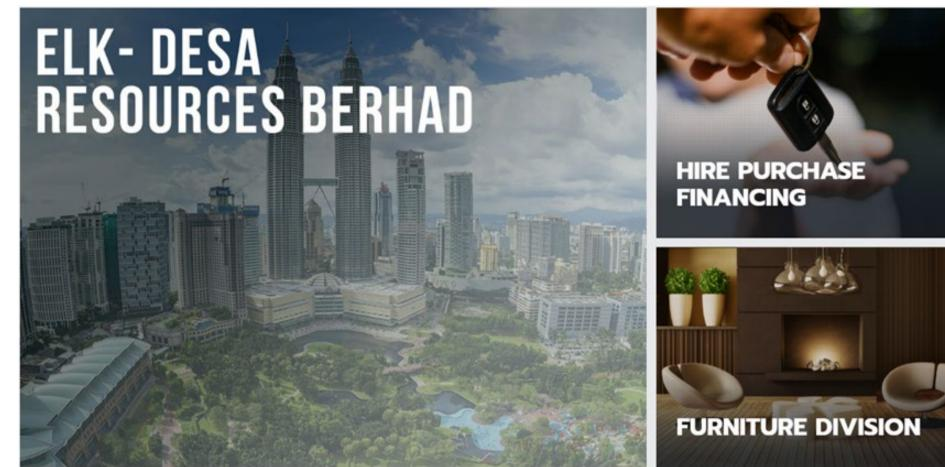
Cap/taLand CAPITALAND MALAYSIA TRUST

On behalf of the Board of Directors of Capitaland Malaysia Trust **(CLMT)**, (formerly known as CapitaLand Malaysia Mall Trust), CIMB Investment Bank Berhad wishes to announce that:

- the Notice of Election in relation to the Dividend Reinvestment Plan will be sent to all entitled Unitholders of CapitaLand Malaysia Trust on 24 August 2022; and
- the Dividend Reinvestment Plan Statement in relation to the Dividend Reinvestment Plan will be available online at Bursa Securities' website and at CapitaLand Malaysia Trust's website on 24 August 2022. A copy of the printed Dividend Reinvestment Plan Statement can be requested from Tricor Investor & Issuing House Services Sdn. Bhd. at the contact details set out in the Notice of Election.

INVESTOR RELATIONS

FRIDAY AUG 26, 2022 Inveșt | 36



ELK-DESA[®] ELK-DESA RESOURCES BERHAD

ELK-Desa Resources Berhad **(ELKDESA)**, a non-bank lender focused in the used-car segment, today announced its financial results for the first quarter ended 30 June 2022. During the quarter, the Group registered a strong revenue growth of 24% to RM38.96 million compared to RM31.37 million a year ago. Notably, profit before tax increased significantly by 238% to RM23.37 million compared to RM6.91 million last year. This improved performance was due to higher contribution for both its hire purchase and furniture segments.



MALAYAN BANKING BERHAD

On behalf of the Board of Directors of Malayan Banking Berhad (MAYBANK), Maybank Investment Bank Berhad wishes to announce that Bank Negara Malaysia has granted its approval for Maybank to increase its share capital through the issuance of up to 138.0 million new ordinary shares in Maybank pursuant to the 23rd Dividend Reinvestment Plan.

Disclaimer: The information in the Investor Relations page is extracted from individual companies' announcements in www.bursamalaysia.com. The information on this page is provided as a service to readers. We assume no liability for damages resulting from or arising out of the use of such information. Whilst every effort is made to ensure accuracy, the information presented has been simplified for your reading pleasure. Readers are advised to read the original and complete filings on the Bursa Malaysia website at <a href="https://www.bursamalaysia.com/market_information/announcements/company_announcements/comp

INVESTOR RELATIONS



The Board of Directors of Telekom Malaysia Berhad **(TM)** has on even date declared an Interim Dividend of 9.0 sen per ordinary share of TM Share for the financial year ending 31 December 2022. The Board has determined that the Dividend Reinvestment Scheme which was approved by TM Shareholders. Dividend Reinvestment Scheme will apply to the entire portion of



the Interim Dividend. At the 37th Annual General Meeting held on 25 May 2022, approval was also obtained from TM Shareholders for the renewal of the authority for the Board to allot and issue new TM Shares in TM for the Dividend Reinvestment Scheme. The Company will be submitting an application to Bursa Malaysia Securities Berhad for the listing of and quotation for the new TM Shares on the Main Market of Bursa Securities pursuant to the Dividend Reinvestment Scheme.

The Issue Price of the New Shares to be issued under the Dividend Reinvestment Scheme, the book closure date and the payment date will be announced in due course. The payment for the Interim Dividend will be made within one month from the book closure date and no later than three months from the date of dividend declaration.

Disclaimer: The information in the Investor Relations page is extracted from individual companies' announcements in www.bursamalaysia.com. The information on this page is provided as a service to readers. We assume no liability for damages resulting from or arising out of the use of such information. Whilst every effort is made to ensure accuracy, the information presented has been simplified for your reading pleasure. Readers are advised to read the original and complete filings on the Bursa Malaysia website at <a href="https://www.bursamalaysia.com/market_information/announcements/company_announcements/comp





VSTECS BERHAD

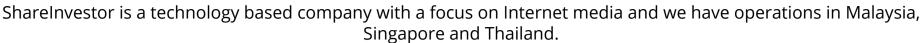
its second quarter financial results for the three (3) months ended 30 June

2022. For 2Q FY2022, VSTECS registered revenue of RM708.1 million, representing a growth of 25.6% as compared to revenue of RM563.9 million achieved in the corresponding period of the preceding year. Revenue from the Enterprise Systems Segment and ICT Services Segment increased by 56.6% and 93.2% respectively, as enterprises continue to ramp up digitalisation efforts. Revenue from the ICT Distribution segment declined marginally by 2.1% as compared to 2Q FY2021. Corresponding to the increase in revenue, gross profit grew by 28.0% to RM37.4 million. Profit after tax closed at RM13.0 million, an increase of 31.6% as compared to 2Q FY2021. In the first six months of the year, the Group's revenue and profit after tax increased by 9.6% and 10.0% to RM1.35 billion and RM24.9 million as compared to RM1.23 billion and RM22.6 million recorded in 6M FY2021, respectively.

NAME OF COMPANY	OFFER OPENING	PERIOD CLOSING	ISSUE PRICE (Per Ordinary Share)	LISTING SOUGHT	DATE OF LISTING
SNS NETWORK TECHNOLOGY BERHAD	27 July 2022	18 Aug 2022	RM1.15	ACE MARKET	2 Sep 2022
AME REAL ESTATE INVESTMENT TRUST	17 Aug 2022	24 Aug 2022	RM0.25	MAIN MARKET	20 Sep 2022

Disclaimer: The information in the Investor Relations page is extracted from individual companies' announcements in www.bursamalaysia.com. The information on this page is provided as a service to readers. We assume no liability for damages resulting from or arising out of the use of such information. Whilst every effort is made to ensure accuracy, the information presented has been simplified for your reading pleasure. Readers are advised to read the original and complete filings on the Bursa Malaysia website at https://www.bursamalaysia.com/market_information/announcements/company_announcement

CAREER WITH US



We are the market leader in providing a combination of market data, analysis and news on various platforms to traders and investors.

Our websites include <u>www.shareinvestor.com</u> and <u>www.bursastation.com</u>. More information about our products and services can be found at <u>www.shareinvestorholdings.com</u>

We're looking for Drupal Developers who will be in charge of front-end development and backend/module development. This role requires expertise in PHP, HTML, CSS, JS, and an eye for design aesthetics. The candidates should be familiar and have a passion working with content management systems.

Interested candidates are encouraged to apply with full resume, present and expected salary and a recent photograph. Please send these to <u>hr.my@shareinvestor.com</u> for processing. ShareInvestor regrets that only shortlisted candidates shall be notified.

Drupal Developers (2 vacancies)

Job Responsibilities:

- Active participation in all UI / UX decisions
- Contribute actively to the continuous development and maintenance of development projects
- Enhance Drupal development quality
- Provide solutions to issues and suggestions for improvements.
- Designing and implementing new features to the system
- Ensuring optimal performance

Required Skills:

- At least 3 years of Drupal Theming and Front-End Development experience
- Proficient in PHP, HTML5/XHTML, CSS, Javascript, jQuery, AJAX, XML, Json
- Good Diploma/Degree in Computer Science/Computer Engineering.
- Experience working with Drupal's main modules, such as CTools, Views, Rules, Webform, and so on
- Ability to create custom Drupal modules
- Strong troubleshooting skills to fix bugs

Benefits:

- Career & growth opportunities
- Interesting projects
- Medical Insurance
- Incentives

Ruby on Rails Developer (1 vacancy)

Job Responsibilities:

- Develop quality web-based software modules on schedule with a focus on Ruby and Ruby on Rails applications.
- Explore and utilize the latest web-based technologies.
- Document design specifications, logic concepts and module description.
- Maintain and enhance existing web-based applications.

Required Skills:

- Experience in web-based programming/scripting is essential. Candidate must be able to explain clearly technical aspects of his/her past experiences and projects.
- Passion for programming and desire to learn new languages like Go.
- Good Diploma/Degree in Computer Science/Computer Engineering.
- Able to work well in a team and be able to follow documentation and coding standards.
- Knowledge in any of the following would be an added advantage
 - Ruby and Ruby on Rails Framework
 - Javascript and jQuery library
 - Go
 - Perl

CAREER WITH US

FRIDAY AUG 26, 2022 Invest | 40

Application Developer (C++/STL) (1 vacancy)

Job Responsibilities

- Deliver quality software modules on schedule.
- Document design specifications, conceptions, module description.
- Maintain and enhance existing applications.

Required Skills:

- Passion for programming and desire to learn.
- Good Diploma/Degree in Computer Science/Computer Engineering.
- Skills in C++ is essential.
- Experience with Visual Studio, networking stack and Golang would be an advantage.
- Proactive, resourceful and self-motivated with strong analytical skills.
- Good interpersonal, written and communication skills.
- Able to work with little supervision.

Graphic Designer (1 vacancy)

Job Responsibilities

- Conceptualise and create visual artwork for inhouse publications, promotional posters, web banners, social media posts, infographics, and other marketing collaterals
- Understand creative directions and objectives
- Experienced in desktop publishing
- Meticulous with housekeeping and good organisational skills to manage design assets

Required Skills

- Diploma / Degree in Advertising/Visual Communications, Graphic Design or equivalent
- Minimum 2 years of Designer experience
- Highly proficient with Adobe CC apps (Adobe InDesign, Illustrator, Photoshop, etc) and Microsoft Office software
- Proven experience in graphic design with a strong portfolio
- Video production and web design experience will be an advantage

Marketing Executive (1 vacancy)

Job Responsibilities

- Assist MarCom Manager in all marketing undertakings
- Coordinating with all relevant parties to ensure timely delivery of projects
- Manage social media assets and digital marketing campaigns
- Execution of online & on-ground events

Required Skills

- Graduate with Degree/Diploma in any Marketing disciplines.
- Minimum 1 year experience
- Excellent command of English and BM, both written and spoken.
- Familiar with digital platforms. (Google, Facebook, YouTube, LinkedIn, Instagram, WhatsApp and Telegram).

Interested candidates are encouraged to apply with full resume, present and expected salary and a recent photograph. Please send these to <u>hr.my@shareinvestor.com</u> for processing. ShareInvestor regrets that only shortlisted candidates shall be notified.