A Weekly e-Publication by SHAREINVESTOR.com

ISSUE

160
FRIDAY
09 JUNE
2023



Robert P. Miles

Author, Warren Buffett Scholar, Executive in Residence, University of Nebraska, Omaha FTSE4GOOD 30
BURSA adds 14
companies and
drops 14 others

Malaysia's macro policies must be adjusted: BNM

NOT HIT 5.0 against US dollar

for long term success in investing: MSWG

A philosopher, a disciple and money matters

(page 22-29)

CONTENTS

04	LEADERBOARD
06	SHARIAH HOT STOCKS
07	COMPANY SPOTLIGHT
80	SHARIAH MOMENTUM UP STOCKS
10	NON SHARIAH HOT STOCKS
12	UP TRENDING STOCKS
14	VALUE STOCKS
1/	

16 GROWTH STOCKS

- 18 DIVIDEND STOCKS19 BROKERS' CALL20 LONG COMPANIES
- 22 Investor Academy Robert P. Miles Author, Warren Buffett
 Scholar, Executive in
 Residence, University of
 Nebraska, Omaha
- 30 MARKET SENTIMENTS
- 35 REGIONAL MARKETS

- 36 FROM THE OBSERVER
- 39 INSIDER ACTIVITY

FRIDAY JUNE 09 2023

- **42 INVESTOR RELATIONS**
- 50 CAREERS AT SHAREINVESTOR

160 FRIDAY 09 JUNE 2023



INVESTOR PLATFORMS

Director

Darren Chong

darren.chong@shareinvestor.com

Business Development Manager Jay Cheong

jay.cheong.@shareinvestor.com

Senior Executive

Daniel Wong

daniel.wong@shareinvestor.com

Executive

Farah Azwani

farah.azwani@shareinvestor.com

Executive

Tan Yong Sheng

yongsheng.tan@shareinvestor.com

ADMIN & OPERATIONS

Senior Executive

Watie Nordin

watie.nordin@shareinvestor.com

Executive

Silas Emmanuel Joseph

silas.joseph@shareinvestor.com

INVESTOR RELATIONS

Group Managing Director & Publisher

Edward Stanislaus

edward@shareinvestor.com

Director

Elizabeth Tan

elizabeth.tan@shareinvestor.com

Senior Manager

Letticia Wong

letticia.wong@shareinvestor.com

PROCESS AUTOMATION & DATA ANALYTICS

Data Analyst

Nickson Aw

SHAREINVESTOR HOLDINGS BOARD OF DIRECTORS

Chairman | Patrick Daniel
Group CEO | Christopher Lee
Group COO | Lim Dau Hee
Group CFO | Teo Siew May
Group MD | Shanison Lin



GIVE A MAN A FISH AND YOU FEED HIM FOR A DAY; TEACH A MAN TO FISH AND YOU FEED HIM FOR A LIFETIME

ShareInvestor Malaysia Sdn. Bhd.

(200001023956) (526564-M)

Unit No. DF2-07-03A. Level 7.

Persoft Tower, 6B Persiaran Tropicana, 47410 Petaling Jaya, Selangor Darul Ehsan.

Hotline : 603 7803 1791 Mobile : 011 6343 8939

Website: www.ShareInvestor.com.my

www. Share Investor Holdings. com

www.Facebook.com/ShareInvestorMalaysia

ADVERTISEMENT ENQUIRY

Appreciation

YB TUAN MOHD RAFIZI BIN RAMLI

Minister of Economy

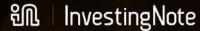
For officiating

INVEST

3 June 2023 Mid Valley Exhibition Centre, Kuala Lumpur

From the Management and team at







4

www.shareinvestor.com - market data at your fingertips



ShareInvestor WebPro (www.shareinvestor.com/my) Prices > Stock Prices > Bursa > click Stocks tab

- mouse over Ranking > select Top Active > all Shariah stocks are denoted with an [S] > mouse over Column Layout > select Edit Customs > select Name > select Volume > select Last Done Price > Mouse Over Column Layout > select Custom
- 2. mouse over Ranking > select Top Turnover > all Shariah stocks are denoted with an [S] > mouse over Column Layout > select Edit Customs > select Name > select Last Done Price > select Value > Mouse Over Column Layout > select Custom
- 3. mouse over Ranking > select Top Gainers (Over 5 Trading Days) > mouse over Column Layout > select Edit Customs > select Name > select Last Done Price > select 5 Days Change > select 5 Days % Change > Mouse Over Column Layout > select Custom
- 4. mouse over Ranking > select Top Losers (Over 5 Trading Days)
- 5. mouse over Ranking > select Top % Gainers (Over 5 Trading Days)
- 6. mouse over Ranking > select Top % Losers (Over 5 Trading Days)

Shariah Top Actives (as at Yesterday)

Name	Price (RM)	Volume
SCIB [S]	0.280	588,926.000
DNEX [S]	0.490	549,662.000
STAR [S]	0.470	483,944.000
WIDAD [S]	0.425	467,480.000
MYEG [S]	0.820	377,135.000
SSB8 [S]	0.220	346,144.000
NYLEX [S]	0.545	332,207.000
MAG [S]	0.220	303,762.000
RADIUM [S]	0.380	299,734.000
JETSON [S]	0.360	294,198.000

Shariah Top Turnover (as at Yesterday)

Name	Price (RM)	Value (RM)
TENAGA [S]	9.120	53,123,665
PMETAL [S]	4.670	33,142,397
MYEG [S]	0.820	31,333,035
DNEX [S]	0.490	27,097,710
GENETEC [S]	2.410	26,283,020
HARTA [S]	2.250	25,896,128
PCHEM [S]	6.420	25,707,594
IHH [S]	5.720	24,566,098
STAR [S]	0.470	23,916,787
TOPGLOV [S]	1.090	22,878,967

Top Gainers (over 5 Trading days as at Yesterday)

Name	Price (RM)	Change (RM)
HEXTECH	26.200	+1.280
PETDAG	22.040	+0.940
KLK	21.680	+0.660
EDELTEQ	0.675	+0.435
PETRONM	4.890	+0.270
NYLEX	0.545	+0.230
MASTER	2.620	+0.200
PMBTECH	3.830	+0.200
LYSAGHT	2.000	+0.150
MCEMENT	2.810	+0.150

Top % Gainers (over 5 Trading days as at Yesterday)

Name	Price (RM)	Change (%)
EDELTEQ	0.675	+181.25
РНВ	0.010	+100.00
SCOMIES	0.030	+100.00
NYLEX	0.545	+73.02
GOCEAN	0.015	+50.00
TECHNAX	0.015	+50.00
XOX	0.015	+50.00
PARLO	0.125	+47.06
EDUSPEC	0.035	+40.00
NETX	0.070	+40.00

Top Losers (over 5 Trading days as at Yesterday)

Name	Price (RM)	Change (RM)
PANAMY	18.700	-3.300
NESTLE	132.100	-2.300
DLADY	24.580	-0.500
CARLSBG	20.500	-0.480
RAPID	20.000	-0.480
HARISON	9.200	-0.470
HLBANK	18.820	-0.460
F&N	25.000	-0.400
TENAGA	9.120	-0.340
BKAWAN	20.320	-0.280

Top % Losers (over 5 Trading days as at Yesterday)

Name	Price (RM)	Change (%)
AT	0.005	-50.00
TALAMT	0.010	-33.33
ARMADA	0.465	-25.60
BORNOIL	0.015	-25.00
FOCUS	0.015	-25.00
FAST	0.100	-23.08
KHEESAN	0.130	-21.21
OVH	0.140	-17.65
ALAM	0.025	-16.67
DFCITY	0.325	-16.67

Disclaimer: The information on this page is provided as a service to readers. It does not constitute financial advice and/or any investment recommendations. Past performance is not indicative of future results. We assume no liability for damages resulting from or arising out of the use of such information. It would be best if you did your own research to make your personal investment decisions













See you next year! Speakers

Registrants

Exhibitors















// moomoo







SMART ROBIE





























€ CGSCIMB







































0

BEYOND INSIGHTS"



PRIVATE PERSON











SBIS

✓ 生財有道





Takenize Xohange



TRADEVIEW CAPITAL



Sunview

HADING NEEDS

KG-au.com



TRIDENT



TOP MAMU





UNIVERSITI



















Price & Volume Distribution Charts (as at Yesterday)

Technical Analysis

DEFINITION: Shariah compliant stocks with Technical Analysis showing 5-days & 10-days Moving Average Price below Yesterday's Close over past 3 days and with Volume Spike.

CHART GUIDE: Volume Distribution Chart is a statistical interpretation of the current sentiment on each stock in graphical format. The highest bar categorized as >150k is likely to be traded by institutions or super dealers, while the lowest bar categorized as <15k usually represents retail investors. "Buy Up" refers to more buyers snatching up the lots queued at selling price. "Sell Down" refers to sellers selling their shares to the buying queue





ShareInvestor WebPro > Screener > Market Screener (FA &

TA)>select BURSA>add criteria

- Technical Analysis Conditions tab select (i) Moving Average Below Close (ii) Volume Spike
- Fundamental Analysis Conditions tab >select (iii) Revenue
 Prices & Other Conditions tab > select (iv) Is Shariah Compliant
- Technical Analysis Conditions tab select (v) Moving Average
- Technical Analysis Conditions tab select (vii) Moving Average

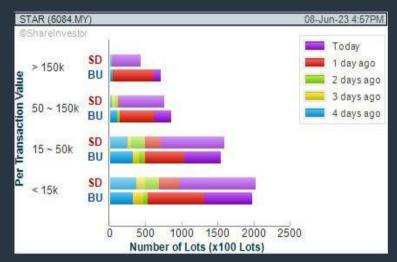
B. Conditions (Criteria Filters)

- 1. Moving Average Below Close select (MA) type (5) below close price for type (3) days
- 2. Volume Spike Volume type (1) greater than type (5) days average 3. Revenue ("000) - select (more than) type (1) for the past select (1)
- financial year(s)
- 4. Is Shariah Compliant select Yes
- 5. Moving Average Below Close select (MA) type (10) below close price for type (3) days
- Last Done Price select (more than) type (0.3)
- 7. Moving Average Below Close select (EMA) type (5) below close price for type (3) days
- > click Save Template > Create New Template type (Shariah Hot Stocks) > click Create
- > click Save Template as > select Shariah Hot Stocks >
- > Sort By: Select (Vol) Select (Desc)
- > Mouse over stock name > Charts > click C2 Charts or Volume Distribution

Analysis

STAR MEDIA GROUP BERHAD (6084) C² Chart

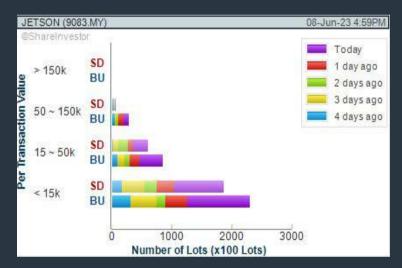




KUMPULAN JETSON BERHAD (9083) C² Chart



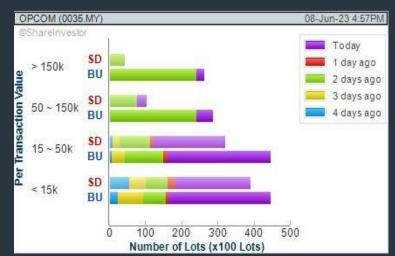




OPCOM HOLDINGS BERHAD (0035) C² Chart





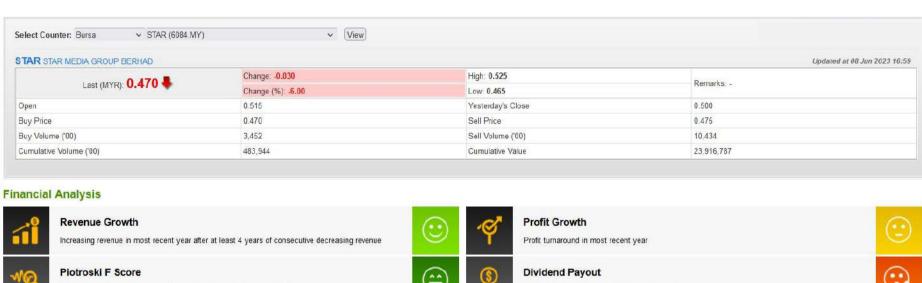


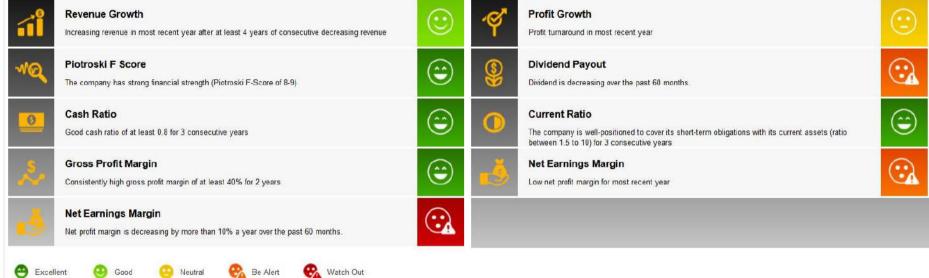
Disclaimer: The information on this page is provided as a service to readers. It does not constitute financial advice and/or any investment recommendations. Past performance is not indicative of future

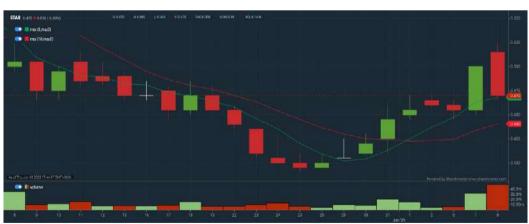
COMPANY BACKGROUND

Star Media Group Berhad operates as a multi-channel media group. The company provides news and information across multiple platforms like Print, Digital, Website, Radio, TV, Events and Exhibitions.







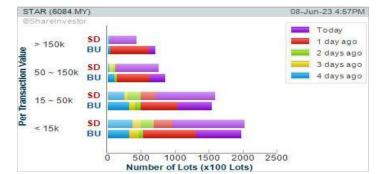




WebPro 9-Days Free Trial Registration Sign Up Now

Key Statistics with Total Shareholder Returns

Period		Dividend Capital Received Appreciation		Total Shareholder Return	
	5 Days	120	+0.025		+5.62 %
Short Term Return	10 Days	64.	+0.070	_	+17.50 %
	20 Days	0.010	-0 025	•	-3.03 %
	3 Months	0.010	+0.150		+50.00 %
Medium Term Return	6 Months	0.010	+0.175		+62.71 %
Return	1 Year	0.010	+0.175		+62.71 %
	2 Years	0.010	+0.080		+23.08 %
Long Term Return	3 Years	0.010	+0.105		+31.51 %
	5 Years	0.060	-0.710		-55.08 %
Annualised	Annualised	147	-		-14.79 %



Disclaimer: The information on this page is provided as a service to readers. It does not constitute financial advice and/or any investment recommendations. Past performance is not indicative of future results. We assume no liability for damages resulting from or arising out of the use of such information. It would be best if you did your own research to make your personal investment decisions wisely or consult a licenced investment advisor.



Price & Volume Distribution Charts (as at Yesterday)

Technical Analysis

DEFINITION: Shariah compliant stocks with Technical Analysis showing Bullish Momentum and Price Uptrend. The share price closed at the highest price yesterday. The typical price was higher than the previous day's typical price.

CHART GUIDE: Volume Distribution Chart is a statistical interpretation of the current sentiment on each stock in graphical format. The highest bar categorized as >150k is likely to be traded by institutions or super dealers, while the lowest bar categorized as <15k usually represents retail investors. "Buy Up" refers to more buyers snatching up the lots queued at selling price. "Sell Down" refers to sellers selling their shares to the buying queue.

SHAREINVESTOR **WEBPR** step-by-step GUIDE ShareInvestor WebPro > Screener > Market Screener (FA &

TA)>select BURSA>add criteria A. Criteria

- Fundamental Analysis Conditions tab >select (i) Revenue
- Technical Analysis Conditions tab select (ii) Average Volume
- Prices & Other Conditions tab > select (iii) Last Done Price Prices & Other Conditions tab > select (iii) Is Shariah Compliant
- Technical Analysis Conditions tab select (v) RSI Overbought
- Technical Analysis Conditions tab select (vi) Moving Average
- · Technical Analysis Conditions tab select (vii) CCI Overbought

B. Conditions (Criteria Filters)

- 1. Revenue ("000) select (more than) type (1) for the past select (1) financial year(s)
- 2. Average Volume type (1) days average volume greater than type
- 3. Last Done Price select (more than) type (0.3)
- 4. Is Shariah Compliant select Yes 5. RSI Overbought select RSI 1 above 99 for 1 days
- 6. Moving Average Below Close select (MA) type (10) below close
- 7. CCI Overbought select CCI (2) above (0) for (1) days
- > click Save Template > Create New Template type (Shariah Momentum Up Stocks) > click Create
- click Save Template as > select Shariah Momentum Up Stocks > click Save
- > click Screen Now (may take a few minutes)
- Sort By: Select (Vol) Select (Desc)

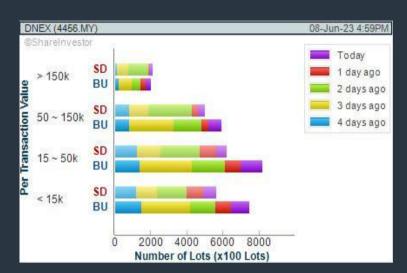
or Volume Distribution

Analysis

DAGANG NEXCHANGE BERHAD (4456)

C² Chart

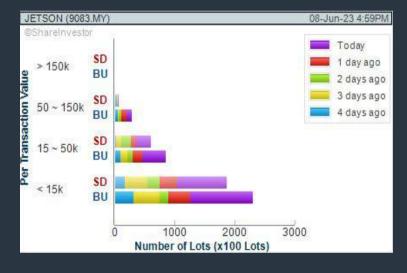




KUMPULAN JETSON BERHAD (9083) C² Chart



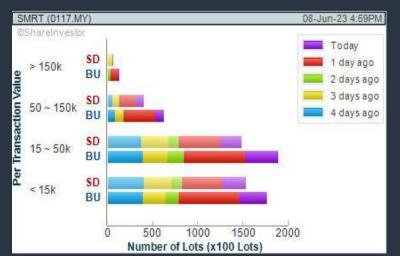




SMRT HOLDINGS BERHAD (0117) C² Chart







Disclaimer: The information on this page is provided as a service to readers. It does not constitute financial advice and/or any investment recommendations. Past performance is not indicative of future results. We assume no liability for damages resulting from or arising out of the use of such information. It would be best if you did your own research to make your personal investment decisions



8 Markets Data

Get access to data from Bursa, NYSE, Nasdaq, HKEX, SGX, IDX, SET & ASX

Management

- Profit & Loss Summary
- Stock Alert
- News & Events filtering
- Customizable column layout

Financial Analysis Statement

- Profit & Loss
- Balance Sheet
- Cash Flow Statement
- More than 20 Financial Ratios
- Dividend Analysis

Technical Charting

▶ C² chart (Customisable & Comprehensive)

Brokers' Call

Intrinsic Value Calculator

FactSheet

- Key Stock Information
- Ownership
- Consensus Estimates
- Annual Report
- Historical Price
- Insider Trades

What's new on WebPro (Stable Release 12.1.0)

In our effort to keep our platform at the forefront of trading technology, we have added on some new features onto our C2 Chart in WebPro

ADDITIONAL NEW FEATURES:

- Anchor selector for AVWAP, PVAT, and PAV indicators
- Volume profile indicator by date range
- **Moving Average Cross indicator**
- Guppy Multiple Moving Average (GMMA) indicator
- GoNoGo Trend Signal indicators
- SignallQ

So what are you waiting for? Head to our platform today and check out our new trading chart features and indicators. We're confident that you'll love the improvements we've made and that they'll help you become a more successful trader.

> Click here to start your 9 days FREE trial (Valued at RM10)





Price & Volume Distribution Charts (as at Yesterday)

Technical Analysis

DEFINITION: Stocks with Technical Analysis showing 5-days & 10-days Moving Average Price below Close over past 1 days and with Volume Spike

CHART GUIDE: Volume Distribution Chart is a statistical interpretation of the current sentiment on each stock in graphical format. The highest bar categorized as >150k is likely to be traded by institutions or super dealers, while the lowest bar categorized as <15k usually represents retail investors. "Buy Up" refers to more buyers snatching up the lots queued at selling price. "Sell Down" refers to sellers selling their shares to the buying queue.



ShareInvestor WebPro > Screener > Market Screener (FA & TA) > select BURSA > add criteria

- > click Add Criteria
- Technical Analysis Conditions tab select (i) Moving Average Below Close (ii) Volume Spike
- · Fundamental Ánalysis Conditions tab >select (iii) Revenue
- · Prices & Other Conditions tab > select (iv) Is Shariah Compliant Technical Analysis Conditions tab select (v) Moving Average Below Close
- Prices & Other Conditions tab > select (vi) Last Done Price
- · Technical Analysis Conditions tab select (vii) Moving Average

B. Conditions (Criteria Filters)

- . Moving Average Below Close select (MA) type (5) below close price for type (3) days
- 2. Volume Spike Volume type (1) greater than type (5) days average
- 3. Revenue ("000) select (more than) type (1) for the past select (1) financial year(s)
- 4. Is Shariah Compliant select NO
- 5. Moving Average Below Close select (MA) type (10) below close
- 6. Last Done Price select (more than) type (0.3)
 7. Moving Average Below Close select (EMA) type (5) below close
- > click Save Template > Create New Template type (Non-Shariah Hot Stocks) > click Create
- click Save Template as > select Non-Shariah Hot Stocks > click Save
- Sort By: Select (Vol.) Select (Desc.)

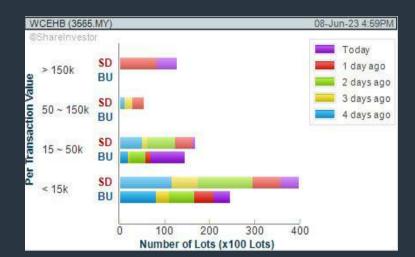
Mouse over stock name > Charts > click C2 Charts tab

Analysis

WCE HOLDINGS BERHAD (3565)

C² Chart



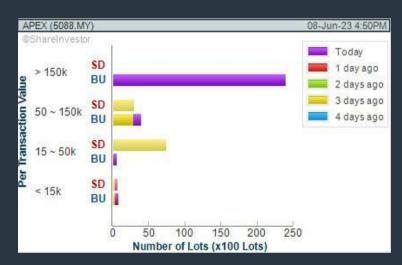


APEX EQUITY HOLDINGS BERHAD (5088)

C² Chart

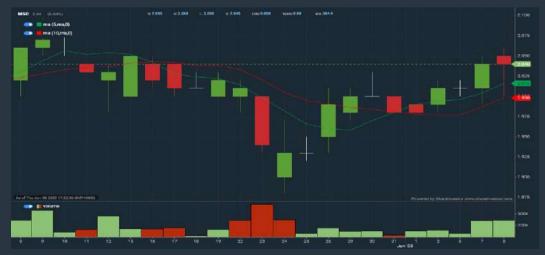




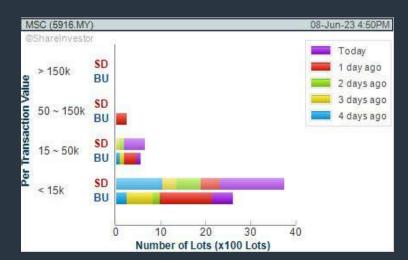


MALAYSIA SMELTING CORPORATION (5916)

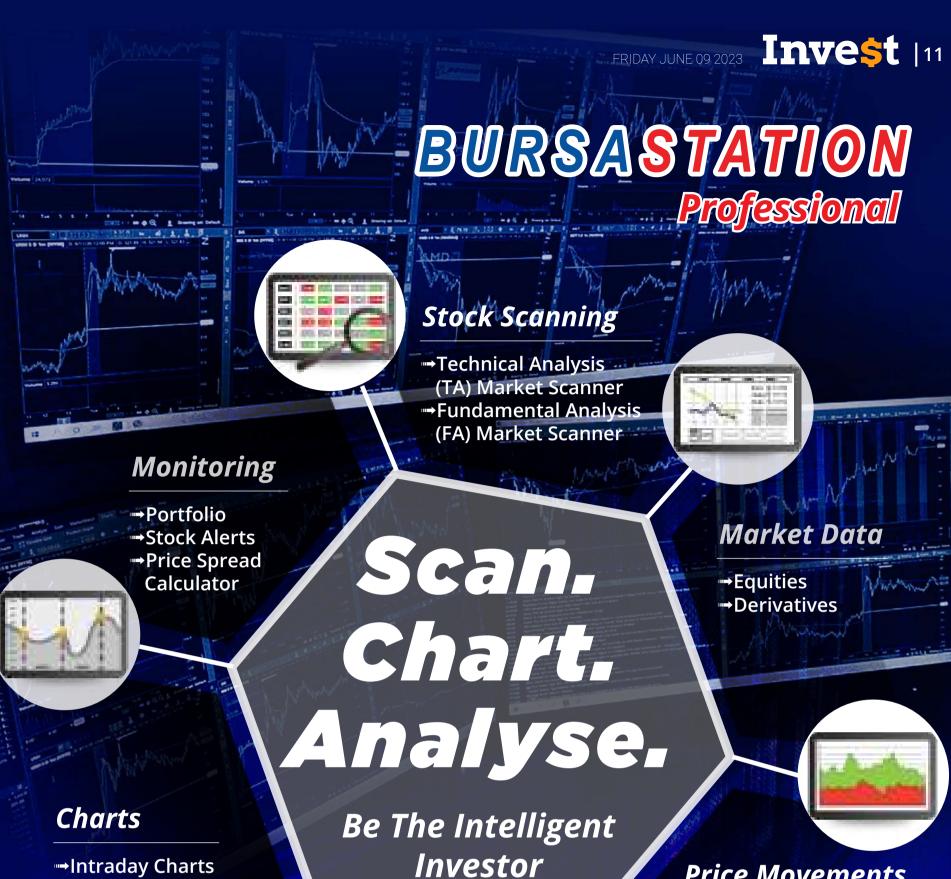
C² Chart







Disclaimer: The information on this page is provided as a service to readers. It does not constitute financial advice and/or any investment recommendations. Past performance is not indicative of future



- **→Intraday Charts**
- **→Interactive Charts**
- **→**Historical Charts
- **→Volume Distribution** Charts



Fundamentals

- **→** Factsheets
- **→** Financials
- **→**Insider Trades



Price Movements

- **→**Streaming Prices
- **™**Time & Sales
- Trade Summary Matrix
- **→Quote Movements**
- →5 Levels Market Depth
- → Historical Price Download

Brought to you as a collaborative effort by ShareInvestor and Bursa Malaysia, BursaStation Professional is designed with you, the user, in mind, as a user-friendly yet full of powerful features that will appeal to investors/traders who need instant access to fundamental, technical, and trading data, anytime, anywhere. **BursaStation Professional** is a state-of-the-art Stock Market Tracker with Charting Software that places in your hands the power to make better investment decisions.

CLICK HERE TO START YOUR 14-DAYS FREE TRIAL



Price & Volume Distribution Charts (Over 5 trading days as at Yesterday)

Technical Analysis

DEFINITION: Stocks with Technical Analysis showing Bullish Momentum and Price Uptrend

CHART GUIDE: Volume Distribution Chart is a statistical interpretation of the current sentiment on each stock in graphical format. The highest bar categorized as >150k is likely to be traded by institutions or super dealers, while the lowest bar categorized as <15k usually represents retail investors. "Buy Up" refers to more buyers snatching up the lots queued at selling price. "Sell Down" refers to sellers selling their shares to the buying queue.

SHAREINVESTOR **WEBPR** step-by-step

ShareInvestor WebPro > Screener > Market Screener (FA & TA) > select BURSA > add criteria

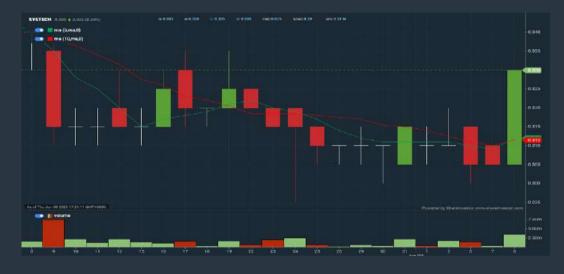
- > click Add Criteria
- Fundamental Analysis Conditions tab >select (i) Revenue
- Technical Analysis Conditions tab select (ii) Moving Average
- Technical Analysis Conditions tab select (iii) Average Volume Prices & Other Conditions tab > select (iv) Last Done Price
- Technical Analysis Conditions tab select (v) Moving Average
- Technical Analysis Conditions tab select (v) Moving Average

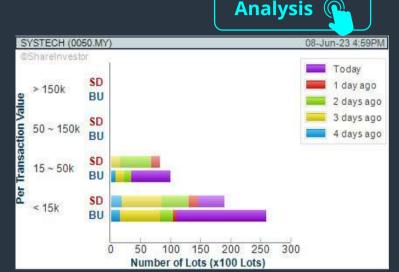
B. Conditions

- 1. Revenue select (more than) type (1) for the past select (1) financial
- 2. Moving Average Below Close select (MA) type (20) below close price for type (1) days
- 3. Average Volume type (5) days average volume type (10000) lots
- 4. Last Done Price select (more than) type (0.3)
- 5. Moving Average Below Close select (MA) type (10) below close
- 6. Moving Average Bullish Crossover select (MA) type (5) crossed above select (MA) type (10)
- > click Save Template > Create New Template type (Non-Shariah Up-Trending Stocks) > click Create Click Save Template As > select Non-Shariah Up Trending Stocks > click Save
- > click Screen Now (may take a few minutes) Sort By: Select (Vol) Select (Desc)
- Mouse over stock name > Charts > click C2 Charts tab

SYSTECH BERHAD (0050)

C² Chart

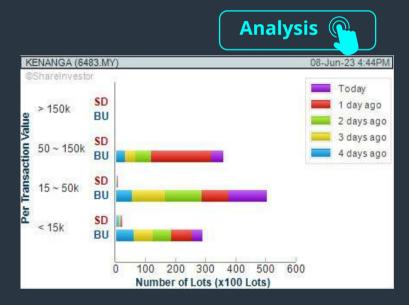




KENANGA INVESTMENT BANK BERHAD (6483)

C² Chart

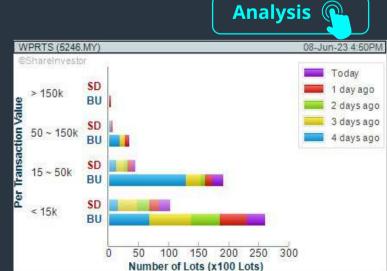




WESTPORTS HOLDINGS BERHAD (5246)

C² Chart





Disclaimer: The information on this page is provided as a service to readers. It does not constitute financial advice and/or any investment recommendations. Past performance is not indicative of future

MAKE BETTER TRADING STRATEGIES

SHAREINVESTOR

STATION



8 Markets Data

▶ Get access to data from Bursa, NYSE, Nasdag, HKEX, SGX, IDX, SET & ASX

Intraday Data

- Market Depth
- ▶ Trade Summary Matrix & Chart
- Times & Sales
- Intraday Market Ticker

Market Screener

- ▶ 96 criteria ranging from FA, TA, Consensus Estimate
- Real-time Data

Dynamic Chart

- ▶ Candlestick Pattern Recognition
- ▶ 111 Indicators

0

- ▶ 39 Drawing Tools
- ▶ Performance Comparison Chart

Power Frame

Combining few Dynamic Charts together with intraday information in one frame

Technical Analysis

0

Fundamental Analysis

0 Financial Analysis Statement

- Profit & Loss
- Balance Sheet
- Cash Flow Statement
- More than 20 Financial Ratios
- Dividend Analysis

Start your 18 days FREE trial now (Valued at RM82)



FactSheet

- Key Stock Information
- Ownership
- Consensus Estimates
- Annual Report
- Historical Price
- Insider Trades





Price & Total Shareholder Return (as at Yesterday)

Fundamental Analysis

DEFINITION: Share price of a company trading at a lower price as compared to its fundamentals (FA) such as financial performance and dividend, allowing it to be attractive to value investors.

CHART GUIDE: Total Shareholder Return (TSR) combines share price appreciation and dividend distributions paid to show the total return to the shareholder expressed as a percentage.



ShareInvestor WebPro > Screener > Market Screener (FA & TA) > select BURSA > add criteria

- > click Add Criteria
- Fundamental Analysis Conditions tab (i) Price Earnings Ratio
- · Fundamental Analysis Conditions tab >select (ii) CAGR of Net Earn-
- Fundamental Analysis Conditions tab >select (iii) Net Debt To Equity • Fundamental Analysis Conditions tab >select (iv) Return On Equity

B. Conditions

- 1. Price Earnings Ratio select (less than) type (15) times now 2. CAGR of Net Earnings - select (more than) type (10) % for the
- past type (3) financial year(s) 3. Net Debt To Equity – select (less than) type (1) for the past
- select (1) financial year(s)
- 4. Return On Equity (ROE) select (more than) type (10) % for the past select (1) financial year(s)
- > click Save Template > Create New Template type (Value Stock) > click Create
- > click Save Template as > select Value Companies >
- > click Screen Now (may take a few minutes)
- Sort by: Select (PE Ratio) Select (Ascending)
- > Mouse over stock name > Factsheet > looking for

SUNMOW HOLDING BERHAD (03050)

C² Chart



Analysis

Period		Dividend Received	Capital Appreciation	Total Shareholder Return	
	5 Days	¥	+0.120	-	+13.64 %
Short Term Return	10 Days		+0.200	_	+25.00 %
	20 Days	8	+0.370		+58,73 %
	3 Months	8	+0.350		+63.45 %
Medium Term Return	6 Months		+0.340		+51.52%
	1 Year		+0.150	-	+17,65 %
Annualised Return	Annualised	¥	a l		+17.65 %

ALCOM GROUP BERHAD (2674)

C² Chart





ALCOM (2674	1.MY)				
Period		Dividend Capital Received Appreciation		Total Shareholder Return	
	5 Days	19	-0.040		4.52%
Short Term Return	10 Days		-0.940	1	4.52%
	20 Days		-0.070		-7.65 %
	3 Months		-0.130	•	-13.33 %
Medium Term Return	6 Months	-	-0.095		-10.11.%
	1 Year	0.025	-0.035		-1.14%
	2 Years	0.025	+0.095		+16.00 %
Long Term Return	3 Years	0.025	+0.430		+109.64 %
	5 Years	0.025	+0.095		+16.00 %
Annualised Return	Annualised	9	34	ı	+3.01 %

MUAR BAN LEE GROUP BERHAD (5152)

C² Chart





MBL (5152.M)	Y)					
Period		Dividend Capital Received Appreciation		Total Shareholder Return		
	5 Days	*	*		60	
Short Term Return	10 Days	*	4.030		-5.77 %	
	20 Days	*	4.020		-3.92 %	
	3 Months		4.025	•	4.85 %	
Medium Term Return	6 Months	*	+0.035		+7.69 %	
	1 Year	×	+0.090		+22.50 %	
	2 Years	*	-0.110		-18.33 9	
Long Term Return	3 Years	*	4 225		-31.47 9	
	5 Years	0.055	e		+11.22 9	
Annualised Return	Annualised			•	+2.15 5	

Introducing



by SHAREINVESTOR®

General Meeting Suite (GM Suite), an end-to-end technology system to facilitate hybrid, virtual or physical Annual General Meetings.

THE GOLD STANDARD SOLUTION FOR AGM/EGM





Price & Total Shareholder Return (as at Yesterday)

Fundamental Analysis

DEFINITION: Company revenue is growing and making good quality of earnings with positive Free Cash Flow.

CHART GUIDE: Total Shareholder Return (TSR) combines share price appreciation and distributions paid to show the total return to the shareholder expressed as a percentage.



ShareInvestor WebPro > Screener > Market Screener (FA & TA) > select BURSA > add criteria

- A.Criteria
- 1.Fundamental Analysis Conditions tab >select (i) Free Cash Flow, (ii) Revenue Growth, (iii) Gross Profit (Earnings) Margin, (iv) Quality of Earnings, (v) Total Shareholder Returns,
- > click Add Criteria
- 2. Fundamental Analysis Conditions tab > select (vi) Total Shareholder Returns
- > click Add Criteria

B.Conditions (Criteria Filters)

- 1.Free Cash Flow select (more than) type (1) for the past select (1) financial year(s)
- 2. Revenue Growth select (more than) type (1) for the past select (1) financial year(s)
- 3.Gross Profit (Earnings) Margin select (more than) type (30) % for the past select (1) financial year(s)
- 4.Quality of Earnings select (more than) type (1) for the past select (1) financial year(s)
 5.Total Shareholder Return – select (more than) type (5) % for the
- past select (3) financial year(s) 6.Total Shareholder Return – select (more than) type (5) % for the past select (5) financial year(s)
- > click Save Template > Create New Template type (Growth Companies) > click Create
- > click Save Template as > select Growth Companies > click Save
- > click Screen Now (may take a few minutes)
- > Sort By: Select (Revenue Growth) Select (Desc)
- > Mouse over stock name > Factsheet > looking for **Total Shareholder Return**

Analysis


CLASSIC SCENIC BERHAD (7202)



CSCENIC (720)	2.MY)				
Period		Dividend Capital Received Appreciation		Total Shareholder Return	
	5 Days	12	-0 030		6.28 %
Short Term Return	10 Days	15	-0.080		-15.38 %
	20 Days	15	-0.110	-	-20.00 %
	3 Months	0.055	-0.227		-25.79 %
Medium Term Return	6 Months	0.055	-0.407	_	41.56 %
	1 Year	0.055	-0.023		+6.91 %
	2 Years	0.055	-0.063	T.	4.50%
Long Term Return	3 Years	0.085	+0.208		+125.29 %
	5 Years	0.195	-0.047		+30.39 %
Annualised Return	Annualised	9	(ac)		+5.45 %

FOCUS POINT HOLDINGS BERHAD (0157)





OCUSP (0157	'.MY)				
Period		Dividend Received	Capital Appreciation	Total Shareholder Return	
	5 Days	(2	-0.010		1.36 %
Short Term Return	10 Days	9	-0 035	į.	4.58 %
	20 Days	04	-0.020		-2.67 %
	3 Months	(19	-0.277	1	-27.51 %
Medium Term Return	6 Months	0.015	+0.141	ı	+26.49 5
	1 Year	0.030	+0.180	1	+38.18 5
	2 Years	0.050	+0.165		+38.30 %
Long Term Return	3 Years	0.060	+0.520	distant	+276.19
	5 Years	0.105	+0.659	d	+1076.06
Annualised Return	Annualised	82	820		+63.71 5

HEINEKEN MALAYSIA BERHAD (3255)





HEIM (3255.M	IY)				
Period		Dividend Received	Capital Appreciation	Total Shareholder Return	
	5 Days	8	-0,020		-0.08%
Short Term Return	10 Days	9	4		20
	20 Days	141	-1:610	_	-5.96%
	3 Months	141	-2510	_	-8.00%
Medium Term Return	6 Months	86	+0.940	•	+3.67 %
	1 Year	1.068	+1.940		+12.21 %
	2 Years	1.720	+2.340		+16.79 %
Long Term Return	3 Years	2.388	+4,320		+30.18 %
	5 Years	4.140	+4.520		+39,36 %
Annualised Return	Annualised	191			+6.86 %

Disclaimer: The information on this page is provided as a service to readers. It does not constitute financial advice and/or any investment recommendations. Past performance is not indicative of future

Invest | 17

Roberto Lazzeroni

Infinitamente

Limited Edition





Infinitamente - Finishes

Models.

- oval table 220x124
- "∞" shaped table 340x120

Base. Made from black Marquinia marble.

Marble top. Made from glossy White Levigliani marble.

Aesthetic details. A polished stainless steel plate with the serial number of the table and the Poltrona Frau logo is applied to the sloping edge of the supporting panel.

Other details. Limited edition series. Oval tables 220x124: 48pieces. "

"

340x120 tables: 24pieces.

N.B. Table weight (without packaging).

Oval table 220x124: 286.5 kg total (no. 1 base: 126 kg; top: 127 kg;

supporting panel: 33.5 kg) "∞" 340x120 table: 491 kg total

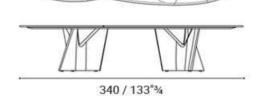


The Gardens Mall, Lot S-236 & 237
2nd floor, Linkaran Syed Putra, Kuala Lumpur
T: +6012 6988 309 E: studio@xtrafurniture.com

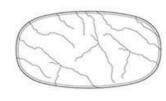
Infinitamente - Table 340x120





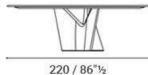


Infinitamente - Table 220x124



74 / 29"14







Price & Total Shareholder Return (as at Yesterday)

Fundamental Analysis

DEFINITION: Company is paying out dividend with low or moderate leverage.

CHART GUIDE: Total Shareholder Return (TSR) combines share price appreciation and distributions paid to show the total return to the shareholder expressed as a percentage.





ShareInvestor WebPro > Screener > Market Screener (FA & TA) > select BURSA > add criteria

A. Criteria

- > click Add Criteria
- Fundamental Analysis Conditions tab >select (i) Dividend Yield Fundamental Analysis Conditions tab >select (ii) Dividend Payout
- (Historical) • Fundamental Analysis Conditions tab >select (iii) Total Debt To
- Equity
- Fundamental Analysis Conditions tab >select (iv) Total Shareholder Returns
- Fundamental Analysis Conditions tab >select (v) Total Shareholder Returns
- Fundamental Analysis Conditions tab / >select (vi) CAGR of Dividend Per Share
- Fundamental Analysis Conditions tab >select (vii) CAGR of Dividend Per Share

B. Conditions (Criteria Filters)

- 1. Dividend Yield select (more than) type (1) % for the past select (1)
- 2. Dividend Payout (Historical) select (between) type (0.5) to type (1) times for the past select (1) financial year(s)
- 3. Total Debt to Equity select (less than) type (1) for the past select (1) financial year(s)
- 4. Total Shareholder Return - select (more than) type (5) % for the past select (3) financial year(s)
- 5. Total Shareholder Return - select (more than) type (5) % for the past select (5) financial year(s)
- (30) % for the past select (5) financial year(s) 7. CAGR of Dividend Per Share – select (more than) type (1) % for the past select (5) financial year(s)
- > click Save Template > Create New Template type (Dividend Companies) > click Create
- > click Save Template as > select Dividend Companies >
- > click Screen Now (may take a few minutes)
- > Sort By: Select (Dividend Yield) Select (Desc)
- > Mouse over stock name > Factsheet > looking for Total Shareholder Return

Analysis

UNITED PLANTATIONS BERHAD (2089)

C² Chart



UTDPLT (2089	.MY)				
Period		Dividend Capital Received Appreciation		Total Shareholder Return	
	5 Days	12	-0 280	1	-1.82 %
Short Term Return	10 Days	82	-0 640		4.06 %
	20 Days	82	-0 920	1.	-5.74%
	3 Months	1.000	-1 042		-0.26 %
Medium Term Return	6 Months	1.000	+0.352		+9.15 %
	1 Year	1.400	+0.824	-	+15.55 %
	2 Years	2.550	+1.597		+30.67 %
Long Term Return	3 Years	3.400	+2644	Gran Company	+48.45 %
	5 Years	6.150	+3.067		+76.47 %
Annualised Return	Annualised	25	(2)	_	+12.03 %

FORMOSA PROSONIC INDUSTRIES (9172)

C² Chart





FPI (9172.MY)					
Period		Dividend Received	Capital Appreciation	Total Shareholder Return	
	5 Days	- 1	+0.050	III	+2.11 %
Short Term Return	10 Days	82	+0.070	I II	+2.58 %
	20 Days	72	-0.230		-8.68 %
	3 Months	0.210	-0.500		-12.33 %
Medium Term Return	6 Months	0.210	-0 850		-19.57 %
	1 Year	0.210	-0.700	-	-15.71 %
	2 Years	0.410	-0.320	l I	43.28 %
Long Term Return	3 Years	0.550	+0.980		+106.25 5
	5 Years	0.760	+1 030		+128.76
Annualised Return	Annualised	15	(3)		+18.00 5

JAYCORP BERHAD (7152)

C² Chart





Period		Dividend Received	Capital Appreciation	Total Shareholder Return	
	5 Days	12	4		2
Short Term Return	10 Days	19	-0.006		-0.71%
	20 Days	- 4	-0.006	i i	-0.71%
	3 Months	0.020	-0.015		+8.70 %
Wedium Term Return	6 Months	0.060	-0.060		
	1 Year	II 080	-0.015		+9.45 %
	2 Years	0.135	-0.145	1	-1.19 %
Long Term Return	3 Years	0.285	+0.250	_	+125.29
	5 Years	0.435	+0.265		+162.79
Annualised Return	Annualised		-		+21.125

Disclaimer: The information on this page is provided as a service to readers. It does not constitute financial advice and/or any investment recommendations. Past performance is not indicative of future

BROKERS' CALL

FRIDAY JUNE 09 2023 Invest | 19

Week.	2	lune	2023	– 8	une 2023
VVCCN.	4	Julie	ZUZ 3	0	Julie 2023



AMINVESTMENT BANK	See More	Call	Target Price	Release Date
Bumi Armada Berhad (5210)		BUY	RM0.69	07 Jun 2023
Leong Hup International Berhad (6633)		BUY	RM0.79	02 Jun 2023
UEM Sunrise Berhad (5148)		HOLD	RM0.25	07 Jun 2023
YTL Power International Berhad (6742)		BUY	RM1.50	06 Jun 2023
APEX	See More	Call	Target Price	Release Date
Bumi Armada Berhad (5210)		SELL	RM0.48	06 Jun 2023
BIMB SECURITIES SDN BHD	See More	Call	Target Price	Release Date
Kumpulan Perangsang Selangor Berhad	(5843)	HOLD	RM0.65	06 Jun 2023
Velesto Energy Berhad (5243)		BUY	RM0.30	02 Jun 2023
KENANGA	See More	Call	Target Price	Release Date
Padini Holdings Berhad (7052)		OUTPERFORM	RM5.80	02 Jun 2023
YTL Power International Berhad (6742)		OUTPERFORM	RM1.48	06 Jun 2023
MALACCA SECURITIES SDN	BHD See More	Call	Target Price	Release Date
Supercomnet Technologies Berhad (000	1)	BUY	RM1.90	06 Jun 2023
UOA Real Estate Investment Trust (5110)		BUY	RM1.27	07 Jun 2023
MIDF	See More	Call	Target Price	Release Date
Leong Hup International Berhad (6633)		NEUTRAL	RM0.50	02 Jun 2023
Padini Holdings Berhad (7052)		BUY	RM4.400	02 Jun 2023
UOB KAYHIAN	See More	Call	Target Price	Release Date
Citaglobal Berhad (7245)		BUY	RM1.73	02 Jun 2023
GHL Systems Berhad (0021)		BUY	RM1.00	07 Jun 2023
Itmax System Berhad (5309)		BUY	RM1.61	07 Jun 2023
Kronologi Asia Berhad (0176)		BUY	RM0.645	06 Jun 2023

LONG COMPANIES

FRIDAY JUNE 09 2023

DEFINITION: Top 10 stocks with Technical Analysis plus Pattern Matching by 60 pre-defined indicators by the system showing a higher probability of bullish sentiment on the share price.



ShareInvestor WebPro > Screener > Predefined TA Screens > select market BURSA > Most Long Signals > click Scan Results or mouse over each company



APEX HEALTHCARE BERHAD (7090.MY)

AHEALTH

Price updated at 08 Jun 2023 16:55

Last: 2.570	Change: +0.017	Volume: 627
Last: 2.5/0	Change (%): +0.67	Range: 2.560 - 2.620

TA Scanner Results based on historical data up to 08 Jun 2023

Condition	Signal	Explanation
Bollinger Band: High Above Upper Bollinger Band	Neutral	 High above upper bollinger band(14,2). Average volume(5) is above 100,000.
DM: Bullish Directional Movement	Long	-DI(14) crossed below +DI(14)
Donchian Channels: High Above Upper Donchian Channels	Long	High crossed above the upper Donchian Channel(14,4)
MA: Bullish Price Crossover	Long	Close price crossed above MA(40) within the last 1 day. Previous day close price is below the MA(10) for the last 5 days
MA: Medium Term Bullish Moving Average Crossover	Long	MA(25) crossed above MA(50) within the last 1 day.
MACD: Bullish MACD Crossover	Long	1. MACD(12,26) diff line crossed above the MACD(12,26) signal line. 2. MACD Histogram(12,26) is above 0.
Parabolic SAR: Bearish Parabolic SAR Reversal	Neutral	 Parabolic SAR 1 day ago above close price 1 day ago for the last 5 days. Parabolic SAR below close price
Price: New 52 Week High	Long	 Stock reach a new 52 week high. Average volume(30) is above 50000.
Williams %R: Bearish Williams %R	Short	1. Williams %R(26) between 0 and -20. 2. Average volume(5) is above 100,000.



AHMAD ZAKI RESOURCES BERHAD (7078.MY)

AZRB

Price updated at 08 Jun 2023 16:58

Last: 0.190	Change: +0.005	Volume: 152,276
Last: U. 19U	Change (%): +2.70	Range: 0.170 - 0.200

TA Scanner Results based on historical data up to 08 Jun 2023

Condition	Signal	Explanation
Bollinger Band: Bullish Long Term Volatility Breakout and Trending	Long	 Close price above upper bollinger band(33,1). Volume above average volume(50). Average volume(50) is above 300,000.
Bollinger Band: Bullish Short Term Volatility Breakout and Trending	Long	 Close price above upper bollinger band(33,1). Volume above average volume(10). Average volume(10) is above 300,000.
Bollinger Band: High Above Upper Bollinger Band	Neutral	 High above upper bollinger band(14,2). Average volume(5) is above 100,000.
Donchian Channels: High Above Upper Donchian Channels	Long	High crossed above the upper Donchian Channel(14,4)
MA: Short Term Bullish Moving Average Crossover	Long	MA(10) crossed above MA(15) within the last 1 day.
Parabolic SAR: Bearish Parabolic SAR Reversal	Neutral	Parabolic SAR 1 day ago above close price 1 day ago for the last 5 days. Parabolic SAR below close price
Volume: Volume Spike	Long	 Volume is more than 500% above average volume(10). Volume above 200000. Close price above 0.10

Disclaimer: The information on this page is provided as a service to readers. It does not constitute financial advice and/or any investment recommendations. Past performance is not indicative of future results. We assume no liability for damages resulting from or arising out of the use of such information. It would be best if you did your own research to make your personal investment decisions wisely or consult a licenced investment advisor.

SEAL INCORPORATED BERHAD (4286.MY)

SEAL

Price updated at 08 Jun 2023 16:57

0 405	Change: -0.040	Volume: 153,501
Last: 0.405	Change (%): -8.99	Range: 0.400 - 0.445

TA Scanner Results based on historical data up to 08 Jun 2023

Condition	Signal	Explanation
Bollinger Band: Bullish Long Term Volatility Breakout and Trending	Long	 Close price above upper bollinger band(33,1). Volume above average volume(50). Average volume(50) is above 300,000.
Bollinger Band: Bullish Short Term Volatility Breakout and Trending	Long	 Close price above upper bollinger band(33,1). Volume above average volume(10). Average volume(10) is above 300,000.
Bollinger Band: High Above Upper Bollinger Band	Neutral	 High above upper bollinger band(14,2). Average volume(5) is above 100,000.
Candlestick: Bullish Engulfing	Long	Bullish: Engulfing
Donchian Channels: High Above Upper Donchian Channels	Long	High crossed above the upper Donchian Channel(14,4)
Williams %R: Bearish Williams %R	Short	1. Williams %R(26) between 0 and -20. 2. Average volume(5) is above 100,000.



STAR MEDIA GROUP BERHAD (6084.MY)

STAR

Price updated at 08 Jun 2023 16:59

Change	Change: -0.030	Volume: 483,944
1 201. [] 4 / []		Range: 0.465 - 0.525

TA Scanner Results based on historical data up to 08 Jun 2023

Condition	Signal	Explanation
Candlestick: Bullish Engulfing	Long	Bullish: Engulfing
MACD: Bullish MACD Crossover	Long	1. MACD(12,26) diff line crossed above the MACD(12,26) signal line. 2. MACD Histogram(12,26) is above 0.
Volume: 10 Days large value Buy Up trade	Long	1. 150K value Buy Up greater than Sell Down by 20% for 10 days. 2. 50K-100K value Buy Up greater than Sell Down by 20% for 10 days. 3. Average volume(10) is above 1000000
Volume: 5 Days large value Buy Up trade	Long	1. 150K value Buy Up greater than Sell Down by 20% for 5 days. 2. 50K-100K value Buy Up greater than Sell Down by 20% for 5 days. 3. Average volume(10) is above 1000000

UMS-NEIKEN GROUP BERHAD (7227.MY)

UMSNGB

Price updated at 08 Jun 2023 11:22

0 025	Change: -	Volume: -
Last: 0.935	Change (%): -	Range: 0.935 - 0.935

TA Scanner Results based on historical data up to 08 Jun 2023

Condition	Signal	Explanation
DM: Bullish Directional Movement	Long	-DI(14) crossed below +DI(14)
Donchian Channels: High Above Upper Donchian Channels	Long	High crossed above the upper Donchian Channel (14,4)
MA: Bullish Price Crossover	Long	Close price crossed above MA(40) within the last 1 day. Previous day close price is below the MA(10) for the last 5 days
MACD: Bullish MACD Crossover	Long	1. MACD(12,26) diff line crossed above the MACD(12,26) signal line. 2. MACD Histogram(12,26) is above 0.





SERN KOU RESOURCES BERHAD (7180.MY)

SERNKOU

Price updated at 08 Jun 2023 16:50

	Change: -	Volume: 8,840
Last: 0.590	Change (%): -	Range: 0.580 - 0.590

TA Scanner Results based on historical data up to 08 Jun 2023

Condition	Signal	Explanation
Candlestick: Indecision Doji	Neutral	Indecision: Doji
MACD: Bearish MACD Crossover	Short	1. MACD(12,26) diff line crossed below the MACD(12,26) signal line. 2. MACD Histogram(12,26) is below 0.
Volume: 10 Days large value Buy Up trade	Long	1. 150K value Buy Up greater than Sell Down by 20% for 10 days. 2. 50K-100K value Buy Up greater than Sell Down by 20% for 10 days. 3. Average volume(10) is above 1000000
Volume: 5 Days large value Buy Up trade	Long	1. 150K value Buy Up greater than Sell Down by 20% for 5 days. 2. 50K-100K value Buy Up greater than Sell Down by 20% for 5 days. 3. Average volume(10) is above 1000000
Volume: Consecutive Days Of Increasing Average Volume	Long	 Average Volume(20) has been increasing over the last 2 weeks. Average volume(20) is above 100000
Volume: Volume Spike	Long	 Volume is more than 500% above average volume(10). Volume above 200000. Close price above 0.10

GLOBAL ORIENTAL BERHAD

GOB

Price updated at 08 Jun 2023 16:51

Last: 0.225 Change: -0.020		Volume: 14,110
Last: U.ZZ3	Change (%): -8.16	Range: 0.220 - 0.245

TA Scanner Results based on historical data up to 08 Jun 2023

Condition	Signal	Explanation
Bollinger Band: Bullish Short Term Volatility Breakout and Trending	Long	 Close price above upper bollinger band(33,1). Volume above average volume(10). Average volume(10) is above 300,000.
Bollinger Band: High Above Upper Bollinger Band	Neutral	 High above upper bollinger band(14,2). Average volume(5) is above 100,000.
CCI: Bearish CCI Overbought And Reversing	Short	1. CCI(26) above 100 and CCI(26) 1 day ago increasing for the last 3 days. 2. CCI(26) below CCI(26) 1 day ago
Donchian Channels: High Above Upper Donchian Channels	Long	High crossed above the upper Donchian Channel(14,4)
MA: Short Term Bullish Moving Average Crossover	Long	MA(10) crossed above MA(15) within the last 1 day.
RSI: Short Term RSI 50 Bullish Crossover	Long	1. RSI(20) crossed above 50 within the last 1 day and RSI(20) 1 day ago below 50 for the last 5 days. 2. Volume above average volume(125). 3. Average volume(5) is above 100,000.
Volume: Volume Spike	Long	 Volume is more than 500% above average volume(10). Volume above 200000. Close price above 0.10

Disclaimer:

The information on this page is provided as a service to readers. It does not constitute financial advice and/or any investment recommendations. Past performance is not indicative of future results. We assume no liability for damages resulting from or arising out of the use of such information. It would be best if you did your own research to make your personal investment decisions wisely or consult a licenced investment advisor.



HAPSENG

Price updated at 08 Jun 2023 16:56

Last: 3.290	Change: -0.060	Volume: 25,678
Last: 3.290	Change (%): -1.79	Range: 3.280 - 3.390

TA Scanner Results based on historical data up to 08 Jun 2023

Condition	Signal	Explanation
Candlestick: Bullish Harami	Long	Bullish: Harami
Volume: 10 Days large value Buy Up trade	Long	1. 150K value Buy Up greater than Sell Down by 20% for 10 days. 2. 50K-100K value Buy Up greater than Sell Down by 20% for 10 days. 3. Average volume(10) is above 1000000
Volume: 5 Days large value Buy Up trade	Long	1. 150K value Buy Up greater than Sell Down by 20% for 5 days. 2. 50K-100K value Buy Up greater than Sell Down by 20% for 5 days. 3. Average volume(10) is above 1000000
Williams %R: Bullish Williams %R	Long	1. Williams %R(26) between -80 and -100. 2. Average volume(5) is above 100,000.



NYLEX (M) BERHAD (4944.MY)

NYLEX

Price updated at 08 Jun 2023 16:59

Last: 0.545	Change: +0.070	Volume: 332,207
Last: U.343	Change (%): +14.74	Range: 0.475 - 0.545

TA Scanner Results based on historical data up to 08 Jun 2023

Condition	Signal	Explanation
Bollinger Band: Bearish Upper Bollinger Band Resistance	Short	 High 1 day ago above upper bollinger band(20,2). Close below close 1 day ago. Average volume(5) is above 100,000.
Bollinger Band: High Above Upper Bollinger Band	Neutral	 High above upper bollinger band(14,2). Average volume(5) is above 100,000.
MA: Short Term Bullish Moving Average Crossover	Long	MA(10) crossed above MA(15) within the last 1 day.
Volume: 10 Days large value Buy Up trade	Long	1. 150K value Buy Up greater than Sell Down by 20% for 10 days. 2. 50K-100K value Buy Up greater than Sell Down by 20% for 10 days. 3. Average volume(10) is above 1000000
Volume: 5 Days large value Buy Up trade	Long	1. 150K value Buy Up greater than Sell Down by 20% for 5 days. 2. 50K-100K value Buy Up greater than Sell Down by 20% for 5 days. 3. Average volume(10) is above 1000000

TIME DOTCOM BERHAD (5031.MY)

TIMECOM

Price updated at 08 Jun 2023 16:58

Last: 5.190	Change: -0.110	Volume: 18,235
Last: 3.190	Change (%): -2.08	Range: 5.190 - 5.300

TA Scanner Results based on historical data up to 08 Jun 2023

Condition	Signal	Explanation
Candlestick: Bullish Harami Cross	Long	Bullish: Harami Cross
Candlestick: Indecision Doji	Neutral	Indecision: Doji
Volume: 10 Days large value Buy Up trade	Long	1. 150K value Buy Up greater than Sell Down by 20% for 10 days. 2. 50K-100K value Buy Up greater than Sell Down by 20% for 10 days. 3. Average volume(10) is above 1000000
Volume: 5 Days large value Buy Up trade	Long	1. 150K value Buy Up greater than Sell Down by 20% for 5 days. 2. 50K-100K value Buy Up greater than Sell Down by 20% for 5 days. 3. Average volume(10) is above 1000000

countries.

An accidental author, Miles' obsession with Buffett's investment success has taken him across 6 continents and more than 20

uietly humble, Robert P. Miles seemed puzzled at Inve\$t's interest in himself rather than Warren Buffett. Having spent almost a lifetime studying, analysing and documenting the strategies and philosophies of the greatest investor of this era, Miles is like a prophetof-sorts bringing Buffett's teaching and investment strategies to the masses, to understand and implement and hopefully, gain from.

Miles, a grandfather of four is quick to share that as intrigued as he is with Buffett's phenomenal success in making money, he is also drawn to the investment wizard's nuggets of wisdom on life.

"Buffett always believes in this. So let me ask you, what is the No.1 decision you can make in your lifetime?" he asked, perhaps knowing that there was an almost zero chance of a right answer.

"There is no more important decision than whom you choose as a life partner," he proclaimed.

If that was not profound and unexpected enough, Miles explained that Buffett measured success not by the amount of money one makes, but

> having all the people you want to love you, actually love you.

Warren Buffett believes that the No.1 most important decision anyone can make in their lifetime is whom they choose as a life partner.



Clearly a family man just like Buffett who values life as a journey, Miles resumed sharing more life's philosophies from the lenses of world's most successful investor.

"In terms of friendship, he says you should hang out with people who are better than you, and then you will drift in that direction. If you hang out with people who are not very good characters, it will bring you down," he said.

Miles added that he believes that people are attracted to Buffett for his philosophies as much as they are drawn to him because of his extraordinary record.

He shared his observation that over the years, an increasing number of Asians were attending Buffett's investment company, Berkshire Hathaway's annual meeting, held every year on the first Saturday of May, and more recently, he estimated at least half of the 40,000 attendees had flown in from China, India, Singapore and Indonesia among other Asian countries.

The author of three books on Buffett's strategies reveals that he first stumbled upon Warren Buffett in the 90s, in the course of his investing journey seeking options to secure financial stability for his family. He found himself drawn to Buffett's investment strategies which had clearly yielded handsome returns. "No one has created as much wealth as he has created by investing in other people's companies," he pointed out.

Reliving one of his early encounters with Buffett during Berkshire Hathaway's annual meeting, he shared how Buffett's 'truth' blew him away: "Wall Street is the legal pickpocket of the average investor. It will sell you anything you are willing to buy."

"I was attracted to this grandfatherly figure who is gaining wealth alongside his investors, not on top of them," he said, adding that it was that fascination which led him to start writing, speaking around the world and teaching a course on Buffett's techniques for the past 13 years.

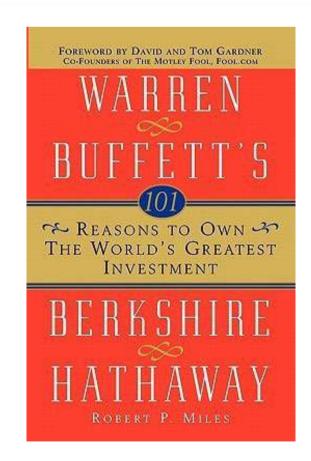
FRIDAY JUNE 09 2023

THE ACCIDENTAL AUTHOR

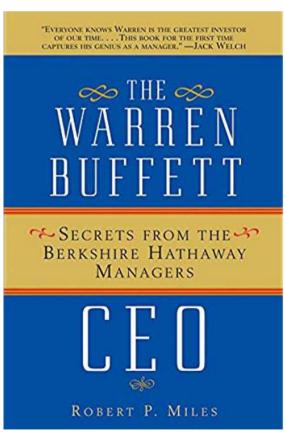
Miles was drawn to Berkshire Hathaway, as it aligned with his own personal beliefs of investing for the long-term and buying only what you know and understand. "Then I started writing Warren Buffett's 101 Reasons To Own The World's Greatest Investment, saying that this company is so profound I can come up with 101 reasons why you should own it, not trade it, not flip it but own it.

Inspired by the success of his first book, Miles then went out and met with 20 CEOs of companies Buffett had purchased, who report directly to him. Buffett really liked this book, 'The Warren Buffett CEO - Secrets From The Berkshire Hathaway Managers'.

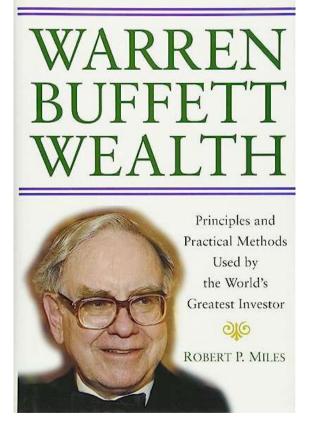
That led to another book "Warren Buffett Wealth: Principles and Practical Methods Used by the World's Greatest Investor", and then a meeting with Warren, lunch with Warren," Miles explained. This book attracted the dean of the business school at University of Nebraska at Omaha where Buffett used to teach. He was asked to put together a curriculum for the university's Executive MBA programme, marking the start of Miles' career in teaching.



Warren Buffett's 101 Reasons To Own The World's Greatest Investment



The Warren Buffett CEO - Secrets From The Berkshire Hathaway Managers



Warren Buffett Wealth: Principles and Practical Methods Used by the World's Greatest Investor

"It's not like I said I should teach, or I should write a book, it just happened, no grand design to it," he said.



66 I believed in **Berkshire** Hathaway and I believed in Warren Buffett's strategies. The rest happened by chance, I had no grand plans to lecture or write books about my interest, it just happened.

AN EXPERT ON BUFFETT'S GENIUS

With three books on Buffett's investing strategies and an Executive MBA course at the University of Nebraska at Omaha to his name, Miles has gained international fame and recognition as a 'Warren Buffett Scholar,' often invited to present at seminars, conferences and universities across the globe.

Miles recently spoke on 'How to Become a Value Investor Like Warren Buffett' during the Invest Fair 2023 organised by ShareInvestor at Mid Valley Exhibition Centre.

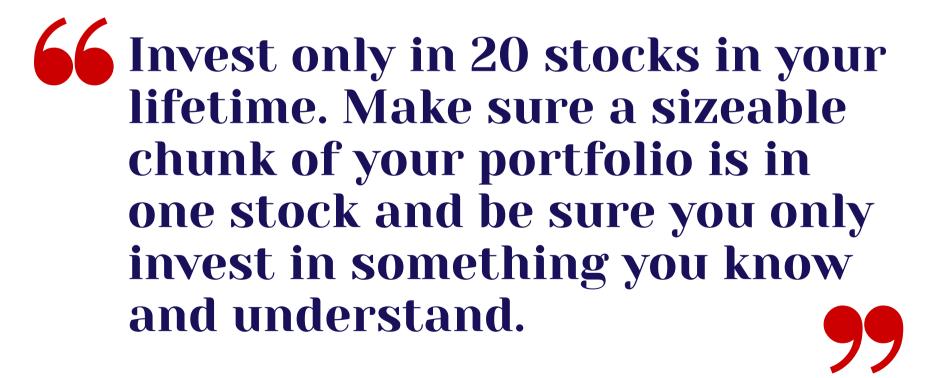
"I just try to break down Warren's investment principles so that everyone can understand them. I have taught over 500 graduates of my executive programme. I also run programmes with people attending from over 50 countries, between the ages 14 to 80. These are high school students right down to people who are seniors," he explained.

"I try to break it down so that they can invest alongside Warren Buffett or similar to him."

Miles himself applies an investment strategy aligned to Buffett's. He shares Buffett's investment philosophies to invest in what you know, understand what you are investing in and if you don't understand it, refrain from investing in it.

According to Miles, 25 years ago he decided to align his investment strategies with Buffett's, and purchased shares in Berkshire Hathaway, Buffett's company. The Class A Shares at that time, in 1996, were trading at USD30,000, and the Class B Shares were trading at USD20. Both have risen 16 times since.

Miles advocates investing a sizeable portion of the portfolio in one stock that you believe has clear growth potential.



"You should only choose 20 stocks in your lifetime, and you should put a sizeable amount of your portfolio in one stock, which I have done, in Berkshire Hathaway. I've also invested in other

things and utilised the principles of what I teach - high cashflow companies, free cashflow and high returns on invested capital," Miles advises.

As aligned to Buffett's investment strategies as he is, Miles does invest in stocks that are different to Buffett's as it resonates with his requirements. For example, since Berkshire Hathaway doesn't pay a dividend, Miles invests in some stocks that provide cashflow for himself and his family.

HE LOOKS FOR **COMPANIES THAT DON'T CHANGE**

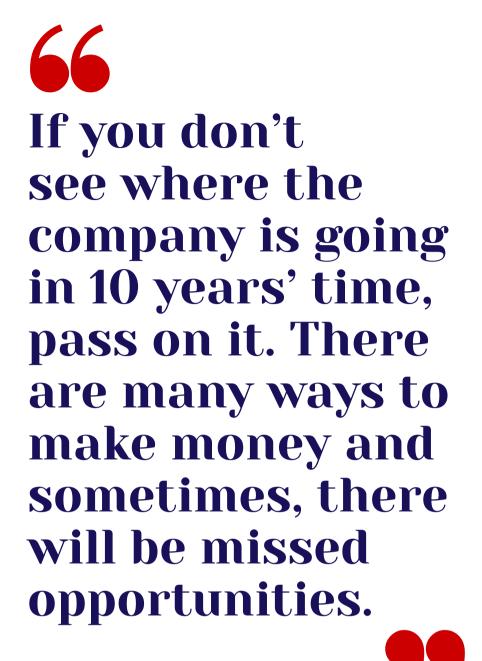
Where most investment gurus advocate spotting emerging trends in the industry, Buffett looks for companies that don't change. He focuses on simple and believes the key is to ask where the company would be 10 years from today, before deciding if it should be added into the portfolio.

Buffett bought into Coca Cola, world's largest producer of beverages over 150 years after



it started operations, and he had held on to his shares since. The average age of the companies he has invested in according to Miles, are those that started in the 1850s.

"He purchased the largest railroad in America which started in 1849 and Berkshire is the largest owner of American Express which started in 1850. Unlike what the minister said today, about seeking companies in emerging industries, he looks for companies that don't change," Miles noted.



Miles was referring to YB Rafizi Ramli, Malaysia's Minister of Economy who had in his officiating speech, called on retail investors to look out for three key economic thrusts - technology, digital and renewables.

Miles also told Inve\$t how he once asked Buffett about his favourite website, and he (Buffett) shared about Google. This was during the days of Alta Vista and AskJeeves, which operated on a pay to plan model. In

2000 the Google founders had gone to Omaha to meet with Buffett and they explained all the metrics of how they intended to redefine search engines based on user clicks.

"He told me about Google, and how he switched from Alta Vista to Google. Four years later, after the world's greatest investor told me about Google, they went public. So I had to decide if I would invest in Google. I asked myself, can I see where Google is going to be 10 years from now, I couldn't. So I passed," Miles revealed.

Did he regret it? "No", Miles was quick to reply, as he said there are many ways to make money and sometimes, there will be missed opportunities.

FTSE4GOOD BURSA ADDS 14 COMPANIES AND DROPS 14 OTHERS

ursa Malaysia's FTSE4Good Bursa Malaysia (F4GBM) Index and TTSE4Good Bursa Malaysia Shariah (F4GBMS) Index will see a total of 14 companies added whilst 14 will be dropped with effect from June 19, 2023.

The F4GBM Index's 8 additions are Berjaya Corp Bhd (BCorp), Berjaya Food Bhd (BFood), FM Global Logistics Holdings Bhd, Heineken Malaysia Bhd, Hextar Global Bhd, Lagenda Properties Bhd, Tasco Bhd and UWC Bhd.

The 7 companies dropped from the F4GBM Index are CJ Century Logistics Holdings Bhd, DKSH Holdings (Malaysia) Bhd, FGV Holdings Bhd, Media Chinese International Ltd, SCGM Bhd, Sunway Real Estate Investment Trust, and Vitrox Corp Bhd. As a result, the F4GBM Index will increase by 1 to a total of 98 constituents.

There were 6 additions to the F4GBMS namely Berjaya Food Bhd, FM Global Logistics Holdings Bhd, Hextar Global Bhd, Lagenda Properties Bhd, Tasco Bhd, and UWC Bhd. The 7 companies dropped from the F4GBMS are CJ Century Logistics Holdings Bhd, DKSH Holdings (Malaysia) Bhd, FGV Holdings Bhd, Malaysia Airports Holdings Bhd, Media Chinese International Ltd, SCGM Bhd, and Vitrox Corp Bhd. As a result, the F4GBMS Index will decrease by 1 to 77 constituents.

The F4GBM Index measures the performance of public listed companies (PLCs) that demonstrate strong environmental, social and governance (ESG) practices. Its constituents are drawn from companies of the FTSE Bursa Malaysia EMAS Index, comprising PLCs from across the small, medium and large market capitalisation segments.

The F4GBMS Index, meanwhile, was launched in July 2021 with 54 constituents. It is designed to track constituents in the F4GBM that are Shariah-compliant in accordance with the Shariah Advisory Council screening methodology.

Both indices are reviewed semi-annually in June and December against international benchmarks.

Bursa Malaysia and FTSE Russell have been conducting outreach programmes to encourage and support companies in improving their ESG disclosures and practices. Bursa Malaysia has also undertaken various collaborative efforts with other ESG ecosystem players, such as financial institutions and institutional investors, to further incentivise PLCs to advance their respective ESG journey.

According to Bursa, the continuous increase in the number of constituents reflects the effectiveness of these programmes, and stronger embodiment of ESG practices among the group of PLCs. The updated FTSE4Good ESG ratings (bands) of PLCs, as assessed by FTSE Russell, will be available on the Bursa's website after June 23.



MALAYSIA'S MACRO POLICIES MUST BE ADJUSTED: **BNM**

According to Bank Negara Malaysia (BNM) governor Tan Sri Nor Shamsiah Mohd Yunus, Malaysia's macro policies such as the overnight policy rate must be adjusted to ensure that they match the country's economic realities, as the economy strengthens. As to the Ringgit, BNM will uphold its role to ensure that its value does not swing too fast or too much, either way and allow an orderly price discovery.

Under a flexible exchange rate, it is reasonable for the ringgit to fluctuate from time to time. These adjustments allow the domestic economy to adjust to global economic and financial shocks. This was seen during the Federal Reserve's rapid and large interest rate adjustments last year, which caused huge shocks to the global economy.

Speaking in her welcoming address at the BNM's Sasana Symposium 2023 themed "Structural Reforms, For A Stronger Malaysia", she noted that at one point, the ringgit declined as much as 11.5% between end-March to early November, before appreciating by 7.8% towards the year end. Yet the real economy grew by 8.7% during the year, thanks in no small part to the Ringgit's role as a shock absorber

Recently, the Ringgit has come under renewed pressure, which underscored the need for more than short-term solutions. She emphasised the importance of structural reforms that will strengthen the country's growth prospects and encourage more investment opportunities. This will increase demand for the Ringgit and secure a more enduring appreciation in its value over time. Ultimately, to secure our future, the country must stay the course in implementing vital reforms. For many of the challenges Malaysia faces, the solutions require a whole-of-nation approach.

On inflation, Malaysia is still experiencing high and elevated inflation, partly due to strong demand. Some cost pressures are coming down, but it has not translated to the final prices of goods because demand remains high and prices are unlikely to come down as long as demand stays strong.

She said that if we do not manage excessive price pressures like we see in some other economies, this will affect everyone through lower purchasing power. The B40 and vulnerable groups are the ones who will be the most affected if we let inflation get out of hand and we will not be able to preserve sustainable growth over the longer term.

The OPR is by design a blunt tool to deliver price stability and "more targeted measures are in place to help those who may be facing difficulties in meeting their monthly loan repayments. However, keeping rates too low for too long can have damaging effects on the economy. She referred to the Global Financial Crisis which was rooted in the US housing market and caused a synchronised global recession.

RINGGIT WILL NOT HIT 5.0 AGAINST US DOLLAR: BNM ASSISTANT GOVERNOR

According to Bank Negara Malaysia (BNM) assistant governor Adnan Mohamad Zahid, the Ringgit would not hit the 5.0 level against the US dollar because Malaysia is not experiencing any form of crisis. The central bank does not see any concerning trends or speculative pressure; thus, the 5.0 level will certainly not happen and is unrealistic.

Speaking in a panel discussion on 'Navigating Ringgit Exchange Rate Dynamics', he said that when we went through levels from 2.5 to 3.0, then 4.0, we were in a crisis. But now, we are not in a crisis. So there is not a reason to be hung up over the Dollar-Ringgit level.

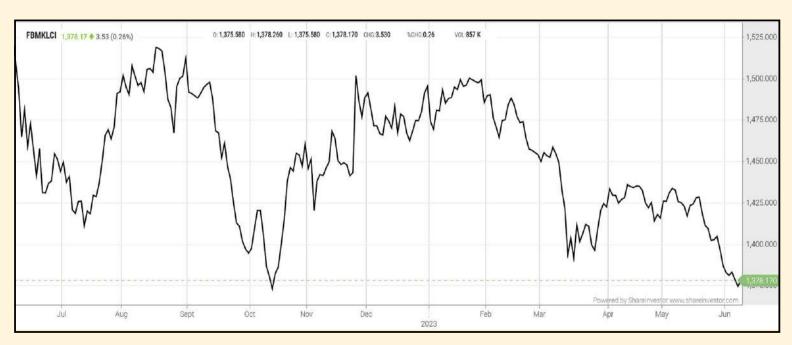
He added that although the central bank did see some residents wanting to invest abroad, exporters just holding back from conversion, or importers at the margin looking to buy forward a little faster, these would be managed well within BNM's capabilities in managing the reserves. We will continue to see fluctuations in the Ringgit-Dollar, but we do not see the Ringgit heading anywhere in that (5.0 level) direction. He also said that maybe we will hit 4.0 if we could turn around quickly. We can go there.

Meanwhile, looking at the overall Ringgit in a nominal effective exchange rate (NEER), he said that the Ringgit is relatively stable despite the banking and debt ceiling crisis in the US and the weakness in the Chinese economy, given the high correlation between Malaysia and China, with exports to China accounting for 13.6 per cent Malaysia's total exports.

The local financial market remains on a solid footing because large parts of the country's investors are confined within the official institutions, pension funds, insurance companies and asset management companies. Most of them are managing their portfolios against global bond indices. Therefore it is important for the country to continue some policymaking and carry out some necessary reforms so that our bonds remain attractive to foreign investors.

EYE ON THE MARKETS

On Thursday (01June), the Ringgit closed at 4.6185 against the USD and 3.4296 to the Sing Dollar. On Tuesday (06June), the FBM KLCI opened at 1382.10. As at Friday (09June) 9:00am, the FBM KLCI is down 6.52 points for the week at 1375.58. Over in US, the overnight Dow Jones Industrial Average closed up 168.59 points (+0.50%) to 33,833.61 whilst the NASDAQ gained 133.63 points (+1.02%) to 13,238.52.



KLCI 1 Year Chart

Invest |35

Over 5 trading days



- ShareInvestor WebPro (www.shareinvestor.com/my)
- Price > Stock Prices
 Select Market: NASDAQ / NYSE / IDX / SET / HKEX / SGX (One bourse at a time)
 select Stocks Tab

4. select Ranking Top Gainers or Top Losers (Over 5 Trading Days)
5. Mouse over Column Layout > select Edit Customs > select Name > select Last Done Price > select 5 Days Change > select 52 Weeks High > select 52 Weeks Low > Mouse Over Column Layout > select Custom

NASDAQ (USD)

Top Gainers						
Name	Last Done	Change Over 5 Days	52 Weeks High	52 Weeks Low		
MONGODB INC	374.670	+80.710	398.890	135.150		
CREDIT ACCEPTANCE CORPORATION	502.120	+52.880	617.440	358.000		
WINMARK CORPORATION	369.030	+38.190	357.810	188.520		
TESLA INC	234.860	+27.340	314.667	101.810		
LULULEMON ATHLETICA INC	354.950	+26.600	389.060	258.790		

Top Losers						
Name	Last Done	Change Over 5 Days	52 Weeks High	52 Weeks Low		
MERCADOLIBRE INC	1,209.740	-48.280	1,365.640	600.685		
NOVOCURE LTD	45.500	-29.400	120.030	46.060		
SUNCAR TECHNOLOGY GROUP INC	14.400	-28.910	45.730	3.800		
SYNOPSYS INC	437.690	-16.860	468.030	267.000		
IDEXX LABORATORIES INC	453.000	-16.840	515.790	317.060		

NYSE (USD)

Top damers					
Name	Last Done	Change Over 5 Days	52 Weeks High	52 Weeks Low	
BERKSHIRE HATHAWAY INC	512,514.170	+9,514.170	513,850.990	393,012.250	
NVR INC	5,806.160	+235.550	5,986.960	3,576.010	
FISERV INC	115.290	+112.140	116.000	113.570	
TEXAS PACIFIC LAND CORPORATION	1,410.280	+80.980	2,739.000	1,275.860	
WHITE MOUNTAINS INSURANCE GROUP	1,441.810	+70.050	1,560.210	1,172.000	

Top Losers					
Name	Last Done	Change Over 5 Days	52 Weeks High	52 Weeks Low	
EPAM SYS INC	211.220	-46.720	462.990	197.990	
CHIPOTLE MEXICAN GRILL	2,023.230	-39.000	2,139.880	1,196.280	
METTLER-TOLEDO INTERNATIONAL INC	1,295.510	-33.810	1,615.970	1,065.550	
FAIR ISAAC CORP	766.690	-26.550	800.085	371.520	
AUTOZONE INC	2,360.610	-20.620	2,750.000	1,959.580	

IDX (Rupiah)

TOP Gaillers					
Name	Last Done	Change Over 5 Days	52 Weeks High	52 Weeks Low	
INDO TAMBANGRAYA MEGAH TBK	23,525.000	+1,400.000	45,650.000	22,125.000	
UNITED TRACTORS	23,325.000	+1,100.000	36,200.000	22,200.000	
GUDANG GARAM TBK	28,000.000	+1,000.000	31,950.000	16,500.000	
RODA VIVATEX	10,875.000	+875.000	17,000.000	6,850.000	
BANK JAGO TBK	2,940.000	+560.000	11,100.000	1,960.000	

Top Losers					
Name	Last Done	Change Over 5 Days	52 Weeks High	52 Weeks Low	
BAYAN RESOURCES TBK	13,575.000	-1,425.000	24,800.000	5,490.000	
MITRABARA ADIPERDANA TBK	4,580.000	-1,095.000	11,050.000	4,520.000	
MASKAPAI REASURANSI INDONESIA TBK	2,620.000	-1,000.000	6,500.000	1,915.000	
INDO KORDSA TBK	7,300.000	-625.000	12,000.000	7,300.000	
NFC INDONESIA TBK	6,000.000	-525.000	13,375.000	4,780.000	

SET (Thai Baht)

lop Gainers					
Name	Last Done	Change Over 5 Days	52 Weeks High	52 Weeks Low	
NEW	176.000	+43.500	210.000	53.250	
SCC	338.000	+15.000	382.000	300.000	
PTTEP	152.000	+13.000	195.000	134.500	
ADVANC	217.000	+7.000	222.000	181.500	
ВН	233.000	+6.000	256.000	169.000	

iop Losers					
Name	Last Done	Change Over 5 Days	52 Weeks High	52 Weeks Low	
BTNC	38.500	-19.500	61.000	10.000	
DTCI	48.000	-7.750	67.250	23.500	
ТТІ	27.000	-3.750	53.000	23.300	
JMT	39.500	-3.000	82.750	36.250	
ALUCON	180.000	-2.000	198.000	171.000	

HKEX (HKD)

Top Gainers					
Name	Last Done	Change Over 5 Days	52 Weeks High	52 Weeks Low	
TRIP COM GROUP LTD	282.400	+40.800	321.800	159.800	
YUM CHINA HOLDINGS INC	468.600	+31.800	514.500	300.000	
STAR CM HOLDINGS LIMITED	130.000	+21.500	130.000	32.550	
TENCENT HOLDINGS LIMITED	334.800	+19.400	416.600	188.213	
HONG KONG EXCHANGES & CLEARING	309.000	+18.000	404.200	208.200	

Top Losers							
Name	Last Done	Change Over 5 Days	52 Weeks High	52 Weeks Low			
MOG DIGITECH HOLDINGS LTD	48.850	-9.200	60.000	1.630			
ASYMCHEM LABORATORIES (TIANJIN) CO	98.500	-8.400	146.429	80.350			
HANGZHOU TIGERMED CONSULTING CO LTD	50.650	-6.650	115.000	49.600			
SIPAI HEALTH TECHNOLOGY CO LTD	24.000	-6.600	44.600	18.300			
AIM VACCINE CO LTD	44.350	-5.150	100.000	14.940			

SGX (SGD)

Top Gainers							
Name	Last Done	Change Over 5 Days	52 Weeks High	52 Weeks Low			
JMH USD	49.820	+1.380	59.000	42.600			
JARDINE C&C	33.000	+0.860	36.850	26.060			
DBS	31.100	+0.500	35.855	29.009			
UOB	28.300	+0.460	31.400	25.910			
SIA	7.000	+0.400	7.000	4.990			

Top Losers							
Name	Last Done	Change Over 5 Days	52 Weeks High	52 Weeks Low			
CORTINA	3.660	-0.290	4.262	3.420			
POWERMATIC DATA	2.590	-0.200	2.880	2.350			
AZEUS	8.400	-0.190	8.590	6.250			
VENTURE	14.800	-0.170	18.750	14.570			
HAW PAR	9.160	-0.090	11.380	8.980			

Disclaimer: The information on this page is provided as a service to readers. It does not constitute financial advice and/or any investment recommendations. Past performance is not indicative of future results. We assume no liability for damages resulting from or arising out of the use of such information. It would be best if you did your own research to make your personal investment decisions wisely or consult a licenced investment advisor.

TWO CONCEPTS FOR LONG TERM SUCCESS ININUESTING



Devanesan Evanson

Chief Executive Officer, Minority **Shareholders Watch** Group

1. 20-SLOT PUNCH CARD

Imagine that you can only make 20 investments in your lifetime. What would you do differently? One of Warren Buffett's lesser-known investing ideas is the 20-slot punch card. During a talk at a business school in 1994, Charlie Munger, who is Buffett's right-hand man, said: When Warren lectures at business schools, he says, "I could improve your ultimate financial welfare by giving you a ticket with only 20 slots in it so that you had 20 punches—representing all the investments that you got to make in a lifetime. And once you'd punched through the card, you couldn't make any more investments at all."

He says, "Under those rules, you'd really think carefully about what you did and you'd be forced to load up on what you'd really thought about.

So you'd do so much better." This concept simply means that you are limited to making only 20 investments in your lifetime. So, each punch represents a big financial decision. When you use one, you have 19 left. Then 18 and so on. After 20 punches, you're done.

The punch card approach forces you to focus your investment on a few great businesses that you truly understand. In fact, you don't need 20 right decisions to do well in investing. A handful is enough over the long term. It also reduces your temptation to trade stocks. If you only have 20 punches to use, you aren't going to trade a stock just because someone told you so. You will think hard about it. Every decision you make has an opportunity cost. Don't waste your next slot.

The punch card concept had worked well for Buffett over the last 58 years. In his 2022 letter to shareholders, Buffett said, "Our satisfactory results have been the product of about a dozen truly good decisions that would be about one every five years - and a sometimes-forgotten advantage that favors long-term investors such as Berkshire."

When you master the concept of punch card investing, you will:

- Think very carefully about your investment ideas
- Only invest in great businesses
- Patiently wait for the right opportunities
- Make fewer mistakes as you become less active in trading
- Invest for the long run
- Do much better in investing and life

2. WRITE DOWN YOUR INVESTMENT THESIS

Everybody knows that Buffett is a great investor. And it is no coincidence that he is also one of the best writers ever. His annual letters to shareholders are well-written, easy to read, enjoyable and simple. This is the result of clear thinking. Writing can make you a better investor because it clarifies your thought process. It also forces you to think logically.

That's why Buffett advises investors to write down their investment thesis: "You really want your decision making to be by looking in the mirror. Saying to yourself, "I am buying 100 shares of General Motors at \$55 because......" It is your responsibility if you are buying it. There's gotta be a reason and if you can't state the reason, you shouldn't buy it. If it is because someone told you about it at a cocktail party, not good enough. It can't be because of the volume or a reason like the chart looks good. It has to be a reason to buy the business. That we stick to pretty carefully. That is one of the things Ben Graham taught me."

According to Buffett, this exercise makes you more rational. You learn while you think when you write it out. You may think that something makes sense but when you start putting it on paper, it may not make sense. By writing down your thoughts, you can see whether they all fit together. You will also discover new things that you never thought of. It is important to be able to simplify your investment thesis down to a few paragraphs.

Write down why you like a particular company. What are the key drivers? What is its intrinsic value? What are the expected returns? Your investment thesis doesn't have to be very long. A page or two is enough. If you can't write down the reasons, don't buy it. It means you don't really understand the company. Move on to the next one. Make it a habit to write down your investment thesis before you invest. This will help you to make investing decisions based on facts and reasoning. Furthermore, if you come across new information that suggests your investment thesis is wrong, you should act quickly. Don't wait.

TO SUM IT UP

These two concepts will greatly simplify your investment process and improve your performance over time. You just need to focus on what you truly understand and patiently wait for the right opportunities. Be selective. You don't need to know everything about everything to do well in investing. Concentrate on your best ideas. Because great businesses are rare, you should invest a meaningful amount and hold them for the long term.

Keep learning and writing.

Jackson Tan Manager, Corporate Monitoring



ON: Insider Activity shows the trades made by substantial shareholders or directors of the company. Purchases by the directors and company share buyback may indicate the share price is undervalued and brings confidence to the price trend of the share price.



ShareInvestor WebPro > Fundamental > Insider Trades > click Search tab > Select Bursa > click Stock name > scroll up and leave at <Select Counter> Type Date Range for Announcement Date > click Search

Notice Period is 28th Ma	ay – 03rd Ju	ne 2023					
Effective Change Date	Stock Name	Buyer/ Seller Name [Classification]	Bought / (Sold) ['000]	After Tra	No. of Shares After Trade ['000]		
01 141 0000 01 141 0000	ADI FODD	MADAM GUANG WELVOON [DID (OFG)]	Total	Total	% Held		
31 MAY 2023 - 31 MAY 2023	ABLEGRP	MADAM CHONG WEI KOON [DIR/CEO]	172 19	3,001	1.14		
29 MAY 2023 - 30 MAY 2023 29 MAY 2023 - 30 MAY 2023	ADVPKG ADVPKG	MR PETER LING EE KONG [DIR/CEO] MR PETER LING EE KONG [SSH]	19	8,439 8,439	10.468		
31 MAY 2023 - 31 MAY 2023	AEMULUS	MR NG SANG BENG [DIR/CEO]	295	124,016	18.552		
31 MAY 2023 - 31 MAY 2023	AEMULUS	MR NG SANG BENG [SSH]	295	124,016	18.552		
26 MAY 2023 - 26 MAY 2023	AEON	EMPLOYEES PROVIDENT FUND BOARD [SSH]	410	159,552	11.364		
24 MAY 2023 - 24 MAY 2023	AEON	EMPLOYEES PROVIDENT FUND BOARD [SSH]	28	159,142	11.335		
30 MAY 2023 - 30 MAY 2023	AHEALTH	APEX HOLDINGS (PTE) LTD [SSH]	74	197,459	41.25		
30 MAY 2023 - 30 MAY 2023	AHEALTH	DR KEE KIRK CHIN [DIR/CEO]	74	202,995	42.407		
30 MAY 2023 - 30 MAY 2023	AHEALTH	DR KEE KIRK CHIN [SSH]	74	202995	42.407		
30 MAY 2023 - 30 MAY 2023	AHEALTH	DR KEE LOO [SSH]	74	197459	41.25		
30 MAY 2023 - 30 MAY 2023	AHEALTH	MADAM YANG LIEW FANG [SSH]	74	197459	41.25		
30 MAY 2023 - 30 MAY 2023	AHEALTH	MR KEE KIRK CHUEN [DIR/CEO]	74	198,396	41.446		
30 MAY 2023 - 30 MAY 2023	AHEALTH	MR KEE KIRK CHUEN [SSH]	74	198,396	41.446		
30 MAY 2023 - 30 MAY 2023	AHEALTH	MR KEE TAH PENG @ HEE TECK PENG [SSH]	74	197,459	41.25		
30 MAY 2023 - 30 MAY 2023	AHEALTH	XEPA HOLDINGS PTE LTD [SSH]	74	197,459	41.25		
30 MAY 2023 - 30 MAY 2023	AHEALTH	XEPA HOLDINGS SDN. BHD. [SSH]	74	194,867	40.709		
01 JUN 2023 - 01 JUN 2023	AIRPORT	KUMPULAN WANG PERSARAAN (DIPERBADANKAN) [SSH]	18	112,051	6.716		
30 MAY 2023 - 30 MAY 2023	AIRPORT	EMPLOYEES PROVIDENT FUND BOARD [SSH]	-2,249	225,561	13.518		
31 MAY 2023 - 31 MAY 2023	AIRPORT	KUMPULAN WANG PERSARAAN (DIPERBADANKAN) [SSH]	256	112,033	6.715		
30 MAY 2023 - 30 MAY 2023	AIRPORT	KUMPULAN WANG PERSARAAN (DIPERBADANKAN) [SSH]	1,375	111,777	6.699		
26 MAY 2023 - 26 MAY 2023	AIRPORT	EMPLOYEES PROVIDENT FUND BOARD [SSH]	-4,945	227,811	13.653		
29 MAY 2023 - 29 MAY 2023	AIRPORT	KUMPULAN WANG PERSARAAN (DIPERBADANKAN) [SSH]	370	110,402	6.617		
25 MAY 2023 - 25 MAY 2023	AIRPORT	EMPLOYEES PROVIDENT FUND BOARD [SSH]	-3,265	232,756	13.95		
26 MAY 2023 - 26 MAY 2023	AIRPORT	KHAZANAH NASIONAL BERHAD [SSH]	58	554,589	33.238		
26 MAY 2023 - 26 MAY 2023	AIRPORT	KUMPULAN WANG PERSARAAN (DIPERBADANKAN) [SSH]	9,420	110,032	6.595		
24 MAY 2023 - 24 MAY 2023 01 JUN 2023 - 01 JUN 2023	AIRPORT	EMPLOYEES PROVIDENT FUND BOARD [SSH] MR LIM YOOK KIM [SSH]	-1,293 712	236,021 122,372	14.145 19.148		
30 MAY 2023 - 30 MAY 2023	ANCOMNY	MR CHAN THYE SENG [DIR/CEO]	-179	10,842	1.16		
29 MAY 2023 - 31 MAY 2023	ANCOMNY	DATO' SIEW KA WEI [DIR/CEO]	91	198,543	21.246		
29 MAY 2023 - 31 MAY 2023	ANCOMNY	DATO' SIEW KA WEI [SSH]	91	198,543	21.246		
29 MAY 2023 - 29 MAY 2023	ANCOMNY	MR LEE CHEUN WEI [DIR/CEO]	102	73,192	7.832		
29 MAY 2023 - 29 MAY 2023	ANCOMNY	MR LEE CHEUN WEI [SSH]	102	73,192	7.832		
26 MAY 2023 - 26 MAY 2023	ANNUM	DATO' SRI LIEW KOK LEONG [SSH]	-10,000	22,115	9.721		
26 MAY 2023 - 29 MAY 2023	APB	MR LIM HONG LIANG [DIR/CEO]	-3,558	617	0.56		
26 MAY 2023 - 29 MAY 2023	APB	MR YAP SWEE SANG [DIR/CEO]	-3,467	35,993	32.46		
25 MAY 2023 - 26 MAY 2023	APB	MR LIM HONG LIANG [DIR/CEO]	-2,909	4,174	3.769		
26 MAY 2023 - 29 MAY 2023	APB	MR LIM HONG LIANG [DIR/CEO]	-3,558	617	0.56		
26 MAY 2023 - 29 MAY 2023	APB	MR YAP SWEE SANG [DIR/CEO]	-3,467	35,993	32.46		
25 MAY 2023 - 26 MAY 2023	APB	MR LIM HONG LIANG [DIR/CEO]	-2,909	4,174	3.769		
29 MAY 2023 - 31 MAY 2023	ASDION	MILLION SAINT CONSULTANCY SDN BHD [SSH]	-12,273	47,800	10.686		
24 MAY 2023 - 26 MAY 2023	ASDION	MILLION SAINT CONSULTANCY SDN BHD [SSH]	-2,691	60,073	13.43		
02 JUN 2023 - 02 JUN 2023	ASTINO	MR NG BACK TENG [DIR/CEO]	30	39,126	7.997		
02 JUN 2023 - 02 JUN 2023	ASTINO	MR NG BACK TENG [SSH]	30	39,126	7.997		
30 MAY 2023 - 30 MAY 2023	AXIATA	EMPLOYEES PROVIDENT FUND BOARD [SSH]	2,793	1,548,260	16.867		
29 MAY 2023 - 29 MAY 2023	AXIATA	EMPLOYEES PROVIDENT FUND BOARD [SSH]	815	1,545,467	16.837		
26 MAY 2023 - 26 MAY 2023	AXIATA	EMPLOYEES PROVIDENT FUND BOARD [SSH]	1,598	1,544,652	16.828		
25 MAY 2023 - 25 MAY 2023	AXIATA	EMPLOYEES PROVIDENT FUND BOARD [SSH]	2,380	1,543,054	16.81		
30 MAY 2023 - 30 MAY 2023	BAHVEST	INNOSABAH CAPITAL HOLDINGS SDN BHD [SSH]	1	73,438	5.92		
30 MAY 2023 - 30 MAY 2023	BAUTO	PRUDENTIAL PLC [SSH]	-423	72,019	6.169		
26 MAY 2023 - 26 MAY 2023	BAUTO	EMPLOYEES PROVIDENT FUND BOARD [SSH]	-109 50	126,425	10.829 15.036		
26 MAY 2023 - 26 MAY 2023 26 MAY 2023 - 26 MAY 2023	BAUTO	DATO' SRI YEOH CHOON SAN [DIR/CEO] DATO' SRI YEOH CHOON SAN [SSH]	50	175,546 175,546	15.036		
26 MAY 2023 - 26 MAY 2023	BAUTO	DATO' AMER HAMZAH BIN AHMAD [SSH]	50	175,955	15.036		
26 MAY 2023 - 26 MAY 2023	BAUTO	DATO AMER HAMZAH BIN ARIMAD [33H] DATO LEE KOK CHUAN [DIR/CEO]	50	175,392	15.022		
26 MAY 2023 - 26 MAY 2023	BAUTO	DATO' LEE KOK CHUAN [SSH]	50	175,392	15.022		
26 MAY 2023 - 26 MAY 2023	BAUTO	DYNAMIC MILESTONE SDN BHD [SSH]	50	171,511	14.69		
25 MAY 2023 - 25 MAY 2023	BAUTO	EMPLOYEES PROVIDENT FUND BOARD [SSH]	-597	126,534	10.838		
25 MAY 2023 - 25 MAY 2023	BAUTO	PRUDENTIAL PLC [SSH]	47	72,441	6.205		
24 MAY 2023 - 24 MAY 2023	BAUTO	EMPLOYEES PROVIDENT FUND BOARD [SSH]	-1,464	127,131	10.889		
02 JUN 2023 - 02 JUN 2023	BINTAI	DATUK TAY CHOR HAN [DIR/CEO]	2,000	54,930	6.15		
02 JUN 2023 - 02 JUN 2023	BINTAI	DATUK TAY CHOR HAN [SSH]	2,000	54,930	6.15		
01 JUN 2023 - 02 JUN 2023	BINTAI	DATUK NG CHOON KOON [DIR/CEO]	100	24,600	2.754		
31 MAY 2023 - 31 MAY 2023	BINTAI	DATUK NG CHOON KOON [DIR/CEO]	4,000	24,500	2.743		
31 MAY 2023 - 31 MAY 2023	BINTAI	DATUK TAY CHOR HAN [DIR/CEO]	4,000	52,930	5.926		
31 MAY 2023 - 31 MAY 2023	BINTAI	DATUK TAY CHOR HAN [SSH]	4,000	52,930	5.926		
31 MAY 2023 - 31 MAY 2023	BINTAI	MR KU CHONG HONG [DIR/CEO]	830	830	0.093		
30 MAY 2023 - 31 MAY 2023	BSTEAD	LEMBAGA TABUNG ANGKATAN TENTERA [SSH]	3,367	1,602,360	79.051		
26 MAY 2023 - 29 MAY 2023	BSTEAD	LEMBAGA TABUNG ANGKATAN TENTERA [SSH]	3,756	1,598,994	78.885		
30 MAY 2023 - 30 MAY 2023	CDB	EMPLOYEES PROVIDENT FUND BOARD [SSH]	-3,043	1,134,372	9.669		
29 MAY 2023 - 29 MAY 2023	CDB	EMPLOYEES PROVIDENT FUND BOARD [SSH]	-1,953	1,137,415	9.695		
26 MAY 2023 - 26 MAY 2023	CDB	EMPLOYEES PROVIDENT FUND BOARD [SSH]	-3,000	1,139,368	9.712		
25 MAY 2023 - 25 MAY 2023	CDB	EMPLOYEES PROVIDENT FUND BOARD [SSH]	-3,564	1,142,368	9.738		
24 MAY 2023 - 24 MAY 2023	CDB	EMPLOYEES PROVIDENT FUND BOARD [SSH]	-382	1,145,932	9.768		
31 MAY 2023 - 31 MAY 2023	CEB	MISS TEE KIM CHIN [DIR/CEO]	-194,500	374,500	40.574		
31 MAY 2023 - 31 MAY 2023	CEB	MISS TEE KIM CHIN [SSH]	-194,500	374,500	40.574		

Notice Period is 28th Ma	av = 03rd lu	ne 2023				
Effective Change Date	Stock Name	Buyer/ Seller Name [Classification]	Bought / (Sold) ['000]	No. of Shares After Trade ['000]		
			Total	Total	% Held	
31 MAY 2023 - 31 MAY 2023	CEB	MISS TEE KIM YOK [DIR/CEO]	-127,550	127,550	13.819	
31 MAY 2023 - 31 MAY 2023	CEB	MISS TEE KIM YOK [SSH]	-127,550	127,550	13.819	
29 MAY 2023 - 29 MAY 2023	CEKD	CEKD HOLDING SDN BHD [SSH]	-80,000	143,983	73.999	
29 MAY 2023 - 29 MAY 2023	CEKD	MADAM LIM BEE ENG [SSH]	-160,000	143,983	73.999	
29 MAY 2023 - 29 MAY 2023 29 MAY 2023 - 29 MAY 2023	CEKD	MISS YAP KAI MIN [DIR/CEO] MISS YAP KAI MIN [SSH]	-160,000 -160,000	143,983 143,983	73.999 73.999	
29 MAY 2023 - 29 MAY 2023	CEKD	MISS YAP KAI NING [DIR/CEO]	-160,000	143,983	73.999	
29 MAY 2023 - 29 MAY 2023	CEKD	MISS YAP KAI NING [SSH]	-160,000	143,983	73.999	
29 MAY 2023 - 29 MAY 2023	CEKD	MR YAP KAI JIE [SSH]	-160,000	143,983	73.999	
29 MAY 2023 - 29 MAY 2023	CEKD	MR YAP TIAN TION [DIR/CEO]	-160,000	143,983	73.999	
29 MAY 2023 - 29 MAY 2023	CEKD	MR YAP TIAN TION [SSH]	-160,000	143,983	73.999	
25 MAY 2023 - 25 MAY 2023	CHGP	DATIN LEE TEOH KEE [SSH]	-165	35,337	6.688	
31 MAY 2023 - 31 MAY 2023	CIMB	KUMPULAN WANG PERSARAAN (DIPERBADANKAN) [SSH]	550	719,047	6.74	
30 MAY 2023 - 30 MAY 2023	CIMB	EMPLOYEES PROVIDENT FUND BOARD [SSH]	-1,114	1,487,614	13.95	
29 MAY 2023 - 29 MAY 2023 26 MAY 2023 - 26 MAY 2023	CIMB	EMPLOYEES PROVIDENT FUND BOARD [SSH] EMPLOYEES PROVIDENT FUND BOARD [SSH]	-1,600 -395	1,488,728	13.96 13.97	
25 MAY 2023 - 25 MAY 2023	CIMB	EMPLOYEES PROVIDENT FUND BOARD [SSH]	-985	1,490,722	13.98	
26 MAY 2023 - 26 MAY 2023	CIMB	KUMPULAN WANG PERSARAAN (DIPERBADANKAN) [SSH]	25	718,497	6.73	
24 MAY 2023 - 24 MAY 2023	CIMB	EMPLOYEES PROVIDENT FUND BOARD [SSH]	-2,318	1,491,707	13.99	
29 MAY 2023 - 29 MAY 2023	CITAGLB	TAN SRI DATO' SRI (DR.) MOHAMAD NORZA BIN ZAKARIA	126	163,875	39.249	
29 MAY 2023 - 29 MAY 2023	CITAGLB	[DIR/CEO] TAN SRI DATO' SRI (DR.) MOHAMAD NORZA BIN ZAKARIA [SSH]	126	163,875	39.249	
26 MAY 2023 - 26 MAY 2023	CITAGLB	KDYMM YDP AGONG AL-SULTAN ABDULLAH RI'AYATUDDIN AL-MUSTAFA BILLAH SHAH [SSH]	1,218	29,492	7.064	
26 MAY 2023 - 26 MAY 2023	CITAGLB	TAN SRI DATO' SRI (DR.) MOHAMAD NORZA BIN ZAKARIA [DIR/CEO]	24	163,748	39.219	
26 MAY 2023 - 26 MAY 2023	CITAGLB	TAN SRI DATO' SRI (DR.) MOHAMAD NORZA BIN ZAKARIA [SSH]	24	163,748	39.219	
25 MAY 2023 - 25 MAY 2023	CITAGLB	KDYMM YDP AGONG AL-SULTAN ABDULLAH RI'AYATUDDIN AL-MUSTAFA BILLAH SHAH [SSH]	1,078	28,275	6.772	
25 MAY 2023 - 25 MAY 2023	CLOUDPT	ERA JASAKITA SDN. BHD. [SSH]	-53,160	276,404	51.995	
25 MAY 2023 - 25 MAY 2023	CLOUDPT	MR CHOONG WALLOONG [DIR/CEO]	-53,160	319,476	60.097	
25 MAY 2023 - 25 MAY 2023 25 MAY 2023 - 25 MAY 2023	CLOUDPT	MR CHOONG WAI HOONG [SSH] MR YEW CHOONG CHEONG [DIR/CEO]	-53,160 -53,160	319,476 319,476	60.097	
25 MAY 2023 - 25 MAY 2023	CLOUDPT	MR YEW CHOONG CHEONG [SSH]	-53,160	319,476	60.097	
25 MAY 2023 - 25 MAY 2023	CLOUDPT	SOO KIT TENG [DIR/CEO]	800	800	0.15	
25 MAY 2023 - 25 MAY 2023	CLOUDPT	DATO' KERIPIN ANAK NANGKAI [DIR/CEO]	500	500	0.094	
25 MAY 2023 - 29 MAY 2023	CLOUDPT	LIM SEE TOW [DIR/CEO]	-450	150	0.028	
25 MAY 2023 - 25 MAY 2023	CLOUDPT	SURESH NARAIN SINGH SIDHU [DIR/CEO]	300	300	0.056	
25 MAY 2023 - 29 MAY 2023	CLOUDPT	YAP EE LING [DIR/CEO]	-450	150	0.028	
29 MAY 2023 - 29 MAY 2023	CNASIA	DATUK HAJI MOHD SYAFIQ BIN ABDULLAH [SSH]	-35,514	35,514	14.516	
29 MAY 2023 - 29 MAY 2023 22 MAY 2023 - 26 MAY 2023	CNASIA	VFIVE GROUP SDN. BHD. [SSH] MR CHIN KUAN HAOK @ CHEN KOH FOOK [SSH]	-35,514 500	35,514 101,200	14.516 15.15	
24 MAY 2023 - 25 MAY 2023	CRESNDO	GOOI SEONG GUM [DIR/CEO]	40	192,188	68.781	
24 MAY 2023 - 25 MAY 2023	CRESNDO	MR GOOI SEONG GUM [SSH]	40	192,188	68.781	
31 MAY 2023 - 31 MAY 2023	CTOS	WASATCH ADVISORS LP [SSH]	-715	120,786	5.229	
31 MAY 2023 - 31 MAY 2023	D&O	TAY KHENG CHIONG [DIR/CEO]	30	24,290	1.962	
29 MAY 2023 - 29 MAY 2023	DAYANG	TENGKU DATO' YUSOF BIN TENGKU AHMAD SHAHRUDDIN [DIR/CEO]	100	37,730	3.259	
01 JUN 2023 - 01 JUN 2023 29 MAY 2023 - 29 MAY 2023	DFX DLADY	MISS WAN MAI GAN [DIR/CEO] CITIGROUP NOMINEES (TEMPATAN) SDN BHD EMPLOYEES	500 -10	1,000 7,119	0.134 11.123	
04 1411/ 0000 04 1411/ 0000	DDIII DI II	PROVIDENT FUND BOARD [SSH]	105	40.4.004	44.407	
26 MAY 2023 - 26 MAY 2023 26 MAY 2023 - 26 MAY 2023	DPHARMA DPHARMA	PERMODALAN NASIONAL BERHAD [SSH] YAYASAN PELABURAN BUMIPUTRA [SSH]	-135 -135	424,281 424,281	44.107 44.107	
25 MAY 2023 - 25 MAY 2023	DPHARMA	PERMODALAN NASIONAL BERHAD [SSH]	-72	424,416	44.121	
25 MAY 2023 - 25 MAY 2023	DPHARMA	YAYASAN PELABURAN BUMIPUTRA [SSH]	-72	424,416	44.121	
16 MAY 2023 - 16 MAY 2023	DSONIC	ENCIK SAFIAN BIN MOHD YUNUS [DIR/CEO]	4,000	435,481	15.374	
16 MAY 2023 - 16 MAY 2023	DSONIC	ENCIK SAFIAN BIN MOHD YUNUS [SSH]	4,000	435,481	15.374	
29 MAY 2023 - 30 MAY 2023	DXN	MISS ONG HUEY MIN [DIR/CEO]	30	70	0.001	
26 MAY 2023 - 26 MAY 2023	DXN	MISS ONG HUEY MIN [DIR/CEO]	40	40	0.001	
25 MAY 2023 - 26 MAY 2023	ELKDESA	MR TEOH HOCK CHAI @ TEW HOCK CHAI [SSH]	100	189,243	41.609	
25 MAY 2023 - 26 MAY 2023	ELKDESA	TEOH HOCK @ HOCK CHAI [DIR/CEO]	100 800	189,243	41.609	
29 MAY 2023 - 29 MAY 2023 26 MAY 2023 - 26 MAY 2023	ENGTEX	DATIN YAP SENG KUAN [DIR/CEO] DATIN YAP SENG KUAN [SSH]	800	131,125 131,125	30.303	
26 MAY 2023 - 26 MAY 2023	ENGTEX	DATO' NG HOOK [DIR/CEO]	800	131,125	30.303	
26 MAY 2023 - 26 MAY 2023	ENGTEX	DATO' NG HOOK [SSH]	800	131,125	30.303	
26 MAY 2023 - 26 MAY 2023	ENGTEX	NH HOLDINGS SDN BHD [SSH]	800	107,332	24.804	
29 MAY 2023 - 29 MAY 2023	F&N	EMPLOYEES PROVIDENT FUND BOARD [SSH]	-7	44,221	12.057	
26 MAY 2023 - 26 MAY 2023	F&N	EMPLOYEES PROVIDENT FUND BOARD [SSH]	-174	44,228	12.059	
	F&N	EMPLOYEES PROVIDENT FUND BOARD [SSH]	6	44,402	12.106	
25 MAY 2023 - 25 MAY 2023			70	44206	12.104	
24 MAY 2023 - 24 MAY 2023	F&N	EMPLOYEES PROVIDENT FUND BOARD [SSH]	79	44,396		
24 MAY 2023 - 24 MAY 2023 30 MAY 2023 - 30 MAY 2023	FAJAR	DATUK SERI LAU KUAN KAM [DIR/CEO]	197	38,372	5.174	
24 MAY 2023 - 24 MAY 2023 30 MAY 2023 - 30 MAY 2023 30 MAY 2023 - 30 MAY 2023	FAJAR FAJAR	DATUK SERI LAU KUAN KAM [DIR/CEO] DATUK SERI LAU KUAN KAM [SSH]	197 197	38,372 38,372	5.174 5.174	
24 MAY 2023 - 24 MAY 2023 30 MAY 2023 - 30 MAY 2023 30 MAY 2023 - 30 MAY 2023 02 JUN 2023 - 02 JUN 2023	FAJAR FAJAR FFB	DATUK SERI LAU KUAN KAM [DIR/CEO] DATUK SERI LAU KUAN KAM [SSH] MR LOI TUAN EE [DIR/CEO]	197 197 450	38,372 38,372 806,976	5.174 5.174 43.109	
24 MAY 2023 - 24 MAY 2023 30 MAY 2023 - 30 MAY 2023 30 MAY 2023 - 30 MAY 2023	FAJAR FAJAR	DATUK SERI LAU KUAN KAM [DIR/CEO] DATUK SERI LAU KUAN KAM [SSH]	197 197	38,372 38,372	5.174 5.174	

Disclaimer: The Information in Insider Activity is extracted from www.shareinvestor.com/fundamental/insider_trades. The information on this page is provided as a service to readers. It does not constitute financial advice and/or any investment recommendations. We assume no liability for damages resulting from or arising out of the use of such information. Whilst every effort is made to ensure accuracy, the information presented is not the official record of shareholder filings. Readers are advised to read the original filings on the Bursa Malaysia website at www.bursamalaysia.com

PURNELL

ESCAPEII **ABSOLUTE** SAPPHIRE





Notice Period is 28th Ma	ay <u>– 03rd lu</u>	ne 2023				Notice Period is 28th Ma	ay <u>- 03rd lu</u>	ne 2023			
Effective Change Date	Stock Name	Buyer/ Seller Name [Classification]	Bought / (Sold) ['000]	No. of S After Tra		Effective Change Date	Stock Name	Buyer/ Seller Name [Classification]	Bought / (Sold) ['000]	No. of S After Trac	
01 JUN 2023 - 01 JUN 2023	FFB	MR LOI TUAN EE [DIR/CEO]	500	806,676	43.093	30 MAY 2023 - 30 MAY 2023	LUXCHEM	MADAM CHIN SONG MOOI [DIR/CEO]	163	455,044	42.537
01 JUN 2023 - 01 JUN 2023	FFB	MR LOI TUAN EE [SSH]	500	806,676	43.093	30 MAY 2023 - 30 MAY 2023	LUXCHEM	MADAM CHIN SONG MOOI [SSH]	163	439,829	41.115
31 MAY 2023 - 31 MAY 2023	FFB	MISS LOI FOON KION [DIR/CEO]	2,000	573,012	30.611	30 MAY 2023 - 30 MAY 2023	LUXCHEM	MR TANG YING SEE [DIR/CEO]	163	455,044	42.536
31 MAY 2023 - 31 MAY 2023 31 MAY 2023 - 31 MAY 2023	FFB FFB	MISS LOI FOON KION [SSH] MR LOI TUAN EE [DIR/CEO]	2,000	573,012 806,176	30.611 43.067	30 MAY 2023 - 30 MAY 2023 26 MAY 2023 - 26 MAY 2023	LUXCHEM	MR TANG YING SEE [SSH] MR TAN POAY SENG [DIR/CEO]	163 98	439,829 115,000	41.114 26.53
31 MAY 2023 - 31 MAY 2023	FFB	MR LOI TUAN EE [SSH]	2,500	806,176	43.067	30 MAY 2023 - 30 MAY 2023	MATRIX	EMPLOYEES PROVIDENT FUND BOARD [SSH]	1,818	119,382	9.54
30 MAY 2023 - 30 MAY 2023	FITTERS	ARENA EVOLUSI SDN. BHD. [SSH]	-44,000	174,385	7.448	29 MAY 2023 - 29 MAY 2023	MATRIX	EMPLOYEES PROVIDENT FUND BOARD [SSH]	1,839	118,927	9.504
30 MAY 2023 - 30 MAY 2023	FITTERS	DATO' SRI DR PANG CHOW HUAT [SSH] EMPLOYEES PROVIDENT FUND BOARD (EPF BOARD) [SSH]	22,150	190,200	8.124	29 MAY 2023 - 29 MAY 2023	MATRIX	DATO: SERI LEE TIAN HOCK [DIR/CEO]	-6,500	409,637	32.736
30 MAY 2023 - 30 MAY 2023 29 MAY 2023 - 29 MAY 2023	GAMUDA GASMSIA	EMPLOYEES PROVIDENT FUND BOARD (EPF BOARD) [SSH]	-55 -141	382,235 64,554	14.37 5.027	29 MAY 2023 - 29 MAY 2023 26 MAY 2023 - 26 MAY 2023	MATRIX	DATO' SERI LEE TIAN HOCK [SSH] EMPLOYEES PROVIDENT FUND BOARD [SSH]	-6,500 5,000	409,637 117088	32.736 9.357
26 MAY 2023 - 26 MAY 2023	GASMSIA	EMPLOYEES PROVIDENT FUND BOARD [SSH]	-88	64,695	5.038	25 MAY 2023 - 25 MAY 2023	MATRIX	EMPLOYEES PROVIDENT FUND BOARD [SSH]	3,206	112,088	8.957
25 MAY 2023 - 25 MAY 2023	GASMSIA	EMPLOYEES PROVIDENT FUND BOARD [SSH]	-231	64,783	5.045	30 MAY 2023 - 30 MAY 2023	MAYBANK	EMPLOYEES PROVIDENT FUND BOARD [SSH]	-4,019	1,632,163	13.54
24 MAY 2023 - 24 MAY 2023 26 MAY 2023 - 26 MAY 2023	GASMSIA GESHEN	EMPLOYEES PROVIDENT FUND BOARD [SSH] MR CHAN CHOONG KONG [DIR/CEO]	-283 101	65,014 770	5.063 7.36	29 MAY 2023 - 29 MAY 2023 26 MAY 2023 - 26 MAY 2023	MAYBANK MAYBANK	EMPLOYEES PROVIDENT FUND BOARD [SSH] EMPLOYEES PROVIDENT FUND BOARD [SSH]	-2,775 -2,723	1,636,181 1,638,956	13.574 13.597
26 MAY 2023 - 26 MAY 2023	GESHEN	MR CHAN CHOONG KONG [DIR/CEO]	101	74,727	67.712	25 MAY 2023 - 25 MAY 2023	MAYBANK	EMPLOYEES PROVIDENT FUND BOARD [SSH]	-5,375	1,641,679	13.619
26 MAY 2023 - 26 MAY 2023	GESHEN	MR CHAN CHOONG KONG [SSH]	101	74,727	67.712	24 MAY 2023 - 24 MAY 2023	MAYBANK	EMPLOYEES PROVIDENT FUND BOARD [SSH]	-4,154	1,647,054	13.664
26 MAY 2023 - 26 MAY 2023	GESHEN	MR LOUIS LAU PUONG KIET [DIR/CEO]	179	2,049	19.591	30 MAY 2023 - 30 MAY 2023	MBMR	EMPLOYEES PROVIDENT FUND BOARD [SSH]	656	32,505	8.316
26 MAY 2023 - 26 MAY 2023 29 MAY 2023 - 29 MAY 2023	GESHEN	MR LOUIS LAU PUONG KIET [DIR/CEO] SHAPADU CAPITAL SDN. BHD. [SSH]	179 91	4,050 87,877	3.67 11.45	29 MAY 2023 - 29 MAY 2023 26 MAY 2023 - 26 MAY 2023	MBMR MBMR	EMPLOYEES PROVIDENT FUND BOARD [SSH] EMPLOYEES PROVIDENT FUND BOARD [SSH]	79 -58	31,849 31,770	8.148 8.128
26 MAY 2023 - 26 MAY 2023	HARBOUR	SAMARANG UCITS - SAMARANG ASIAN PROSPERITY [SSH]	23	26,693	6.697	25 MAY 2023 - 25 MAY 2023	MBMR	EMPLOYEES PROVIDENT FUND BOARD [SSH]	140	31,828	8.143
01 JUN 2023 - 01 JUN 2023	нск	HIICHIIKOK EQUITIES SDN BHD [SSH]	-2,900	248,469	51.373	29 MAY 2023 - 29 MAY 2023	MEDIA	JAG CAPITAL HOLDINGS SDN BHD [SSH]	53,000	275,711	24.857
01 JUN 2023 - 01 JUN 2023	HCK	TAN SRI HII CHII KOK @ HII CHEE KOK [DIR/CEO]	-2,900	250,519	51.797	30 MAY 2023 - 31 MAY 2023	MICROLN	DATO' JAGANATH DEREK STEVEN SABAPATHY [DIR/CEO]	-500	18,068	1.685
01 JUN 2023 - 01 JUN 2023 29 MAY 2023 - 29 MAY 2023	нск	TAN SRI HII CHII KOK @ HII CHEE KOK [SSH] HIICHIIKOK EQUITIES SDN BHD [SSH]	-2,900 -8,600	250,519 251,369	51.797 51.973	30 MAY 2023 - 30 MAY 2023 29 MAY 2023 - 29 MAY 2023	MISC	EMPLOYEES PROVIDENT FUND BOARD [SSH] EMPLOYEES PROVIDENT FUND BOARD [SSH]	-3 125	581,557 581,559	13.028 13.029
29 MAY 2023 - 29 MAY 2023	нск	TAN SRI HII CHII KOK @ HII CHEE KOK [DIR/CEO]	-8,600	253,419	52.397	26 MAY 2023 - 26 MAY 2023	MISC	EMPLOYEES PROVIDENT FUND BOARD [SSH]	15	581,434	13.026
29 MAY 2023 - 29 MAY 2023	нск	TAN SRI HII CHII KOK @ HII CHEE KOK [SSH]	-8,600	253,419	52.397	25 MAY 2023 - 25 MAY 2023	MISC	EMPLOYEES PROVIDENT FUND BOARD [SSH]	-2,155	581,419	13.025
26 MAY 2023 - 26 MAY 2023	HEKTAR	HEKTAR BLACK SDN BHD [SSH]	-292	135,321	27.13	24 MAY 2023 - 24 MAY 2023	MISC	EMPLOYEES PROVIDENT FUND BOARD [SSH]	-1,804 7,384	583,575	13.074
30 MAY 2023 - 30 MAY 2023 29 MAY 2023 - 29 MAY 2023	HLBANK	EMPLOYEES PROVIDENT FUND BOARD [SSH] EMPLOYEES PROVIDENT FUND BOARD [SSH]	748	221,487	10.615	31 MAY 2023 - 01 JUN 2023 31 MAY 2023 - 01 JUN 2023	MMAG MMAG	MADAM CHAN SWEE YING [DIR/CEO] MADAM CHAN SWEE YING [SSH]	7,384 7,384	279,009 279,009	11.518 11.518
26 MAY 2023 - 26 MAY 2023	HLBANK	EMPLOYEES PROVIDENT FUND BOARD [SSH]	82	220,716	10.578	01 JUN 2023 - 01 JUN 2023	MNHLDG	DATO' TOH ENG KEAT [DIR/CEO]	200	89,310	21.849
25 MAY 2023 - 25 MAY 2023	HLBANK	EMPLOYEES PROVIDENT FUND BOARD [SSH]	175	220,635	10.574	01 JUN 2023 - 01 JUN 2023	MNHLDG	DATO' TOH ENG KEAT [SSH]	200	89,310	21.849
24 MAY 2023 - 24 MAY 2023	HLBANK	EMPLOYEES PROVIDENT FUND BOARD [SSH]	-43 -16 600	220,460	10.565	31 MAY 2023 - 31 MAY 2023	MNHLDG	MR DANG SIONG DIANG [DIR/CEO]	30	40,496	9.907
30 MAY 2023 - 30 MAY 2023 30 MAY 2023 - 30 MAY 2023	HUBLINE	BNDM INCORPORATED HOLDINGS SDN. BHD. [SSH] DATO RICHARD WEE LIANG HUAT @ RICHARD WEE LIANG	-16,600 -16,600	878,901 878,973	20.487	31 MAY 2023 - 31 MAY 2023 29 MAY 2023 - 29 MAY 2023	MNHLDG MPHBCAP	MR DANG SIONG DIANG [SSH] DATO SERI LIM TIONG CHIN [DIR/CEO]	30 24	40,496 10,265	9.907 1.462
		CHIAT [DIR/CEO]				26 MAY 2023 - 26 MAY 2023	МРНВСАР	DATO SERI LIM TIONG CHIN [DIR/CEO]	1	10,241	1.458
30 MAY 2023 - 30 MAY 2023	HUBLINE	DATO RICHARD WEE LIANG HUAT @ RICHARD WEE LIANG CHIAT [SSH]	-16,600	878,973	20.489	02 JUN 2023 - 02 JUN 2023	MRDIY	MR TAN YU YEH [DIR/CEO]	500	4,870,179	51.627
30 MAY 2023 - 31 MAY 2023	HUBLINE	MADAM LAU SWEE ENG [SSH]	23,156	585,341	13.644	02 JUN 2023 - 02 JUN 2023 31 MAY 2023 - 31 MAY 2023	MRDIY	MR TAN YU YEH [SSH]	500	4,870,179	51.627
30 MAY 2023 - 31 MAY 2023	HUBLINE	MISS KATRINA LING SHIEK NGEE [DIR/CEO]	23,156	585,341	13.644	31 MAY 2023 - 31 MAY 2023 31 MAY 2023 - 31 MAY 2023	MRDIY	MR TAN YU YEH [DIR/CEO] MR TAN YU YEH [SSH]	500	4,869,679 4,869,679	51.621 51.621
30 MAY 2023 - 31 MAY 2023 30 MAY 2023 - 31 MAY 2023	HUBLINE	MISS KATRINA LING SHIEK NGEE [SSH] MR BERNARD LING ING TAH [SSH]	23,156 23,156	585,341 585,341	13.644	31 MAY 2023 - 31 MAY 2023	MYEG	KUMPULAN WANG PERSARAAN (DIPERBADANKAN) [SSH]	-943	552,130	7.456
30 MAY 2023 - 31 MAY 2023	HUBLINE	MR DENNIS LING LI KUANG [DIR/CEO]	23,156	585,341	13.644	31 MAY 2023 - 31 MAY 2023	MYNEWS	D&D CONSOLIDATED SDN BHD [SSH]	300	393,921	57.747
30 MAY 2023 - 31 MAY 2023	HUBLINE	MR DENNIS LING LI KUANG [SSH]	23,156	585,341	13.644	31 MAY 2023 - 31 MAY 2023	MYNEWS	MR DANG TALLOCK [DIR/CEO]	300	401,396	58.842
30 MAY 2023 - 31 MAY 2023	HUBLINE	MR ROYSTON LING ING DING [DIR/CEO]	23,156	585,341	13.645	31 MAY 2023 - 31 MAY 2023 31 MAY 2023 - 31 MAY 2023	MYNEWS MYNEWS	MR DANG TAI HOCK [SSH] MR DANG TAI LUK [DIR/CEO]	300	401,396 401,396	58.842 58.842
30 MAY 2023 - 31 MAY 2023 09 MAR 2023 - 09 MAR 2023	ICON	MR ROYSTON LING ING DING [SSH] DATO' SRI HADIAN BIN HASHIM [DIR/CEO]	23,156	585,341 99,216	13.645 3.666	31 MAY 2023 - 31 MAY 2023	MYNEWS	MR DANG TAI LUK [SSH]	300	401,396	58.842
26 MAY 2023 - 26 MAY 2023	IGBREIT	EMPLOYEES PROVIDENT FUND BOARD ("EPF BOARD") [SSH]	3,651	410,366	11.417	31 MAY 2023 - 31 MAY 2023	MYNEWS	MR DANG TAI WEN [SSH]	300	401,396	58.842
25 MAY 2023 - 25 MAY 2023	IGBREIT	EMPLOYEES PROVIDENT FUND BOARD ("EPF BOARD") [SSH]	2,127	406,715	11.316	29 MAY 2023 - 30 MAY 2023 30 MAY 2023 - 30 MAY 2023	NCT NESTLE	DATUK SERI CHIAU BENG TEIK [SSH] EMPLOYEES PROVIDENT FUND BOARD [SSH]	600 145	93,505 21,413	6.83 9.131
24 MAY 2023 - 24 MAY 2023 30 MAY 2023 - 30 MAY 2023	IGBREIT	EMPLOYEES PROVIDENT FUND BOARD ("EPF BOARD") [SSH] EMPLOYEES PROVIDENT FUND BOARD [SSH]	725 -221	404,588 900,233	11.257	29 MAY 2023 - 29 MAY 2023	NESTLE	EMPLOYEES PROVIDENT FUND BOARD [SSH]	48	21,268	9.069
29 MAY 2023 - 29 MAY 2023	IHH	EMPLOYEES PROVIDENT FUND BOARD [SSH]	-1,525	900,253	10.224	26 MAY 2023 - 26 MAY 2023	NESTLE	EMPLOYEES PROVIDENT FUND BOARD [SSH]	12	21,220	9.049
26 MAY 2023 - 26 MAY 2023	IHH	EMPLOYEES PROVIDENT FUND BOARD [SSH]	-1,291	901,979	10.242	25 MAY 2023 - 25 MAY 2023	NESTLE	EMPLOYEES PROVIDENT FUND BOARD [SSH]	18	21,207	9.044
25 MAY 2023 - 25 MAY 2023	IHH	EMPLOYEES PROVIDENT FUND BOARD [SSH]	-978	903,270	10.256	24 MAY 2023 - 24 MAY 2023 31 MAY 2023 - 31 MAY 2023	NESTLE NEXGRAM	EMPLOYEES PROVIDENT FUND BOARD [SSH] DATO' YEK SIEW LEE [DIR/CEO]	25,607	21,189 31,323	9.036 4.828
24 MAY 2023 - 24 MAY 2023 01 JUN 2023 - 01 JUN 2023	IHH	EMPLOYEES PROVIDENT FUND BOARD [SSH] KUMPULAN WANG PERSARAAN (DIPERBADANKAN) [SSH]	-1,452 -100	904,247 296,213	10.267 8.432	29 MAY 2023 - 30 MAY 2023	NGGB	DATO GAN KONG HIOK [SSH]	-400	145,201	17.271
31 MAY 2023 - 31 MAY 2023	IJM	KUMPULAN WANG PERSARAAN (DIPERBADANKAN) [SSH]	-100	296,313	8.435	26 MAY 2023 - 29 MAY 2023	NWP	MR TAN WYE CHUAN [DIR/CEO]	31,850	69,605	12.021
29 MAY 2023 - 29 MAY 2023	IJM	URUSHARTA JAMAAH SDN BHD [SSH]	15	208,709	5.941	26 MAY 2023 - 29 MAY 2023	NWP	MR TAN WYE CHUAN [DIR/CEO]	31,850	69,605	12.021
30 MAY 2023 - 30 MAY 2023	IJM	KUMPULAN WANG PERSARAAN (DIPERBADANKAN) [SSH]	-100	296,413	8.438	26 MAY 2023 - 29 MAY 2023 26 MAY 2023 - 26 MAY 2023	ORIENT	MR TAN WYE CHUAN [SSH] EMPLOYEE PROVIDENT FUND BOARD [SSH]	31,850 -0.2	69,605 55,187	12.021 8.896
29 MAY 2023 - 29 MAY 2023 26 MAY 2023 - 26 MAY 2023	IJM	KUMPULAN WANG PERSARAAN (DIPERBADANKAN) [SSH] KUMPULAN WANG PERSARAAN (DIPERBADANKAN) [SSH]	-100 -100	296,513	8.441 8.444	25 MAY 2023 - 25 MAY 2023	ORIENT	EMPLOYEE PROVIDENT FUND BOARD [SSH]	-31	55,187	8.896
29 MAY 2023 - 29 MAY 2023	INARI	DATO' WONG GIAN KUI [DIR/CEO]	-100	182	0.005	24 MAY 2023 - 24 MAY 2023	ORIENT	EMPLOYEE PROVIDENT FUND BOARD [SSH]	-0.5	55,218	8.901
26 MAY 2023 - 26 MAY 2023	INARI	KUMPULAN WANG PERSARAAN (DIPERBADANKAN) [SSH]	1,219	345,906	9.266	30 MAY 2023 - 30 MAY 2023	owg	PUAN SRI DATIN SERI DATO' CHEW LEAN HONG [DIR/CEO]	14	28,023 248,880	21.11 57.76
30 MAY 2023 - 30 MAY 2023	INNATURE	PRUDENTIAL PLC [SSH]	117	40,789	5.779	30 MAY 2023 - 30 MAY 2023 30 MAY 2023 - 30 MAY 2023	OWG	PUAN SRI DATIN SERI DATO' CHEW LEAN HONG [DIR/CEO] TAN SRI DATO' SERI DATO' KOH CHENG KEONG [DIR/CEO]	24	248,880	57.76
26 MAY 2023 - 26 MAY 2023 24 MAY 2023 - 24 MAY 2023	IOICORP	ENCIK TAN AIK KIONG [DIR/CEO] EMPLOYEES PROVIDENT FUND BOARD [SSH]	-12 -300	750 683,413	0.156 11.012	30 MAY 2023 - 30 MAY 2023	owg	TAN SRI DATO' SERI DATO' KOH CHENG KEONG [DIR/CEO]	14	28,023	21.11
31 MAY 2023 - 01 JUN 2023	JAG	DATO' NG AIK KEE [SSH]	2,120	178,295	29.974	31 MAY 2023 - 31 MAY 2023	PAVREIT	KUMPULAN WANG PERSARAAN (DIPERBADANKAN) [SSH]	13,197	197,919	5.424
29 MAY 2023 - 31 MAY 2023	JETSON	MR KINGTON TONG KUM LOONG [DIR/CEO]	2,920	56,348	21.028	25 MAY 2023 - 25 MAY 2023	PCHEM PCHEM	EMPLOYEES PROVIDENT FUND BOARD ("EPF BOARD") [SSH]	335 36	881,288 880,953	11.016 11.012
29 MAY 2023 - 31 MAY 2023 25 MAY 2023 - 26 MAY 2023	JETSON JETSON	MR KINGTON TONG KUM LOONG [SSH]	2,920	56,348	21.028 19.938	24 MAY 2023 - 24 MAY 2023 30 MAY 2023 - 30 MAY 2023	PENERGY	EMPLOYEES PROVIDENT FUND BOARD ("EPF BOARD") [SSH] OBYU HOLDINGS SDN. BHD. [SSH]	36 43	95,727	11.012 29.827
25 MAY 2023 - 26 MAY 2023 25 MAY 2023 - 26 MAY 2023	JETSON	MR KINGTON TONG KUM LOONG [DIR/CEO] MR KINGTON TONG KUM LOONG [SSH]	2,300	53,428 53,428	19.938	30 MAY 2023 - 30 MAY 2023	PENERGY	SHOREFIELD RESOURCES SDN. BHD. [SSH]	43	95,727	29.827
31 MAY 2023 - 31 MAY 2023	KITACON	MR TAN AH KEE [DIR/CEO]	64	217,384	43.478	30 MAY 2023 - 30 MAY 2023	PENERGY	SHOREFIELD SDN. BHD. [SSH]	43	95,727	29.827
31 MAY 2023 - 31 MAY 2023	KITACON	MR TAN AH KEE [SSH]	64	217,384	43.478	30 MAY 2023 - 30 MAY 2023 26 MAY 2023 - 29 MAY 2023	PENERGY	TAN SRI BUSTARI BIN YUSUF [SSH] OBYU HOLDINGS SDN. BHD. [SSH]	43 117	95,727 95,684	29.827 29.814
26 MAY 2023 - 29 MAY 2023 26 MAY 2023 - 29 MAY 2023	KITACON	MR TAN AH KEE [DIR/CEO] MR TAN AH KEE [SSH]	186 186	217,320 217,320	43.465 43.465	26 MAY 2023 - 29 MAY 2023 26 MAY 2023 - 29 MAY 2023	PENERGY	SHOREFIELD RESOURCES SDN. BHD. [SSH]	117	95,684	29.814
25 MAY 2023 - 25 MAY 2023	KLK	EMPLOYEES PROVIDENT FUND BOARD [SSH]	186	120,759	11.198	26 MAY 2023 - 29 MAY 2023	PENERGY	SHOREFIELD SDN. BHD. [SSH]	117	95,684	29.814
24 MAY 2023 - 24 MAY 2023	KLK	EMPLOYEES PROVIDENT FUND BOARD [SSH]	-340	120,778	11.199	26 MAY 2023 - 29 MAY 2023	PENERGY	TAN SRI BUSTARI BIN YUSUF [SSH]	117	95,684	29.814
29 MAY 2023 - 31 MAY 2023	KSENG	MR HO CHUNG KAIN (HE CHONGJING) [DIR/CEO]	210	1,210	0.337	30 MAY 2023 - 30 MAY 2023 29 MAY 2023 - 29 MAY 2023	PENTA PENTA	EMPLOYEES PROVIDENT FUND BOARD [SSH] EMPLOYEES PROVIDENT FUND BOARD [SSH]	161	47,461 47,458	6.672
01 JUN 2023 - 01 JUN 2023 01 JUN 2023 - 01 JUN 2023	LFECORP	MR CHUAH CHONG EWE [DIR/CEO] MR CHUAH CHONG EWE [SSH]	500	56,411 56,411	5.088	26 MAY 2023 - 26 MAY 2023	PENTA	EMPLOYEES PROVIDENT FUND BOARD [SSH]	61	47,436	6.649
31 MAY 2023 - 31 MAY 2023	LFECORP	MR CHUAH CHONG EWE [SSH] MR CHUAH CHONG EWE [DIR/CEO]	550	55,911	5.043	29 MAY 2023 - 29 MAY 2023	PETGAS	EMPLOYEES PROVIDENT FUND BOARD [SSH]	-427	280,485	14.175
30 MAY 2023 - 01 JUN 2023	LGMS	MISS GOH SOON SEI [DIR/CEO]	550	214,675	47.078	26 MAY 2023 - 26 MAY 2023	PETGAS	EMPLOYEES PROVIDENT FUND BOARD [SSH]	-349	280,912	14.197
30 MAY 2023 - 01 JUN 2023	LGMS	MISS GOH SOON SEI [SSH]	550	214,675	47.078	25 MAY 2023 - 25 MAY 2023 24 MAY 2023 - 24 MAY 2023	PETGAS PETGAS	EMPLOYEES PROVIDENT FUND BOARD [SSH] EMPLOYEES PROVIDENT FUND BOARD [SSH]	-310 -517	281,261 281,571	14.214
30 MAY 2023 - 01 JUN 2023 30 MAY 2023 - 01 JUN 2023	LGMS	MR FONG CHOONG FOOK [DIR/CEO] MR FONG CHOONG FOOK [SSH]	550 550	214,675 214,675	47.078 47.078	26 MAY 2023 - 26 MAY 2023	PMBTECH	MADAM CHAN POH CHOO [SSH]	4,174	132,812	10.579
31 MAY 2023 - 31 MAY 2023	LSH	DATO' SERI IR. HJ. MOHD NOOR BIN YAACOB [DIR/CEO]	1,000	2,000	0.283	26 MAY 2023 - 26 MAY 2023	РМВТЕСН	MR KOON POH WENG [DIR/CEO]	4,174	132,812	10.579
30 MAY 2023 - 31 MAY 2023	LSH	DATUK LIM KENG GUAN [DIR/CEO]	-460	573,451	81.184	26 MAY 2023 - 26 MAY 2023	PMBTECH	MR KOON POH WENG [SSH]	4,174	132,812	10.579
30 MAY 2023 - 31 MAY 2023	LSH	DATUK LIM KENG GUAN [SSH]	-460	573,451	81.184	30 MAY 2023 - 30 MAY 2023 29 MAY 2023 - 29 MAY 2023	PPB PPB	EMPLOYEES PROVIDENT FUND BOARD [SSH] EMPLOYEES PROVIDENT FUND BOARD [SSH]	126 33	143,626 143,500	10.096 10.087
30 MAY 2023 - 31 MAY 2023 30 MAY 2023 - 31 MAY 2023	LSH	MADAM LIM PAK LIAN [DIR/CEO] MADAM LIM PAK LIAN [SSH]	-460 -460	573,451 573,451	81.184 81.184	25 MAY 2023 - 25 MAY 2023	PPB	EMPLOYEES PROVIDENT FUND BOARD [SSH]	97	143,467	10.087
30 MAY 2023 - 31 MAY 2023 30 MAY 2023 - 31 MAY 2023	LSH	MR LIM KENG HUN [DIR/CEO]	-460	573,451	81.184	24 MAY 2023 - 24 MAY 2023	PPB	EMPLOYEES PROVIDENT FUND BOARD [SSH]	107	143,370	10.078
30 MAY 2023 - 31 MAY 2023	LSH	MR LIM KENG HUN [SSH]	-460	573,451	81.184	30 MAY 2023 - 30 MAY 2023	PRESTAR	DATO: TOLLYEW PENG [COLI]	50	133,576	39.054
30 MAY 2023 - 31 MAY 2023	LSH	TAN SRI DATUK SERI LIM KENG CHENG [DIR/CEO]	-481	573,422	81.18	30 MAY 2023 - 30 MAY 2023 01 JUN 2023 - 01 JUN 2023	PRESTAR PWROOT	DATO' TOH YEW PENG [SSH] MR WONG TAK KEONG [DIR/CEO]	265	133,256 47,339	38.961 10.748
30 MAY 2023 - 31 MAY 2023 26 MAY 2023 - 26 MAY 2023	LSH	TAN SRI DATUK SERI LIM KENG CHENG [SSH] DATUK LIM KENG GUAN [DIR/CEO]	-481 -25	573,422 573,911	81.18 81.249	01 JUN 2023 - 01 JUN 2023	PWROOT	MR WONG TAK KEONG [SSH]	265	47,339	10.748
26 MAY 2023 - 26 MAY 2023	LSH	DATUK LIM KENG GUAN [SH]	-25	573,911	81.249	31 MAY 2023 - 31 MAY 2023	PWROOT	DATO' HOW SAY SWEE [DIR/CEO]	2,824	85,789	19.488
26 MAY 2023 - 26 MAY 2023	LSH	MADAM LIM PAK LIAN [DIR/CEO]	-15	573,911	81.249	31 MAY 2023 - 31 MAY 2023	PWROOT	DATO' HOW SAY SWEE [SSH]	2,824	85,789	19.488
26 MAY 2023 - 26 MAY 2023	LSH	MADAM LIM PAK LIAN [SSH]	-15	573,911	81.249	31 MAY 2023 - 31 MAY 2023 30 MAY 2023 - 30 MAY 2023	PWROOT	MR SEE THUAN PO [DIR/CEO] MR WONG TAK KEONG [DIR/CEO]	157 2,000	11,448 47,074	2.618
26 MAY 2023 - 26 MAY 2023 26 MAY 2023 - 26 MAY 2023	LSH	MR LIM KENG HUN [DIR/CEO] MR LIM KENG HUN [SSH]	-15 -15	573,911 573,911	81.249 81.249	30 MAY 2023 - 30 MAY 2023	PWROOT	MR WONG TAK KEONG [SSH]	2,000	47,074	10.763
26 MAY 2023 - 26 MAY 2023	LSH	TAN SRI DATUK SERI LIM KENG CHENG [DIR/CEO]	-24	573,903	81.248	29 MAY 2023 - 29 MAY 2023	PWROOT	DATO' HOW SAY SWEE [DIR/CEO]	1,000	82,965	19.057
26 MAY 2023 - 26 MAY 2023	LSH	TAN SRI DATUK SERI LIM KENG CHENG [SSH]	-24	573,903	81.248	29 MAY 2023 - 29 MAY 2023	PWROOT	DATO' HOW SAY SWEE [SSH]	1,000	82,965	19.057

Notice Period is 28th Ma	ay – 03rd Jui	ne 2023		l		Notice Period is 28th Ma	ay – 03rd Jui	ne 2023			
	Stock		Bought / (Sold)	No. of Shares			Stock				Shares
Effective Change Date	Name	Buyer/ Seller Name [Classification]	[000]	After Tra	ae [ˈuuu]	Effective Change Date	Name	Buyer/ Seller Name [Classification]	[000]	After Ira	ide ['000]
20 MAY 2022 20 MAY 2022	DWDOOT	MD LOW HINLES [DID/OFO]	Total	Total	% Held	20 MAY 2022 20 MAY 2022	CHABAYAY	MD EVAN CHEAT VEAN CHIN [CO.1]	Total	Total	% Held
29 MAY 2023 - 29 MAY 2023 29 MAY 2023 - 29 MAY 2023	PWROOT PWROOT	MR LOW JUN LEE [DIR/CEO] MR LOW JUN LEE [SSH]	778 778	51,888 51,888	11.919 11.919	29 MAY 2023 - 29 MAY 2023 29 MAY 2023 - 29 MAY 2023	SUNWAY	MR EVAN CHEAH YEAN SHIN [SSH] PUAN SRI DATIN SERI (DR) SUSAN CHEAH SEOK CHENG [SSH]	500	3210939 3216263	64.81
29 MAY 2023 - 29 MAY 2023	PWROOT	DATO' WONG FUEI BOON [DIR/CEO]	-1,000	79,814	18.471	29 MAY 2023 - 29 MAY 2023	SUNWAY	TAN SRI DATO' SERI DR JEFFREY CHEAH FOOK LING AO	500	3216263	64.92
29 MAY 2023 - 29 MAY 2023	PWROOT	DATO' WONG FUEI BOON [SSH]	-1,000	79,814	18.471	29 MAY 2023 - 29 MAY 2023	SUNWAY	[DIR/CEO] TAN SRI DATO' SERI DR JEFFREY CHEAH FOOK LING AO [SSH]	500	3216263	64.92
29 MAY 2023 - 29 MAY 2023	PWROOT PWROOT	MR WONG TAK KEONG [DIR/CEO]	-1,000	45,074 45,074	10.431	25 MAY 2023 - 29 MAY 2023	SUNWAY-PA	MADAM SARENA CHEAH YEAN TIH [DIR/CEO]	19,600	706383	72.25
29 MAY 2023 - 29 MAY 2023 01 JUN 2023 - 01 JUN 2023	PWROOT-WA	MR WONG TAK KEONG [SSH] MR WONG TAK KEONG [DIR/CEO]	-1,000 265	4,373	10.431 17.963	25 MAY 2023 - 29 MAY 2023	SUNWAY-PA	TAN SRI DATO' SERI DR JEFFREY CHEAH FOOK LING AO	19,600	707212	72.33
30 MAY 2023 - 30 MAY 2023	PWROOT-WA	MR WONG TAK KEONG [DIR/CEO]	2,000	4,638	16.885	29 MAY 2023 - 29 MAY 2023	SWIFT	[DIR/CEO] DATO' HAJI MD YUSOFF @ MOHD YUSOFF BIN JAAFAR [DIR/	-1,800	325621	36.956
29 MAY 2023 - 29 MAY 2023	PWROOT-WA	DATO' HOW SAY SWEE [DIR/CEO]	1,000	2,824	9.584			CEO]			
29 MAY 2023 - 29 MAY 2023	PWROOT-WA	MR LOW JUN LEE [DIR/CEO]	778 14	6,305	21.396	29 MAY 2023 - 29 MAY 2023 29 MAY 2023 - 29 MAY 2023	SWIFT	DATO' HAJI MD YUSOFF @ MOHD YUSOFF BIN JAAFAR [SSH] MR LOO HOOI KEAT [DIR/CEO]	-1,800 -1,800	325621 325671	36.956 36.962
31 MAY 2023 - 31 MAY 2023 31 MAY 2023 - 31 MAY 2023	RCECAP	AMCORP GROUP BERHAD [SSH] CEMPAKA EMPAYAR SDN BHD [SSH]	14	428,953 428,953	58.532 58.532	29 MAY 2023 - 29 MAY 2023 29 MAY 2023 - 29 MAY 2023	SWIFT	MR LOO YONG HUI [SSH]	-1,800	325671	36.962
31 MAY 2023 - 31 MAY 2023	RCECAP	CLEAR GOAL SDN BHD [SSH]	14	428,953	58.532	29 MAY 2023 - 29 MAY 2023	SWIFT	PERSADA BINA SDN. BHD. [SSH]	-1,800	325621	36.956
31 MAY 2023 - 31 MAY 2023	RCECAP	TAN SRI AZMAN HASHIM [SSH]	14	430453	58.737	25 MAY 2023 - 29 MAY 2023	SWIFT	MR LOO HOOI KEAT [DIR/CEO]	1,423	349343	39.648
29 MAY 2023 - 29 MAY 2023	RCECAP	AMCORP GROUP BERHAD [SSH] CEMPAKA EMPAYAR SDN BHD [SSH]	151	428,939	58.53 58.53	25 MAY 2023 - 29 MAY 2023 30 MAY 2023 - 30 MAY 2023	SWIFT	MR LOO HOOI KEAT [SSH] MISS YEW YONG LING [DIR/CEO]	1,423	349343 125	39.648 0.025
29 MAY 2023 - 29 MAY 2023 29 MAY 2023 - 29 MAY 2023	RCECAP	CLEAR GOAL SDN BHD [SSH]	151	428,939 428,939	58.53	30 MAY 2023 - 30 MAY 2023	SYNERGY	MR MOK JUAN CHEK [DIR/CEO]	125	125	0.025
29 MAY 2023 - 29 MAY 2023	RCECAP	TAN SRI AZMAN HASHIM [SSH]	151	430,439	58.735	30 MAY 2023 - 30 MAY 2023	SYNERGY	MR TAN EU TAH [DIR/CEO]	-50,000	370000	74
30 MAY 2023 - 30 MAY 2023	RHBBANK	EMPLOYEES PROVIDENT FUND BOARD [SSH]	2,798	1,761,302	41.091	30 MAY 2023 - 30 MAY 2023	SYNERGY	MR TAN EU TAH [SSH]	-50,000	370000	74
29 MAY 2023 - 29 MAY 2023 26 MAY 2023 - 26 MAY 2023	RHBBANK	EMPLOYEES PROVIDENT FUND BOARD [SSH] EMPLOYEES PROVIDENT FUND BOARD [SSH]	-18	1,758,505 1,758,293	41.026	30 MAY 2023 - 30 MAY 2023 30 MAY 2023 - 30 MAY 2023	SYNERGY	MR TEH YEE LUEN [DIR/CEO] MR YONG KIM FUI [DIR/CEO]	-50,000 125	370000 125	0.025
25 MAY 2023 - 25 MAY 2023	RHBBANK	EMPLOYEES PROVIDENT FUND BOARD [SSH]	-200	1,758,311	41.021	30 MAY 2023 - 30 MAY 2023	SYNERGY	SYNERGY HOUSE FURNITURE HOLDINGS SDN BHD [SSH]	-50,000	370000	74
24 MAY 2023 - 24 MAY 2023	RHBBANK	EMPLOYEES PROVIDENT FUND BOARD [SSH]	1,939	1,758,511	41.026	30 MAY 2023 - 30 MAY 2023	SYNERGY	TEH YEE LUEN [SSH]	-50,000	370000	74
02 JUN 2023 - 02 JUN 2023	RHONEMA	DR LIM BAN KEONG [DIR/CEO]	20	86,272	38.998	30 MAY 2023 - 31 MAY 2023	TAANN	DATO WONG KUO HEA [DIR/CEO]	115	133219	30.244
02 JUN 2023 - 02 JUN 2023 31 MAY 2023 - 31 MAY 2023	RHONEMA RHONEMA	DR LIM BAN KEONG [SSH] DR LIM BAN KEONG [DIR/CEO]	20	86272 86252	38.998 38.989	30 MAY 2023 - 31 MAY 2023 30 MAY 2023 - 31 MAY 2023	TAANN	DATO WONG KUO HEA [SSH] DATUK AMAR ABDUL HAMED BIN HAJI SEPAWI [DIR/CEO]	115 115	129409 151056	29.379 34.294
31 MAY 2023 - 31 MAY 2023	RHONEMA	DR LIM BAN KEONG [DIR/CEO]	24	86252	38.989	30 MAY 2023 - 31 MAY 2023	TAANN	DATUK AMAR ABDUL HAMED BIN HAJI SEPAWI [SIN CEO]	115	151056	34.294
25 MAY 2023 - 25 MAY 2023	RL	DATO' WAN HASSAN BIN MOHD JAMIL [DIR/CEO]	-1,275	82,123	28.275	29 MAY 2023 - 29 MAY 2023	TAMBUN	MR TEH KIAK SENG [DIR/CEO]	1,350	218521	49.75
25 MAY 2023 - 25 MAY 2023	RL	DATO' WAN HASSAN BIN MOHD JAMIL [SSH]	-1,275	82,123	28.275	26 MAY 2023 - 26 MAY 2023	TAMBUN	MR TEH KIAK SENG [DIR/CEO]	2,000	217171	49.44
25 MAY 2023 - 25 MAY 2023 25 MAY 2023 - 25 MAY 2023	RL RL	ENCIK MAD HAIMI BIN ABU HASSAN [SSH] MR THIEN CHIET CHAI [DIR/CEO]	-965 310	77,836 93,400	26.799 32.158	26 MAY 2023 - 26 MAY 2023 30 MAY 2023 - 30 MAY 2023	TASHIN	MR FOONG KOK CHUIN [DIR/CEO] MR KOAY XING BOON [DIR/CEO]	1,500 3,700	2195 50796	6.02
25 MAY 2023 - 25 MAY 2023 25 MAY 2023 - 25 MAY 2023	RL	MR THIEN CHIET CHAI [DIR/CEO] MR THIEN CHIET CHAI [SSH]	310	93,400	32.158	30 MAY 2023 - 30 MAY 2023	TDEX	MR KOAY XING BOON [SSH]	3,700	50796	6.02
25 MAY 2023 - 25 MAY 2023	RL	RESERVOIR LINK HOLDINGS SDN BHD [SSH]	-965	75,210	25.895	01 JUN 2023 - 01 JUN 2023	TIMECOM	KUMPULAN WANG PERSARAAN (DIPERBADANKAN) ("KWAP")	-202	104459	5.682
31 MAY 2023 - 31 MAY 2023	SAPIND	MR KOH KOK HOOI [SSH]	1	6,420	8.821	30 MAY 2023 - 30 MAY 2023	TIMECOM	[SSH] EMPLOYEES PROVIDENT FUND BOARD [SSH]	-273	124785	6.787
30 MAY 2023 - 30 MAY 2023 30 MAY 2023 - 30 MAY 2023	SAPIND	MR KOH KOK HOOI [SSH] MR KU CHONG HONG [DIR/CEO]	19 546	6,419 1,156	0.19	31 MAY 2023 - 31 MAY 2023	TIMECOM	KUMPULAN WANG PERSARAAN (DIPERBADANKAN) ("KWAP")	-357	104661	5.693
29 MAY 2023 - 29 MAY 2023	SCIB	ENCIK NOOR AZRI BIN DATO' SRI NOOR AZERAI [DIR/CEO]	100	200	0.19	29 MAY 2023 - 29 MAY 2023	TIMECOM	[SSH] EMPLOYEES PROVIDENT FUND BOARD [SSH]	-46	125058	6.802
30 MAY 2023 - 01 JUN 2023	SDS	MR TAN KIM SENG [DIR/CEO]	350	105,282	25.702	30 MAY 2023 - 30 MAY 2023	TIMECOM	KUMPULAN WANG PERSARAAN (DIPERBADANKAN) ("KWAP")	-392	105017	5.712
30 MAY 2023 - 01 JUN 2023	SDS	MR TAN KIM SENG [SSH]	350	105,282	25.702	26 MAY 2023 - 26 MAY 2023	TIMECONA	[SSH]	2006	105104	6.004
01 JUN 2023 - 01 JUN 2023 31 MAY 2023 - 31 MAY 2023	SERNKOU SHANG	MR LOO ENG HUA [DIR/CEO] ABRDN ASIA LIMITED [SSH]	-33 -267	387 24,047	0.036 5.465	29 MAY 2023 - 29 MAY 2023	TIMECOM	EMPLOYEES PROVIDENT FUND BOARD [SSH] KUMPULAN WANG PERSARAAN (DIPERBADANKAN) ("KWAP")	2,996	125104 105409	6.804 5.733
31 MAY 2023 - 31 MAY 2023	SHANG	ABRON HOLDINGS LIMITED (FORMERLY KNOWN AS ABER-	-267	30,179	6.859			[SSH]			
04.141./.0000 04.141./.0000	011110	DEEN ASSET MANAGEMENT PLC) [SSH]	047	00.170	6.050	25 MAY 2023 - 25 MAY 2023 26 MAY 2023 - 26 MAY 2023	TIMECOM	EMPLOYEES PROVIDENT FUND BOARD [SSH] KUMPULAN WANG PERSARAAN (DIPERBADANKAN) ("KWAP")	-343	122109 105550	6.642 5.741
31 MAY 2023 - 31 MAY 2023 30 MAY 2023 - 30 MAY 2023	SHANG	ABRDN PLC [SSH] ABRDN ASIA LIMITED [SSH]	-267 -46	30,179 24,314	6.859 5.526	20 WAT 2023 - 20 WAT 2023	TIMECOM	[SSH]	-545	103330	3.741
30 MAY 2023 - 30 MAY 2023	SHANG	ABRDN HOLDINGS LIMITED (FORMERLY KNOWN AS ABER-	-46	30446	6.92	24 MAY 2023 - 24 MAY 2023	TIMECOM	EMPLOYEES PROVIDENT FUND BOARD [SSH]	1,012	121252	6.595
30 MAY 2023 - 30 MAY 2023	SHANG	DEEN ASSET MANAGEMENT PLC) [SSH] ABRON PLC [SSH]	-46	30446	6.92	30 MAY 2023 - 30 MAY 2023 29 MAY 2023 - 29 MAY 2023	TM	EMPLOYEE PROVIDENT FUND BOARD (EPF BOARD) [SSH] EMPLOYEE PROVIDENT FUND BOARD (EPF BOARD) [SSH]	-1,156 -870	620778 621935	16.242 16.273
29 MAY 2023 - 29 MAY 2023	SHANG	ABRON ASIA LIMITED [SSH]	-19	24360	5.536	26 MAY 2023 - 26 MAY 2023	TM	EMPLOYEE PROVIDENT FUND BOARD (EPF BOARD) [SSH]	-3,000	622805	16.295
29 MAY 2023 - 29 MAY 2023	SHANG	ABRDN HOLDINGS LIMITED (FORMERLY KNOWN AS ABER-	-19	30492	6.93	29 MAY 2023 - 29 MAY 2023	TM	KUMPULAN WANG PERSARAAN (DIPERBADANKAN) [SSH]	-543	418752	10.956
29 MAY 2023 - 29 MAY 2023	SHANG	DEEN ASSET MANAGEMENT PLC) [SSH] ABRDN PLC [SSH]	-19	30492	6.93	25 MAY 2023 - 25 MAY 2023 29 MAY 2023 - 29 MAY 2023	TM UEMS	EMPLOYEE PROVIDENT FUND BOARD (EPF BOARD) [SSH] URUSHARTA JAMAAH SDN BHD [SSH]	-571 -2,000	625805 317500	16.374 6.277
26 MAY 2023 - 26 MAY 2023	SHANG	ABRDN ASIA LIMITED [SSH]	-26	24378	5.541	26 MAY 2023 - 26 MAY 2023	UMW	EMPLOYEES PROVIDENT FUND BOARD [SSH]	-338	107541	9.205
26 MAY 2023 - 26 MAY 2023	SHANG	ABRDN HOLDINGS LIMITED (FORMERLY KNOWN AS ABER- DEEN ASSET MANAGEMENT PLC) [SSH]	-26	30510	6.934	25 MAY 2023 - 25 MAY 2023	UMW	EMPLOYEES PROVIDENT FUND BOARD [SSH]	81	107879	9.234
26 MAY 2023 - 26 MAY 2023	SHANG	ABRDN PLC [SSH]	-26	30510	6.934	24 MAY 2023 - 24 MAY 2023	UMW	EMPLOYEES PROVIDENT FUND BOARD [SSH]	134	107799	9.227
25 MAY 2023 - 25 MAY 2023	SHANG	ABRDN ASIA LIMITED [SSH]	-71	24404	5.546	30 MAY 2023 - 30 MAY 2023 29 MAY 2023 - 29 MAY 2023	UTDPLT	EMPLOYEES PROVIDENT FUND BOARD [SSH] EMPLOYEES PROVIDENT FUND BOARD [SSH]	-53 -99	35862 35915	8.646 8.659
25 MAY 2023 - 25 MAY 2023	SHANG	ABRDN HOLDINGS LIMITED (FORMERLY KNOWN AS ABER- DEEN ASSET MANAGEMENT PLC) [SSH]	-71	30536	6.94	26 MAY 2023 - 26 MAY 2023	UTDPLT	EMPLOYEES PROVIDENT FUND BOARD [SSH]	34	36014	8.682
25 MAY 2023 - 25 MAY 2023	SHANG	ABRDN PLC [SSH]	-71	30536	6.94	25 MAY 2023 - 25 MAY 2023	UTDPLT	EMPLOYEES PROVIDENT FUND BOARD [SSH]	50	35980	8.674
26 MAY 2023 - 26 MAY 2023	SIME	EMPLOYEES PROVIDENT FUND BOARD [SSH]	656	931081	13.661	24 MAY 2023 - 24 MAY 2023	UTDPLT	EMPLOYEES PROVIDENT FUND BOARD [SSH]	-20	35930	8.662
24 MAY 2023 - 24 MAY 2023	SIME	EMPLOYEES PROVIDENT FUND BOARD [SSH]	1,607	930425	13.651	30 MAY 2023 - 30 MAY 2023 29 MAY 2023 - 29 MAY 2023	UWC	EMPLOYEES PROVIDENT FUND BOARD [SSH] EMPLOYEES PROVIDENT FUND BOARD [SSH]	28 476	75725 75697	6.874
29 MAY 2023 - 29 MAY 2023 26 MAY 2023 - 26 MAY 2023	SIMEPLT	EMPLOYEES PROVIDENT FUND BOARD [SSH] EMPLOYEES PROVIDENT FUND BOARD [SSH]	900	1005750 1005723	14.543	26 MAY 2023 - 26 MAY 2023	VIS	LEE CHONG LENG [DIR/CEO]	2,906	8717	3.317
25 MAY 2023 - 25 MAY 2023	SIMEPLT	EMPLOYEES PROVIDENT FUND BOARD [SSH]	20	1004823	14.53	26 MAY 2023 - 26 MAY 2023	VIS	MADAM ONG HUI PENG [DIR/CEO]	3,050	9149	3.481
26 MAY 2023 - 26 MAY 2023	SIMEPLT	KUMPULAN WANG PERSARAAN (DIPERBADANKAN) [SSH]	-100	461214	6.669	26 MAY 2023 - 26 MAY 2023	VIS	MR CHOY NGEE HOE [DIR/CEO]	23,655	70966	27.004
26 MAY 2023 - 26 MAY 2023 25 MAY 2023 - 25 MAY 2023	SIMEPROP	EMPLOYEES PROVIDENT FUND BOARD [SSH]	1,200 1,892	584479 583279	8.595 8.577	26 MAY 2023 - 26 MAY 2023 26 MAY 2023 - 26 MAY 2023	VIS	MR CHOY NGEE HOE [SSH] KUMPULAN WANG PERSARAAAN [SSH]	23,655	70966 345687	9.009
25 MAY 2023 - 25 MAY 2023 30 MAY 2023 - 30 MAY 2023	SKPRES	EMPLOYEES PROVIDENT FUND BOARD [SSH] EMPLOYEES PROVIDENT FUND BOARD [SSH]	1,892	116701	7.47	24 MAY 2023 - 24 MAY 2023	VS	EMPLOYEES PROVIDENT FUND BOARD [SSH]	172	249403	6.5
25 MAY 2023 - 25 MAY 2023	SKPRES	EMPLOYEES PROVIDENT FUND BOARD [SSH]	68	116528	7.458	29 MAY 2023 - 29 MAY 2023	VSTECS	VSTECS HOLDINGS (SINGAPORE) LIMITED [SSH]	13	155892	43.722
24 MAY 2023 - 24 MAY 2023	SKPRES	EMPLOYEES PROVIDENT FUND BOARD [SSH]	473	116460	7.454	29 MAY 2023 - 29 MAY 2023	VSTECS	VSTECS HOLDINGS LIMITED [SSH]	13	155892	43.722
30 MAY 2023 - 30 MAY 2023	SRIDGE	DATO, KHOO AIK CHOII [22H]	-10 -10	10818	5.319	25 MAY 2023 - 25 MAY 2023 25 MAY 2023 - 25 MAY 2023	VSTECS	VSTECS HOLDINGS (SINGAPORE) LIMITED [SSH] VSTECS HOLDINGS LIMITED [SSH]	75 75	155879 155879	43.718
30 MAY 2023 - 30 MAY 2023 30 MAY 2023 - 01 JUN 2023	SRIDGE	DATO' KHOO YIK CHOU [SSH] 483A BAY STREET HOLDINGS MANAGEMENT LIMITED [SSH]	-10 -158	10818 11522	5.319	31 MAY 2023 - 31 MAY 2023	WELLS	PUAN FAZIDAH BT ZAKARIA [DIR/CEO]	-100	380	0.053
30 MAY 2023 - 01 JUN 2023	SUCCESS	483A BAY STREET HOLDINGS MANAGEMENT LLC [SSH]	-158	11522	5.023	24 MAY 2023 - 31 MAY 2023	WIDAD	TAN SRI MUHAMMAD IKMAL OPAT BIN ABDULLAH [SSH]	-7,783	1239911	42.732
30 MAY 2023 - 01 JUN 2023	SUCCESS	ABIGAIL P. JOHNSON [SSH]	-158	11522	5.023	30 MAY 2023 - 30 MAY 2023	WIDAD	TAN SRI MUHAMMAD IKMAL OPAT BIN ABDULLAH [SSH]	8,943	1247694	43.001
30 MAY 2023 - 01 JUN 2023	SUCCESS	BLUEJAY LUX 1 S.A R.L. [SSH]	-158	11522	5.023	29 MAY 2023 - 29 MAY 2023 26 MAY 2023 - 26 MAY 2023	WIDAD	TAN SRI MUHAMMAD IKMAL OPAT BIN ABDULLAH [SSH] TAN SRI MUHAMMAD IKMAL OPAT BIN ABDULLAH [SSH]	-5,500 9,195	1238751 1244251	42.754 42.943
30 MAY 2023 - 01 JUN 2023 30 MAY 2023 - 01 JUN 2023	SUCCESS	FIDELITY INVESTMENTS CANADA ULC [SSH] FIDELITY MANAGEMENT & RESEARCH COMPANY LLC [SSH]	-158 -158	11522 11522	5.023	31 MAY 2023 - 31 MAY 2023	WILLOW	MR WONG AH CHIEW [DIR/CEO]	100	275417	56.812
30 MAY 2023 - 01 JUN 2023	SUCCESS	FIL FINANCIAL SERVICES HOLDINGS LIMITED [SSH]	-158	11522	5.023	31 MAY 2023 - 31 MAY 2023	WILLOW	MR WONG AH CHIEW [SSH]	100	275417	56.812
30 MAY 2023 - 01 JUN 2023	SUCCESS	FIL LIMITED [SSH]	-158	11522	5.023	29 MAY 2023 - 29 MAY 2023	WILLOW	MR WONG AH CHIEW [DIR/CEO]	100	275317	56.791
30 MAY 2023 - 01 JUN 2023 30 MAY 2023 - 01 JUN 2023	SUCCESS	FMR LLC [SSH] PANDANUS ASSOCIATES INC. [SSH]	-158 -158	11522 11522	5.023 5.023	29 MAY 2023 - 29 MAY 2023 02 JUN 2023 - 02 JUN 2023	WILLOW	MR WONG AH CHIEW [SSH] DATO' SERI MUN WENG SUM [DIR/CEO]	100	275317 7113	56.791 17.782
26 MAY 2023 - 01 JUN 2023 26 MAY 2023 - 29 MAY 2023	SUCCESS	PANDANUS ASSOCIATES INC. [SSH] 483A BAY STREET HOLDINGS MANAGEMENT LIMITED [SSH]	-158 -173	11680	5.023	02 JUN 2023 - 02 JUN 2023	WOODLAN	DATO' SERI MUN WENG SUM [DIR/CEU] DATO' SERI MUN WENG SUM [SSH]	2	7113	17.782
26 MAY 2023 - 29 MAY 2023	SUCCESS	483A BAY STREET HOLDINGS MANAGEMENT LLC [SSH]	-173	11680	5.092	25 MAY 2023 - 25 MAY 2023	WPRTS	EMPLOYEES PROVIDENT FUND BOARD [SSH]	-57	311539	9.136
26 MAY 2023 - 29 MAY 2023	SUCCESS	ABIGAIL P. JOHNSON [SSH]	-173	11680	5.092	24 MAY 2023 - 24 MAY 2023	WPRTS	EMPLOYEES PROVIDENT FUND BOARD [SSH]	-756	311596	9.138
26 MAY 2023 - 29 MAY 2023	SUCCESS	BLUEJAY LUX 1 S.A R.L. [SSH]	-173 -173	11680 11680	5.092	25 MAY 2023 - 25 MAY 2023 29 MAY 2023 - 29 MAY 2023	WTK XINHWA	MR LIM HONG HIN [DIR/CEO] MR NG AIK CHUAN [DIR/CEO]	100	500 141700	0.107 55.43
26 MAY 2023 - 29 MAY 2023 26 MAY 2023 - 29 MAY 2023	SUCCESS	FIDELITY INVESTMENTS CANADA ULC [SSH] FIDELITY MANAGEMENT & RESEARCH COMPANY LLC [SSH]	-173 -173	11680 11680	5.092	29 MAY 2023 - 29 MAY 2023 29 MAY 2023 - 29 MAY 2023	XINHWA	MISS TEO SIOK KEE [DIR/CEO]	60	60	0.05
26 MAY 2023 - 29 MAY 2023	SUCCESS	FIL FINANCIAL SERVICES HOLDINGS LIMITED [SSH]	-173	11680	5.092	29 MAY 2023 - 29 MAY 2023	XINHWA	MISS TEO SIOK KEE [DIR/CEO]	120	120	0.05
26 MAY 2023 - 29 MAY 2023	SUCCESS	FIL LIMITED [SSH]	-173	11680	5.092	30 MAY 2023 - 30 MAY 2023	YINSON	EMPLOYEES PROVIDENT FUND BOARD [SSH]	-2,526	486224	16.728
26 MAY 2023 - 29 MAY 2023 26 MAY 2023 - 29 MAY 2023	SUCCESS	FMR LLC [SSH]	-173 -173	11680	5.092	26 MAY 2023 - 26 MAY 2023 24 MAY 2023 - 24 MAY 2023	YINSON	EMPLOYEES PROVIDENT FUND BOARD [SSH] EMPLOYEES PROVIDENT FUND BOARD [SSH]	1,538 245	488750 487212	16.815 16.762
26 MAY 2023 - 29 MAY 2023 01 JUN 2023 - 01 JUN 2023	SUCCESS	PANDANUS ASSOCIATES INC. [SSH] MR KONG CHIONG UNG [DIR/CEO]	-173 25	11680 67316	28.775	29 MAY 2023 - 29 MAY 2023	YONGTAI	DATO' LEONG SIR LEY [DIR/CEO]	1,500	91500	24.199
01 JUN 2023 - 01 JUN 2023	SUNMOW	MR KONG CHIONG UNG [SSH]	25	67316	28.775	29 MAY 2023 - 29 MAY 2023	YONGTAI	DATO' LEONG SIR LEY [SSH]	1,500	91500	24.199
30 MAY 2023 - 30 MAY 2023	SUNREIT	EMPLOYEES PROVIDENT FUND BOARD [SSH]	34	521881	15.24	29 MAY 2023 - 29 MAY 2023	YONGTAI	DOMAIN CAPITAL SDN BHD [SSH]	1,500	91500	24.199
29 MAY 2023 - 29 MAY 2023 26 MAY 2023 - 26 MAY 2023	SUNREIT	EMPLOYEES PROVIDENT FUND BOARD [SSH] EMPLOYEES PROVIDENT FUND BOARD [SSH]	40 115	521847 521807	15.24	29 MAY 2023 - 29 MAY 2023 26 MAY 2023 - 26 MAY 2023	YTLPOWR YTLPOWR	EMPLOYEES PROVIDENT FUND BOARD [SSH] EMPLOYEES PROVIDENT FUND BOARD [SSH]	-5,313 -7,588	406417 411729	5.016 5.082
25 MAY 2023 - 26 MAY 2023 25 MAY 2023 - 25 MAY 2023	SUNREIT	EMPLOYEES PROVIDENT FUND BOARD [SSH] EMPLOYEES PROVIDENT FUND BOARD [SSH]	90	521807	15.23 15.23	25 MAY 2023 - 25 MAY 2023	YTLPOWR	EMPLOYEES PROVIDENT FUND BOARD [SSH]	502	411729	5.082
29 MAY 2023 - 29 MAY 2023	SUNWAY	MADAM SARENA CHEAH YEAN TIH [DIR/CEO]	500	3212010	64.83	24 MAY 2023 - 24 MAY 2023	YTLPOWR	EMPLOYEES PROVIDENT FUND BOARD [SSH]	300	418815	5.169
29 MAY 2023 - 29 MAY 2023	SUNWAY	MADAM SARENA CHEAH YEAN TIH [SSH]	500	3212010	64.83						
29 MAY 2023 - 29 MAY 2023	SUNWAY	MR ADRIAN CHEAH YEAN SUN [SSH]	500	3206683	64.72						





Pursuant to paragraph 19.05 of the Rules, **Boustead Holdings Berhad (BSTEAD)** wishes to announce that the Offeror has dealt in the BHB Shares, details as follows:

Date of transaction	Name	Nature of transaction	Quantity (No. of shares)	Transacted price* (RM)
07/06/2023	Lembaga Tabung Angkatan Tentera (LTAT)	Acquisition from the open market	2,848,100	0.855
		Total	2,848,100	

^{*}Excludes brokerage fees and other incidental costs



The Board of Directors of Bursa Malaysia Berhad (BURSA) wishes to announce the following: -

- 1. Bursa Malaysia RAM Capital Sdn Bhd (formerly known as BM RAM Capital Sdn Bhd) (BR Capital) was incorporated on 27 December 2022, with Bursa Malaysia holding a 51% equity interest and RAM Holdings Berhad (RAM) holding the remaining 49% equity interest and will be the vehicle to operate the debt fundraising platform as previously announced.
- 2. Pursuant to the terms and conditions of the Shareholders Agreement dated 22 December 2022 entered into between Bursa Malaysia and RAM, BR Capital is to obtain the relevant operating licences from the Securities Commission Malaysia to commence its business operations.
- 3. BR Capital had on 2 June 2023 received the approval-in-principle from the SC in relation to the Company's application under the SC Guidelines on Recognized Markets to manage and operate the debt fundraising platform.

Further announcements will be made upon any material developments in regard to this matter.



CapitaLand Malaysia REIT Management Sdn. Bhd. (CLMT), as manager of CapitaLand Malaysia Trust, wishes to announce the following changes to the Board, Nominating and Remuneration Committee and Executive Committee with effect from 5 June 2023:

(a) Appointment of Ms Goh Gek Hiang (Wu YuXian) (also known as Patricia Goh) as a Non-Executive Non-Independent Director and a member of the Executive Committee of CMRM. Ms Patricia Goh is the Chief Executive Officer, South-East Asia Investment of CapitaLand Investment Limited. She joined CLI in March 2022. She has been playing a key role in building the Southeast Asia investment platform and has launched an Asia-focused dominant self-storage platform and set up strategic partnerships to establish a CapitaLand SEA Logistics Fund. Prior to this role, Ms Patricia Goh was the Head, Group Investment at Frasers Property Limited, where she helped formulate corporate and investment strategies including for e.g., the formation and scaling up of the Group's industrial & logistics multinational platform to S\$7.5B, propelling Frasers Singapore to top 2 largest suburban retail player in Singapore with the acquisition of S\$3.2B suburban retail portfolio, led merger of Frasers Logistics Trust and Frasers Commercial Trust to form Frasers Logistics &



Commercial Trust which became top 10 largest S-REIT by market capitalisation and completed Singapore office S\$450M recap deal with a pension fund. Prior to Frasers Property, Ms Patricia Goh was with Ascendas Fund Management Ltd (the manager of Ascendas REIT) holding a dual role as Managing Director & Investment Head and Revenue Management Head where she led the teams in delivering investment, asset enhancement initiatives (AEIs) & revenue targets for portfolio of more than 100 business space properties. Ms Patricia Goh brings along with her over 17 years of direct investment, mergers & acquisitions, asset management and leasing experience across multiple asset classes and geographies and has executed more than S\$16B worth of transactions over the years.

(b) Resignation of Mr Yap Neng Tong (also known as Jonathan Yap) as a Non-Executive Non-Independent Director and cessation as Chairman of the Executive Committee and a member of the Nominating and Remuneration Committee of CMRM.

Mr Jonathan Yap has tendered his resignation as a Non-Executive Non-Independent Director of the Company due to his other commitments and responsibilities in assuming his role as the Chief Executive Officer of CapitaLand Development, the development arm of CapitaLand Group. Following his resignation, Mr Jonathan Yap will relinquish his position as the Chairman of the Executive Committee and a Member of the Nominating and Remuneration Committee of CMRM. Meanwhile, Mr Lim Cho Pin Andrew Geoffrey will be re-designated as Chairman of the Executive Committee and be appointed as a Member of Nominating and Remuneration Committee. The Chairman and Directors of CMRM would like to extend their thanks and appreciation to Mr Jonathan Yap for his contributions to the Company.

Following the aforesaid changes, the Board of Directors, Nominating and Remuneration Committee and Executive Committee of the Company will comprise the following members with effect from 5 June 2023:

Board of Directors

Mr Lui Chong Chee, Chairman and Non-Executive Independent Director Mr Foo Wei Hoong, Non-Executive Independent Director Mr Tan Boon Peng, Non-Executive Independent Director En Mohd Yusof Bin Hussian, Non-Executive Independent Director Ms Tan Ming-Li, Non-Executive Independent Director Mr Lim Cho Pin Andrew Geoffrey, Non-Executive Non-Independent Director

Ms Goh Gek Hiang (Wu YuXian), Non-Executive Non-Independent Director

Mr Tan Choon Siang, Executive Non-Independent Director and Chief Executive Officer

Nominating and Remuneration Committee

Mr Tan Boon Peng (Chairman)

Mr Lui Chong Chee (Member)

Mr Lim Cho Pin Andrew Geoffrey (Member)

Executive Committee

Mr Lim Cho Pin Andrew Geoffrey (Chairman) Ms Goh Gek Hiang (Wu YuXian) (Member) Mr Tan Choon Siang (Member)

The detailed template announcements pursuant to Paragraph 9.19 of the Main Market Listing Requirements of Bursa Malaysia Securities Berhad, in relation to the above changes, are being released separately to Bursa Malaysia.





HSS Engineers Berhad (HSSEB) wishes to announce that on 6 June 2023, HSS Integrated Sdn Bhd, an associate of HEB has accepted a Letter of Award from China State Construction Engineering (M) Sdn Bhd for the provision of professional engineering design and consultation services in respect of the Proposed Data Centre at Cyberjaya

for Infinaxis Data Centre Sdn Bhd. The Client is a subsidiary of China State Construction Engineering Corporation.

Information on the Services

Estimated Services Value : RM 8,931,560.00

: 15 May 2023 Commencement

Estimated Completion Date: 31 March 2025 (subject to

notification by the Client)

The Services conducted by HSSI shall include but not limited to the preparation of preliminary and detailed engineering design. Pursuant to the exclusive teaming arrangement between HSSI and HSS Engineering Sdn Bhd, a wholly owned subsidiary of HEB, HSSI and HSSE will be



collaborating exclusively to execute and complete the Services.

Financial Effects

The Services are expected to contribute positively to the revenue, earnings and net assets of HEB Group for financial years ending 31 December 2023 to 31 December 2025. The Services will not have any impact on the share capital and/or shareholding structure of HEB. The Services are expected to be funded via internally generated funds and/ or external borrowings.





The Board of Directors of Leong Hup **International Berhad** (LHI) is pleased to announce that all the resolutions set out in the Notice of the

9th Annual General Meeting dated

28 April 2023 were duly passed by way of poll at the 9th AGM of the Company. The results of the poll were verified by Asia Securities Sdn Berhad, the Independent Scrutineers appointed by the Company.



The Board of Directors of MI Technovation Berhad (MI) is pleased to announce that all the resolutions as set out in

the Notice of 6th Annual General Meeting of the Company were duly passed by the shareholders of the Company at its 6th AGM duly held on 6 June 2023. All the resolutions were voted by poll and the results of the poll were validated by Messrs Commercial Quest Sdn. Bhd., the independent scrutineer appointed by the Company.



The Board of Directors of **Southern Score Builders** Berhad (SSBB) is pleased to announce that the Company


had on 1 June 2023, entered into a Memorandum of Understanding with MCC Overseas (M) Sdn. Bhd. (MCC) and Guangdong Bright Dream Robotics Co. Ltd. (GBDR) to form a partnership to implement and develop robotic construction technologies in Malaysia. SSBB, MCC and GBDR are hereinafter referred to as Parties.

INFORMATION ON MCC

MCC is a company duly registered under the laws of Malaysia and having its business address at Level B3, Block E6, Empire Damansara, No 2, Jalan PJU 8/8A, Damansara Perdana, 47820 Petaling Jaya, Selangor. Incorporated on 7 May 1992, MCC is principally involved in construction and property development.



GBDR is a company duly registered under the laws



of the People's Republic of China and having its business address at No.1, Country Garden Road, Country Garden Center, Shunde District, Foshan, Guangdong Province, 528312, China. Incorporated on 17 July 2018. GBDR is mainly involved in the provision of total solutions for robotic construction technologies.

SALIENT TERMS OF THE MOU

The MOU is not legally binding and the Parties shall further negotiate on the commercial terms and finalise the definitive agreement for the formation of the partnership. The salient terms of the MOU are as follows: 4.1 The Parties agree to form a partnership to implement and develop robotic construction technologies to construct 5,000 units of houses in Malaysia.

The respective roles and responsibilities of each party are set out as follows:

MCC (i) to provide overall project design and construction management; (ii) to liaise with relevant authorities such as Construction Industry Development Board (CIDB), Jabatan Keselamatan dan Kesihatan Pekerjaan (JKKP) etc for the utilization of robotic construction technologies in Malaysia; (iii) to provide suitable construction site for research and testing the suitability of the identified construction robot in Malaysia; (iv) to assist GBDR in setting up training centre, assembly plant and Sales, Services and Spare Parts (3S) centre in Malaysia.

SSBB (i) to identify the suitable project to implement robotic construction technologies; (ii) to assist in local procurement supply chain; (iii) to assist in promoting robotic construction technologies to local market.

GBDR (i) to provide the suitable solution to implement robotic construction technologies; (ii) to provide training and technical support; (iii) to provide the identified construction robot for research and testing at site.

Termination: Any party may at any time by notice to the other party terminate this MOU, whereupon all rights and obligations (if any) of the parties herein shall cease. A party shall not incur or suffer any liability to the other party for such termination.

Disclaimer:

liability for damages resulting from or arising out of the use of such information. Whilst every effort is made to ensure accuracy, the information presented has been simplified for your reading pleasure. Readers are advised to read the original and complete filings on the Bursa Malaysia website at https://www.bursamalaysia.com/market_information/announcements/company_announcement



Learn how to identify Hot Stocks using Technical Analysis (TA) and Fundamental Analysis (FA)





CAREER WITH US



ShareInvestor is a technology based company with a focus on Internet media and we have operations in Malaysia, Singapore and Thailand.

We are the market leader in providing a combination of market data, analysis and news on various platforms to traders and investors.

Our websites include <u>www.shareinvestor.com</u> and <u>www.bursastation.com</u>. More information about our products and services can be found at <u>www.shareinvestorholdings.com</u>

We're looking for Drupal Developers who will be in charge of front-end development and backend/module development. This role requires expertise in PHP, HTML, CSS, JS, and an eye for design aesthetics. The candidates should be familiar and have a passion working with content management systems.

Interested candidates are encouraged to apply with full resume, present and expected salary and a recent photograph.

Please send these to hr.my@shareinvestor.com for processing. ShareInvestor regrets that only shortlisted candidates shall be notified.

Drupal Developers (2 vacancies)

Job Responsibilities:

- Active participation in all UI / UX decisions
- Contribute actively to the continuous development and maintenance of development projects
- Enhance Drupal development quality
- Provide solutions to issues and suggestions for improvements.
- Designing and implementing new features to the system
- Ensuring optimal performance

Required Skills:

- At least 3 years of Drupal Theming and Front-End Development experience
- Proficient in PHP, HTML5/XHTML, CSS, Javascript, jQuery, AJAX, XML, Json
- Good Diploma/Degree in Computer Science/Computer Engineering.
- Experience working with Drupal's main modules, such as CTools, Views, Rules, Webform, and so on
- Ability to create custom Drupal modules
- Strong troubleshooting skills to fix bugs

Benefits:

- Career & growth opportunities
- Interesting projects
- Medical Insurance
- Incentives

Ruby on Rails Developer (1 vacancy)

Job Responsibilities:

- Develop quality web-based software modules on schedule with a focus on Ruby and Ruby on Rails applications.
- Explore and utilize the latest web-based technologies.
- Document design specifications, logic concepts and module description.
- Maintain and enhance existing web-based applications.

Required Skills:

- Experience in web-based programming/scripting is essential. Candidate
 must be able to explain clearly technical aspects of his/her past experiences
 and projects.
- Passion for programming and desire to learn new languages like Go.
- Good Diploma/Degree in Computer Science/Computer Engineering.
- Able to work well in a team and be able to follow documentation and coding standards.
- Knowledge in any of the following would be an added advantage
 - Ruby and Ruby on Rails Framework
 - Javascript and jQuery library
 - Go
 - Perl

Application Developer (C++/STL) (1 vacancy)

Job Responsibilities

- Deliver quality software modules on schedule.
- Document design specifications, conceptions, module description.
- Maintain and enhance existing applications.

Required Skills:

- Passion for programming and desire to learn.
- Good Diploma/Degree in Computer Science/Computer Engineering.
- Skills in C++ is essential.
- Experience with Visual Studio, networking stack and Golang would be an advantage.
- Proactive, resourceful and self-motivated with strong analytical skills.
- Good interpersonal, written and communication skills.
- Able to work with little supervision.

Junior **Market** Data Support **Specialist** As a Junior Market Data Support Specialist, you will be involved in reviewing, analysing and collecting accurate and timely financial information on listed companies for our market data information services.

Job Responsibilities

- Collect, compute and analyse relevant financial data of listed companies, organise and present them on the company portal, in timely manner, for the consumption by our subscribers and our corporate clients
- Capture corporate events / actions and translate them to adjustments of impacted financial data
- Research, evaluate, propose new solutions or recommendations for adhoc project requirements that are related to the financial data or the financial fundamentals of listed companies
- Provide support to users' queries related to financial information displayed on our platforms
- Perform any other duties assigned from time to time, including rare occasions of working during weekends

Required Skills

- Minimum academic qualification: Diploma in any finance-related discipline
- Knowledge of basic accounting and financial terms is required
- Flair for data precision / accuracy / quality / thoroughness plus strict adherence to structured data process and timeline is a must
- Proficient in Microsoft Excel
- Team player with pleasant personality
- Proficient in English, oral and written.

Fresh graduates are welcome to apply.