A Weekly e-Publication by SHAREINVESTOR.com

ISSUE

161
FRIDAY
16 JUNE
2023



SCOUTLINES PLANS TO WIDEN SOPHISTICATED INVESTOR BASE

(page 36)

Welcome to INVESTFAIR Virtual Booth

(page 5)

INVESTFAIR Post Event Coverage

(page 22-37)

Answering without disclosing - MSWG

(page 42-44)

- ∩4 LEADERBOARD
- **06 SHARIAH HOT STOCKS**
- **07 COMPANY SPOTLIGHT**
- O8 SHARIAH MOMENTUM UP STOCKS
- 10 NON SHARIAH HOT STOCKS
- 12 UP TRENDING STOCKS

- 14 VALUE STOCKS
- 16 GROWTH STOCKS
- 18 DIVIDEND STOCKS
- 19 BROKERS' CALL
- 20 LONG COMPANIES
- 22 INVESTFAIR POST EVENT COVERAGE

- 38 MARKET SENTIMENTS
- 41 REGIONAL MARKETS
- 42 FROM THE OBSERVER
- 45 INSIDER ACTIVITY
- **48 INVESTOR RELATIONS**
- 54 CAREERS AT SHAREINVESTOR



INVESTOR PLATFORMS

Director Darren Chong

darren.chong@shareinvestor.com

Business Development Manager Jay Cheong

jay.cheong.@shareinvestor.com

Senior Executive Daniel Wong

daniel.wong@shareinvestor.com

Executive

Farah Azwani

farah.azwani@shareinvestor.com

Executive

Tan Yong Sheng

yongsheng.tan@shareinvestor.com

ADMIN & OPERATIONS

Senior Executive

Watie Nordin

watie.nordin@shareinvestor.com

Executive

Silas Emmanuel Joseph

silas.joseph@shareinvestor.com

INVESTOR RELATIONS

Group Managing Director & Publisher Edward Stanislaus

edward@shareinvestor.com

Director

Elizabeth Tan

elizabeth.tan@shareinvestor.com

Senior Manager

Letticia Wong

letticia.wong@shareinvestor.com

PROCESS AUTOMATION & DATA ANALYTICS

Data Analyst

Nickson Aw

SHAREINVESTOR HOLDINGS **BOARD OF DIRECTORS**

Chairman | Patrick Daniel **Group CEO** | Christopher Lee **Group COO** | Lim Dau Hee

Group CFO Teo Siew May Shanison Lin **Group MD**



GIVE A MAN A FISH AND YOU FEED HIM FOR A DAY; TEACH A MAN TO FISH AND YOU FEED HIM FOR A LIFETIME



ShareInvestor Malaysia Sdn. Bhd.

(200001023956) (526564-M)

Unit No. DF2-07-03A. Level 7,

Persoft Tower, 6B Persiaran Tropicana, 47410 Petaling Jaya, Selangor Darul Ehsan.

Hotline: 603 7803 1791 Mobile : 011 6343 8939

Website: www.ShareInvestor.com.my

www.ShareInvestorHoldings.com

www.Facebook.com/ShareInvestorMalaysia

ADVERTISEMENT ENQUIRY

bulthaup takes care of the details so that you can enjoy a harmonious environment.



XTRA

The Gardens Mall, Mid Valley City xtrafurniture.com/bulthaup fb.com/bulthaupmalaysia





PURNELL



Purnell Asia

Tel.: +65.9817.3378

Email: sales.sg@purnellwatches.com

@ Purnell_Official

www.purnellwatches.com





www.shareinvestor.com - market data at your fingertips



ShareInvestor WebPro (www.shareinvestor.com/my) Prices > Stock Prices > Bursa > click Stocks tab

- 1. mouse over Ranking > select Top Active > all Shariah stocks are denoted with an [S] > mouse over Column Layout > select Edit Customs > select Name > select Volume > select Last Done Price > Mouse Over Column Layout > select Custom
- 2. mouse over Ranking > select Top Turnover > all Shariah stocks are denoted with an [S] > mouse over Column Layout > select Edit Customs > select Name > select Last Done Price > select Value > Mouse Over Column Layout > select Custom
- 3. mouse over Ranking > select Top Gainers (Over 5 Trading Days) > mouse over Column Layout > select Edit Customs > select Name > select Last Done Price > select 5 Days Change > select 5 Days % Change > Mouse Over Column Layout > select Custom
- 4. mouse over Ranking > select Top Losers (Over 5 Trading
- 5. mouse over Ranking > select Top % Gainers (Over 5 Trading Days)
- 6. mouse over Ranking > select Top % Losers (Over 5 Trading

Shariah Top Actives (as at Yesterday)

Name	Price (RM)	Volume
BORNOIL [S]	0.015	2,239,136.000
SCIB [S]	0.420	1,754,285.000
CLASSITA [S]	0.100	1,187,675.000
MYEG [S]	0.835	1,013,491.000
TWL [S]	0.030	784,507.000
DNEX [S]	0.520	745,611.000
KOMARK [S]	0.080	420,685.000
TANCO [S]	0.500	406,567.000
NICE [S]	0.155	392,794.000
WIDAD [S]	0.420	363,244.000

Shariah Top Turnover (as at Yesterday)

Name	Price (RM)	Value (RM)
MYEG [S]	0.835	87,553,476
SCIB [S]	0.420	70,685,908
PCHEM [S]	6.250	56,593,997
TENAGA [S]	9.110	50,766,653
DNEX [S]	0.520	38,700,609
WPRTS [S]	3.770	33,901,118
APB [S]	2.690	32,632,897
MISC [S]	7.200	32,608,818
INARI [S]	2.730	29,127,349
TOPGLOV [S]	1.090	23,324,992

Top Gainers (over 5 Trading days as at Yesterday)

Name	Price (RM)	Change (RM)
MPI	28.300	+1.380
APB	2.690	+0.900
RAPID	20.880	+0.880
HEIM	27.100	+0.580
PETGAS	17.000	+0.500
PERTAMA	3.270	+0.490
F&N	25.440	+0.440
BKAWAN	20.720	+0.400
UWC	3.340	+0.320
CHINHIN	4.520	+0.300

Top % Gainers (over 5 Trading days as at Yesterday)

Name	Price (RM)	Change (%)
APB	2.690	+50.28
SCIB	0.420	+50.00
TALAMT	0.015	+50.00
BPLANT	0.860	+34.38
PJBUMI	0.780	+33.33
TECHNAX	0.020	+33.33
DESTINI	0.110	+29.41
RENEUCO	0.250	+28.21
NIHSIN	0.120	+26.32
EATECH	0.200	+25.00

Top Losers (over 5 Trading days as at Yesterday)

Name	Price (RM)	Change (RM)
CARZO	0.300	-0.300
SHANG	2.430	-0.270
ALLIANZ	14.360	-0.240
HLBANK	18.600	-0.220
AHEALTH	2.390	-0.180
PCHEM	6.250	-0.170
PMBTECH	3.700	-0.130
DLADY	24.460	-0.120
LYSAGHT	1.880	-0.120
NYLEX	0.430	-0.115

Top % Losers (over 5 Trading days as at Yesterday)

is a second (or or or realing days as at resterday)						
Name	Price (RM)	Change (%)				
CARZO	0.300	-50.00				
FINTEC	0.005	-50.00				
PHB	0.005	-50.00				
SANICHI	0.015	-25.00				
TWL	0.030	-25.00				
JETSON	0.275	-23.61				
NYLEX	0.430	-21.10				
ALRICH	0.025	-16.67				
ETH	0.150	-16.67				
MQTECH	0.030	-14.29				

Disclaimer: The information on this page is provided as a service to readers. It does not constitute financial advice and/or any investment recommendations. Past performance is not indicative of future

Welcome to


INVESTFAIR VIRTUAL BOOTHS



CGS CIMB

Kapital DX Sdn Bhd













Click here for more details



ORGANISED BY:









SUPPORTED BY:





Price & Volume Distribution Charts (as at Yesterday)

Technical Analysis

DEFINITION: Shariah compliant stocks with Technical Analysis showing 5-days & 10-days Moving Average Price below Yesterday's Close over past 3 days and with Volume Spike.

CHART GUIDE: Volume Distribution Chart is a statistical interpretation of the current sentiment on each stock in graphical format. The highest bar categorized as >150k is likely to be traded by institutions or super dealers, while the lowest bar categorized as <15k usually represents retail investors. "Buy Up" refers to more buyers snatching up the lots queued at selling price. "Sell Down" refers to sellers selling their shares to the buying queue





ShareInvestor WebPro > Screener > Market Screener (FA &

TA)>select BURSA>add criteria

- Technical Analysis Conditions tab select (i) Moving Average Below Close (ii) Volume Spike
- Fundamental Analysis Conditions tab >select (iii) Revenue
 Prices & Other Conditions tab > select (iv) Is Shariah Compliant Technical Analysis Conditions tab select (v) Moving Average
- Technical Analysis Conditions tab select (vii) Moving Average

B. Conditions (Criteria Filters)

- 1. Moving Average Below Close select (MA) type (5) below close price for type (3) days
- 2. Volume Spike Volume type (1) greater than type (5) days average
- 3. Revenue ("000) select (more than) type (1) for the past select (1) financial year(s)
- 4. Is Shariah Compliant select Yes
- 5. Moving Average Below Close select (MA) type (10) below close price for type (3) days
- Last Done Price select (more than) type (0.3)
- 7. Moving Average Below Close select (EMA) type (5) below close price for type (3) days
- > click Save Template > Create New Template type (Shariah Hot Stocks) > click Create
- > click Save Template as > select Shariah Hot Stocks >
- > click Screen Now (may take a few minutes)
- > Sort By: Select (Vol) Select (Desc)
- > Mouse over stock name > Charts > click C2 Charts or Volume Distribution

Analysis

SARAWAK CONSOLIDATED IND BERHAD (9237)

C² Chart



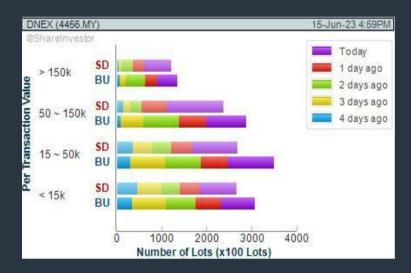


DAGANG NEXCHANGE BERHAD (4456)







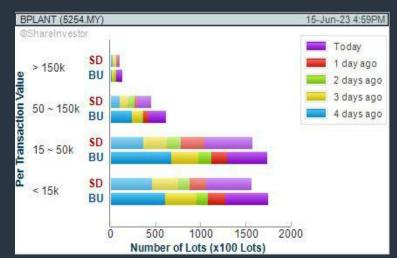


BOUSTEAD PLANTATIONS BERHAD (5254)

C² Chart







Disclaimer: The information on this page is provided as a service to readers. It does not constitute financial advice and/or any investment recommendations. Past performance is not indicative of future



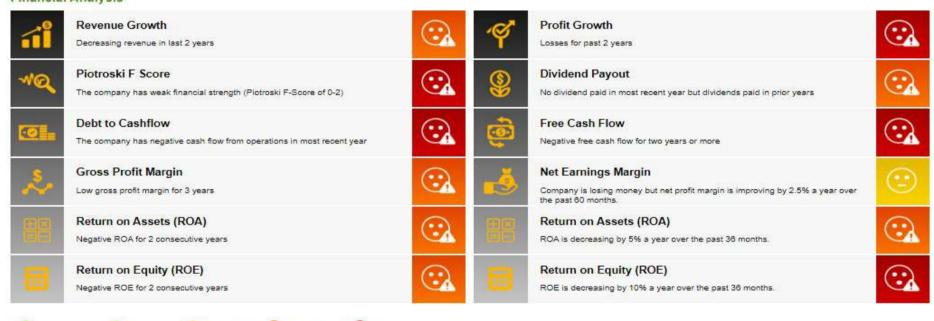
COMPANY BACKGROUND

Sarawak Consolidated Industries Berhad is engaged in providing Engineering, Manufacturing, Construction and Commissioning services. The company provides Conventional Products, Roofing Products and Industrialised Building Systems to customers who are project developers and owners of infrastructure as well as developers/owners of industrial, commercial and residential properties.



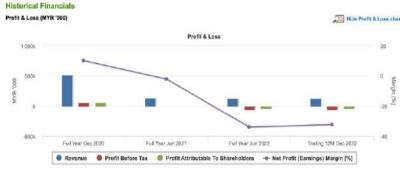


Financial Analysis



Watch Out



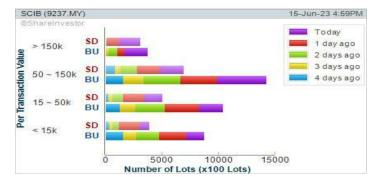






Key Statistics with Total Shareholder Returns

Period		Dividend Received	Capital Appreciation	Total Shareholder Return	
	5 Days		+9.145		+52.73 %
Short Term Return	10 Days		+0 205		+96.36 %
20 Days	20 Days	16	+0.255	ill.	+154.55 %
Medium Term Return 8 Md	3 Months	0	+0.285	100	+211.11 3
	& Months	9	=0.265		4170.97 °
	1 Year		-0.215		+104.88 9
	2 Years	12	-0.385	_	46.50 %
Long Term Return	3 Years	0.072	-0.085	1	-2.57 %
	5 Years	0.672	+0.242		+176.40 9
Annualised Return	Annualised	8	Let	(A)	+22.55 %



Disclaimer: The information on this page is provided as a service to readers. It does not constitute financial advice and/or any investment recommendations. Past performance is not indicative of future results. We assume no liability for damages resulting from or arising out of the use of such information. It would be best if you did your own research to make your personal investment decisions wisely or consult a licenced investment advisor.



Price & Volume Distribution Charts (as at Yesterday)

Technical Analysis

DEFINITION: Shariah compliant stocks with Technical Analysis showing Bullish Momentum and Price Uptrend. The share price closed at the highest price yesterday. The typical price was higher than the previous day's typical price.

CHART GUIDE: Volume Distribution Chart is a statistical interpretation of the current sentiment on each stock in graphical format. The highest bar categorized as >150k is likely to be traded by institutions or super dealers, while the lowest bar categorized as <15k usually represents retail investors. "Buy Up" refers to more buyers snatching up the lots queued at selling price. "Sell Down" refers to sellers selling their shares to the buying queue.

SHAREINVESTOR **WEBPR** step-by-step GUIDE ShareInvestor WebPro > Screener > Market Screener (FA &

TA)>select BURSA>add criteria A. Criteria

- Fundamental Analysis Conditions tab >select (i) Revenue
- Technical Analysis Conditions tab select (ii) Average Volume
- Prices & Other Conditions tab > select (iii) Last Done Price Prices & Other Conditions tab > select (iv) Is Shariah Compliant
- Technical Analysis Conditions tab select (v) RSI Overbought
- · Technical Analysis Conditions tab select (vi) Moving Average
- · Technical Analysis Conditions tab select (vii) CCI Overbought
- **B. Conditions (Criteria Filters)**
- 1. Revenue ("000) select (more than) type (1) for the past select (1) financial year(s)
- 2. Average Volume type (1) days average volume greater than type
- 3. Last Done Price select (more than) type (0.3)
- 4. Is Shariah Compliant select Yes 5. RSI Overbought select RSI 1 above 99 for 1 days
- 6. Moving Average Below Close select (MA) type (10) below close
- 7. CCI Overbought select CCI (2) above (0) for (1) days
- > click Save Template > Create New Template type (Shariah Momentum Up Stocks) > click Create
- click Save Template as > select Shariah Momentum Up Stocks > click Save
- > click Screen Now (may take a few minutes)

Sort By: Select (Vol) Select (Desc) Mouse over stock name > Charts > click C2 Charts tab

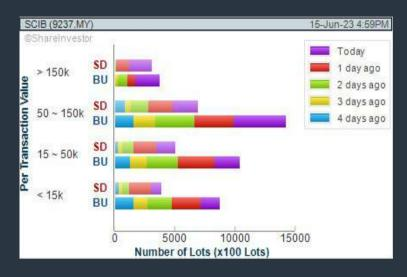
or Volume Distribution

SARAWAK CONSOLIDATED IND BERHAD (9237)

C² Chart



Analysis

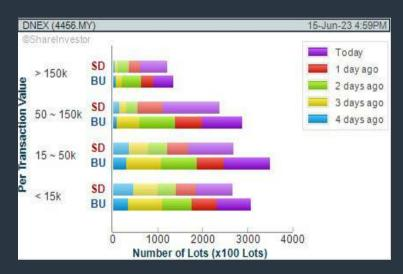


DAGANG NEXCHANGE BERHAD (4456)







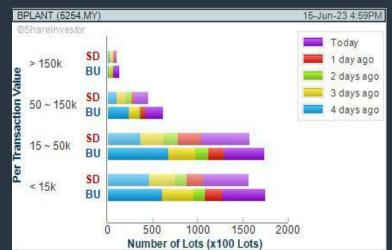


BOUSTEAD PLANTATIONS BERHAD (5254)

C² Chart







Disclaimer: The information on this page is provided as a service to readers. It does not constitute financial advice and/or any investment recommendations. Past performance is not indicative of future



8 Markets Data

Get access to data from Bursa, NYSE, Nasdaq, HKEX, SGX, IDX, SET & ASX

Management

- Profit & Loss Summary
- Stock Alert
- News & Events filtering
- Customizable column layout

Financial Analysis Statement

- Profit & Loss
- Balance Sheet
- Cash Flow Statement
- More than 20 Financial Ratios
- Dividend Analysis

Technical Charting

▶ C² chart (Customisable & Comprehensive)

Brokers' Call

Intrinsic Value Calculator

FactSheet

- Key Stock Information
- Ownership
- Consensus Estimates
- Annual Report
- Historical Price
- Insider Trades

What's new on WebPro (Stable Release 12.1.0)

In our effort to keep our platform at the forefront of trading technology, we have added on some new features onto our C2 Chart in WebPro

ADDITIONAL NEW FEATURES:

- Anchor selector for AVWAP, PVAT, and PAV indicators
- Volume profile indicator by date range
- **Moving Average Cross indicator**
- Guppy Multiple Moving Average (GMMA) indicator
- GoNoGo Trend Signal indicators
- SignallQ

So what are you waiting for? Head to our platform today and check out our new trading chart features and indicators. We're confident that you'll love the improvements we've made and that they'll help you become a more successful trader.

> Click here to start your 9 days FREE trial (Valued at RM10)





Price & Volume Distribution Charts (as at Yesterday)

Technical Analysis

DEFINITION: Stocks with Technical Analysis showing 5-days & 10-days Moving Average Price below Close over past 1 days and with Volume Spike

CHART GUIDE: Volume Distribution Chart is a statistical interpretation of the current sentiment on each stock in graphical format. The highest bar categorized as >150k is likely to be traded by institutions or super dealers, while the lowest bar categorized as <15k usually represents retail investors. "Buy Up" refers to more buyers snatching up the lots queued at selling price. "Sell Down" refers to sellers selling their shares to the buying queue.

SHAREINVESTOR **WEBPR** step-by-step **GUIDE** ShareInvestor WebPro > Screener > Market Screener (FA & TA) >

- > click Add Criteria
- Technical Analysis Conditions tab select (i) Moving Average Below Close (ii) Volume Spike
- · Fundamental Ánalysis Conditions tab >select (iii) Revenue
- Prices & Other Conditions tab > select (iv) Is Shariah Compliant · Technical Analysis Conditions tab select (v) Moving Average Relow Close
- Prices & Other Conditions tab > select (vi) Last Done Price
- · Technical Analysis Conditions tab select (vii) Moving Average

B. Conditions (Criteria Filters)

- . Moving Average Below Close select (MA) type (5) below close price for type (3) days
- 2. Volume Spike Volume type (1) greater than type (5) days average
- 3. Revenue ("000) select (more than) type (1) for the past select (1) financial year(s)
- 4. Is Shariah Compliant select NO
- 5. Moving Average Below Close select (MA) type (10) below close
- 6. Last Done Price select (more than) type (0.3)
 7. Moving Average Below Close select (EMA) type (5) below close
- > click Save Template > Create New Template type (Non-Shariah Hot Stocks) > click Create
- click Save Template as > select Non-Shariah Hot Stocks > click Save
- Sort By: Select (Vol) Select (Desc)

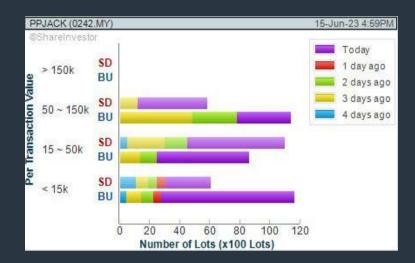
Mouse over stock name > Charts > click C2 Charts tab or Volume Distribution

PAPPAJACK BERHAD (0242)

C² Chart



Analysis

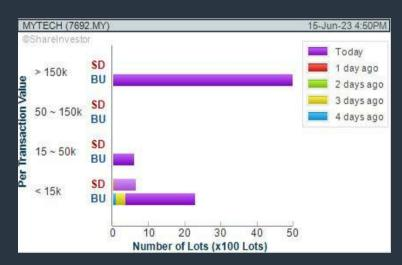


MYTECH GROUP BERHAD (7692)

C² Chart





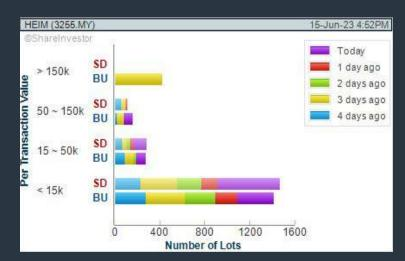


HEINEKEN MALAYSIA BERHAD (3255)

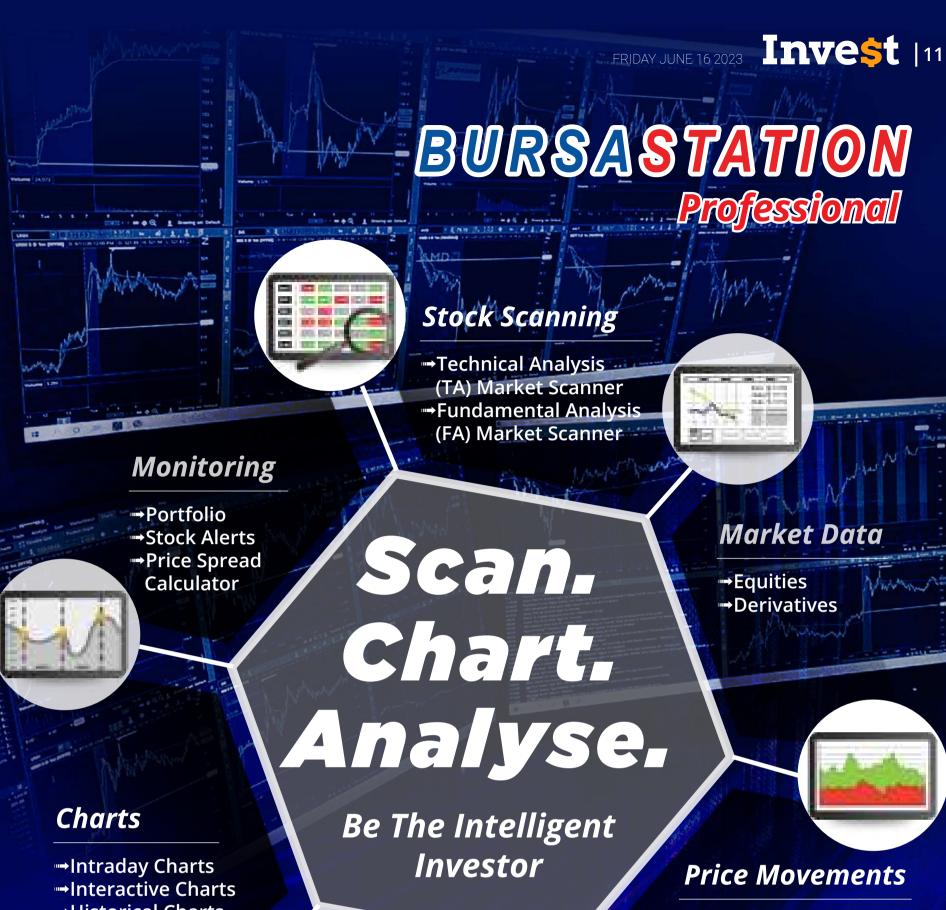
C² Chart



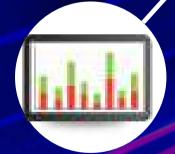




Disclaimer: The information on this page is provided as a service to readers. It does not constitute financial advice and/or any investment recommendations. Past performance is not indicative of future



- **→**Historical Charts
- →Volume Distribution Charts



Fundamentals

- **→** Factsheets
- **→** Financials
- **→**Insider Trades



- **→**Streaming Prices
- **™**Time & Sales
- **→**Trade Summary Matrix
- **→Quote Movements**
- →5 Levels Market Depth
- Historical Price Download

Brought to you as a collaborative effort by ShareInvestor and Bursa Malaysia, **BursaStation Professional** is designed with you, the user, in mind, as a user-friendly yet full of powerful features that will appeal to investors/traders who need instant access to fundamental, technical, and trading data, anytime, anywhere. **BursaStation Professional** is a state-of-the-art Stock Market Tracker with Charting Software that places in your hands the power to make better investment decisions.

CLICK HERE TO START YOUR 14-DAYS FREE TRIAL



Price & Volume Distribution Charts (Over 5 trading days as at Yesterday)

Technical Analysis

DEFINITION: Stocks with Technical Analysis showing Bullish Momentum and Price Uptrend

CHART GUIDE: Volume Distribution Chart is a statistical interpretation of the current sentiment on each stock in graphical format. The highest bar categorized as >150k is likely to be traded by institutions or super dealers, while the lowest bar categorized as <15k usually represents retail investors. "Buy Up" refers to more buyers snatching up the lots queued at selling price. "Sell Down" refers to sellers selling their shares to the buying queue.

SHAREINVESTOR
WEBPR
step-by-step
GUIDE

ShareInvestor WebPro > Screener > Market Screener (FA & TA) > select BURSA > add criteria

A. Criteria

- > click Add Criteria
- Fundamental Analysis Conditions tab >select (i) Revenue
- Technical Analysis Conditions tab select (ii) Moving Average Below Close
- Technical Analysis Conditions tab select (iii) Average Volume
- Prices & Other Conditions tab > select (iv) Last Done Price
 Technical Analysis Conditions tab select (v) Moving Average
- Technical Analysis Conditions tab select (v) Moving Average Bullish Crossover

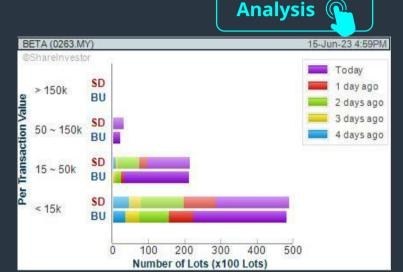
B. Conditions

- 1. Revenue select (more than) type (1) for the past select (1) financial year(s)
- 2. Moving Average Below Close select (MA) type (20) below close price for type (1) days
- 3. Average Volume type (5) days average volume type (10000) lots 4. Last Done Price select (more than) type (0.3)
- 5. Moving Average Below Close select (MA) type (10) below close
- 6. Moving Average Bullish Crossover select (MA) type (5) crossed above select (MA) type (10)
- > click Save Template > Create New Template type (Non-Shariah Up-Trending Stocks) > click Create Click Save Template As > select Non-Shariah Up Trending Stocks > click Save
- > click Screen Now (may take a few minutes) Sort By: Select (Vol) Select (Desc)
- Mouse over stock name > Charts > click C² Charts tab

BETAMEK BERHAD (0263)

C² Chart

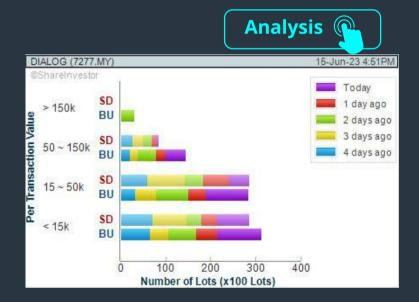




DIALOG GROUP BERHAD (7277)

C² Chart

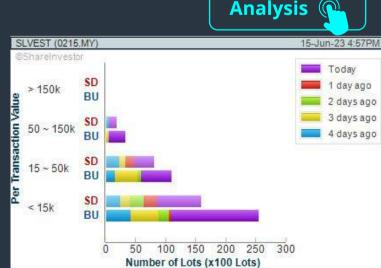




SOLARVEST HOLDINGS BERHAD (0215)

C² Chart





Disclaimer: The information on this page is provided as a service to readers. It does not constitute financial advice and/or any investment recommendations. Past performance is not indicative of future results. We assume no liability for damages resulting from or arising out of the use of such information. It would be best if you did your own research to make your personal investment decisions wisely or consult a licenced investment advisor.

MAKE BETTER TRADING STRATEGIES

SHAREINVESTOR

STATION



8 Markets Data

▶ Get access to data from Bursa, NYSE, Nasdag, HKEX, SGX, IDX, SET & ASX

Intraday Data

- Market Depth
- ▶ Trade Summary Matrix & Chart
- Times & Sales
- Intraday Market Ticker

Market Screener

- ▶ 96 criteria ranging from FA, TA, Consensus Estimate
- Real-time Data

Dynamic Chart

- ▶ Candlestick Pattern Recognition
- ▶ 111 Indicators

0

- ▶ 39 Drawing Tools
- ▶ Performance Comparison Chart

Power Frame

Combining few Dynamic Charts together with intraday information in one frame

Technical Analysis

0

Fundamental Analysis

0 Financial Analysis Statement

- Profit & Loss
- Balance Sheet
- Cash Flow Statement
- More than 20 Financial Ratios
- Dividend Analysis

Start your 18 days FREE trial now (Valued at RM82)



FactSheet

- Key Stock Information
- Ownership
- Consensus Estimates
- Annual Report
- Historical Price
- Insider Trades





Price & Total Shareholder Return (as at Yesterday)

Fundamental Analysis

DEFINITION: Share price of a company trading at a lower price as compared to its fundamentals (FA) such as financial performance and dividend, allowing it to be attractive to value investors.

CHART GUIDE: Total Shareholder Return (TSR) combines share price appreciation and dividend distributions paid to show the total return to the shareholder expressed as a percentage.



ShareInvestor WebPro > Screener > Market Screener (FA & TA) > select BURSA > add criteria

A. Criteria

- > click Add Criteria
- Fundamental Analysis Conditions tab (i) Price Earnings Ratio
 Fundamental Analysis Conditions tab (ii) CAOB of Nat 5 and 1 a
- Fundamental Analysis Conditions tab >select (ii) CAGR of Net Earninge
- Fundamental Analysis Conditions tab >select (iii) Net Debt To Equity
 Fundamental Analysis Conditions tab >select (iv) Return On Equity

B. Conditions

- 1. Price Earnings Ratio select (less than) type (15) times now 2. CAGR of Net Earnings select (more than) type (10) % for the
- past type (3) financial year(s)
 3. Net Debt To Equity select (less than) type (1) for the past
- select (1) financial year(s)

 4. Patura On Equity (POE) select (more than) type (10) % for the
- 4. Return On Equity (ROE) select (more than) type (10) % for the past select (1) financial year(s)
- > click Save Template > Create New Template type (Value Stock) > click Create
- click Save Template as > select Value Companies >
- > click Screen Now (may take a few minutes)
- Sort by: Select (PE Ratio) Select (Ascending)
 > Mouse over stock name > Factsheet > looking for
- Total Shareholder Return
- > Mouse over stock name > Charts > click C2 Charts tah

SUNMOW HOLDING BERHAD (03050)

C² Chart



Analysis 🕦

SUNMOW (03	8050.MY)				
Period		Dividend Received	Capital Appreciation	Total Shareholder Return	
Short Term Return	5 Days	¥	+0.010	l I	+1.01 %
	10 Days		+0.120	-	+13.64 %
	20 Days	8	+0.350		+53.45 %
	3 Months	8	+0.350		+63.45 %
Medium Term Return	6 Months		+0.350		+53.85 %
	1 Year	æ	+0.150	=	+17,85 %
Annualised Return	Annualised	¥	8		+17.65 %

LINGKARAN TRANS KOTA HOLDINGS (6645)

C² Chart





LITRAK (6645	.MY)				
Period		Dividend Capital Received Appreciation		Total Shareholder Return	
	5 Days	19	-0.005		-0.99 %
Short Term Return	10 Days		-0.005		-0.99 %
	20 Days		-0.005		-0.99%
	3 Months		+0.015		+3.09 %
	6 Months		-0.010		-1.96 %
	1 Year	4.570	3+0.061		+1054.90 %
	2 Years	4.820	+0.155		+1442.03 %
Long Term Return	3 Years	5.020	÷0.114		+1330.05 %
	5 Years	5.520	+0.084		41347.12%
Annualised Return	Annualised	9	12		+70.65 %

MUAR BAN LEE GROUP BERHAD (5152)

C² Chart





MBL (5152.M	Y)					
Period		Dividend Received	Capital Appreciation	Total Shareholder Return		
	5 Days	*	40.030	-	-6.00 %	
Short Term Return	10 Days	*	4.020	•	4.05 %	
	20 Days		-0.045	_	-8.74 %	
	3 Months		-0.840	_	-7.84 %	
Medium Term Return	6 Months	*	+0.025	-	+5.62 %	
	1 Year	×	+0.080		+29.51 %	
	2 Years	*	4 125		21.01%	
Long Term Return	3 Years	*	-0.260		35.62%	
	5 Years	0.045	+6.017		+13,69 %	
Annualised Return	Annualised				+2.60 %	

Disclaimer: The information on this page is provided as a service to readers. It does not constitute financial advice and/or any investment recommendations. Past performance is not indicative of future results. We assume no liability for damages resulting from or arising out of the use of such information. It would be best if you did your own research to make your personal investment decisions wisely or consult a licenced investment advisor.

Introducing



by SHAREINVESTOR®

General Meeting Suite (GM Suite), an end-to-end technology system to facilitate hybrid, virtual or physical Annual General Meetings.

THE GOLD STANDARD SOLUTION FOR AGM/EGM





Price & Total Shareholder Return (as at Yesterday)

Fundamental Analysis

DEFINITION: Company revenue is growing and making good quality of earnings with positive Free Cash Flow.

CHART GUIDE: Total Shareholder Return (TSR) combines share price appreciation and distributions paid to show the total return to the shareholder expressed as a percentage.



ShareInvestor WebPro > Screener > Market Screener (FA & TA) > select BURSA > add criteria

- A.Criteria
- 1.Fundamental Analysis Conditions tab >select (i) Free Cash Flow, (ii) Revenue Growth, (iii) Gross Profit (Earnings) Margin, (iv) Quality of Earnings, (v) Total Shareholder Returns,
- > click Add Criteria
- 2. Fundamental Analysis Conditions tab > select (vi) Total Shareholder Returns
- > click Add Criteria

B.Conditions (Criteria Filters)

- 1.Free Cash Flow select (more than) type (1) for the past select (1) financial year(s)
- 2. Revenue Growth select (more than) type (1) for the past select (1) financial year(s)
- 3. Gross Profit (Earnings) Margin select (more than) type (30) % for the past select (1) financial year(s)
- 4.Quality of Earnings select (more than) type (1) for the past select (1) financial year(s) 5.Total Shareholder Return - - select (more than) type (5) % for the
- past select (3) financial year(s)
 6. Total Shareholder Return – select (more than) type (5) % for the past select (5) financial year(s)
- > click Save Template > Create New Template type (Growth Companies) > click Create
- > click Save Template as > select Growth Companies > click Save
- > click Screen Now (may take a few minutes)
- > Sort By: Select (Revenue Growth) Select (Desc)
- > Mouse over stock name > Factsheet > looking for **Total Shareholder Return**

HIBISCUS PETROLEUM BERHAD (5199)






HIBISCS (5199	.MY)					
Period		Dividend Received	Capital Appreciation	Total Shareholder Return	Total Shareholder Return	
	5 Days	12	-0.015	17.	-1.64%	
Short Term Return	10 Days	15	-0.010	1	-1.10 %	
	20 Days	15	-0.045		4.76%	
W	3 Months	182	-0.120		-11.76 %	
Medium Term Return	6 Months	0.010	-0.190		-16.51 %	
	1 Year	0.020	-0.270	_	-21.37 %	
	2 Years	0.030	+0.165		+26.53 %	
Long Term Return	3 Years	0.035	+0.230		+39.55 %	
	5 Years	0.035	+0.010	<u> </u>	+5.06 %	
Annualised Return	Annualised	92	lass	1	+0.99 %	

CLASSIC SCENIC BERHAD (7202)





CSCENIC (720	2.MY)				
Period		Dividend Received	Capital Appreciation	Total Shareholder Return	
	5 Days	(1	-0.010	1	-2.25 %
Short Term Return	10 Days	12	-0 035		-7.45 %
	20 Days	08	-0.105	_	-19.44 %
	3 Months	(te	-0.238	_	-35.36 %
Medium Term Return	6 Months	(4	-0 372		-46.10 %
	1 Year		-0 000	1	-1.81%
	2 Years	125	-0 085	_	-16.35 %
Long Term Return	3 Years	0.030	+0.205		+102.17%
	5 Years	0.140	-0.048		+19.05%
Annualised Return	Annualised	82	820	1	+3.55 %

FOCUS POINT HOLDINGS BERHAD (0157)





FOCUSP (0157.MY)					
Period	Period		Capital Appreciation	Total Shareholder Return	
	5 Days	8	4		×
Short Term Return	10 Days	9	*		20
	20 Days	141	-0.020	ľ	-2.63%
	3 Months	141	-0.239	1	-24.41%
Medium Term Return	6 Months	8	+0.126	i	+20.52 %
	1 Year	4	+8.204	1	+38.86 %
	2 Years	0.010	+4.172	ı	+32,04 %
Long Term Return	3 Years	0.038	+0,542		+288.89 %
	5 Years	0.075	+6.668	i .	+1047.89 %
Annualised Return	Annualised	H			+62.92 %

Disclaimer: The information on this page is provided as a service to readers. It does not constitute financial advice and/or any investment recommendations. Past performance is not indicative of future

Invest | 17

Roberto Lazzeroni

Infinitamente

Limited Edition





Infinitamente - Finishes

Models.

- oval table 220x124
- "∞" shaped table 340x120

Base. Made from black Marquinia marble.

Marble top. Made from glossy White Levigliani marble.

Aesthetic details. A polished stainless steel plate with the serial number of the table and the Poltrona Frau logo is applied to the sloping edge of the supporting panel.

Other details. Limited edition series. Oval tables 220x124: 48pieces. "

"

340x120 tables: 24pieces.

N.B. Table weight (without packaging).

Oval table 220x124: 286.5 kg total (no. 1 base: 126 kg; top: 127 kg;

supporting panel: 33.5 kg) "∞" 340x120 table: 491 kg total

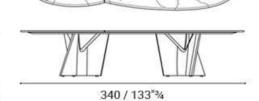


The Gardens Mall, Lot S-236 & 237
2nd floor, Linkaran Syed Putra, Kuala Lumpur
T: +6012 6988 309 E: studio@xtrafurniture.com

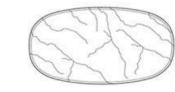
Infinitamente - Table 340x120





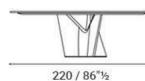


Infinitamente - Table 220x124



74 / 29"14







Price & Total Shareholder Return (as at Yesterday)

Fundamental Analysis

DEFINITION: Company is paying out dividend with low or moderate leverage.

CHART GUIDE: Total Shareholder Return (TSR) combines share price appreciation and distributions paid to show the total return to the shareholder expressed as a percentage.

Per Share





ShareInvestor WebPro > Screener > Market Screener (FA & TA) > select BURSA > add criteria

A. Criteria

> click Add Criteria

Dividend Per Share

- Fundamental Analysis Conditions tab >select (i) Dividend Yield Fundamental Analysis Conditions tab >select (ii) Dividend Payout
- (Historical) • Fundamental Analysis Conditions tab >select (iii) Total Debt To
- Equity • Fundamental Analysis Conditions tab >select (iv) Total Share-
- holder Returns Fundamental Analysis Conditions tab >select (v) Total Share-
- holder Returns Fundamental Analysis Conditions tab / >select (vi) CAGR of

B. Conditions (Criteria Filters)

1. Dividend Yield - select (more than) type (1) % for the past select (1)

• Fundamental Analysis Conditions tab >select (vii) CAGR of Dividend

- 2. Dividend Payout (Historical) select (between) type (0.5) to type (1) times for the past select (1) financial year(s)
- 3. Total Debt to Equity select (less than) type (1) for the past select (1) financial year(s)
- 4. Total Shareholder Return - select (more than) type (5) % for the past select (3) financial year(s)
- 5. Total Shareholder Return - select (more than) type (5) % for the past select (5) financial year(s)
- (30) % for the past select (5) financial year(s) 7. CAGR of Dividend Per Share – select (more than) type (1) % for the past select (5) financial year(s)
- > click Save Template > Create New Template type (Dividend Companies) > click Create
- > click Save Template as > select Dividend Companies >
- > click Screen Now (may take a few minutes)
- > Sort By: Select (Dividend Yield) Select (Desc)
- > Mouse over stock name > Factsheet > looking for Total Shareholder Return

UNITED PLANTATIONS BERHAD (2089)

C² Chart



Analysis

Period		Dividend Received	Capital Appreciation	Total Shareholder Return	
	5 Days	12	-0.060	ı	-0.40 %
Short Term Return	10 Days	82	-0.300	141	4.95 %
20 Days	20 Days	82	-1 000	(.	-6.21 %
	3 Months	82	-0.767	(1)	4.83 %
Medium Term Return	6 Months	12	+0,372	I .	+2.53 %
1	1 Year	0.400	+0.980	_	+9.77 %
	2 Years	1.550	+1.830		+26.47 %
Long Term Return	3 Years	2.400	+2642		+40.47 %
	5 Years	5.150	+3.221		+70.47 %
Annualised Return	Annualised		120	•	+11.26 %

FORMOSA PROSONIC INDUSTRIES (9172)

C² Chart





Period		Dividend Received	Capital Appreciation	Total Shareholder Return	
	5 Days	2	100		20
Short Term Return	10 Days	82	+0.040	l	+1.69 %
20 0	20 Days	82	-0 180	1 4	-6.95 %
Medium Term Return 6	3 Months	82	-0530	<u> </u>	-18.03 9
	6 Months	12	-0 930		-27.84 9
	1 Year	82	-0 440	=	-15.44 1
Long Term Return	2 Years	0.200	-0.510		-10.62
	3 Years	0.340	+1 630		+99.28 5
	5 Years	0.550	+1.040	i i	+116.06
Annualised Return	Annualised	13			+16.665

JAYCORP BERHAD (7152)

C² Chart





YCORP (715	Z.IVI I)				
Period		Dividend Capital Received Appreciation		Total Shareholder Return	
	5 Days	12	4		
Short Term Return	10 Days	19	-0.005	1	-0.72 %
	20 Days	8	6		*
	3 Months	74	-0010	ı İ	4.43%
Medium Term Return	6 Months	0.040	-0 080	1	5.19%
1 Year	1 Year	0.060	+0.015		+11.11%
Long Term Return	2 Years	0.115	-0.140	1	-3.01 %
	3 Years	0.265	±0.272		+128.47 %
	5 Years	0.415	+0.260		+156.985
Annualised Return	Annualised				+20.78 %

Disclaimer: The information on this page is provided as a service to readers. It does not constitute financial advice and/or any investment recommendations. Past performance is not indicative of future

BROKERS' CALL

FRIDAY JUNE 16 2023 Invest | 19

Week: 9 Ju	une 2023	– 15]	June 2023
------------	----------	---------------	-----------



AMINVESTMENT BANK	See More	Call	Target Price	Release Date
Bermaz Auto Berhad (5248)		BUY	RM2.77	13 Jun 2023
Mah Sing Group Berhad (8583)		BUY	RM0.87	14 Jun 2023
Malayan Flour Mills Berhad (3662)		HOLD	RM0.76	14 Jun 2023
Power Root Berhad (7237)		BUY	RM2.67	12 Jun 2023
APEX	See More	Call	Target Price	Release Date
Yenher Holdings Berhad (5300)		BUY	RM1.13	13 Jun 2023
BIMB SECURITIES SDN BHD	See More	Call	Target Price	Release Date
PMB Technology Berhad (7172)		HOLD	RM3.63	13 Jun 2023
CGS CIMB	See More	Call	Target Price	Release Date
Power Root Berhad (7237)		ADD	RM3.00	12 Jun 2023
KENANGA	See More	Call	Target Price	Release Date
KENANGA BP Plastics Holding Berhad (5100)	See More	Call MARKET PERFORM	Target Price RM1.23	Release Date 12 Jun 2023
	See More			
BP Plastics Holding Berhad (5100)	See More	MARKET PERFORM	RM1.23	12 Jun 2023
BP Plastics Holding Berhad (5100) JHM Consolidation Berhad (0127)		MARKET PERFORM MARKET PERFORM	RM1.23 RM0.75	12 Jun 2023 09 Jun 2023
BP Plastics Holding Berhad (5100) JHM Consolidation Berhad (0127) Pharmaniaga Berhad (7081)		MARKET PERFORM MARKET PERFORM UNDERFORM	RM1.23 RM0.75 RM0.33	12 Jun 2023 09 Jun 2023 14 Jun 2023
BP Plastics Holding Berhad (5100) JHM Consolidation Berhad (0127) Pharmaniaga Berhad (7081)		MARKET PERFORM MARKET PERFORM UNDERFORM	RM1.23 RM0.75 RM0.33	12 Jun 2023 09 Jun 2023 14 Jun 2023
BP Plastics Holding Berhad (5100) JHM Consolidation Berhad (0127) Pharmaniaga Berhad (7081) Sunway Construction Group Berhad (52	63)	MARKET PERFORM MARKET PERFORM UNDERFORM OUTPERFORM	RM1.23 RM0.75 RM0.33 RM2.13	12 Jun 2023 09 Jun 2023 14 Jun 2023 14 Jun 2023
BP Plastics Holding Berhad (5100) JHM Consolidation Berhad (0127) Pharmaniaga Berhad (7081) Sunway Construction Group Berhad (52)	63)	MARKET PERFORM MARKET PERFORM UNDERFORM OUTPERFORM Call	RM1.23 RM0.75 RM0.33 RM2.13 Target Price	12 Jun 2023 09 Jun 2023 14 Jun 2023 14 Jun 2023 Release Date
BP Plastics Holding Berhad (5100) JHM Consolidation Berhad (0127) Pharmaniaga Berhad (7081) Sunway Construction Group Berhad (52 MIDF Bank Islam Malaysia Berhad (5258)	63)	MARKET PERFORM MARKET PERFORM UNDERFORM OUTPERFORM Call TRADING SELL	RM1.23 RM0.75 RM0.33 RM2.13 Target Price RM1.46	12 Jun 2023 09 Jun 2023 14 Jun 2023 14 Jun 2023 Release Date 12 Jun 2023
BP Plastics Holding Berhad (5100) JHM Consolidation Berhad (0127) Pharmaniaga Berhad (7081) Sunway Construction Group Berhad (52 MIDF Bank Islam Malaysia Berhad (5258) Bermaz Auto Berhad (5248)	63)	MARKET PERFORM MARKET PERFORM UNDERFORM OUTPERFORM Call TRADING SELL BUY	RM1.23 RM0.75 RM0.33 RM2.13 Target Price RM1.46 RM3.30	12 Jun 2023 09 Jun 2023 14 Jun 2023 14 Jun 2023 Release Date 12 Jun 2023 13-Jun 2023
BP Plastics Holding Berhad (5100) JHM Consolidation Berhad (0127) Pharmaniaga Berhad (7081) Sunway Construction Group Berhad (52 MIDF Bank Islam Malaysia Berhad (5258) Bermaz Auto Berhad (5248) Mah Sing Group Berhad (8583)	63)	MARKET PERFORM MARKET PERFORM UNDERFORM OUTPERFORM Call TRADING SELL BUY BUY	RM1.23 RM0.75 RM0.33 RM2.13 Target Price RM1.46 RM3.30 RM0.75	12 Jun 2023 09 Jun 2023 14 Jun 2023 14 Jun 2023 Release Date 12 Jun 2023 13-Jun 2023 14 Jun 2023
BP Plastics Holding Berhad (5100) JHM Consolidation Berhad (0127) Pharmaniaga Berhad (7081) Sunway Construction Group Berhad (52 MIDF Bank Islam Malaysia Berhad (5258) Bermaz Auto Berhad (5248) Mah Sing Group Berhad (8583)	63)	MARKET PERFORM MARKET PERFORM UNDERFORM OUTPERFORM Call TRADING SELL BUY BUY	RM1.23 RM0.75 RM0.33 RM2.13 Target Price RM1.46 RM3.30 RM0.75	12 Jun 2023 09 Jun 2023 14 Jun 2023 14 Jun 2023 Release Date 12 Jun 2023 13-Jun 2023 14 Jun 2023
BP Plastics Holding Berhad (5100) JHM Consolidation Berhad (0127) Pharmaniaga Berhad (7081) Sunway Construction Group Berhad (52 MIDF Bank Islam Malaysia Berhad (5258) Bermaz Auto Berhad (5248) Mah Sing Group Berhad (8583) UMW Holdings Berhad (4588)	63) See More	MARKET PERFORM MARKET PERFORM UNDERFORM OUTPERFORM Call TRADING SELL BUY BUY BUY BUY	RM1.23 RM0.75 RM0.33 RM2.13 Target Price RM1.46 RM3.30 RM0.75 RM5.280	12 Jun 2023 09 Jun 2023 14 Jun 2023 14 Jun 2023 Release Date 12 Jun 2023 13-Jun 2023 14 Jun 2023 15 Jun 2023
BP Plastics Holding Berhad (5100) JHM Consolidation Berhad (0127) Pharmaniaga Berhad (7081) Sunway Construction Group Berhad (52 MIDF Bank Islam Malaysia Berhad (5258) Bermaz Auto Berhad (5248) Mah Sing Group Berhad (8583) UMW Holdings Berhad (4588)	63) See More	MARKET PERFORM MARKET PERFORM UNDERFORM OUTPERFORM Call TRADING SELL BUY BUY BUY Call	RM1.23 RM0.75 RM0.33 RM2.13 Target Price RM1.46 RM3.30 RM0.75 RM5.280 Target Price	12 Jun 2023 09 Jun 2023 14 Jun 2023 14 Jun 2023 Release Date 12 Jun 2023 13-Jun 2023 14 Jun 2023 15 Jun 2023 Release Date

LONG COMPANIES

FRIDAY JUNE 16 2023

DEFINITION: Top 9 stocks with Technical Analysis plus Pattern Matching by 60 pre-defined indicators by the system showing a higher probability of bullish sentiment on the share price.



ShareInvestor WebPro > Screener > Predefined TA Screens > select market BURSA > Most Long Signals > click Scan Results or mouse over each company



SAUDEE GROUP BERHAD (5157.MY)

SAUDEE

Price updated at 15 Jun 2023 16:50

	Change: -	Volume: 22,915
Last: 0.035	Change (%): -	Range: 0.030 - 0.035

TA Scanner Results based on historical data up to 15 Jun 2023

Condition	Signal	Explanation
Bollinger Band: Bullish Long Term Volatility Breakout and Trending	Long	 Close price above upper bollinger band(33,1). Volume above average volume(50). Average volume(50) is above 300,000.
Bollinger Band: Bullish Lower Bollinger Band Support	Long	 Low 1 day ago below lower bollinger band(20,2). Close above close 1 day ago. Average volume(5) is above 100,000.
Bollinger Band: Bullish Short Term Volatility Breakout and Trending	Long	 Close price above upper bollinger band(33,1). Volume above average volume(10). Average volume(10) is above 300,000.
Bollinger Band: High Above Upper Bollinger Band	Neutral	1. High above upper bollinger band(14,2). 2. Average volume(5) is above 100,000.
Candlestick: Bullish Engulfing	Long	Bullish: Engulfing
Donchian Channels: High Above Upper Donchian Channels	Long	High crossed above the upper Donchian Channel(14,4)
MA: Short Term Bullish Moving Average Crossover	Long	MA(10) crossed above MA(15) within the last 1 day.
Price: New 52 Week Low	Short	1. Stock reach a new 52 week low. 2. Average volume(30) is above 50000.
RSI: Short Term RSI 50 Bullish Crossover	Long	1. RSI(20) crossed above 50 within the last 1 day and RSI(20) 1 day ago below 50 for the last 5 days. 2. Volume above average volume(125). 3. Average volume(5) is above 100,000.



TDM BERHAD (2054.MY)

TDM

Price updated at 15 Jun 2023 16:59

	Change: -	Volume: 35,780
Last: 0.180	Change (%): -	Range: 0.175 - 0.185

TA Scanner Results based on historical data up to 15 Jun 2023

Condition	Signal	Explanation
Bollinger Band: Bullish Long Term Volatility Breakout and Trending	Long	 Close price above upper bollinger band(33,1). Volume above average volume(50). Average volume(50) is above 300,000.
Bollinger Band: Bullish Short Term Volatility Breakout and Trending	Long	 Close price above upper bollinger band(33,1). Volume above average volume(10). Average volume(10) is above 300,000.
Bollinger Band: High Above Upper Bollinger Band	Neutral	 High above upper bollinger band(14,2). Average volume(5) is above 100,000.
Candlestick: Bullish Engulfing	Long	Bullish: Engulfing
Donchian Channels: High Above Upper Donchian Channels	Long	High crossed above the upper Donchian Channel (14,4)
MA: Short Term Bullish Moving Average Crossover	Long	MA(10) crossed above MA(15) within the last 1 day.
MACD: Bullish MACD Crossover	Long	1. MACD(12,26) diff line crossed above the MACD(12,26) signal line. 2. MACD Histogram(12,26) is above 0.
Parabolic SAR: Bearish Parabolic SAR Reversal	Neutral	1. Parabolic SAR 1 day ago above close price 1 day ago for the last 5 days. 2. Parabolic SAR below close price

INFRAHARTA HOLDINGS BERHAD (7240.MY)

IHB

Price updated at 15 Jun 2023 16:58

Last: 0.110	Change: -0.005	Volume: 5,055
Last: U. I IU	Change (%): -4.35	Range: 0.110 - 0.120

TA Scanner Results based on historical data up to 15 Jun 2023

Condition	Signal	Explanation
Bollinger Band: Bullish Lower Bollinger Band Support	Long	 Low 1 day ago below lower bollinger band(20,2). Close above close 1 day ago. Average volume(5) is above 100,000.
Bollinger Band: High Above Upper Bollinger Band	Neutral	1. High above upper bollinger band(14,2). 2. Average volume(5) is above 100,000.
DM: Bullish Directional Movement	Long	-DI(14) crossed below +DI(14)
Donchian Channels: High Above Upper Donchian Channels	Long	High crossed above the upper Donchian Channel(14,4)
MA: Short Term Bullish Moving Average Crossover	Long	MA(10) crossed above MA(15) within the last 1 day.
MACD: Bullish MACD Crossover	Long	1. MACD(12,26) diff line crossed above the MACD(12,26) signal line. 2. MACD Histogram(12,26) is above 0.
Parabolic SAR: Bearish Parabolic SAR Reversal	Neutral	 Parabolic SAR 1 day ago above close price 1 day ago for the last 5 days. Parabolic SAR below close price
RSI: Short Term RSI 50 Bullish Crossover	Long	1. RSI(20) crossed above 50 within the last 1 day and RSI(20) 1 day ago below 50 for the last 5 days. 2. Volume above average volume(125). 3. Average volume(5) is above 100,000.
Volume: Volume Spike	Long	 Volume is more than 500% above average volume(10). Volume above 200000. Close price above 0.10

SARAWAK CONSOLIDATED IND BHD (9237.MY)

SCIB

Price updated at 15 Jun 2023 16:59

Last: 0.420	Change: +0.035	Volume: 1,754,285
Last: U.42U	Change (%): +9.09	Range: 0.355 - 0.420

Condition	Signal	Explanation
Accumulation Distribution: Bullish Accumulation Distribution	Long	Accumulation distribution increasing for the last 7 days
Price: Consecutive Days Gains	Long	 Close price has been increasing over the last 5 days. Average volume(5) above 100,000.
Price: New 52 Week High	Long	1. Stock reach a new 52 week high. 2. Average volume(30) is above 50000.
RSI: RSI Overbought	Short	 RSI(20) is above 80. RSI(20) is increasing for the last 3 days. Stock has more than 75 days of historical data.
Volume: 10 Days large value Buy Up trade	Long	1. 150K value Buy Up greater than Sell Down by 20% for 10 days. 2. 50K-100K value Buy Up greater than Sell Down by 20% for 10 days. 3. Average volume(10) is above 1000000
Volume: 5 Days large value Buy Up trade	Long	1. 150K value Buy Up greater than Sell Down by 20% for 5 days. 2. 50K-100K value Buy Up greater than Sell Down by 20% for 5 days. 3. Average volume(10) is above 1000000
Volume: Consecutive Days Of Increasing Average Volume	Long	Average Volume(20) has been increasing over the last 2 weeks. Average volume(20) is above 100000
Williams %R: Bearish Williams %R	Short	1. Williams %R(26) between 0 and -20. 2. Average volume(5) is above 100,000.





MCLEAN

Price updated at 15 Jun 2023 16:50

	Change: -	Volume: 4,576
Last: 0.145	Change (%): -	Range: 0.135 - 0.145

TA Scanner Results based on historical data up to 15 Jun 2023

Condition	Signal	Explanation
Bollinger Band: High Above Upper Bollinger Band	Neutral	1. High above upper bollinger band(14,2). 2. Average volume(5) is above 100,000.
DM: Bullish Directional Movement	Long	-DI(14) crossed below +DI(14)
Donchian Channels: High Above Upper Donchian Channels	Long	High crossed above the upper Donchian Channel (14,4)
MA: Bullish Price Crossover	Long	1. Close price crossed above MA(40) within the last 1 day. 2. Previous day close price is below the MA(10) for the last 5 days
MACD: Bullish MACD Crossover	Long	1. MACD(12,26) diff line crossed above the MACD(12,26) signal line. 2. MACD Histogram(12,26) is above 0.
Parabolic SAR: Bearish Parabolic SAR Reversal	Neutral	Parabolic SAR 1 day ago above close price 1 day ago for the last 5 days. Parabolic SAR below close price
RSI: Short Term RSI 50 Bullish Crossover	Long	1. RSI(20) crossed above 50 within the last 1 day and RSI(20) 1 day ago below 50 for the last 5 days. 2. Volume above average volume(125). 3. Average volume(5) is above 100,000.

AGMO HOLDINGS BERHAD (0258.MY)

AGMO

Price updated at 15 Jun 2023 16:58

Last: 0.580	Change: -0.010	Volume: 26,451
Last: 0.360	Change (%): -1.69	Range: 0.575 - 0.595

TA Scanner Results based on historical data up to 15 Jun 2023

Condition	Signal	Explanation
Bollinger Band: High Above Upper Bollinger Band	Neutral	 High above upper bollinger band(14,2). Average volume(5) is above 100,000.
DM: Bullish Directional Movement	Long	-DI(14) crossed below +DI(14)
Donchian Channels: High Above Upper Donchian Channels	Long	High crossed above the upper Donchian Channel(14,4)
MA: Short Term Bullish Moving Average Crossover	Long	MA(10) crossed above MA(15) within the last 1 day.
RSI: Short Term RSI 50 Bullish Crossover	Long	1. RSI(20) crossed above 50 within the last 1 day and RSI(20) 1 day ago below 50 for the last 5 days. 2. Volume above average volume(125). 3. Average volume(5) is above 100,000.
Volume: Volume Spike	Long	 Volume is more than 500% above average volume(10). Volume above 200000. Close price above 0.10

CHEETAH HOLDINGS BERHAD

CHEETAH

Price updated at 15 Jun 2023 16:59

Last: 0.130	Change: -0.010	Volume: 360
Last: U. 13U	Change (%): -7.14	Range: 0.130 - 0.135

TA Scanner Results based on historical data up to 15 Jun 2023

Condition	Signal	Explanation
Bollinger Band: Bullish Long Term Volatility Breakout and	Long	1. Close price above upper bollinger band(33,1).
Trending		Volume above average volume(50).
		3. Average volume(50) is above 300,000.



GENTING BERHAD (3182.MY)

GENTING

Price updated at 15 Jun 2023 16:59

Last: 4.130	Change: -0.060	Volume: 47,206
Last: 4.130	Change (%): -1.43	Range: 4.120 - 4.180

TA Scanner Results based on historical data up to 15 Jun 2023

Condition	Signal	Explanation
Candlestick: Bullish Engulfing	Long	Bullish: Engulfing
Chaikin Volatility: Decreasing Chaikin Volatility	Neutral	Chaikin Volatility(10,10) has been decreasing for 5 days
MACD: Bullish MACD Crossover	Long	1. MACD(12,26) diff line crossed above the MACD(12,26) signal line. 2. MACD Histogram(12,26) is above 0.
Stochastic: Fast Stochastic Buy Signal	Long	1. Fast Stochastic(15,5) %K crossed above 20. 2. Fast Stochastic(15,5) %K 1 day ago was below 20 for the last 5 days. 3. Average volume(30) is above 50000
Volume: Consecutive Days Of Increasing Average Volume	Long	Average Volume(20) has been increasing over the last 2 weeks. Average volume(20) is above 100000
Williams %R: Bullish Williams %R	Long	1. Williams %R(26) between -80 and -100. 2. Average volume(5) is above 100,000.



TEX CYCLE TECHNOLOGY (M) BERHAD (0089.MY)

TEXCYCL

Price updated at 15 Jun 2023 16:58

	_ast: 0.765	Change: -0.035	Volume: 68,326
L	_ast: U./03	Change (%): -4.38	Range: 0.765 - 0.830

TA Scanner Results based on historical data up to 15 Jun 2023

TA Scariner Results based of thistorical data up to 13 Juli 2023			
Condition	Signal	Explanation	
Bollinger Band: Bullish Long Term Volatility Breakout and Trending	Long	 Close price above upper bollinger band(33,1). Volume above average volume(50). Average volume(50) is above 300,000. 	
Bollinger Band: Bullish Short Term Volatility Breakout and Trending	Long	 Close price above upper bollinger band(33,1). Volume above average volume(10). Average volume(10) is above 300,000. 	
Bollinger Band: High Above Upper Bollinger Band	Neutral	 High above upper bollinger band(14,2). Average volume(5) is above 100,000. 	
MA: Medium Term Bullish Moving Average Crossover	Long	MA(25) crossed above MA(50) within the last 1 day.	
MACD: Bullish MACD Crossover	Long	 MACD(12,26) diff line crossed above the MACD(12,26) signal line. MACD Histogram(12,26) is above 0. 	
Williams %R: Bearish Williams %R	Short	1. Williams %R(26) between 0 and -20. 2. Average volume(5) is above 100,000.	

Disclaimer:

The information on this page is provided as a service to readers. It does not constitute financial advice and/or any investment recommendations. Past performance is not indicative of future results. We assume no liability for damages resulting from or arising out of the use of such information. It would be best if you did your own research to make your personal investment decisions wisely or consult a licenced investment advisor.

Condition	Signal	Explanation
Bollinger Band: Bullish Short Term Volatility Breakout and Trending	Long	 Close price above upper bollinger band(33,1). Volume above average volume(10). Average volume(10) is above 300,000.
DM: Bullish Directional Movement	Long	-DI(14) crossed below +DI(14)
MA: Short Term Bullish Moving Average Crossover	Long	MA(10) crossed above MA(15) within the last 1 day.
Volume: Volume Spike	Long	1. Volume is more than 500% above average volume(10). 2. Volume above 200000. 3. Close price above 0.10



Getting the right INVESTMENT KNOWLEDGE can make you money

Growing your money is getting increasingly complex, yet remarkably easy. But only for those in the know.



hareInvestor's annual INVESTFair this year carried the provocative theme 'Grow Your Money Lahh!' an apt enticement as everyone emerges from a rough three years of pandemic-confined economic conditions, only to face global recessionary pressures, rising interest rate and inflation.

Triggered by fears of the value of money further depreciating in the future, or an awakening of the need to manage money better, INVESTFair was well visited, with over 3,000 people turning up over the two days of 3rd and 4th June at Mid Valley's Convention Centre. Organisers, ShareInvestor Malaysia, got together over 20 exhibitors and 50 expert speakers to share their wealth of knowledge covering a broad spectrum of topics including the

latest market outlook, sector insights, investment knowledge, trading skills, cryptocurrency, and property investment.

The event was officiated by YB Rafizi Ramli, the Minister of Economy, in the presence of Datuk Muhamad Umar Swift, the CEO of Bursa Malaysia and Christopher Lee, CEO of ShareInvestor Group.






Welcome to

INVESTFAIR VIRTUAL BOOTHS





BEYOND INSIGHTS

Beyond Insights















SMART ROBIE

Smart Robie



Click here for more details



ORGANISED BY:







SUPPORTED BY:










YB Rafizi took the opportunity to assure the audience that the government had the nation's economic health on a recovery path by implementing structural reforms and long-term value creation to achieve economic robustness.

Shedding light on the Pakatan Harapan government's vision for the nation's future from an economic viewpoint, he noted that

maintaining the status quo of operating in a low wage, low value environment with all the social safety nets that have been in place for the past two to three decades would not position Malaysia to be competitive in the region.









"With all the numerous constraints we

have to work with, at the macro level we have to make sure we move the needle consistently and we hope the industries and companies understand that in the march for structural reforms, we need everyone to be on board," he said.

Noting that the Malaysian stock market lacks lustre in comparison to other bourses, YB Rafizi also pointed out that the stocks that dominate the market reflect the nation's past history rather than provide investors a glimpse of an exciting future.

















2023

See you next year! Speakers















BURSASIA





Registrants

Exhibitors

























MSWG





SBIS

产 生財有道







FRIENDS OF INVEST FAIR 2023





UOBKayHian















MC SPACE

TRADEVIEW CAPITAL







QD







(2)



KLDX



O LUNO















ERADING INITERIS

PTLM





MALAYA























"I've had discussions with funders, bank managers and investors, and it proves that for our economy to lead the region, technology and innovation must once again gain prominence in the economy," he revealed.

The Minister advised retail investors to ensure they 'align their bets with the right companies that are growing in alignment with where the country is going.' He added that it is important to equip oneself with the relevant investing knowledge and to know the investment options out in the market. Citing two types of investors, he said the ones like himself, just put their money with robo-advisors and hoped it will grow, but there were those who put in efforts to find best value and genuine ways to grow their money.

He advised investors to seek out companies that were aligned to the four key thrusts identified as the foundations to grow the nation – Technology, Digital, Renewable Energy and Food Technology.



Retail investors are a crucial element to growing our economy and helping businesses grow together with the country.



YB Rafizi Ramli Minister of Economy

GET THE RIGHT KNOWLEDGE TO MAKE YOUR INVESTMENTS GROW

Datuk Muhamad Umar Swift, the CEO of Bursa Malaysia noted that as Malaysia races towards a high income nation, encouraging and democratising participation in the capital markets become increasingly pertinent. Nevertheless, he stressed that it was imperative that investors equip themselves with the right knowledge as tools to grow their money.

66 Investorparticipation is a crucial element to grow the nation's economy, but having the knowledge to invest right is

equally important



"Good money management and financial knowledge are essential components to ensure financial well-being in the long run," he advised the audience at the launch of INVESTFair 2023.

He warned of the surge in investment fraud cases, largely originating from unlicensed, non-registered investment experts posing a threat to novice and seasoned investors alike.

Citing statistics from Commercial Crime Investigation Department (CCID), Umar said 72,000 internet scams amounting to losses of RM5.2 billion had been reported over the past two years. Of these, investment frauds made up about 12,000.

Given the rise in these financial frauds, Umar reinforced the need to be equipped with the relevant financial knowledge. He urged everyone to exercise caution when accessing social messaging apps and social media sites.

Inve\$t spoke to Robert P. Miles, Author, Warren **Buffett Scholar and Executive in Residence** at University of Nebraska at Omaha. Where most investment gurus advocate spotting emerging trends in the industry, Miles revealed that Warren Buffett looks for companies that don't change. Buffett focuses on simple and believes the key is to ask where the company would be 10 years from today, before deciding if it should be added into the portfolio. According to Miles, Buffett bought into Coke Cola,



The Genius of Warren Buffett by **Robert P. Miles** Author, Warren Buffett Scholar, Executive in Residence, University of Nebraska, Omaha


world's largest producer of beverages over 150 years after it started operations, and he had held on to his shares since. The average age of the companies he has invested in as observed by Miles, are those that started in the 1850s.

Get more insights and investing tips from Robert P. Miles as featured in Inve\$t Issue #160.





If something looks too good, it truly is too good. Be wary!



UNDERSTANDING ETFS AS A PASSIVE INVESTMENT STRATEGY

One of the key aims of the INVESTFair was to expose the retail investors to a broader spectrum of investment options, apart from the popular unit trusts/mutual funds and share market. One of the instruments discussed was Exchange Traded Funds, or known as ETFs. In a panel discussion moderated by Ng Zhu Hann, CEO of Tradeview Capital, the audience gained insights into the diversification advantage of investing in ETFs as it provides the investor with exposure to a basket of securities, shares, bonds or commodities traded on an exchange. ETFs track a specific index or track the price of a specific asset.

Elaborating that while the KLCI ETF invests in all the 30 counters in KLCI in accordance to their weighting, it only tracks the index but will not outperform it. Therefore, ETFs are a passive investment instrument, performing in tandem to the index it tracks, but never outperforming, unlike unit trusts.





Investors of KLCI ETF get the same exposure as they would if they invest in the FBM KLCI, but it saves them the hassle of stock picking and investing in individual stocks.



Ong Soon Chong Head of ETF & ESG Investment, i-VCAP Management.

Faiz Wahab, Licensed Financial Planner, Phillip Wealth Planners Sdn Bhd pointed out that ETFs are an alternative to unit trusts.

"Recently a lot of people have been disappointed with their unit trust's fund performance. The unit trusts that are doing well are those using the indexing strategy, which is similar to ETFs, but for a lot less in fees," he pointed out.

According to Shyu Boon Eu, VP, Product Development, Bursa Malaysia, a survey conducted by the bourse found that 80% of the respondents had heard of ETFs but only 16% had dabbled in it. More than 60% indicated that their reluctance to trade was due to unfamiliarity with the instrument and how it works.







Lange 20 Listed ETFs on Bursa, categorised based on asset class. These range from equity ETFs, gold or commodity, REITS, bonds and leverage and inverse ETFs.

Shyu hoped more investors will look into ETFs and urged the audience to utilise information on Bursa Academy website to learn more about it.

Ong shared his experience of investors shying away from ETFs due to its low traded volume. He assured investors that the low volume did not hinder the buy/sell transactions in the market, because all ETF issuers in Malaysia are obligated to appoint a market maker.

"Every day the market maker will bid an offer on both sides of the price, so don't worry about liquidity," he said.

ESG IMPACT ON INVESTMENT DECISIONS

The influence of the 17 United Nation's Sustainable Development Goals (UNSDG) is driving decisions at listed entities, and while the integration of Environmental, Social and Governance (ESG) into the investment process has gained traction recently, Neoh Jia Man, Portfolio Manager at TradeView Capital noted that he is yet to receive a query on this from his investors.

Moderating a panel discussion entitled 'The Rise of ESG Investing: What you need to know for the future,' Neoh opined that the level of knowledge of ESG matters among retail investors was still very low.

Dr. Renard Siew, Head of Sustainability, Yinson Holdings Bhd pointed out that over the years, regulators, such as Bursa Malaysia have launched an enhanced sustainability reporting framework which mandates public listed companies to report on nine core areas across the E, S and G.



"These areas include things like climate change, the amount of carbon the company emits, how they are performing with waste and water management. While on the social side there are issues surrounding health and safety and human rights. The governance covers anti-bribery and anti-corruption, and what is in place to make sure the company implements best practices," he explained.



ESG has become a mandatory disclosure element in listed companies' annual reports, however knowledge about it is still low among the retail investors.



ESG compliance for instance in areas of human rights can result in sanctions against the company's products in the international market, resulting in severe losses, which also impact investors.

Siew noted that while retail investors may not yet be woke on ESG issues, institutional investors are very adamant on compliance.


"We are constantly receiving queries from big funds asking about our ESG initiatives. Studies have proven that ESG compliance generates high returns on investments," he added.

He opined that if companies do not comply with the ESG reporting requirements mandated by regulatory bodies, they will be caught out eventually, and these are things that retail investors need to look out for in making stock picks.

There are many facets to ESG and apart from its ethical consideration, implementing ESG also impacts the bottom-line positively.


FRIDAY JUNE 16 2023 Invest | 35

"Let's take for instance good corporate governance, the importance of having competent directors on the board to make proper decisions for the management. In the event directors and management make a bad decision and it causes losses, it affects the investment of retail investors as well," explained Tracey Ooi, Chief Financial Officer, Sunview Group Bhd.



To narrow down selection of ESG compliant counters, Ooi suggested that investors could look for companies that are already in the green industry or companies that are taking care of the social aspects of business. To gauge their ESG performance, or claims made towards sustainability initiatives undertaken, Siew suggested looking at the statistics that support the success of an ESG initiative.

The line-up of speakers for the 2-day event proposed numerous investment strategies and key tips on growing investment. Kathlyn Toh, Founder and Chief Trainer, Beyond Insights warned that in a challenging year, like last year and this year, investing



can be dangerous if the investor is not equipped with the right knowledge. One of the key skills to hone, she noted, is to know when to cut loss.



Lim Dau Hee ShareInvestor's Chief **Operating Officer**



As Warren Buffet says, Rule No.1 is to never lose money and Rule No.2 is to never forget Rule No.1



Lim Dau Hee, ShareInvestor's Chief Operating Officer, who has been trading the market for the past 25 years, shared that leveraging the power of compounding is the key to making money. He advised starting with a reasonable target of 10% growth per year.

"Even the top money managers make 15% - 20% consistently every year," he said.

Like Toh of Beyond Insights, Lim too called on investors to know when to cut losses and exit a poor performing counter.



Billy Song Assistant Coach, Beyond Insights

This is an amazing platform for investors, and for us to meet with them and answer all their questions. We've had many enquiries today, it is very encouraging. I noticed the interest is coming from all demographic types - young and old, men and women, and to all of them, I advise to start investing immediately. Don't wait.

I am so happy to see this turnout. Every one of us feels the pinch of inflation and devaluation of our ringgit. It's good that people have started to realise that they need to do something about their financial situation. It's not a matter of 'Should I invest?' anymore, 'It is a must!'

This expo is really well done and provides a good opportunity for investors to learn. A lot of them have approached us to know more about what we do and then they compare with other companies too. I have observed a trend of young people who are very interested in investing and they are taking efforts to learn about it. This is good. Moomoo is a Fintech company and we have a lot to offer them. Even ordinary retail investors will be able to understand and use our platform. We simplify everything using technology to help investors make better decisions. We have a lot of tools, tutorials and dedicated learning tools for our investors and we are glad to be able to communicate this to them personally at INVESTFair.



Juncheong Too, **Equity Dealer, MooMoo**

SC OUTLINES PLANS TO WIDEN SOPHISTICATED INVESTOR BASE

ccording to the Securities Commission Malaysia (SC) managing director Kamarudin Hashim, the SC is looking at providing aflexibility for the calculation of high net worth individual thresholds, and expanding the qualification criteria. Moving forward, it will widen the sophisticated investor base by providing flexibilities within the calculation of high net worth individuals threshold, expanding the qualification criteria of sophisticated investors to account for their knowledge and experience.

In his keynote speech at the International Institutional Investor Series 2023 hosted by the Malaysian Association of Asset Managers, he said the aim is to widen the sophisticated investor base which will enhance the domestic capital market.

According to current guidelines, a high net worth individual is a person who possesses RM3 million in net assets and has a gross annual income of RM300,000. Meanwhile, high net worth entities have to maintain RM10 million in assets under management for public companies, or net assets for corporations and partnerships.

He explained that by properly categorising the investors, this will facilitate capital formation as well as enable them to be accorded the appropriate level of regulatory protection. The SC will extend angel investors' participation in other capital market products beyond the private market and micro, small & medium enterprises space. Besides that, the SC will enable companies to offer foreign funds to high net worth entities and institutional investors in the Malaysian capital market. This will be facilitated through an introduction of the foreign exam schemes framework that will be launched by the end of the year.

The framework will have greater diversity to the onshore fund options in the domestic capital market. While the first phase of this framework is targeted at institutional investors and high net worth entities, the SC is also reviewing the next phase of liberalisation to potentially include high net worth individuals, while ensuring controls are in place for parity between domestic and foreign facilities. He reassured the audience that the Malaysian fund management industry shows resilience amid challenging global economic conditions.

Going forward, the performance of the domestic capital market will likely be influenced by key global developments, and is expected to stay resilient and orderly, given ambitious firm macroeconomic fundamentals and continued supportive policy environment.

STRONGER DISINFLATIONARY IMPACT ON EMERGING MARKETS, MALAYSIA'S INFLATION RATE AT 3% AT END 2023 - MOODY'S

Moody's Investors Service expects to see a stronger disinflationary impact on emerging markets (EMs) as opposed to advanced economies, amid the softening in food and energy prices, coupled with a strengthening of EM currencies against the US dollar compared to last year.

In its Cross-Sector Report for Emerging Markets — Global, it said inflation is already within or near central bank targets across most major EMs with inflation-targeting frameworks, and expects price level increases to moderate further by the end of 2024.

Of the 23 EMs covered in the report, sovereigns in the Asia-Pacific region generally have lower levels of inflation, with rates in the low single digits, and is expected to stay at these relatively low levels through 2024.

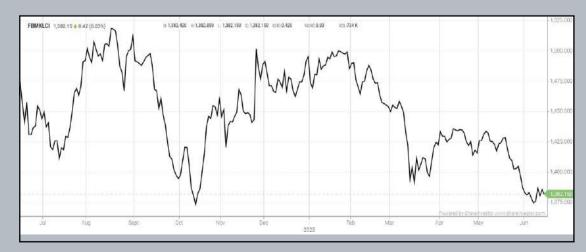
China (A1; stable), Malaysia (A3; stable) and Thailand (Baa1; stable) in particular stand out, where it forecasts year-end inflation at 2.0% (China), 3.0% (Malaysia) and 2.8% (Thailand) in 2023. Malaysia's inflation expectations remain relatively in check after having peaked at 4.7% in August 2022, thanks to the central bank's proactive response to global inflationary pressures as they emerged last year. Malaysia also subsidises essential commodities, which helps to contain inflation from global commodity price shocks.

Overall, tightening global financial conditions and recent banking stresses in the US (Aaa; stable) would continue to challenge the global macroeconomic backdrop for EM sovereigns, which would add to their existing domestic challenges. Although it expects inflation to slow across most major EMs, the outlook for growth is more mixed.

EYE ON THE MARKETS

On Thursday (15June), the Ringgit closed at 4.6225 against the USD and 3.4444 to the Sing Dollar. On Monday (12June), the FBM KLCI opened at 1377.61. As at Friday (16June) 9:00am, the FBM KLCI is up 4.81 points for the week at 1382.42. Over in US, the overnight Dow Jones Industrial Average closed up 428.73 points (+1.26%) to 34,408.06 whilst the

NASDAQ gained 156.34 points (+1.15%) to 13,782.82.



KLCI 1 Year Chart

Invest |41

Over 5 trading days



- ShareInvestor WebPro (www.shareinvestor.com/my)
- Price > Stock Prices
 Select Market: NASDAQ / NYSE / IDX / SET / HKEX / SGX (One bourse at a time)
 select Stocks Tab

- 4. select Ranking Top Gainers or Top Losers (Over 5 Trading Days)
 5. Mouse over Column Layout > select Edit Customs > select Name > select Last Done Price > select 5 Days Change > select 52 Weeks High > select 52 Weeks Low > Mouse Over Column Layout > select Custom

NASDA	O (USD))
117027	Q (OOD)	,

Top Gainers				
Name	Last Done	Change Over 5 Days	52 Weeks High	52 Weeks Low
BROADCOM INC	883.430	+79.230	921.780	415.068
BOOKING HOLDINGS INC	2,671.700	+65.570	2,786.850	1,616.850
NVIDIA CORP	426.530	+41.430	419.380	108.130
ADOBE INC	490.910	+36.910	491.510	274.730
NETFLIX INC	445.270	+35.900	437.270	164.280

Top Losers				
Name	Last Done	Change Over 5 Days	52 Weeks High	52 Weeks Low
ATRION CORP	530.200	-31.600	705.740	500.000
COCA-COLA CONSOLIDATED INC	640.820	-27.950	694.200	405.030
BEIGENE LTD SPON ADS EACH REPR 13 ORD SHS	201.040	-16.020	280.620	124.460
MADRIGAL PHARMACEUTICALS INC	255.530	-13.670	322.670	57.210
MICROSTRATEGY	277.920	-13.010	361.970	132.560

NYSE (USD)

l op Gainers						
Name	Last Done	Change Over 5 Days	52 Weeks High	52 Weeks Low		
BERKSHIRE HATHAWAY INC	516,391.010	+5,551.010	521,999.990	393,012.250		
NVR INC	5,944.960	+138.800	5,986.960	3,576.010		
AUTOZONE INC	2,497.370	+134.180	2,750.000	1,959.580		
METTLER-TOLEDO INTERNATIONAL INC	1,336.290	+40.780	1,615.970	1,065.550		
SERVICENOW INC	574.370	+39.030	567.980	337.000		

lop Losers				
Name	Last Done	Change Over 5 Days	52 Weeks High	52 Weeks Low
TEXAS PACIFIC LAND CORPORATION	1,362.100	-48.180	2,739.000	1,275.860
WHITE MOUNTAINS INSURANCE GROUP	1,394.710	-47.100	1,560.210	1,172.000
HUMANA INC	463.850	-45.980	571.300	418.695
UNITEDHEALTH GROUP INC	465.890	-24.340	558.100	436.510
ELEVANCE HEALTH INC	451.730	-14.530	549.520	428.870

IDX (Rupiah)

Top Gamers					
Name	Last Done	Change Over 5 Days	52 Weeks High	52 Weeks Low	
BAYAN RESOURCES TBK	15,850.000	+2,275.000	24,800.000	5,990.000	
TELEFAST INDONESIA TBK	3,680.000	+790.000	5,900.000	2,310.000	
INDO TAMBANGRAYA MEGAH TBK	24,250.000	+725.000	45,650.000	22,125.000	
DCI INDONESIA TBK	36,800.000	+625.000	43,250.000	31,975.000	
MD PICTURES TBK	3,220.000	+570.000	3,240.000	610.000	

Top Losers				
Name	Last Done	Change Over 5 Days	52 Weeks High	52 Weeks Low
NFC INDONESIA TBK	5,325.000	-675.000	13,375.000	4,780.000
PUDJIADI PRESTIGE	680.000	-365.000	1,295.000	278.000
MASKAPAI REASURANSI INDONESIA TBK	2,320.000	-300.000	6,500.000	1,915.000
PRODIA WIDYAHUSADA TBK	5,550.000	-300.000	6,500.000	4,910.000
GUDANG GARAM TBK	27,750.000	-250.000	31,950.000	16,500.000

SET (Thai Baht)

Top Gainers				
Name	Last Done	Change Over 5 Days	52 Weeks High	52 Weeks Low
OHTL	488.000	+12.000	610.000	316.000
INSURE	141.000	+11.000	700.000	123.000
DELTA	111.500	+8.000	115.400	28.700
BKI	313.000	+7.000	317.000	267.000
CBG	69.000	+3.500	116.000	62.750

10p Loseis				
Name	Last Done	Change Over 5 Days	52 Weeks High	52 Weeks Low
NEW	137.000	-39.000	210.000	53.250
ADVANC-F	217.000	-18.000	299.000	184.000
ото	3.840	-12.960	24.400	3.840
BTNC	25.750	-12.750	61.000	10.000
FE	185.000	-10.000	220.000	170.000

HKEX (HKD)

Top Gainers				
Name	Last Done	Change Over 5 Days	52 Weeks High	52 Weeks Low
MOG DIGITECH HOLDINGS LTD	75.650	+26.800	75.900	1.630
BYD COMPANY LIMITED	268.600	+20.800	333.000	161.700
TENCENT HOLDINGS LIMITED	355.000	+20.200	416.600	188.213
BILIBILI INC	142.800	+18.600	231.400	66.100
BAIDU INC	145.900	+15.300	166.300	73.700

Iop Losers				
Name	Last Done	Change Over 5 Days	52 Weeks High	52 Weeks Low
NOAH HOLDINGS PRIVATE WEALTH AND AS	228.000	-37.800	326.800	200.800
BEIGENE LTD	112.000	-20.000	170.500	74.900
SIPAI HEALTH TECHNOLOGY CO LTD	15.980	-8.020	44.600	15.680
MELBOURNE ENTERPRISES	125.000	-5.000	141.900	97.000
INNOVENT BIOLOGICS INC	33.950	-2.550	47.950	21.200

SGX (SGD)

Top Gainers				
Name	Last Done	Change Over 5 Days	52 Weeks High	52 Weeks Low
NIO Inc. USD OV	8.950	+1.230	25.350	7.420
Shangri-La HKD	6.390	+0.990	8.400	4.300
JARDINE C&C	33.960	+0.960	36.850	26.060
VENTURE	15.730	+0.930	18.750	14.540
SIA	7.910	+0.910	7.950	4.990

Top Losers							
Name	Last Done	Change Over 5 Days	52 Weeks High	52 Weeks Low			
UOB	27.920	-0.380	31.400	25.910			
DIGILIFE TECH	2.040	-0.140	2.880	1.100			
HONGKONGLAND USD	4.090	-0.140	5.280	3.800			
LYXOR MSINDIA US\$	24.770	-0.120	-	-			
DBS	31.000	-0.100	35.855	29.009			

Disclaimer: The information on this page is provided as a service to readers. It does not constitute financial advice and/or any investment recommendations. Past performance is not indicative of future results. We assume no liability for damages resulting from or arising out of the use of such information. It would be best if you did your own research to make your personal investment decisions wisely or consult a licenced investment advisor.

ANSWERING WITHOUT DISCLOSING



Devanesan Evanson

Chief Executive Officer, Minority **Shareholders Watch** Group

uring a recently held annual general meeting (AGM) of a large public-listed company (a constituent of the FTSE Bursa Malaysia Top 100 Index or a company with a market capitalisation of RM2 billion and above), there were questions regarding the abrupt resignations of its three directors before the AGM.

As stated in the notice of AGM, the Board had endorsed recommendations from the Board Nomination & Remuneration Committee to reelect three retiring directors who had offered themselves for re-election during the AGM. However, less than four weeks after the issuance of the notice of AGM and just ten days before the meeting, the Company made three separate announcements, all on the same day, in relation to the resignations of the three directors. Subsequently, a revised notice of AGM was released with the three resolutions related to the re-elections of the directors withdrawn and a new resolution included to re-elect a director.

Shareholders who read the announcements were puzzled over their abrupt resignations just days before the AGM, especially not one but three directors who had earlier offered themselves for re-election. Besides, shareholders seeking to vote on the additional resolution had less than a week to get the revised form of proxy filled out and submitted to the registered office in hardcopy or by electronic means.

Paragraph 9.19(12)(b) of the Bursa Malaysia Main Market Listing Requirements compels a listed issuer to make an announcement to the Exchange if there is any change in the composition of the board of directors of the listed issuer, and that the cessation of office of a director must include the reasons given for the cessation. In this case, the reasons given in the company announcements for the resignations of two directors were that both had resigned as independent directors of the Company.

As for the third resigned director, a company announcement said he left the Board as he ceased to be a nominee director of the Special Shareholder of the Company on the Board of the Company as he assumed a new position in the Malaysian civil service. From being a Deputy Secretary General (SecGen) of a department under a government ministry, the said director assumed the role of SecGen of the same department under the same ministry in February 2023. He was recently re-elected and currently sits on the Board of another listed company.

The rather vague reasons provided in the company announcements probably prompted shareholders to raise more questions at the AGM. The Company said the reasons for their resignations were not made known to it when the directors handed in the resignations. It was then revealed that the directors resigned due to personal reasons. The Board respected their decisions and accepted their resignations.

While the Company has attempted to shed light on the reasons for the resignations, shareholders remain in the dark about why the three directors resigned almost simultaneously and abruptly without preempting the Board on their intention to resign. Directors may resign

from boards for various reasons. Under such a scenario, companies should seek immediate clarification from resigning directors and include the reasons for such in company announcements. If necessary, companies should issue timely amendments to the announcements to clear the air.

Boards should provide clarity and transparency to the shareholders, who deserve to know the reasons behind directors' abrupt resignations, as it is essential to maintain the trust and transparency between the company and its shareholders.

Ooi Beng Hooi

Manager, Corporate Monitoring

This article appeared in the The Observer, a weekly newsletter published by The Minority Shareholders Watch Group (MSWG) and reproduced here with their permission. Do follow MSWG's Twitter account at @MSWGMalaysia and share your thought on their tweets from time to time.



INSIDER ACTIVITY

FRIDAY JUNE 16 2023 Invest | 45

DEFINITION: Insider Activity shows the trades made by substantial shareholders or directors of the company. Purchases by the directors and company share buyback may indicate the share price is undervalued and brings confidence to the price trend of the share price.



Notice Period is 04th June - 10th June 2023

ShareInvestor WebPro > Fundamental > Insider Trades > click Search tab > Select Bursa > click Stock name > scroll up and leave at <Select Counter> Type Date Range for Announcement Date > click Search

Notice Period is 04th Jui	ne – 10th Ju	ne 2023			
Effective Change Date	Stock Name	Buyer/ Seller Name [Classification]	Bought / (Sold) ['000]	No. of S After Tra	
			Total	Total	% Held
02 JUN 2023 - 02 JUN 2023	ABLEGRP	MADAM CHONG WEI KOON [DIR/CEO]	0.1	3,001	1.14
31 MAY 2023 - 31 MAY 2023	ABMB	EMPLOYEES PROVIDENT FUND BOARD [SSH]	863	158,554	10.242
01 JUN 2023 - 06 JUN 2023	ADVPKG	MR PETER LING EE KONG [DIR/CEO]	11	8,450	10.481
01 JUN 2023 - 06 JUN 2023	ADVPKG	MR PETER LING EE KONG [SSH]	11	8,450	10.481
09 JUN 2023 - 09 JUN 2023	AHEALTH	DATUK NOHARUDDIN BIN NORDIN @ HARUN [DIR/CEO]	20	60	0.008
09 JUN 2023 - 09 JUN 2023	AHEALTH	DATUK PHANG AH TONG [DIR/CEO]	5	15	0.002
09 JUN 2023 - 09 JUN 2023	AHEALTH	MISS LE WAT SU [DIR/CEO]	545	30	0.004
09 JUN 2023 - 09 JUN 2023	AHEALTH	MR LEONG KHAI CHEONG [DIR/CEO]	10	1,636	0.228
	AHEALTH		147		
09 JUN 2023 - 09 JUN 2023		MR ROBERT DOBSON MILLNER [DIR/CEO]		441	0.061
08 JUN 2023 - 08 JUN 2023	AIRPORT	KUMPULAN WANG PERSARAAN (DIPERBADANKAN) [SSH]	208	112381	6.735
06 JUN 2023 - 06 JUN 2023	AIRPORT	EMPLOYEES PROVIDENT FUND BOARD [SSH]	195	225451	13.512
07 JUN 2023 - 07 JUN 2023	AIRPORT	KUMPULAN WANG PERSARAAN (DIPERBADANKAN) [SSH]	6	112173	6.723
02 JUN 2023 - 02 JUN 2023	AIRPORT	EMPLOYEES PROVIDENT FUND BOARD [SSH]	68	225,645	13.523
06 JUN 2023 - 06 JUN 2023	AIRPORT	KUMPULAN WANG PERSARAAN (DIPERBADANKAN) [SSH]	100	112,167	6.723
01 JUN 2023 - 01 JUN 2023	AIRPORT	EMPLOYEES PROVIDENT FUND BOARD [SSH]	16	225,577	13.519
02 JUN 2023 - 02 JUN 2023	AIRPORT	KUMPULAN WANG PERSARAAN (DIPERBADANKAN) [SSH]	16	112,067	6.717
06 JUN 2023 - 07 JUN 2023	ANCOMNY	MR CHAN THYE SENG [DIR/CEO]	-92	10,750	1.151
01 JUN 2023 - 01 JUN 2023	ANCOMNY	MR LEE CHEUN WEI [DIR/CEO]	65	73,257	7.842
01 JUN 2023 - 01 JUN 2023	ANCOMNY	MR LEE CHEUN WEI [SSH]	65	73,257	7.842
06 JUN 2023 - 07 JUN 2023	APB	MR YAP SWEE SANG [DIR/CEO]	-15,298	20,695	18.66
25 MAY 2023 - 25 MAY 2023	ASIAPLY	SOUTHERN REALTY RESOURCE SDN. BHD. [SSH]	3,000	59,001	6.155
07 JUN 2023 - 07 JUN 2023	ATRIUM	MR CHAN KAM TUCK [SSH]	100	63,460	23.898
06 JUN 2023 - 06 JUN 2023	ATRIUM	MR CHAN KAM TUCK [SSH]	50	63,361	23.86
31 MAY 2023 - 02 JUN 2023	ATRIUM	MR CHAN KAM TUCK [SSH]	175	63,311	23.841
06 JUN 2023 - 06 JUN 2023	AXIATA	EMPLOYEES PROVIDENT FUND BOARD [SSH]	144	1,551,418	16.902
01 JUN 2023 - 01 JUN 2023	AXIATA	EMPLOYEES PROVIDENT FUND BOARD [SSH]	3,000	1,551,273	16.9
31 MAY 2023 - 31 MAY 2023	AXIATA	EMPLOYEES PROVIDENT FUND BOARD [SSH]	14	1,548,273	16.868
08 JUN 2023 - 08 JUN 2023	BAUTO	DATO' LEE KOK CHUAN [DIR/CEO]	22	175,414	15.024
08 JUN 2023 - 08 JUN 2023	BAUTO	DATO' LEE KOK CHUAN [SSH]	22	175,414	15.024
07 JUN 2023 - 07 JUN 2023	BAUTO	PRUDENTIAL PLC [SSH]	392	72,410	6.202
06 JUN 2023 - 06 JUN 2023	BAUTO	EMPLOYEES PROVIDENT FUND BOARD [SSH]	-300	126,125	10.803
08 JUN 2023 - 08 JUN 2023	BINTAI	DATUK TAY CHOR HAN [DIR/CEO]	3,000	57,930	6.486
08 JUN 2023 - 08 JUN 2023	BINTAI	DATUK TAY CHOR HAN [SSH]	3,000	57,930	6.486
06 JUN 2023 - 08 JUN 2023	BINTAI	DATUK NG CHOON KOON [DIR/CEO]	7,504	32,104	3.594
	BINTAI				0.224
02 JUN 2023 - 02 JUN 2023	BORNOIL	MR WONG SENG LIANG [DIR/CEO]	2,000	2,000	-
06 JUN 2023 - 06 JUN 2023		DATUK JOSEPH LEE YOK MIN @ AMBROSE [DIR/CEO]	36,000	1,615,534	15.02
06 JUN 2023 - 07 JUN 2023	BSTEAD	LEMBAGA TABUNG ANGKATAN TENTERA [SSH]	4,528	1,609,386	79.398
01 JUN 2023 - 02 JUN 2023	BSTEAD	LEMBAGA TABUNG ANGKATAN TENTERA [SSH]	2,497	1,604,858	79.175
01 JUN 2023 - 01 JUN 2023	CAB-WB	MR CHUAH AH BEE [DIR/CEO]	40,975	106,919	45.734
01 JUN 2023 - 01 JUN 2023	CAB-WB	MR CHUAH HOON PHONG [DIR/CEO]	57	4,838	2.069
01 JUN 2023 - 01 JUN 2023	CAB-WB	MR LOO CHOO GEE [DIR/CEO]	2,192	2,192	0.94
06 JUN 2023 - 06 JUN 2023	CDB	EMPLOYEES PROVIDENT FUND BOARD [SSH]	-1,320	1,129,924	9.632
02 JUN 2023 - 02 JUN 2023	CDB	EMPLOYEES PROVIDENT FUND BOARD [SSH]	-1,830	1,131,243	9.643
01 JUN 2023 - 01 JUN 2023	CDB	EMPLOYEES PROVIDENT FUND BOARD [SSH]	-1,229	1,133,073	9.658
31 MAY 2023 - 31 MAY 2023	CDB	EMPLOYEES PROVIDENT FUND BOARD [SSH]	-70	1,134,302	9.669
06 JUN 2023 - 07 JUN 2023	CEPAT	DATIN SERI OOI AH THIN [SSH]	89	119,456	38.66
06 JUN 2023 - 07 JUN 2023	CEPAT	DATO' MAH POOI SOO REALTY SDN. BHD. [SSH]	89	119,456	38.66
06 JUN 2023 - 07 JUN 2023	CEPAT	DATO' SERI MAH KING SENG [DIR/CEO]	89	119,456	38.66
06 JUN 2023 - 07 JUN 2023	CEPAT	DATO' SERI MAH KING SENG [SSH]	89	119,456	38.66
					38.66
06 JUN 2023 - 07 JUN 2023	CEPAT	MHC PLANTATIONS BHD. [SSH]	89	119,456	
06 JUN 2023 - 07 JUN 2023	CEPAT	TAN SRI DR MAH KING THIAN @ MAH KING THIAM [DIR/CEO]	89	119,456	38.66
06 JUN 2023 - 07 JUN 2023	CEPAT	TAN SRI DR MAH KING THIAN @ MAH KING THIAM [SSH]	89	119,456	38.66
02 JUN 2023 - 02 JUN 2023	CHGP	BKNT RESOURCES SDN BHD [SSH]	-500	34,328	6.496
02 JUN 2023 - 02 JUN 2023	CHGP	DATIN LEE TEOH KEE [SSH]	-500	34,837	6.592
02 JUN 2023 - 02 JUN 2023	CHGP	DATO' GOH BOON KOON [SSH]	-500	36,978	6.998
02 JUN 2023 - 02 JUN 2023	CHGP	MR GOH BOON LEONG [SSH]	-500	34,628	6.553
07 JUN 2023 - 07 JUN 2023	CHHB-WB	TAN SRI LEE KIM TIONG @ LEE KIM YEW [SSH]	-11	65,994	51.423
02 JUN 2023 - 06 JUN 2023	CHINHIN	DATUK SERI CHIAU BENG TEIK JP [DIR/CEO]	357	1,063,511	60.106
02 JUN 2023 - 06 JUN 2023	CHINHIN	DATUK SERI CHIAU BENG TEIK JP [SSH]	357	1,063,511	60.106
07 JUN 2023 - 07 JUN 2023	CIMB	KUMPULAN WANG PERSARAAN (DIPERBADANKAN) [SSH]	-1,354	718,484	6.74
06 JUN 2023 - 06 JUN 2023	CIMB	EMPLOYEES PROVIDENT FUND BOARD [SSH]	2,157	1,489,999	13.95
02 JUN 2023 - 02 JUN 2023	CIMB	EMPLOYEES PROVIDENT FUND BOARD [SSH]	1,437	1,487,842	13.95
06 JUN 2023 - 06 JUN 2023	CIMB	KUMPULAN WANG PERSARAAN (DIPERBADANKAN) [SSH]	300	719,838	6.75
02 JUN 2023 - 02 JUN 2023	CIMB	KUMPULAN WANG PERSARAAN (DIPERBADANKAN) [SSH]	-491	719,538	6.74
01 JUN 2023 - 01 JUN 2023	CIMB	EMPLOYEES PROVIDENT FUND BOARD [SSH]	-1,109	1,486,405	13.94

Notice Period is 04th Jui	ie – iotiiju	ile 2023			
Effective Change Date	Stock Name	Buyer/ Seller Name [Classification]	Bought / (Sold) ['000]	No. of S After Tra	
			Total	Total	% Held
31 MAY 2023 - 31 MAY 2023	CIMB	EMPLOYEES PROVIDENT FUND BOARD [SSH]	-100	1,487,514	13.95
06 JUN 2023 - 06 JUN 2023	CITAGLB	KDYMM YDP AGONG AL-SULTAN ADULLAH RI'AYATUDDIN AL-MUSTAFA BILLAH SHAH [SSH]	1,379	33,265	7.967
02 JUN 2023 - 02 JUN 2023	CITAGLB	KDYMM YDP AGONG AL-SULTAN ABDULLAH RI'AYATUDDIN AL-MUSTAFA BILLAH SHAH [SSH]	2,394	31,886	7.637
31 MAY 2023 - 31 MAY 2023	CNOUHUA	MR CHIN KUAN HAOK @ CHEN KOH FOOK [SSH]	140	101,340	15.17
08 JUN 2023 - 08 JUN 2023	DAYANG	DATIN WONG SIEW HONG [SSH]	100	148,943	13.046
08 JUN 2023 - 08 JUN 2023	DAYANG	DATUK LING SUK KIONG [DIR/CEO]	100	148,943	12.865
08 JUN 2023 - 08 JUN 2023	DAYANG	DATUK LING SUK KIONG [SSH]	100	148,943	12.865
08 JUN 2023 - 08 JUN 2023	DAYANG	MR JOE LING SIEW LOUNG @ LIN SHOU LONG [DIR/CEO]	100	148,943	12.864
08 JUN 2023 - 08 JUN 2023	DAYANG	MR JOE LING SIEW LOUNG @ LIN SHOU LONG [SSH]	100	148,943	12.864
01 JUN 2023 - 01 JUN 2023	DLADY	CITIGROUP NOMINEES (TEMPATAN) SDN BHD EMPLOYEES PROVIDENT FUND BOARD [SSH]	-4	7,115	11.116
31 MAY 2023 - 31 MAY 2023	DLADY	CITIGROUP NOMINEES (TEMPATAN) SDN BHD EMPLOYEES PROVIDENT FUND BOARD [SSH]	-0.2	7,119	11.123
30 MAY 2023 - 30 MAY 2023	DLADY	CITIGROUP NOMINEES (TEMPATAN) SDN BHD EMPLOYEES PROVIDENT FUND BOARD [SSH]	-0.3	7,119	11.123
06 JUN 2023 - 07 JUN 2023	ECOFIRS	DATO' TIONG KWING HEE [DIR/CEO]	-1,100	88,253	7.311
06 JUN 2023 - 07 JUN 2023	ECOFIRS	DATO' TIONG KWING HEE [SSH]	-1,100	88,253	7.311
02 JUN 2023 - 02 JUN 2023	ECOFIRS	DATO' TIONG KWING HEE [DIR/CEO]	-89	89,353	7.402
02 JUN 2023 - 02 JUN 2023	ECOFIRS	DATO' TIONG KWING HEE [SSH]	-89	89,353	7.402
06 JUN 2023 - 06 JUN 2023	EDELTEQ	MR CHIN YONG KEONG [DIR/CEO]	-17,280	234,579	44.049
06 JUN 2023 - 06 JUN 2023	EDELTEQ	MR CHIN YONG KEONG [SSH]	-17,280	234,579	44.049
06 JUN 2023 - 06 JUN 2023	EDELTEQ	MR CHIN YUEN FONG [SSH]	-12,960	46,464	8.725
06 JUN 2023 - 06 JUN 2023	EDELTEQ	MR KHONG CHEE SEONG [DIR/CEO]	-12,960	106,908	20.075
06 JUN 2023 - 06 JUN 2023	EDELTEQ	MR KHONG CHEE SEONG [SSH]	-12,960	106,908	20.075
08 JUN 2023 - 08 JUN 2023	ELKDESA	MR TEOH HOCK CHAI @ TEW HOCK CHAI [SSH]	-8,000	189,393	41.642
08 JUN 2023 - 08 JUN 2023	ELKDESA	TEOH HOCK CHAI@TEW HOCK CHAI [DIR/CEO]	-8,000	189,393	41.642
01 JUN 2023 - 02 JUN 2023	ELKDESA	MR TEOH HOCK CHAI @ TEW HOCK CHAI [DIR/CEO]	150	189,393	41.642
01 JUN 2023 - 02 JUN 2023	ELKDESA	MR TEOH HOCK CHAI @ TEW HOCK CHAI [SSH]	150	189,393	41.642
06 JUN 2023 - 06 JUN 2023	F&N	EMPLOYEES PROVIDENT FUND BOARD [SSH]	-296	43,602	11.888
02 JUN 2023 - 02 JUN 2023	F&N	EMPLOYEES PROVIDENT FUND BOARD [SSH]	-29	43,898	11.968
01 JUN 2023 - 01 JUN 2023	F&N	EMPLOYEES PROVIDENT FUND BOARD [SSH]	-155	43,927	11.976
31 MAY 2023 - 31 MAY 2023 09 JUN 2023 - 09 JUN 2023	F&N FFB	EMPLOYEES PROVIDENT FUND BOARD [SSH] MR LOI TUAN EE [SSH]	-140 200	44,081 807,698	12.019 43.148
06 JUN 2023 - 06 JUN 2023	FFB	MR LOI TUAN EE [JSSFI] MR LOI TUAN EE [DIR/CEO]	523	807,498	43.137
06 JUN 2023 - 06 JUN 2023	FFB	MR LOI TUAN EE [DIR/CEO]	523	807,498	43.137
06 JUN 2023 - 06 JUN 2023	FFB	MR LOI TUAN EE [SSH]	523	807,498	43.137
02 JUN 2023 - 02 JUN 2023	GAMUDA	EMPLOYEES PROVIDENT FUND BOARD (EPF BOARD) [SSH]	-432	380,429	14.3
01 JUN 2023 - 01 JUN 2023	GAMUDA	EMPLOYEES PROVIDENT FUND BOARD (EPF BOARD) [SSH]	-974	380,861	14.31
31 MAY 2023 - 31 MAY 2023	GAMUDA	EMPLOYEES PROVIDENT FUND BOARD (EPF BOARD) [SSH]	-400	381,835	14.35
02 JUN 2023 - 02 JUN 2023	GASMSIA	EMPLOYEES PROVIDENT FUND BOARD [SSH]	2,000	68,760	5.355
31 MAY 2023 - 31 MAY 2023	GASMSIA	EMPLOYEES PROVIDENT FUND BOARD [SSH]	2,206	66,760	5.199
02 JUN 2023 - 02 JUN 2023	GCAP	MR LEE POH HIN [SSH]	83	37,949	11.778
01 JUN 2023 - 01 JUN 2023	GENETEC	MR CHEN KHAI VOON [SSH]	-25,000	112,009	14.931
06 JUN 2023 - 06 JUN 2023	GESHEN	MR CHAN CHOONG KONG [SSH]	-40,000	34,727	31.466
06 JUN 2023 - 06 JUN 2023	GESHEN	MR KEH CHUAN SENG [DIR/CEO]	30,800	30,800	27.909
06 JUN 2023 - 06 JUN 2023	GESHEN	MR LEE HAI PENG [DIR/CEO]	4,200	4,200	3.806
06 JUN 2023 - 06 JUN 2023	GESHEN	PELITA NIAGAMAS SDN. BHD. [SSH]	-35,000	34,626	31.375
08 JUN 2023 - 08 JUN 2023	нск	HIICHIIKOK EQUITIES SDN BHD [SSH]	-8,100	246,069	50.55
08 JUN 2023 - 08 JUN 2023	HCK	TAN SRI HII CHII KOK @ HII CHEE KOK [DIR/CEO]	-8,100	248,119	50.971
08 JUN 2023 - 08 JUN 2023	HCK	TAN SRI HII CHII KOK @ HII CHEE KOK [SSH]	-8,100	248,119	50.971
08 JUN 2023 - 08 JUN 2023	HCK-WA	TAN SRI HII CHII KOK @ HII CHEE KOK [DIR/CEO]	3,100	50,138	34.193
07 JUN 2023 - 07 JUN 2023	HEKTAR	HEKTAR BLACK SDN BHD [SSH]	-100	135,221	27.11
07 JUN 2023 - 07 JUN 2023	HHRG	MR GOH BOON LEONG [SSH]	-500	261,764	30.415
08 JUN 2023 - 08 JUN 2023	HIBISCS	DATO: SRI ROUSHAN ARUMUGAM [DIR/CEO]	50	38,561	1.916
07 JUN 2023 - 07 JUN 2023	HIBISCS	DATO' SRI ROUSHAN ARUMUGAM [DIR/CEO]	200	38,511	1.913
06 JUN 2023 - 06 JUN 2023	HLBANK	EMPLOYEES PROVIDENT FUND BOARD [SSH]	1,540	224,240	10.747
02 JUN 2023 - 02 JUN 2023	HLBANK	EMPLOYEES PROVIDENT FUND BOARD [SSH]	37	222,700	10.673
01 JUN 2023 - 01 JUN 2023 31 MAY 2023 - 31 MAY 2023	HLBANK	EMPLOYEES PROVIDENT FUND BOARD [SSH] EMPLOYEES PROVIDENT FUND BOARD [SSH]	858	222,663	10.671
02 JUN 2023 - 02 JUN 2023	IGBCR	MISS ELIZABETH TAN HUI NING [DIR/CEO]	140	776	0.033
06 JUN 2023 - 06 JUN 2023	IHH	EMPLOYEES PROVIDENT FUND BOARD [SSH]	-523	897,144	10.187
02 JUN 2023 - 02 JUN 2023	IHH	EMPLOYEES PROVIDENT FUND BOARD [SSH]	-359	897,144	10.187
01 JUN 2023 - 01 JUN 2023	IHH	EMPLOYEES PROVIDENT FUND BOARD [SSH]	-1,624	898,026	10.193
31 MAY 2023 - 31 MAY 2023	IHH	EMPLOYEES PROVIDENT FUND BOARD [SSH]	-583	899,650	10.215
02 JUN 2023 - 02 JUN 2023	IJM	KUMPULAN WANG PERSARAAN (DIPERBADANKAN) [SSH]	-84	296,129	8.43
		, ,,,,,,,,			

Disclaimer: The Information in Insider Activity is extracted from www.shareinvestor.com/fundamental/insider_trades. The information on this page is provided as a service to readers. It does not constitute financial advice and/or any investment recommendations. We assume no liability for damages resulting from or arising out of the use of such information. Whilst every effort is made to ensure accuracy, the information presented is not the official record of shareholder filings. Readers are advised to read the original filings on the Bursa Malaysia website at www.bursamalaysia.com







StromWatch Asia Tele:+65.9817.3378 Email: ll.stromasia@gmail.com <u>WWW.STROMWATCH.SWISS</u>

Per	Notice Period is 04th Jur	ne – 10th Ju	ne 2023				Notice Period is 04th Jur	ne <i>–</i> 10th Ju	ne 2023			
	Effective Change Date		Buyer/ Seller Name [Classification]	/ (Sold) ['000]	After Tra	de ['000]	Effective Change Date		Buyer/ Seller Name [Classification]	/ (Sold) ['000]	After Tra	de ['000]
1000 1000	31 MAY 2023 - 31 MAY 2023	IJM	URUSHARTA JAMAAH SDN BHD [SSH]				08 JUN 2023 - 08 JUN 2023	NGGB	DATO' LIM THIAM HUAT [DIR/CFO]			% Held
1000 1000										_		13.418
Manufacilla (06 JUN 2023 - 07 JUN 2023	JETSON	MR KINGTON TONG KUM LOONG [SSH]	6,689	65,576	24.472	08 JUN 2023 - 08 JUN 2023	NGGB	MISS LIM KAH YEE [DIR/CEO]	1,350	85,780	10.203
Mathematical	02 JUN 2023 - 02 JUN 2023	JETSON	MR KINGTON TONG KUM LOONG [DIR/CEO]	2,540	58,888	21.976	08 JUN 2023 - 08 JUN 2023	NGGB	MISS LIM KAH YEE [SSH]	1,350	85,780	10.203
Омероновной водинентация об трайнент водразовательной водитация	02 JUN 2023 - 02 JUN 2023	JETSON	MR KINGTON TONG KUM LOONG [SSH]	2,540	58,888	21.976	08 JUN 2023 - 08 JUN 2023	NGGB	MISS LIM KAH YEN [DIR/CEO]	1,350	101,477	12.07
Ож. 19.00.00000000000000000000000000000000	06 JUN 2023 - 06 JUN 2023	JSB-WB	ENCIK JEEFRI BIN MUHAMAD YUSUP [DIR/CEO]	350	3,165	2.078	08 JUN 2023 - 08 JUN 2023	NGGB	MISS LIM KAH YEN [SSH]	1,350	101,477	12.07
CHAIR COLORSCHAIR COLORS </td <td>06 JUN 2023 - 06 JUN 2023</td> <td>KAB</td> <td>MR KINGTON TONG KUM LOONG [SSH]</td> <td>-6,400</td> <td>367,480</td> <td>20.33</td> <td>06 JUN 2023 - 06 JUN 2023</td> <td>NGGB</td> <td>DATO' LIM THIAM HUAT [DIR/CEO]</td> <td>330</td> <td>111,462</td> <td>13.258</td>	06 JUN 2023 - 06 JUN 2023	KAB	MR KINGTON TONG KUM LOONG [SSH]	-6,400	367,480	20.33	06 JUN 2023 - 06 JUN 2023	NGGB	DATO' LIM THIAM HUAT [DIR/CEO]	330	111,462	13.258
CONTINE NAMECONTINE NAME </td <td></td> <td></td> <td></td> <td></td> <td>-</td> <td></td> <td></td> <td></td> <td></td> <td></td> <td></td> <td>13.258</td>					-							13.258
1000 1000											-	_
Сентация (от тейноворовой вод												
14.00 14.00 <th< td=""><td></td><td></td><td></td><td></td><td></td><td></td><td></td><td></td><td></td><td></td><td></td><td></td></th<>												
MARCHANDELLAMERS CATALON STATES AND ASSESSMENT AS ASSESSMENT	07 JUN 2023 - 08 JUN 2023	KSENG	MR HO KIM SWEE @ HO KIAN GUAN [SSH]	951	128,461	35.753	06 JUN 2023 - 06 JUN 2023	орсом	DATO' ONG CHOO MENG [SSH]	8,112	89,250	23.241
MATCHINGRAMERS OF THE STATE	01 JUN 2023 - 01 JUN 2023	КҮМ	MR LEE JI JIN DARREN [DIR/CEO]	150	1,810	1.186	06 JUN 2023 - 06 JUN 2023	ORIENT	EMPLOYEE PROVIDENT FUND BOARD [SSH]	-16	55,166	8.892
MADER METOMER MADER CALLED MADER	01 JUN 2023 - 01 JUN 2023	КҮМ	MR LIM TZE THEAN [DIR/CEO]	200	25,050	16.415	31 MAY 2023 - 31 MAY 2023	ORIENT	EMPLOYEE PROVIDENT FUND BOARD [SSH]	-5	55,182	8.895
MANDERSIANDERS	01 JUN 2023 - 01 JUN 2023	КҮМ		200	25,050	16.415		OVH	MR KENNY RONALD NGALIN [DIR/CEO]	-1,451	52,072	12.4
CAMERY CALLERY OF THE STREET STATES AND STR										-		
Mean columnMean of the state of					-							
MATHER STATES AND THE STATES											-	
Междундам (от.) Ден об транен об тра					1							
Changer and Many BillSummary And Many Summary										-		10.069
1968/1969/1969/1969/1969/1969/1969/1969/	01 JUN 2023 - 01 JUN 2023	LSH	DATUK LIM KENG GUAN [DIR/CEO]	-100	573,351	81.17	06 JUN 2023 - 06 JUN 2023	PBBANK	EMPLOYEES PROVIDENT FUND BOARD [SSH]	145		15.11
10000 100000 100000 100000 100000 100000 100000 100000 100000 100000 100000 100000 100000 100000 1000000 1000000 1000000 1000000 1000000 10000000 10000000 100000000 10000000000 10000000000000 1000000000000000000000000000000000000	01 JUN 2023 - 01 JUN 2023	LSH	DATUK LIM KENG GUAN [SSH]	-100	573,351	81.17	02 JUN 2023 - 02 JUN 2023	PBBANK	EMPLOYEES PROVIDENT FUND BOARD [SSH]	400	2,933,591	15.11
MARCHARD 1000 MARCHARD 10000 MARCHARD 10000 MARCHARD 10000 MARCH	01 JUN 2023 - 01 JUN 2023	LSH	MADAM LIM PAK LIAN [DIR/CEO]	-100	573,351	81.17	06 JUN 2023 - 07 JUN 2023	PENERGY	OBYU HOLDINGS SDN. BHD. [SSH]	106	95,902	29.881
Mathematical mat											-	
MACHERY OR MAYMACHERY OR MACHERY OR MACHE					1							
MARCHESTEATH STATESTATE STATE												
Mathematical Ma					-							
CAMERADY SAME AND TRANSPORTS ASSETTING TOWER SAME AND TRANSPORTS AND					-							29.848
MANDERS MANDERS CONTRIBUTION OF THE STATE OF THE STA		MAGNI		-						69		29.848
NAME OF THE PARTY	01 JUN 2023 - 01 JUN 2023	MATRIX	EMPLOYEES PROVIDENT FUND BOARD [SSH]	1,570	122,551	9.793	02 JUN 2023 - 02 JUN 2023	PENTA	EMPLOYEES PROVIDENT FUND BOARD [SSH]	159	47,626	6.695
CHAMER OF THE PROPERTY	31 MAY 2023 - 31 MAY 2023	MATRIX	EMPLOYEES PROVIDENT FUND BOARD [SSH]	1,598	120,980	9.668	31 MAY 2023 - 31 MAY 2023	PENTA	EMPLOYEES PROVIDENT FUND BOARD [SSH]	6	47,467	6.673
Negligible series of the serie	06 JUN 2023 - 06 JUN 2023	MAYBANK	EMPLOYEES PROVIDENT FUND BOARD [SSH]	-3,558	1,614,290	13.392	06 JUN 2023 - 06 JUN 2023	PETGAS	EMPLOYEES PROVIDENT FUND BOARD [SSH]	16	280,260	14.164
CAMERY CAMERY MAY BE AMERICAN CONTROLOGISMEN OF A 1979 A	07 JUN 2023 - 07 JUN 2023	MAYBANK		-82	607,025	5.036	02 JUN 2023 - 02 JUN 2023		EMPLOYEES PROVIDENT FUND BOARD [SSH]		280,244	14.163
回性性	02 JUN 2023 - 02 JUN 2023	MAYBANK	EMPLOYEES PROVIDENT FUND BOARD [SSH]	-3,155	1,617,848	13.422						
MANAMERY DEPTITION OF THE PRESENTATION OF T	01 JUN 2023 - 01 JUN 2023	MAYBANK	EMPLOYEES PROVIDENT FUND BOARD [SSH]	-5,578	1,621,003	13.448					-	
NAME OF THE PART O	31 MAY 2023 - 31 MAY 2023	MAYBANK	EMPLOYEES PROVIDENT FUND BOARD [SSH]	-5,200	1,626,963	13.497	02 0014 2020 - 02 0014 2020	103		-110	39,191	3.007
NAME OF THE PARTICIPATION OF T	02 JUN 2023 - 02 JUN 2023	MBMR	EMPLOYEES PROVIDENT FUND BOARD [SSH]	80	32,751	8.379	06 JUN 2023 - 06 JUN 2023		EMPLOYEES PROVIDENT FUND BOARD [SSH]		143,307	10.074
CARDEDURGATION DESCRIPTION OF THE PROPERTY OF THE PROP												10.049
Progression										_		
CAMERATION DESCRIPTION OF MATERIAN DESCRIPTION OF MATE											-	
Межда 1 май 1	02 JUN 2023 - 02 JUN 2023	MBRIGHT	DATO' LEE WAI MUN DIMP. JP. [DIR/CEO]	14,000	1,203,896	51.514	02 JUN 2023 - 02 JUN 2023	RCECAP	AMCORP GROUP BERHAD [SSH]	31	429,032	58.543
回り、	02 JUN 2023 - 02 JUN 2023	MBRIGHT	DATO' LEE WAI MUN DIMP. JP. [SSH]	14,000	1,203,896	51.514	02 JUN 2023 - 02 JUN 2023	RCECAP	CEMPAKA EMPAYAR SDN BHD [SSH]	31	429032	58.543
の	02 JUN 2023 - 02 JUN 2023	MBRIGHT	LEADING VENTURES SDN. BHD. [SSH]	14,000	1,203,896	51.514	02 JUN 2023 - 02 JUN 2023	RCECAP	CLEAR GOAL SDN BHD [SSH]	31	429,032	58.543
の	08 JUN 2023 - 08 JUN 2023	MEDIA	JAG CAPITAL HOLDINGS SDN BHD [SSH]	1,553	277,264	24.997	02 JUN 2023 - 02 JUN 2023	RCECAP	TAN SRI AZMAN HASHIM [SSH]		430,532	58.748
の												
回りまた。												
0.00000000000000000000000000000000000												
Page												
Minimax					1	12.886		RHBBANK			-	
MINIORATION MINIORATION MINIORATE	06 JUN 2023 - 06 JUN 2023	MISC		269	241,887	5.418	07 JUN 2023 - 07 JUN 2023	RHBBANK	KUMPULAN WANG PERSARAAN (DIPERBADANKAN) [SSH]	-580	246,584	5.753
MAY COLOR - 1	01 JUN 2023 - 01 JUN 2023	MISC		-4,940	576.455	12.914	02 JUN 2023 - 02 JUN 2023	RHBBANK	EMPLOYEES PROVIDENT FUND BOARD [SSH]	-2,170	1,760,122	41.063
MINIORATION MACK					1							41.114
MAGE MAGA										-		
STATE STAT	06 JUN 2023 - 07 JUN 2023	MMAG	MADAM CHAN SWEE YING [SSH]	37,000	320,625	13.236				-	-	
State Stat	02 JUN 2023 - 02 JUN 2023	MMAG	MADAM CHAN SWEE YING [DIR/CEO]	4,616	283,625	11.708		-			-	
Sun 1902-1-08 Jun 1902-2-08												
								SCNWOLF		9,966		13.058
OJUN 2023 - OJUN 2023 MEHGAD ACT SERI LIM TIONG CHIN [DIR/CEG] 16.65 1.49 1.49 7.0 JUN 2023 - OJUN 2023 4 RRON HOLDING SIRTHER [SIFTING INSTERIEMT SIRTHER [SIFTING MAS ABER]] 11.8 23.69 5.84 0.5 JUN 2023 - OJUN 2023 MFHBCAP DATO SERI LIM TIONG CHIN [DIR/CEG] 5.00 8.00 6.00 7.00 2.00 2.00 2.00 7.00 2.00							01 JUN 2023 - 02 JUN 2023	SCNWOLF	DATO' SRI WONG SZE CHIEN [SSH]	9,966	27,116	13.642
Column 2023 - 0 Jun 2023 MPHBCAP DATO SERILIM TIONG CHIN [DIR/CEQ] 50 10,315 1.469							07 JUN 2023 - 07 JUN 2023	SHANG	ABRDN ASIA LIMITED [SSH]	-118	23,689	5.384
1							07 JUN 2023 - 07 JUN 2023	SHANG		-118	29,821	6.778
Part							07 JUN 2023 - 07 JUN 2023	SHANG		-118	29,821	6.778
CA CA CA CA CA CA CA CA	07 JUN 2023 - 07 JUN 2023	MQTECH	MR CHUNG CHEE YANG [SSH]	-15,000	88,000	6.371	02 JUN 2023 - 02 JUN 2023	SHANG	ABRDN ASIA LIMITED [SSH]	-166	23,807	5.411
AFF	07 JUN 2023 - 07 JUN 2023	MRDIY	MR TAN YU YEH [DIR/CEO]	144	4,870,457	51.63	02 JUN 2023 - 02 JUN 2023	SHANG		-166	29,939	6.804
66 JUN 2023 - 06 JUN 2023 MRDIY MR TAN YU YEH [DIR/CEO] 134 4,870,314 51,628 134 51,628 134 51	07 JUN 2023 - 07 JUN 2023	MRDIY	MR TAN YU YEH [SSH]	144	4,870,457	51.63	02 JUN 2023 - 02 JUN 2023	SHANG		-166	29.939	6.804
66 JUN 2023 - 06 JUN 2023 MRDIY MRTAN YU YEH [SSH] 134 4,870,314 51,628 31 MAY 2023 - 31 MAY 2023 - 31 MAY 2023 MRDIY EMPLOYEES PROVIDENT FUND BOARD [SSH] 467 507,935 5.384 51,628 51,023 51												_
31 MAY 2023 -									ABRDN HOLDINGS LIMITED (FORMERLY KNOWN AS ABER-			
02 JUN 2023 - 02 JUN 2023 MYEG KUMPULAN WANG PERSARAAN (DIPERBADANKAN) [SSH] -2,027 550,103 7,428 31 MAY 2023 - 31 MAY 2023 SIME EMPLOYEES PROVIDENT FUND BOARD [SSH] 2,274 933,355 13,694 06 JUN 2023 - 02 JUN 2023 NESTLE EMPLOYEES PROVIDENT FUND BOARD [SSH] 28 21,430 9,139 07 JUN 2023 - 07 JUN 2023 SIME LE WIND LAN WANG PERSARAAN (DIPERBADANKAN) [SSH] 334 460,920 6,664 01 JUN 2023 - 01 JUN 2023 NESTLE EMPLOYEES PROVIDENT FUND BOARD [SSH] -1 21,402 9,127 06 JUN 2023 - 02 JUN 2023 SIMEPLT EMPLOYEES PROVIDENT FUND BOARD [SSH] 79 1,009,051 14,591 31 MAY 2023 - 31 MAY 2023 - 31 MAY 2023 NESTLE EMPLOYEES PROVIDENT FUND BOARD [SSH] -1 21,403 9,127 06 JUN 2023 - 02 JUN 2023 - 02 JUN 2023 SIMEPLT EMPLOYEES PROVIDENT FUND BOARD [SSH] 263 1,008,972 14,591 31 MAY 2023 - 31 MAY 2023 - 31 MAY 2023 NEEPLT EMPLOYEES PROVIDENT FUND BOARD [SSH] 263 1,008,972 14,591 05 JUN 2023 -									DEEN ASSET MANAGEMENT PLC) [SSH]			
05 JUN 2023 - 05 JUN 2023 NESTLE EMPLOYEES PROVIDENT FUND BOARD [SSH] 28 21,430 9.139 07 JUN 2023 - 07 JUN 2023 - 07 JUN 2023 - 07 JUN 2023 - 08 JUN 2023 -												_
02 JUN 2023 - 02 JUN 2023 NESTLE EMPLOYEES PROVIDENT FUND BOARD [SSH] -1 21,402 9.127 06 JUN 2023 - 05 JUN 2023 SIMEPLT EMPLOYEES PROVIDENT FUND BOARD [SSH] 79 1,009,051 14,591 31 MAY 2023 - 31 MAY 2023 - 31 MAY 2023 NESTLE EMPLOYEES PROVIDENT FUND BOARD [SSH] -10 21,403 9.127 02 JUN 2023 - 02 JUN 2023 SIMEPLT EMPLOYEES PROVIDENT FUND BOARD [SSH] 79 1,009,051 14,591 31 MAY 2023 - 31 MAY 2023 - 31 MAY 2023 NESTLE EMPLOYEES PROVIDENT FUND BOARD [SSH] 05 21,413 9.132 06 JUN 2023 - 06 JUN 2023 SIMEPLT EMPLOYEES PROVIDENT FUND BOARD [SSH] 40 461,253 6.669												
10 JUN 2023 - 01 JUN 2023 NESTLE EMPLOYEES PROVIDENT FUND BOARD [SSH] 10 21,403 9,127 21,403 9,127 21,403 9,127 21,403												_
31 MAY 2023 - 31 MAY 2023 NESTLE EMPLOYEES PROVIDENT FUND BOARD [SSH] 0.5 21,413 9.132 0.6 JUN 2023 - 0.6 JUN 2023 SIMEPLT KUMPULAN WANG PERSARAAN (DIPERBADANKAN) [SSH] 40 461,253 6.669												+
												
	08 JUN 2023 - 08 JUN 2023	NEXGRAM	DATO' YEK SIEW LEE [DIR/CEO]	-757	30,566	4.711						14.585



Effective Change DateSame type of the Part (Lastification)Polytham (Date)Polytham (Notice Period is 04th Jui	ne <i>–</i> 10th Ju	ne 2023				
MAY CORRESTSAME AND ASSETSSAME AND ASSETSADDRESSADDRESSADDRESS0.00 AUROZERO GRANDOZO SER SER SAME AND ASSETSBERLOWESS PROVIDENT FUND BOOMERS AND ASSETS1.00 (1.00		Stock		/ (Sold)			
の日から2017年3月か3202				Total	Total	% Held	
60. MIN 2022 P. OB JURIS DE MINOPES PROVIDENT FUND BOARD [SM] 20. MIN 2023 MERS KIMPHALA WINNE PERSARBAAI (DEPERDANAN) [SM] 7.12 13.68 7.68 07. JURI 2023 P. OLI JURI 2023 SERES KIMPHALA WINNE PERSARBAAI (DEPERDANAN) [SM] 7.2 13.79 1.67 02. JURI 2023 P. OLI JURI 2023 SIRIDE DATO HOO WICH CHU [SM] 47 1.20 1.51 02. JURI 2023 P. OLI JURI 2023 SURCISS MIST TAN CHON WICH CHU [SM] 66 1.47 6.72 1.20 02. JURI 2023 P. OLI JURI 2023 SURCISS MIST TAN CHON CHU (DIRECT) 66 7.22 1.00 02. JURI 2023 P. OLI JURI 2023 SURMOW MIST TAN CHON CHU (DIRECT) 66 7.22 1.00 02. JURI 2023 P. OLI JURI 2023 SURMOW MIST TAN CHU (DIRECT) 60 2.22 1.00 02. JURI 2023 P. OLI JURI 2023 SURMOW MADAM SMERICA CHEWA TRAIN TISSHIP 60 2.22 1.00 02. JURI 2023 P. OLI JURI 2023 SURMOW MADAM SMERICA CHEWA TRAIN TISSHIP 60 2.22 1.00 02. JURI 2023 P. OLI JURI 2023 SURMOW MADAM SMERICA CHEWA TRAIN TISSHIP <td< td=""><td>31 MAY 2023 - 31 MAY 2023</td><td>SIMEPLT</td><td>EMPLOYEES PROVIDENT FUND BOARD [SSH]</td><td>2,009</td><td>1,007,759</td><td>14.572</td></td<>	31 MAY 2023 - 31 MAY 2023	SIMEPLT	EMPLOYEES PROVIDENT FUND BOARD [SSH]	2,009	1,007,759	14.572	
07.000020000000000000000000000000000000	08 JUN 2023 - 08 JUN 2023	SKPRES	KUMPULAN WANG PERSARAAN (DIPERBADANKAN) [SSH]	116	133,956	8.574	
01 M 2022 O J JUN 2022 O SPRISS CMICTOTES PROVIDENT FUND BOARD (SMI) 47 (17.00) 17.6 (17.00) 02 J JAN 2023 C J JUN 2023 O SBROED DATO SHOW WE CHOLD (SMS) 47 (17.00) 17.5 (17.00) 55.5 (17.00) 02 J JAN 2023 C J JUN 2023 O SBROED DATO SHOW WE CHOLD (SMS) 47 (17.00) 17.00 (J M) 17.00 (J M	06 JUN 2023 - 06 JUN 2023	SKPRES	EMPLOYEES PROVIDENT FUND BOARD [SSH]	2,040	118,836	7.606	
02 JUN 2022-10 JUN 2022 SERGEL DATO KHOO YM CHOU [DINCED] 472 11,200 5.51 02 JUN 2023-07 JUN 2023 SERGEL DATO KHOO YM CHOU [SER] 472 1,200 5.51 02 JUN 2023-07 JUN 2023 SERGEL DATO THOM REDIRECTO 496 1,104 6,20 02 JUN 2023-07 JUN 2023 SERGEN MAS KONG CHONG LING [BIRCEC] 496 1,92 2,72 03 JUN 2023-07 JUN 2023 SERGEN MAR KONG CHONG LING [BIRCEC] 50 2,12,510 1,42 03 JUN 2023-10 JUN 2023 SERGEN MARCHAS CHERN YEAR THI [BIRCEC] 50 2,12,510 1,44 07 JUN 2023-10 JUN 2023 SERWAY MACHAS SARRIA CHERN YEAR THI [BIRCEC] 50 2,12,510 1,44 07 JUN 2023-10 JUN 2023 SERWAY MERCHAN CHERN YEAR SHIN [SSI] 50 2,12,650 2,44 07 JUN 2023-10 JUN 2023 SERWAY TASS BIRL THERRY YEAR SHIN [SSI] 50 2,12,650 2,44 07 JUN 2023-10 JUN 2023 SERWAY TASS BIRL THERRY YEAR SHIN [SSI] 50 2,12,650 2,44 2,24 07 JUN 2023-10 JUN 2023<	07 JUN 2023 - 07 JUN 2023	SKPRES	KUMPULAN WANG PERSARAAN (DIPERBADANKAN) [SSH]	-742	133,840	8.566	
02.001/02.021-02.001.00201 SIRDED DATO KNIGO YAK CHOU ISSIPI 472 11.200 2.81 06.001.002.002-07.00.00202 SUBURD ADATO KNIGO YAK CHOU ISSIPI 400 2.747 1.32 07.001.002.002-07.00.0022 SUBURD MIST KON CHOUN CHAP (BINCECC) 14 67.209 2.878 07.001.002.002-07.00.00220 SURMOW MIST KONG CHOING (LING (SISSI) 14 67.209 2.878 07.001.002.002-08.00.00220 SURMOW MIST AND CHOING (SISSI) 50 2.012.510 6.481 07.001.002.002-08.00.00220 SURMOW MIST AND CHOING (SISSI) 50 2.012.510 6.481 07.001.002.002.00.00.00220 SURMOW MIST AND CHOING (SISSI) 50 2.012.510 6.402 07.001.002.002.00.00.00220 SURMOW MIST AND CHOING (SISSI) 50 2.012.602 6.402 6.002 07.001.002.002.00.00.0020 SURMOW MIST AND CHOING (SISSI) 50 2.012.602 6.002 2.012.602 6.002 2.012.602 6.002 2.012.602 6.002 6.002.602 6.002 6.002.602 6.002	01 JUN 2023 - 01 JUN 2023	SKPRES	EMPLOYEES PROVIDENT FUND BOARD [SSH]	95	116,796	7.476	
06.00000000000000000000000000000000000	02 JUN 2023 - 02 JUN 2023	SRIDGE	DATO' KHOO YIK CHOU [DIR/CEO]	472	11,290	5.551	
02.0001/03/221-07 JUNN 2020 SUMMOW MERNSCHOND LING EIGENCE) 61.00 67.20 22.70 07.0001/03/221-07 JUNN 2020 SUMMOW MERNSCHOND LING EIGENCE) 61.00 67.20 28.71 03.0001/03/221-07 JUNN 2020 SUMMOW MERNSCHOND LING EIGENCE) 61.00 521.94 8.72 03.001/03/221-08 JUNN 2020 SURWAY MERNSCHORD LING EIGEN TEACH	02 JUN 2023 - 02 JUN 2023	SRIDGE	DATO' KHOO YIK CHOU [SSH]	472	11,290	5.551	
02.0000202-07.00002000000000000000000000	06 JUN 2023 - 07 JUN 2023		DATO' TIONG ING [DIR/CEO]	40			
07.00002007.07.0002000 UNINEDICATOR OF JUNE 2002 SIMMOW MEXICOR CHICKIO LING (SIGNED) 14 67.200.0 28.70 07.00002007.07.000200 SURMOW MEXICOR CHICKIO LING (SIGNED) 61 67.200 28.70 07.000202.07.000200 SURMOW MEXICOR CHICKION LING (SIGNED) 60 21.70 0 07.000202.07.000200 SURMOW MADAM SAREHA CHEAN YEAR SHIPSING 50 21.72 0 07.000202.07.000200 SURMOW MADAM SAREHA CHEAN YEAR SHIPSING 50 21.71 0 07.000202.07.000200 SURMOW MER EVAN CHEAN YEAR SHIN ISSHIP 50 21.11 0 07.000202.07.000200 SURMOW RESENDATIO SERIE DI JEFFREY CHEAN FOOK LING AD 50 21.11 0 07.000202.07.000200 SURMOW RESENDATIO SERIE DI JEFFREY CHEAN FOOK LING AD 50 10.11 0 07.000202.07.000200 SURMOW MER EVENT LEVEL LINE SHEED LEFFREY CHEAN FOOK LING AD 50 10.11 0 07.000202.07.000200 SURFREY MER TEST LEVEL LINE SHEED LEFFREY CHEAN FOOK LING AD 10.10 10.11 0 10.11				696			
07.0001/2022-07.000200 SIMMOV MIX KORIG CHIONG UNS ISSISI 14 67.200 25.20 15.20 12.30 12.30 15.20 </td <td></td> <td></td> <td></td> <td></td> <td></td> <td></td>							
1							
7. UNI					-		
7.							
07.00.00.00.00.00.00.00.00.00.00.00.00.0							
07.1 JUN 2023 - 08 JUN 2023 SUNWAY REVAN CHEAH YEAR SHIN [SSH] 50.00 23.16.763 64.82 07.1 JUN 2023 - 08 JUN 2023 SUNWAY PLAIN SHI DATIN SERI (DRI SUSAN CHEAH SEOK CHENG) 50.00 23.16.763 64.90 07.1 JUN 2023 - 08 JUN 2023 SUNWAY TAN SHI DATO' SERI DATE'FREY CHEAH FOOK LING AO 50.00 23.16.763 64.90 08.1 JUN 2023 - 08 JUN 2023 SYNEROY METAN EU TAH [SSH] 50.00 23.00 74.10 08.1 JUN 2023 - 08 JUN 2023 SYNEROY METAN EU TAH [SSH] 50.00 23.00 74.10 07.1 JUN 2023 - 07 JUN 2023 SYNEROY METAN EU TAH [SSH] 54.00 73.00 74.20 07.1 JUN 2023 - 07 JUN 2023 SYNEROY METAN EU LEUN [DIRYCEO] 74.00 74.00 74.00 08.1 JUN 2023 - 08 JUN 2023 TANAN DATO WONG KUO HEA [SSH] 4 15.12 30.00 08.1 JUN 2023 - 08 JUN 2023 TANAN DATUK AMARA ABDUL HAMED BIN HAJI SERAWI [DIRYCEO] 4 15.11 30.00 08.1 JUN 2023 - 07 JUN 2023 TANAN DATUK AMARA ABDUL HAMED BIN HAJI SERAWI [DIRYCEO] 4 15.11							
07 JUN 2023-08 JUN 2023 SUNWAY PLAN SRI DATIN SERI (DRI) SUSANC HEAR SECK CHEMS 500, 3, 216-758 48-2 07 JUN 2023-08 JUN 2023 SUNWAY TAN SRI DATO SERI DRI JEFFREY CHEAR FOOK LING AD 500, 3, 216-758 46-93 07 JUN 2023-08 JUN 2023 SUNWAY TAN SRI DATO SERI DRI JEFFREY CHEAR FOOK LING AD 500, 37, 500 74-1 08 JUN 2023-08 JUN 2023 SYNERGY METAN EU THAI [DIRCCEQ] 500, 37, 500 74-1 07 JUN 2023-07 JUN 2023 SYNERGY METEN YEL LUEN IDRICCEQ] 148.80 37,488 74-28 07 JUN 2023-07 JUN 2023 SYNERGY METEN YEL LUEN IDRICCEQ] 78 78 70 08 JUN 2023-07 JUN 2023 SYNERGY METEN YEL LUEN IDRICCEQ] 78 78 70 08 JUN 2023-08 JUN 2023 TANAN DATO WONG KUO HEA [DIRCCEQ] 40 151,124 34.00 08 JUN 2023-08 JUN 2023 TANAN DATUK KAMAR ABDUL HAMED BIN HAJI SEPAWI [DIRCCEQ] 40 151,124 34.00 07 JUN 2023-07 JUN 2023 TANAN DATUK KAMAR ABDUL HAMED BIN HAJI SEPAWI [DIRCCEQ] 41 151,119 34.00 07 JUN 2023-07 JUN 2023							
CP JUAN 2023 OB JUAN 2023 SUNWAY TAM SEID ATO 'SERI DATO 'SERI DAT JEFFREY CHEAN FOOK LING AO SOO 2216,763 64 93 07 JUAN 2023 OB JUAN 2023 SUNWAY TAM SEID ATO 'SERI DAT JEFFREY CHEAN FOOK LING AO 30,000 3216,763 64 93 08 JUAN 2023 OB JUAN 2023 SYNERGY METANE LITCHA ISSHI 500 371,880 74 14 07 JUAN 2023 OT JUAN 2023 SYNERGY METANE LITCHA ISSHI 504 371,880 74 29 07 JUAN 2023 OT JUAN 2023 SYNERGY METEN YEE LIDEN ISSHI 14,880 371,880 74 29 07 JUAN 2023 OT JUAN 2023 SYNERGY METEN YEE LIDEN ISSHI 44 133,287 74 29 08 JUAN 2023 OS JUAN 2023 SYNERGY METEN YEE LIDEN ISSHI 44 135,124 34 20 08 JUAN 2023 OS JUAN 2023 TAANN DATOW MONG KUO HEA [SINHOCO] 44 151,124 34 30 08 JUAN 2023 OS JUAN 2023 TAANN DATUK AMARA ABOUL HAMED BIN HAJI SEPAWI [DIRYCEO] 46 151,114 34 30 07 JUAN 2023 OT JUAN 2023 TAANN DATUK AMARA ABOUL HAMED BIN HAJI SEPAWI [DIRYCEO] 45 151,114							
OF JUNN 2023 - OB JUNN 2023 SUNMAY STANSIN DATO'SER DA JEFFREY CHEAH FOOK LING AO SOO. \$216,763 64.93 08 JUNN 2023 - OB JUNN 2023 SYMERGY META EU TAH [DIR/CEG] 500. 370,500 74.1 07 JUNN 2023 - OB JUNN 2023 SYMERGY META EU TAH [SSH] 500. 71,400 74.1 07 JUNN 2023 - OT JUNN 2023 SYMERGY METH YEE LUEN ISSH] 14,88 371,488 72.0 08 JUNN 2023 - OT JUNN 2023 SYMERGY METH YEE LUEN ISSH] 41,88 372,488 72.0 08 JUNN 2023 - OT JUNN 2023 SYMERGY METH YEE [DIR/CEG] 4 183,287 30.2 08 JUNN 2023 - OT JUNN 2023 TARANN DATO WONG KUO HEA [SSH] 4 183,287 30.3 08 JUNN 2023 - OT JUNN 2023 TARANN DATUK AMARA ABOUL HAAKE BIRN HAJI SERAWI [DIR/CEG] 4 151,124 34.00 09 JUNN 2023 - OT JUNN 2023 TARANN DATUK AMARA ABOUL HAAKE BIRN HAJI SERAWI [DIR/CEG] 6 151,124 34.00 07 JUNN 2023 - OT JUNN 2023 TARANN DATUK AMARA ABOUL HAAKE BIRN HAJI SERAWI [DIR/CEG] 4 132,673 32.03 07 JUNN 2023 - OT JUNN 2023 TARANN DATUK AMARA ABOUL HAAKE BIRN HAJI SERAWI [DIR/CEG] 4	07 JUN 2023 - 08 JUN 2023	SUNWAY		500	3,216,763	64.92	
Sey Sey	07 JUN 2023 - 08 JUN 2023	SUNWAY		500	3,216,763	64.93	
0B JUN 2023 - 08 JUN 2023 SYNERGY MR TAN EU TAH ISSHIJ 500 37,0500 74.1 07 JUN 2023 - 07 JUN 2023 SYNERGY MR TEH YEE LUEN [DIR/CEQ] 1,488 371,488 74.288 07 JUN 2023 - 07 JUN 2023 SYNERGY MR TEH YEE LUEN [SIR/CEQ] 1.488 371,488 74.288 08 JUN 2023 - 08 JUN 2023 SYNERGY MISS LEUP BEYEE [DIR/CEQ] 78 78 78 70.20 08 JUN 2023 - 08 JUN 2023 TAANN DATO WONG KUO HEA [SISH] 4 193,287 0.30 08 JUN 2023 - 08 JUN 2023 TAANN DATUK AMARA BABUL HAMED BIN HAJI SERAWI [SIR/CEQ] 4 151,124 34.30 07 JUN 2023 - 07 JUN 2023 TAANN DATUK AMARA BABUL HAMED BIN HAJI SERAWI [SIR/CEQ] 16 151,124 34.30 07 JUN 2023 - 07 JUN 2023 TAANN DATO WONG KUO HEA [SIR/LEGQ] 16 151,124 34.30 07 JUN 2023 - 07 JUN 2023 TAANN DATUK AMARA BABUL HAMED BIN HAJI SERAWI [GIR/CEQ] 16 151,103 34.30 08 JUN 2023 - 06 JUN 2023 TAANN DATO WONG KUO HEA [SIR/LEGA] 48 193,407 29.30	07 JUN 2023 - 08 JUN 2023	SUNWAY		500	3,216,763	64.93	
07 JUN 2023 - 07 JUN 2023 SYNERGY MR TEH YEE LUEN [SIR] 1,488 371,488 72 JUN 2023 - 07 JUN 2023 5YNERGY MR TEH YEE LUEN [SIR] 1,488 371,488 72 JUN 2023 - 08 JUN 2023 5YNERGY MISS LEU PEI YEE [DIR/CEO] 78 78 0.016 09 JUN 2023 - 08 JUN 2023 TAANN DATO WONG KUO HEA [SIR] 4 132,287 29.395 08 JUN 2023 - 08 JUN 2023 TAANN DATO WONG KUO HEA [SIR] 4 151,124 34.309 08 JUN 2023 - 08 JUN 2023 TAANN DATUK AMAR ABDUL HAMED BIN HAJI SEPAWI [DIR/CEO] 4 151,124 34.309 09 JUN 2023 - 07 JUN 2023 TAANN DATUK AMAR ABDUL HAMED BIN HAJI SEPAWI [SIR] 1 151,119 34.309 07 JUN 2023 - 07 JUN 2023 TAANN DATO WONG KUO HEA [SIR] 16 151,119 34.308 07 JUN 2023 - 07 JUN 2023 TAANN DATO WONG KUO HEA [SIR] 16 151,119 34.308 07 JUN 2023 - 07 JUN 2023 TAANN DATO WONG KUO HEA [SIR] 48 132,027 29.309 07 JUN 2023 - 07 JUN 2023 TAANN DATO WONG KUO HEA [SIR] 48 <td>08 JUN 2023 - 08 JUN 2023</td> <td>SYNERGY</td> <td>MR TAN EU TAH [DIR/CEO]</td> <td>500</td> <td>370,500</td> <td>74.1</td>	08 JUN 2023 - 08 JUN 2023	SYNERGY	MR TAN EU TAH [DIR/CEO]	500	370,500	74.1	
07 JUN 2023 - 07 JUN 2023 SYNERGY MR TEH YEE LUEN [SSH] 1,488 371,488 72 90 30 MAY 2023 - 30 MAY 2023 SYNERGY MISS LEU PEI YEE [DIR/CEO] 78 78 0.016 08 JUN 2023 - 30 JUN 2023 TAANN DATO WONG KUO HEA [DIR/CEO] 4 133,287 30.26 08 JUN 2023 - 30 JUN 2023 TAANN DATO WONG KUO HEA [DIR/CEO] 4 151,124 34.309 08 JUN 2023 - 30 JUN 2023 TAANN DATUK AMAR ABDUL HAMED BIN HAJI SEPAWI [DIR/CEO] 4 151,124 34.309 08 JUN 2023 - 07 JUN 2023 TAANN DATUK AMAR ABDUL HAMED BIN HAJI SEPAWI [DIR/CEO] 16 133,283 30.299 07 JUN 2023 - 07 JUN 2023 TAANN DATO WONG KUO HEA [DIR/CEO] 16 133,283 30.295 07 JUN 2023 - 07 JUN 2023 TAANN DATO WONG KUO HEA [DIR/CEO] 16 151,119 34.308 06 JUN 2023 - 07 JUN 2023 TAANN DATO WONG KUO HEA [DIR/CEO] 48 132,467 29.9 06 JUN 2023 - 07 JUN 2023 TAANN DATO WONG KUO HEA [DIR/CEO] 48 151,103 34.305 06 J	08 JUN 2023 - 08 JUN 2023	SYNERGY	MR TAN EU TAH [SSH]	500	370,500	74.1	
30 MAY 2023 - 30 MAY 2023 SYNERGY MISS LIEU PEI YEE [DIR/CEO] 78 78 0.10 08 JUN 2023 - 08 JUN 2023 TAANN DATO WONG KUO HEA [DIR/CEO] 4 132,877 29.395 08 JUN 2023 - 08 JUN 2023 TAANN DATO WONG KUO HEA [SSH] 4 129,477 29.395 08 JUN 2023 - 08 JUN 2023 TAANN DATUK AMARA ABDUL HAMED BIN HAJI SEPAWI [SSH] 4 151,124 34.309 07 JUN 2023 - 07 JUN 2023 TAANN DATUK AMARA ABDUL HAMED BIN HAJI SEPAWI [SSH] 16 151,124 34.308 07 JUN 2023 - 07 JUN 2023 TAANN DATO WONG KUO HEA [SSH] 16 132,233 30.299 07 JUN 2023 - 07 JUN 2023 TAANN DATO WONG KUO HEA [SSH] 16 151,119 34.308 07 JUN 2023 - 06 JUN 2023 TAANN DATO WONG KUO HEA [SSH] 48 132,677 29.30 06 JUN 2023 - 06 JUN 2023 TAANN DATO WONG KUO HEA [SSH] 48 151,03 34.305 06 JUN 2023 - 06 JUN 2023 TAANN DATO WONG KUO HEA [SSH] 48 151,03 34.305 06 JUN 2023 - 07 JUN 2023	07 JUN 2023 - 07 JUN 2023	SYNERGY	MR TEH YEE LUEN [DIR/CEO]	1,488	371,488	74.298	
08 JUN 2023 - 08 JUN 2023 TAANN DATO WONG KUO HEA [DIR/CEO] 4 133,287 30.26 08 JUN 2023 - 08 JUN 2023 TAANN DATO WONG KUO HEA [SSH] 4 129,477 29.395 08 JUN 2023 - 08 JUN 2023 TAANN DATUK AMAR ABDUL HAMED BIN HAJI SEPAWI [DIR/CEO] 4 151,124 34.309 08 JUN 2023 - 07 JUN 2023 TAANN DATUK AMAR ABDUL HAMED BIN HAJI SEPAWI [SSH] 6 151,119 34.309 07 JUN 2023 - 07 JUN 2023 TAANN DATO WONG KUO HEA [DIR/CEO] 16 133,283 30.299 07 JUN 2023 - 07 JUN 2023 TAANN DATO WONG KUO HEA [DIR/CEO] 16 151,119 34.308 07 JUN 2023 - 07 JUN 2023 TAANN DATO WONG KUO HEA [SSH] 16 151,119 34.308 07 JUN 2023 - 07 JUN 2023 TAANN DATO WONG KUO HEA [DIR/CEO] 48 133,267 30.255 06 JUN 2023 - 07 JUN 2023 TAANN DATO WONG KUO HEA [DIR/CEO] 48 151,103 34.305 06 JUN 2023 - 07 JUN 2023 TAANN DATO WONG KUO HEA [DIR/CEO] 48 151,103 34.305 07 JUN 2	07 JUN 2023 - 07 JUN 2023	SYNERGY	MR TEH YEE LUEN [SSH]	1,488	371,488	74.298	
08 JUN 2023 - 08 JUN 2023 TAANN DATO WONG KUO HEA [SSH] 4 129,477 29.395 08 JUN 2023 - 08 JUN 2023 TAANN DATUK AMAR ABDUL HAMED BIN HAJI SEPAWI [DIR/CEO] 4 151,124 34.309 08 JUN 2023 - 07 JUN 2023 TAANN DATUK AMAR ABDUL HAMED BIN HAJI SEPAWI [SSH] 1 151,124 34.308 07 JUN 2023 - 07 JUN 2023 TAANN DATO WONG KUO HEA [DIR/CEO] 16 153,234 29.994 07 JUN 2023 - 07 JUN 2023 TAANN DATO WONG KUO HEA [DIR/CEO] 16 129,473 29.994 07 JUN 2023 - 07 JUN 2023 TAANN DATO WONG KUO HEA [DIR/CEO] 48 151,119 34.308 06 JUN 2023 - 06 JUN 2023 TAANN DATO WONG KUO HEA [DIR/CEO] 48 152,457 29.99 06 JUN 2023 - 06 JUN 2023 TAANN DATO WONG KUO HEA [SSH] 48 151,103 34.305 06 JUN 2023 - 07 JUN 2023 TAANN DATO WONG KUO HEA [SSH] 48 151,103 34.305 06 JUN 2023 - 07 JUN 2023 TAANN DATO WONG KUO HEA [SSH] 48 151,103 34.305 07 JUN 2023 - 0	30 MAY 2023 - 30 MAY 2023	SYNERGY	MISS LIEU PEI YEE [DIR/CEO]	78	78	0.016	
08 JUN 2023 - 08 JUN 2023 TAANN DATUK AMAR ABDUL HAMED BIN HAJI SEPAWI [DIR/CEO] 4 151,124 34,309 08 JUN 2023 - 07 JUN 2023 TAANN DATUK AMAR ABDUL HAMED BIN HAJI SEPAWI [SSH] 4 151,124 34,309 07 JUN 2023 - 07 JUN 2023 TAANN DATUK AMAR ABDUL HAMED BIN HAJI SEPAWI [SSH] 16 151,119 34,308 07 JUN 2023 - 07 JUN 2023 TAANN DATO WONG KUO HEA [DIR/CEO] 16 152,119 34,308 07 JUN 2023 - 07 JUN 2023 TAANN DATO WONG KUO HEA [DIR/CEO] 16 151,119 34,308 06 JUN 2023 - 06 JUN 2023 TAANN DATUK AMAR ABDUL HAMED BIN HAJI SEPAWI [DIR/CEO] 48 133,267 30,255 06 JUN 2023 - 06 JUN 2023 TAANN DATUK AMAR ABDUL HAMED BIN HAJI SEPAWI [DIR/CEO] 48 151,103 34,305 06 JUN 2023 - 07 JUN 2023 TAANN DATUK AMAR ABDUL HAMED BIN HAJI SEPAWI [DIR/CEO] 48 151,103 34,305 07 JUN 2023 - 07 JUN 2023 TAFI DATO' SRI ANDREW LIM ENG GUAN [DIR/CEO] 48 151,103 34,305 07 JUN 2023 - 07 JUN 2023 TAFI DATO' SRI ANDREW LIM ENG GUAN [DIR/CEO]<	08 JUN 2023 - 08 JUN 2023	TAANN	DATO WONG KUO HEA [DIR/CEO]	4	133,287	30.26	
08 JUN 2023 - 08 JUN 2023 TAANN DATUK AMAR ABDUL HAMED BIN HAJI SEPAWI [DIR/CEO] 4 151,124 34.309 08 JUN 2023 - 07 JUN 2023 TAANN DATUK AMAR ABDUL HAMED BIN HAJI SEPAWI [SSH] 4 151,124 34.309 07 JUN 2023 - 07 JUN 2023 TAANN DATUK AMAR ABDUL HAMED BIN HAJI SEPAWI [SSH] 16 151,119 34.308 07 JUN 2023 - 07 JUN 2023 TAANN DATO WONG KUO HEA [DIR/CEO] 16 139,243 29.304 07 JUN 2023 - 07 JUN 2023 TAANN DATO WONG KUO HEA [DIR/CEO] 16 151,119 34.308 06 JUN 2023 - 06 JUN 2023 TAANN DATUK AMAR ABDUL HAMED BIN HAJI SEPAWI [DIR/CEO] 48 132,267 30.255 06 JUN 2023 - 06 JUN 2023 TAANN DATUK AMAR ABDUL HAMED BIN HAJI SEPAWI [DIR/CEO] 48 151,103 34.305 06 JUN 2023 - 07 JUN 2023 TAANN DATUK AMAR ABDUL HAMED BIN HAJI SEPAWI [DIR/CEO] 48 151,103 34.305 07 JUN 2023 - 07 JUN 2023 TAFI DATO' SRI ANDREW LIM ENG GUAN [DIR/CEO] 48 151,103 34.305 07 JUN 2023 - 07 JUN 2023 TAFI DATO' SRI ANDREW LIM ENG GUAN [DIR/CEO]<	08 JUN 2023 - 08 JUN 2023	TAANN	DATO WONG KUO HEA [SSH]	4	129,477	29.395	
08 JUN 2023 - 08 JUN 2023 TAANN DATUK AMAR ABDUL HAMED BIN HAJI SEPAWI [SSH] 4 151,124 34.309 07 JUN 2023 - 07 JUN 2023 TAANN DATUK AMAR ABDUL HAMED BIN HAJI SEPAWI [SSH] 16 151,119 34.308 07 JUN 2023 - 07 JUN 2023 TAANN DATO WONG KUO HEA [SIN-I] 16 152,473 29.394 07 JUN 2023 - 07 JUN 2023 TAANN DATO WONG KUO HEA [SIN-I] 16 151,119 34.308 07 JUN 2023 - 07 JUN 2023 TAANN DATO WONG KUO HEA [SIN-I] 16 151,119 34.308 06 JUN 2023 - 05 JUN 2023 TAANN DATO WONG KUO HEA [SIN-I] 48 133,267 29.39 06 JUN 2023 - 06 JUN 2023 TAANN DATO WONG KUO HEA [SIN-I] 48 129,457 29.39 06 JUN 2023 - 06 JUN 2023 TAANN DATO WAN ABAR ABDUL HAMED BIN HAJI SEPAWI [DIR/CEO] 48 151,103 34.305 07 JUN 2023 - 07 JUN 2023 TAFI DATO WAN ABAR ABDUL HAMED BIN HAJI SEPAWI [DIR/CEO] 134 200,044 52.767 07 JUN 2023 - 07 JUN 2023 TAFI DATO WAN ABAR ABDUL HAMED BIN HAJI SEPAWI [DIR/CEO] 134 200,044<				4	-		
07 JUN 2023 - 07 JUN 2023 TAANN DATUK AMAR ABDUL HAMED BIN HAJI SEPAWI [SSH] 16 151,119 34.308 07 JUN 2023 - 07 JUN 2023 TAANN DATO WONG KUO HEA [DIR/CEO] 16 133,283 30.259 07 JUN 2023 - 07 JUN 2023 TAANN DATO WONG KUO HEA [SSH] 16 129,473 29.34 07 JUN 2023 - 07 JUN 2023 TAANN DATO WONG KUO HEA [DIR/CEO] 16 151,119 34.308 06 JUN 2023 - 05 JUN 2023 TAANN DATO WONG KUO HEA [DIR/CEO] 48 132,657 30.255 06 JUN 2023 - 05 JUN 2023 TAANN DATO WONG KUO HEA [SSH] 48 151,103 34.305 06 JUN 2023 - 05 JUN 2023 TAANN DATUK AMAR ABDUL HAMED BIN HAJI SEPAWI [DIR/CEO] 48 151,103 34.305 07 JUN 2023 - 07 JUN 2023 TAFI DATO' SRI ANDREW LIM ENG GUAN [DIR/CEO] 134 200,049 52.724 07 JUN 2023 - 07 JUN 2023 TAFI DATO' SRI ANDREW LIM ENG GUAN [DIR/CEO] 134 209,098 55.109 07 JUN 2023 - 07 JUN 2023 TAFI DATO' SRI ANDREW LIM ENG GUAN [SSH] 134 209,098 55.109							
07 JUN 2023 - 07 JUN 2023 TAANN DATO WONG KUO HEA [DIR/CEO] 16 133,283 30,299 07 JUN 2023 - 07 JUN 2023 TAANN DATO WONG KUO HEA [SSH] 16 129,473 29,394 07 JUN 2023 - 07 JUN 2023 TAANN DATUK AMAR ABDUL HAMED BIN HAJI SEPAWI [DIR/CEO] 16 151,119 34,308 06 JUN 2023 - 06 JUN 2023 TAANN DATO WONG KUO HEA [SSH] 48 133,267 30,255 06 JUN 2023 - 06 JUN 2023 TAANN DATO WONG KUO HEA [SSH] 48 151,103 34,305 06 JUN 2023 - 06 JUN 2023 TAANN DATUK AMAR ABDUL HAMED BIN HAJI SEPAWI [DIR/CEO] 48 151,103 34,305 06 JUN 2023 - 07 JUN 2023 TAFI ARMANI SYNERGY SDN. BHD. [SSH] 134 200,049 52,724 07 JUN 2023 - 07 JUN 2023 TAFI DATO 'SRI ANDREW LIM ENG GUAN [DIR/CEO] 134 200,049 52,709 07 JUN 2023 - 07 JUN 2023 TAFI DATO 'SRI ANDREW LIM ENG GUAN [SSH] 134 200,214 52,767 07 JUN 2023 - 07 JUN 2023 TAFI DATO 'SRI ANDREW LIM ENG GUAN [SSH] 134 200,214 52,767							
07 JUN 2023 - 07 JUN 2023 TAANN DATO WONG KUO HEA [SSH] 16 129,473 29,34 07 JUN 2023 - 07 JUN 2023 TAANN DATUK AMAR ABDUL HAMED BIN HAJI SEPAWI [DIR/CEO] 16 151,119 34,308 06 JUN 2023 - 06 JUN 2023 TAANN DATO WONG KUO HEA [DIR/CEO] 48 133,267 30,255 06 JUN 2023 - 06 JUN 2023 TAANN DATO WONG KUO HEA [SSH] 48 129,457 29,39 06 JUN 2023 - 06 JUN 2023 TAANN DATOK KAMAR ABDUL HAMED BIN HAJI SEPAWI [DIR/CEO] 48 151,103 34,305 07 JUN 2023 - 07 JUN 2023 TAFI ARMANI SYNERGY SDN. BHD [SSH] 48 151,103 34,305 07 JUN 2023 - 07 JUN 2023 TAFI DATO 'SRI ANDREW LIM ENG GUAN [DIR/CEO] 134 200,049 55,109 07 JUN 2023 - 07 JUN 2023 TAFI DATO 'SRI AZLAN BIN AZMI [DIR/CEO] 134 200,049 55,109 07 JUN 2023 - 07 JUN 2023 TAFI DATO 'SRI AZLAN BIN AZMI [DIR/CEO] 134 200,414 52,767 07 JUN 2023 - 07 JUN 2023 TAFI DATO 'SRI AZLAN BIN AZMI [DIR/CEO] 134 208,467 54,943 <td></td> <td></td> <td></td> <td></td> <td></td> <td></td>							
07 JUN 2023 - 07 JUN 2023 TAANN DATUK AMAR ABDUL HAMED BIN HAJI SEPAWI [DIR/CEO] 16 151,119 34.308 06 JUN 2023 - 06 JUN 2023 TAANN DATO WONG KUO HEA [DIR/CEO] 48 133,267 30.255 06 JUN 2023 - 06 JUN 2023 TAANN DATO WONG KUO HEA [SSH] 48 129,457 29.39 06 JUN 2023 - 06 JUN 2023 TAANN DATUK AMAR ABDUL HAMED BIN HAJI SEPAWI [DIR/CEO] 48 151,103 34.305 06 JUN 2023 - 06 JUN 2023 TAANN DATUK AMAR ABDUL HAMED BIN HAJI SEPAWI [DIR/CEO] 48 151,103 34.305 07 JUN 2023 - 07 JUN 2023 TAFI ARMANI SYNERGY SDN. BHD. [SSH] 134 200,049 52.724 07 JUN 2023 - 07 JUN 2023 TAFI DATO' SRI ANDREW LIM ENG GUAN [DIR/CEO] 134 209,098 55.109 07 JUN 2023 - 07 JUN 2023 TAFI DATO' SRI AZLAN BIN AZMI [DIR/CEO] 134 200,214 52.767 07 JUN 2023 - 07 JUN 2023 TAFI DATO' SRI WONG SZE CHIEN [DIR/CEO] 134 208,467 54,943 07 JUN 2023 - 07 JUN 2023 TAFI DATO' SRI WONG SZE CHIEN [SSH] 100 208,664 <td></td> <td></td> <td></td> <td></td> <td></td> <td></td>							
05 JUN 2023 - 06 JUN 2023 TAANN DATO WONG KUO HEA [DIR/CEO] 48 133,267 30,255 06 JUN 2023 - 06 JUN 2023 TAANN DATO WONG KUO HEA [SSH] 48 129,457 29,39 06 JUN 2023 - 06 JUN 2023 TAANN DATUK AMAR ABDUL HAMED BIN HAJI SEPAWI [DIR/CEO] 48 151,103 34,305 06 JUN 2023 - 06 JUN 2023 TAANN DATUK AMAR ABDUL HAMED BIN HAJI SEPAWI [SSH] 48 151,103 34,305 07 JUN 2023 - 07 JUN 2023 TAFI ARMANI SYNERGY SDN. BHD. [SSH] 134 200,049 52,724 07 JUN 2023 - 07 JUN 2023 TAFI DATO SRI ANDREW LIM ENG GUAN [SSH] 134 209,098 55,109 07 JUN 2023 - 07 JUN 2023 TAFI DATO SRI AZLAN BIN AZMI [DIR/CEO] 134 200,214 52,767 07 JUN 2023 - 07 JUN 2023 TAFI DATO SRI AZLAN BIN AZMI [SSH] 134 200,214 52,767 07 JUN 2023 - 07 JUN 2023 TAFI DATO SRI WONG SZE CHIEN [DIR/CEO] 134 208,467 54,943 07 JUN 2023 - 07 JUN 2023 TAFI DATO SRI WONG SZE CHIEN [SSH] 100 199,915 52,689 <					, ,		
05 JUN 2023-06 JUN 2023 TAANN DATO WONG KUO HEA [SSH] 48 129,457 29.39 06 JUN 2023-06 JUN 2023 TAANN DATUK AMAR ABDUL HAMED BIN HAJI SEPAWI [DIR/CEO] 48 151,103 34.305 06 JUN 2023-06 JUN 2023 TAANN DATUK AMAR ABDUL HAMED BIN HAJI SEPAWI [SSH] 48 151,103 34.305 07 JUN 2023-07 JUN 2023 TAFI ARMANI SYNERGY SDN. BHD. [SSH] 134 200,049 52.724 07 JUN 2023-07 JUN 2023 TAFI DATO'SRI ANDREW LIM ENG GUAN [SIR/CEO] 134 209,098 55.109 07 JUN 2023-07 JUN 2023 TAFI DATO'SRI ADTA BIN AZMI [DIR/CEO] 134 209,098 55.109 07 JUN 2023-07 JUN 2023 TAFI DATO'SRI AZLAN BIN AZMI [DIR/CEO] 134 200,214 52.767 07 JUN 2023-07 JUN 2023 TAFI DATO'SRI WONG SZE CHIEN [SSH] 134 209,467 54,943 07 JUN 2023-07 JUN 2023 TAFI DATO'SRI WONG SZE CHIEN [SSH] 134 208,467 54,943 02 JUN 2023-07 JUN 2023 TAFI DATO'SRI WONG SZE CHIEN [SSH] 100 199,915 52.689							
05 JUN 2023-06 JUN 2023 TAANN DATUK AMAR ABDUL HAMED BIN HAJI SEPAWI [DIR/CEO] 48 151,103 34.305 06 JUN 2023-06 JUN 2023 TAANN DATUK AMAR ABDUL HAMED BIN HAJI SEPAWI [SSH] 48 151,103 34.305 07 JUN 2023-07 JUN 2023 TAFI ARMANI SYNERGY SDN. BHD. [SSH] 134 200,049 52.724 07 JUN 2023-07 JUN 2023 TAFI DATO'SRI ANDREW LIM ENG GUAN [DIR/CEO] 134 209,098 55.109 07 JUN 2023-07 JUN 2023 TAFI DATO'SRI ANDREW LIM ENG GUAN [SSH] 134 209,098 55.109 07 JUN 2023-07 JUN 2023 TAFI DATO'SRI ANDREW LIM ENG GUAN [SSH] 134 200,214 52.767 07 JUN 2023-07 JUN 2023 TAFI DATO'SRI AZELAN BIN AZMI [SSH] 134 200,214 52.767 07 JUN 2023-07 JUN 2023 TAFI DATO'SRI WONG SZE CHIEN [DIR/CEO] 134 208,467 54.943 07 JUN 2023-07 JUN 2023 TAFI DATO'SRI WONG SZE CHIEN [SSH] 100 199,915 52.689 02 JUN 2023-02 JUN 2023 TAFI DATO'SRI ANDREW LIM ENG GUAN [SSH] 100 208,964 55.074					-		
06 JUN 2023 - 06 JUN 2023 TAANN DATUK AMAR ABDUL HAMED BIN HAJI SEPAWI [SSH] 48 151,103 34.305 07 JUN 2023 - 07 JUN 2023 TAFI ARMANI SYNERGY SDN. BHD. [SSH] 134 200,049 52.724 07 JUN 2023 - 07 JUN 2023 TAFI DATO' SRI ANDREW LIM ENG GUAN [DIR/CEO] 134 209,098 55.109 07 JUN 2023 - 07 JUN 2023 TAFI DATO' SRI ANDREW LIM ENG GUAN [SSH] 134 209,098 55.109 07 JUN 2023 - 07 JUN 2023 TAFI DATO' SRI AZLAN BIN AZMI [DIR/CEO] 134 200,214 52.767 07 JUN 2023 - 07 JUN 2023 TAFI DATO' SRI AZLAN BIN AZMI [SSH] 134 200,214 52.767 07 JUN 2023 - 07 JUN 2023 TAFI DATO' SRI WONG SZE CHIEN [DIR/CEO] 134 208,467 54.943 07 JUN 2023 - 07 JUN 2023 TAFI DATO' SRI WONG SZE CHIEN [SSH] 134 208,467 54.943 07 JUN 2023 - 07 JUN 2023 TAFI DATO' SRI WONG SZE CHIEN [SSH] 100 199,915 52.689 02 JUN 2023 - 02 JUN 2023 TAFI DATO' SRI ANDREW LIM ENG GUAN [SSH] 100 208,964 55.07							
07 JUN 2023 - 07 JUN 2023 TAFI ARMANI SYNERGY SDN. BHD. [SSH] 134 200,049 52.724 07 JUN 2023 - 07 JUN 2023 TAFI DATO' SRI ANDREW LIM ENG GUAN [DIR/CEO] 134 209,098 55.109 07 JUN 2023 - 07 JUN 2023 TAFI DATO' SRI ANDREW LIM ENG GUAN [SSH] 134 209,098 55.109 07 JUN 2023 - 07 JUN 2023 TAFI DATO' SRI AZLAN BIN AZMI [DIR/CEO] 134 200,214 52.767 07 JUN 2023 - 07 JUN 2023 TAFI DATO' SRI AZLAN BIN AZMI [SSH] 134 200,214 52.767 07 JUN 2023 - 07 JUN 2023 TAFI DATO' SRI WONG SZE CHIEN [DIR/CEO] 134 208,467 54,943 07 JUN 2023 - 07 JUN 2023 TAFI DATO' SRI WONG SZE CHIEN [SSH] 134 208,467 54,943 07 JUN 2023 - 07 JUN 2023 TAFI DATO' SRI WONG SZE CHIEN [SSH] 100 199,915 52,689 02 JUN 2023 - 02 JUN 2023 TAFI DATO' SRI ANDREW LIM ENG GUAN [DIR/CEO] 100 208,964 55,074 02 JUN 2023 - 02 JUN 2023 TAFI DATO' SRI ANDREW LIM ENG GUAN [DIR/CEO] 100 208,964 55,074							
07 JUN 2023 - 07 JUN 2023 TAFI DATO'SRI ANDREW LIM ENG GUAN [DIR/CEO] 134 209,098 55.109 07 JUN 2023 - 07 JUN 2023 TAFI DATO'SRI ANDREW LIM ENG GUAN [SSH] 134 209,098 55.109 07 JUN 2023 - 07 JUN 2023 TAFI DATO'SRI AZLAN BIN AZMI [DIR/CEO] 134 200,214 52.767 07 JUN 2023 - 07 JUN 2023 TAFI DATO'SRI WONG SZE CHIEN [DIR/CEO] 134 208,467 54,943 07 JUN 2023 - 07 JUN 2023 TAFI DATO'SRI WONG SZE CHIEN [DIR/CEO] 134 208,467 54,943 07 JUN 2023 - 07 JUN 2023 TAFI DATO'SRI WONG SZE CHIEN [SSH] 134 208,467 54,943 02 JUN 2023 - 02 JUN 2023 TAFI DATO'SRI WONG SZE CHIEN [SSH] 100 199,915 52,689 02 JUN 2023 - 02 JUN 2023 TAFI DATO'SRI ANDREW LIM ENG GUAN [DIR/CEO] 100 208,964 55,074 02 JUN 2023 - 02 JUN 2023 TAFI DATO'SRI AZLAN BIN AZMI [DIR/CEO] 100 208,964 55,074 02 JUN 2023 - 02 JUN 2023 TAFI DATO'SRI AZLAN BIN AZMI [DIR/CEO] 100 208,334 54,908							
07 JUN 2023 - 07 JUN 2023 TAFI DATO' SRI ANDREW LIM ENG GUAN [SSH] 134 209,098 55.109 07 JUN 2023 - 07 JUN 2023 TAFI DATO' SRI AZLAN BIN AZMI [DIR/CEO] 134 200,214 52.767 07 JUN 2023 - 07 JUN 2023 TAFI DATO' SRI AZLAN BIN AZMI [SSH] 134 209,214 52.767 07 JUN 2023 - 07 JUN 2023 TAFI DATO' SRI WONG SZE CHIEN [DIR/CEO] 134 208,467 54.943 07 JUN 2023 - 07 JUN 2023 TAFI DATO' SRI WONG SZE CHIEN [SSH] 134 208,467 54.943 02 JUN 2023 - 02 JUN 2023 TAFI DATO' SRI WONG SZE CHIEN [SSH] 100 199,915 52.689 02 JUN 2023 - 02 JUN 2023 TAFI DATO' SRI ANDREW LIM ENG GUAN [DIR/CEO] 100 208,964 55.074 02 JUN 2023 - 02 JUN 2023 TAFI DATO' SRI ANDREW LIM ENG GUAN [SSH] 100 208,964 55.074 02 JUN 2023 - 02 JUN 2023 TAFI DATO' SRI AZLAN BIN AZMI [DIR/CEO] 100 208,964 55.074 02 JUN 2023 - 02 JUN 2023 TAFI DATO' SRI AZLAN BIN AZMI [DIR/CEO] 100 208,334 54.908							
07 JUN 2023 - 07 JUN 2023 TAFI DATO'SRI AZLAN BIN AZMI [DIR/CEO] 134 200,214 52.767 07 JUN 2023 - 07 JUN 2023 TAFI DATO'SRI AZLAN BIN AZMI [SSH] 134 200,214 52.767 07 JUN 2023 - 07 JUN 2023 TAFI DATO'SRI WONG SZE CHIEN [DIR/CEO] 134 208,467 54.943 07 JUN 2023 - 07 JUN 2023 TAFI DATO'SRI WONG SZE CHIEN [SSH] 134 208,467 54.943 02 JUN 2023 - 02 JUN 2023 TAFI ARMANI SYNERGY SDN. BHD. [SSH] 100 199,915 52.689 02 JUN 2023 - 02 JUN 2023 TAFI DATO'SRI ANDREW LIM ENG GUAN [DIR/CEO] 100 208,964 55.074 02 JUN 2023 - 02 JUN 2023 TAFI DATO'SRI ANDREW LIM ENG GUAN [SSH] 100 208,964 55.074 02 JUN 2023 - 02 JUN 2023 TAFI DATO'SRI AZLAN BIN AZMI [SSH] 100 200,896 55.074 02 JUN 2023 - 02 JUN 2023 TAFI DATO'SRI AZLAN BIN AZMI [SSH] 100 200,896 52.732 02 JUN 2023 - 02 JUN 2023 TAFI DATO'SRI AZLAN BIN AZMI [SSH] 100 208,334 54.908							
07 JUN 2023 - 07 JUN 2023 TAFI DATO'SRI AZLAN BIN AZMI [SSH] 134 200,214 52.767 07 JUN 2023 - 07 JUN 2023 TAFI DATO'SRI WONG SZE CHIEN [DIR/CEO] 134 208,467 54.943 07 JUN 2023 - 07 JUN 2023 TAFI DATO'SRI WONG SZE CHIEN [SSH] 134 208,467 54.943 02 JUN 2023 - 02 JUN 2023 TAFI ARMANI SYNERGY SDN. BHD. [SSH] 100 199,915 52.689 02 JUN 2023 - 02 JUN 2023 TAFI DATO'SRI ANDREW LIM ENG GUAN [DIR/CEO] 100 208,964 55.074 02 JUN 2023 - 02 JUN 2023 TAFI DATO'SRI ANDREW LIM ENG GUAN [SSH] 100 208,964 55.074 02 JUN 2023 - 02 JUN 2023 TAFI DATO'SRI AZLAN BIN AZMI [DIR/CEO] 100 200,080 52.732 02 JUN 2023 - 02 JUN 2023 TAFI DATO'SRI WONG SZE CHIEN [DIR/CEO] 100 208,334 54.908 02 JUN 2023 - 02 JUN 2023 TAFI DATO'SRI WONG SZE CHIEN [SSH] 100 208,334 54.908 02 JUN 2023 - 02 JUN 2023 TAFI DATO'SRI WONG SZE CHIEN [SSH] 100 208,334 54.908 <tr< td=""><td></td><td></td><td></td><td></td><td></td><td></td></tr<>							
07 JUN 2023 - 07 JUN 2023 TAFI DATO'SRI WONG SZE CHIEN [DIR/CEO] 134 208,467 54.943 07 JUN 2023 - 07 JUN 2023 TAFI DATO'SRI WONG SZE CHIEN [SSH] 134 208,467 54.943 02 JUN 2023 - 02 JUN 2023 TAFI ARMANI SYNERGY SDN. BHD. [SSH] 100 199,915 52.689 02 JUN 2023 - 02 JUN 2023 TAFI DATO'SRI ANDREW LIM ENG GUAN [DIR/CEO] 100 208,964 55.074 02 JUN 2023 - 02 JUN 2023 TAFI DATO'SRI ANDREW LIM ENG GUAN [SSH] 100 208,964 55.074 02 JUN 2023 - 02 JUN 2023 TAFI DATO'SRI ANDREW LIM ENG GUAN [SSH] 100 200,896 55.074 02 JUN 2023 - 02 JUN 2023 TAFI DATO'SRI AZLAN BIN AZMI [SSH] 100 200,896 52.732 02 JUN 2023 - 02 JUN 2023 TAFI DATO'SRI AZLAN BIN AZMI [SSH] 100 208,334 54.908 02 JUN 2023 - 02 JUN 2023 TAFI DATO'SRI WONG SZE CHIEN [DIR/CEO] 100 208,334 54.908 02 JUN 2023 - 02 JUN 2023 TAFI DATO'SRI WONG SZE CHIEN [SSH] 100 208,334 54.908 <t< td=""><td></td><td></td><td></td><td></td><td></td><td></td></t<>							
07 JUN 2023 - 07 JUN 2023 TAFI DATO' SRI WONG SZE CHIEN [SSH] 134 208,467 54.943 02 JUN 2023 - 02 JUN 2023 TAFI ARMANI SYNERGY SDN. BHD. [SSH] 100 199,915 52.689 02 JUN 2023 - 02 JUN 2023 TAFI DATO' SRI ANDREW LIM ENG GUAN [DIR/CEO] 100 208,964 55.074 02 JUN 2023 - 02 JUN 2023 TAFI DATO' SRI ANDREW LIM ENG GUAN [SSH] 100 200,8964 55.074 02 JUN 2023 - 02 JUN 2023 TAFI DATO' SRI AZLAN BIN AZMI [DIR/CEO] 100 200,896 55.074 02 JUN 2023 - 02 JUN 2023 TAFI DATO' SRI AZLAN BIN AZMI [SSH] 100 200,896 52.732 02 JUN 2023 - 02 JUN 2023 TAFI DATO' SRI WONG SZE CHIEN [DIR/CEO] 100 208,334 54.908 02 JUN 2023 - 02 JUN 2023 TAFI DATO' SRI WONG SZE CHIEN [SSH] 100 208,334 54.908 02 JUN 2023 - 02 JUN 2023 TAFI DATO' SRI WONG SZE CHIEN [SSH] 100 208,334 54.908 06 JUN 2023 - 05 JUN 2023 TAMBUN MR TEH KIAK SENG [DIR/CEO] 1,200 219,721 50.02							
02 JUN 2023 - 02 JUN 2023 TAFI ARMANI SYNERGY SDN. BHD. [SSH] 100 199,915 52.689 02 JUN 2023 - 02 JUN 2023 TAFI DATO' SRI ANDREW LIM ENG GUAN [DIR/CEO] 100 208,964 55.074 02 JUN 2023 - 02 JUN 2023 TAFI DATO' SRI ANDREW LIM ENG GUAN [SSH] 100 208,964 55.074 02 JUN 2023 - 02 JUN 2023 TAFI DATO' SRI AZLAN BIN AZMI [DIR/CEO] 100 200,080 52.732 02 JUN 2023 - 02 JUN 2023 TAFI DATO' SRI AZLAN BIN AZMI [SSH] 100 208,334 54.908 02 JUN 2023 - 02 JUN 2023 TAFI DATO' SRI WONG SZE CHIEN [DIR/CEO] 100 208,334 54.908 02 JUN 2023 - 02 JUN 2023 TAFI DATO' SRI WONG SZE CHIEN [SSH] 100 208,334 54.908 02 JUN 2023 - 02 JUN 2023 TAFI DATO' SRI WONG SZE CHIEN [SSH] 100 208,334 54.908 04 JUN 2023 - 05 JUN 2023 TAMBUN MR TEH KIAK SENG [DIR/CEO] 1,200 219,721 50.02 08 JUN 2023 - 08 JUN 2023 TANCO DATO' SRI ANDREW TAN JUN SUAN [DIR/CEO] -14,800 228,902 27.399							
02 JUN 2023 - 02 JUN 2023 TAFI DATO' SRI ANDREW LIM ENG GUAN [DIR/CEO] 100 208,964 55.074 02 JUN 2023 - 02 JUN 2023 TAFI DATO' SRI ANDREW LIM ENG GUAN [SSH] 100 208,964 55.074 02 JUN 2023 - 02 JUN 2023 TAFI DATO' SRI AZLAN BIN AZMI [DIR/CEO] 100 200,080 52.732 02 JUN 2023 - 02 JUN 2023 TAFI DATO' SRI AZLAN BIN AZMI [SSH] 100 200,380 52.732 02 JUN 2023 - 02 JUN 2023 TAFI DATO' SRI WONG SZE CHIEN [DIR/CEO] 100 208,334 54.908 02 JUN 2023 - 02 JUN 2023 TAFI DATO' SRI WONG SZE CHIEN [SSH] 100 208,334 54.908 06 JUN 2023 - 06 JUN 2023 TAFI DATO' SRI WONG SZE CHIEN [SSH] 100 208,334 54.908 06 JUN 2023 - 07 JUN 2023 TAMBUN MR TEH KIAK SENG [DIR/CEO] 1,200 219,721 50.02 08 JUN 2023 - 08 JUN 2023 TANCO DATO' SRI ANDREW TAN JUN SUAN [DIR/CEO] -6,600 955,959 50.237 06 JUN 2023 - 07 JUN 2023 TANCO DATO' SRI ANDREW TAN JUN SUAN [SSH] 6,600 955,959 50.2							
02 JUN 2023 - 02 JUN 2023 TAFI DATO' SRI ANDREW LIM ENG GUAN [SSH] 100 208,964 55.074 02 JUN 2023 - 02 JUN 2023 TAFI DATO' SRI AZLAN BIN AZMI [DIR/CEO] 100 200,080 52.732 02 JUN 2023 - 02 JUN 2023 TAFI DATO' SRI AZLAN BIN AZMI [SSH] 100 200,080 52.732 02 JUN 2023 - 02 JUN 2023 TAFI DATO' SRI WONG SZE CHIEN [DIR/CEO] 100 208,334 54.908 02 JUN 2023 - 02 JUN 2023 TAFI DATO' SRI WONG SZE CHIEN [SSH] 100 208,334 54.908 06 JUN 2023 - 06 JUN 2023 TAMBUN MR TEH KIAK SENG [DIR/CEO] 1,200 219,721 50.02 08 JUN 2023 - 08 JUN 2023 TANCO DATO' SRI ANDREW TAN JUN SUAN [DIR/CEO] 6,600 955,959 50.237 08 JUN 2023 - 08 JUN 2023 TANCO DATO' SRI ANDREW TAN JUN SUAN [SSH] 6,600 955,959 50.237 06 JUN 2023 - 07 JUN 2023 TCHONG DATO' SRI ANDREW TAN JUN SUAN [SSH] 6,600 955,959 50.237 06 JUN 2023 - 07 JUN 2023 TCHONG DATO' SRI ANDREW TAN JUN SUAN [SSH] 6,600 955,959							
02 JUN 2023 - 02 JUN 2023 TAFI DATO' SRI AZLAN BIN AZMI [DIR/CEO] 100 200,080 52.732 02 JUN 2023 - 02 JUN 2023 TAFI DATO' SRI AZLAN BIN AZMI [SSH] 100 200,080 52.732 02 JUN 2023 - 02 JUN 2023 TAFI DATO' SRI WONG SZE CHIEN [DIR/CEO] 100 208,334 54.908 02 JUN 2023 - 02 JUN 2023 TAFI DATO' SRI WONG SZE CHIEN [SSH] 100 208,334 54.908 06 JUN 2023 - 06 JUN 2023 TAMBUN MR TEH KIAK SENG [DIR/CEO] 1,200 219,721 50.02 08 JUN 2023 - 08 JUN 2023 TANCO DATO' SRI ANDREW TAN JUN SUAN [DIR/CEO] 6,600 955,959 50.237 08 JUN 2023 - 08 JUN 2023 TANCO DATO' SRI ANDREW TAN JUN SUAN [SSH] 6,600 955,959 50.237 06 JUN 2023 - 07 JUN 2023 TCHONG DATO' SRI ANDREW TAN JUN SUAN [SSH] 6,600 955,959 50.237 06 JUN 2023 - 07 JUN 2023 TCHONG DATO' SRI ANDREW TAN JUN SUAN [SSH] 6,600 955,959 50.237 06 JUN 2023 - 07 JUN 2023 TCHONG DATO' TAN HENG CHEW [DIR/CEO] 20 323,000 4	02 JUN 2023 - 02 JUN 2023	TAFI	DATO' SRI ANDREW LIM ENG GUAN [DIR/CEO]	100	208,964	55.074	
02 JUN 2023 - 02 JUN 2023 TAFI DATO' SRI AZLAN BIN AZMI [SSH] 100 200,080 52.732 02 JUN 2023 - 02 JUN 2023 TAFI DATO' SRI WONG SZE CHIEN [DIR/CEO] 100 208,334 54.908 02 JUN 2023 - 02 JUN 2023 TAFI DATO' SRI WONG SZE CHIEN [SSH] 100 208,334 54.908 06 JUN 2023 - 06 JUN 2023 TAMBUN MR TEH KIAK SENG [DIR/CEO] 1,200 219,721 50.02 08 JUN 2023 - 08 JUN 2023 TANCO DATO' SRI ANDREW TAN JUN SUAN [DIR/CEO] 6,600 955,959 50.237 08 JUN 2023 - 08 JUN 2023 TANCO DATO' SRI ANDREW TAN JUN SUAN [DIR/CEO] -14,800 228,902 27.399 08 JUN 2023 - 08 JUN 2023 TANCO DATO' SRI ANDREW TAN JUN SUAN [SSH] 6,600 955,959 50.237 06 JUN 2023 - 07 JUN 2023 TCHONG DATO' (DR) KHOR SWEE WAH @ KOH BEE LENG [DIR/CEO] 20 323,000 49.546 06 JUN 2023 - 07 JUN 2023 TCHONG DATO' TAN HENG CHEW [DIR/CEO] 20 323,000 49.546 06 JUN 2023 - 07 JUN 2023 TCHONG DATO' TAN HENG CHEW [SSH] 20 307,418	02 JUN 2023 - 02 JUN 2023	TAFI	DATO' SRI ANDREW LIM ENG GUAN [SSH]	100	208,964	55.074	
02 JUN 2023 - 02 JUN 2023 TAFI DATO' SRI WONG SZE CHIEN [DIR/CEO] 100 208,334 54.908 02 JUN 2023 - 02 JUN 2023 TAFI DATO' SRI WONG SZE CHIEN [SSH] 100 208,334 54.908 06 JUN 2023 - 06 JUN 2023 TAMBUN MR TEH KIAK SENG [DIR/CEO] 1,200 219,721 50.02 08 JUN 2023 - 08 JUN 2023 TANCO DATO' SRI ANDREW TAN JUN SUAN [DIR/CEO] 6,600 955,959 50.237 08 JUN 2023 - 08 JUN 2023 TANCO DATO' SRI ANDREW TAN JUN SUAN [DIR/CEO] -14,800 228,902 27.399 08 JUN 2023 - 08 JUN 2023 TANCO DATO' SRI ANDREW TAN JUN SUAN [SSH] 6,600 955,959 50.237 06 JUN 2023 - 07 JUN 2023 TCHONG DATO' (DR) KHOR SWEE WAH @ KOH BEE LENG [DIR/CEO] 20 323,000 49.546 06 JUN 2023 - 07 JUN 2023 TCHONG DATO' TAN HENG CHEW [DIR/CEO] 20 307,418 47.155 08 JUN 2023 - 08 JUN 2023 TCHONG DATO' TAN HENG CHEW [SSH] 20 307,418 47.155 08 JUN 2023 - 08 JUN 2023 TENAGA KHAZANAH NASIONAL BERHAD [SSH] -41,482 1,369,620 <td>02 JUN 2023 - 02 JUN 2023</td> <td>TAFI</td> <td>DATO' SRI AZLAN BIN AZMI [DIR/CEO]</td> <td>100</td> <td>200,080</td> <td>52.732</td>	02 JUN 2023 - 02 JUN 2023	TAFI	DATO' SRI AZLAN BIN AZMI [DIR/CEO]	100	200,080	52.732	
02 JUN 2023 - 02 JUN 2023 TAFI DATO' SRI WONG SZE CHIEN [SSH] 100 208,334 54.908 06 JUN 2023 - 06 JUN 2023 TAMBUN MR TEH KIAK SENG [DIR/CEO] 1,200 219,721 50.02 08 JUN 2023 - 08 JUN 2023 TANCO DATO' SRI ANDREW TAN JUN SUAN [DIR/CEO] 6,600 955,959 50.237 08 JUN 2023 - 08 JUN 2023 TANCO DATO' SRI ANDREW TAN JUN SUAN [DIR/CEO] -14,800 228,902 27.399 08 JUN 2023 - 08 JUN 2023 TANCO DATO' SRI ANDREW TAN JUN SUAN [SSH] 6,600 955,959 50.237 06 JUN 2023 - 07 JUN 2023 TCHONG DATO' (DR) KHOR SWEE WAH @ KOH BEE LENG [DIR/CEO] 20 323,000 49.546 06 JUN 2023 - 07 JUN 2023 TCHONG DATO' TAN HENG CHEW [DIR/CEO] 20 323,000 49.546 06 JUN 2023 - 07 JUN 2023 TCHONG DATO' TAN HENG CHEW [SSH] 20 307,418 47.155 08 JUN 2023 - 08 JUN 2023 TENAGA KHAZANAH NASIONAL BERHAD [SSH] -41,482 1,369,620 23.81	02 JUN 2023 - 02 JUN 2023	TAFI	DATO' SRI AZLAN BIN AZMI [SSH]	100	200,080	52.732	
06 JUN 2023 - 06 JUN 2023 TAMBUN MR TEH KIAK SENG [DIR/CEO] 1,200 219,721 50.02 08 JUN 2023 - 08 JUN 2023 TANCO DATO' SRI ANDREW TAN JUN SUAN [DIR/CEO] 6,600 955,959 50.237 08 JUN 2023 - 08 JUN 2023 TANCO DATO' SRI ANDREW TAN JUN SUAN [DIR/CEO] -14,800 228,902 27.399 08 JUN 2023 - 08 JUN 2023 TANCO DATO' SRI ANDREW TAN JUN SUAN [SSH] 6,600 955,959 50.237 06 JUN 2023 - 07 JUN 2023 TCHONG DATO' (DR) KHOR SWEE WAH @ KOH BEE LENG [DIR/CEO] 20 323,000 49.546 06 JUN 2023 - 07 JUN 2023 TCHONG DATO' TAN HENG CHEW [DIR/CEO] 20 323,000 49.546 06 JUN 2023 - 07 JUN 2023 TCHONG DATO' TAN HENG CHEW [SSH] 20 307,418 47.155 08 JUN 2023 - 08 JUN 2023 TENAGA KHAZANAH NASIONAL BERHAD [SSH] -41,482 1,369,620 23.81	02 JUN 2023 - 02 JUN 2023	TAFI	DATO' SRI WONG SZE CHIEN [DIR/CEO]	100	208,334	54.908	
08 JUN 2023 - 08 JUN 2023 TANCO DATO' SRI ANDREW TAN JUN SUAN [DIR/CEO] 6,600 955,959 50.237 08 JUN 2023 - 08 JUN 2023 TANCO DATO' SRI ANDREW TAN JUN SUAN [DIR/CEO] -14,800 228,902 27.399 08 JUN 2023 - 08 JUN 2023 TANCO DATO' SRI ANDREW TAN JUN SUAN [SSH] 6,600 955,959 50.237 06 JUN 2023 - 07 JUN 2023 TCHONG DATO' (DR) KHOR SWEE WAH @ KOH BEE LENG [DIR/CEO] 20 323,000 49.546 06 JUN 2023 - 07 JUN 2023 TCHONG DATO' TAN HENG CHEW [DIR/CEO] 20 323,000 49.546 06 JUN 2023 - 07 JUN 2023 TCHONG DATO' TAN HENG CHEW [SSH] 20 307,418 47.155 08 JUN 2023 - 08 JUN 2023 TENAGA KHAZANAH NASIONAL BERHAD [SSH] -41,482 1,369,620 23.81	02 JUN 2023 - 02 JUN 2023	TAFI	DATO' SRI WONG SZE CHIEN [SSH]	100	208,334	54.908	
08 JUN 2023 - 08 JUN 2023 TANCO DATO' SRI ANDREW TAN JUN SUAN [DIR/CEO] -14,800 228,902 27.399 08 JUN 2023 - 08 JUN 2023 TANCO DATO' SRI ANDREW TAN JUN SUAN [SSH] 6,600 955,959 50.237 06 JUN 2023 - 07 JUN 2023 TCHONG DATO' (DR) KHOR SWEE WAH @ KOH BEE LENG [DIR/CEO] 20 323,000 49.546 06 JUN 2023 - 07 JUN 2023 TCHONG DATO' TAN HENG CHEW [DIR/CEO] 20 323,000 49.546 06 JUN 2023 - 07 JUN 2023 TCHONG DATO' TAN HENG CHEW [SSH] 20 307,418 47.155 08 JUN 2023 - 08 JUN 2023 TENAGA KHAZANAH NASIONAL BERHAD [SSH] -41,482 1,369,620 23.81	06 JUN 2023 - 06 JUN 2023	TAMBUN	MR TEH KIAK SENG [DIR/CEO]	1,200	219,721	50.02	
08 JUN 2023 - 08 JUN 2023 TANCO DATO' SRI ANDREW TAN JUN SUAN [SSH] 6,600 955,959 50.237 06 JUN 2023 - 07 JUN 2023 TCHONG DATO' (DR) KHOR SWEE WAH @ KOH BEE LENG [DIR/CEO] 20 323,000 49.546 06 JUN 2023 - 07 JUN 2023 TCHONG DATO' TAN HENG CHEW [DIR/CEO] 20 323,000 49.546 06 JUN 2023 - 07 JUN 2023 TCHONG DATO' TAN HENG CHEW [SSH] 20 307,418 47.155 08 JUN 2023 - 08 JUN 2023 TENAGA KHAZANAH NASIONAL BERHAD [SSH] -41,482 1,369,620 23.81	08 JUN 2023 - 08 JUN 2023	TANCO	DATO' SRI ANDREW TAN JUN SUAN [DIR/CEO]	6,600	955,959	50.237	
06 JUN 2023 - 07 JUN 2023 TCHONG DATO' (DR) KHOR SWEE WAH @ KOH BEE LENG [DIR/CEO] 20 323,000 49.546 06 JUN 2023 - 07 JUN 2023 TCHONG DATO' TAN HENG CHEW [DIR/CEO] 20 323,000 49.546 06 JUN 2023 - 07 JUN 2023 TCHONG DATO' TAN HENG CHEW [SSH] 20 307,418 47.155 08 JUN 2023 - 08 JUN 2023 TENAGA KHAZANAH NASIONAL BERHAD [SSH] -41,482 1,369,620 23.81	08 JUN 2023 - 08 JUN 2023	TANCO	DATO' SRI ANDREW TAN JUN SUAN [DIR/CEO]	-14,800	228,902	27.399	
06 JUN 2023 - 07 JUN 2023 TCHONG DATO' TAN HENG CHEW [DIR/CEO] 20 323,000 49.546 06 JUN 2023 - 07 JUN 2023 TCHONG DATO' TAN HENG CHEW [SSH] 20 307,418 47.155 08 JUN 2023 - 08 JUN 2023 TENAGA KHAZANAH NASIONAL BERHAD [SSH] -41,482 1,369,620 23.81	08 JUN 2023 - 08 JUN 2023	TANCO	DATO' SRI ANDREW TAN JUN SUAN [SSH]	6,600	955,959	50.237	
06 JUN 2023 - 07 JUN 2023 TCHONG DATO'TAN HENG CHEW [SSH] 20 307,418 47.155 08 JUN 2023 - 08 JUN 2023 TENAGA KHAZANAH NASIONAL BERHAD [SSH] -41,482 1,369,620 23.81	06 JUN 2023 - 07 JUN 2023	TCHONG	DATO' (DR) KHOR SWEE WAH @ KOH BEE LENG [DIR/CEO]	20	323,000	49.546	
06 JUN 2023 - 07 JUN 2023 TCHONG DATO'TAN HENG CHEW [SSH] 20 307,418 47.155 08 JUN 2023 - 08 JUN 2023 TENAGA KHAZANAH NASIONAL BERHAD [SSH] -41,482 1,369,620 23.81	06 JUN 2023 - 07 JUN 2023	TCHONG	DATO' TAN HENG CHEW [DIR/CEO]	20	323,000	49.546	
08 JUN 2023 - 08 JUN 2023 TENAGA KHAZANAH NASIONAL BERHAD [SSH] -41,482 1,369,620 23.81				20			
				-41,482			
CONTROL OF SOME AND A LEGISLAND AND AND AND AND AND AND AND AND AND	08 JUN 2023 - 08 JUN 2023	TENAGA	KUMPULAN WANG PERSARAAN (DIPERBADANKAN) [SSH]	1,376	430,278	7.47	

Notice Period is 04th June - 10th June 2023						
Effective Change Date	Stock Name	Buyer/ Seller Name [Classification]	Bought / (Sold) ['000]	No. of Shares After Trade ['000]		
			Total	Total	% Held	
08 JUN 2023 - 08 JUN 2023	TIMECOM	KUMPULAN WANG PERSARAAN (DIPERBADANKAN) ("KWAP") [SSH]	-111	104,263	5.671	
06 JUN 2023 - 06 JUN 2023	TIMECOM	EMPLOYEES PROVIDENT FUND BOARD [SSH]	686	124,049	6.747	
07 JUN 2023 - 07 JUN 2023	TIMECOM	KUMPULAN WANG PERSARAAN (DIPERBADANKAN) ("KWAP") [SSH]	131	104,374	5.677	
02 JUN 2023 - 02 JUN 2023	TIMECOM	EMPLOYEES PROVIDENT FUND BOARD [SSH]	-370	123,363	6.71	
06 JUN 2023 - 06 JUN 2023	TIMECOM	KUMPULAN WANG PERSARAAN (DIPERBADANKAN) ("KWAP") [SSH]	-99	104,243	5.67	
01 JUN 2023 - 01 JUN 2023	TIMECOM	EMPLOYEES PROVIDENT FUND BOARD [SSH]	-492	123,733	6.73	
02 JUN 2023 - 02 JUN 2023	TIMECOM	KUMPULAN WANG PERSARAAN (DIPERBADANKAN) ("KWAP") [SSH]	-117	104,342	5.675	
31 MAY 2023 - 31 MAY 2023	TIMECOM	EMPLOYEES PROVIDENT FUND BOARD [SSH]	-560	124,225	6.757	
06 JUN 2023 - 06 JUN 2023	TM	EMPLOYEE PROVIDENT FUND BOARD (EPF BOARD) [SSH]	-2,538	612,165	16.017	
02 JUN 2023 - 02 JUN 2023	ТМ	EMPLOYEE PROVIDENT FUND BOARD (EPF BOARD) [SSH]	-1,439	614,703	16.083	
01 JUN 2023 - 01 JUN 2023	TM	EMPLOYEE PROVIDENT FUND BOARD (EPF BOARD) [SSH]	-310	616,142	16.121	
31 MAY 2023 - 31 MAY 2023	ТМ	EMPLOYEE PROVIDENT FUND BOARD (EPF BOARD) [SSH]	-4,326	616452	16.129	
01 JUN 2023 - 01 JUN 2023	TRC	DATO RICHARD KHOO TENG SAN [DIR/CEO]	81	12,011	2.55	
02 JUN 2023 - 02 JUN 2023	TROP	MR DION TAN YONG CHIEN [DIR/CEO]	-8,000	87,250	28.838	
07 JUN 2023 - 07 JUN 2023	TWL	DATIN SEK CHIAN NEE [DIR/CEO]	20,375	1,329,251	32.019	
07 JUN 2023 - 07 JUN 2023	TWL	DATIN SEK CHIAN NEE [SSH]	20,375	1,329,251	32.019	
07 JUN 2023 - 07 JUN 2023	TWL	DATO' TAN WEI LIAN [DIR/CEO]	20,375	1,329,251	32.018	
07 JUN 2023 - 07 JUN 2023	TWL	DATO' TAN WEI LIAN [SSH]	20,375	1,329,251	32.018	
07 JUN 2023 - 07 JUN 2023	TWL	MISS TAN LEE CHIN [DIR/CEO]	20,375	1,329,251	32.019	
07 JUN 2023 - 07 JUN 2023	TWL	MISS TAN LEE CHIN [SSH]	20,375	1,329,251	32.019	
07 JUN 2023 - 07 JUN 2023	TWL	TWL CAPITAL BERHAD [SSH]	20,375	1,329,251	32.018	
07 JUN 2023 - 07 JUN 2023	UCREST	LIM LAE YONG [SSH]	-500	64,162	8.649	
06 JUN 2023 - 06 JUN 2023	UMW	EMPLOYEES PROVIDENT FUND BOARD [SSH]	-20	107167	9.173	
02 JUN 2023 - 02 JUN 2023	UMW	EMPLOYEES PROVIDENT FUND BOARD [SSH]	-354	107187	9.175	
06 JUN 2023 - 06 JUN 2023	UTDPLT	EMPLOYEES PROVIDENT FUND BOARD [SSH]	-161	35058	8.452	
02 JUN 2023 - 02 JUN 2023	UTDPLT	EMPLOYEES PROVIDENT FUND BOARD [SSH]	-103	35,219	8.491	
01 JUN 2023 - 01 JUN 2023	UTDPLT	EMPLOYEES PROVIDENT FUND BOARD [SSH]	-240	35,322	8.516	
01 JUN 2023 - 01 JUN 2023	UTDPLT	DATO' MOHAMAD NASIR BIN AB. LATIF [DIR/CEO]	5	80	0.019	
31 MAY 2023 - 31 MAY 2023	UTDPLT	EMPLOYEES PROVIDENT FUND BOARD [SSH]	-300	35,562	8.574	
31 MAY 2023 - 31 MAY 2023	VIS	MADAM ONG HUI PENG [DIR/CEO]	17,741	2,287	3.481	
31 MAY 2023 - 31 MAY 2023	VIS	MR CHOY NGEE HOE [DIR/CEO]	2,287	17,741	27.004	
31 MAY 2023 - 31 MAY 2023	VIS	MR LEE CHONG LENG [DIR/CEO]	2,179	2,179	3.317	
07 JUN 2023 - 07 JUN 2023	VS	DATUK BEH KIM LING [DIR/CEO]	120	576,967	15.043	
07 JUN 2023 - 07 JUN 2023	VS	DATUK BEH KIM LING [SSH]	120	576,967	15.043	
09 JUN 2023 - 09 JUN 2023	VS-WB	DATUK BEH KIM LING [DIR/CEO]	-16	110,613	14.536	
08 JUN 2023 - 08 JUN 2023	VS-WB	DATUK BEH KIM LING [DIR/CEO]	-130	110,629	14.539	
07 JUN 2023 - 07 JUN 2023	VS-WB	DATUK BEH KIM LING [DIR/CEO]	-4,000	110,758	14.556	
06 JUN 2023 - 07 JUN 2023	VSTECS	VSTECS HOLDINGS (SINGAPORE) LIMITED [SSH]	126	156,043	43.764	
06 JUN 2023 - 07 JUN 2023	VSTECS	VSTECS HOLDINGS LIMITED [SSH]	126	156,043	43.764	
01 JUN 2023 - 01 JUN 2023	VSTECS	VSTECS HOLDINGS (SINGAPORE) LIMITED [SSH]	26	155,918	43.729	
01 JUN 2023 - 01 JUN 2023	VSTECS	VSTECS HOLDINGS LIMITED [SSH]	26	155,918	43.729	
07 JUN 2023 - 07 JUN 2023	WARISAN	DATO' TAN HENG CHEW [DIR/CEO]	0.2	35,616	54.71	
07 JUN 2023 - 07 JUN 2023	WARISAN	DATO' TAN HENG CHEW [SSH]	0.2	31592	48.528	
06 JUN 2023 - 06 JUN 2023	WASCO	MR GIAN CARLO MACCAGNO [DIR/CEO]	200	3260	0.421	
08 JUN 2023 - 08 JUN 2023	WIDAD	TAN SRI MUHAMMAD IKMAL OPAT BIN ABDULLAH [SSH]	-6,976	1239171	42.568	
06 JUN 2023 - 06 JUN 2023	WIDAD	TAN SRI MUHAMMAD IKMAL OPAT BIN ABDULLAH [SSH]	-739	1246147	42.808	
02 JUN 2023 - 02 JUN 2023	WIDAD	TAN SRI MUHAMMAD IKMAL OPAT BIN ABDULLAH [SSH]	6,976	1246887	42.91	
06 JUN 2023 - 07 JUN 2023	WILLOW	MR WONG AH CHIEW [DIR/CEO]	113	275530	56.836	
06 JUN 2023 - 07 JUN 2023	WILLOW	MR WONG AH CHIEW [SSH]	113	275530	56.836	
07 JUN 2023 - 07 JUN 2023	WPRTS	KUMPULAN WANG PERSARAAN (DIPERBADANKAN) [SSH]	192	233878	6.859	
02 JUN 2023 - 02 JUN 2023	WPRTS	EMPLOYEES PROVIDENT FUND BOARD [SSH]	-5	311534	9.136	
06 JUN 2023 - 06 JUN 2023	YEW- LEE-WA	MR ANG LEE LEONG [DIR/CEO]	-970	140132	52.638	
06 JUN 2023 - 06 JUN 2023	YEW- LEE-WA	MR ANG LEE SENG [DIR/CEO]	-970	127411	47.86	
08 JUN 2023 - 08 JUN 2023	YINSON	KUMPULAN WANG PERSARAAN (DIPERBADANKAN) [SSH]	-9	190571	6.556	
06 JUN 2023 - 06 JUN 2023	YINSON	EMPLOYEES PROVIDENT FUND BOARD [SSH]	-905	481209	16.556	
02 JUN 2023 - 02 JUN 2023	YINSON	EMPLOYEES PROVIDENT FUND BOARD [SSH]	-1,909	482114	16.587	
31 MAY 2023 - 31 MAY 2023	YINSON	EMPLOYEES PROVIDENT FUND BOARD [SSH]	-2,200	484023	16.652	
220 21 711 11 2020		in the state of th	,			

Disclaimer: The Information in Insider Activity is extracted from www.shareinvestor.com/fundamental/insider_trades. The information on this page is provided as a service to readers. It does not constitute financial advice and/or any investment recommendations. We assume no liability for damages resulting from or arising out of the use of such information. Whilst every effort is made to ensure accuracy, the information presented is not the official record of shareholder filings. Readers are advised to read the original filings on the Bursa Malaysia website at www.bursamalaysia.com



SAFFIN BANK

This DRP Statement contains the Terms and Conditions of the DRP of Affin Bank Berhad (AFFIN) under which the Shareholders on the Books Closure Date may, in relation to any Dividend(s), be given the Reinvestment Option as the Board may, at its absolute discretion, make available (Dividend Reinvestment Plan or DRP).

The DRP will provide
Shareholders with an opportunity
to reinvest their Dividends in
New Shares in lieu of receiving



cash. In relation to any Dividends declared, the Board may, at its absolute discretion, determine whether to offer the Shareholders a Reinvestment Option to reinvest all or part of such Dividends in New Shares (i.e. the Electable Portion) and where applicable, any remaining portion of the Dividend will be paid in cash. Shareholders should note that ABB is not obliged to undertake the DRP for every Dividend declared. Unless the Board has determined that the DRP will apply to a particular Dividend (whether in whole or in part), all Dividends as may be declared by ABB will be paid wholly in cash to the Shareholders in the usual manner. The Board may, in its absolute discretion, declare a Dividend and determine whether to offer the Reinvestment Option to the Shareholders and where the Electable Portion is not reinvested by the Shareholders in whole, any remaining portion of the Dividend will be paid in cash. In respect of the Electable Portion, each Shareholder has the following options:

Option 1 to elect to exercise the Reinvestment Option by reinvesting the entire Electable Portion into New Shares at the Issue Price and to receive the Cash Portion, if applicable;

Option 2 to elect to exercise the Reinvestment Option by reinvesting part of the Electable Portion into New Shares at the Issue Price and to receive the Cash Portion, if applicable; or

Option 3 to elect not to exercise the Reinvestment Option and thereby receive the entire Dividend entitlement in cash. ABB will issue New Shares to the Shareholders who elect to exercise the Reinvestment Option under the DRP. Approval for the listing of and quotation for the New Shares on the Main Market of Bursa Securities will be sought from Bursa Securities pursuant to each and every Dividend to which the DRP applies. Announcement of the Price-Fixing Date and Books Closure Date will be made after receipt of the said approval from Bursa Securities and such other relevant approval, if any.



On behalf of the Board of Airasia X Berhad (AAX), AmInvestment Bank is pleased to announce that the Placement has been completed following the listing and quotation of 32,258,066 Placement Shares on the Main Market of Bursa Securities.



Axiata Group Berhad (AXIATA) refers to the International Centre for Settlement of Investment Disputes arbitration proceedings (Case No. ARB/19/15) commenced by Axiata Investments UK Limited, a wholly-

owned subsidiary of Axiata, and Ncell Axiata Limited against the Federal Democratic Republic of Nepal and involving claims under the Agreement dated 2 March 1993 between the Government of the United Kingdom of Great Britain and Northern Ireland and the Government of Nepal for the Promotion and Protection of Investments (BIT) related to Nepal's conduct towards Ncell in connection with Axiata




UK's acquisition of an indirect 80% shareholding in Ncell in 2016. The tribunal constituted in accordance with Article 37(2)(b) of the ICSID Convention ("Tribunal") to preside over the case has on 9 June 2023 rendered an award dismissing the claims made by Axiata UK and Ncell . The Tribunal has indicated in the Award that Nepal should refrain from demanding any further tax, fees, penalties, or interests in relation to the Transaction. Arising from Nepal's non-adherence to Tribunal orders during the early stage of the process, Nepal has also been ordered to pay certain sums to Axiata UK and Ncell, being a sum of approximately USD1.4 million (RM6.5 million1) to Axiata and to reimburse Ncell for the cost of a loan taken out by Ncell. No sums are payable by Axiata UK or Ncell under the Award. Axiata respects the decision of the Tribunal and is consulting its legal advisors in relation to the Award. Further announcements will be made upon material developments arising from the matter. The Group thanks ICSID and all participants in the proceeding and will continue to engage with the Government of Nepal (GoN) in a constructive manner. Ncell remains fully committed to serving its customers and the people of Nepal.



Boustead Holdings Berhad

The Board of Directors of **Boustead Holdings Berhad (BSTEAD)** wishes to announce that all the Ordinary Resolutions as set out in the Notice of the 61st Annual General Meeting of

the Company dated 28 April 2023 were duly passed by the shareholders at the AGM of the Company. All the Resolutions were voted by poll and the results of the poll were validated by KPMG Management & Risk Consulting Sdn Bhd, the independent scrutineer appointed by the Company.





The Board of Directors of **Boustead Plantations** Berhad (BPLANT) wishes to announce that all the Ordinary Resolutions as set out in the Notice of the 110th Annual General Meeting of the Company dated 28 April 2023 were duly passed by the shareholders at the AGM of the Company. All the

Resolutions were voted by poll and the results of the poll were validated by KPMG Management & Risk Consulting Sdn Bhd, the independent scrutineer appointed by the Company.



The Board of Directors of Capital A Berhad (CAPITALA) wishes to announce that all the resolutions set out in the Notice of the Sixth

Annual General Meeting dated 28 April 2023 were duly passed by the shareholders of the Company at the 6th AGM held today, 15 June 2023. All the resolutions were voted by poll in accordance with Paragraph 8.29A of the Main Market Listing Requirements of Bursa Malaysia Securities Berhad at the 6th AGM of the Company held today, 15 June 2023, via live streaming from the Broadcast Venue, using the Remote Participation and Voting facilities provided by Tricor Investor & Issuing House Services Sdn. Bhd.





On behalf of the Board of Ecomate Holdings Berhad (ECOMATE), M&A Securities wishes to announce that the application for the Proposed Transfer of the Listing of and Quotation for the entire issued share capital of the company from

the ACE market to the Main market of Bursa Malaysia Securities Berhad has been submitted to Bursa Securities on 12 June 2023.



The Board of Directors of HSS Engineers Berhad (HSSEB) wishes to announce that all resolutions as set out in the Notice of Eighth Annual General Meeting (8th AGM) were duly passed by the shareholders of the Company by way of poll via RPV at the 8th AGM held today. The results of

the poll were validated by Asia Securities Sdn. Bhd., the Independent Scrutineers appointed by the Company.



Kindly be advised that **Kejuruteraan Asastera** Berhad (KAB) has changed its name to KINERGY ADVANCEMENT BERHAD. As such, the Company's securities will be traded and

quoted under the new name with effect from 9.00 a.m., Tuesday, 13 June 2023 as follows.


Old Name	New Name
KEJURUTERAAN ASASTERA	KINERGY ADVANCEMENT BERHAD
BERHAD KEJURUTERAAN ASASTERA	KINERGY ADVANCEMENT BERHAD
BERHAD -WARRANTS	- WARRANTS 2021/2024
2021/2024	

^{*}The Stock Short Name and Stock Number remain unchanged.



On behalf of the Board of Directors of L&P Global Berhad (L&PBHD), Alliance Islamic Bank wishes to announce that L&P Global proposes to undertake the following:

(i) proposed transfer of the listing of and quotation for the entire issued share capital of the Company from the ACE Market to the Main Market of Bursa Malaysia Securities Berhad ("Proposed Transfer"); and



(ii) proposed amendments to the Constitution of the Company to facilitate the implementation of the Proposed Transfer.



ShareInvestor is a technology based company with a focus on Internet media and we have operations in Malaysia, Singapore and Thailand.

We are the market leader in providing a combination of market data, analysis and news on various platforms to traders and investors.

Our websites include www.shareinvestor.com and www.bursastation.com. More information about our products and services can be found at www.shareinvestorholdings.com

We're looking for Drupal Developers who will be in charge of front-end development and backend/module development. This role requires expertise in PHP, HTML, CSS, JS, and an eye for design aesthetics. The candidates should be familiar and have a passion working with content management systems.

Interested candidates are encouraged to apply with full resume, present and expected salary and a recent photograph. Please send these to hr.my@shareinvestor.com for processing. ShareInvestor regrets that only shortlisted candidates shall be notified.

Drupal Developers (2 vacancies)

Job Responsibilities:

- Active participation in all UI / UX decisions
- Contribute actively to the continuous development and maintenance of development projects
- Enhance Drupal development quality
- Provide solutions to issues and suggestions for improvements.
- Designing and implementing new features to the system
- Ensuring optimal performance

Required Skills:

- At least 3 years of Drupal Theming and Front-End Development experience
- Proficient in PHP, HTML5/XHTML, CSS, Javascript, jQuery, AJAX, XML, Json
- Good Diploma/Degree in Computer Science/Computer Engineering.
- Experience working with Drupal's main modules, such as CTools, Views, Rules, Webform, and so on
- Ability to create custom Drupal modules
- Strong troubleshooting skills to fix bugs

Benefits:

- Career & growth opportunities
- Interesting projects
- Medical Insurance
- Incentives

Ruby on Rails Developer (1 vacancy)

Job Responsibilities:

- Develop quality web-based software modules on schedule with a focus on Ruby and Ruby on Rails applications.
- Explore and utilize the latest web-based technologies.
- Document design specifications, logic concepts and module description.
- Maintain and enhance existing web-based applications.

Required Skills:

- Experience in web-based programming/scripting is essential. Candidate must be able to explain clearly technical aspects of his/her past experiences and projects.
- Passion for programming and desire to learn new languages like Go.
- Good Diploma/Degree in Computer Science/Computer Engineering.
- · Able to work well in a team and be able to follow documentation and coding standards.
- Knowledge in any of the following would be an added advantage
 - Ruby and Ruby on Rails Framework
 - Javascript and jQuery library
 - Go
 - Perl



Application Developer (C++/STL) (1 vacancy)

Job Responsibilities

- Deliver quality software modules on schedule.
- Document design specifications, conceptions, module description.
- Maintain and enhance existing applications.

Required Skills:

- Passion for programming and desire to learn.
- Good Diploma/Degree in Computer Science/Computer Engineering.
- Skills in C++ is essential.
- Experience with Visual Studio, networking stack and Golang would be an advantage.
- Proactive, resourceful and self-motivated with strong analytical skills.
- Good interpersonal, written and communication skills.
- Able to work with little supervision.

Junior **Market** Data Support **Specialist** As a Junior Market Data Support Specialist, you will be involved in reviewing, analysing and collecting accurate and timely financial information on listed companies for our market data information services.

Job Responsibilities

- Collect, compute and analyse relevant financial data of listed companies, organise and present them on the company portal, in timely manner, for the consumption by our subscribers and our corporate clients
- Capture corporate events / actions and translate them to adjustments of impacted financial data
- Research, evaluate, propose new solutions or recommendations for adhoc project requirements that are related to the financial data or the financial fundamentals of listed companies
- Provide support to users' queries related to financial information displayed on our platforms
- Perform any other duties assigned from time to time, including rare occasions of working during weekends

Required Skills

- Minimum academic qualification: Diploma in any finance-related discipline
- Knowledge of basic accounting and financial terms is required
- Flair for data precision / accuracy / quality / thoroughness plus strict adherence to structured data process and timeline is a must
- Proficient in Microsoft Excel
- Team player with pleasant personality
- Proficient in English, oral and written.

Fresh graduates are welcome to apply.