A Weekly e-Publication by SHAREINVESTOR.com



O3 FOREIGNERS
BOUGHT
RM56.9M ON
BURSA LAST
WEEK - MIDF
RESEARCH

07 LEADERBOARD

10 BEHIND THE ACTION

15 FROM THE OBSERVER

19 SHARIAH HOT STOCKS

20 COMPANY SPOTLIGHT

22 SHARIAH MOMENTUM UP STOCKS

24 NON SHARIAH HOT STOCKS

26 UP TRENDING STOCKS

27 CAREERS AT SHAREINVESTOR

29 GROWTH STOCKS

30 DIVIDEND STOCKS

31 LONG COMPANIES

33 BROKERS' CALL

34 INSIDER ACTIVITY

37 INVESTOR RELATIONS

40 REGIONAL MARKETS



Invest with Knowledge

#### **CORPORATE**

Managing Director (Malaysia) & Publisher **Edward Stanislaus** 

edward@shareinvestor.com

#### **SALES & MARKETING**

Director

Elizabeth Tan

elizabeth.tan@shareinvestor.com

#### Online IR

Manager Letticia Wong

letticia.wong@shareinvestor.com

#### **Advertising & Sponsorship Sales**

Manager

Sharon Lee

sharon.lee@shareinvestor.com

#### MARKET DATA ANALYTICS

(marketdata.my@shareinvestor.com)

**Account Manager** 

Heidee Ahmad

heidee.ahmad@shareinvestor.com

Coordinator Watie Nordin

watie.nordin@shareinvestor.com

#### **MARKET DATA ANALYTICS** & EDITORIAL

Market Data & Media Coordinator Silas Emmanuel Joseph

silas.joseph@shareinvestor.com

**MARKET DATA ANALYTICS** 

& EDITORIAL

Market Data Analyst

Nickson Aw

nickson.aw@shareinvestor.com

#### **MARKETING COMMUNICATIONS**

Marcomm Manager

Danny Ng

#### **CREATIVE & DESIGN**

Manager Andric See Asst. Manager Ivy Yap Web Developer Nurul Atiqah Aiman Jasmin Izwan Rusli

#### **IT APPS**

**Project Manager Amir Yusoff** Sr. Software Engineer Mohd. Qasem Software Engineer Lian Kok Keong

#### **FINANCE, ADMIN & HR**

Manager | Shireen Goh Sn. Accounts Executive | Jessie Ho Accounts Assistant | Ng Jin Yng

#### SHAREINVESTOR HOLDINGS

Chairman Patrick Daniel **Group CEO** Christopher Lee **Group COO** Lim Dau Hee **Group CFO** | Teo Siew May



GIVE A MAN A FISH AND YOU FEED HIM FOR A DAY; TEACH A MAN TO FISH AND YOU FEED HIM FOR A LIFETIME



ShareInvestor Malaysia Sdn. Bhd. (200001023956) (526564-M) (Formerly known as SI Portal.com Sdn. Bhd.) Unit No. DF2-07-03A. Level 7,

Persoft Tower, 6B Persiaran Tropicana, 47410 Petaling Jaya, Selangor Darul Ehsan.

Hotline : 603 7803 1791 : 011 6343 8939 Mobile : 603 7803 1792

Website: www.ShareInvestor.com.my

www.ShareInvestorHoldings.com www.Facebook.com/ShareInvestorMalaysia

ADVERTISEMENT ENQUIRY





C<sup>2</sup> Chart is WebPro's new feature-packed technical analysis tool for the modern stock investor





# Over 100 Indicators

Select your preferred indicators to best suit your technical strategies



## **Drawing Tools**

Multiple drawing tools to easily identify chart patterns



## **Events Indicators**

Key events can be pinned onto your charts for a better overview



## Compare Tool

Conveniently compare multiple stock prices at the same time



## Historical Data

Extract price data from over 30 years



# **Over 10 Chart Styles**

Various charts to suit your preferred style



## No App Needed

Access your charts from any computer or mobile



## Easy Zoom

Intuitive zooming function on charts

# FOREIGNERS BOUGHT RM56.9M ON BURSA LAST WEEK - MIDF RESEARCH

ccording to MIDF Research, foreign investors turned net buyers again after a week of net selling the week before, with net inflows summed up to RM56.9 million last week. Local retailers remained net buyers for the fifth consecutive week at RM234.8 million while local institutions turned net sellers after a week of net buying with a net selling position of RM291.8 million last week. To date, international funds have been net buyers for 15 out of the 19 weeks of 2022, with a total net inflow of RM6.98 billion. They were net sellers on Wednesday and Thursday, at RM2.08 million and RM145.2 million, respectively. Local institutions were net sellers on all the trading days last week, except on Thursday where they were net buyers to the tune of RM41.38 million. The highest net selling was recorded on Tuesday at RM200.67million, and the smallest net selling on Wednesday at RM40.44 million. They have been net sellers for 16 out of 19 weeks this year. To date, they have sold RM8.1 billion of equities. Local retailers were net buyers on all trading days of the week with the highest net buying on Thursday at RM103.83 million, and smallest net buying on Tuesday, at RM21.34 million. In terms of participation, foreign investors saw a decrease in the average daily trade value by 24.76%. Local retailers saw a decline of 6.9% while local institutions saw an increase of 9.49%.



# BNM RAISES OPR TO 2% FROM RECORD LOW OF 1.75%

According to Moody's Analytics, Bank Negara's surprise decision to increase its overnight policy rate (OPR) by 25 basis points to 2% from 1.75% came on the back of rising inflation pressures. The Russian invasion of Ukraine, together with China's zero-Covid policy, has caused supply-chain disruptions and an uptick in global commodity prices. Several central banks are expected to adjust monetary policy settings 'at a faster pace', hinting at concerns over capital outflows and the weakening ringgit. Given that the country's borders had fully reopened on April 1, Bank Negara now expects the economy to strengthen. Domestic Covid-19 restrictions have also largely been lifted, allowing consumer and investor spending to pick up. Inflation remains relatively subdued, and this renders the central bank's move largely pre-emptive. Higher food and fuel prices pushed the consumer price index to 2.2% year-on-year (y-o-y) in March. In comparison, consumer prices in neighbouring Singapore, Thailand and the Philippines rose between 4.5% and 5.5% in April. Being a net exporter of oil, Malaysia could afford to subsidise its domestic prices to ward off price increases due to the high oil price. Nonetheless, the country is subjected to rising food prices, which has been exacerbated by the Russian invasion of Ukraine. The price of food and non-alcoholic beverages had soared 4% y-o-y in March, on par with the rest of the Asia-Pacific region. Malaysia's gross domestic product for the first quarter of 2022 came in stronger than expected at 5% compared to its previous quarter's performance - the fourth quarter of 2021 – which was 3.6% y-o-y. Industrial production grew 5.1% y-o-y in March, compared with a 4% increase in February.

# **MALAYSIA NOT AT RISK OF RECESSION - FINANCE MINISTER**

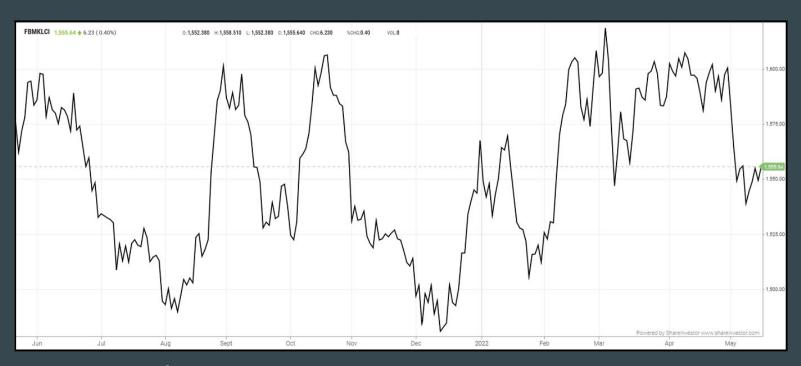
According to Finance Minister Tengku Datuk Seri Zafrul Abdul Aziz, Malaysia is not at risk of recession and is on track to meet forecast economic growth targets of between 5.3% and 6.3% this year. The country's economic growth would be supported by the government's expansionary fiscal policy as well as accommodative monetary policy.



The current talk of a global recession was premature and unwarranted, and Malaysia would see further growth momentum in the second quarter after recording a strong first-quarter gross domestic product growth of 5%. However, he remains wary of potential downside. There is a potential risk due to the war in Ukraine, high commodity prices and global monetary policy tightening. As a result, the government will need to ensure adequate fiscal flexibility in the future to manage such risks. This is why he intends to gradually reduce the fiscal deficit from 6.4% in 2021 to 6% in 2022 and also rationalise the subsidies to be more targeted. Failure to meet debt obligations was a major risk for countries in the event of a global recession but it was not a risk for Malaysia, as the risk was mitigated due to its low exposure to external debt, with less than 3% in foreign currencies. Malaysia had ample liquidity to finance the government and private sector borrowing needs.

# **EYE ON THE MARKETS**

This week, on Friday (20May), the Ringgit opened at 4.3965 against the USD from 4.3950 on Tuesday (17May). Meanwhile, the Ringgit was 3.1839 to the Sing Dollar on Friday (20May). On Tuesday (17May), the FBM KLCI opened at 1555.68. As at Friday (20May) 10:00am, the FBM KLCI is up 0.85 points for the week at 1556.53. Over in US, the overnight Dow Jones Industrial Average closed down 236.94 points (-0.75%) to 31,253.13 whilst the NASDAQ shed 29.66 points (-0.26%) to 11,388.50.



KLCI 1 Year Chart

# REITS **SYMPOSIUM**

# THE MEGA HYBRID EVENT OF 2022!

**HYBRID EVENT** 

# REGISTER ONLINE, **GET TICKETS TO ATTEND IN-PERSON!**

DAY

16 **SESSIONS** 

**30 SPEAKERS** 

ENGAGE WITH REIT CEOS AND REITS EXPERTS!



21 MAY 2022



9AM - 6PM

# **REGISTER NOW!**

#### JOINTLY ORGANISED BY







#### PARTICIPATING REITS



























STRATEGIC SPONSORS













# www.shareinvestor.com - market data at your fingertips



# ShareInvestor WebPro (www.shareinvestor.com/my) Prices > Stock Prices > Bursa > click Stocks tab

- 1. mouse over Ranking > select Top Active > all Shariah stocks are denoted with an [S] > mouse over Column Layout > select Edit Customs > select Name > select Volume > select Last Done Price > Mouse Over Column Layout > select Custom
- 2. mouse over Ranking > select Top Turnover > all Shariah stocks are denoted with an [S] > mouse over Column Layout > select Edit Customs > select Name > select Last Done Price > select Value > Mouse Over Column Layout > select Custom
- 3. mouse over Ranking > select Top Gainers (Over 5 Trading Days) > mouse over Column Layout > select Edit Customs > select Name > select Last Done Price > select 5 Days Change > select 5 Days % Change > Mouse Over Column Layout > select Custom
- 4. mouse over Ranking > select Top Losers (Over 5 Trading
- 5. mouse over Ranking > select Top % Gainers (Over 5 Trading Days)
- 6. mouse over Ranking > select Top % Losers (Over 5 Trading

#### **Shariah Top Actives** (as at Yesterday)

Name	Price (RM)	Volume
SERBADK [S]	0.145	1,861,656
SAPNRG [S]	0.065	1,665,313
TECHNAX [S]	0.055	1,495,550
MNC [S]	0.025	722,210
CHHB [S]	0.835	499,918
DNEX [S]	1.020	386,437
AHB [S]	0.205	371,173
TOPGLOV [S]	1.450	310,751
HIBISCS [S]	1.450	285,557
AVI [S]	0.090	278,011

#### **Shariah Top Turnover** (as at Yesterday)

Name	Price (RM)	Value (RM)
HENGYUAN [S]	7.170	78,065,033
PMETAL [S]	5.080	69,888,851
PCHEM [S]	10.020	63,634,868
KLK [S]	26.900	54,910,146
TOPGLOV [S]	1.450	45,713,260
CHHB [S]	0.835	42,975,060
SIMEPLT [S]	5.230	41,972,571
HIBISCS [S]	1.450	41,810,295
TENAGA [S]	9.180	41,222,913
DNEX [S]	1.020	39,455,619

## **Top Gainers** (over 5 Trading days as at Yesterday)

Name	Price (RM)	Change (RM)
NESTLE	134.400	+2.400
MPI	30.800	+1.500
PETRONM	7.130	+1.230
HEIM	24.840	+0.840
PETDAG	21.260	+0.660
HENGYUAN	7.170	+0.610
TEXCHEM	3.460	+0.600
PENTA	3.600	+0.580
GENP	8.600	+0.550
KLK	26.900	+0.520

**Top % Gainers** (over 5 Trading days as at Yesterday)

Name	Price (RM)	Change (%)
SERBADK	0.145	+70.59
SAPNRG	0.065	+62.50
ALAM	0.040	+60.00
COMPUGT	0.015	+50.00
DOLMITE	0.030	+50.00
FINTEC	0.015	+50.00
BARAKAH	0.035	+40.00
GOCEAN	0.020	+33.33
xox	0.020	+33.33
M&G	0.085	+30.77

#### **Top Losers** (over 5 Trading days as at Yesterday)

Name	Price (RM)	Change (RM)
F&N	20.400	-1.400
СННВ	0.835	-0.495
WPRTS	3.780	-0.310
DKSH	4.340	-0.260
AXIATA	3.170	-0.230
SCIENTX	3.520	-0.180
AIRPORT	6.350	-0.170
TAANN	5.340	-0.170
ABMB	3.600	-0.150
AJI	13.700	-0.140

Top % Losers (over 5 Trading days as at Yesterday)

Name	Price (RM)	Change (%)
TECHNAX	0.060	-47.83
СННВ	0.835	-37.22
MTRONIC	0.100	-33.33
NEXGRAM	0.010	-33.33
QUALITY	1.020	-20.93
EDUSPEC	0.020	-20.00
YONGTAI	0.080	-20.00
HBGLOB	0.090	-18.18
AEM	0.025	-16.67
SANICHI	0.025	-16.67

Disclaimer: The information on this page is provided as a service to readers. It does not constitute financial advice and/or any investment recommendations. Past performance is not indicative of future







StromWatch Asia

Tele: +65.9817.3378 Email: ll.stromasia@gmail.com





# ALL EYES ON DAVOS



Pankaj C Kumar

Pankaj is a former **CIO** and Head of Research, presently focused on economic, market and corporate analyses. The views expressed here are entirely the writer's own.

s more economic data were released this week and in particular those related to the 1Q GDP performance of several key economies, there are indeed increasing signs of a weakening global economic momentum, brought about not only by China's harsh Covid-19 lockdown measures but also by the sustained high commodity prices, which has only led to ever-rising inflationary pressure. The great selloff on Wednesday which saw major US indices registering losses of between 3.5% and 4.7% are testament to the market's reaction when inflation hits retail companies like Target as profits get slashed due to higher cost of materials and rising wage costs.

Economists and world leaders have a busy weekend this week and into next week as the World Economic Forum takes place in Davos from May 22-26 after a two-year hiatus. The meeting in Davos held for the first time in spring, brings together world business and political leaders, which may discuss in-depth current urgent issues impacting the world. This includes the current Russia-Ukraine war, the global inflationary pressure, and the mighty Dollar.

# **ECONOMY**

Out of the US, Retail Sales for April topped forecast with a m-o-m gain of 0.9%, despite rising inflationary pressure. Other April data too was robust with April Factory Output and Industrial Production coming in at 0.8% and 1.1% m-o-m, ahead of the market's forecast of a 0.4% and 0.5% gain respectively. From the US property market, Housing Starts fell 0.2% m-o-m in April to an annual rate of 1.72mil units, while Building Permits fell 3.2% in April to an annual rate of 1.82mil units.

Meanwhile, UK April inflation prints topped estimates as headline inflation surged to 9% y-o-y – a fresh 40-year high, while core inflation met the market's expectation of a 6.2% y-o-y gain. Both data were well above the preceding month's reading of 7.0% and 5.7% respectively.

The People's Bank of China (PBoC) kept the one-year medium-term lending facility unchanged at 2.85% despite several key economic data coming in well below expectations, mainly due to the shutdown in several cities as the nation battled against Covid-19. The April Industrial Production Index contracted by 2.9% y-o-y while Retail Sales plunged 11.1% compared with a year ago as the unemployment rate surged to 6.1%. The cumulative Fixed Asset Investment up to April too slowed down to just 6.8%.

More 1Q GDP data were released this week as Thailand reported growth of 2.2% y-o-y, ahead of the consensus estimate of a 1.7% gain, driven by the re-opening of the economic sectors, in particular the tourism industry. The Japanese economy too beat market expectations as 1Q GDP contraction came in at an annualized pace of just 1% against the market forecast of a 1.8% fall. Meanwhile, Indonesia posted a spectacular 47.8% y-o-y growth in exports, driven by the commodity boom. As imports growth was only at 22%, Indonesia posted a record trade surplus of US\$7.6bil in April. On the other hand, Singapore's nonoil domestic exports eased to pose a growth of just 6.4% y-o-y

Locally, Malaysia's 1Q GDP growth of 5.0% y-o-y was well ahead of market expectations of a 4% increase. 1Q growth was driven by strong momentum seen in both the services and manufacturing sectors, which expanded by 6.5% and 6.6% compared with a year ago, while

on the demand side, growth was driven by both private and public consumption, which grew by 5.5% and 6.7% y-o-y respectively. On a q-o-q basis, the economic engine too has gained traction, rising by 3.9% on a seasonally adjusted basis. Bank Negara also reiterated its full-year projection of between 5.3-6.3% despite the recent rate hike of 25bps in the Overnight Policy Rate or OPR.

Meanwhile, Malaysia's external trade performance remains commendable as exports for April surged 20.7% to RM127.5bil while imports rose by 22.0% to RM103.9bil, resulting in a trade surplus of RM23.5bil, up 15.7% y-o-y. For the first four months of 2022, Malaysia's exports increased by 21.8% to RM472.4bil while imports jumped 24.3% to RM383.8bil, giving rise to a trade surplus of RM88.6bil, up 12.1% у-о-у.

# **CORPORATE**

Petronas Chemical has entered into a conditional Sales and Purchase Agreement to acquire Perstorp Holdings AB (PHAB) for a base price of €1.538bil or RM7.02bil cash after taking into consideration PHAB's Enterprise Value of €2.3bil and net debt of €762mil. Chin Hin Group sold its entire 19.34% shareholding in Solarvest Holdings in a related party transaction to its immediate holding company, Divine Inventions SB (DISB) for RM103.3mil and netted a disposal gain of RM35.7mil. In other news, Signature International is acquiring 120mil shares or 23.67% equity interest in Fiamma Holdings for RM180mil. Signature expects to tap into Fiamma's distribution capabilities in the home and kitchen electrical appliances market. At the same time, DISB is also acquiring 30mil shares or 5.92% equity interest in Fiamma at RM1.50 per share. Both the block of shares were purchased from Mr. Lim Choo Hong, the CEO and Group Managing Director of Fiamma.

Dagang NeXchange (DNeX) was also in the news this week as the company entered into a Memorandum of Understanding (MoU) with Hon Hai Precision Industry (better known as Foxconn) to build and operate a 12-inch wafer fabrication plant in Malaysia, capable of producing up to 40,000 wafers per month in 28-nanometer and 40-nanometer technology.

Meanwhile, MPHB Capital expects to realize a provisional net gain of RM170.5mil based on the adjusted sale price for its 51% stake held in MPI Generali Insurans for RM508.2mil. The adjusted sale price translates to a price-to-book of 1.38x based on the insurance company's net asset value of RM367.9mil as at end of December 2021.

# **EQUITY**

If not for the furious sell-off on Wednesday on Wall Street, which also spilled over into Asian equities yesterday, it was relatively a good week for markets after the previous week's carnage. Except for the 1.1% on the Dow Jones and 0.3% drop each in the S&P 500 Index and S&P BSE SENSEX Index, markets were generally firmer globally with gains of between 0.5% to as much as 3.8% on the Hang Seng Index. The local bourse too was firmer with the KLCI closing the week at 1,549.41 pts, up 10.61 pts or 0.7%.

For the week ended May 19, retail market participants and local institutions emerged as net buyers with an inflow of RM127.2mil and RM70mil, while foreigners sustained their net selling position with an outflow of RM197.2mil.

# **EYE ON WEEK AHEAD**

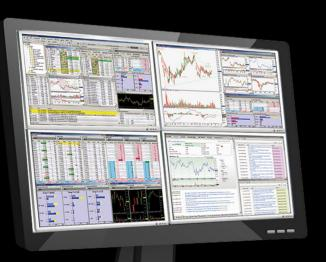
Later today, PBoC will decide on the 1-year and the 5-year Loan Prime Rate with a potential cut in rates as domestic economic momentum has slowed down considerably due to the recent lockdown measures. Both the rates were last moved in January to 3.7% and 4.6% respectively.

On Tuesday, May 24, out of the US, the April New Home Sales data is due with consensus expecting a slight dip to 758,000 units annualized rate. On the same day, the S&P Global Flash Eurozone Composite Purchasing Managers' Index (PMI) and

Manufacturing PMI for May are due as well. On Wednesday, May 25, all eyes will be on the Royal Bank of New Zealand as it decides on the next move for the Official Cash Rate, which was moved by 50bps to 1.5% last month, while the US will release its Durable Goods Order data for April, which is likely to show slower growth of 0.5% m-o-m. On the same day, the market will also be on the lookout for the minutes of the Fed's last Federal Open Market Committee (FOMC) meeting held early this month, which may give further clues on the Fed's direction with respect to pace and quantum of coming rate hikes, especially in June and July, which the market is now expecting to be at 50bps at each meeting.

Locally, On Monday, May 23, Bank Negara will be releasing the international reserves position as at May 13, 2022. This will be closely watched as the last reported fortnightly figure saw a decline of US\$1.9bil or RM8.25bil to US\$112.5bil or RM472.6bil. On Wednesday, May 25, the Department of Statistics Malaysia (DOSM) will be releasing the April Consumer Price Index (CPI), which will likely show some price pressure on both the headline and core numbers against the preceding month's print of 2.2% and 2.0% respectively.

Pankaj is a former CIO and Head of Research, presently focused on economic, market and corporate analyses. The views expressed here are entirely the writer's own.



# SHAREINVESTOR STATIO

The advanced analytics software designed for today's active traders

Fully Customisable. Powerful Charting Multiple Platform Access . High Speed Updates . Price Movements . Screener (FA & TA)

> click here to start your 18 days free trial

bulthaup takes care of the details so that you can enjoy a harmonious environment.





# **XTRA**

XTRA FURNITURE SDN BHD
The Gardens Mall, Mid Valley City
2nd flr unit 236 + 237
E: kitchen@xtrafurniture.com, xtrafurniture.com/bulthaup
fb.com/bulthaupmalaysia

bulthaup

# MACC LOOKS **BEYOND GLCS TO CLAMP DOWN ON** CORRUPT **PRACTICES**



Devanesan Evanson

**Chief Executive** Officer, Minority **Shareholders Watch** Group

n recent times, there are clear signs of the Malaysian Anti-Corruption Commission (MACC) casting its net wider to encompass PLCs who are engaged in project tie-ups with government-linked companies (GLCs) especially if there is suspicion or evidence of company personnel – from junior to senior level to company directors - engaging in graft-related activities. This becomes more glaring following the implementation of the corporate liability provision involving all commercial organisations under Section 17A of the MACC Act 2009 which came to force on 1 June 2020.

Lately, power infrastructure provider Pestech International Berhad had been thrust into the limelight as its subsidiary CRSE Sdn Bhd is assisting the MACC in the agency's investigation of a corruption case related to the Mass Rapid Transit 2 (MRT2) project. This follows various media reports on the MACC investigation into alleged corruption by two engineering firms involved in the MRT2 project. Pestech explained that CRSE is currently executing the power supply and distribution system (PSDS) package for the MRT2 project. As such, CRSE as one of the

contractors to the MRT2 project has also been required to assist in the MACC investigation. To recap, Bernama had in March this year reported that three directors and two former directors of an engineering firm had been detained by the MACC to assist in a corruption case investigation that is linked to the MRT2 project worth over RM650 million. According to the news report, four men, including one with the title "Datuk" and a woman - all aged between 43 and 63 - were detained when they turned up to give their statements at the MACC headquarters. Two former company directors were believed to have received RM27 million in bribes from another engineering firm as kickbacks to be appointed as a consultant for the project in 2017. The case is being investigated under Section 16 of the MACC Act for soliciting and accepting bribes.

Apart from detention of company officials which is deemed a direct action, MACC had also in recent times acted in a more subtle manner as experienced by lingerie manufacturer Caely Holdings Bhd which confirmed on 20 April that the graft buster has issued a freeze order on all the operational bank accounts of the company and its subsidiaries. Caely said that the freeze order by MACC was never made known to the company but that it had merely received the notice from one of its bankers - that its accounts had been frozen.

# FIRST PLC IMPLICATED UNDER SECTION 17A

On 19 August 2021, Deleum Berhad said its 60%-indirect subsidiary Deleum Primera Sdn Bhd (Primera) had been issued a RM1 million compound by the MACC over the illegal scheme involving several of the latter's directors and certain subcontractors. According to its stock exchange filings, the upstream oil and gas services group became aware around January 2020 of unusual irregularities in Primera's conduct of business, prompting it to appoint PwC Consulting Associates (M) Sdn Bhd to conduct a special audit and forensic investigation for the subsidiary. Later, their investigation revealed that senior management personnel, directors and shareholders of Primera had entered into an illegal scheme with certain subcontractors of Primera that resulted in a loss to Primera. Following this, a civil suit involving claims of RM19.88 million has been brought by Primera

against seven individuals and three companies. The case came about after Pristine Offshore Sdn Bhd became the first company to be charged under the newly introduced Section 17A of the MACC Act 2009 on 31 March last year with one count of bribery involving RM321,350 to ensure that it was awarded a subcontract from Petronas Carigali Sdn Bhd as well as one count of bribery framed under Section 16(b)(A) of the MACC Act 2009. The bribe was allegedly given to a senior officer of Deleum Primera between June and October 2020 to ensure Pristine Offshore was awarded the subcontract from Petronas Carigali.

# **CONCLUSION**

Section 17A of the MACC Act is a powerful corporate liability provision with a deeming personal liability implication. Directors, management, and associates must be fully aware of its implications and what the directors, management, and associates can do to avoid or mitigate liability. The recent experiences of these PLCs demonstrate the need for board of directors of PLCs - especially the audit committee - to play a more proactive role by being vigilant in ensuring that all funding for projects can be accounted for or leakages can be quickly plugged. In addition, the audit committee should also determine whether appropriate policies and controls are in place for the detection and mitigation of risks related to bribery and corruption.

In essence, PLCs have no better option than to conduct their businesses with utmost integrity without having to resort to corruption. This is a given since the provisions under Section 17A of the MACC Act 2009 stipulates a corporate liability principle where a commercial organisation can be considered guilty if any of its employees and/or associates commit corruption for the benefit of the organisation. At the same time, apart from the organisation, the directors and management can also be considered guilty (until they can prove their innocence) regardless of whether they or their upper management sanctioned, or was aware of, the corrupt acts being committed by its employees or associates. If a commercial organisation is found guilty under Section 17A, the penalty is a fine of not less than 10 times the value of the bribe or RM1 million whichever is higher or imprisonment for up to 20 years or both.





# **ShareInvestor** App is now available on iOS

Gain access to free data while on the move. Keep abreast with all company's movement and price trend, and more!

Prices of companies across 7 markets

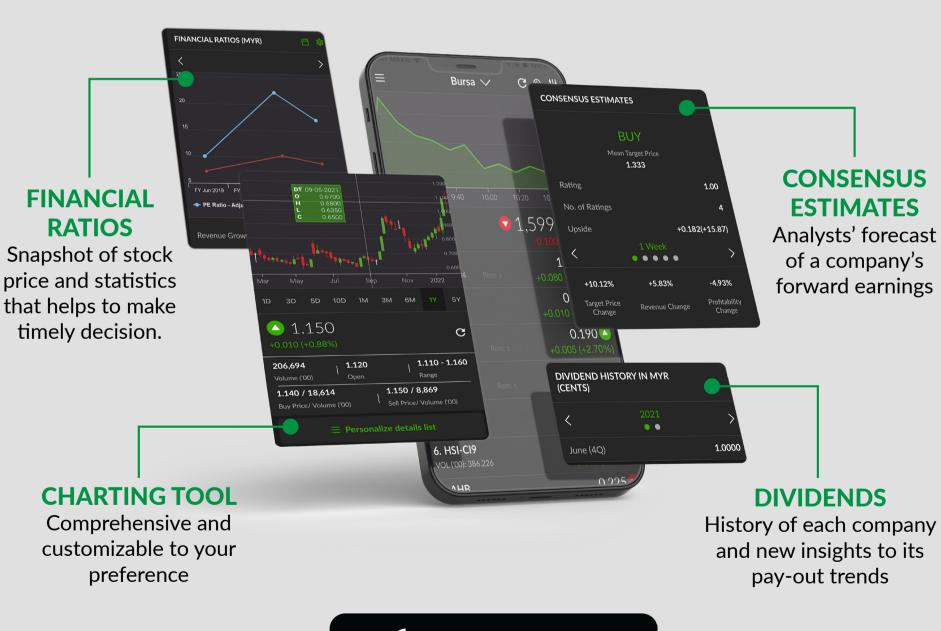
Company's **key** statistics and financial health

Latest company news and market movements

Recorded time and sales of every counter daily

**Events** Compilation of corporate actions

# ShareInvestor Station and ShareInvestor WebPro members rejoice! Log in and access even more features:







# Price & Volume Distribution Charts (as at Yesterday)

**Technical Analysis** 

DEFINITION: Shariah compliant stocks with Technical Analysis showing 5-days & 10-days Moving Average Price below Yesterday's Close over past 3 days and with Volume Spike.

CHART GUIDE: Volume Distribution Chart is a statistical interpretation of the current sentiment on each stock in graphical format. The highest bar categorized as >150k is likely to be traded by institutions or super dealers, while the lowest bar categorized as <15k usually represents retail investors. "Buy Up" refers to more buyers snatching up the lots queued at selling price. "Sell Down" refers to sellers selling their shares to the buying queue





ShareInvestor WebPro > Screener > Market Screener (FA &

#### TA)>select BURSA>add criteria

- > click Add Critaria
- Technical Analysis Conditions tab select (i) Moving Average Below Close (ii) Volume Spike
- Fundamental Analysis Conditions tab >select (iii) Revenue
   Prices & Other Conditions tab > select (iv) Is Shariah Compliant
- Prices & Other Conditions tab > select (iv) Is Shariah Complian
   Technical Analysis Conditions tab select (v) Moving Average
- Prices & Other Conditions tab > select (vi) Last Done Price
- Technical Analysis Conditions tab select (vii) Moving Average Below Close

#### B. Conditions (Criteria Filters)

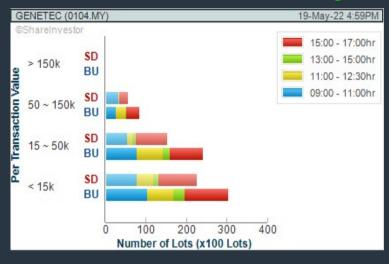
- 1. Moving Average Below Close select (MA) type (5) below close price for type (3) days
- 2. Volume Spike Volume type (1) greater than type (5) days average 3. Revenue (\*000) select (more than) type (1) for the past select (1)
- 3. Revenue ("000) select (more than) type (1) for the past select (1) financial year(s)
- 4. Is Shariah Compliant select Yes
- 5. Moving Average Below Close select (MA) type (10) below close price for type (3) days
- 6. Last Done Price select (more than) type (0.3)
- 7. Moving Average Below Close select (EMA) type (5) below close price for type (3) days
- > click Save Template > Create New Template type (Shariah Hot Stocks) > click Create
- > click Save Template as > select Shariah Hot Stocks > click Save
- > click Screen Now (may take a few minutes)
- > Sort By: Select (Vol) Select (Desc)
- > Mouse over stock name > Charts > click C<sup>2</sup> Charts or Volume Distribution

# **GENETEC TECHNOLOGY BERHAD (0104)**

#### C<sup>2</sup> Chart



# Analysis 🕦



## **HENGYUAN REFINING COMPANY BERHAD (4324)**







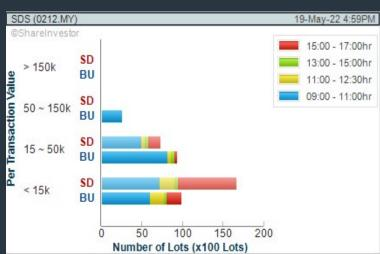


## **SDS GROUP BERHAD (0212)**

#### C<sup>2</sup> Chart







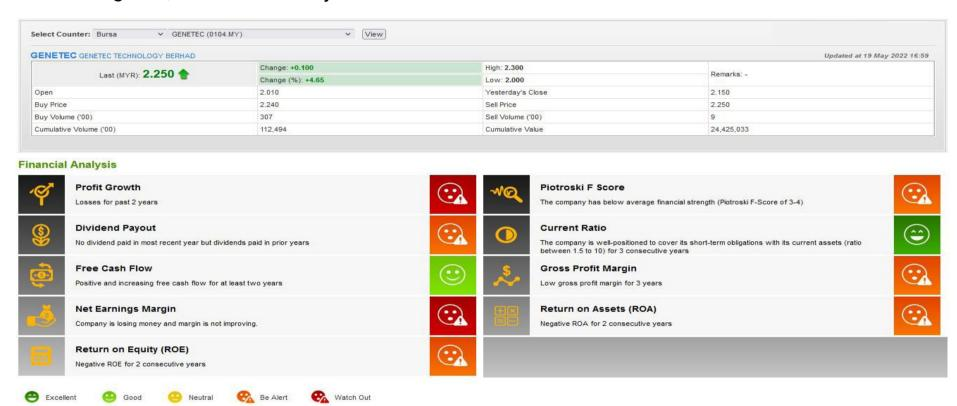
**Disclaimer:** The information on this page is provided as a service to readers. It does not constitute financial advice and/or any investment recommendations. Past performance is not indicative of future results. We assume no liability for damages resulting from or arising out of the use of such information. It would be best if you did your own research to make your personal investment decisions wisely or consult a licenced investment advisor.

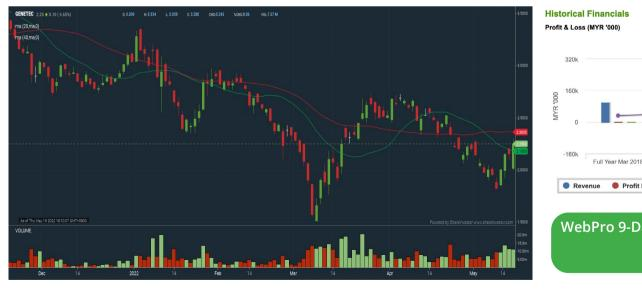


### **COMPANY BACKGROUND**

**Genetec Technology Berhad** is engaged in investment holding, design and build of customized factory automation equipment and integrated vision inspection systems. The Company operates under the industrial automation segment, which operates manufacturing facilities and sales offices in Malaysia. The company serves diverse markets including automotive, hard drive manufacturing, semiconductor, and electronics. Its primary geographic markets are Thailand, USA, the United Kingdom, China and Malaysia.



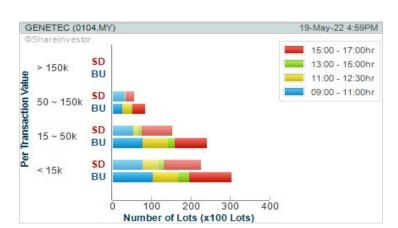






#### **Key Statistics with Total Shareholder Returns**

Period		Dividend Received	Capital Appreciation	Total Shareholder Return	
	5 Days	121	+0.300		+15.38 %
Short Term Return	10 Days	12	+0.050		+2.27 %
	20 Days		-0.190		-7.79 %
	3 Months		-0.400		-15.09 %
Medium Term Return	6 Months		-0.981		-30.36 %
	1 Year		+1.964		+686.71 %
	2 Years		+2.142		+1983.33 %
Long Term Return	3 Years		+2.138		+1908.93 %
	5 Years	0.050	+2.183		+3332.84 %
Annualised Return	Annualised	12	25	•	+102.83 %



Disclaimer: The information on this page is provided as a service to readers. It does not constitute financial advice and/or any investment recommendations. Past performance is not indicative of future results. We assume no liability for damages resulting from or arising out of the use of such information. It would be best if you did your own research to make your personal investment decisions wisely or consult a licenced investment advisor.




# **Smiley Grid**

# Are you struggling to analyse financial information? Do you find financial data overwhelming?

# Worry not, introducing our NEW feature, Smiley Grid

Smiley Grid makes the Factsheet fast and easy to understand.

It is a shortcut where key financial data have now been interpreted for you, and presented in easy-to-understand, colour coded icons.











With just a glance, you can easily identify strong or weak areas of a particular counter.

We do the analysis so you can make faster decisions.



Sign up for our 9 Days Free Trial and give it a try

9-Days FREE TRIAL WORTH (RM 9)



# Price & Volume Distribution Charts (as at Yesterday)

**Technical Analysis** 

**DEFINITION:** Shariah compliant stocks with Technical Analysis showing Bullish Momentum and Price Uptrend. The share price closed at the highest price yesterday. The typical price was higher than the previous day's typical price.

CHART GUIDE: Volume Distribution Chart is a statistical interpretation of the current sentiment on each stock in graphical format. The highest bar categorized as >150k is likely to be traded by institutions or super dealers, while the lowest bar categorized as <15k usually represents retail investors. "Buy Up" refers to more buyers snatching up the lots queued at selling price. "Sell Down" refers to sellers selling their shares to the buying queue.



ShareInvestor WebPro > Screener > Market Screener (FA &

TA)>select BURSA>add criteria A. Criteria

- · Fundamental Analysis Conditions tab >select (i) Revenue Technical Analysis Conditions tab select (ii) Average Volume
- Prices & Other Conditions tab > select (iii) Last Done Price
- Prices & Other Conditions tab > select (iv) Is Shariah Compliant Technical Analysis Conditions tab select (v) RSI Overbought
- · Technical Analysis Conditions tab select (vi) Moving Average
- · Technical Analysis Conditions tab select (vii) CCI Overbought

#### **B. Conditions (Criteria Filters)**

- 1. Revenue ("000) select (more than) type (1) for the past select (1) financial year(s)
- 2. Average Volume type (1) days average volume greater than type
- 3. Last Done Price select (more than) type (0.3)
- 4. Is Shariah Compliant select Yes 5. RSI Overbought select RSI 1 above 99 for 1 days
- 6. Moving Average Below Close select (MA) type (10) below close
- 7. CCI Overbought select CCI (2) above (0) for (1) days
- > click Save Template > Create New Template type (Shariah Momentum Up Stocks) > click Create
- click Save Template as > select Shariah Momentum Up Stocks > click Save
- > click Screen Now (may take a few minutes)

Sort By: Select (Vol) Select (Desc) Mouse over stock name > Charts > click C2 Charts tab

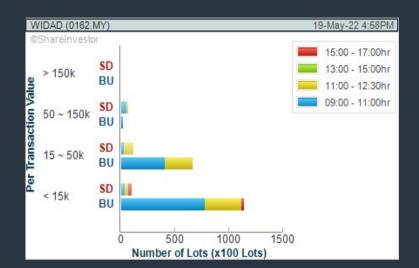
or Volume Distribution

# Analysis

# **WIDAD GROUP BERHAD (0162)**

C<sup>2</sup> Chart

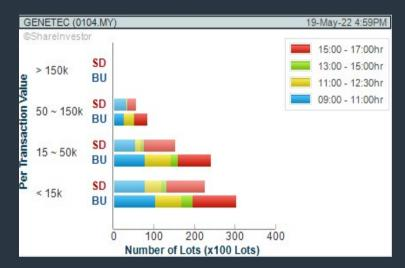




## **GENETEC TECHNOLOGY BERHAD (0104)** C<sup>2</sup> Chart



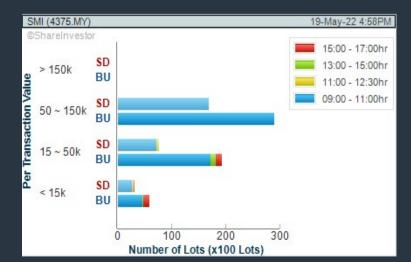




## **SOUTH MALAYSIA INDUSTRIES BHD (4375)** C<sup>2</sup> Chart







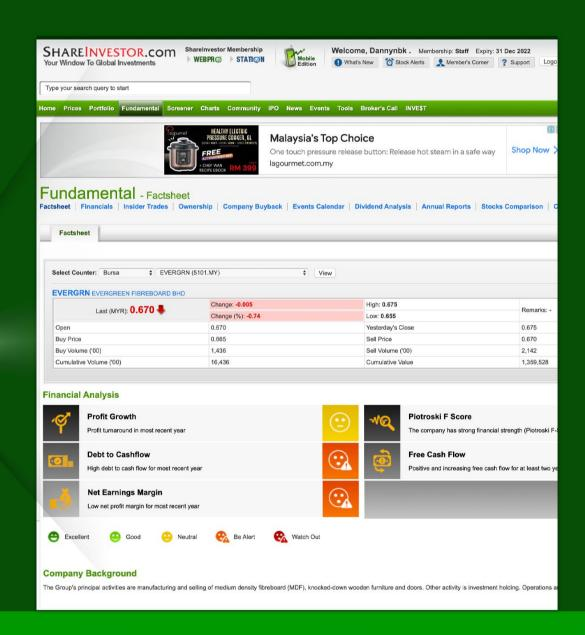
Disclaimer: The information on this page is provided as a service to readers. It does not constitute financial advice and/or any investment recommendations. Past performance is not indicative of future

# **COMPANY ANALYSIS AT YOUR FINGERTIPS**

Click the Analysis buttons to access the Factsheets of any company featured on the Hot Stocks, Momentum-Up, Up-Trending, Growth and Dividend Stocks pages.

# Invest with knowledge





Company Background Candlestick Chart

**Current Price** 

**Key Statistics** 

Peer Comparison Total Shareholder Returns

Price Movements IPO performance

Financial Reports Historical Price Data

**Latest News** 

More



Analysis





# Price & Volume Distribution Charts (as at Yesterday)

**Technical Analysis** 

**DEFINITION:** Stocks with Technical Analysis showing 5-days & 10-days Moving Average Price below Close over past 1 days and with Volume Spike

CHART GUIDE: Volume Distribution Chart is a statistical interpretation of the current sentiment on each stock in graphical format. The highest bar categorized as >150k is likely to be traded by institutions or super dealers, while the lowest bar categorized as <15k usually represents retail investors. "Buy Up" refers to more buyers snatching up the lots queued at selling price. "Sell Down" refers to sellers selling their shares to the buying queue.

SHARFINVESTOR **WEBPR** step-by-step **GUIDE**  ShareInvestor WebPro > Screener > Market Screener (FA & TA) > select BURSA > add criteria

- > click Add Criteria
- Technical Analysis Conditions tab select (i) Moving Average Below Close (ii) Volume Spike
- · Fundamental Ánalysis Conditions tab >select (iii) Revenue · Prices & Other Conditions tab > select (iv) Is Shariah Compliant
- Technical Analysis Conditions tab select (v) Moving Average Relow Close
- · Prices & Other Conditions tab > select (vi) Last Done Price
- · Technical Analysis Conditions tab select (vii) Moving Average

#### **B. Conditions (Criteria Filters)**

- . Moving Average Below Close select (MA) type (5) below close price for type (3) days
- 2. Volume Spike Volume type (1) greater than type (5) days average
- 3. Revenue ("000) select (more than) type (1) for the past select (1) financial year(s)
- 4. Is Shariah Compliant select NO
- 5. Moving Average Below Close select (MA) type (10) below close
- 6. Last Done Price select (more than) type (0.3)
  7. Moving Average Below Close select (EMA) type (5) below close
- > click Save Template > Create New Template type (Non-Shariah Hot Stocks) > click Create
- click Save Template as > select Non-Shariah Hot Stocks > click Save
- > click Screen Now (may take a few minutes)
- Sort By: Select (Vol) Select (Desc)

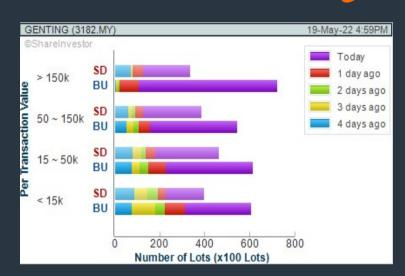
Mouse over stock name > Charts > click C2 Charts tab or Volume Distribution

# **GENTING BERHAD (3182)**

#### C<sup>2</sup> Chart



# Analysis



# YTL POWER INTERNATIONAL BERHAD (6742)

#### C<sup>2</sup> Chart







# **PAVILION REAL ESTATE INV TRUST (5212)**

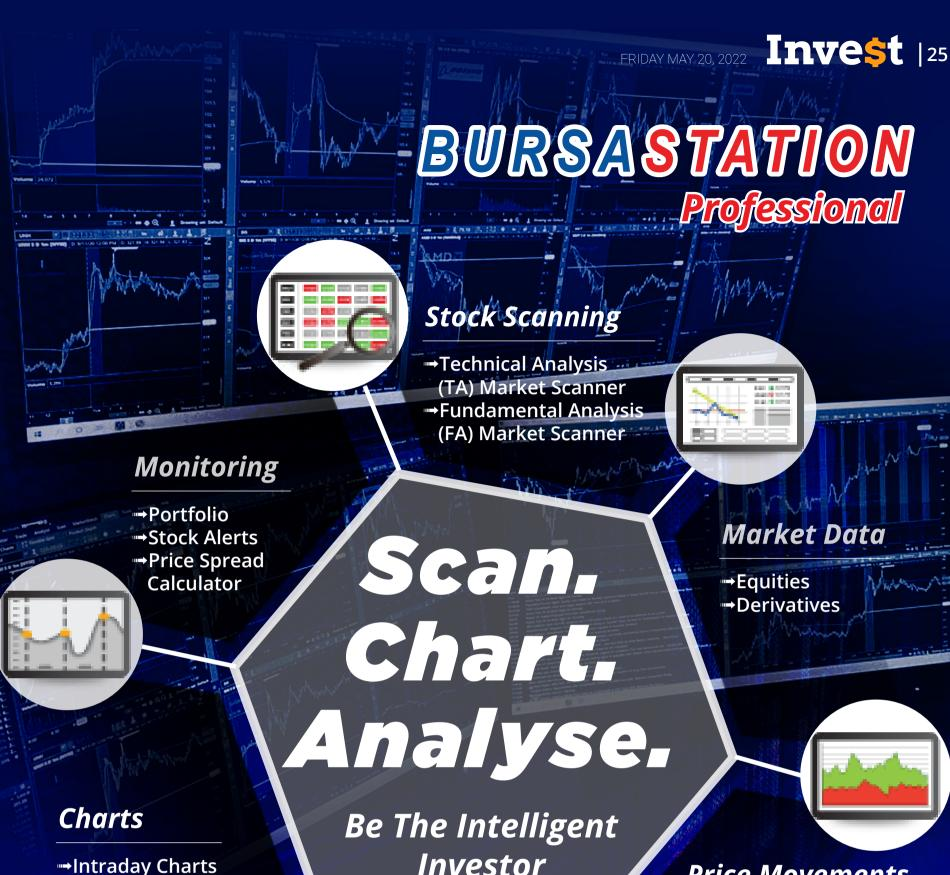
#### C<sup>2</sup> Chart







Disclaimer: The information on this page is provided as a service to readers. It does not constitute financial advice and/or any investment recommendations. Past performance is not indicative of future



- **→Interactive Charts**
- → Historical Charts
- →Volume Distribution Charts



# Investor

# **Fundamentals**

- **→** Factsheets
- **→** Financials
- **→**Insider Trades



# **Price Movements**

- **→**Streaming Prices
- **→**Time & Sales
- → Trade Summary Matrix
- **→Quote Movements**
- →5 Levels Market Depth
- →Historical Price Download

Brought to you as a collaborative effort by ShareInvestor and Bursa Malaysia, BursaStation Professional is designed with you, the user, in mind, as a user-friendly yet full of powerful features that will appeal to investors/traders who need instant access to fundamental, technical, and trading data, anytime, anywhere. **BursaStation Professional** is a state-of-the-art Stock Market Tracker with Charting Software that places in your hands the power to make better investment decisions.

CLICK HERE TO START YOUR 14-DAYS FREE TRIAL



# Price & Volume Distribution Charts (Over 5 trading days as at Yesterday)

**Technical Analysis** 

**DEFINITION:** Stocks with Technical Analysis showing Bullish Momentum and Price Uptrend

CHART GUIDE: Volume Distribution Chart is a statistical interpretation of the current sentiment on each stock in graphical format. The highest bar categorized as >150k is likely to be traded by institutions or super dealers, while the lowest bar categorized as <15k usually represents retail investors. "Buy Up" refers to more buyers snatching up the lots queued at selling price. "Sell Down" refers to sellers selling their shares to the buying queue.

SHARFINVESTOR **WEBPR** step-by-step

ShareInvestor WebPro > Screener > Market Screener (FA & TA) > select BURSA > add criteria

- > click Add Criteria
- Fundamental Analysis Conditions tab >select (i) Revenue
- Technical Analysis Conditions tab select (ii) Moving Average
- Technical Analysis Conditions tab select (iii) Average Volume Prices & Other Conditions tab > select (iv) Last Done Price
- Technical Analysis Conditions tab select (v) Moving Average
- Technical Analysis Conditions tab select (v) Moving Average

#### **B.** Conditions

- 1. Revenue select (more than) type (1) for the past select (1) financial
- 2. Moving Average Below Close select (MA) type (20) below close price for type (1) days
- 3. Average Volume type (5) days average volume type (10000) lots
- 4. Last Done Price select (more than) type (0.3)
- 5. Moving Average Below Close select (MA) type (10) below close
- 6. Moving Average Bullish Crossover select (MA) type (5) crossed above select (MA) type (10)
- > click Save Template > Create New Template type (Non-Shariah Up-Trending Stocks) > click Create Click Save Template As > select Non-Shariah Up Trending Stocks > click Save
- > click Screen Now (may take a few minutes)

Sort By: Select (Vol) Select (Desc)

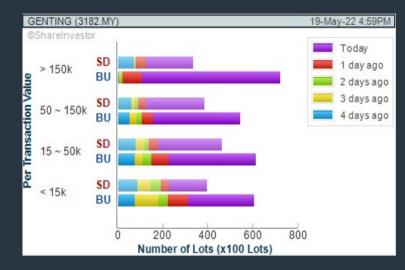
Mouse over stock name > Charts > click C2 Charts tab

# **GENTING BERHAD (3182)**

#### C<sup>2</sup> Chart





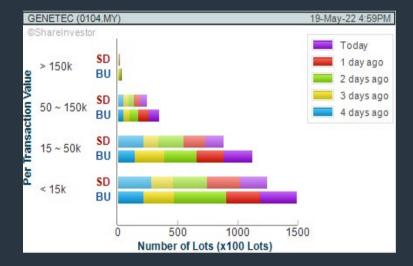


# **GENETEC TECHNOLOGY BERHAD (0104)**

#### C<sup>2</sup> Chart





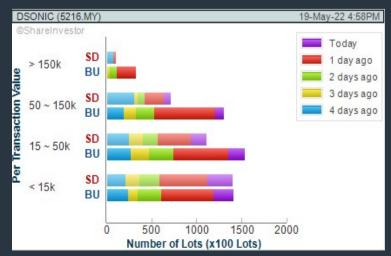


# **DATASONIC GROUP BERHAD (5216)**

## C<sup>2</sup> Chart







Disclaimer: The information on this page is provided as a service to readers. It does not constitute financial advice and/or any investment recommendations. Past performance is not indicative of future

# **CAREER WITH US**



ShareInvestor is a technology based company with a focus on Internet media and we have operations in Malaysia, Singapore and Thailand.

We are the market leader in providing a combination of market data, analysis and news on various platforms to traders and investors.

Our websites include <u>www.shareinvestor.com</u> and <u>www.bursastation.com</u>. More information about our products and services can be found at <u>www.shareinvestorholdings.com</u>

We're looking for Drupal Developers who will be in charge of front-end development and back-end/module development. This role requires expertise in PHP, HTML, CSS, JS, and an eye for design aesthetics. The candidates should be familiar and have a passion working with content management systems.

Interested candidates are encouraged to apply with full resume, present and expected salary and a recent photograph.

Please send these to <a href="https://www.nr.gov/hr.my@shareinvestor.com">hr.my@shareinvestor.com</a> for processing. ShareInvestor regrets that only shortlisted candidates shall be notified.

# Drupal Developers (2 vacancies)

#### Job Responsibilities:

- Active participation in all UI / UX decisions
- Contribute actively to the continuous development and maintenance of development projects
- Enhance Drupal development quality
- Provide solutions to issues and suggestions for improvements.
- Designing and implementing new features to the system
- Ensuring optimal performance

#### Required Skills:

- At least 3 years of Drupal Theming and Front-End Development experience
- Proficient in PHP, HTML5/XHTML, CSS, Javascript, jQuery, AJAX, XML, Ison
- Good Diploma/Degree in Computer Science/Computer Engineering.
- Experience working with Drupal's main modules, such as CTools, Views, Rules, Webform, and so on
- Ability to create custom Drupal modules
- Strong troubleshooting skills to fix bugs

#### **Benefits:**

- Career & growth opportunities
- Interesting projects
- Medical Insurance
- Incentives



# **CAREER WITH US**

FRIDAY MAY 20, 2022 **Inveșt** | 28

ShareInvestor is a technology based company with a focus on Internet media and we have operations in Malaysia, Singapore and Thailand.

We are the market leader in providing a combination of market data, analysis and news on various platforms to traders and investors.

Our websites include <u>www.shareinvestor.com</u> and <u>www.bursastation.com</u>. More information about our products and services can be found at <u>www.shareinvestorholdings.com</u>

We are looking for Developers to join our team, in a challenging, yet fun and fulfilling environment. The successful applicants will leverage on the latest Internet technologies to help create financial applications and platforms for investors, listed companies and financial institutions. Fresh graduates are welcome to apply.

Interested candidates are encouraged to apply with full resume, present and expected salary and a recent photograph.

Please send these to <a href="https://www.nr.gov/hr.my@shareinvestor.com">hr.my@shareinvestor.com</a> for processing. ShareInvestor regrets that only shortlisted candidates shall be notified.

Ruby on Rails Developer (1 vacancy)

#### **Responsibilities:**

- Develop quality web-based software modules on schedule with a focus on Ruby and Ruby on Rails applications.
- Explore and utilize the latest web-based technologies.
- Document design specifications, logic concepts and module description.
- Maintain and enhance existing web-based applications.

#### **Requirements:**

- Experience in web-based programming/scripting is essential.
   Candidate must be able to explain clearly technical aspects of his/her past experiences and projects.
- Passion for programming and desire to learn new languages like Go.
- Good Diploma/Degree in Computer Science/Computer Engineering.
- Able to work well in a team and be able to follow documentation and coding standards.
- Knowledge in any of the following would be an added advantage
  - Ruby and Ruby on Rails Framework
  - Javascript and jQuery library
  - Go
  - Perl

# Application Developer (C++/STL) (1 vacancy)

#### **Responsibilities:**

- Deliver quality software modules on schedule.
- Document design specifications, conceptions, module description.
- Maintain and enhance existing applications.

#### **Requirements:**

- Passion for programming and desire to learn.
- Good Diploma/Degree in Computer Science/Computer Engineering.
- Skills in C++ is essential.
- Experience with Visual Studio, networking stack and Golang would be an advantage.
- Proactive, resourceful and self-motivated with strong analytical skills.
- Good interpersonal, written and communication skills.
- Able to work with little supervision.



# Price & Total Shareholder Return (as at Yesterday)

Fundamental Analysis

**DEFINITION:** Company revenue is growing and making good quality of earnings with positive Free Cash Flow.

**CHART GUIDE**: Total Shareholder Return (TSR) combines share price appreciation and distributions paid to show the total return to the shareholder expressed as a percentage.





**ShareInvestor WebPro > Screener >** Market Screener (FA & TA) > select BURSA > add criteria

#### A.Criteria

- Fundamental Analysis Conditions tab >select (i) Free Cash Flow, (ii) Revenue Growth, (iii) Gross Profit (Earnings) Margin, (iv) Quality of Earnings, (v) Total Shareholder Returns,
- > click Add Criteria
- Fundamental Analysis Conditions tab >select (vi) Total Shareholder Returns
- > click Add Criteria

#### **B. Conditions (Criteria Filters)**

- 1. Free Cash Flow select (more than) type (1) for the past select (1) financial year(s)
- 2. Revenue Growth select (more than) type (1) for the past select (1) financial year(s)
- financial year(s) 3.Gross Profit (Earnings) Margin - select (more than) type (30) % for
- the past select (1) financial year(s)
  4. Quality of Earnings select (more than) type (1) for the past select
- (1) financial year(s) 5.Total Shareholder Return - – select (more than) type (5) % for the
- past select (3) financial year(s) 6. Total Shareholder Return - - select (more than) type (5) % for the past select (5) financial year(s)
- > click Save Template > Create New Template type (Growth Companies) > click Create
- > click Save Template as > select Growth Companies > click Save
- > click Screen Now (may take a few minutes)
- > Sort By: Select (Revenue Growth) Select (Desc)
- > Mouse over stock name > Factsheet > looking for Total Shareholder Return

# MENANG CORPORATION (M) BERHAD (1694)

#### C<sup>2</sup> Char



# Analysis (

MENANG (16	94.MY)				
Period		Dividend Capital Received Appreciation		Total Shareholder Return	
	5 Days		-0.045		-7.69 %
Short Term Return	10 Days		-0.045	•	-7.69 %
	20 Days	(*)	-0.030		-5.26 %
3 Months	3 Months	-	-0.040		-6.90 %
Medium Term Return	6 Months	-	-0.039	•	-6.74 %
Ketain	1 Year		+0.092	_	+20.54
	2 Years	120	+0.297		+122.22
Long Term Return	3 Years	- 1	+0.209		+63.14
	5 Years		+0.029		+5.68 %
Annualised Return	Annualised	-	121	1	+1.11 %

# PETRONAS CHEMICALS GROUP BERHAD (5183)





Period		Dividend Capital Received Appreciation		Total Shareholder Return	
	5 Days	(*)	+0.130	1	+1.31 %
Short Term Return	10 Days	(-)	-0.200	T .	-1.96 %
	20 Days	1-1	-0.280	1	-2.72 %
3 Months	3 Months	0.230	+0.720	-	+10.22
Medium Term Return	6 Months	0.330	+1.809		+26.05
Ketarii	1 Year	0.560	+2.135		+34.18
	2 Years	0.680	+4.249		+85.41
Long Term Return	3 Years	0.860	+1.305		+24.84
	5 Years	1.450	+2.678		+56.22
Annualised Return	Annualised	121	1/28	_	+9.33 %

# **TA ANN HOLDINGS BERHAD (5012)**

#### C<sup>2</sup> Chart





Period		Dividend	Capital	Total Shareholder D	oturn
Period		Received	Appreciation	Total Shareholder Return	
	5 Days		-0.490		-8.40 %
Short Term Return	10 Days		-0.810	•	-13.17 9
	20 Days	1141	-0.700	•	-11.59 9
	3 Months	0.050	+1.040		+25.35
Medium Term Return	6 Months	0.250	+2.250		+80.91
Return	1 Year	0.350	+2.410		+94.20
	2 Years	0.500	+2.990		+148.51
Long Term Return	3 Years	0.550	+3.090		+161.78
	5 Years	0.750	+1.760		+70.11
Annualised Return	Annualised	820	24		+11.21

**Disclaimer:** The information on this page is provided as a service to readers. It does not constitute financial advice and/or any investment recommendations. Past performance is not indicative of future results. We assume no liability for damages resulting from or arising out of the use of such information. It would be best if you did your own research to make your personal investment decisions wisely or consult a licenced investment advisor.



# Price & Total Shareholder Return (as at Yesterday)

**Fundamental Analysis** 

**DEFINITION:** Company is paying out dividend with low or moderate leverage.

CHART GUIDE: Total Shareholder Return (TSR) combines share price appreciation and distributions paid to show the total return to the shareholder expressed as a percentage.





ShareInvestor WebPro > Screener > Market Screener (FA & TA) > select BURSA > add criteria

#### A. Criteria

- > click Add Criteria
- Fundamental Analysis Conditions tab >select (i) Dividend Yield Fundamental Analysis Conditions tab >select (ii) Dividend Payout
- (Historical) Fundamental Analysis Conditions tab >select (iii) Total Debt To
- Equity Fundamental Analysis Conditions tab >select (iv) Total Share-
- holder Returns Fundamental Analysis Conditions tab >select (v) Total Share-
- holder Returns
- Fundamental Analysis Conditions tab / >select (vi) CAGR of Dividend Per Share
- Fundamental Analysis Conditions tab >select (vii) CAGR of Dividend Per Share

#### **B. Conditions (Criteria Filters)**

- 1. Dividend Yield select (more than) type (1) % for the past select (1)
- 2. Dividend Payout (Historical) select (between) type (0.5) to type (1) times for the past select (1) financial year(s)
- 3. Total Debt to Equity select (less than) type (1) for the past select
- 4. Total Shareholder Return - select (more than) type (5) % for the past select (3) financial year(s)
- 5. Total Shareholder Return - select (more than) type (5) % for the
- past select (5) financial year(s)
- (30) % for the past select (5) financial year(s)
  7. CAGR of Dividend Per Share – select (more than) type (1) % for the past select (5) financial year(s)
- > click Save Template > Create New Template type (Dividend Companies) > click Create
- > click Save Template as > select Dividend Companies >
- > click Screen Now (may take a few minutes)
- > Sort By: Select (Dividend Yield) Select (Desc)
- > Mouse over stock name > Factsheet > looking for Total Shareholder Return

**Analysis** 

# **UNITED PLANTATIONS BERHAD (2089)**

#### C<sup>2</sup> Chart



#### UTDPLT (2089.MY) Capital Appreciati Total Shareholder Retur -0.040 5 Days -7.77 % 10 Days 0.850 -1.821 20 Days 3 Months 0.850 +0.253 6 Months 1.150 +0.570



## **UCHI TECHNOLOGIES BERHAD (7100)**

#### C<sup>2</sup> Chart



# **Analysis**

ICHITEC (7100.MY)					
Period		Dividend Capital Received Appreciation		Total Shareholder Return	
	5 Days	(0)	+0.050	1	+1.68 %
Short Term Return	10 Days	(-)	-0.020		-0.66 %
	20 Days	-	-0.020		-0.66 %
3 Mor	3 Months		+0.040	1	+1.34 %
Medium Term Return	6 Months	0.090	-0.120		-0.96 %
Return	1 Year	0.185	+0.030	•	+7.19 %
	2 Years	0.345	+0.440	<b>8</b>	+30.43 %
Long Term Return	3 Years	0.490	+0.290	_	+28.57 %
	5 Years	0.890	+1.400		+141.36 %
Annualised Return	Annualised	-	121	-	+19.27 %

# **FORMOSA PROSONIC INDUSTRIES (9172)**

#### C<sup>2</sup> Chart





Period		Dividend Received	Capital Appreciation	Total Shareholder Return	
	5 Days		+0.010		+0.32 %
Short Term Return	10 Days	-	-0.070	ı	-2.15 %
	20 Days	-	-0.120	1	-3.64 %
3 Months	3 Months	0.200	-0.770		-14.43 9
Medium Term Return	6 Months	0.200	-0.540		-9.14 %
Return	1 Year	0.200	+0.780		+40.83
	2 Years	0.340	+1.810	0	+156,93
Long Term Return	3 Years	0.450	+1.470		+112.28
	5 Years	0.630	+2.275		+320.99
Annualised Return	Annualised	121	12	(=)	+33,31

Disclaimer: The information on this page is provided as a service to readers. It does not constitute financial advice and/or any investment recommendations. Past performance is not indicative of future

FRIDAY MAY 20, 2022



**DEFINITION:** Top 10 stocks with Technical Analysis plus Pattern Matching by 60 pre-defined indicators by the system showing a higher probability of bullish sentiment on the share price.



ShareInvestor WebPro > Screener > Predefined TA Screens > select market BURSA > Most Long Signals > click Scan Results or mouse over each company



# HONG LEONG CAPITAL BERHAD (5274.MY)

#### **HLCAP**

Price updated at 19 May 2022 16:51

6 400	Change: -	Volume: <b>29,021</b>
Last: <b>6.480</b>	Change (%): -	Range: <b>6.400 - 6.480</b>

TA Scanner Results based on historical data up to 19 May 2022

Condition	Signal	Explanation
Accumulation Distribution: Bullish Accumulation Distribution	Long	Accumulation distribution increasing for the last 7 days
Bollinger Band: Bullish Long Term Volatility Breakout and Trending	Long	<ol> <li>Close price above upper bollinger band(33,1).</li> <li>Volume above average volume(50).</li> <li>Average volume(50) is above 300,000.</li> </ol>
Bollinger Band: Bullish Short Term Volatility Breakout and Trending	Long	<ol> <li>Close price above upper bollinger band(33,1).</li> <li>Volume above average volume(10).</li> <li>Average volume(10) is above 300,000.</li> </ol>
Bollinger Band: High Above Upper Bollinger Band	Neutral	<ol> <li>High above upper bollinger band(20,2).</li> <li>Average volume(5) is above 100,000.</li> </ol>
DM: Bullish Directional Movement	Long	-DI(14) crossed below +DI(14)
Donchian Channels: High Above Upper Donchian Channels	Long	High crossed above the upper Donchian Channel(14,4)
Volume: 10 Days large value Buy Up trade	Long	1. 150K value Buy Up greater than Sell Down by 20% for 10 days. 2. 50K-100K value Buy Up greater than Sell Down by 20% for 10 days. 3. Average volume(10) is above 1000000
Volume: 5 Days large value Buy Up trade	Long	1. 150K value Buy Up greater than Sell Down by 20% for 5 days. 2. 50K-100K value Buy Up greater than Sell Down by 20% for 5 days. 3. Average volume(10) is above 1000000
Williams %R: Bearish Williams %R	Short	1. Williams %R(26) between 0 and -20. 2. Average volume(5) is above 100,000.



# SMTRACK BERHAD (0169.MY)

## **SMTRACK**

Price updated at 19 May 2022 16:59

Last: <b>0.085</b>	Change: -0.005	Volume: <b>263,554</b>
Last: U.U65	Change (%): <b>-5.56</b>	Range: <b>0.085 - 0.095</b>

TA Scanner Results based on historical data up to 19 May 2022

Condition	Signal	Explanation
Bollinger Band: Bullish Long Term Volatility Breakout and Trending	Long	<ol> <li>Close price above upper bollinger band(33,1).</li> <li>Volume above average volume(50).</li> <li>Average volume(50) is above 300,000.</li> </ol>
Bollinger Band: Bullish Short Term Volatility Breakout and Trending	Long	<ol> <li>Close price above upper bollinger band(33,1).</li> <li>Volume above average volume(10).</li> <li>Average volume(10) is above 300,000.</li> </ol>
Bollinger Band: High Above Upper Bollinger Band	Neutral	<ol> <li>High above upper bollinger band(20,2).</li> <li>Average volume(5) is above 100,000.</li> </ol>
Chaikin Volatility: Increasing Chaikin Volatility	Neutral	Chaikin Volatility(10,10) has been increasing for 5 days
DM: Bullish Directional Movement	Long	-DI(14) crossed below +DI(14)
Donchian Channels: High Above Upper Donchian Channels	Long	High crossed above the upper Donchian Channel(14,4)
Parabolic SAR: Bearish Parabolic SAR Reversal	Neutral	Parabolic SAR 1 day ago above close price 1 day ago for the last 5 days.     Parabolic SAR below close price
RSI: Short Term RSI 50 Bullish Crossover	Long	1. RSI(20) crossed above 50 within the last 1 day and RSI(20) 1 day ago below 50 for the last 5 days. 2. Volume above average volume(125). 3. Average volume(5) is above 100,000.
Williams %R: Bearish Williams %R	Short	1. Williams %R(26) between 0 and -20. 2. Average volume(5) is above 100,000.

## EDUSPEC HOLDINGS BERHAD (0107.MY)

#### **EDUSPEC**

Price updated at 19 May 2022 16:53

		Change: -	Volume: <b>49,738</b>
La	ast: <b>0.025</b>	Change (%): -	Range: <b>0.020 - 0.025</b>

TA Scanner Results based on historical data up to 19 May 2022

Condition	Signal	Explanation	
Bollinger Band: Bullish Long Term Volatility Breakout and Trending	Long	<ol> <li>Close price above upper bollinger band(33,1).</li> <li>Volume above average volume(50).</li> <li>Average volume(50) is above 300,000.</li> </ol>	
Bollinger Band: Bullish Short Term Volatility Breakout and Trending	Long	1. Close price above upper bollinger band(33,1). 2. Volume above average volume(10). 3. Average volume(10) is above 300,000.	
DM: Bullish Directional Movement	Long	-DI(14) crossed below +DI(14)	
MACD: Bullish MACD Crossover	Long	1. MACD(12,26) diff line crossed above the MACD(12,26) signal line. 2. MACD Histogram(12,26) is above 0.	
Price: New 52 Week High	Long	Stock reach a new 52 week high.     Average volume(30) is above 50000.	



# MESTRON HOLDINGS BERHAD (0207.MY)

## **MESTRON**

Price updated at 19 May 2022 16:52

Last: <b>0.320</b>	Change: -0.005	Volume: <b>136,225</b>
Last: <b>U.32</b>	Change (%): -1.54	Range: <b>0.315 - 0.325</b>

TA Scanner Results based on historical data up to 19 May 2022

Condition	Signal Explanation		
Bollinger Band: High Above Upper Bollinger Band	Neutral	1. High above upper bollinger band(20,2). 2. Average volume(5) is above 100,000.	
Candlestick: Indecision Doji	Neutral	Indecision: Doji	
Donchian Channels: High Above Upper Donchian Channels	Long	High crossed above the upper Donchian Channel(14,4)	
Volume: 10 Days large value Buy Up trade	Long	1. 150K value Buy Up greater than Sell Down by 20% for 10 days. 2. 50K-100K value Buy Up greater than Sell Down by 20% for 10 days. 3. Average volume(10) is above 1000000	
Volume: 5 Days large value Buy Up trade	Long	1. 150K value Buy Up greater than Sell Down by 20% for 5 days. 2. 50K-100K value Buy Up greater than Sell Down by 20% for 5 days. 3. Average volume(10) is above 1000000	
Volume: Consecutive Days Of Increasing Average Volume	Long	Average Volume(20) has been increasing over the last 2 weeks.     Average volume(20) is above 100000	
Williams %R: Bearish Williams %R	Short	". Williams %R(26) between 0 and -20. 2. Average volume(5) is above 100,000.	



# ELK-DESA RESOURCES BERHAD (5228.MY)

#### **ELKDESA**

Price updated at 19 May 2022 16:50

	ast: <b>1.290</b>	Change: -0.030	Volume: <b>285</b>
La	ast: 1.290	Change (%): -2.27	Range: <b>1.290 - 1.320</b>

TA Scanner Results based on historical data up to 19 May 2022

Condition	Signal	Explanation
Candlestick: Bullish Engulfing	Long	Bullish: Engulfing
DM: Bullish Directional Movement	Long	-DI(14) crossed below +DI(14)
Donchian Channels: High Above Upper Donchian Channels	Long	High crossed above the upper Donchian Channel(14,4)
MA: Short Term Bullish Moving Average Crossover	Long	MA(10) crossed above MA(15) within the last 1 day.

Disclaimer





# **GENTING BERHAD (3182.MY)**

#### **GENTING**

Price updated at 19 May 2022 16:59

Volume: **274,690** Change: **+0.220** Last: 4.860 Range: 4.610 - 4.890 Change (%): **+4.74** 

TA Scanner Results based on historical data up to 19 May 2022

·		
Condition	Signal	Explanation
DM: Bullish Directional Movement	Long	-DI(14) crossed below +DI(14)
MA: Bullish Price Crossover	Long	Close price crossed above MA(40) within the last 1 day.     Previous day close price is below the MA(10) for the last 5 days
MACD: Bullish MACD Crossover	Long	1. MACD(12,26) diff line crossed above the MACD(12,26) signal line. 2. MACD Histogram(12,26) is above 0.
RSI: Short Term RSI 50 Bullish Crossover	Long	1. RSI(20) crossed above 50 within the last 1 day and RSI(20) 1 day ago below 50 for the last 5 days. 2. Volume above average volume(125). 3. Average volume(5) is above 100,000.



# MILUX CORPORATION BERHAD (7935.MY)

### **MILUX**

Price updated at 19 May 2022 16:58

Last: <b>1.010</b>	Change: -0.010	Volume: <b>15,476</b>
Last: Lau lu		Range: <b>0.960 - 1.040</b>

TA Scanner Results based on historical data up to 19 May 2022

Condition	Signal	Explanation
Bollinger Band: Bullish Long Term Volatility Breakout and Trending	Long	<ol> <li>Close price above upper bollinger band(33,1).</li> <li>Volume above average volume(50).</li> <li>Average volume(50) is above 300,000.</li> </ol>
Bollinger Band: Bullish Short Term Volatility Breakout and Trending	Long	<ol> <li>Close price above upper bollinger band(33,1).</li> <li>Volume above average volume(10).</li> <li>Average volume(10) is above 300,000.</li> </ol>
MA: Short Term Bullish Moving Average Crossover	Long	MA(10) crossed above MA(15) within the last 1 day.
MACD: Bullish MACD Crossover	Long	1. MACD(12,26) diff line crossed above the MACD(12,26) signal line. 2. MACD Histogram(12,26) is above 0.
Parabolic SAR: Bearish Parabolic SAR Reversal	Neutral	Parabolic SAR 1 day ago above close price 1 day ago for the last 5 days.     Parabolic SAR below close price



# JOE HOLDING BERHAD (7096.MY)

Price updated at 19 May 2022 16:15

Last: <b>0.035</b>	Change: <b>-0.005</b>	Volume: <b>14,479</b>
Last: <b>0.033</b>	Change (%): -12.50	Range: <b>0.030 - 0.035</b>

TA Scanner Results based on historical data up to 19 May 2022

Condition	Signal	Explanation
Bollinger Band: Bullish Long Term Volatility Breakout and Trending	Long	<ol> <li>Close price above upper bollinger band(33,1).</li> <li>Volume above average volume(50).</li> <li>Average volume(50) is above 300,000.</li> </ol>
Bollinger Band: Bullish Lower Bollinger Band Support	Long	<ol> <li>Low 1 day ago below lower bollinger band(20,2).</li> <li>Close above close 1 day ago.</li> <li>Average volume(5) is above 100,000.</li> </ol>
Bollinger Band: Bullish Short Term Volatility Breakout and Trending	Long	<ol> <li>Close price above upper bollinger band(33,1).</li> <li>Volume above average volume(10).</li> <li>Average volume(10) is above 300,000.</li> </ol>
Bollinger Band: High Above Upper Bollinger Band	Neutral	<ol> <li>High above upper bollinger band(20,2).</li> <li>Average volume(5) is above 100,000.</li> </ol>
MACD: Bullish MACD Crossover	Long	1. MACD(12,26) diff line crossed above the MACD(12,26) signal line. 2. MACD Histogram(12,26) is above 0.

# TAMBUN INDAH LAND BERHAD (5191.MY)

#### **TAMBUN**

Price updated at 19 May 2022 16:59

Last: <b>0.965</b>	Change: -0.015	Volume: <b>4,569</b>			
Last: <b>0.903</b>	Change (%): -1.53	Range: <b>0.965 - 0.990</b>			

TA Scanner Results based on historical data up to 19 May 2022

Condition	Signal	Explanation
Bollinger Band: Bearish Upper Bollinger Band Resistance	Short	<ol> <li>High 1 day ago above upper bollinger band(20,2).</li> <li>Close below close 1 day ago.</li> <li>Average volume(5) is above 100,000.</li> </ol>
Bollinger Band: High Above Upper Bollinger Band	Neutral	<ol> <li>High above upper bollinger band(20,2).</li> <li>Average volume(5) is above 100,000.</li> </ol>
CCI: Bearish CCI Overbought And Reversing	Short	1. CCI(26) above 100 and CCI(26) 1 day ago increasing for the last 3 days. 2. CCI(26) below CCI(26) 1 day ago
Candlestick: Bearish Harami	Short	Bearish: Harami
Price: New 52 Week High	Long	Stock reach a new 52 week high.     Average volume(30) is above 50000.
Volume: 10 Days large value Buy Up trade	Long	1. 150K value Buy Up greater than Sell Down by 20% for 10 days. 2. 50K-100K value Buy Up greater than Sell Down by 20% for 10 days. 3. Average volume(10) is above 1000000
Volume: 5 Days large value Buy Up trade	Long	1. 150K value Buy Up greater than Sell Down by 20% for 5 days. 2. 50K-100K value Buy Up greater than Sell Down by 20% for 5 days. 3. Average volume(10) is above 1000000
Volume: Consecutive Days Of Increasing Average Volume	Long	Average Volume(20) has been increasing over the last 2 weeks.     Average volume(20) is above 100000
Williams %R: Bearish Williams %R	Short	1. Williams %R(26) between 0 and -20. 2. Average volume(5) is above 100,000.



# HONG LEONG BANK BERHAD (5819.MY)

#### **HLBANK**

Price updated at 19 May 2022 16:57

21 020	Change: -0.180	Volume: <b>19,451</b>
Last: <b>21.020</b>	Change (%): -0.85	Range: 20.920 - 21.240

TΔ Scanner Results based on historical data up to 19 May 2022

Condition	Signal	Explanation
Bollinger Band: Bullish Long Term Volatility Breakout and Trending	Long	<ol> <li>Close price above upper bollinger band(33,1).</li> <li>Volume above average volume(50).</li> <li>Average volume(50) is above 300,000.</li> </ol>
Bollinger Band: Bullish Short Term Volatility Breakout and Trending	Long	<ol> <li>Close price above upper bollinger band(33,1).</li> <li>Volume above average volume(10).</li> <li>Average volume(10) is above 300,000.</li> </ol>
Bollinger Band: High Above Upper Bollinger Band	Neutral	<ol> <li>High above upper bollinger band(20,2).</li> <li>Average volume(5) is above 100,000.</li> </ol>
CCI: Bearish CCI Overbought And Reversing	Short	1. CCI(26) above 100 and CCI(26) 1 day ago increasing for the last 3 days. 2. CCI(26) below CCI(26) 1 day ago
Donchian Channels: High Above Upper Donchian Channels	Long	High crossed above the upper Donchian Channel(14,4)
MACD: Bullish MACD Crossover	Long	1. MACD(12,26) diff line crossed above the MACD(12,26) signal line. 2. MACD Histogram(12,26) is above 0.
Parabolic SAR: Bearish Parabolic SAR Reversal	Neutral	Parabolic SAR 1 day ago above close price 1 day ago for the last 5 days.     Parabolic SAR below close price
Price: Consecutive Days Gains	Long	<ol> <li>Close price has been increasing over the last 5 days.</li> <li>Average volume(5) above 100,000.</li> </ol>
Price: New 52 Week High	Long	<ol> <li>Stock reach a new 52 week high.</li> <li>Average volume(30) is above 50000.</li> </ol>
Williams %R: Bearish Williams %R	Short	1. Williams %R(26) between 0 and -20. 2. Average volume(5) is above 100,000.

#### Disclaimer:

The information on this page is provided as a service to readers. It does not constitute financial advice and/or any investment recommendations. Past performance is not indicative of future results. We assume no liability for damages resulting from or arising out of the use of such information. It would be best if you did your own research to make your personal investment decisions wisely or consult a licenced investment advisor.

# **BROKERS' CALL**

Week: 15 - 21 April 2022





APEX See	e More	Call	Target Price	Release Date
MGB Berhad (7595)		BUY	RM0.72	18 May 2022
LBS Bina Group Berhad (5789)		BUY	RM0.62	19 May 2022
AMINVESTMENT BANK See	e More	Call	Target Price	Release Date
Pentamaster Corporation Berhad (7160)		HOLD	RM3.52	13 May 2022
Inari Amertron Berhad (0166)		BUY	RM3.72	17 May 2022
Kim Loong Resources Berhad (5027)		HOLD	RM2.05	18 May 2022
BIMB SECURITIES SDN BHD See	e More	Call	Target Price	Release Date
Gas Malaysia Berhad (5209)		BUY	RM4.08	13 May 2022
MR D.I.Y. Group (M) Berhad (5296)		BUY	RM4.40	17 May 2022
Petronas Chemicals Group Berhad (5183)		SELL	RM9.00	18 May 2022
CGS CIMB See	e More	Call	Target Price	Release Date
MR D.I.Y. Group (M) Berhad (5296)		ADD	RM4.00	16 May 2022
Dagang Nexchange Berhad (4456)		ADD	RM1.60	18 May 2022
KENANGA See	e More	Call	Target Price	Release Date
Genting Berhad (3182)		OUTPERFORM	RM6.12	13 May 2022
AEON Credit Service (M) Berhad (5139)		OUTPERFORM	RM16.45	17 May 2022
Dialog Group Berhad (7277)		OUTPERFORM	RM3.30	18 May 2022
Sunway Real Estate Investment Trust (5176)		MARKET PERFORM	RM1.40	19 May 2022
MALACCA SECURITIES SDN BHI	<b>D</b> e More	Call	Target Price	Release Date
Teo Seng Capital Berhad (7252)		SELL	RM0.63	13 May 2022
Malaysia Smelting Corporation Berhad (5916	)	BUY	RM5.36	19 May 2022
MIDF See	e More	Call	Target Price	Release Date
Gas Malaysia Berhad (5209)		BUY	RM3.46	13 May 2022
Inari Amertron Berhad (0166)		BUY	RM4.55	17 May 2022
Cahya Mata Sarawak Berhad (2852)		BUY	RM1.62	19 May 2022
UOB KAYHIAN See	e More	Call	Target Price	Release Date
Berjaya Land Berhad (4219)		BUY	RM0.28	13 May 2022
Duopharma Biotech Berhad (7148)		BUY	RM1.80	18 May 2022



**DEFINITION:** Insider Activity shows the trades made by substantial shareholders or directors of the company. Purchases by the directors and company share buyback may indicate the share price is undervalued and brings confidence to the price trend of the share price.



Notice Period is 8 May 2022 - 14 May 2022

ShareInvestor WebPro > Fundamental > Insider Trades > click Search tab > Select Bursa > click Stock name > scroll up and leave at <Select Counter> Type Date Range for Announcement Date > click Search

Notice Period is 8 May 20	Notice Period is 8 May 2022 - 14 May 2022									
Effective Change Date	Stock Name	Buyer/ Seller Name [Classification]	Bought / (Sold) ['000]	No. of Shares After Trade ['000]						
	Name		Total	Total	% Held					
11 May 2022 - 12 May 2022	3A	MR TEO KWEE HOCK [SSH]	1,422	49,006	9.996					
09 May 2022 - 10 May 2022	3A	MR TEO KWEE HOCK [SSH]	387	47,584	9.706					
05 May 2022 - 05 May 2022	3A	MR TEO KWEE HOCK [SSH]	-90	47,197	9.627					
09 May 2022 - 09 May 2022	ABMB	EMPLOYEES PROVIDENT FUND BOARD [SSH]	-4	182,429	11.784					
06 May 2022 - 06 May 2022	ABMB	EMPLOYEES PROVIDENT FUND BOARD [SSH]	-500	182,432	11.784					
09 May 2022 - 09 May 2022	ADVPKG	KSL CAPITAL SDN BHD [SSH]	100	1,716	8.75					
05 May 2022 - 06 May 2022	ADVPKG	KSL CAPITAL SDN BHD [SSH]	400	1,616	8.24					
06 May 2022 - 06 May 2022	AEON	EMPLOYEES PROVIDENT FUND BOARD [SSH]	-33	147,317	10.493					
05 May 2022 - 05 May 2022	AEON	EMPLOYEES PROVIDENT FUND BOARD [SSH]	-1,000	147,350	10.495					
11 May 2022 - 11 May 2022	AEONCR	ABRDN PLC (FORMERLY KNOWN AS STANDARD LIFE ABER- DEEN PLC) [SSH]	-4	13,249	5.189					
11 May 2022 - 11 May 2022 06 May 2022 - 06 May 2022	AEONCR	ABERDEEN ASSET MANAGEMENT PLC [SSH]  ABRDN PLC (FORMERLY KNOWN AS STANDARD LIFE ABERDEEN PLC) [SSH]	-4 -69	13,249	5.189					
06 May 2022 - 06 May 2022	AEONCR	ABERDEEN ASSET MANAGEMENT PLC [SSH]	-69	13,252	5.191					
05 May 2022 - 05 May 2022	AEONCR	ABRDN PLC (FORMERLY KNOWN AS STANDARD LIFE ABERDEEN PLC) [SSH]	-51	13,322	5.218					
05 May 2022 - 05 May 2022	AEONCR	ABERDEEN ASSET MANAGEMENT PLC [SSH]	-51	13,322	5.218					
12 May 2022 - 12 May 2022	AIRPORT	KUMPULAN WANG PERSARAAN (DIPERBADANKAN) [SSH]	263	91,852	5.536					
10 May 2022 - 10 May 2022	AIRPORT	KUMPULAN WANG PERSARAAN (DIPERBADANKAN) [SSH]	30	91,589	5.52					
05 May 2022 - 05 May 2022	AIRPORT	EMPLOYEES PROVIDENT FUND BOARD [SSH]	231	253,318	15.268					
10 May 2022 - 10 May 2022	ALLIANZ	EMPLOYEES PROVIDENT FUND BOARD [SSH]	6	11,972	6.727					
09 May 2022 - 09 May 2022	ALLIANZ	EMPLOYEES PROVIDENT FUND BOARD [SSH]	17	11,966	6.724					
10 May 2022 - 10 May 2022	AMBANK	EMPLOYEES PROVIDENT FUND BOARD [SSH]	-820	318,685	9.617					
06 May 2022 - 06 May 2022	AMBANK	EMPLOYEES PROVIDENT FUND BOARD [SSH]	-800	319,505	9.641					
05 May 2022 - 05 May 2022	AMBANK	EMPLOYEES PROVIDENT FUND BOARD [SSH]	-319	320,305	9.665					
29 Apr 2022 - 29 Apr 2022	AMBANK	EMPLOYEES PROVIDENT FUND BOARD [SSH]	500	320,624	9.675					
10 May 2022 - 10 May 2022	ANCOMNY	MR LEE CHEUN WEI [SSH]	100	16,899	5.862					
10 May 2022 - 10 May 2022	ANCOMNY	MR LEE CHEUN WEI [DIR/CEO]	100	16,899	5.862					
06 May 2022 - 10 May 2022	ANCOMNY	DATO SIEW KA WEI [DIR/CEO]	63	60,316	20.921					
06 May 2022 - 10 May 2022	ANCOMNY	DATO' SIEW KA WEI [SSH]	63	60,316	20.921					
06 May 2022 - 10 May 2022	ANCOMNY	DATO SIEW KA WEI [DIR/CEO]	15	14,022	26.435					
06 May 2022 - 06 May 2022	ASTRO	EMPLOYEES PROVIDENT FUND BOARD ("EPF") [SSH]	247	351,611	6.743					
09 May 2022 - 09 May 2022	AXIATA	EMPLOYEES PROVIDENT FUND BOARD [SSH]	-380	1,559,749	16.997					
05 May 2022 - 05 May 2022	AXIATA	EMPLOYEES PROVIDENT FUND BOARD [SSH]	50	1,560,129	17.001					
29 Apr 2022 - 29 Apr 2022	AXIATA	EMPLOYEES PROVIDENT FUND BOARD [SSH]	-356	1,560,079	17					
09 May 2022 - 09 May 2022	AXREIT	EMPLOYEES PROVIDENT FUND BOARD [SSH]	-70	266,740	16.319					
05 May 2022 - 05 May 2022	AXREIT	EMPLOYEES PROVIDENT FUND BOARD [SSH]	-214	266,810	16.323					
29 Apr 2022 - 29 Apr 2022	AXREIT	EMPLOYEES PROVIDENT FUND BOARD [SSH]	-300	267,024	16.336					
12 May 2022 - 12 May 2022	BAUTO	KUMPULAN WANG PERSARAAN (DIPERBADANKAN) [SSH]	313	62,911	5.413					
11 May 2022 - 11 May 2022 11 May 2022 - 11 May 2022	BAUTO	ABERDEEN ASSET MANAGEMENT PLC [SSH]  ABRDN PLC (FORMERLY KNOWN AS STANDARD LIFE ABER-	300	69,697 69,697	5.997 5.997					
11 May 2022 - 11 May 2022	BAUTO	DEEN PLC) [SSH]  ABRDN MALAYSIA SDN BHD (FORMERLY KNOWN AS ABERDEN STANDARD INVESTMENTS (MALAYSIA) SDN BHD) [SSH]	300	68,133	5.862					
11 May 2022 - 11 May 2022	BAUTO	KUMPULAN WANG PERSARAAN (DIPERBADANKAN) [SSH]	300	62,598	5.386					
09 May 2022 - 09 May 2022	BAUTO	PRUDENTIAL PLC [SSH]	267	60,416	5.198					
11 May 2022 - 12 May 2022	BESHOM	MADAM TAN KENG SONG [SSH]	115	78,707	26.227					
11 May 2022 - 12 May 2022	BESHOM	MR TAN KENG KANG [DIR/CEO]	115	77,944	25.973					
11 May 2022 - 12 May 2022	BESHOM	MADAM PHAN VAN DENH [SSH]	115	77,944	25.973					
11 May 2022 - 12 May 2022	BESHOM	MR TAN KENG KANG [SSH]	115	77,944	25.973					
11 May 2022 - 12 May 2022	BESHOM	AKINTAN SDN BHD [SSH]	115	24,857	8.283					
09 May 2022 - 10 May 2022	BESHOM	MADAM TAN KENG SONG [SSH]	91	78,593	26.189					
09 May 2022 - 10 May 2022	BESHOM	MR TAN KENG KANG [DIR/CEO]	91	77,830	25.934					
09 May 2022 - 10 May 2022	BESHOM	MADAM PHAN VAN DENH [SSH]	91	77,830	25.935					
09 May 2022 - 10 May 2022	BESHOM	MR TAN KENG KANG [SSH]	91	77,830	25.934					
09 May 2022 - 10 May 2022	BESHOM	AKINTAN SDN BHD [SSH]	91	24,743	8.245					
06 May 2022 - 06 May 2022	BESHOM	MR TAN KIM SIONG [DIR/CEO]	3	74	0.025					
10 May 2022 - 10 May 2022	BIMB	EMPLOYEES PROVIDENT FUND BOARD [SSH]	200	286,752	13.305					
09 May 2022 - 09 May 2022	BIMB	EMPLOYEES PROVIDENT FUND BOARD [SSH]	50	286,552	13.295					
06 May 2022 - 06 May 2022	BIMB	EMPLOYEES PROVIDENT FUND BOARD [SSH]	46	286,502	13.293					
05 May 2022 - 05 May 2022	BIMB	EMPLOYEES PROVIDENT FUND BOARD [SSH]	-92	286,456	13.291					
29 Apr 2022 - 29 Apr 2022	BIMB	EMPLOYEES PROVIDENT FUND BOARD [SSH]	-64	286,547	13.295					
13 May 2022 - 13 May 2022	BIOHLDG	MR HON TIAN KOK @ WILLIAM [SSH]	8,071	150,000	12.1					
13 May 2022 - 13 May 2022	BIOHLDG	MR HON TIAN KOK @ WILLIAM [DIR/CEO]	8,071	150,000	12.396					
12 May 2022 - 12 May 2022	BIOHLDG	MR HON TIAN KOK @ WILLIAM [SSH]	3,579	141,929	11.729					
12 May 2022 - 12 May 2022	BIOHLDG	MR HON TIAN KOK @ WILLIAM [DIR/CEO]	3,579	141,929	11.729					
11 May 2022 - 11 May 2022	BIOHLDG	MR HON TIAN KOK @ WILLIAM [SSH]	1,850	138,350	11.433					
11 May 2022 - 11 May 2022	BIOHLDG	MR HON TIAN KOK @ WILLIAM [DIR/CEO]	1,850	138,350	11.433					
11 May 2022 - 11 May 2022	BIOHLDG- PA	MR HON TIAN [email protected] [DIR/CEO]	800	203,162	44.447					
09 May 2022 - 10 May 2022	BJCORP	TAN SRI DATO' SERI VINCENT TAN CHEE YIOUN [DIR/CEO]	-67,530	2,202,554	39.744					
09 May 2022 - 10 May 2022	BJCORP	TAN SRI DATO' SERI VINCENT TAN CHEE YIOUN [SSH]	-67,530	2,174,799	39.243					
12 May 2022 - 12 May 2022	BOILERM	DR CHIA SONG KUN [DIR/CEO]	66	269,566	52.24					
12 May 2022 - 12 May 2022	BOILERM	DR CHIA SONG KUN [SSH]	66	269,566	52.24					
12 May 2022 - 12 May 2022	BOILERM	CBG (L) FOUNDATION [SSH]	66	269,166	52.16					
12 May 2022 - 12 May 2022	BOILERM	QL RESOURCES BERHAD [SSH]	66	269,166	52.16					
12 May 2022 - 12 May 2022	BOILERM	QL GREEN RESOURCES SDN. BHD. [SSH]	66	269,166	52.16					
12 May 2022 - 12 May 2022	BOILERM	CBG (L) PTE LTD [SSH]	66	269,166	52.16					
12 May 2022 - 12 May 2022	BOILERM	MR ADRIAN CHAIR YONG HUANG [DIR/CEO]	20	430	0.083					
10 May 2022 - 10 May 2022	BOILERM	DR CHIA SONG KUN [DIR/CEO]	80	269,500	52.23					
,a,				,						

Notice Period is 8 May 20  Effective Change Date	Stock Name	Buyer/ Seller Name [Classification]	Bought / (Sold) ['000]	No. of S After T ['00	rade 0]	
			Total	Total	% Held	
10 May 2022 - 10 May 2022	BOILERM	DR CHIA SONG KUN [SSH]	80	269,500	52.23	
10 May 2022 - 10 May 2022	BOILERM	CBG (L) FOUNDATION [SSH]	80	269,100	52.15	
10 May 2022 - 10 May 2022	BOILERM	CBG (L) PTE LTD [SSH]	80	269,100	52.15	
10 May 2022 - 10 May 2022	BOILERM	QL RESOURCES BERHAD [SSH]	80	269,100	52.15	
10 May 2022 - 10 May 2022	BOILERM	QL GREEN RESOURCES SDN. BHD. [SSH]	80	269,100	52.15	
09 May 2022 - 09 May 2022	BOILERM	DR CHIA SONG KUN [DIR/CEO]  DR CHIA SONG KUN [SSH]	38	269,420	52.22	
09 May 2022 - 09 May 2022 09 May 2022 - 09 May 2022	BOILERM	QL RESOURCES BERHAD [SSH]	38	269,420 269,020	52.22 52.14	
09 May 2022 - 09 May 2022	BOILERM	CBG (L) PTE LTD [SSH]	38	269,020	52.14	
09 May 2022 - 09 May 2022	BOILERM	QL GREEN RESOURCES SDN. BHD. [SSH]	38	269,020	52.14	
09 May 2022 - 09 May 2022	BOILERM	CBG (L) FOUNDATION [SSH]	38	269,020	52.14	
09 May 2022 - 09 May 2022	BSTEAD	LEMBAGA TABUNG ANGKATAN TENTERA [SSH]	-135	1,204,477	59.422	
10 May 2022 - 10 May 2022	BURSA	EMPLOYEES PROVIDENT FUND BOARD [SSH]	155	76,721	9.48	
09 May 2022 - 09 May 2022	BURSA	EMPLOYEES PROVIDENT FUND BOARD [SSH]	326	76,566	9.461	
06 May 2022 - 06 May 2022	BURSA	EMPLOYEES PROVIDENT FUND BOARD [SSH]	247	76,239	9.42	
05 May 2022 - 05 May 2022	BURSA	EMPLOYEES PROVIDENT FUND BOARD [SSH]	139	75,993	9.39	
29 Apr 2022 - 29 Apr 2022	BURSA	EMPLOYEES PROVIDENT FUND BOARD [SSH]	399	75,854	9.373	
11 May 2022 - 11 May 2022	CATCHA	MR MAH YONG SUN [DIR/CEO]	-100	853	0.634	
12 May 2022 - 12 May 2022	CCB	JARDINE CYCLE & CARRIAGE LIMITED [SSH]	10	90,181	89.514	
12 May 2022 - 12 May 2022	CCB	JARDINE STRATECIO SINCADORE DE LED (SSH)	10	90,181	89.514	
12 May 2022 - 12 May 2022	CCB	JARDINE STRATEGIC LIMITED [SSH]	10	90,181	89.514 89.514	
12 May 2022 - 12 May 2022 12 May 2022 - 12 May 2022	CCB	JARDINE STRATEGIC LIMITED [SSH]  JSH ASIAN HOLDINGS LIMITED [SSH]	10	90,181	89.514 89.514	
12 May 2022 - 12 May 2022 12 May 2022 - 12 May 2022	CCB	JSH ASIAN HOLDINGS LIMITED [SSH]  JMH INVESTMENTS LIMITED [SSH]	10	90,181	89.514	
12 May 2022 - 12 May 2022 11 May 2022 - 11 May 2022	CIMB	KUMPULAN WANG PERSARAAN (DIPERBADANKAN) [SSH]	-1,000	701,742	6.26	
09 May 2022 - 09 May 2022	CIMB	EMPLOYEES PROVIDENT FUND BOARD [SSH]	3,000	1,684,358	16.06	
06 May 2022 - 06 May 2022	CIMB	EMPLOYEES PROVIDENT FUND BOARD [SSH]	4,083	1,681,358	16.05	
09 May 2022 - 09 May 2022	CIMB	KUMPULAN WANG PERSARAAN (DIPERBADANKAN) [SSH]	-1,000	702,742	6.71	
06 May 2022 - 06 May 2022	CIMB	KUMPULAN WANG PERSARAAN (DIPERBADANKAN) [SSH]	91	703,742	6.72	
05 May 2022 - 05 May 2022	CIMB	EMPLOYEES PROVIDENT FUND BOARD [SSH]	2,706	1,677,276	16.01	
29 Apr 2022 - 29 Apr 2022	CIMB	EMPLOYEES PROVIDENT FUND BOARD [SSH]	-592	1,674,570	15.99	
12 May 2022 - 12 May 2022	COASTAL	MR NG CHIN HENG [DIR/CEO]	21	245,924	46.764	
12 May 2022 - 12 May 2022	COASTAL	MADAM PANG FONG THAU [SSH]	21	245,220	46.63	
12 May 2022 - 12 May 2022	COASTAL	MR NG CHIN HENG [SSH]	21	245,220	46.63	
11 May 2022 - 11 May 2022	COASTAL	MR NG CHIN HENG [DIR/CEO]	70	245,903	46.76	
11 May 2022 - 11 May 2022	COASTAL	MADAM PANG FONG THAU [SSH]	70	245,199	46.626	
11 May 2022 - 11 May 2022	COASTAL	MR NG CHIN HENG [SSH]	70	245,199	46.626	
10 May 2022 - 10 May 2022	COASTAL	MR NG CHIN HENG [DIR/CEO]	36	245,833	46.746	
10 May 2022 - 10 May 2022	COASTAL	MR NG CHIN HENG [SSH]	36	245,129	46.612	
10 May 2022 - 10 May 2022	COASTAL	MADAM PANG FONG THAU [SSH]	36	245,129	46.612	
09 May 2022 - 11 May 2022	CSCENIC	DATO' ONG CHOO MENG [SSH]	5,000	77,260	32.06	
06 May 2022 - 06 May 2022	CTOS	EMPLOYEES PROVIDENT FUND BOARD [SSH]	-56	143,351	6.206	
05 May 2022 - 05 May 2022	CTOS	EMPLOYEES PROVIDENT FUND BOARD [SSH]  EMPLOYEES PROVIDENT FUND BOARD [SSH]	-368 -738	143,407 143,776	6.208	
29 Apr 2022 - 29 Apr 2022 09 May 2022 - 09 May 2022	DAYANG	URUSHARTA JAMAAH SDN. BHD. [SSH]	-500	94,138	8.131	
05 May 2022 - 05 May 2022	DAYANG	URUSHARTA JAMAAH SDN. BHD. [SSH]	-510	94,638	8.174	
12 May 2022 - 12 May 2022	DBHD	JOHOR CORPORATION [SSH]	10	271,911	83.21	
12 May 2022 - 12 May 2022	DBHD	JLAND GROUP SDN. BHD (FORMERLY KNOWN AS ABSOLUTE	10	227,947	69.756	
7		AMBIENT SDN. BHD.) [SSH]		, i		
11 May 2022 - 11 May 2022	DBHD	JOHOR CORPORATION [SSH]	70	271,901	83.206	
11 May 2022 - 11 May 2022	DBHD	JLAND GROUP SDN. BHD (FORMERLY KNOWN AS ABSOLUTE AMBIENT SDN. BHD.) [SSH]	70	227,937	69.753	
10 May 2022 - 10 May 2022	DBHD	JOHOR CORPORATION [SSH]	188	271,831	83.185	
10 May 2022 - 10 May 2022	DBHD	JLAND GROUP SDN. BHD (FORMERLY KNOWN AS ABSOLUTE	188	227,867	69.731	
,		AMBIENT SDN. BHD.) [SSH]		,,,,,,,		
09 May 2022 - 09 May 2022	DBHD	JOHOR CORPORATION [SSH]	32	271,643	83.127	
09 May 2022 - 09 May 2022	DBHD	JLAND GROUP SDN. BHD (FORMERLY KNOWN AS ABSOLUTE	32	227,679	69.674	
06 May 2022 - 06 May 2022	DBHD	AMBIENT SDN. BHD.) [SSH]  JOHOR CORPORATION [SSH]	360	271,611	83.118	
06 May 2022 - 06 May 2022	DBHD	JLAND GROUP SDN. BHD (FORMERLY KNOWN AS ABSOLUTE	360	227,647	69.664	
	350	AMBIENT SDN. BHD.) [SSH]	555	22.,047	55.004	
05 May 2022 - 05 May 2022	DBHD	JOHOR CORPORATION [SSH]	47	271,252	83.008	
05 May 2022 - 05 May 2022	DBHD	JLAND GROUP SDN. BHD (FORMERLY KNOWN AS ABSOLUTE	47	227,287	69.554	
10 May 2022 10 May 2022	DIALOG	AMBIENT SDN. BHD.) [SSH]	200	704614	12.01	
10 May 2022 - 10 May 2022	DIALOG	EMPLOYEES PROVIDENT FUND BOARD [SSH]	200	784,614	13.91	
09 May 2022 - 09 May 2022 06 May 2022 - 06 May 2022	DIALOG	EMPLOYEES PROVIDENT FUND BOARD [SSH]  EMPLOYEES PROVIDENT FUND BOARD [SSH]	2,000	784,414 784,214	13.9 13.9	
05 May 2022 - 05 May 2022	DIALOG	EMPLOYEES PROVIDENT FUND BOARD [SSH]	655	784,214	13.9	
29 Apr 2022 - 29 Apr 2022	DIALOG	EMPLOYEES PROVIDENT FUND BOARD [SSH]	-128	782,214	13.85	
29 Apr 2022 - 29 Apr 2022	DIGI	EMPLOYEE PROVIDENT FUND BOARD [SSH]	-169	1,171,616	15.069	
12 May 2022 - 12 May 2022	DIGISTA	MEJAR (K) DATUK WIRA LEE WAH CHONG [DIR/CEO]	800	281,843	27.06	
12 May 2022 - 12 May 2022	DIGISTA	MEJAR (K) DATUK WIRA LEE WAIT CHONG [SIN CEO]	800	281,843	27.06	
10 May 2022 - 10 May 2022	DIGISTA	MEJAR (K) DATUK WIRA LEE WAH CHONG [SSH]	500	281,043	26.984	
10 May 2022 - 10 May 2022	DIGISTA	MEJAR (K) DATUK WIRA LEE WAH CHONG [DIR/CEO]	500	281,043	26.984	
09 May 2022 - 09 May 2022	DIGISTA	MEJAR (K) DATUK WIRA LEE WAH CHONG [DIR/CEO]	2,100	280,543	26.936	
09 May 2022 - 09 May 2022	DIGISTA	MEJAR (K) DATUK WIRA LEE WAH CHONG [SSH]	2,100	280,543	26.936	
10 May 2022 - 10 May 2022	DOLMITE	MR LEW CHOONG KEONG [DIR/CEO]	45	420	0.071	
29 Apr 2022 - 29 Apr 2022	DPHARMA	PERMODALAN NASIONAL BERHAD [SSH]	679	406,954	43.212	
29 Apr 2022 - 29 Apr 2022 29 Apr 2022 - 29 Apr 2022	DPHARMA DPHARMA	PERMODALAN NASIONAL BERHAD [SSH] YAYASAN PELABURAN BUMIPUTRA [SSH]	679 679	406,954 406,954	43.212	

Disclaimer: The Information in Insider Activity is extracted from <a href="https://www.shareinvestor.com/fundamental/insider.trades">www.shareinvestor.com/fundamental/insider.trades</a>. The information on this page is provided as a service to readers. It does not constitute financial advice and/or any investment recommendations. We assume no liability for damages resulting from or arising out of the use of such information. Whilst every effort is made to ensure accuracy, the information presented is not the official record of shareholder filings. Readers are advised to read the original

# PURNELL

filings on the Bursa Malaysia website at www.bursa

ESCAPEII FORGED CARBON



PURNELL

Notice Period is 8 May 20	22 - 14 May	2022				Notice Period is 8 May 20	22 - 14 May	2022			
			Bought / (Sold)	No. of Shares After Trade					Bought / (Sold)	No. of S After T	
Effective Change Date	Stock	Buyer/ Seller Name [Classification]	['000]	['00		Effective Change Date	Stock Name	Buyer/ Seller Name [Classification]	['000]	['00	
Ĭ	Name		Total	Total	%		Name		Total	Total	%
10 May 2022 - 10 May 2022	DSONIC	URUSHARTA JAMAAH SDN. BHD. [SSH]	625	253,587	Held 8.853	09 May 2022 - 09 May 2022	KLCC	EMPLOYEES PROVIDENT FUND BOARD [SSH]	22	180,955	Held 10.023
11 May 2022 - 11 May 2022	ECOFIRS	MR TEOH SENG AUN [SSH]		84,139	7.229	09 May 2022 - 09 May 2022	KLCC	EMPLOYEES PROVIDENT FUND BOARD [SSH]	22	180,955	10.023
06 May 2022 - 06 May 2022	ECOFIRS	MR TEOH SENG AUN [SSH]	292	83,989	7.216	06 May 2022 - 06 May 2022	KLCC	EMPLOYEES PROVIDENT FUND BOARD [SSH]	7	180,933	10.022
05 May 2022 - 05 May 2022 05 May 2022 - 05 May 2022	ECOWLD ECOWLD	DATO' LEONG KOK WAH [SSH] DATO' LEONG KOK WAH [DIR/CEO]	-300 -300	1,189,794 1,189,794	40.409 40.409	06 May 2022 - 06 May 2022 10 May 2022 - 10 May 2022	KLCC	EMPLOYEES PROVIDENT FUND BOARD [SSH]  EMPLOYEES PROVIDENT FUND BOARD [SSH]	-210	180,933 106,672	10.022 9.894
05 May 2022 - 05 May 2022	ECOWLD	TAN SRI ABDUL RASHID BIN ABDUL MANAF [DIR/CEO]		219,875	7.468	09 May 2022 - 09 May 2022	KLK	EMPLOYEES PROVIDENT FUND BOARD [SSH]	-77	106,882	9.913
05 May 2022 - 05 May 2022	ECOWLD	TAN SRI ABDUL RASHID BIN ABDUL MANAF [SSH]		219,875	7.468	06 May 2022 - 06 May 2022	KLK	EMPLOYEES PROVIDENT FUND BOARD [SSH]	62	106,959	9.921
05 May 2022 - 05 May 2022 10 May 2022 - 10 May 2022	ECOWLD ELKDESA	ECO WORLD DEVELOPMENT HOLDINGS SDN. BHD. [SSH]  MR TEOH HOCK [email protected] HOCK CHAI [DIR/CEO]	-300 85	219,875 123,250	7.468 40.649	05 May 2022 - 05 May 2022 29 Apr 2022 - 29 Apr 2022	KLK	EMPLOYEES PROVIDENT FUND BOARD [SSH]  EMPLOYEES PROVIDENT FUND BOARD [SSH]	-580	106,897	9.915 9.89
10 May 2022 - 10 May 2022	ELKDESA	MR TEOH HOCK CHAI @ TEW HOCK CHAI [SSH]	85	123,250	40.649	09 May 2022 - 10 May 2022	KOSSAN	EMPLOYEES PROVIDENT FUND BOARD [SSH]	299	223,702	8.767
12 May 2022 - 12 May 2022	ENGTEX	DATO' NG HOOK [SSH]	500	120,842	27.765	06 May 2022 - 06 May 2022	KOSSAN	EMPLOYEES PROVIDENT FUND BOARD [SSH]	263	223,403	8.755
12 May 2022 - 12 May 2022 12 May 2022 - 12 May 2022	ENGTEX	DATIN YAP SENG KUAN [SSH] DATIN YAP SENG KUAN [DIR/CEO]	500	120,842 120,842	27.765 27.765	05 May 2022 - 05 May 2022 29 Apr 2022 - 29 Apr 2022	KOSSAN	EMPLOYEES PROVIDENT FUND BOARD [SSH]  EMPLOYEES PROVIDENT FUND BOARD [SSH]	-387	223,141	8.745 8.736
12 May 2022 - 12 May 2022	ENGTEX	DATO' NG HOOK [DIR/CEO]	500	120,842	27.765	12 May 2022 - 12 May 2022	KSSC	MR YAP CHEE KHENG [SSH]	120	9,080	7.882
11 May 2022 - 11 May 2022	ENGTEX	DATO' NG HOOK [DIR/CEO]	276	120,342	27.65	12 May 2022 - 12 May 2022	KSSC	MR YAP CHEE KHENG [DIR/CEO]	120	9,080	7.882
11 May 2022 - 11 May 2022 11 May 2022 - 11 May 2022	ENGTEX ENGTEX	DATIN YAP SENG KUAN [DIR/CEO]  DATIN YAP SENG KUAN [SSH]	276 276	120,342 120,342	27.651 27.651	12 May 2022 - 12 May 2022 11 May 2022 - 11 May 2022	KSSC	DR LIM PANG KIAM [SSH] MR YAP CHEE KHENG [DIR/CEO]	238 50	8,691 8,960	7.544 7.778
11 May 2022 - 11 May 2022	ENGTEX	DATO' NG HOOK [SSH]	276	120,342	27.65	11 May 2022 - 11 May 2022	KSSC	MR YAP CHEE KHENG [SSH]	50	8,960	7.778
10 May 2022 - 10 May 2022	ENGTEX	DATO' NG HOOK [DIR/CEO]	200	120,065	27.588	09 May 2022 - 09 May 2022	KSSC	MR YAP CHEE KHENG [SSH]	104	8,910	7.73
10 May 2022 - 10 May 2022 10 May 2022 - 10 May 2022	ENGTEX ENGTEX	DATIN YAP SENG KUAN [SSH]  DATIN YAP SENG KUAN [DIR/CEO]	200	120,065 120,065	27.587 27.587	09 May 2022 - 09 May 2022 09 May 2022 - 09 May 2022	KSSC	MR YAP CHEE KHENG [DIR/CEO]  DR LIM PANG KIAM [SSH]	104	8,910 8,453	7.73 7.338
10 May 2022 - 10 May 2022	ENGTEX	DATO' NG HOOK [SSH]	200	120,065	27.588	06 May 2022 - 06 May 2022	KSSC	MR YAP CHEE KHENG [DIR/CEO]	38	8,806	7.644
09 May 2022 - 09 May 2022	ENGTEX	DATO' NG HOOK [SSH]	200	119,845	27.537	06 May 2022 - 06 May 2022	KSSC	MR YAP CHEE KHENG [SSH]	38	8,806	7.644
09 May 2022 - 09 May 2022 09 May 2022 - 09 May 2022	ENGTEX ENGTEX	DATIN YAP SENG KUAN [DIR/CEO]  DATO' NG HOOK [DIR/CEO]	200	119,845 119,845	27.536 27.537	12 May 2022 - 12 May 2022 10 May 2022 - 10 May 2022	LAYHONG	DATO' YAP HOONG CHAI [DIR/CEO] KENANGA INVESTORS BERHAD FOR BLM HOLDINGS SDN	111 46,452	298,910 46,452	40.376 9.091
09 May 2022 - 09 May 2022	ENGTEX	DATIN YAP SENG KUAN [SSH]	200	119,845	27.536			BHD [SSH]			
09 May 2022 - 09 May 2022	EURO	DATO' SRI LIM TECK BOON [SSH]	-16,921	473,453	59.042	05 May 2022 - 05 May 2022 10 May 2022 - 11 May 2022	MALAKOF MATANG	EMPLOYEES PROVIDENT FUND BOARD [SSH]  MR ANG KIAN YOU [SSH]	-378 5,321	523,680 167,464	7.71
09 May 2022 - 09 May 2022 09 May 2022 - 09 May 2022	EURO	DATO' SRI LIM TECK BOON [DIR/CEO]  DATO' LIM CHAW TENG [SSH]	-16,921 -16,921	473,453 458,662	59.042 57.197	06 May 2022 - 09 May 2022	MATANG	MR ANG KIAN YOU [SSH]	8,487	162,143	7.465
09 May 2022 - 09 May 2022	EURO	S.P.A. FURNITURE (M) SDN. BHD. [SSH]	-16,921	458,662	57.197	10 May 2022 - 10 May 2022	MATRIX	EMPLOYEES PROVIDENT FUND BOARD [SSH]	500	75,491	9.049
10 May 2022 - 10 May 2022	FFB	EMPLOYEES PROVIDENT FUND BOARD [SSH]	450	101,109	5.442	09 May 2022 - 09 May 2022 06 May 2022 - 06 May 2022	MATRIX MATRIX	EMPLOYEES PROVIDENT FUND BOARD [SSH]  EMPLOYEES PROVIDENT FUND BOARD [SSH]	18 62	74,991 74,974	8.989 8.987
21 Mar 2022 - 21 Mar 2022 09 May 2022 - 09 May 2022	FITTERS	CITA REALITI SDN BHD [SSH] DATO' ONG CHOON HENG [SSH]	-19,777 104	30,173 186,440	5.25 34.506	05 May 2022 - 05 May 2022	MATRIX	EMPLOYEES PROVIDENT FUND BOARD [SSH]	-265	74,974	8.987
09 May 2022 - 09 May 2022	FPGROUP	DATO ONG CHOON HENG [SSH]  DATO ONG CHOON HENG [DIR/CEO]	104	186,440	34.506	29 Apr 2022 - 29 Apr 2022	MAXIS	EMPLOYEES PROVIDENT FUND BOARD ('EPF BOARD') [SSH]	-291	947,512	12.107
12 May 2022 - 12 May 2022	GAMUDA	KUMPULAN WANG PERSARAAN (DIPERBADANKAN) [KWAP] [SSH]	45	205,114	8.03	10 May 2022 - 10 May 2022 09 May 2022 - 09 May 2022	MAYBANK MAYBANK	EMPLOYEES PROVIDENT FUND BOARD [SSH]  EMPLOYEES PROVIDENT FUND BOARD [SSH]	-1,969 1,459	1,653,556 1,655,525	13.814 13.831
11 May 2022 - 11 May 2022	GENP	KUMPULAN WANG PERSARAAN (DIPERBADANKAN) [SSH]	55	66,896	7.456	06 May 2022 - 06 May 2022	MAYBANK	EMPLOYEES PROVIDENT FUND BOARD [SSH]	1,580	1,654,066	13.818
06 May 2022 - 06 May 2022	GENP	EMPLOYEES PROVIDENT FUND BOARD [SSH]	-0.3	111,989	12.482	05 May 2022 - 05 May 2022	MAYBANK	EMPLOYEES PROVIDENT FUND BOARD [SSH]	1,780	1,652,486	13.805
05 May 2022 - 05 May 2022	GENP	EMPLOYEES PROVIDENT FUND BOARD [SSH]  EMPLOYEES PROVIDENT FUND BOARD [SSH]	-0.2 -3	111,990	12.482 12.482	29 Apr 2022 - 29 Apr 2022 10 May 2022 - 10 May 2022	MAYBANK MBMR	EMPLOYEES PROVIDENT FUND BOARD [SSH]  EMPLOYEES PROVIDENT FUND BOARD [SSH]	-904 -14	1,650,706 37,116	13.79 9.495
29 Apr 2022 - 29 Apr 2022 12 May 2022 - 13 May 2022	GTRONIC	MR NG KWENG CHONG [DIR/CEO]		39,410	5.88	09 May 2022 - 09 May 2022	MBMR	EMPLOYEES PROVIDENT FUND BOARD [SSH]	-40	37,110	9.495
09 May 2022 - 11 May 2022	GTRONIC	MR NG KWENG CHONG [DIR/CEO]		39,402	5.88	29 Apr 2022 - 29 Apr 2022	MBMR	EMPLOYEES PROVIDENT FUND BOARD [SSH]	72	37,171	9.509
10 May 2022 - 10 May 2022	GTRONIC GTRONIC	MR NG KWENG CHONG [DIR/CEO]  DATO' HENG HUCK LEE [DIR/CEO]	72 327	39,390 1,995	5.88 0.3	06 May 2022 - 06 May 2022	MESB MHC	DATUK WONG SAK KUAN [DIR/CEO]  MR CHAN KAM LEONG [DIR/CEO]	-65	555 188	1.52 0.096
10 May 2022 - 10 May 2022 12 May 2022 - 12 May 2022	HARBOUR	SAMARANG UCITS - SAMARANG ASIAN PROSPERITY [SSH]	235	20,941	5.254	06 May 2022 - 06 May 2022 09 May 2022 - 09 May 2022	MI	EMPLOYEES PROVIDENT FUND BOARD [SSH]	-283	45,219	5.047
11 May 2022 - 11 May 2022	HARBOUR	SAMARANG UCITS - SAMARANG ASIAN PROSPERITY [SSH]	46	20,706	5.195	06 May 2022 - 06 May 2022	МІ	EMPLOYEES PROVIDENT FUND BOARD [SSH]	-155	45,502	5.078
10 May 2022 - 10 May 2022	HARBOUR	SAMARANG UCITS - SAMARANG ASIAN PROSPERITY [SSH]		20,660	5.183	11 May 2022 - 11 May 2022	MISC	AMANAHRAYA TRUSTEES BERHAD - AMANAH SAHAM BUMIPUTERA [SSH]	-349	241,183	5.4
09 May 2022 - 09 May 2022 05 May 2022 - 05 May 2022	HARBOUR HARBOUR	SAMARANG UCITS - SAMARANG ASIAN PROSPERITY [SSH] SAMARANG UCITS - SAMARANG ASIAN PROSPERITY [SSH]		20,612	5.171 5.15	10 May 2022 - 10 May 2022	MISC	EMPLOYEES PROVIDENT FUND BOARD [SSH]	1,000	554,512	12.42
12 May 2022 - 12 May 2022	HEXTAR	MADAM LEE CHOOI KENG [DIR/CEO]	30	1,817	0.14	10 May 2022 - 10 May 2022	MISC	AMANAHRAYA TRUSTEES BERHAD - AMANAH SAHAM BUMIPUTERA [SSH]	-1,202	241,532	5.41
11 May 2022 - 11 May 2022	HEXTAR	MADAM LEE CHOOL KENG [DIR/CEO]	100 83	1,787	0.137	09 May 2022 - 09 May 2022	MISC	EMPLOYEES PROVIDENT FUND BOARD [SSH]	814	553,512	12.4
10 May 2022 - 10 May 2022 09 May 2022 - 09 May 2022	HLBANK	EMPLOYEES PROVIDENT FUND BOARD [SSH]  EMPLOYEES PROVIDENT FUND BOARD [SSH]		208,856 208,773	10.009	10 May 2022 - 10 May 2022	MISC	KUMPULAN WANG PERSARAAN (DIPERBADANKAN) (KWAP) [SSH]	-122	231,671	5.19
06 May 2022 - 06 May 2022	HLBANK	EMPLOYEES PROVIDENT FUND BOARD [SSH]		207,698	9.954	09 May 2022 - 09 May 2022	MISC	AMANAHRAYA TRUSTEES BERHAD - AMANAH SAHAM	-276	242,734	5.44
05 May 2022 - 05 May 2022	HLBANK	EMPLOYEES PROVIDENT FUND BOARD [SSH]		207,606	9.949	06 May 2022 - 06 May 2022	MISC	BUMIPUTERA [SSH]  EMPLOYEES PROVIDENT FUND BOARD [SSH]	201	552,698	12.38
29 Apr 2022 - 29 Apr 2022 11 May 2022 - 12 May 2022	HLBANK	EMPLOYEES PROVIDENT FUND BOARD [SSH]  DATO YU CHEE HOE [DIR/CEO]	-6 820	207,233 503,031	9.932 91.54	09 May 2022 - 09 May 2022	MISC	KUMPULAN WANG PERSARAAN (DIPERBADANKAN) (KWAP)	-500	231,793	5.19
11 May 2022 - 12 May 2022	HSL	DATO YU CHEE HOE [SSH]	820	503,031	91.54	06 May 2022 - 06 May 2022	MISC	[SSH]  AMANAHRAYA TRUSTEES BERHAD - AMANAH SAHAM	-1,058	243,010	5.44
11 May 2022 - 12 May 2022	HSL	MADAM TANG SING NGIIK [SSH]	820	481,192	87.566			BUMIPUTERA [SSH]			
11 May 2022 - 12 May 2022 09 May 2022 - 10 May 2022	HSL	HOCK SENG LEE ENTERPRISE SDN BHD [SSH]  DATO YU CHEE HOE [SSH]	820 122	473,560 502,211	91.391	05 May 2022 - 05 May 2022 06 May 2022 - 06 May 2022	MISC	EMPLOYEES PROVIDENT FUND BOARD [SSH]  KUMPULAN WANG PERSARAAN (DIPERBADANKAN) (KWAP)	-209 -8	552,497 232,293	12.38 5.2
09 May 2022 - 10 May 2022	HSL	DATO YU CHEE HOE [DIR/CEO]	122	502,211	91.391			[SSH]			
09 May 2022 - 10 May 2022	HSL	MADAM TANG SING NGIIK [SSH]	122	480,372	87.417	12 May 2022 - 12 May 2022 05 May 2022 - 05 May 2022	MNC	ARENA EVOLUSI SDN. BHD. [SSH] MORGAN STANLEY [SSH]	-83,000 0.001	275,236 61,800	12.035 6.669
09 May 2022 - 10 May 2022 06 May 2022 - 06 May 2022	HSL	HOCK SENG LEE ENTERPRISE SDN BHD [SSH] ENCIK LAU KIING KANG [DIR/CEO]	122 -3,174	472,740 400	86.028 0.073	05 May 2022 - 05 May 2022	MTOUCHE	MITSUBISHI UFJ FINANCIAL GROUP INC [SSH]	0.001	61,800	6.669
05 May 2022 - 06 May 2022	HSL	DATO YU CHEE HOE [DIR/CEO]	5,121	502,089	91.369	12 May 2022 - 12 May 2022	MYEG	KUMPULAN WANG PERSARAAN (DIPERBADANKAN) [SSH]	1,200	521,062	7.055
05 May 2022 - 06 May 2022	HSL	DATO YU CHEE HOE [SSH]	5,121	502,089	91.369	10 May 2022 - 10 May 2022 11 May 2022 - 11 May 2022	MYEG MYEG	EMPLOYEES PROVIDENT FUND BOARD [SSH]  KUMPULAN WANG PERSARAAN (DIPERBADANKAN) [SSH]	-2,336 880	387,542 519,862	5.247 7.039
05 May 2022 - 06 May 2022 05 May 2022 - 06 May 2022	HSL	MADAM TANG SING NGIIK [SSH] HOCK SENG LEE ENTERPRISE SDN BHD [SSH]	5,121 5,121	480,250 472,618	87.395 86.006	09 May 2022 - 09 May 2022	MYEG	EMPLOYEES PROVIDENT FUND BOARD [SSH]	3,000	389,878	5.279
12 May 2022 - 12 May 2022	HSPLANT	HAP SENG CONSOLIDATED BERHAD [SSH]	-837	564,491	70.589	06 May 2022 - 06 May 2022	MYEG	EMPLOYEES PROVIDENT FUND BOARD [SSH]	-1,516	386,878	5.238
11 May 2022 - 11 May 2022	HSPLANT	HAP SENG CONSOLIDATED BERHAD [SSH]	-1,147	565,328	70.694	05 May 2022 - 05 May 2022 29 Apr 2022 - 29 Apr 2022	MYEG MYEG	EMPLOYEES PROVIDENT FUND BOARD [SSH]  EMPLOYEES PROVIDENT FUND BOARD [SSH]	-1,000 3,000	388,394 389,394	5.259 5.272
05 May 2022 - 05 May 2022	HSPLANT	TAN SRI DATUK SERI PANGLIMA LAU CHO KUN @ LAU YU CHAK [SSH]	-63	566,474	70.837	09 May 2022 - 09 May 2022	NESTLE	EMPLOYEES PROVIDENT FUND BOARD [SSH]	20	22,130	9.437
05 May 2022 - 05 May 2022	HSPLANT	GEK POH (HOLDINGS) SDN BHD [SSH]	-63	566,474	70.837	06 May 2022 - 06 May 2022	NESTLE	EMPLOYEES PROVIDENT FUND BOARD [SSH]	67	22,110	9.429
05 May 2022 - 05 May 2022 29 Apr 2022 - 29 Apr 2022	HSPLANT	HAP SENG CONSOLIDATED BERHAD [SSH]  TAN SRI DATUK SERI PANGLIMA LAU CHO KUN @ LAU YU	-63 -830	566,474 566,538	70.837 70.845	28 Apr 2022 - 28 Apr 2022 10 May 2022 - 10 May 2022	NESTLE NGGB	EMPLOYEES PROVIDENT FUND BOARD [SSH]  DATO' GAN KONG HIOK [SSH]	-0.4 78	22,038 151,242	9.398 19.645
		CHAK [SSH]				06 May 2022 - 06 May 2022	NGGB	DATO GAN KONG HIOK [SSH]	81	151,164	19.635
29 Apr 2022 - 29 Apr 2022 29 Apr 2022 - 29 Apr 2022	HSPLANT IGBREIT	GEK POH (HOLDINGS) SDN BHD [SSH]  EMPLOYEES PROVIDENT FUND BOARD ("EPF BOARD") [SSH]	-830 147	566,538 408,647	70.845 11.417	06 May 2022 - 10 May 2022	NOVAMSC	MR 00I KENG THYE [SSH]	3,300	110,016	9.412
09 May 2022 - 09 May 2022	IHH	EMPLOYEES PROVIDENT FUND BOARD [SSH]	125	854,529	9.708	06 May 2022 - 06 May 2022	NWP	DATO' SRI KEE SOON LING [SSH]	-2,700 -995	38,400	7.295
06 May 2022 - 06 May 2022	IHH	EMPLOYEES PROVIDENT FUND BOARD [SSH]		854,404	9.706	09 May 2022 - 10 May 2022 09 May 2022 - 10 May 2022	NYLEX	DATO' SIEW KA WEI [SSH] DATO' SIEW KA WEI [DIR/CEO]	-995 -995	81,289 81,289	45.214 45.214
29 Apr 2022 - 29 Apr 2022 10 May 2022 - 10 May 2022	IHH	EMPLOYEES PROVIDENT FUND BOARD [SSH]  URUSHARTA JAMAAH SDN BHD [SSH]		854,299 213,970	9.705 6.061	06 May 2022 - 06 May 2022	NYLEX	ANCOM NYLEX BERHAD [SSH]	14,241	75,893	42.213
06 May 2022 - 06 May 2022	IMPIANA	DATO' SERI ISMAIL @ FAROUK BIN ABDULLAH [SSH]	-500	645,371	44.683	05 May 2022 - 06 May 2022	NYLEX	DATO' SIEW KA WEI [SSH] DATO' SIEW KA WEI [DIR/CEO]	-200 -200	82,283 82,283	45.767 45.767
06 May 2022 - 06 May 2022	IMPIANA	DATO' SERI ISMAIL @ FAROUK BIN ABDULLAH [DIR/CEO]	-500	645,371	44.683	05 May 2022 - 06 May 2022 29 Apr 2022 - 29 Apr 2022	NYLEX	DATO SIEW KA WEI [DIR/CEO]	-55	93,703	52.12
06 May 2022 - 06 May 2022 12 May 2022 - 12 May 2022	IMPIANA	IMPIANA SDN BHD [SSH] KUMPULAN WANG PERSARAAN (DIPERBADANKAN) [SSH]		351,627 337,249	24.345 9.098	29 Apr 2022 - 29 Apr 2022	NYLEX	DATO' SIEW KA WEI [DIR/CEO]	-55	93,703	52.12
10 May 2022 - 10 May 2022	INARI	EMPLOYEES PROVIDENT FUND BOARD [SSH]	-631	290,930	7.849	05 May 2022 - 05 May 2022	OCK	EMPLOYEES PROVIDENT FUND BOARD [SSH]	-16	79,239	7.514
12 May 2022 - 12 May 2022	INARI	MR MAI MANG LEE [DIR/CEO]	404	14,916	0.402	09 May 2022 - 09 May 2022 09 May 2022 - 09 May 2022	OCNCASH OCNCASH	MR TAN SIEW CHIN [SSH] MR TAN SIEW CHIN [DIR/CEO]	20	137,959 137,959	52.899 52.899
11 May 2022 - 11 May 2022 09 May 2022 - 09 May 2022	INARI	KUMPULAN WANG PERSARAAN (DIPERBADANKAN) [SSH] EMPLOYEES PROVIDENT FUND BOARD [SSH]	-67 1,705	337,395 291,561	9.102 7.866	09 May 2022 - 09 May 2022	OCNCASH	MISS CHEN LEE CHEW [SSH]	20	137,959	52.899
06 May 2022 - 06 May 2022	INARI	EMPLOYEES PROVIDENT FUND BOARD [SSH]  EMPLOYEES PROVIDENT FUND BOARD [SSH]		289,856	7.866	06 May 2022 - 06 May 2022	OPTIMAX	PUAN SRI DATIN LIM SHO HOO [SSH]	152,963	306,638	56.785
09 May 2022 - 09 May 2022	INARI	KUMPULAN WANG PERSARAAN (DIPERBADANKAN) [SSH]	913	337,462	9.105	06 May 2022 - 06 May 2022 06 May 2022 - 06 May 2022	OPTIMAX OPTIMAX	TAN SRI DATO' DR TAN BOON HOCK [DIR/CEO]  TAN SRI DATO' DR TAN BOON HOCK [SSH]	81,276 81,276	306,638 306,638	56.784 56.784
05 May 2022 - 05 May 2022	INARI	EMPLOYEES PROVIDENT FUND BOARD [SSH]		289,293	7.805	06 May 2022 - 06 May 2022	OPTIMAX	TAN SRI DATO' DR TAN BOON HOCK [DIR/CEO]	20,319	76,660	56.786
29 Apr 2022 - 29 Apr 2022 10 May 2022 - 10 May 2022	IOICORP	EMPLOYEES PROVIDENT FUND BOARD [SSH]  EMPLOYEES PROVIDENT FUND BOARD [SSH]	-72 -1,426	288,573 686,467	7.786 11.049	11 May 2022 - 11 May 2022	PADINI	CHONG CHIN LIN [SSH]	3	300,764	45.715
09 May 2022 - 09 May 2022	IOICORP	EMPLOYEES PROVIDENT FUND BOARD [SSH]	-60	687,893	11.072	11 May 2022 - 11 May 2022 11 May 2022 - 11 May 2022	PADINI PADINI	YONG PANG CHAUN [SSH] YONG PANG CHAUN [DIR/CEO]	3	300,764 300,764	45.715 45.715
06 May 2022 - 06 May 2022	IOICORP			687,953	11.073	11 May 2022 - 11 May 2022	PADINI	CHONG CHIN LIN [DIR/CEO]	3	300,764	45.715
05 May 2022 - 05 May 2022 29 Apr 2022 - 29 Apr 2022	IOICORP	EMPLOYEES PROVIDENT FUND BOARD [SSH]  EMPLOYEES PROVIDENT FUND BOARD [SSH]		689,348 691,481	11.095 11.13	11 May 2022 - 11 May 2022	PADINI	MR BENJAMIN YONG TZE JET [DIR/CEO]	3	88	0.013
10 May 2022 - 10 May 2022	IOIPG	EMPLOYEES PROVIDENT FUND BOARD [SSH]		444,184	8.067	23 Feb 2022 - 23 Feb 2022 23 Feb 2022 - 23 Feb 2022	PARLO PARLO	MR YAP FU FAH [SSH]  YAN FOONG SDN. BHD. [SSH]	-2,910 -2,910	25,846 25,846	5.917 5.917
13 May 2022 - 13 May 2022	IREKA	ENCIK WAN AHMAD NAZIM BIN MOHAMED NOOR [DIR/CEO]	400	1,800	0.79	10 May 2022 - 10 May 2022	PBBANK	EMPLOYEES PROVIDENT FUND BOARD [SSH]	8,417	2,915,388	15.02
13 May 2022 - 13 May 2022 10 May 2022 - 10 May 2022	JAG	ENCIK MOHD HASNUL ISMAR BIN MOHD ISMAIL [DIR/CEO]  DATO' NG MEOW GIAK [DIR/CEO]	1,000	1,800 45,169	0.79 7.207	09 May 2022 - 09 May 2022	PBBANK	EMPLOYEES PROVIDENT FUND BOARD [SSH]	6,000	2,906,971	14.98
11 May 2022 - 11 May 2022	KAB	DATO NG MEOW GIAK [DIR/CEO]  DATO' LAI KENG ONN [SSH]		603,980	33.59	06 May 2022 - 06 May 2022	PBBANK	EMPLOYEES PROVIDENT FUND BOARD [SSH]	6,000	2,900,971	14.95
11 May 2022 - 11 May 2022	KAB	DATO' LAI KENG ONN [DIR/CEO]	-741	603,980	33.59	05 May 2022 - 05 May 2022 29 Apr 2022 - 29 Apr 2022	PBBANK PBBANK	EMPLOYEES PROVIDENT FUND BOARD [SSH]  EMPLOYEES PROVIDENT FUND BOARD [SSH]	2,300 1,998	2,894,971 2,892,671	14.91
12 May 2022 - 12 May 2022	KGB	MR S00 YUIT WENG [DIR/CE0]	30	1,434	0.223						

Notice Deried is 9 May 20	22 14 Max	, 2022				Notice Period is 9 May 20	22 14 Max	, 2022			
Notice Period is 8 May 20	122 - 14 May	7 2022	Bought	No. of S	hares	Notice Period is 8 May 20	122 - 14 May	7 2022	Bought	No. of S	hares
	Charle		/ (Sold)	After 1	Γrade		Charle		/ (Sold)	After T	rade
Effective Change Date	Stock Name	Buyer/ Seller Name [Classification]	['000]	['00		Effective Change Date	Stock Name	Buyer/ Seller Name [Classification]	['000]	['000	_
	- Tunic		Total	Total	%		- Tunic		Total	Total	%
1014 0000 1014 0000	DOLLENA	EMPLOYEE PROMETER FUND POARD (FEDE POARDS) [OOU]			Held	10.14 - 2000 - 10.14 - 2000	OUNTEDDOOD	EMPLOYEE PROMERT FUND DO ARD TOOLS			Held
10 May 2022 - 10 May 2022 09 May 2022 - 09 May 2022	PCHEM	EMPLOYEES PROVIDENT FUND BOARD ("EPF BOARD") [SSH]  EMPLOYEES PROVIDENT FUND BOARD ("EPF BOARD") [SSH]	932 3,772	589,416 588,483	7.368 7.356	10 May 2022 - 10 May 2022 11 May 2022 - 11 May 2022	SIMEPROP	EMPLOYEES PROVIDENT FUND BOARD [SSH]  KUMPULAN WANG PERSARAAN (DIPERBADANKAN) [SSH]	2,322 311	618,470 432,214	9.094 6.355
06 May 2022 - 06 May 2022	PCHEM	EMPLOYEES PROVIDENT FUND BOARD ("EPF BOARD") [SSH]	2,655	584,712	7.309	10 May 2022 - 10 May 2022	SIMEPROP	KUMPULAN WANG PERSARAAN (DIPERBADANKAN) [SSH]	564	431,902	6.351
05 May 2022 - 05 May 2022	PCHEM	EMPLOYEES PROVIDENT FUND BOARD ("EPF BOARD") [SSH]	2,236	582,057	7.276	09 May 2022 - 09 May 2022	SIMEPROP	KUMPULAN WANG PERSARAAN (DIPERBADANKAN) [SSH]	12	431,338	6.342
29 Apr 2022 - 29 Apr 2022	PCHEM	EMPLOYEES PROVIDENT FUND BOARD ("EPF BOARD") [SSH]	3,000	579,821	7.248	13 May 2022 - 13 May 2022	SNTORIA	DATO GAN KIM LEONG [SSH]	-1,500	229,927	41.229
28 Apr 2022 - 28 Apr 2022	PCHEM	EMPLOYEES PROVIDENT FUND BOARD ("EPF BOARD") [SSH]		576,821	7.21	13 May 2022 - 13 May 2022	SNTORIA	DATO GAN KIM LEONG [DIR/CEO]	-1,500	229,927	41.229
06 May 2022 - 06 May 2022 06 May 2022 - 06 May 2022	PELIKAN	MR LOO HOOI KEAT [DIR/CEO]  MR LOO HOOI KEAT [SSH]	30	101,207	16.778 16.755	13 May 2022 - 13 May 2022 13 May 2022 - 13 May 2022	SNTORIA	SENTORIA CAPITAL SDN. BHD. [SSH]  DATO CHAN KONG SAN [DIR/CEO]	-1,500 -1,500	229,300 229,300	41.117
09 May 2022 - 09 May 2022	PENERGY	URUSHARTA JAMAAH SDN. BHD. [SSH]		29,015	9.041	13 May 2022 - 13 May 2022	SNTORIA	DATO CHAN KONG SAN [DIR/CEO]	-1,500	229,300	41.117
12 May 2022 - 12 May 2022	PENTA	LEMBAGA TABUNG HAJI [SSH]		39,076	5.493	10 May 2022 - 10 May 2022	SPRITZER	FMR LLC [SSH]	-18	10,533	5.016
11 May 2022 - 11 May 2022	PENTA	LEMBAGA TABUNG HAJI [SSH]	500	38,576	5.423	10 May 2022 - 10 May 2022	SPRITZER	ABIGAIL P. JOHNSON [SSH]	-18	10,533	5.016
09 May 2022 - 09 May 2022	PENTA	EMPLOYEES PROVIDENT FUND BOARD [SSH]	189	52,062	7.319	09 May 2022 - 09 May 2022	SPRITZER	FMR LLC [SSH]	-15	10,551	5.025
09 May 2022 - 10 May 2022	PENTA	LEMBAGA TABUNG HAJI [SSH]		38,076	5.353	09 May 2022 - 09 May 2022	SPRITZER	ABIGAIL P. JOHNSON [SSH]	-15	10,551	5.025
09 May 2022 - 09 May 2022 09 May 2022 - 09 May 2022	PERTAMA PERTAMA	PERFECT HEXAGON LIMITED [SSH] PERFECT HEXAGON COMMODITY & INVESTMENT BANK		99,845 99,845	23.04	05 May 2022 - 05 May 2022 05 May 2022 - 05 May 2022	SPRITZER SPRITZER	FMR LLC [SSH] ABIGAIL P. JOHNSON [SSH]	-13 -13	10,566 10,566	5.032 5.032
09 May 2022 - 09 May 2022	PERTAINA	LIMITED [SSH]	5,000	99,045	23.04	10 May 2022 - 10 May 2022	SPSETIA	EMPLOYEES PROVIDENT FUND BOARD [SSH]	157	238,065	5.852
09 May 2022 - 09 May 2022	PERTAMA	SIM TZE SHIONG [SSH]		99,845	23.04	09 May 2022 - 09 May 2022	SPSETIA	EMPLOYEES PROVIDENT FUND BOARD [SSH]	193	237,909	5.848
10 May 2022 - 10 May 2022	PESTECH	MR LIM PAY CHUAN [SSH]	192	190,261	19.251	06 May 2022 - 06 May 2022	SPSETIA	EMPLOYEES PROVIDENT FUND BOARD [SSH]	160	237,716	5.843
10 May 2022 - 10 May 2022 09 May 2022 - 09 May 2022	PESTECH PESTECH	MR LIM PAY CHUAN [DIR/CEO] MR LIM PAY CHUAN [SSH]	192 180	190,261 190,069	19.251 19.232	05 May 2022 - 05 May 2022	SPSETIA	EMPLOYEES PROVIDENT FUND BOARD [SSH]	173	237,555	5.839
09 May 2022 - 09 May 2022	PESTECH	MR LIM PAY CHUAN [DIR/CEO]	180	190,069	19.232	29 Apr 2022 - 29 Apr 2022	SPSETIA	EMPLOYEES PROVIDENT FUND BOARD [SSH]	500	237,752	5.844
06 May 2022 - 06 May 2022	PESTECH	MR LIM PAY CHUAN [SSH]	40	189,889	19.214	09 May 2022 - 10 May 2022 10 May 2022 - 10 May 2022	STRAITS	ANG TUN YOUNG [SSH]  EMPLOYEES PROVIDENT FUND BOARD [SSH]	190 -1,967	68,091 531,636	7.72 15.52
06 May 2022 - 06 May 2022	PESTECH	MR LIM PAY CHUAN [DIR/CEO]	40	189,889	19.214	09 May 2022 - 09 May 2022	SUNREIT	EMPLOYEES PROVIDENT FUND BOARD [SSH]	-1,735	533,603	15.58
10 May 2022 - 10 May 2022	PETGAS	EMPLOYEES PROVIDENT FUND BOARD [SSH]		276,129	13.955	06 May 2022 - 06 May 2022	SUNREIT	EMPLOYEES PROVIDENT FUND BOARD [SSH]	-1,232	535,338	15.63
09 May 2022 - 09 May 2022	PETGAS	EMPLOYEES PROVIDENT FUND BOARD [SSH]		276,004	13.949	05 May 2022 - 05 May 2022	SUNREIT	EMPLOYEES PROVIDENT FUND BOARD [SSH]	-1,120	536,570	15.67
06 May 2022 - 06 May 2022 05 May 2022 - 05 May 2022	PETGAS PETGAS	EMPLOYEES PROVIDENT FUND BOARD [SSH]  EMPLOYEES PROVIDENT FUND BOARD [SSH]		275,979 275,729	13.947 13.935	29 Apr 2022 - 29 Apr 2022	SUNREIT	EMPLOYEES PROVIDENT FUND BOARD [SSH]	133	537,690	15.7
28 Apr 2022 - 28 Apr 2022	PGB	EXPORT-IMPORT BANK OF MALAYSIA BERHAD [SSH]	48,927	48,927	8.096	10 May 2022 - 10 May 2022	SUNWAY	EMPLOYEES PROVIDENT FUND BOARD [SSH]	1,000	409,941	8.38 8.36
28 Apr 2022 - 28 Apr 2022	PGB	KONG TECK FONG [SSH]	171,050	171,050	28.304	09 May 2022 - 09 May 2022 29 Apr 2022 - 29 Apr 2022	SUNWAY	EMPLOYEES PROVIDENT FUND BOARD [SSH]  EMPLOYEES PROVIDENT FUND BOARD [SSH]	-500	408,941 408,696	8.36
28 Apr 2022 - 28 Apr 2022	PGB	LAI MING CHUN @ LAI POH LIN [SSH]	115,367	115,367	19.09	10 May 2022 - 10 May 2022	SWIFT	MR LOO HOOI KEAT [DIR/CEO]	90	340,832	38.304
28 Apr 2022 - 28 Apr 2022	PGB	OASIS MILESTONE SDN BHD [SSH]	115,249	115,249	19.07	10 May 2022 - 10 May 2022	SWIFT	MR LOO HOOI KEAT [SSH]	90	340,832	38.304
28 Apr 2022 - 28 Apr 2022	PGB	CHAI JIA JUN [SSH]	115,249	115,249	19.07	12 May 2022 - 12 May 2022	TAANN	DATO WONG KUO HEA [DIR/CEO]	-360	132,387	30.055
28 Apr 2022 - 28 Apr 2022 28 Apr 2022 - 28 Apr 2022	PGB PGB	PERFECT PROPEL SDN BHD [SSH] DATO' LOW KENG SIONG [SSH]	115,249 115,249	115,249 115,249	19.07 19.07	06 May 2022 - 06 May 2022	TAFI	DATO' SRI ANDREW LIM ENG GUAN [SSH]	200	199,200	52.501
28 Apr 2022 - 28 Apr 2022	PGB	SIEM OFFSHORE REDERI AS [SSH]	75,533	75,533	12.499	06 May 2022 - 06 May 2022	TAFI	DATO' SRI ANDREW LIM ENG GUAN [DIR/CEO]	200	199,200	52.501
28 Apr 2022 - 28 Apr 2022	PGB	WK PROPEL SDN BHD [SSH]		53,800	8.902	10 May 2022 - 10 May 2022 09 May 2022 - 09 May 2022	TAKAFUL TAKAFUL	EMPLOYEES PROVIDENT FUND BOARD [SSH]  EMPLOYEES PROVIDENT FUND BOARD [SSH]	113	87,839 87,726	10.491
06 May 2022 - 06 May 2022	PLENITU	FIELDS EQUITY MANAGEMENT LTD [SSH]	798	82,176	21.538	06 May 2022 - 06 May 2022	TAKAFUL	EMPLOYEES PROVIDENT FUND BOARD [SSH]	222	87,583	10.46
28 Apr 2022 - 28 Apr 2022	PMBTECH	MR KOON POH MING [DIR/CEO]		248,737	21.2	11 May 2022 - 11 May 2022	TALIWRK	LEMBAGA TABUNG HAJI [SSH]	-400	158,951	7.885
28 Apr 2022 - 28 Apr 2022	PMBTECH	MADAM ONG SOO FAN [SSH]		248,737	21.2	05 May 2022 - 05 May 2022	TIMECOM	EMPLOYEES PROVIDENT FUND BOARD [SSH]	-3	202,235	11.078
28 Apr 2022 - 28 Apr 2022 28 Apr 2022 - 28 Apr 2022	PMBTECH PMBTECH	MR KOON POH MING [SSH]  TAN SRI DATO' KOON POH KEONG [DIR/CEO]		248,737 248,600	21.2	05 May 2022 - 05 May 2022	ТМ	EMPLOYEE PROVIDENT FUND BOARD (EPF BOARD) [SSH]	639	713,638	18.911
28 Apr 2022 - 28 Apr 2022	PMBTECH	TAN SRI DATO' KOON POH KEONG [SSH]		248,600	21.188	12 May 2022 - 12 May 2022	TOPGLOV	TAN SRI DR LIM WEE CHAI [DIR/CEO]	1,000	2,874,535	35.9
28 Apr 2022 - 28 Apr 2022	PMBTECH	MR KOON POH WENG [DIR/CEO]	70,913	127,039	10.828	12 May 2022 - 12 May 2022 12 May 2022 - 12 May 2022	TOPGLOV	PUAN SRI TONG SIEW BEE [SSH]  TAN SRI DR LIM WEE CHAI [SSH]	1,000	2,874,535 2,874,535	35.9 35.9
28 Apr 2022 - 28 Apr 2022	PMBTECH	MADAM CHAN POH CHOO [SSH]	63,806	127,039	10.828	12 May 2022 - 12 May 2022	TOPGLOV	MR LIM HOOI SIN [DIR/CEO]	1,000	2,874,335	35.897
28 Apr 2022 - 28 Apr 2022	PMBTECH	MR KOON POH WENG [SSH]	70,913	127,039	10.828	12 May 2022 - 12 May 2022	TOPGLOV	MR LIM HOOI SIN [SSH]	1,000	2,874,335	35.897
28 Apr 2022 - 28 Apr 2022	PMB- TECH-WA	TAN SRI DATO' KOON POH KEONG [DIR/CEO]	42,952	53,690	63.358	12 May 2022 - 12 May 2022	TOPGLOV	MR LIM JIN FENG [SSH]	1,000	2,774,473	34.649
12 May 2022 - 12 May 2022	PMETAL	TAN SRI DATO' KOON POH KEONG [SSH]	1,000	3,111,963	37.768	09 May 2022 - 09 May 2022	TOPGLOV	EMPLOYEES PROVIDENT FUND BOARD [SSH]	-50	478,394	5.975
12 May 2022 - 12 May 2022	PMETAL	TAN SRI DATO' KOON POH KEONG [DIR/CEO]	1,000	3,111,963	37.768	11 May 2022 - 11 May 2022	TOPGLOV	TAN SRI DR LIM WEE CHAI [SSH]	1,500 1,500	2,873,535	35.887 35.887
12 May 2022 - 12 May 2022	PMETAL	MR KOON POH WENG [DIR/CEO]		510,301	6.194	11 May 2022 - 11 May 2022 11 May 2022 - 11 May 2022	TOPGLOV	PUAN SRI TONG SIEW BEE [SSH]  TAN SRI DR LIM WEE CHAI [DIR/CEO]	1,500	2,873,535 2,873,535	35.887
12 May 2022 - 12 May 2022	PMETAL	MADAM CHAN POH CHOO [SSH]		510,301	6.193 6.194	11 May 2022 - 11 May 2022	TOPGLOV	MR LIM HOOI SIN [DIR/CEO]	1,500	2,873,335	35.885
12 May 2022 - 12 May 2022 12 May 2022 - 12 May 2022	PMETAL PMETAL	MR KOON POH WENG [SSH] DATO' KOON POH TAT [DIR/CEO]		510,301 257,907	3.131	11 May 2022 - 11 May 2022	TOPGLOV	MR LIM HOOI SIN [SSH]	1,500	2,873,335	35.885
12 May 2022 - 12 May 2022	PMETAL	MR KOON POH KONG [DIR/CEO]	500	176,562	2.143	11 May 2022 - 11 May 2022	TOPGLOV	MR LIM JIN FENG [SSH]	1,500	2,773,473	34.637
10 May 2022 - 10 May 2022	PPB	EMPLOYEES PROVIDENT FUND BOARD [SSH]	-564	160,481	11.281	06 May 2022 - 09 May 2022	TOPGLOV	TAN SRI DR LIM WEE CHAI [DIR/CEO]	5,000	2,872,035	35.868
09 May 2022 - 09 May 2022	PPB	EMPLOYEES PROVIDENT FUND BOARD [SSH]	-61	161,046	11.321	06 May 2022 - 09 May 2022 06 May 2022 - 09 May 2022	TOPGLOV	TAN SRI DR LIM WEE CHAI [SSH] PUAN SRI TONG SIEW BEE [SSH]	5,000	2,872,035 2,872,035	35.868 35.868
06 May 2022 - 06 May 2022	PPB	EMPLOYEES PROVIDENT FUND BOARD [SSH]	-5	161,107	11.325	06 May 2022 - 09 May 2022	TOPGLOV	MR LIM HOOI SIN [DIR/CEO]	5,000	2,872,035	35.866
05 May 2022 - 05 May 2022	PPB	EMPLOYEES PROVIDENT FUND BOARD [SSH]	-52 -22	161,111	11.325	06 May 2022 - 09 May 2022	TOPGLOV	MR LIM HOOI SIN [SSH]	5,000	2,871,835	35.866
29 Apr 2022 - 29 Apr 2022 09 May 2022 - 09 May 2022	PPB PRESTAR	EMPLOYEES PROVIDENT FUND BOARD [SSH]  ENCIK MD NAHAR BIN NOORDIN [DIR/CEO]		161,164 2,100	11.329 0.612	06 May 2022 - 09 May 2022	TOPGLOV	MR LIM JIN FENG [SSH]	5,000	2,771,973	34.618
11 May 2022 - 11 May 2022	PTRANS	DATIN SRI LIM SOW KENG [SSH]		200,612	28.733	09 May 2022 - 09 May 2022	TOYOVEN	MR SONG KOK CHEONG [SSH]	-234	7,092	6.025
11 May 2022 - 11 May 2022	PTRANS	DATO' SRI CHEONG KONG FITT [SSH]	745	200,612	28.733	06 May 2022 - 06 May 2022	TOYOVEN	MR SONG KOK CHEONG [SSH]	-551	7,326	6.224
11 May 2022 - 11 May 2022	PTRANS	DATO' SRI CHEONG KONG FITT [DIR/CEO]		200,612	28.733	13 May 2022 - 13 May 2022	TWL	MISS TAN LEE CHIN [SSH]  DATIN SEK CHIAN NEE [SSH]	2,115	644,106 644,106	18.143 18.143
10 May 2022 - 10 May 2022	PTRANS	DATIN SRI LIM SOW KENG [SSH]	1,186	199,867	28.626	13 May 2022 - 13 May 2022 13 May 2022 - 13 May 2022	TWL	DATO' TAN WEI LIAN [DIR/CEO]	2,115	644,106	18.143
10 May 2022 - 10 May 2022	PTRANS PTRANS	DATO' SRI CHEONG KONG FITT [SSH]	1,186 1,186	199,867 199,867	28.626 28.626	13 May 2022 - 13 May 2022	TWL	MISS TAN LEE CHIN [DIR/CEO]	2,115	644,106	18.143
10 May 2022 - 10 May 2022 29 Apr 2022 - 29 Apr 2022	PUC	DATO' SRI CHEONG KONG FITT [DIR/CEO]  ENCIK WAN HAZREEK PUTRA HUSSAIN YUSUF [DIR/CEO]		44,327	2.728	13 May 2022 - 13 May 2022	TWL	DATO' TAN WEI LIAN [SSH]	2,115	644,106	18.143
12 May 2022 - 12 May 2022	PWROOT	KUMPULAN WANG PERSARAAN (DIPERBADANKAN) [SSH]		27,744	6.731	13 May 2022 - 13 May 2022	TWL	DATIN SEK CHIAN NEE [DIR/CEO]	2,115	644,106	18.143
11 May 2022 - 11 May 2022	PWROOT	KUMPULAN WANG PERSARAAN (DIPERBADANKAN) [SSH]	11	27,620	6.67	11 May 2022 - 11 May 2022	TWL	MISS TAN LEE CHIN [DIR/CEO]	1,315	641,991	18.084
10 May 2022 - 10 May 2022	PWROOT	KUMPULAN WANG PERSARAAN (DIPERBADANKAN) [SSH]		27,609	6.668	11 May 2022 - 11 May 2022 11 May 2022 - 11 May 2022	TWL	DATIN SEK CHIAN NEE [SSH] DATO' TAN WEI LIAN [SSH]	1,315 1,315	641,991 641,991	18.084 18.083
09 May 2022 - 09 May 2022	PWROOT	KUMPULAN WANG PERSARAAN (DIPERBADANKAN) [SSH]		27,598	6.665	11 May 2022 - 11 May 2022	TWL	DATIN SEK CHIAN NEE [DIR/CEO]	1,315	641,991	18.084
06 May 2022 - 06 May 2022 05 May 2022 - 05 May 2022	PWROOT QL	KUMPULAN WANG PERSARAAN (DIPERBADANKAN) [SSH] EMPLOYEES PROVIDENT FUND BOARD [SSH]	10 -3	27,588 166,281	6.663	11 May 2022 - 11 May 2022	TWL	MISS TAN LEE CHIN [SSH]	1,315	641,991	18.084
09 May 2022 - 09 May 2022	RGTECH	MR TEVANAIGAM RANDY CHITTY [DIR/CEO]	20	1,620	0.308	11 May 2022 - 11 May 2022	TWL	MISS TAN LEE CHIN [SSH]	1,315	641,991	18.084
12 May 2022 - 12 May 2022	RHBBANK	KUMPULAN WANG PERSARAAN (DIPERBADANKAN) [SSH]		227,244	5.485	06 May 2022 - 06 May 2022	TWL	DATIN SEK CHIAN NEE [DIR/CEO]	5,110	640,676	18.047
10 May 2022 - 10 May 2022	RHBBANK	EMPLOYEES PROVIDENT FUND BOARD [SSH]	1,000	1,741,634	42.039	06 May 2022 - 06 May 2022	TWL	DATO' TAN WELLIAN [SSH]	5,110	640,676	18.046
09 May 2022 - 09 May 2022	RHBBANK	EMPLOYEES PROVIDENT FUND BOARD [SSH]	1,600	1,740,634	42.015	06 May 2022 - 06 May 2022 06 May 2022 - 06 May 2022	TWL	DATO' TAN WEI LIAN [DIR/CEO] MISS TAN LEE CHIN [DIR/CEO]	5,110 5,110	640,676 640,676	18.046 18.047
10 May 2022 - 10 May 2022	RHBBANK	KUMPULAN WANG PERSARAAN (DIPERBADANKAN) [SSH]		227,617	5.494	06 May 2022 - 06 May 2022	TWL	MISS TAN LEE CHIN [SSH]	5,110	640,676	18.047
06 May 2022 - 06 May 2022 09 May 2022 - 09 May 2022	RHBBANK	EMPLOYEES PROVIDENT FUND BOARD [SSH]  KUMPULAN WANG PERSARAAN (DIPERBADANKAN) [SSH]	746 -711	1,739,034 227,867	41.976 5.5	06 May 2022 - 06 May 2022	TWL	DATIN SEK CHIAN NEE [SSH]	5,110	640,676	18.047
05 May 2022 - 05 May 2022	RHBBANK	EMPLOYEES PROVIDENT FUND BOARD [SSH]	-374	1,738,288	41.958	11 May 2022 - 12 May 2022	UMCCA	DATO' SRI TEE LIP SIN [DIR/CEO]	34	48,337	23.043
06 May 2022 - 06 May 2022	RHBBANK	KUMPULAN WANG PERSARAAN (DIPERBADANKAN) [SSH]	-14	228,578	5.517	11 May 2022 - 12 May 2022	UMCCA	MR TEE CHENG HUA [DIR/CEO]	34	42,574	20.296
29 Apr 2022 - 29 Apr 2022	RHBBANK	EMPLOYEES PROVIDENT FUND BOARD [SSH]	-2,011	1,738,662	41.967	09 May 2022 - 10 May 2022	UMCCA	DATO' SRI TEE LIP SIN [DIR/CEO]	132	48,302	23.027
11 May 2022 - 11 May 2022	SAMCHEM	NG THIN POH [SSH]		249,028	45.777	09 May 2022 - 10 May 2022 10 May 2022 - 10 May 2022	UMCCA	MR TEE CHENG HUA [DIR/CEO]  EMPLOYEES PROVIDENT FUND BOARD [SSH]	132 -180	42,540 144,788	20.28 12.393
11 May 2022 - 11 May 2022	SAMCHEM	NG THIN POH [DIR/CEO]		249,028	45.777	06 May 2022 - 06 May 2022	UMW	EMPLOYEES PROVIDENT FUND BOARD [SSH]  EMPLOYEES PROVIDENT FUND BOARD [SSH]	-54	144,788	12.409
10 May 2022 - 10 May 2022 12 May 2022 - 12 May 2022	SCIENTX	MR ANG KIM SWEE [DIR/CEO]  MR TAN KIM SENG [SSH]	30 302	680 102,977	0.044 25.375	05 May 2022 - 05 May 2022	UMW	EMPLOYEES PROVIDENT FUND BOARD [SSH]	-85	145,022	12.413
12 May 2022 - 12 May 2022 12 May 2022 - 12 May 2022	SDS	MR TAN KIM SENG [SSFI]  MR TAN KIM SENG [DIR/CEO]	302	102,977	25.375	10 May 2022 - 10 May 2022	UTDPLT	EMPLOYEES PROVIDENT FUND BOARD [SSH]	-117	35,743	8.617
06 May 2022 - 09 May 2022	SDS	MR TAN KIM SENG [DIR/CEO]	243	102,675	25.301	09 May 2022 - 09 May 2022	UTDPLT	EMPLOYEES PROVIDENT FUND BOARD [SSH]	-150	35,859	8.645
06 May 2022 - 09 May 2022	SDS	MR TAN KIM SENG [SSH]	243	102,675	25.301	09 May 2022 - 09 May 2022	UTDPLT	MR LOH HANG PAI @ LOW HENG FONG [DIR/CEO]	-20	200 75.886	0.048
10 May 2022 - 10 May 2022	SIME	EMPLOYEES PROVIDENT FUND BOARD [SSH]	200	602,436	8.847	10 May 2022 - 10 May 2022 09 May 2022 - 09 May 2022	UWC	EMPLOYEES PROVIDENT FUND BOARD [SSH]  EMPLOYEES PROVIDENT FUND BOARD [SSH]	373 252	75,886 75,513	6.89 6.856
09 May 2022 - 09 May 2022	SIME	EMPLOYEES PROVIDENT FUND BOARD [SSH]	1,000	602,236	8.844	06 May 2022 - 06 May 2022	UWC	EMPLOYEES PROVIDENT FUND BOARD [SSH]	142	75,261	6.833
06 May 2022 - 06 May 2022 05 May 2022 - 05 May 2022	SIME	EMPLOYEES PROVIDENT FUND BOARD [SSH]  EMPLOYEES PROVIDENT FUND BOARD [SSH]	2,231	601,236 599,005	8.829 8.796	10 May 2022 - 10 May 2022	WEG-	MR FAAM CHANG POOH [DIR/CEO]	6	6	0.005
29 Apr 2022 - 29 Apr 2022	SIME	EMPLOYEES PROVIDENT FUND BOARD [SSH]  EMPLOYEES PROVIDENT FUND BOARD [SSH]	-12	599,005	8.796		MANS-WC		E 620	1.440.500	E0.400
29 Apr 2022 - 06 May 2022	SIME	KUMPULAN WANG PERSARAAN (DIPERBADANKAN) [SSH]		519,374	7.627	12 May 2022 - 12 May 2022 12 May 2022 - 12 May 2022	WIDAD	TAN SRI MUHAMMAD IKMAL OPAT BIN ABDULLAH [SSH] WIDAD BUSINESS GROUP SDN. BHD. [SSH]	-5,630 -1,630	1,442,533 1,266,387	52.408 46.009
09 May 2022 - 10 May 2022	SIMEPLT	EMPLOYEES PROVIDENT FUND BOARD [SSH]		951,110	13.753	12 May 2022 - 12 May 2022 11 May 2022 - 11 May 2022	WIDAD	TAN SRI MUHAMMAD IKMAL OPAT BIN ABDULLAH [SSH]	13,250	1,448,163	52.613
06 May 2022 - 06 May 2022	SIMEPLT	EMPLOYEES PROVIDENT FUND BOARD [SSH]		952,652	13.776	11 May 2022 - 11 May 2022	WIDAD	WIDAD BUSINESS GROUP SDN. BHD. [SSH]	10,250	1,268,017	46.068
29 Apr 2022 - 05 May 2022	SIMEPLT	EMPLOYEES PROVIDENT FUND BOARD [SSH]	-1,329	952,808	13.777	10 May 2022 - 10 May 2022	WIDAD	TAN SRI MUHAMMAD IKMAL OPAT BIN ABDULLAH [SSH]	-4,000	1,434,913	52.132
29 Apr 2022 - 29 Apr 2022	SIMEPLT	AMANAHRAYA TRUSTEES BERHAD - AMANAH SAHAM BUMIPUTERA [SSH]	-2,458	3,160,257	45.697	09 May 2022 - 09 May 2022	WIDAD	TAN SRI MUHAMMAD IKMAL OPAT BIN ABDULLAH [SSH]	1,630	1,438,913	52.277
29 Apr 2022 - 29 Apr 2022	SIMEPLT	KUMPULAN WANG PERSARAAN (DIPERBADANKAN) [SSH]	-85	448,971	6.492	09 May 2022 - 09 May 2022	WIDAD	WIDAD BUSINESS GROUP SDN. BHD. [SSH]	1,630	1,257,767	45.696
28 Apr 2022 - 28 Apr 2022	SIMEPLT	AMANAHRAYA TRUSTEES BERHAD - AMANAH SAHAM	-2,088	3,162,715	45.732	10 May 2022 - 10 May 2022 09 May 2022 - 09 May 2022	WPRTS WPRTS	EMPLOYEES PROVIDENT FUND BOARD [SSH]	1110	243,618	7.144
28 Apr 2022 - 28 Apr 2022	SIMEPLT	BUMIPUTERA [SSH]  EMPLOYEES PROVIDENT FUND BOARD [SSH]	-1,000	954,137	13.796	29 Apr 2022 - 09 May 2022	WPRTS	EMPLOYEES PROVIDENT FUND BOARD [SSH]  EMPLOYEES PROVIDENT FUND BOARD [SSH]	-27	243,616 243,506	7.144 7.141
27 Apr 2022 - 27 Apr 2022	SIMEPLT	EMPLOYEES PROVIDENT FUND BOARD [SSH]		955,137	13.811	11 May 2022 - 11 May 2022	YINSON	KUMPULAN WANG PERSARAAN (DIPERBADANKAN) [SSH]	-79	194,946	9.176
12 May 2022 - 12 May 2022	SIMEPROP	KUMPULAN WANG PERSARAAN (DIPERBADANKAN) [SSH]		433,452	6.374	29 Apr 2022 - 29 Apr 2022	YTL	EMPLOYEES PROVIDENT FUND BOARD [SSH]	-200	649,551	5.924
						05 May 2022 - 05 May 2022	YTLPOWR	EMPLOYEES PROVIDENT FUND BOARD [SSH]	-1,000	437,453	5.399



# **AFFIN BANK BERHAD**

On behalf of the Board of Directors of Affin Bank Berhad (AFFIN), Affin Hwang Investment Bank Berhad wishes to announce that Affin Bank



Berhad had entered into a share sale agreement with Generali Asia N.V. for:

- (i) the Proposed AXA Affin Life Insurance Berhad disposal to Generali Asia N.V. for a cash consideration of RM70,791,000 subject to adjustments; and
- (ii) the Proposed AXA Affin General Insurance Berhad disposal to Generali Asia N.V. for a cash consideration of RM84,747,811 subject to adjustments.

Simultaneous with the execution of the Affin Share Sale Agreement, Generali Asia N.V. has also executed:

- a separate share sale agreement with National Mutual International Pty Ltd and AXA Asia for the acquisition of 49.00% and 49.99% equity interest in AXA Affin Life Insurance Berhad and AXA Affin General Insurance Berhad, respectively;
- (ii) a separate share sale agreement with each of the minority shareholders of AXA Affin General Insurance Berhad, namely BHR Enterprise Sdn Bhd and FGV Marketing Services Sdn Bhd, for the acquisition of approximately 0.06% equity interest in AXA Affin General Insurance Berhad; and
- (iii) a separate share sale agreement with Multi-Purpose Capital Holdings Berhad, for the acquisition of 51.00% equity interest in MPIG.





# **AWANBIRU TECHNOLOGY BERHAD**

AwanBiru Technology Berhad (AWANTEC) is pleased to announce that its wholly-owned subsidiary, Awantec Systems Sdn. Bhd. (formerly known as Prestariang Systems Sdn. Bhd.), had entered into a Cloud Framework Agreement with the Government of Malaysia as represented by MAMPU and Google Cloud Malaysia Sdn. Bhd.



# **KNUSFORD BERHAD**

The Board of Directors of Knusford Berhad (KNUSFOR) wishes to announce that Knusford Berhad

entered into a Heads of Agreement with Iskandar Waterfront City Berhad to commence negotiations to explore and pursue the proposed acquisition by Knusford Berhad or its nominee from Success Straits Sdn Bhd, a wholly owned subsidiary Iskandar Waterfront City Berhad, of two pieces of vacant land located in the Mukim of Pulai, District of Johor Bahru, State of Johor.



# SARAWAK CONSOLIDATED INDUSTRIES BERHAD

The Board of Directors of Sarawak Consolidated Industries Berhad (SCIB) wishes to announce that SCIB

Properties Sdn. Bhd., a wholly-owned subsidiary of Sarawak Consolidated Industries Berhad, had on 17 May 2022 accepted a Letter of Award and Acceptance for an engineering, procurement, construction and commissioning contract of Road Infrastructure Projects in Bukit Goram





/ Katibas / Ngemah / Machan, Katibas, Daerah Song, Sarawak, and proposed construction of Nanga Banjor / Nanga Makut Road, Katibas, Daerah Song, Sarawak.



24th May 2022 **CNERGENZ BERHAD** (ACE MARKET)

7th June 2022 YEW LEE PACIFIC GROUP BERHAD

(ACE MARKET)

14th June 2022 UNITRADE INDUSTRIES BERHAD (ACE MARKET)

# Invest |40

# **Over 5 trading days**



- ShareInvestor WebPro (www.shareinvestor.com/my)
- Price > Stock Prices
   Select Market: NASDAQ / NYSE / IDX / SET / HKEX / SGX (One bourse at a time)
   select Stocks Tab

4. select Ranking Top Gainers or Top Losers (Over 5 Trading Days)
5. Mouse over Column Layout > select Edit Customs > select Name > select Last Done Price > select 5 Days Change > select 52 Weeks High > select 52 Weeks Low > Mouse Over Column Layout > select Custom

#### NASDAQ (USD)

Top Gainers					
Name	Last Done	Change Over 5 Days	52 Weeks High	52 Weeks Low	
MERCADOLIBRE INC	801.570	+78.640	1,970.130	640.000	
SOLAREDGE TECHNOLOGIES INC	252.180	+40.260	389.710	200.860	
MICROSTRATEGY	210.770	+39.590	891.380	134.090	
SYNOPSYS INC	300.520	+38.460	377.600	229.040	
MONOLITHIC POWER SYSTEM INC	416.690	+28.270	580.000	301.530	

Top Losers				
Name	Last Done	Change Over 5 Days	52 Weeks High	52 Weeks Low
AMAZON COM INC	2,146.380	-114.720	3,773.078	2,048.110
ALPHABET INC	2,207.680	-113.330	3,030.932	2,196.490
COSTCO WHOLESALE CORP	422.930	-63.250	612.270	375.500
PALO ALTO NETWORKS INC	436.370	-42.140	640.900	450.305
BROADCOM INC	546.210	-25.360	677.760	425.700

# NYSE (USD)

Top Gainers						
Name	Last Done	Change Over 5 Days	52 Weeks High	52 Weeks Low		
MARKEL CORP	1,354.870	+63.810	1,519.245	1,155.000		
TEXAS PACIFIC LAND CORPORATION	1,356.480	+60.790	1,647.030	946.290		
CABLE ONE INC	1,182.400	+53.810	2,136.135	1,049.810		
SHOPIFY INC	391.330	+37.820	1,762.918	308.060		
WHITE MOUNTAINS INSURANCE GROUP	1,183.240	+35.880	1,226.350	978.505		

100 200613				
Name	Last Done	Change Over 5 Days	52 Weeks High	52 Weeks Low
BERKSHIRE HATHAWAY INC	456,031.010	-5,599.990	544,389.260	407,773.230
AUTOZONE INC	1,889.390	-111.720	2,267.400	1,367.960
NVR INC	4,155.680	-92.070	5,982.445	4,087.170
BIGLARI HOLDINGS INC	647.100	-67.968	948.970	553.560
TARGET CORP	153.430	-63.840	268.980	155.201

#### IDX (Rupiah)

top Gamers					
Name	Last Done	Change Over 5 Days	52 Weeks High	52 Weeks Low	
DIAN SWASTATIKA SENTOSA TBK	39,600.000	+11850.000	56,400.000	9,100.000	
INDO TAMBANGRAYA MEGAH TBK.	31,450.000	+1950.000	33,925.000	12,525.000	
VALE INDONESIA TBK.	7,625.000	+975.000	8,800.000	4,180.000	
BAYAN RESOURCES TBK.	45,450.000	+950.000	49,850.000	13,350.000	
NFC INDONESIA TBK.	5,775.000	+875.000	13,900.000	3,660.000	

Top Losers					
Name	Last Done	Change Over 5 Days	52 Weeks High	52 Weeks Low	
DCI INDONESIA TBK.	37,775.000	-1,225.000	60,300.000	11,075.000	
INDOINTERNET TBK.	18,500.000	-1,200.000	47,000.000	10,400.000	
ALLO BANK INDONESIA TBK.	5,025.000	-1,075.000	8,100.000	209.090	
PRIMA ANDALAN MANDIRI TBK.	6,500.000	-775.000	7,875.000	1,325.000	
BARAMULTI SUKSESSARANA TBK.	4,020.000	-720.000	5,075.000	1,595.000	

#### **SET (Thai Baht)**

Top Gainers					
Name	Last Done	Change Over 5 Days	52 Weeks High	52 Weeks Low	
INSURE	131.000	+84.750	131.000	22.000	
SFP	117.000	+11.000	149.000	98.250	
IIG	40.250	+8.250	60.000	25.000	
DELTA	333.000	+8.000	790.000	313.000	
ВН	173.000	+7.000	176.000	116.500	

iop Losers				
Name	Last Done	Change Over 5 Days	52 Weeks High	52 Weeks Low
JTS	368.000	-114.000	594.000	13.500
СНОТІ	127.500	-14.000	153.000	66.500
JCT	80.000	-11.500	91.750	74.750
TCCC	28.000	-5.750	38.500	27.000
DITTO	55.000	-3.250	94.000	15.500

## HKEX (HKD)

Top Gainers				
Name	Last Done	Change Over 5 Days	52 Weeks High	52 Weeks Low
ORIENT OVERSEAS INT	240.200	+36.200	249.000	91.350
BYD COMPANY LIMITED	259.600	+33.800	324.600	157.000
YUM CHINA HOLDINGS INC	317.800	+24.200	544.000	281.000
NIO INC	123.600	+22.700	196.000	100.800
BILIBILI INC	164.400	+16.700	1,052.000	125.000

Top Losers				
Name	Last Done	Change Over 5 Days	52 Weeks High	52 Weeks Low
ASYMCHEM LABORATORIES (TIANJIN) CO	147.000	-14.000	388.000	141.000
MANULIFE FINANCIAL CORP	140.100	-8.100	169.700	136.000
SHANGHAI JUNSHI BIOSCIENCES CO LTD	58.200	-5.250	82.800	36.500
CHERVON HLDGS LTD	43.800	-4.800	71.000	41.800
LEADING HLDGS GROUP LTD	0.550	-2.950	9.230	0.405

### SGX (SGD)

Top Gainers				
Name	Last Done	Change Over 5 Days	52 Weeks High	52 Weeks Low
JMH USD	53.260	+1.980	66.610	49.980
JARDINE C&C	29.250	+1.250	30.740	18.930
UOB	28.510	+0.430	33.330	25.280
CITYDEV	8.010	+0.340	8.531	6.351
KEPPEL CORP	6.740	+0.310	7.000	5.040

Top Losers				
Name	Last Done	Change Over 5 Days	52 Weeks High	52 Weeks Low
CORTINA	4.310	-0.220	3.522	1.569
HAW PAR	11.200	-0.180	13.800	11.100
DBS	30.890	-0.170	37.490	29.180
FRENCKEN	1.150	-0.140	2.520	1.130
SRI TRANG GLOVES	0.735	-0.135	2.040	0.735

**Disclaimer:** The information on this page is provided as a service to readers. It does not constitute financial advice and/or any investment recommendations. Past performance is not indicative of future results. We assume no liability for damages resulting from or arising out of the use of such information. It would be best if you did your own research to make your personal investment decisions wisely or consult a licenced investment advisor.