

FRIDAY 24 SEPTEMBER 2021

A free weekly e-Publication by SHAREINVESTOR.com





ShareInvestor Malaysia Sdn. Bhd. (Formerly known as SI Portal.com Sdn. Bhd.) Unit No. DF2-07-03A. Level 7, Persoft Tower, 6B Persiaran Tropicana, 47410 Petaling Jaya, Selangor Darul Ehsan.

Tel: (603) 7803 1791 Fax: (603) 7803 1792 www.ShareInvestorHoldings.com

Invest

A free weekly e-Publication by SHAREINVESTOR.com

A U R E O
G A L L E R Y

GOLD ART

your alternative investment asset

FRIDAY 24 SEPTEMBER 2021



PLAY

Explore Your Options \rightarrow



Invest with Knowledge

Corporate

Managing Director (Malaysia) | Edward Stanislaus & Publisher edward@shareinvestor.com

Sales & Marketing

Director

| Elizabeth Tan

elizabeth.tan@shareinvestor.com

Online IR

Manager

| Letticia Wong

letticia.wong@shareinvestor.com

Advertising & Sponsorship Sales

Manager

| Sharon Lee sharon.lee@shareinvestor.com

Market Data Analytics: (marketdata.my@shareinvestor.com)

Account Manager

| Heidee Ahmad

heidee.ahmad@shareinvestor.com | Foo Yong Jui

Assistant Manager

yongjui.foo@shareinvestor.com

Coordinator | Watie Nordin

Market Data Analytics & Editorial

Market Data & Media Coordinator | Silas Emmanuel Joseph silas.joseph@shareinvestor.com

Marketing Communications

Marcomm Manager

| Danny Ng

Creative & Design

Manager Asst. Manager Web Developer

| Andric See | Ivy Yap | Nurul Atiqah | Aiman Jasmin

| Izwan Rusli | Hamed Bohloul

IT Apps

Project Manager Sr. Software Engineer Software Engineer

| Amir Yusoff | Mohd. Oasem | Lian Kok Keong

Finance, Admin & HR

Manager **Accounts Executive** | Shireen Goh | Jessie Ho

Shareinvestor Holdings

Chairman **Group CEO Group COO**

Group CFO

| Patrick Daniel | Christopher Lee | Lim Dau Hee | Teo Siew May



GIVE A MAN A FISH AND YOU FEED HIM FOR A DAY; TEACH A MAN TO FISH AND YOU FEED HIM FOR A LIFETIME

SI Portal.com Sdn Bhd (200001023956) (526564-M) Unit No. DF2-07-03A. Level 7, Persoft Tower, 6B Persiaran Tropicana,

47410 Petaling Jaya, Selangor Darul Ehsan. Hotline : 603 7803 1791

Mobile : 011 6343 8939 : 603 7803 1792

Website: www.ShareInvestor.com.my www.ShareInvestorHoldings.com www.Facebook.com/ShareInvestorMalaysia

ADVERTISEMENT ENQUIRY

Capital Market Masterplan - SC launches 5 year masterplan

ccording to SC chairman Datuk Syed Zaid Albar, the Securities Commission's Capital Market Masterplan (CMP3) will serve as a strategic framework for the growth of Malaysia's capital market over the next five years. Both Capital Market Masterplan 1 (2001-2010) and Capital Market Masterplan 2 (2011-2020) had successfully expanded the capital market while ensuring market stability and integrity over the last two decades. As such, the new master plan now seeks to leverage the strengths and potential of the Malaysian capital market to accelerate economic growth that is sustainable and inclusive. Malaysia is now at a critical juncture in its post-pandemic journey. It is imperative for the capital market to continue to support the economy's transition into an inclusive and sustainable nation. The progress in the capital market cannot be measured solely by growth and size as it also has to serve underlying needs and aspirations of the country and its people. The CMP3 takes into consideration global megatrends that will shape the recovery and growth of global and Malaysian economies as it steers the capital market towards three desired outcomes, namely being relevant, efficient and diversified. Malaysia now has a well-diversified capital market, with an equity market that has over 900 listed companies, a bond market that is the third largest in Asia, an Islamic capital market that is innovative and well-regarded globally, a derivatives market that leads in crude palm oil (CPO) price discovery and a unit trust industry that is one of the largest in the region. Governance strategies implemented during the previous master plans had ensured robust regulatory oversight to enhance confidence in the integrity of Malaysia's capital market. The Malaysian capital market regulatory framework is benchmarked and ranks highly internationally with regard to, among others, investor protection standards, corporate governance and enforcement capabilities. The CMP3 will build on this solid foundation to pave the way for the next stage of Malaysia's market evolution and growth. To achieve these desired outcomes, the CMP3 outlines six key development and regulatory thrusts that will collectively serve as pillars in developing strategic initiatives over the next five years.

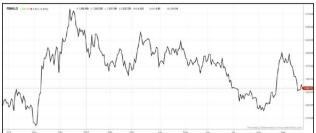
The first development thrust is facilitating fundraising for competitive businesses through a diverse market and intermediation ecosystem. The CMP3 also aims to empower all Malaysians to invest for their future and promote digital inclusion and protection for vulnerable investors. Furthermore, through the Sustainable and Responsible Investment (SRI) and Islamic Capital Market (ICM) pillars, the CMP3 aims to shape a stakeholder economy by mobilising more capital towards sustainable businesses. In tandem, the SC's regulatory approach will also evolve in response to changing trends and the market landscape, with the CMP3 striving to embed greater shared accountability within the capital market, particularly corporate responsibility to stakeholders beyond shortterm profitability. It also aims to achieve a more efficient regulatory outcome and greater efficiency in investor protection through swift, effective and targeted enforcement and supervision approaches. In addition, as the industry becomes more digital, the CMP3 envisions greater use of technology both regulatory technology (RegTech) and supervisory technology (SupTech) — for greater efficiency and deeper insights.

Bursa Malaysia aims to be carbon neutral by 2022

According to Bursa Malaysia chairman Tan Sri Abdul Wahid Omar, Bursa Malaysia is targeting to become carbon neutral by 2022 and achieve net zero emissions by 2050 across its entire operations, in line with the global drive for decarbonisation. The stock exchange operator would systematically manage its carbon footprint across the exchange's entire business activities, while reducing emissions in line with a net zero future. Bursa Malaysia will participate in global campaigns, "Business Ambition for 1.5°C" and "Race to Zero", to support the transition to a climate resilient and inclusive economy. Climate change poses a significant threat to the planet and society. It is in everyone's best interests to work towards a systemic change that prevents a climate catastrophe. He believes it is important for all companies regardless of size, industry and operating models to scale-up their climate contributions with firm commitments and concerted actions towards achieving a climate-resilient future. Climate change has always been a priority for Bursa Malaysia.

Eye On The Markets

This week, on Friday (24Sep), the Ringgit opened at 4.1770 against the USD from 4.1860 on Monday (20Sept). Meanwhile, the Ringgit was 3.0974 to the Sing Dollar on Friday (24Sep). On Monday (20Sept), the FBM KLCI opened at 1547.62. As at Friday (24Sep) 10:00am, the FBM KLCI is down 17.97 points for the week at 1529.65. Over in US, the overnight Dow Jones Industrial Average closed up 506.50 points (+1.48%) to 34,764.82 whilst the NASDAQ added 155.40 points (+1.04%) to 15,052.20.



KLCI 1 Year Chart



FREEDOM HEADREST

"THE GOLD STANDARD IN OFFICE SEATING"

as voted by The New York Times



Humanscale® Freedom Headrest

Available in special upholstery, Lotus antimicrobial fabric and chrome-free Ticino leather. Lotus is easy to clean and protects against the growth of certain microorganisms, while Ticino leathers are free from heavy metals, reducing the risk of causing harm to the environment during production.



SPECIAL PRICE

RM9800 rm7,999 (Lotus antimicrobial fabric)
RM12980 rm9,989

(Ticino chrome-free leather)

*Special price is only valid for XTRA online store, while stocks last.

The choice chair of World Leaders

(and intelligent movies with your favourite movie stars)



Leaderboard

www.shareinvestor.com - market data at your fingertips



ShareInvestor WebPro (www.shareinvestor.com/my)

mouse over Ranking > select Top Active > all Shariah stocks are denoted with an [S] > mouse over Column Layout > select Edit Customs > select Name > select Volume > select Last Done Price > Mouse Over Column Layout > select Custom

- mouse over Ranking > select Top Turnover > all Shariah stocks are denoted with an [S] > mouse over Column Layout > select Edit Customs > select Name > select Last Done Price > select Value > Mouse Over Column Layout > select Custom
 mouse over Ranking > select Top Gainers (Over 5 Trading Days) > mouse over Column Layout > select Edit Customs > select Name
- > select Last Done Price > select 5 Days Change > select 5 Days % Change > Mouse Over Column Layout > select Custom
 4. mouse over Ranking > select Top Losers (Over 5 Trading Days)
 5. mouse over Ranking > select Top % Gainers (Over 5 Trading Days)
 6. mouse over Ranking > select Top % Losers (Over 5 Trading Days)

Shariah Top Actives

(40 41 1010 40)					
Name	Price (RM)	Volume			
DNEX [S]	0.830	2,622,705			
BINTAI [S]	0.685	1,240,787			
SERBADK [S]	0.340	1,134,863			
AIRASIA [S]	1.000	1,043,471			
TFP [S]	0.125	982,528			
OPCOM [S]	1.000	963,509			
KANGER [S]	0.055	889,587			
PASUKGB [S]	0.065	685,009			
FITTERS [S]	0.410	679,961			
FMICO [S]	0.520	659 327			

Shariah Top Turnover

Name	Price (RM)	Value (RM)
DNEX [S]	0.830	212,279,069
TOPGLOV [S]	2.670	128,872,944
OPCOM [S]	1.000	111,406,607
INARI [S]	3.750	105,398,909
AIRASIA [S]	1.000	102,177,711
BINTAI [S]	0.685	85,137,527
TENAGA [S]	9.990	75,070,898
CTOS [S]	2.040	66,497,204
PCHEM [S]	8.080	58,809,808
HIGHTEC [S]	2.220	58,603,060

Top Gainers

5 Trading days as at Yesterday)

(over 5 fracing days as at resterday)					
Name	Price (RM)	Change (RM)			
PMBTECH	12.960	+5.820			
SAM	19.500	+5.020			
GENETEC	39.500	+4.320			
VITROX	20.000	+1.260			
MPI	45.640	+0.640			
PENTA	5.740	+0.560			
GREATEC	7.350	+0.450			
AEONCR	12.140	+0.380			
HEIM	23.460	+0.380			
UWC	5.930	+0.370			

Top % Gainers

Name	Price (RM)	Change (%)
PMBTECH	12.960	+81.51
SCBUILD	0.105	+61.54
ОРСОМ	1.000	+52.67
SAM	19.500	+34.67
TURIYA	0.310	+31.91
ENCORP	0.500	+31.58
BINTAI	0.685	+26.85
JETSON	0.415	+23.88
SUBUR	0.850	+21.43
RESINTC	0.740	+21.31

Top Losers

(over 5 Trading days as at Yesterday)

Name	Price (RM)	Change (RM)
NESTLE	133.900	-0.800
TAFI	2.180	-0.760
PETDAG	19.040	-0.740
HARTA	5.700	-0.550
TOPGLOV	2.670	-0.530
TOYOVEN	2.090	-0.500
DLADY	33.000	-0.480
FAJAR	0.395	-0.475
WIDETEC	5.080	-0.400
BPPLAS	2.380	-0.390

Top % Losers

5 Trading days as at Yesterday)

(over 5 frading days as at resterday)					
Name	Price (RM)	Change (%)			
FAJAR	0.395	-54.60			
FSBM	0.125	-54.55			
IQZAN	0.075	-46.43			
PASUKGB	0.065	-43.48			
TFP	0.125	-43.18			
DAYA	0.010	-33.33			
YONGTAI	0.145	-30.95			
CHEETAH	0.380	-28.30			
TAFI	2.180	-25.85			
EAH	0.020	-20.00			

Disclaimer: The information on this page is provided as a service to readers. It does not constitute financial advice and/or any investment recommendations. Past performance is not indicative of future results. We assume no liability for damages resulting from or arising out of the use of such information. It would be best if you did your own research to make your personal investment decisions wisely or consult a licenced investment advisor.



SHAREINVESTOR

C² Chart is WebPro's new feature-packed technical analysis tool for the modern stock investor





Over 100 Indicators

Select your preferred indicators to best suit your technical strategies



Drawing Tools

Multiple drawing tools to easily identify chart patterns



Events Indicators

Key events can be pinned onto your charts for a better overview



Compare Tool

Conveniently compare multiple stock prices at the same time



Historical Data

Extract price data from over 30 years



Over 10 Chart Styles

Various charts to suit your preferred style



No App Needed

Access your charts from any computer or mobile



Easy Zoom

Intuitive zooming function on charts





PROMOTION EXTENDED

MERDEKA &
MALAYSIA DAY
MALAYSIA DAY
KANN
KANN
PROMOTION
21 August 2021 - 30 September 2021

ENJOY OFF

when you Subscribe, Renew or Extend

Coupon Code
MYMERDEKA21

SUBSCRIBE NOW

Valid for 12 months subscriptions only

SHAREINVESTOR WEBPROD

PROMOTION EXTENDED

MERDEKA & SALAYSIA DAY MALAYSIA DAY KANN KANN KANN PROMOTION 2021 - 30 September 2021

ENJOY 5 0/6 OFF

when you Subscribe, Renew or Extend

Coupon Code

MYMERDEKA21

SUBSCRIBE NOW

Valid for 12 months subscriptions only



Pankaj C Kumar Grande Plans

Markets

The Federal Open Market Committee (FOMC), which ended its two-day scheduled meeting, has now clearly laid out the much-talked-about tapering plan, which will begin in November this year and end in 1H of 2022. The rather ambitious plans suggest that the Federal Reserve may start to reduce its bond purchase program at an average pace of between US\$20bil and US\$25bil per month before the economy is taken off the support program. The Fed has also hinted that post the tapering move, there may be a greater inclination for the Fed to raise rates thereafter. In fact, half of the FOMC members now expect to start raising interest rates next year and believe that interest rate should rise to at least 1% by the end of 2023 – a sign that we may see one rate hike in 2022, and followed by three more in 2023. The Fed also revised economic data points from its earlier projection with the US economy now expected to grow by 5.9% from the earlier estimate of 7%. Growth for 2022 is now expected to accelerate to 3.8% from the earlier forecast of a 3.3% growth. US unemployment is now projected to fall to 4.8% this year and to be back to its pre-pandemic level of sub 4% in 2022, with a projected rate of 3.8%.

Global equity markets experienced some form of a contagion effect from the fallout of China's Evergrande Group as it missed payments to its creditors and after S&P Global commented that the multi-billion debt-ridden company was likely to default. Nevertheless, the company's announcement that it has negotiated a plan with onshore bondholders to repay the interest that was due yesterday helped to calm sentiment to a certain extent. Even news of China and Taiwan agreeing to join the 11-nation Comprehensive and Progressive Agreement for Trans-pacific Partnership (CPTPP), was overshadowed by what was going on in China and the Evergrande Group's near collapse under a pile of liabilities.

Meanwhile, the Chinese President, in a prerecorded speech to the UN General Assembly, said that China will stop construction and financing of coal-fired power plants abroad and instead help nations to build green energy plants. China has been involved in as many as 44 coal-fired power plants worth some US\$50bil across countries like Vietnam, Indonesia, Bangladesh, and South Africa. In other news, Fitch Ratings lowered their economic forecast for this year for China to 8.1% from 8.4% previously, while the forecast for 2022 was cut to 5.2% from 5.5%, on the back of a slowdown in the property market. Locally, the government is said to be contemplating introducing capital gains tax on shares as well as a one-off higher tax rate for companies that have benefitted from the pandemic with extraordinary profits. Meanwhile, the Securities Commission launched the next 5-year phase of the capital market development plan with its Capital Market Masterplan 3 (CMP3), to take the Malaysian capital market to the next level and to accelerate economic growth that is sustainable and inclusive.

Economy

Out of the US, the August Housing Starts and Building Permits rose to 1.615mil and 1.728mil annualized rate, which was well above the consensus view of an annualized rate of 1.55mil and 1.6mil respectively. However, previously owned homes came in relative weak as data for August was 2% lower m-o-m at an annualized rate of 5.88mil.

In other news, IHS Markit reckons that global GDP growth will hit 5.6% this year, a 0.1 percentage point lower than previously estimated, and slow down to 4.5% in 2022. This is on the back of the return of consumer spending and business investments. In related news, the IHS Markit Eurozone Composite Purchasing Managers' Index (PMI) for September fell to a 5-month low of 56.1 from the preceding month's print of 59.0, mainly due to supply chain bottlenecks and concerns over the ongoing pandemic.

Meanwhile, Indonesia had bumper external trade data for August as exports and imports surged 64.1% and 55.3% y-o-y respectively, driving the trade balance to a record high of US\$4.7bil. However, external trade figures from down south were less rosy as Singapore's non-oil domestic exports for August rose by just 2.7% y-o-y. On interest rates, as expected, both the Indonesia and Philippines central banks left their rates unchanged at 3.5% and 2% respectively.

Locally, Bank Negara reported that Malaysia's international reserves as of Sept 15th stood at US\$116.2bil compared to US\$116.3bil a fortnight ago.

Corporate

Last Friday, Top Glove reported their full financial year-end August 2021 results, which showed a sharp decline in the 4Q results as topline and bottom-line fell by 49.2% and 70.1% respectively as the business operations were impacted by lockdowns, softening demand, and falling average selling

price for gloves. For the year, Malaysia's largest glovemaker reported revenue and net earnings of RM16.41bil and RM7.87bil. Meanwhile, IOI Properties has emerged as the sole bidder to acquire a 7,817.6 square metres leasehold land located at Singapore's Marina View enclave for a staggering sum of S\$1.508bil or RM4.68bil. This translates to a price tag of S\$14,838 per square metre based on the maximum gross floor area of 101,629 square metres. In other deals, Pan Malaysia Corporation (PMC) has entered into an agreement to acquire a 51% stake in A&W (Malaysia) Sdn. Bhd. for RM21mil, to be satisfied via RM11.6mil in cash and 63.1mil existing PMC treasury shares at a transfer price of RM0.15 per share.

Equity

World equity markets were shaken by news of Evergrande troubles and naturally, most markets closed on a softer note. Markets that closed lower dropped by between 0.1% and 2.3% while selected markets that were firmer week-on-week, gained between 0.1% and 1.3%. Ironically, it was the Shanghai Composite Index that posted one of the biggest gain among all the markets with a gain of 1%, despite the rippling effect from Evergrande. On the local bourse, the KLCI closed the week 15.92 pts lower at 1,539.34 pts as selling pressure on selected index-linked stocks took its toll on the market.

For the holiday shortened-week ended Sept 22, after five consecutive weeks of net inflows, foreigners turned net sellers with an outflow of RM86.7mil. Local institutions too were net sellers with an outflow of RM215.6mil, leaving the retail participants as sole net buyers with an inflow of RM302.3mil.

Eye on Week Ahead

Later today, the August New Home Sales data will be released while Monday will be the Durable Goods Order's turn. The Conference Board will be releasing data for US Consumer Confidence for Sept on Tuesday, Sept 28th. The official Chinese Manufacturing and Non-Manufacturing PMI for Sept is due to be released on Thursday, Sept 30th.

Locally, the Department of Statistics will be releasing the August inflation data today, while next week Tuesday will see the release of August external trade figures. Producers Price Index is due on Thursday, Sept 30th and the same day, Bank Negara will be releasing the August monthly statistical bulletin, including the performance of the banking sector.

ShareInvestor is a technology based company with a focus on Internet media and we have operations in Malaysia, Singapore and Thailand. We are the market leader in providing a combination of market data, analysis and news on various platforms to traders and investors.

Our websites include <u>www.shareinvestor.com</u> and <u>www.bursastation.com</u>. More information about our products and services can be found at <u>www.shareinvestorholdings.com</u>

We are looking for Developers to join our team, in a challenging, yet fun and fulfilling environment. The successful applicants will leverage on the latest Internet technologies to help create financial applications and platforms for investors, listed companies and financial institutions. Fresh graduates are welcome to apply.

Interested candidates are encouraged to apply with full resume, present and expected salary and a recent photograph. Please send these to hr.my@shareinvestor.com for processing. ShareInvestor regrets that only shortlisted candidates shall be notified.

Ruby on Rails Developer

Application Developer (C++/STL)

PHP Developer

Responsibilities:

- Develop quality web-based software modules on schedule with a focus on Ruby and Ruby on Rails applications.
- Explore and utilize the latest web-based technologies.
- Document design specifications, logic concepts and module description.
- Maintain and enhance existing web-based applications.

Requirements:

- Experience in web-based programming/scripting is essential. Candidate must be able to explain clearly technical aspects of his/her past experiences and projects.
- Passion for programming and desire to learn new languages like Go.
- Good Diploma/Degree in Computer Science/Computer Engineering.
- Able to work well in a team and be able to follow documentation and coding standards.
- Knowledge in any of the following would be an added advantage
 - Ruby and Ruby on Rails Framework
 - Javascript and jQuery library
 - Go
 - Perl

Responsibilities:

- Deliver quality software modules on schedule.
- Document design specifications, conceptions, module description.
- · Maintain and enhance existing applications.

Requirements:

- Passion for programming and desire to learn.
- Good Diploma/Degree in Computer Science/Computer Engineering.
- Skills in C++ is essential.
- Experience with Visual Studio, networking stack and Golang would be an advantage.
- · Proactive, resourceful and self-motivated with strong analytical skills.
- Good interpersonal, written and communication skills.
- Able to work with little supervision.

Responsibilities:

- Develop web applications in PHP
- Work with Front-End Developers for integration with visuals.
- Perform R&D work based on new ideas and concepts for future requirements and enhancement.
- Use JSON and REST API's for integration
- Advise and consult on technical queries on web development.
- · Present ideas and concepts internally and be creative to propose and deliver solutions
- Provide support and maintenance for all related projects.
- Be actively involved in internal discussions, brainstorm-sessions, and other meetings.

Requirements:

- Bachelor's Degree/Diploma in Computer Science; Information Technology or equivalent.
- Minimum 3-5 years of experience working with at least one of the following PHP based frameworks: Symfony, WordPress
- Experience with AWS & Containerisation (Docker, GitLab, Podman) strongly preferred.
- Proven experience developing custom modules or framework extensions
- Very comfortable integrating with 3rd party APIs
- Strong skills in PHP, MySQL, BootStrap, HTML, CSS, Javascript/Jquery.
- Excellent communication skills to support healthy relationships with teammates and clients
- Good problem solving capabilities
- Able to showcase PHP projects which the candidate has implemented before.
- Familiar with secure coding practices



Devanesan Evanson

Chief Executive Officer, Minority Shareholders Watch Group

Ambiguous reasons for HB Global ED's resignation

With just seven months into the job, HB Global Limited director Lee Ping Wei ("Lee") announced his resignation from his role as an executive director (ED) of the Company with effect from 18 August 2021. In the announcement on Bursa Malaysia website, HB Global said the reason for Lee's resignation was due to other personal commitments which required his full attention. Aside from Lee, it is also worthwhile noting that on 12 July 2021, the company's chief financial officer, Ang Kong Siang, had also resigned due to other personal commitments which required his full attention (similar to Lee's reason).

Strangely, HB Global had on 6 September issued a media release stating that Lee has repeatedly failed to dedicate adequate time and resources towards the company, resulting in unacceptable performance as expected from his position. Thus, the board had no choice but to accept Lee's voluntary resignation effective 18 August 2021.

Minority shareholders left are wondering how to reconcile the reasons for the resignation - whether it was due to other personal commitments which required his full attention or that he failed to dedicate adequate time and resources towards the company. Resignation due to other commitments is a common reason for board members to relinquish their position, at least for HB Global, where the resignation of the CFO was accompanied with a similar reason. Looking beyond Lee's resignation, one may also wonder what has prompted HB Global's action of issuing a press statement three weeks later to highlight Lee's departure. Besides the reason for his resignation, the purpose of the media release was also to inform the market that Lee no longer had the authority to act, represent or bind the company in dealings, negotiations, and discussions. The Company repeatedly stressed that Lee ceased to have any relationship with the Group, whether as a principal and agent or employer and employee.

Such announcement should have been made on a timely manner to avoid any risk of unauthorized dealings with the Company by Lee. Unauthorized dealing with third parties could happen even in days, let alone a period of three weeks.

Speculation of 'board tussle', or something similar, is inevitable judging from the re-designation of Keh Chuan Seng, 49, as the company's executive chairman from the non-independent nonexecutive chairman position on the same day that Lee resigned from the Company. After all, Keh's emergence in HB Global has been quite meteoric, to say the least. He emerged as the single largest shareholder of the Company in July 2020 after he acquired 150 million shares (at two sen each) or a 32.1% stake from HB Capital's co-founder and CEO Shen Hengbao via an off-market transaction. He reduced his shareholding to 27.67% about two months later. Suffice to say that, following Keh's emergence as a controlling shareholder, HB Global also saw a new lease of life injected into the Company.

This April, HB Global announced that it planned to acquire a 60% stake in Forward Resources & Construction Sdn Bhd (FRC)

for RM66 million, to be satisfied via 208.41 million new shares representing a 27% stake in HB Global, at an issue price of 25.91 sen apiece, to the two vendors of FRC, together with RM12 million cash. Founded in 1993, FRC is mainly involved in the provision of construction and engineering solution services, including fifth-generation (5G) infrastructure, for the telecommunications industry. HB Global was previously known as a gourmet convenient food producer that specialised in frozen vegetables and ready-to-serve duck meat products.

Financial performance-wise, it had done well in the 2QFY2021 with a net profit of RM5.85 million (2Q FY2020: net loss of RM1.91 million) while its revenue jumped 68% to RM22.1 million (2Q FY2020: RM13.13 million). This enabled HB Global's 1H FY2021 earnings to hit RM10.18 million from a net loss position of RM8.45 mil in the corresponding period a year ago while its revenue rose 75% to RM38.37 million (1H FY2020: RM21.96 million).

The turnaround financial performance is akin to light at the end of the tunnel for minority shareholders after years of sub-performance. Inevitably, ambiguous announcements lead to speculation among the investing fraternity, resulting in uncertainty which may impact the share price. The share price of HB Global has tanked 27% from a high of 35 sen (the day of Lee's resignation) to close at 25.5 sen on 15 September despite significant improvement in the earnings for 1H2021.

This article appeared in the The Observer, a weekly newsletter published by The Minority Shareholders Watch Group (MSWG) and reproduced here with their permission. Do follow MSWG's Twitter account at @MSWGMalaysia and share your thought on their tweets from time to time.



SHARIAH HOT STOCKS

Price & Volume Distribution Charts (as at Yesterday)



Definition

Shariah compliant stocks with Technical Analysis showing the closing price Yesterday is higher than previous closing price and 5-days Moving Average Price with Volume Spike



Volume Distribution Chart is a statistical interpretation of the current sentiment on each stock in graphical format. The highest bar categorized as >150k is likely to be traded by institutions or super dealers, while the lowest bar categorized as <15k usually represents retail investors. "Buy Up" refers to more buyers snatching up the lots queued at selling price. "Sell Down" refers to sellers selling their shares to the buying queue





ShareInvestor WebPro > Screener > Market Screener (FA & TA) > select BURSA

- ndamental Analysis Conditions tab >select (i) Revenue Technical Analysis Conditions tab select (ii) Moving Average Below Close (iii) select ADX Trend (iv) select Bullish ADX +DI/-DI (v) select Volume Spike (vi)
- select RSI Overbought Prices & Other Conditions tab > select (vii) Is Shariah Compliant
- B.Conditions (Criteria Filters)
- B.Conditions (Criteria Filters)

 Revenue select (more than) type (1) for the past select (1) financial year(s)

 Moving Average Below Close select (MA) type (5) below close price for type (1) days

 ADX Trend ADX type (5) type (1) above type (20) for type (1) days

 Bullish ADX +DI/-DI ADX type (5) type (1): +DI above -DI

 Volume Spike Volume type (1) times greater than type (5) days average

 RSI Overbought RSI type (1) above (99) for (1) days

- Is Shariah Compliant select Yes

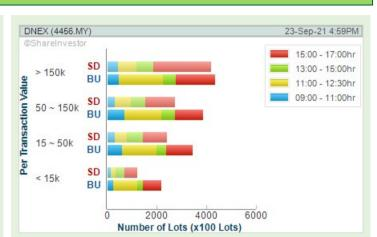
- > click Save Template > Create New Template type (Shariah Hot
- > click Screen Now (may take a few minutes) > Sort By: Select (Vol) Select (Desc)
- > Mouse over stock name > Charts > click Interactive Charts or



DAGANG NEXCHANGE BERHAD (4456)





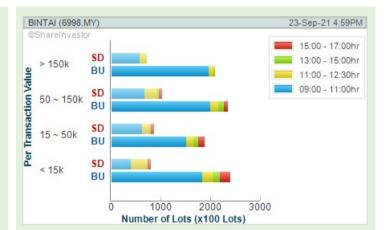




BINTAI KINDEN CORPORATION BERHAD (6998)





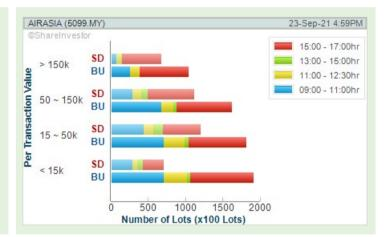




AIRASIA GROUP BERHAD (5099)





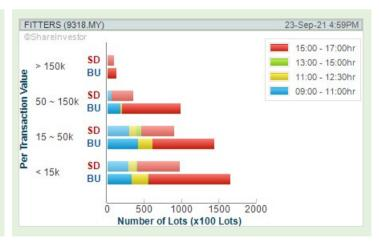




FITTERS (9318)

Analysis @



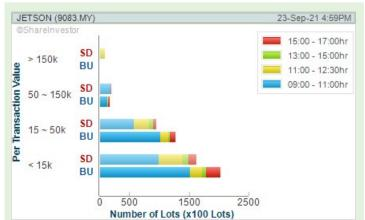




KUMPULAN JETSON BERHAD (9083)

Analysis @





SHARIAH MOMENTUM UP STOCKS

Price & Volume Distribution Charts (as at Yesterday)

Technical Analysis

Definition

Shariah compliant stocks with Technical Analysis showing Bullish Momentum and Price Uptrend. The share price closed at the highest price yesterday. Both the highest and lowest price were higher than the previous day's highest and lowest price.

Chart Guide

Volume Distribution Chart is a statistical interpretation of the current sentiment on each stock in graphical format. The highest bar categorized as >150k is likely to be traded by institutions or super dealers, while the lowest bar categorized as <15k usually represents retail investors. "Buy Up" refers to more buyers snatching up the lots queued at selling price. "Sell Down" refers to sellers selling their shares to the buying queue.





ShareInvestor WebPro > Screener > Market Screener (FA & TA) > select BURSA >

- Numbers (ii) Select (ii) Sevenue

 Technical Analysis Conditions tab: select (ii) Stochastic Overbrought (iii) select
 Bullish ADX +DI/-DI (iv) select Average Volume (v) select RSI Overbought
 Prices & Other Conditions tab: select (vi) Last Done Price (vii) select Is Shariah

- B. Conditions
- Revenue select (more than) type (1) for the past select (1) financial year(s) Stochastic Overbrought FatSO type (1), type (1) above type (99) for type (1) days Bullish ADX+DI/-DI ADX Type (1), type (1): +DI above -DI Average Volume type (1) days average volume greater than type (1000) lots RSI Overbought RSI type (1) above (99) for (1) days
- Last Done Price select (more than) type (0.3)

- > click Save Template > Create New Template type (Shariah Momentum Up Stocks) > click Create
- > click Save Template as > select Shariah Momentum Up Stocks >
- click Save > click Screen Now (may take a few minutes)
- Sort By: Select (Vol) Select (Desc)
 Mouse over stock name > Charts > click Interactive Charts tab or

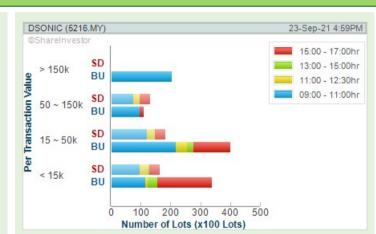
Volume Distribution



DATASONIC GROUP BERHAD (5216)





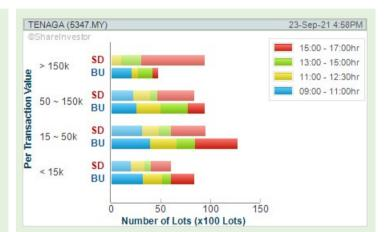




TENAGA NASIONAL BERHAD (5347)





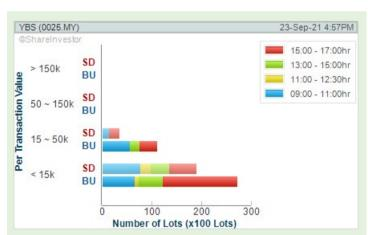




YBS INTERNATIONAL BERHAD (0025)





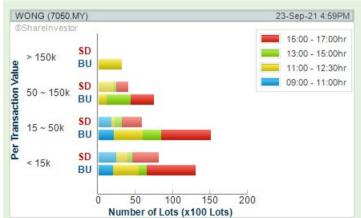




WONG ENGINEERING CORPORATION (7050)

Analysis



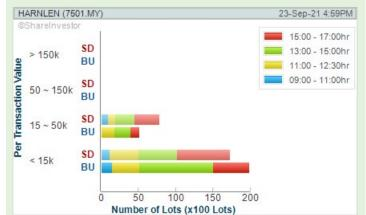




HARN LEN CORPORATION (7501)







HOT STOCKS

Price & Volume Distribution Charts (Over 5 trading days as at Yesterday)

Technical Analysis

Definition

Non-Shariah compliant stocks with Technical Analysis showing the closing price Yesterday is higher than previous closing price and 5-days Moving Average Price with Volume Spike



Chart Guide

Volume Distribution Chart is a statistical interpretation of the current sentiment on each stock in graphical format. The highest bar categorized as >150k is likely to be traded by institutions or super dealers, while the lowest bar categorized as <15k usually represents retail investors. "Buy Up" refers to more buyers snatching up the lots queued at selling price. "Sell Down" refers to sellers selling their shares to the buying queue.



ShareInvestor WebPro > Screener > Market Screener (FA & TA) > select

- Technical Analysis Conditions tab select (ii) Moving Average Below Close (iii) select Volume Spike (iv) select RSI Overbought Price & Other Conditions tab > select (v) Is Shariah Compliant
- > click Add Criteria **B.Conditions**
- Revenue select (more than) type (1) for the past select (1) financial year(s)

 Moving Average Below Close select (MA) type (5) below close price for type (1) days

 Volume Spike Volume type (1) times greater than type (5) days average

 RSI Overbought - RSI type (1) above (99) for (1) days

 Is Shariah Compliant select No

- > click Save Template > Create New Template type (Non-Shariah Hot

- Stocks) > click Create

 > click Save Template as > select Non-Shariah Hot Stocks > click Save

 > click Screen Now (may take a few minutes)

 > Sort By: Select (Vol) Select (Desc)

 > Mouse over stock name > Charts > click Interactive Charts tab or Volume



BUMI ARMADA BERHAD (5210)

Analysis @



ARMADA (5210.MY) 23-Sep-21 4:59PM Today SD 1 day ago > 150k BU II 2 days ago 3 days ago SD Transaction 50 ~ 150k 4 days ago BU SD 15 ~ 50k BU Per SD < 15k BU 1000 1500 2000 2500 Number of Lots (x100 Lots)



GENTING MALAYSIA BERHAD (4715)









GENTING **BERHAD** (3182)





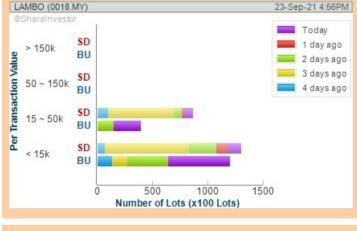




LAMBO GROUP **BERHAD** (0018)



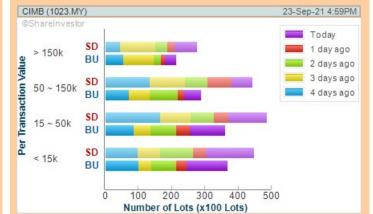






CIMB GROUP HOLDINGS (1023)

Analysis



UP TRENDING STOCKS

Price & Volume Distribution Charts (Over 5 trading days as at Yesterday)

Technical Analysis

Definition

Stocks with Technical Analysis showing Bullish Momentum and Price Uptrend.



Chart Guide

Volume Distribution Chart is a statistical interpretation of the current sentiment on each stock in graphical format. The highest bar categorized as >150k is likely to be traded by institutions or super dealers, while the lowest bar categorized as <15k usually represents retail investors. "Buy Up" refers to more buyers snatching up the lots queued at selling price. "Sell Down" refers to sellers selling their shares to the buying queue.



- Technical Analysis Conditions tab (ii) select Moving Average Below Close (iii) select Average Volume (iv) select Bullish ADX +DI/-DI (v) select ADX Trend Prices & Other Conditions tab: select (vi) Last Done Price

- Technical Analysis Conditions tab (vii) select Moving Average Below Close
- > click Add Criteria

- B. Conditions

 Revenue select (more than) type (1) for the past select (1) financial year(s)

 Moving Average Below Close select (MA) type (20) below close price for type (1) days

 Average Volume type (5) days average volume type (1000) lots

 Last Done Price select (more than) type (0.3)

 Moving Average Below Close select (MA) type (40) below close price for type (1) days

 Bullish ADX ADX type (20) type (1): +DI above -DI

 ADX Trend ADX type (20), type (1) above type (20) for type (1) days

- Sort By: Select (Vol) Select (Desc)
 Mouse over stock name > Charts > click Interactive Charts tab
 or Volume Distribution

click Screen Now (may take a few minutes)

> click Save Template > Create New Template type (Non-Shariah Up-Trending Stocks) > click Create Click Save Template As > select Non-Shariah Up Trending







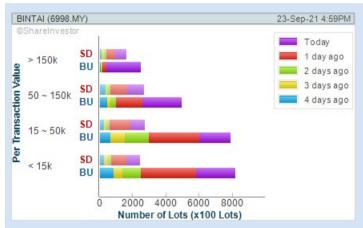
Stocks > click Save



BINTAI KINDEN CORPORATION BERHAD (6998)





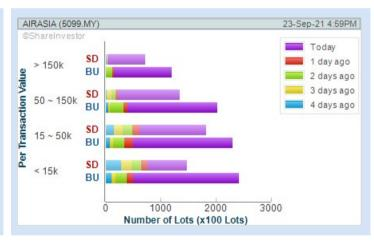




AIRASIA GROUP BERHAD (5099)





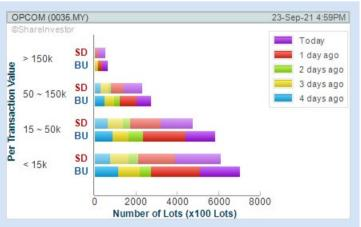


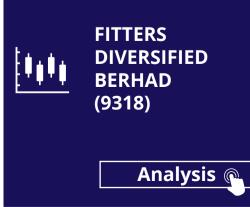


OPCOM HOLDINGS BERHAD (0035)

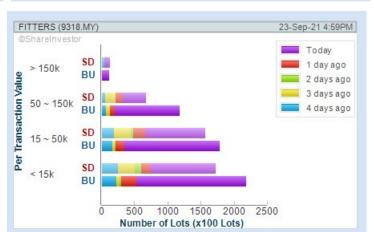
Analysis 🙉











GROWTH STOCKS

Price & Total Shareholder Return (as at Yesterday)

Fundamental Analysis

Definition

A growth company is any company whose business generates significant positive cash flows or earnings which increase at significantly faster rates than the overall economy. A growth company tends to have very profitable reinvestment opportunities for its own retained earnings.



Chart Guide

Total Shareholder Return (TSR) combines share price appreciation and dividends paid to show the total return to the shareholder expressed as a percentage.



ShareInvestor WebPro > Screener > Market Screener (FA & TA) > select BURSA

- Fundamental Analysis Conditions tab > select (i) Free Cash Flow, (ii) Revenue Growth, (iii) Gross Profit (Earnings) Margin, (iv) Quality of Earnings, (v) Total Shareholder Returns,
- Fundamental Analysis Conditions tab >select (vi) Total Shareholder Returns > click Add Criteria

- Free Cash Flow select (more than) type (1) for the past select (1) financial year(s) Revenue Growth select (more than) type (1) for the past select (1) financial year(s) Gross Profit (Earnings) Margin select (more than) type (30) % for the past select (1) financial
- year(s)
 Quality of Earnings select (more than) type (1) for the past select (1) financial year(s)
 Total Shareholder Return select (more than) type (5) % for the past select (3) financial year(s)
 Total Shareholder Return select (more than) type (5) % for the past select (5) financial year(s)

- > click Save Template > Create New Template type (Growth Companies) > click Create > click Save Template as > select Growth Companies > click

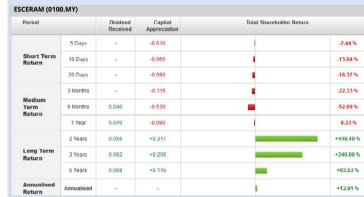
- Save
 Save
 Save
 Sort By: Select (Revenue Growth) Select (Desc)
 Mouse over stock name > Factsheet > looking for Total Shareholder Return



ES **CERAMICS TECHNOLOGY BERHAD** (0100)









INNOPRISE PLANTATIONS BERHAD (6262)





Period		Dividend Received	Capital Appreciation	Total Shareholder Re	eturn
	5 Days		+0.020	1	+1.80 %
Short Term Return	10 Days	0.080	-0.130		-3.97 %
	20 Days	0.080	-0.033	1	+4.04 %
Medium	3 Months	0.100	+0.132	_	+23.25 9
	6 Months	0 100	+0.054	-	+14.31 9
Neturn.	1 Year	0.165	+0 141	_	+30.94 %
	2 Years	0.185	+0.500		+108.73
Long Term Return	3 Years	0.195	+0.403		+82.26 9
	5 Years	0.265	+0 490		+117.97
Annualised Return	Annualised	-		_	+16.86 9



FIAMMA HOLDINGS BERHAD (6939)





Period		Dividend Received	Capital Appreciation	Total Shareholder Return	
	5 Days		-0.025		-3.91 %
Short Term Return	10 Days	0 0 10	-0.050	_	-6.02 %
	20 Days	0.010	+0.040	_	+8.70 %
	3 Months	0.010	+0.035	_	+7.76 9
Modium Term Return	6 Months	0.010	+0 040	_	+8.70 9
	1 Year	0 028	+0.095		+23.65
	2 Years	0.058	+0.130		+38.76
Long Term Return	3 Years	0.080	+0 090		+32.38
	5 Years	0.113	+0 005		+19.34
Annualised Return	Annualised			•	+3.60




WESTPORTS **HOLDINGS BERHAD** (5246)

Analysis @



Period		Dividend Received	Capital Appreciation	Total Shareholder Retu	rn
	5 Days		+0.020	1	+0.46 %
Short Term Return	10 Days		-0.340	_	-7.17 %
	20 Days	-	+0.070		+1.62 %
	3 Months	0.085	+0.170	_	*6.03 %
Medium Term Return	6 Months	0.085	+0.110	-	+4.55 %
	1 Year	0.150	+0.420		+14.32
	2 Years	0.263	+0.260		+12.63
Long Term Return	3 Years	0.394	+0.650		+27.84
	5 Years	0.658			+14.95
Annualised Return	Annualised	-		•	+2.83 %





Period		Dividend Capital Received Appreciation		Total Shareholder Return	
	5 Days		-0.020		-0.44 %
Short Term Return	10 Days	-	-0.050		-1.08 %
	20 Days	-	-0.140	1	-2.90 %
Medium Term Return	3 Months		-0.167	1.	-3.53 %
	6 Months		-0.047		-1.02 %
	1 Year	0.331	+0.521		+21.09 %
	2 Years	0.621	+1.667	()	+79.09 %
Long Term Return	3 Years	0.827	+1.939	le control	+105.53 %
	5 Years	1.172	+2.129		+135.79 %
Annualised Return	Annualised	-			+18.71 %

DIVIDEND STOCKS

Price & Total Shareholder Return (as at Yesterday)

Fundamental Analysis

Definition

A dividend company is any company that pays out regular dividends. It is usually a well-established company with a track record of distributing earnings back to shareholders.

Chart Guide

Total Shareholder Return (TSR) combines share price appreciation and dividends paid to show the total return to the shareholder expressed as a percentage.







ShareInvestor WebPro > Screener > Market Screener (FA & TA) > select

- Fundamental Analysis Conditions tab > select (i) Dividend Yield, (ii) Dividend Payout, (iii) Total Debt To Equity, (iv) Total Shareholder Returns > click Add Criteria
- · Fundamental Analysis Conditions tab >select (v) Total Shareholder Returns
- Dividend Yield select (more than) type (5) % for the past select (1) financial year(s)
 Dividend Payout (Historical) select (more than) type (0.5) times for the past select (1)
- Total Debt To Equity select (less than) type (1) for the past select (1) financial year(s)
 Total Shareholder Return select (more than) type (5) % for the past select (3) financial
- year(s) Total Shareholder Return select (more than) type (5) % for the past select (5) financial
- > click Save Template > Create New Template type (Dividend Companies) > click Create > click Save Template as > select Dividend Companies >

- click Save > click Screen Now (may take a few minutes) > Sort By: Select (Dividend Yield) Select (Desc) > Mouse over stock name > Factsheet > looking for Total Shareholder Return

TALIWORKS CORPORATION BERHAD (8524)	
-------------------------------------	--



Period		Dividend Capital Received Appreciation		Total Shareholder Return	
	5 Days		-0.005		-0.60 %
Short Term Return	10 Days		-0.010	ı	-1.19 %
	20 Days	0.017	-0.010	1	*0.83 %
Medium Term Return	3 Months	0.017	-0.015	ı	+0.24 %
	6 Months	0 033	-0 020		+1.53 %
	1 Year	0.066	-0.005		+7.31 9
	2 Years	0.140	-0.085	_	+6.01 %
Long Term Return	3 Years	0.176	-0.022		+18.08
	5 Years	0.316	-0.064		+28.19
Annualised Return	Annualised	-		_	•5.09 5



ZHULIAN CORPORATION BERHAD (5131)

Analysis @





Period		Dividend Received	Capital Appreciation	Total Shareholder Ret	urn
	5 Days		+0.010		+0.54 %
Short Term Return	10 Days	8	÷		
	20 Days				
Medium Term Return	3 Months	0.030	0.060		-1.05 %
	6 Months	0.060	+0.070		+7.26 %
	1 Year	0.170	+0.537		+53.44
	2 Years	0.310	+0.344		+43.14
Long Term Return	3 Years	0.410	+0.553		+73.68
	5 Years	0.555	+0.593		+90.61
Annualised Return	Annualised			_	+13.77



FIMA CORPORATION BERHAD (3107)





Period		Dividend Received	Capital Appreciation	Total Shareholder Re	turn
	5 Days				
Short Term Return	10 Days		-0.020	1	-1.05 %
	20 Days		-0.050		-2.59 %
Medium Term Return	3 Months	0.075	+0.030	-	*5.60 %
	6 Months	0.075	+0 040	_	+6.25 %
	1 Year	0.125	+0.370		+32.78
	2 Years	0.250	+0.090		+18.99
Long Term Return	3 Years	0.375	+0.020		+21.249
	5 Years	0.600	-0.243		+16.82
Annualised Return	Annualised		-	•	•3.16 %



BURSA MALAYSIA BERHAD (1818)









HARBOUR-LINK GROUP BERHAD (2062)





ARBOUR (20	02.IVI I)				
Period		Dividend Received	Capital Appreciation	Total Shareholder Re	eturn
	5 Days		-0.015	1	-1.49 %
Short Term Return	10 Days	- 1	+0.005		+0.51 %
	20 Days		+0.010	1	+1.02 %
Medium Term Return	3 Months		-0.025	i	-2.45 %
	6 Months		+0 140	_	+16.37 %
	1 Year	0.010	+0.530		+116.139
	2 Years	0.020	+0.350		+57.36 %
Long Term Return	3 Years	0.030	+0.285		+44.37 %
	5 Years	0.065	+0.035		*10.42 %
Annualised Return	Annualised			1	+2.00 %

Long Companies



 ${\it company} > {\it Charts} > {\it click Interactive Charts for Price \& Volume \ Distribution}$

Definition

Top 10 stocks with Technical Analysis plus Pattern Matching by 60 pre-defined indicators by the system showing a higher probability of bullish sentiment on the share price.



ROHAS TECNIC BERHAD (9741)

ROHAS

Price updated at 23 Sep 2021 16:55

0 215	Change: -0.025	Volume: 56,683
Last: 0.315	Change (%): -7.35	Range: 0.315 - 0.345

TA Scanner Results based on historical data up to 23 Sep 2021

Condition	Signal	Explanation
Bollinger Band: Bullish Long Term Volatility Breakout and Trending	Long	Close price above upper bollinger band(33,1). Volume above average volume(50). Average volume(50) is above 300,000.
Bollinger Band: Bullish Lower Bollinger Band Support	Long	Low 1 day ago below lower bollinger band(20,2). Close above close 1 day ago. Average volume(5) is above 100,000.
Bollinger Band: Bullish Short Term Volatility Breakout and Trending	Long	Close price above upper bollinger band(33,1). Volume above average volume(10). Average volume(10) is above 300,000.
Bollinger Band: High Above Upper Bollinger Band	Neutral	1. High above upper bollinger band(20,2). 2. Average volume(5) is above 100,000.
Donchian Channels: High Above Upper Donchian Channels	Long	High crossed above the upper Donchian Channel(14,4)
MACD: Bullish MACD Crossover	Long	1. MACD(12,26) diff line crossed above the MACD(12,26) signal line. 2. MACD Histogram(12,26) is above 0.
Parabolic SAR: Bearish Parabolic SAR Reversal	Neutral	Parabolic SAR 1 day ago above close price 1 day ago for the last 5 days. Parabolic SAR below close price
RSI: Short Term RSI 50 Bullish Crossover	Long	RSI(20) crossed above 50 within the last 1 day and RSI(20) 1 day ago below 50 for the last 5 days. Volume above average volume(125). Average volume(5) is above 100,000.
Volume: Volume Spike	Long	1. Volume is more than 500% above average volume(10). 2. Volume above 200000. 3. Close price above 0.10
Williams %R: Bearish Williams %R	Short	1. Williams %R(26) between 0 and -20. 2. Average volume(5) is above 100,000.



OCK GROUP BERHAD (0172)

Price updated at 23 Sep 2021 16:59

Last: 0.485	Change: -0.025	Volume: 158,384			
Last: 0.465	Change (%): -4.90	Range: 0.485 - 0.525			
TA Scanner Results based on historical data up to 23 Sep 2021					

TA Scanner Results based on historical data up to 23 Sep 2021				
Condition	Signal	Explanation		
Bollinger Band: Bullish Long Term Volatility Breakout and Trending	Long	Close price above upper bollinger band(33,1). Volume above average volume(50). Average volume(50) is above 300,000.		
Bollinger Band: Bullish Short Term Volatility Breakout and Trending	Long	Close price above upper bollinger band(33,1). Volume above average volume(10). Average volume(10) is above 300,000.		
Bollinger Band: High Above Upper Bollinger Band	Neutral	High above upper bollinger band(20,2). Average volume(5) is above 100,000.		
DM: Bullish Directional Movement	Long	-DI(14) crossed below +DI(14)		
Donchian Channels: High Above Upper Donchian Channels	Long	High crossed above the upper Donchian Channel(14,4)		
MACD: Bullish MACD Crossover	Long	MACD(12,26) diff line crossed above the MACD(12,26) signal line. MACD Histogram(12,26) is above 0.		
Parabolic SAR: Bearish Parabolic SAR Reversal	Neutral	Parabolic SAR 1 day ago above close price 1 day ago for the last 5 days. Parabolic SAR below close price		
Volume: Volume Spike	Long	Volume is more than 500% above average volume(10). Volume above 200000. Close price above 0.10.		



SAM ENGINEERING & EQUIPMENT (9822)

SAM

Price undated at 23 Sep 2021 16:59

Thee aparted at 25 Sep 2021 16.55				
Last: 19.500	Change: +2.500	Volume: 18,863		
Last: 19.500	Change (%): +14.71	Range: 16.840 - 19.940		

TA Scanner Results based on historical data up to 23 Sep 2021

A total Medical business of the Lot and th			
Condition	Signal	Explanation	
Bollinger Band: Bullish Long Term Volatility Breakout and Trending	Long	Close price above upper bollinger band(33,1). Volume above average volume(50). Average volume(50) is above 300,000.	
Bollinger Band: Bullish Short Term Volatility Breakout and Trending	Long	Close price above upper bollinger band(33,1). Volume above average volume(10). Average volume(10) is above 300,000.	
Bollinger Band: High Above Upper Bollinger Band	Neutral	High above upper bollinger band(20,2). Average volume(5) is above 100,000.	
Donchian Channels: High Above Upper Donchian Channels	Long	High crossed above the upper Donchian Channel(14,4)	
Price: New 52 Week High	Long	1. Stock reach a new 52 week high. 2. Average volume(30) is above 50000.	
Williams %R: Bearish Williams %R	Short	1. Williams %R(26) between 0 and -20. 2. Average volume(5) is above 100,000.	



CAELY HOLDINGS BHD (7154)

Price updated at 23 Sep 2021 16:59

0 355	Change: -0.010	Volume: 16,223
Last: 0.355	Change (%): -2.74	Range: 0.355 - 0.380

TA Scanner Results based on historical data up to 23 Sep 2021

Condition	Signal	Explanation
Bollinger Band: Bullish Long Term Volatility Breakout and Trending	Long	Close price above upper bollinger band(33,1). Volume above average volume(50). Average volume(50) is above 300,000.
Bollinger Band: Bullish Short Term Volatility Breakout and Trending	Long	Close price above upper bollinger band(33,1). Volume above average volume(10). Average volume(10) is above 300,000.
Bollinger Band: High Above Upper Bollinger Band	Neutral	High above upper bollinger band(20,2). Average volume(5) is above 100,000.
Donchian Channels: High Above Upper Donchian Channels	Long	High crossed above the upper Donchian Channel(14,4)
MACD: Bullish MACD Crossover	Long	MACD(12,26) diff line crossed above the MACD(12,26) signal line. MACD Histogram(12,26) is above 0.
RSI: Short Term RSI 50 Bullish Crossover	Long	RSI(20) crossed above 50 within the last 1 day and RSI(20) 1 day ago below 50 for the last 5 days. Volume above average volume(125). Average volume(5) is above 100,000.



UWC BERHAD (5292)

UWC

Price updated at 23 Sep 2021 16:59

E 020	Change: +0.030	Volume: 22,400
Last: 5.930	Change (%): +0.51	Range: 5.840 - 5.980

TA Scanner Results based on historical data up to 23 Sep 2021

Condition	Signal	Explanation
Bollinger Band: Bullish Long Term Volatility Breakout and Trending	Long	Close price above upper bollinger band(33,1). Volume above average volume(50). Average volume(50) is above 300,000.
Bollinger Band: Bullish Short Term Volatility Breakout and Trending	Long	Close price above upper bollinger band(33,1). Volume above average volume(10). Average volume(10) is above 300,000.
Bollinger Band: High Above Upper Bollinger Band	Neutral	High above upper bollinger band(20,2). Average volume(5) is above 100,000.
Donchian Channels: High Above Upper Donchian Channels	Long	High crossed above the upper Donchian Channel(14,4)
Volume: 10 Days large value Buy Up trade	Long	1. 150K value Buy Up greater than Sell Down by 20% for 10 days. 2. 50K-100K value Buy Up greater than Sell Down by 20% for 10 days. 3. Average volume(10) is above 1000000
Volume: 5 Days large value Buy Up trade	Long	1. 150K value Buy Up greater than Sell Down by 20% for 5 days. 2. 50K-100K value Buy Up greater than Sell Down by 20% for 5 days. 3. Average volume(10) is above 1000000
Williams %R: Bearish Williams %R	Short	1. Williams %R(26) between 0 and -20. 2. Average volume(5) is above 100,000.



PCCS GROUP BHD (6068)

Price updated at 23 Sep 2021 16:37

0 460	Change: -0.010	Volume: 2,147	
Last: 0.460	Change (%): -2.13	Range: 0.455 - 0.465	

TA Scanner Results based on historical data up to 23 Sep 2021

Condition	Signal	Explanation		
Bollinger Band: Bullish Lower Bollinger Band Support	Long	Low 1 day ago below lower bollinger band(20,2). Close above close 1 day ago. Average volume(5) is above 100,000.		
Bollinger Band: Low Below Lower Bollinger Band	Neutral	1. Low below lower bollinger band(20,2). 2. Average volume(5) is above 100,000.		
DM: Bullish Directional Movement	Long	-DI(14) crossed below +DI(14)		
MA: Bullish Price Crossover	Long	Close price crossed above MA(40) within the last 1 day. Previous day close price is below the MA(10) for the last 5 days		
MACD: Bullish MACD Crossover	Long	MACD(12,26) diff line crossed above the MACD(12,26) signal line. MACD Histogram(12,26) is above 0.		
Parabolic SAR: Bearish Parabolic SAR Reversal	Neutral	Parabolic SAR 1 day ago above close price 1 day ago for the last 5 days. Parabolic SAR below close price		
Williams %R: Bearish Williams %R	Short	1. Williams %R(26) between 0 and -20. 2. Average volume(5) is above 100,000.		

Disclaimer: The information on this page is provided as a service to readers. It does not constitute financial advice and/or any investment recommendations. Past performance is not indicative of future results. We assume no liability for damages resulting from or arising out of the use of such information. It would be best if you did your own research to make your personal investment decisions wisely or consult a licenced investment advisor.



IOI CORPORATION BHD (1961)

IOICORP

Price updated at 23 Sep 2021 16:55

Last: 3.770	Change: +0.020	Volume: 25,107	
Last: 3.//U	Change (%): +0.53	Range: 3.720 - 3.800	

TA Scanner Results based on historical data up to 23 Sep 2021

Condition	Condition Signal Explanation				
Condition	Signal	Explanation			
Bollinger Band: Low Below Lower Bollinger Band	Neutral	 Low below lower bollinger band(20,2). Average volume(5) is above 100,000. 			
CCI: Bullish CCI Oversold And Reversing	Long	1. CCI(26) below -100 and CCI(26) 1 day ago decreasing for the last 3 days. 2. CCI(26) above CCI(26) 1 day ago			
Volume: 10 Days large value Buy Up trade	Long	1. 150K value Buy Up greater than Sell Down by 20% for 10 days. 2. 50K-100K value Buy Up greater than Sell Down by 20% for 10 days. 3. Average volume(10) is above 1000000			
Volume: 5 Days large value Buy Up trade	Long	1. 150K value Buy Up greater than Sell Down by 20% for 5 days. 2. 50K-100K value Buy Up greater than Sell Down by 20% for 5 days. 3. Average volume(10) is above 1000000			
Williams %R: Bullish Williams %R	Long	1. Williams %R(26) between -80 and -100. 2. Average volume(5) is above 100,000.			



OPCOM HOLDINGS BHD (0035)

OPCOM

Price updated at 23 Sep 2021 16:59

1 000	Change: -0.110	Volume: 963,509	
Last: 1.000	Change (%): -9.91	Range: 0.985 - 1.280	

Condition	Signal	Explanation
Accumulation Distribution: Bullish Accumulation Distribution	Long	Accumulation distribution increasing for the last 7 days
Bollinger Band: High Above Upper Bollinger Band	Neutral	1. High above upper bollinger band(20,2). 2. Average volume(5) is above 100,000.
Chaikin Volatility: Increasing Chaikin Volatility	Neutral	Chaikin Volatility(10,10) has been increasing for 5 days
Price: Consecutive Days Gains	Long	Close price has been increasing over the last 5 days. Average volume(5) above 100,000.
Price: New 52 Week High	Long	1. Stock reach a new 52 week high. 2. Average volume(30) is above 50000.
RSI: RSI Overbought	Short	1. RSI(20) is above 80. 2. RSI(20) is increasing for the last 3 days. 3. Stock has more than 75 days of historical data.
Volume: 5 Days large value Buy Up trade	Long	1. 150K value Buy Up greater than Sell Down by 20% for 5 days. 2. 50K-100K value Buy Up greater than Sell Down by 20% for 5 days. 3. Average volume(10) is above 1000000



MQ TECHNOLOGY BHD (0070)

MQTECH

Price updated at 23 Sep 2021 16:59

Last: 0.070	Change: -	Volume: 110,682	
Last: 0.070	Change (%): -	Range: 0.065 - 0.070	

Condition	Signal	Explanation
Candlestick: Bullish Engulfing	Long	Bullish: Engulfing
DM: Bullish Directional Movement	Long	-DI(14) crossed below +DI(14)
MA: Bullish Price Crossover	Long	Close price crossed above MA(40) within the last 1 day. Previous day close price is below the MA(10) for the last 5 days
MACD: Bullish MACD Crossover	Long	MACD(12,26) diff line crossed above the MACD(12,26) signal line. MACD Histogram(12,26) is above 0.
Volume: Consecutive Days Of Increasing Average Volume	Long	Average Volume(20) has been increasing over the last 2 weeks. Average volume(20) is above 100000



MUAR BAN LEE GROUP **BERHAD (5152)**

MBL

Price updated at 23 Sep 2021 16:52

0 475	Change: -0.01	Volume: 3,119		
Last: 0.475	Change (%):	-2.06 Range: 0.475 - 0.495		
TA Scanner Results based on historical data up to 23 Sep 2021				
Condition	Signal Explanation			

Condition	Signal	Explanation
Bollinger Band: Bullish Lower Bollinger Band Support	Long	Low 1 day ago below lower bollinger band(20,2). Close above close 1 day ago. Average volume(5) is above 100,000.
Bollinger Band: Low Below Lower Bollinger Band	Neutral	1. Low below lower bollinger band(20,2). 2. Average volume(5) is above 100,000.
MACD: Oversold	Long	MACD Histogram(12,26,9) reached a new 6 month low. MACD Histogram(12,26,9) has been below 0 for the last 3 weeks.
Volume: Consecutive Days Of Increasing Average Volume	Long	Average Volume(20) has been increasing over the last 2 weeks. Average volume(20) is above 100000
Williams %R: Bullish Williams %R	Long	1. Williams %R(26) between -80 and -100. 2. Average volume(5) is above 100,000.

Insider Activity

Sign Up for Inve\$t

Definition

Insider Activity shows the trades made by substantial shareholders or directors of the company. Purchases by the directors and company share buyback may indicate the share price is undervalued and brings confidence to the price trend of the share price.



ShareInvestor WebPro > Fundamental > Insider Trades > click Search tab > Select Bursa > **click Stock name** > scroll up and leave at <Select Counter> Type Date Range for Announcement Date > click Search

		1 - 18 September 2021)	Bought / (Sold)	No. of Shar	es Afte
Effective Change Date Stock Name		Buyer/ Seller Name [Classification]		Trade ['000]	
3 Sep 2021 - 15 Sep 2021	3A	MR TEO KWEE HOCK [SSH]	Total -70	Total 50,121	% Held
9 Sep 2021 - 10 Sep 2021	3A	MR TEO KWEE HOCK [SSH]	71	50,191	10.238
4 Sep 2021 - 15 Sep 2021	ADVPKG	MR PETER LING EE KONG [SSH]	23	1,983	10.374
4 Sep 2021 - 15 Sep 2021	ADVPKG	MR PETER LING EE KONG [DIR/CEO]	23	1,983	10.374
3 Sep 2021 - 13 Sep 2021	AEON	EMPLOYEES PROVIDENT FUND BOARD [SSH]	-134	148,572	10.582
0 Sep 2021 - 10 Sep 2021	AEON	EMPLOYEES PROVIDENT FUND BOARD [SSH]	1,943	148,706	10.592
9 Sep 2021 - 09 Sep 2021	AEON	EMPLOYEES PROVIDENT FUND BOARD [SSH]	1,071	146,763	10.453
5 Sep 2021 - 15 Sep 2021	AEONCR	ABRDN PLC (FORMERLY KNOWN AS STANDARD LIFE ABERDEEN PLC) [SSH]	-1,166	13,648	5.346
5 Sep 2021 - 15 Sep 2021	AEONCR	ABERDEEN ASSET MANAGEMENT PLC [SSH]	-1,166	13,648	5.346
3 Sep 2021 - 13 Sep 2021	AIRPORT	EMPLOYEES PROVIDENT FUND BOARD [SSH]	250	257,571	15.524
4 Sep 2021 - 14 Sep 2021	AIRPORT	KUMPULAN WANG PERSARAAN (DIPERBADANKAN) [SSH]	-149	91,851	5.536
0 Sep 2021 - 10 Sep 2021	AIRPORT	EMPLOYEES PROVIDENT FUND BOARD [SSH]	500	257,321	15.509
3 Sep 2021 - 13 Sep 2021	AIRPORT	KUMPULAN WANG PERSARAAN (DIPERBADANKAN) [SSH]	-167	92,000	5.545
9 Sep 2021 - 09 Sep 2021	AIRPORT	EMPLOYEES PROVIDENT FUND BOARD [SSH]	500	256,821	15.479
8 Sep 2021 - 08 Sep 2021	AIRPORT	EMPLOYEES PROVIDENT FUND BOARD [SSH]	300	256,321	15.449
9 Sep 2021 - 09 Sep 2021	ALLIANZ	EMPLOYEES PROVIDENT FUND BOARD [SSH]	100	11,144	6.278
5 Sep 2021 - 15 Sep 2021	ALSREIT	JOHOR CORPORATION [SSH]		392,053	
5 Sep 2021 - 15 Sep 2021	ALSREIT	JOHOR CORPORATION [SSH]	-12	392,053	
5 Sep 2021 - 15 Sep 2021	ALSREIT	JOHOR CORPORATION [SSH]		392,053	
5 Sep 2021 - 15 Sep 2021	ALSREIT	JOHOR CORPORATION [SSH]		392,053	
5 Sep 2021 - 15 Sep 2021	ALSREIT	JOHOR CORPORATION [SSH]	12	392,053	
5 Sep 2021 - 15 Sep 2021	ALSREIT	WAQAF AN-NUR CORPORATION BERHAD [SSH]	-12	58,213	20.65
3 Sep 2021 - 14 Sep 2021	AME	MR LEE CHAI [SSH]	100	88,222	20.655
3 Sep 2021 - 14 Sep 2021 3 Sep 2021 - 14 Sep 2021	ANCOM	MR LEE CHAI [DIR/CEO] DATO SIEW KA WEI [DIR/CEO]	1,401	88,222 15,049	25.13
4 Sep 2021 - 14 Sep 2021	ANCOM	CHAN THYE SENG [DIR/CEO]	-4,712	2,912	4.863
8 Sep 2021 - 10 Sep 2021	ANCOM	DATO SIEW KA WEI [DIR/CEO]	27	13,647	22.79
0 Sep 2021 - 10 Sep 2021	ANNJOO	DATO'LIM AUN CHUAN [DIR/CEO]	-51	1,505	0.278
4 Sep 2021 - 14 Sep 2021	APM	DATO TAN HENG CHEW [DIR/CEO]	4	103,867	53.131
4 Sep 2021 - 14 Sep 2021	APM	DATO TAN HENG CHEW [SSH]	4	100,265	51.288
0 Sep 2021 - 10 Sep 2021	APM	EMPLOYEES PROVIDENT FUND BOARD [SSH]	26	10,648	5.447
0 Sep 2021 - 10 Sep 2021	APM	DATO TAN HENG CHEW [DIR/CEO]	30	103,863	53.12
0 Sep 2021 - 10 Sep 2021	APM	DATO TAN HENG CHEW [SSH]	30	100,260	51.285
9 Sep 2021 - 09 Sep 2021	APM	EMPLOYEES PROVIDENT FUND BOARD [SSH]	37	10,622	5.433
8 Sep 2021 - 08 Sep 2021	APM	EMPLOYEES PROVIDENT FUND BOARD [SSH]	0.4	10,585	5.414
5 Sep 2021 - 15 Sep 2021	ARANK	MR TAN WAN LAY [DIR/CEO]	2,240	18,704	10.602
5 Sep 2021 - 15 Sep 2021	ARANK	MR TAN WAN LAY [SSH]	2,240	18,704	10.602
5 Sep 2021 - 15 Sep 2021	ARANK	MR GAN CHOON SUN [DIR/CEO]	100	522	0.296
4 Sep 2021 - 14 Sep 2021	ARANK	MR GAN CHOON SUN [DIR/CEO]	100	1,640	19.192
4 Sep 2021 - 14 Sep 2021	ARANK	MR TAN WAN LAY [DIR/CEO]	2,240	1,200	14.043
3 Sep 2021 - 13 Sep 2021	ASTRO	EMPLOYEES PROVIDENT FUND BOARD ("EPF") [SSH]	0.1	360,741	6.918
0 Sep 2021 - 10 Sep 2021	ASTRO	EMPLOYEES PROVIDENT FUND BOARD ("EPF") [SSH]	75	360,741	6.918
9 Sep 2021 - 09 Sep 2021	ASTRO	EMPLOYEES PROVIDENT FUND BOARD ("EPF") [SSH]	500	361,016	6.923
3 Sep 2021 - 13 Sep 2021	AXIATA	EMPLOYEES PROVIDENT FUND BOARD [SSH]	306	1,557,601	16.981
0 Sep 2021 - 10 Sep 2021	AXIATA	EMPLOYEES PROVIDENT FUND BOARD [SSH]	-264	1,557,295	16.977
9 Sep 2021 - 09 Sep 2021	AXIATA	EMPLOYEES PROVIDENT FUND BOARD [SSH]	-314	1,557,559	16.98
8 Sep 2021 - 08 Sep 2021	AXIATA	EMPLOYEES PROVIDENT FUND BOARD [SSH]	-791	1,557,873	16.984
0 Sep 2021 - 10 Sep 2021	AXREIT	EMPLOYEES PROVIDENT FUND BOARD [SSH]	67	222,911	15.41
9 Sep 2021 - 09 Sep 2021	AXREIT	EMPLOYEES PROVIDENT FUND BOARD [SSH]	243	222,844	15.40
8 Sep 2021 - 08 Sep 2021	AXREIT	EMPLOYEES PROVIDENT FUND BOARD [SSH]	125	222,601	15.38
5 Sep 2021 - 15 Sep 2021 5 Sep 2021 - 15 Sep 2021	BAHVEST	DATUK LO FUI MING [SSH]	500	189,446	15.37
3 Sep 2021 - 15 Sep 2021 3 Sep 2021 - 13 Sep 2021	BAHVEST	DATUK LO FUI MING [DIR/CEO] DATUK LO FUI MING [SSH]	500	189,446 188,446	15.37 15.25
3 Sep 2021 - 13 Sep 2021 3 Sep 2021 - 13 Sep 2021	BAHVEST	DATUK LO FUI MING [DIR/CEO]	500	188,446	15.25
Sep 2021 - 13 Sep 2021	BAHVEST	DATUK LO FUI MING [DIR/CEO]	500	187,946	15.29
O Sep 2021 - 10 Sep 2021	BAHVEST	DATUK LO FUI MING [SIR/CEO]	500	187,946	15.25
5 Sep 2021 - 15 Sep 2021	BAUTO	ABERDEEN ASSET MANAGEMENT PLC [SSH]	-5,860	63,204	5.442
5 Sep 2021 - 15 Sep 2021	BAUTO	ABRON PLC (FORMERLY KNOWN AS STANDARD LIFE ABERDEEN PLC) [SSH]	-5,860	63,204	5.442
5 Sep 2021 - 15 Sep 2021	BAUTO	ABERDEEN STANDARD INVESTMENTS (MALAYSIA) SDN BHD [SSH]	-5,860	62,103	5.347
5 Sep 2021 - 15 Sep 2021	BAUTO	KUMPULAN WANG PERSARAAN (DIPERBADANKAN) [SSH]	18	58,092	5.002
5 Sep 2021 - 15 Sep 2021	BAUTO	KUMPULAN WANG PERSARAAN (DIPERBADANKAN) [SSH]	-18	58,075	5
4 Sep 2021 - 14 Sep 2021	BAUTO	PRUDENTIAL PLC [SSH]	-26	59,998	5.166
3 Sep 2021 - 13 Sep 2021	BAUTO	EMPLOYEES PROVIDENT FUND BOARD [SSH]	-81	228,208	19.64
4 Sep 2021 - 14 Sep 2021	BAUTO	KUMPULAN WANG PERSARAAN (DIPERBADANKAN) [SSH]	-114		
0 Sep 2021 - 10 Sep 2021	BAUTO	EMPLOYEES PROVIDENT FUND BOARD [SSH]	-125	228,289	19.65
3 Sep 2021 - 13 Sep 2021	BAUTO	KUMPULAN WANG PERSARAAN (DIPERBADANKAN) [SSH]	46	58,127	5.005
9 Sep 2021 - 09 Sep 2021	BAUTO	EMPLOYEES PROVIDENT FUND BOARD [SSH]	-120	228,414	19.66
0 Sep 2021 - 10 Sep 2021	BAUTO	KUMPULAN WANG PERSARAAN (DIPERBADANKAN) [SSH]	-83	58,080	5.001
3 Sep 2021 - 13 Sep 2021	BIMB	EMPLOYEES PROVIDENT FUND BOARD [SSH]	-500	272,665	13.13
0 Sep 2021 - 10 Sep 2021	BIMB	EMPLOYEES PROVIDENT FUND BOARD [SSH]	-6	273,165	13.15
9 Sep 2021 - 09 Sep 2021	BIMB	EMPLOYEES PROVIDENT FUND BOARD [SSH]	-300	273,170	13.15
6 Sep 2021 - 06 Sep 2021	BIOHLDG	DATO' NORHALIM BIN YUNUS [DIR/CEO]	1,000	1,000	0.084
					49.57
9 Sep 2021 - 09 Sep 2021	BJCORP	TAN SRI DATO' SERI VINCENT TAN CHEE YIOUN [DIR/CEO]	1,500	2,548,919	49.57
9 Sep 2021 - 09 Sep 2021 9 Sep 2021 - 09 Sep 2021	BJCORP	TAN SRI DATO' SERI VINCENT TAN CHEE YIOUN [DIR/CEO] TAN SRI DATO' SERI VINCENT TAN CHEE YIOUN [SSH]	1,500	2,548,919	49.28

Note Profess Profess	Notice Period is 12 Se	ntember 202	1 - 18 Sentember 2021)			
Per	Notice Period is 12 Se	ptember 202	1-10 September 2021)	Bought	ught No. of Shares Af	
1959 (1959) 2017 1969 (2017) 1869 (2017) 1969 (2017) 1869 (201	Effective Change Date	Stock Name	Buyer/ Seller Name [Classification]	/ (Sold) ['000]		
Description Security 1 Mer Security Security 1 Mer Security				Total	Total	% Held
1969 (2019) 1869 (2019) RETRIER MARKESSMART SCHALLENGE (2019) 41 (2019) 45 (2019) 40 (2019)<		-			-	
1949 001 13 (1940) 201 CONTRIBUTION OF MICHAEL MERICAL PROPRIES OF A 101 15 (2) 25 (2)		-			183,183	39.408
1989 DEG 11 45 DEG 2011 SECOPE SIGN ADMINISTRATION (PS) 1.72 3.5 3.6 1986 DEG 2011 15 DEG 2011 1870 OF AL MANCER SIRRADOR (PS) 1.00 1.07 2.0 7.0 1.00					147,489	2.043
1959 (2011-15-16-202) 1871 (2011) MARPOLAN MONGRESSAMON (DIPERALANMONISS) 1-00.0 1970 7.07 11-5-16-2021-15-16-2021 1871 (2011) MARPOLAN MONGRESSAMON (DIPERALANMONISS) 1-14 12.79 15.70 11-5-16-2021-15-16-2021 1871 (2011) MARPOLAN MONGRESSAMON (DIPERALANMONISS) 1-14 12.70 15.70 11-5-2021-15-16-2021 1871 (2011) MARPOLAN MONGRESSAMON (DIPERALANMONISS) 1-16 13.70 15.70 11-5-2021-15-16-2021 CRETTAL MONGRAS COMMUNICATION (DIPERAL MONGRESSAMON) 1-16 10.70 15.70 11-5-20-2021-15-20-202 CRETTAL MONGRESSAMON (DIPERAL MONGRESSAMON) 1-16 17.00 15.70 <td></td> <td></td> <td></td> <td></td> <td>-</td> <td></td>					-	
159-2021-13-99-2021 BTOTO NOMEROA WARDERSONAL DIPERSONANDISTORY 3.214 13.22 25.22 158-2021-13-99-2021 18TDO NOMEROA WARDERSONAL DIPERSONANDISTORY -14 13.22 25.20 158-2021-13-99-2021 CALY NOMEROA READ READ MARTERSONAL DIPERSONANDISTORY -27 42.22 3.24 158-2021-13-99-2021 CHERT MORT WARD COLLANDISTORY -270 42.02 3.24 158-2021-13-99-2021 CHERT MORT WARD COLLANDISTORY -270 10.02 15.02 45.02 158-2021-13-99-2021 CHERT MORT WARD COLLANDISTORY 10 10.02 15.02 45.02 158-2021-13-99-2021 CHERT TARS SEE BAND TOWN GETER MAY PROPECTY 10 10 15.02 45.02 158-2021-13-99-2021 CHERT TARS SEE BAND TOWN GETER MAY PROPECTY 10 10 15.02 45.02 158-2021-13-99-2021 CHERT TARS SEE BAND TOWN GETER MAY PROPECTY 10 15.02 45.02 45.02 158-2021-13-99-2021 CHERT TARS SEE BAND TOWN GETER MAY PROPECTY 10 45.02	10 Sep 2021 - 13 Sep 2021	BSLCORP	BCM ALLIANCE BERHAD [SSH]	1,272	9,535	9.867
1949 (1959) 2011 15 (1950) 201 RETAILO MARIPHA MANOR PESSADAN (DIPERBADANOS) (SP) 1.44 18.70 2.50 <	15 Sep 2021 - 15 Sep 2021		KUMPULAN WANG PERSARAAN (DIPERBADANKAN) [SSH]		149,739	
1989 (1989) 2011 198 (2012) CARLY (1989) 2013 198 (2012) CARLY (2014)						
1459 2017 1569 2021 2022						
MASS DESIGNATION OF SERVED CARES NO ACCESSMENT MICROSPHICAL STATES CARES NO ACCESSMENT CARES NO ACCESSMENT <t< td=""><td></td><td></td><td></td><td></td><td></td><td></td></t<>						
0899 02011 5589 22011					-	
1589 2007 11 55 992 2011 CHIRD ANS DELE MAN DORG DELE MAY PREYINGED 101 15 15 15 15 15 15 15 15 15 15 15 15 15	08 Sep 2021 - 08 Sep 2021	СНЕЕТАН	XOX (HONG KONG) LIMITED [SSH]	67,600	101,400	29.427
1689 p. 2011 1 5 6 p. 2021 1 5 c. 0 mll. ANN SELES MAY DONG DE LES MAY PROPERCY DI 10 1 7 5 22 ml. 2023 1 5 c. 0						
1459p.2011 1459p.2011 16180						
1459-2021-1459-2021 GHERE TASS BLEEN TONG BLEEN TYPE (PIDECE) 19.00 17.007 18.00 17.007 18.00 17.007 18.00 17.007 18.00 17.007 18.00 17.007 18.00 17.007 18.00 17.007 18.00 17.007 18.00 17.007 18.00 17.007 18.00 17.007 18.00 17.007 18.00 17.007 18.00 17.007 18.00 18.00 17.007 18.00 18.00 17.007 18.00 18.00 17.007 18.00 18.00 17.007 18.00 18.00 17.007 18.00 18.00 17.007 18.00 18.						
1959 2011 3 199 2021 1 6868 1 TAM SHILERM TONG ØLERM NYEW(DRI) 20 73597 00 652 13 5 89 2021 1 5 199 2021 1 CHRIGH TAM SHILERM TONG ØLERM NYEW (DRICT) 15 774,007 652 10 5 99 2021 1 0 5 199 2021 1 CHRIGH TAM SHILERM TONG ØLER MIY YEW (DRICT) 15 794,007 651 13 5 99 2021 1 3 599 2021 1 OHNINN DATUS SELERM TONG ØLER MIY YEW (DRICT) 15 40250 575 13 5 99 2021 1 3 599 2021 1 OHNINN DATUS SELERM TONG ØLER MIY YEW (DRICT) 1 40250 575 13 5 99 2021 1 3 599 2021 1 OHNINN MACCHAM LANG ONDO (DISS) 1 515,108 31,304 31,504						
1959 (2017) 1959-2021 (1959-2021) 6888 (1959-2014 (1959-2021) 7,948 (1959-2021) 7,948 (1959-2021) 7,948 (1959-2021) 7,948 (1959-2021) 7,948 (1959-2021) 7,948 (1959-2021) 7,948 (1959-2021) 7,948 (1959-2021) 7,948 (1959-2021) 7,948 (1959-2021) 7,948 (1959-2021) 7,948 (1959-2021) 8,948 (1959-2022) 8,948 (1959-2022) 8,948 (1959-2022) 8,					-	
0.58pp.2021-105spp.2021 CHRHIN TAMSRILEE KANTONGO BERM YRVEDROEG) 15 97,946 40,255 57,75 1.38pp.2021-13 Sapp.2021 CHRHIN AUTAK SERI CHAU BRNOTEKIP (DRUCCI) 1 40,255 57,85 1.38pp.2021-13 Sapp.2021 CHRHIN MCHAUL MWCHOON (DRUCCI) 1 51,818 37,44 1.38pp.2021-13 Sapp.2021 CHRHIN MCHAUL MWCHOON (DRUCCI) 1 51,818 37,44 1.38pp.2021-13 Sapp.2021 CMB MCHAUL MWCHOON (DRUCCI) 1 1,590 1,517 4 1.48pp.2021-14 Sapp.2021 CMB MCHOCTES PROVIDENT RUND BOARD (SS4) 1,600 1,530,02 12,50 0.58pp.2021-05 Sapp.2021 CMB MCHOCTES PROVIDENT RUND BOARD (SS4) 1,600 1,530,02 1,50 0.58pp.2021-10 Sapp.2021 CMGR MCHAUCTES PROVIDENT RUND BOARD (SS4) 1,600 1,500 1,50 0.58pp.2021-10 Sapp.2021 CMGR MCHAUCTES PROVIDENT RUND BOARD (SS4) 1,600 1,600 1,600 1,600 1,600 1,600 1,600 1,600 1,600 1,600 1,600 1,600						
19.58/2021/13.58/p.2021 CENNEN DATUS SERI CHAU SERI CHAU DENOT ENER/ PISAPI 19.09 49.295 37.29 13.58/p.2021/13.58/p.2021 CHINNIN DATUS SERI CHAU DENOT ENER/ PISAPI 1.09 35.61.88 37.44 13.58/p.2021/13.58/p.2021 CHINNIN MICHAUL HAW CHOON (SIGH) 1.95 35.61.88 37.61 13.59/p.2021/13.58/p.2021 CMB MANDOTES PROVIDENT FUND BOADD (SIGH) 1.97 43.347 1.51 14.59/p.2021/10.58/p.2021 CMB EMPLOTES PROVIDENT FUND BOADD (SIGH) 1.00 1.50.00 1.51.00 1.51 1.51.00 1.51.	10 Sep 2021 - 10 Sep 2021	СННВ	TAN SRI LEE KIM TIONG @ LEE KIM YEW [SSH]	15	179,487	65.613
1958 2021-1359 2021 CHINNIN				15	-	
13 Spg 2021 - 13 Spg 2021 CHINNIN MIC CIRCUL MAN CHOON (DIRECTO) CHINNIN CHI						
19.5 (2021-13 spp. 2021) CMRN (MICHAU HAW CHOON (SSH) 4,50 51,50 51,73 6,73 6 1,50 6,73 6 1,50 6,10 6,10 6,10 6,10 6,10 6 1,50 6,10 6,10 6,10 6 1,50 6,10 6 1,50 6 1,50 6 1,50 6 1,50 <td< td=""><td></td><td></td><td></td><td></td><td></td><td></td></td<>						
19.589, 2021-13.899, 2021 CMB						
March Marc				-1.596		
10 Sep 2021 - 10 Sep 2021 CMB EMPLOYEES PROVIDENT FUND BOARD [SSH] 4,940 1,519,122 15.19 10 Sep 2021 - 10 Sep 2021 CMB EMPLOYEES PROVIDENT FUND BOARD [SSH] 1,000 1,510,002 15.28 10 Sep 2021 - 10 Sep 2021 CMS EMPLOYEES PROVIDENT FUND BOARD [SSH] 1,000 1,500 2.70 11 Sep 2021 - 10 Sep 2021 CMSA EMPLOYEES PROVIDENT FUND BOARD [SSH] 1,000 1,000 1,000 10 Sep 2021 - 10 Sep 2021 CMSA VALTENOUS HAMSULBHARS BIN TENKIL AZMAN SHAH [DIRPCEO] 2,006 2,006 3,016 10 Sep 2021 - 10 Sep 2021 CMSA DATUL KERNIL SHAMSULBHARS BIN TENKIL AZMAN SHAH [DIRPCEO] 2,000 2,006 3,066 14 Sep 2021 - 14 Sep 2021 CUSCAPI DATUL KERNIL SHAMSULBHARS BIN TENKIL AZMAN SHAH [DIRPCEO] 88 21,0985 2,056 14 Sep 2021 - 14 Sep 2021 CUSCAPI DATUL KERNIL SHAMSULBHARS BIN TENKIL AZMAN SHAH [DIRPCEO] 88 21,0985 2,056 14 Sep 2021 - 14 Sep 2021 CUSCAPI DATUL KERNIL SHAMSULBHARS BEN TENKIL AZMAN SHAMSULBHARS BIN TENKIL AZMAN SHAMSULBHARS BEN T						
08 Sep 2021-08 Sep 2021 CMB EMPLOYEES PROVIDENT FUND BOARD [SSH] -1,060 1512,082 1511 10 Sep 2021-10 Sep 2021 CMSA METHORES PROVIDENT FUND BOARD [SSH] -1,000 -1 -1 10 Sep 2021-10 Sep 2021 CNASA METHORES PROVIDENT FUND BOARD [SSH] 9,000 -1 -1 10 Sep 2021-10 Sep 2021 CNASA DATUS EST TAN CHOON HWA [DIDICO] 9,000 1,000 1,000 11 Sep 2021-13 Sep 2021 CNASA DATUS EST TAN CHOON HWA [DIDICO] 2,000 2,000 1,000 1,500 14 Sep 2021-14 Sep 2021 CUSCAPI DATUS EST ALA PANNEER SELVAM [SSH] 88 210,985 2,554 14 Sep 2021-14 Sep 2021 CMG MELEE ENS SHENG [DIDICCO] 2,800 3,800 0,301 15 Sep 2021-15 Sep 2021 OND MELEE ENS SHENG [DIDICCO] 2,900 3,900 3,000 0,001 15 Sep 2021-15 Sep 2021 OND MELEE ENS SHENG [DIDICCO] 2,900 3,000 3,000 3,000 3,000 3,000 3,000 3,000 3,000 3,000 3,000 3,000						
10 Sep 2021-10 Sep 2021	09 Sep 2021 - 09 Sep 2021	CIMB	EMPLOYEES PROVIDENT FUND BOARD [SSH]	18,000	1,530,082	15.28
10 Sep 2021 - 10 Sep 2021	08 Sep 2021 - 08 Sep 2021	CIMB	EMPLOYEES PROVIDENT FUND BOARD [SSH]	-3,166	1,512,082	15.1
10 Sep 2021 - 10 Sep 2021	10 Sep 2021 - 10 Sep 2021	CMSB	EMPLOYEES PROVIDENT FUND BOARD [SSH]	-1,800		
10 10 10 10 10 10 10 10						
17 Sep 2021 - 17 Sep 2021 COMFORT DATO LAU ENG GUANG [DIRUCEO] CUSCAPI DATUK JAVALUMAR AL PANNEER SELVAM [SH] CUSCAPI CUSCAPI DATUK JAVALUMAR AL PANNEER SELVAM [DIRUCEO] S38 210,985 24,554 24,562				-	4.000	2.646
14 Sep 2021 - 14 Sep 2021 CUSCAPI						
14 Sep 2021 - 14 Sep 2021 CUSCAPI DATUK JAYAKUMAR AJE PANNEER SELVAM [DIRYCEO] 83 21 9,485 15,065 14 Sep 2021 - 14 Sep 2021 CUSCAPI ULTIMATE QUALITY SUCCESS DAI BHO [ISH] 838 13 9,485 15,065 14 Sep 2021 - 14 Sep 2021 CUSCAPI ULTIMATE QUALITY SUCCESS DAI BHO [ISH] 838 13 9,485 15,065 14 Sep 2021 - 14 Sep 2021 DABOCI MR LEE ENG SHENG [DIRYCEO] 2-20 3,983 0,332 15 Sep 2021 - 15 Sep 2021 DABOCI THITE FOR APOLLO ASIA FUND LIMITED [SSH] 524 31,233 9,44 15 Sep 2021 - 15 Sep 2021 DABOCI SAMARANG ULTIS - SAMARANA SANA PROSPERTY [SSH] 121 16,680 5,095 14 Sep 2021 - 15 Sep 2021 DABOCI SAMARANG ULTIS - SAMARANG ASIA PROSPERTY [SSH] 8,837 211,425 64,582 14 Sep 2021 - 15 Sep 2021 DABOCI SCIENTEK BERHAD [SSH] 8,837 211,425 64,582 14 Sep 2021 - 15 Sep 2021 DABOCI SCIENTEK BERHAD [SSH] 8,837 211,425 64,582 14 Sep 2021 - 15 Sep 2021 DABOCI SCIENTEK HOLDINGS SON BERHAD [SSH] 8,837 211,425 64,582 15 Sep 2021 - 15 Sep 2021 DATARPP TAN SRI MUHAMMAD INAML OPAT BIN ABDULLAH [SSH] 8,837 211,425 64,582 15 Sep 2021 - 15 Sep 2021 DATARPP TAN SRI MUHAMMAD INAML OPAT BIN ABDULLAH [SSH] 6,000 281,855 42,02 15 Sep 2021 - 15 Sep 2021 DATARPP WARDAH COMMUNICATION SON BHD [SSH] 6,000 281,855 42,02 15 Sep 2021 - 15 Sep 2021 DATARPP WIDAD BUSINESS GROUP SON BHD [SSH] 1,300 27,555 42,01 15 Sep 2021 - 13 Sep 2021 DATARPP TAN SRI MUHAMMAD INKAL OPAT BIN ABDULLAH [SSH] 1,300 27,555 42,01 15 Sep 2021 - 13 Sep 2021 DATARPP WIDAD BUSINESS GROUP SON BHD [SSH] 1,300 27,555 42,01 15 Sep 2021 - 13 Sep 2021 DATARPP WARDAH COMMUNICATION SON BHD [SSH] 1,300 27,555 42,01 15 Sep 2021 - 13 Sep 2021 DATARPP WIDAD BUSINESS GROUP SON BHD [SSH] 1,300 2,3					-	
14 Sep 2021 - 14 Sep 2021 CWG MR LEE ENG SHENG [DIR/CEO] 80 80 0.064 14 Sep 2021 - 14 Sep 2021 DAGO MR GOH NAN YANG [DIR/CEO] 280 3,883 0,332 15 Sep 2021 - 15 Sep 2021 DAIBOCI TITT'C FOR APOLLO ASIA FUND LIMITED [SSH] 21 16,680 5,095 14 Sep 2021 - 15 Sep 2021 DAIBOCI SAMARANG LOTIS - SAMARANG ASIAN PROSPERITY [SSH] 121 16,680 3,095 14 Sep 2021 - 15 Sep 2021 DAIBOCI SENTEX BERHAD [SSH] 8,837 211,425 64,582 14 Sep 2021 - 15 Sep 2021 DAIBOCI MILM PENG CHEONG [SSH] 8,837 211,425 64,582 14 Sep 2021 - 15 Sep 2021 DAIBOCI SCIENTEX HOLDINGS SON BERHAD [SSH] 8,837 211,425 64,582 14 Sep 2021 - 15 Sep 2021 DATARRE TAN SER MUHAMAMAD INMAL OPAT BIN ABDULLAH [SSH] 6,000 281,555 42,02 15 Sep 2021 - 15 Sep 2021 DATARRE MICAD BUSINESS GROUP SON BHID [SSH] 6,000 281,555 42,02 15 Sep 2021 - 13 Sep 2021 DATARRE MICAD BUSINESS GROUP SON BHID [SSH] 13,000 287,555						
14 Sep 2021 14 Sep 2021 D80	14 Sep 2021 - 14 Sep 2021	CUSCAPI	ULTIMATE QUALITY SUCCESS SDN. BHD. [SSH]	838	129,453	15.065
15 Sep 2021 - 15 Sep 2021 DAIBOCI TNTC FOR APOLLO ASIA FUND LIMITED [SSH] 524 31,233 9,54 15 Sep 2021 - 15 Sep 2021 DAIBOCI SAMARANG CUTS - SAMARANG ASIAN PROSPERITY [SSH] 121 16,680 5,095 14 Sep 2021 - 15 Sep 2021 DAIBOCI SCIENTEX BERHAD [SSH] 8,837 211,425 64,582 14 Sep 2021 - 15 Sep 2021 DAIBOCI SCIENTEX HOLDINGS SDN BERHAD [SSH] 8,837 211,425 64,582 14 Sep 2021 - 15 Sep 2021 DAIBOCI SCIENTEX HOLDINGS SDN BERHAD [SSH] 8,837 211,425 64,582 15 Sep 2021 - 15 Sep 2021 DATAPRP TAN SIR MUHAMMAD IKMAL OPAT BIN ABDULLAH [SSH] 6,000 281,555 42,00 15 Sep 2021 - 15 Sep 2021 DATAPRP WIDAD BUSINESS GROUP SDN BHD [SSH] -6,000 281,555 42,00 15 Sep 2021 - 13 Sep 2021 DATAPRP WIDAD BUSINESS GROUP SDN BHD [SSH] -13,000 287,555 42,91 09 Sep 2021 - 13 Sep 2021 DATAPRP WIDAD BUSINESS GROUP SDN BHD [SSH] -13,000 287,555 42,91 15 Sep 2021 - 13 Sep 2021 DATAPRP WARDAH COMMUNICATION SSH BHD [SSH]	14 Sep 2021 - 14 Sep 2021	CWG	MR LEE ENG SHENG [DIR/CEO]	80	80	0.064
15 Sep 2021 - 15 Sep 2021 DAIBOCI SAMARANG UCITS - SAMARANG ASIAN PROSPERITY [SSH] 121 16,680 5,095 14 Sep 2021 - 15 Sep 2021 DAIBOCI SCIENTEX BERHAD [SSH] 8,837 211,425 64,582 14 Sep 2021 - 15 Sep 2021 DAIBOCI SCIENTEX HOLDINGS SDN BERHAD [SSH] 8,837 211,425 64,582 14 Sep 2021 - 15 Sep 2021 DAIBOCI SCIENTEX HOLDINGS SDN BERHAD [SSH] 8,837 211,425 64,582 14 Sep 2021 - 15 Sep 2021 DATARPP TAN SRI MUHAMMAD IKMAL OPAT BIN ABDULLAH [SSH] -6,000 281,555 42,02 15 Sep 2021 - 15 Sep 2021 DATARPP WARDAH COMMUNICATION SDN BHD [SSH] -6,000 281,555 42,02 15 Sep 2021 - 13 Sep 2021 DATARPP WIDAD BUSINESS GROUP SDN BHD [SSH] -13,000 287,555 42,01 10 Sep 2021 - 13 Sep 2021 DATARPP WIDAD BUSINESS GROUP SDN BHD [SSH] -13,000 287,555 42,01 15 Sep 2021 - 13 Sep 2021 DATARPP WIDAD BUSINESS GROUP SDN BHD [SSH] -13,000 287,555 42,91 15 Sep 2021 - 13 Sep 2021 DATARPP WIDAD BUSINESS GROUP SDN BHD [SSH]					3,983	
14 Sep 2021 - 15 Sep 2021 OAIBOCI SCIENTEX BERHAD [SSH] 8.837 211,425 64.582 14 Sep 2021 - 15 Sep 2021 OAIBOCI MR LIM PENG CHEONG [SSH] 8.837 211,425 64.582 14 Sep 2021 - 15 Sep 2021 OAIBOCI SCIENTEX HOLDINGS SDN BERHAD [SSH] 8.837 211,425 64.582 14 Sep 2021 - 15 Sep 2021 OATBORI SCIENTEX HOLDINGS SDN BERHAD [SSH] 8.837 211,425 64.582 15 Sep 2021 - 15 Sep 2021 OATAPRP TAN SRI MUHAMMAD IKMAL OPAT BIN ABDULLAH [SSH] -6,000 281,555 42.02 15 Sep 2021 - 15 Sep 2021 OATAPRP WARDAH COMMUNICATION SDN BHD [SSH] -6,000 281,555 42.02 15 Sep 2021 - 15 Sep 2021 OATAPRP WIDAD BUSINESS GROUP SDN BHD [SSH] -13,000 287,555 42.96 09 Sep 2021 - 13 Sep 2021 OATAPRP WIDAD BUSINESS GROUP SDN BHD [SSH] -13,000 287,555 42.91 15 Sep 2021 - 15 Sep 2021 OATAPRP WIDAD BUSINESS GROUP SDN BHD [SSH] -13,000 287,555 42.91 15 Sep 2021 - 15 Sep 2021 OATAPRP WIDAD BUSINESS GROUP SDN BHD [SSH] -13,000		-			-	
14 Sep 2021 - 15 Sep 2021 DAIBOCI MR LIM PENG CHEONG [SSH] 8,837 211,425 64.582 14 Sep 2021 - 15 Sep 2021 DAIBOCI SCIENTEX HOLDINGS SDN BERHAD [SSH] 8,837 211,425 64.582 14 Sep 2021 - 15 Sep 2021 DATARRR TAN SRI MUHAMMAD IKMAL OPAT BIN ABDULLAH [SSH] 6,000 281,855 42.06 15 Sep 2021 - 15 Sep 2021 DATARRR WARDAH COMMUNICATION SDN BHD [SSH] 6,000 281,855 42.02 15 Sep 2021 - 13 Sep 2021 DATARRR WINDAD BUSINESS GROUP SDN BHD [SSH] -6,000 281,855 42.02 09 Sep 2021 - 13 Sep 2021 DATARRR TAN SRI MUHAMMAD IKMAL OPAT BIN ABDULLAH [SSH] -13,000 287,555 42.91 09 Sep 2021 - 13 Sep 2021 DATARRR WARDAH COMMUNICATION SDN BHD [SSH] -13,000 287,555 42.91 09 Sep 2021 - 13 Sep 2021 DATARRR WARDAH COMMUNICATION SDN BHD [SSH] -13,000 287,555 42.91 15 Sep 2021 - 13 Sep 2021 DATARRR WARDAH COMMUNICATION SDN BHD [SSH] -13,000 287,555 42.91 15 Sep 2021 - 13 Sep 2021 DBHD MILLAN SHAM SHAM SHAM SHAM SHAM SHAM SHAM						
14 Sep 2021 - 15 Sep 2021 DAIBOCI SCIENTEX HOLDINGS SON BERHAD [SSH] 8,837 21,425 64,582 14 Sep 2021 - 15 Sep 2021 DAIBOCI SCIENTEX HOLDINGS SON BERHAD [SSH] 8,837 211,425 64,582 15 Sep 2021 - 15 Sep 2021 DATARRP TAN SRI MUHAMMAD IKMAL OPAT BIN ABDULLAH [SSH] -6,000 281,555 42,06 15 Sep 2021 - 15 Sep 2021 DATARRP WARDAH COMMUNICATION SON BHD [SSH] -6,000 281,555 42,02 15 Sep 2021 - 15 Sep 2021 DATARRP WARDAH COMMUNICATION SON BHD [SSH] -6,000 281,555 42,02 09 Sep 2021 - 13 Sep 2021 DATARRP TAN SRI MUHAMMAD IKMAL OPAT BIN ABDULLAH [SSH] -13,000 287,555 42,96 09 Sep 2021 - 13 Sep 2021 DATARRP WIDAD BUSINESS GROUP SDN BHD [SSH] -13,000 287,555 42,91 15 Sep 2021 - 13 Sep 2021 DATARRP WARDAH COMMUNICATION SDN BHD [SSH] -13,000 287,555 42,91 15 Sep 2021 - 15 Sep 2021 DBHD SIDORA BERHAD [SSH] -13,000 287,555 42,91 15 Sep 2021 - 15 Sep 2021 DBHD SIDORA BERHAD [SSH] 157,817						
14 Sep 2021 - 15 Sep 2021 DAIBOCI SCIENTEX HOLDINGS SDN BERHAD [SSH] 8,837 211,425 64582 15 Sep 2021 - 15 Sep 2021 DATARPP TAN SRI MUHAMMAD IKMAL OPAT BIN ABDULLAH [SSH] -6,000 281,855 42,06 15 Sep 2021 - 15 Sep 2021 DATARPP WARDAH COMMUNICATION SDN BHD [SSH] -6,000 281,555 42,02 15 Sep 2021 - 15 Sep 2021 DATARPP WINDAD BUSINESS GROUP SDN BHD [SSH] -6,000 281,555 42,96 09 Sep 2021 - 13 Sep 2021 DATARPP TAN SRI MUHAMMAD IKMAL OPAT BIN ABDULLAH [SSH] -13,000 287,555 42,91 09 Sep 2021 - 13 Sep 2021 DATARPP WIDAD BUSINESS GROUP SDN BHD [SSH] -13,000 287,555 42,91 15 Sep 2021 - 13 Sep 2021 DATARPP WARDAH COMMUNICATION SDN BHD [SSH] -13,000 287,555 42,91 15 Sep 2021 - 15 Sep 2021 DBHD KULIM (MALYSIA) BERHAD [SSH] -13,000 287,555 42,91 15 Sep 2021 - 15 Sep 2021 DBHD JOHOR CORPORATION [SSH] 157,817 217,811 63,378 14 Sep 2021 - 15 Sep 2021 DBHD JOHOR CORPORATION [SSH] 157,817 <td></td> <td></td> <td></td> <td></td> <td></td> <td></td>						
15 Sep 2021 - 15 Sep 2021 DATAPRP WARDAH COMMUNICATION SDN BHD [SSH] -6,000 281,555 42.02 15 Sep 2021 - 15 Sep 2021 DATAPRP WIDAD BUSINESS GROUP SDN BHD [SSH] -6,000 281,555 42.02 09 Sep 2021 - 13 Sep 2021 DATAPRP TAN SRI MUHAMMAD IKMAL OPAT BIN ABDULLAH [SSH] -13,000 287,555 42.91 09 Sep 2021 - 13 Sep 2021 DATAPRP WIDAD BUSINESS GROUP SDN BHD [SSH] -13,000 287,555 42.91 09 Sep 2021 - 13 Sep 2021 DATAPRP WIDAD BUSINESS GROUP SDN BHD [SSH] -13,000 287,555 42.91 19 Sep 2021 - 13 Sep 2021 DATAPRP WARDAH COMMUNICATION SDN BHD [SSH] -13,000 287,555 42.91 15 Sep 2021 - 15 Sep 2021 DBHD SINDORA BERHAD [SSH] -13,000 287,555 42.91 14 Sep 2021 - 15 Sep 2021 DBHD JOHOR CORPORATION [SSH] 157,817 201,781 63,781 14 Sep 2021 - 14 Sep 2021 DBHD JOHOR CORPORATION [SSH] 157,817 157,817 49,57 14 Sep 2021 - 15 Sep 2021 DBHD JOHOR CORPORATION [SSH] 157,817 457,817	14 Sep 2021 - 15 Sep 2021	DAIBOCI	SCIENTEX HOLDINGS SDN BERHAD [SSH]	8,837		64.582
15 Sep 2021 - 15 Sep 2021 DATAPRP WIDAD BUSINESS GROUP SDN BHD [SSH] -6,000 281,555 42.02 09 Sep 2021 - 13 Sep 2021 DATAPRP TAN SRI MUHAMMAD IKMAL OPAT BIN ABDULLAH [SSH] -13,000 287,855 42.96 09 Sep 2021 - 13 Sep 2021 DATAPRP WIDAD BUSINESS GROUP SDN BHD [SSH] -13,000 287,555 42.91 15 Sep 2021 - 13 Sep 2021 DBHD KULIM (MALAYSIA) BERHAD [SSH] -13,000 287,555 42.91 15 Sep 2021 - 15 Sep 2021 DBHD SINDORA BERHAD [SSH] -13,000 287,555 42.91 14 Sep 2021 - 15 Sep 2021 DBHD JOHOR CORPORATION [SSH] 157,817 201,781 63,378 14 Sep 2021 - 14 Sep 2021 DBHD JOHOR CORPORATION [SSH] 157,817 157,817 49,57 14 Sep 2021 - 14 Sep 2021 DBHD JOHOR CORPORATION [SSH] 157,817 157,817 49,57 14 Sep 2021 - 10 Sep 2021 DBHD JOHOR CORPORATION [SSH] 157,817 157,817 49,57 14 Sep 2021 - 10 Sep 2021 DIALOG DATO' ISMAIL BIN KARIM [DIR/CEO] 63 -17,817 49,57	15 Sep 2021 - 15 Sep 2021	DATAPRP	TAN SRI MUHAMMAD IKMAL OPAT BIN ABDULLAH [SSH]	-6,000	281,855	42.06
09 Sep 2021-13 Sep 2021 DATAPRP TAN SRI MUHAMMAD IKMAL OPAT BIN ABDULLAH (SSH) -13,000 287,855 42,96 09 Sep 2021-13 Sep 2021 DATAPRP WIDAD BUSINESS GROUP SDN BHD (SSH) -13,000 287,555 42,91 09 Sep 2021-13 Sep 2021 DATAPRP WARDAH COMMUNICATION SDN BHD (SSH) -13,000 287,555 42,91 15 Sep 2021-15 Sep 2021 DBHD KULIM (MALAYSIA) BERHAD (SSH) -13,000 287,555 42,91 14 Sep 2021-15 Sep 2021 DBHD SINDORA BERHAD (SSH) -15,817 20,781 63,788 14 Sep 2021-15 Sep 2021 DBHD JOHOR CORPORATION (SSH) 157,817 157,817 49,57 14 Sep 2021-14 Sep 2021 DBHD ABSOLUTE AMBIENT SDN. BHD. (SSH) 157,817 157,817 49,57 14 Sep 2021-14 Sep 2021 DBHD JOHOR CORPORATION (SSH) 157,817 157,817 49,57 14 Sep 2021-10 Sep 2021 DIBLO DATO'ISMALI BIN KARIM (DIRCEO) -63						
09 Sep 2021-13 Sep 2021 DATAPRP WIDAD BUSINESS GROUP SDN BHD [SSH] -13,000 287,555 42,91 09 Sep 2021-13 Sep 2021 DATAPRP WARDAH COMMUNICATION SDN BHD [SSH] -13,000 287,555 42,91 15 Sep 2021-15 Sep 2021 DBHD KULIM (MALAYSIA) BERHAD [SSH]						
09 Sep 2021-13 Sep 2021 DATAPRP WARDAH COMMUNICATION SDN BHD [SSH] -13,000 287,555 42,91 15 Sep 2021-15 Sep 2021 DBHD KULIM (MALAYSIA) BERHAD [SSH] 30,084 9,449 15 Sep 2021-15 Sep 2021 DBHD SINDORA BERHAD [SSH] 157,817 201,781 63,378 14 Sep 2021-15 Sep 2021 DBHD JOHOR CORPORATION [SSH] 157,817 157,817 49,57 14 Sep 2021-14 Sep 2021 DBHD ABSOLUTE AMBIENT SDN. BHD. [SSH] 157,817 157,817 49,57 14 Sep 2021-14 Sep 2021 DBHD JOHOR CORPORATION [SSH] 157,817 157,817 49,57 15 Sep 2021-10 Sep 2021 DIALOG DATO' ISMAIL BIN KARIM [DIR/CEO] 63						
15 Sep 2021-15 Sep 2021 DBHD KULIM (MALAYSIA) BERHAD [SSH] 43,964 13.808 15 Sep 2021-15 Sep 2021 DBHD SINDORA BERHAD [SSH] 30,084 9.449 14 Sep 2021-15 Sep 2021 DBHD JOHOR CORPORATION [SSH] 157,817 201,781 63.378 14 Sep 2021-14 Sep 2021 DBHD ABSOLUTE AMBIENT SDN. BHD. [SSH] 157,817 157,817 49.57 14 Sep 2021-14 Sep 2021 DBHD JOHOR CORPORATION [SSH] 157,817 157,817 49.57 14 Sep 2021-19 Sep 2021 DIALOG DATO' ISMAIL BIN KARIM [DIR/CEO] 63						
15 Sep 2021-15 Sep 2021 DBHD SINDORA BERHAD [SSH] 30,084 9.449 14 Sep 2021-15 Sep 2021 DBHD JOHOR CORPORATION [SSH] 157,817 201,781 63,378 14 Sep 2021-14 Sep 2021 DBHD ABSOLUTE AMBIENT SDN. BHD. [SSH] 157,817 157,817 49,57 14 Sep 2021-14 Sep 2021 DBHD JOHOR CORPORATION [SSH] 157,817 157,817 49,57 10 Sep 2021-10 Sep 2021 DIALOG DATO' ISMAIL BIN KARIM [DIR/CEO] -63				,		
14 Sep 2021-14 Sep 2021 DBHD ABSOLUTE AMBIENT SDN. BHD. [SSH] 157,817 157,817 49,57 14 Sep 2021-14 Sep 2021 DBHD JOHOR CORPORATION [SSH] 157,817 157,817 49,57 10 Sep 2021-10 Sep 2021 DIALOG DATO' ISMAIL BIN KARIM [DIR/CEO] -63						
14 Sep 2021-14 Sep 2021 DBHD JOHOR CORPORATION [SSH] 157,817 157,817 49,57 10 Sep 2021-10 Sep 2021 DIALOG DATO ISMAIL BIN KARIM [DIR/CEO] -63 -63 -63 08 Sep 2021-08 Sep 2021 DIALOG EMPLOYEES PROVIDENT FUND BOARD [SSH] -851 667,160 11.82 08 Sep 2021-08 Sep 2021 DIGI EMPLOYEES PROVIDENT FUND BOARD [SSH] 30 1,172,346 15.078 13 Sep 2021-13 Sep 2021 DNONCE AT SYSTEMATIZATION BERHAD [SSH] 13,340 81,200 25.93 10 Sep 2021-10 Sep 2021 DNONCE AT SYSTEMATIZATION BERHAD [SSH] 67,860 67,860 21.67 10 Sep 2021-10 Sep 2021 DNONCE MR LIM SIANG KAI [DIR/CEO] -67,860 <td< td=""><td>14 Sep 2021 - 15 Sep 2021</td><td>DBHD</td><td>JOHOR CORPORATION [SSH]</td><td>157,817</td><td>201,781</td><td>63.378</td></td<>	14 Sep 2021 - 15 Sep 2021	DBHD	JOHOR CORPORATION [SSH]	157,817	201,781	63.378
10 Sep 2021-10 Sep 2021 DIALOG DATO ISMAIL BIN KARIM [DIR/CEO] -63 -67.60 11.82 08 Sep 2021-08 Sep 2021 DIALOG EMPLOYEES PROVIDENT FUND BOARD [SSH] -851 667,160 11.82 08 Sep 2021-08 Sep 2021 DIGI EMPLOYEES PROVIDENT FUND BOARD [SSH] 30 1,172,346 15.078 13 Sep 2021-13 Sep 2021 DNONCE AT SYSTEMATIZATION BERHAD [SSH] 13,340 81,200 25.93 10 Sep 2021-10 Sep 2021 DNONCE AT SYSTEMATIZATION BERHAD [SSH] 67,860 67,860 21.67 10 Sep 2021-10 Sep 2021 DNONCE MR LIM SIANG KAI [DIR/CEO] -67,860	14 Sep 2021 - 14 Sep 2021	DBHD	ABSOLUTE AMBIENT SDN. BHD. [SSH]	157,817	157,817	49.57
08 Sep 2021 - 08 Sep 2021 DIALOG EMPLOYEES PROVIDENT FUND BOARD [SSH] -851 667,160 11.82 08 Sep 2021 - 08 Sep 2021 DIGI EMPLOYEES PROVIDENT FUND BOARD [SSH] 30 1,172,346 15.078 13 Sep 2021 - 13 Sep 2021 DNONCE AT SYSTEMATIZATION BERHAD [SSH] 13,340 81,200 25.93 10 Sep 2021 - 10 Sep 2021 DNONCE AT SYSTEMATIZATION BERHAD [SSH] 67,860 67,860 21.67 10 Sep 2021 - 10 Sep 2021 DNONCE MR LIM SIANG KAI [DIR/CEO] -67,860 -67,860 -67,860 10 Sep 2021 - 10 Sep 2021 DNONCE LIM SIANG KAI [SSH] -67,860 -67,860 -67,860 10 Sep 2021 - 10 Sep 2021 DNONCE BLACKSTREAM INVESTMENTS PTE LTD [SSH] -67,860					157,817	49.57
08 Sep 2021-08 Sep 2021 DIGI EMPLOYEES PROVIDENT FUND BOARD [SSH] 30 1,172,346 15.078 13 Sep 2021-13 Sep 2021 DNONCE AT SYSTEMATIZATION BERHAD [SSH] 13,340 81,200 25.93 10 Sep 2021-10 Sep 2021 DNONCE AT SYSTEMATIZATION BERHAD [SSH] 67,860 67,860 21.67 10 Sep 2021-10 Sep 2021 DNONCE MR LIM SIANG KAI [DIR/CEO] -67,860 -67,860 -67,860 10 Sep 2021-10 Sep 2021 DNONCE LIM SIANG KAI [SSH] -67,860 -67,860 -67,860 10 Sep 2021-10 Sep 2021 DNONCE BLACKSTREAM INVESTMENTS PTE LTD [SSH] -67,860 -67,860 -67,860 08 Sep 2021-08 Sep 2021 DPHARMA EMPLOYEES PROVIDENT FUND BOARD [SSH] 20,803 83,213 8.836 13 Sep 2021-13 Sep 2021 DRBHCOM EMPLOYEES PROVIDENT FUND BOARD [SSH] 300 191,014 9.881 08 Sep 2021-08 Sep 2021 DRBHCOM EMPLOYEES PROVIDENT FUND BOARD [SSH] 2 190,714 9.865 13 Sep 2021-13 Sep 2021 DRSHCOM EMPLOYEES PROVIDENT FUND BOARD [SSH] 300 242,086 8.423						44.55
13 Sep 2021-13 Sep 2021 DNONCE AT SYSTEMATIZATION BERHAD [SSH] 13,340 81,200 25,93 10 Sep 2021-10 Sep 2021 DNONCE AT SYSTEMATIZATION BERHAD [SSH] 67,860 67,860 21,67 10 Sep 2021-10 Sep 2021 DNONCE MR LIM SIANG KAI [DIR/CEO] -67,860 - - 10 Sep 2021-10 Sep 2021 DNONCE LIM SIANG KAI [SSH] -67,860 - - 10 Sep 2021-10 Sep 2021 DNONCE BLACKSTREAM INVESTMENTS PTE LTD [SSH] -67,860 - - 08 Sep 2021-08 Sep 2021 DPHARMA EMPLOYEES PROVIDENT FUND BOARD [SSH] 20,803 83,213 8.836 15 Sep 2021-15 Sep 2021 DPIH MR FONG YOO KAW @ FONG YEE KOW [DIR/CEO] -100 600 0.082 13 Sep 2021-13 Sep 2021 DRBHCOM EMPLOYEES PROVIDENT FUND BOARD [SSH] 300 191,014 9.865 13 Sep 2021-13 Sep 2021 DRBHCOM EMPLOYEES PROVIDENT FUND BOARD [SSH] 2 190,714 9.865 13 Sep 2021-13 Sep 2021 DSONIC URUSHARTA JAMAH SDN. BHD. [SSH] 300 242,086 8.423 13 Sep						
10 Sep 2021-10 Sep 2021 DNONCE AT SYSTEMATIZATION BERHAD [SSH] 67,860 67,860 21,67 10 Sep 2021-10 Sep 2021 DNONCE MR LIM SIANG KAI [DIR/CEO] -67,860 -67,860 -67,860 10 Sep 2021-10 Sep 2021 DNONCE LIM SIANG KAI [SSH] -67,860 -67,860 -67,860 10 Sep 2021-10 Sep 2021 DNONCE BLACKSTREAM INVESTMENTS PTE LTD [SSH] -67,860 -67,860 -67,860 08 Sep 2021-08 Sep 2021 DPHARMA EMPLOYEES PROVIDENT FUND BOARD [SSH] 20,803 83,213 8.836 15 Sep 2021-15 Sep 2021 DPIH MR FONG YOO KAW @ FONG YEE KOW [DIR/CEO] -100 600 0.082 13 Sep 2021-13 Sep 2021 DRBHCOM EMPLOYEES PROVIDENT FUND BOARD [SSH] 300 191,014 9.865 13 Sep 2021-13 Sep 2021 DRBHCOM EMPLOYEES PROVIDENT FUND BOARD [SSH] 2 190,714 9.865 13 Sep 2021-13 Sep 2021 DSONIC URUSHARTA JAMAAH SDN. BHD. [SSH] 300 242,086 8.423 13 Sep 2021-14 Sep 2021 DSONIC MR CHEW BEN BEN [SSH] 450,760 15,684 8						
10 Sep 2021-10 Sep 2021 DNONCE MR LIM SIANG KAI [DIR/CEO] -67,860						
10 Sep 2021-10 Sep 2021 DNONCE BLACKSTREAM INVESTMENTS PTE LTD [SSH] -67,860 -67,860 -8 08 Sep 2021-08 Sep 2021 DPHARMA EMPLOYEES PROVIDENT FUND BOARD [SSH] 20,803 83,213 8.836 15 Sep 2021-15 Sep 2021 DPIH MR FONG YOO KAW @ FONG YEE KOW [DIR/CEO] -100 600 0.082 13 Sep 2021-13 Sep 2021 DRBHCOM EMPLOYEES PROVIDENT FUND BOARD [SSH] 300 191,014 9.865 13 Sep 2021-13 Sep 2021 DSONIC URUSHARTA JAMAAH SDN. BHD. [SSH] 300 242,086 8.423 13 Sep 2021-14 Sep 2021 DSONIC MR CHEW BEN BEN [SSH] 500 800 800 0.066						
08 Sep 2021 - 08 Sep 2021 DPHARMA EMPLOYEES PROVIDENT FUND BOARD [SSH] 20,803 83,213 8.836 15 Sep 2021 - 15 Sep 2021 DPIH MR FONG YOO KAW @ FONG YEE KOW [DIR/CEO] -100 600 0.082 13 Sep 2021 - 13 Sep 2021 DRBHCOM EMPLOYEES PROVIDENT FUND BOARD [SSH] 300 191,014 9.881 08 Sep 2021 - 08 Sep 2021 DRBHCOM EMPLOYEES PROVIDENT FUND BOARD [SSH] 2 190,714 9.865 13 Sep 2021 - 13 Sep 2021 DSONIC URUSHARTA JAMAAH SDN. BHD. [SSH] 300 242,086 8.423 13 Sep 2021 - 14 Sep 2021 DSONIC MR CHEW BEN BEN [SSH] 5 450,760 15.684 08 Sep 2021 - 10 Sep 2021 E&O MR KOK TUCK CHEONG [DIR/CEO] 800 800 0.06	10 Sep 2021 - 10 Sep 2021	DNONCE	LIM SIANG KAI [SSH]	-67,860		
15 Sep 2021-15 Sep 2021 DPIH MR FONG YOO KAW @ FONG YEE KOW [DIR/CEO] -100 600 0.082 13 Sep 2021-13 Sep 2021 DRBHCOM EMPLOYEES PROVIDENT FUND BOARD [SSH] 300 191,014 9.881 08 Sep 2021-08 Sep 2021 DRBHCOM EMPLOYEES PROVIDENT FUND BOARD [SSH] 2 190,714 9.865 13 Sep 2021-13 Sep 2021 DSONIC URUSHARTA JAMAAH SDN. BHD. [SSH] 300 242,086 8.423 13 Sep 2021-14 Sep 2021 DSONIC MR CHEW BEN BEN [SSH] 5 450,760 15.684 08 Sep 2021-10 Sep 2021 E&O MR KOK TUCK CHEONG [DIR/CEO] 800 800 0.06	10 Sep 2021 - 10 Sep 2021	DNONCE	BLACKSTREAM INVESTMENTS PTE LTD [SSH]	-67,860		
13 Sep 2021-13 Sep 2021 DRBHCOM EMPLOYEES PROVIDENT FUND BOARD [SSH] 300 191,014 9.881 08 Sep 2021-08 Sep 2021 DRBHCOM EMPLOYEES PROVIDENT FUND BOARD [SSH] 2 190,714 9.865 13 Sep 2021-13 Sep 2021 DSONIC URUSHARTA JAMAAH SDN. BHD. [SSH] 300 242,086 8.423 13 Sep 2021-14 Sep 2021 DSONIC MR CHEW BEN BEN [SSH] 5 450,760 15.684 08 Sep 2021-10 Sep 2021 E&O MR KOK TUCK CHEONG [DIR/CEO] 800 800 0.06		DPHARMA	EMPLOYEES PROVIDENT FUND BOARD [SSH]	20,803	83,213	8.836
08 Sep 2021 - 08 Sep 2021 DRBHCOM EMPLOYEES PROVIDENT FUND BOARD [SSH] 2 190,714 9.865 13 Sep 2021 - 13 Sep 2021 DSONIC URUSHARTA JAMAH SDN. BHD. [SSH] 300 242,086 8.423 13 Sep 2021 - 14 Sep 2021 DSONIC MR CHEW BEN BEN [SSH] 5 450,760 15.684 08 Sep 2021 - 10 Sep 2021 E&O MR KOK TUCK CHEONG [DIR/CEO] 800 800 0.06						
13 Sep 2021 - 13 Sep 2021 DSONIC URUSHARTA JAMAAH SDN. BHD. [SSH] 300 242,086 8.423 13 Sep 2021 - 14 Sep 2021 DSONIC MR CHEW BEN BEN [SSH] 5 450,760 15.684 08 Sep 2021 - 10 Sep 2021 E&O MR KOK TUCK CHEONG [DIR/CEO] 800 800 0.06						
13 Sep 2021 - 14 Sep 2021 DSONIC MR CHEW BEN BEN [SSH] 450,760 15.684 08 Sep 2021 - 10 Sep 2021 E&O MR KOK TUCK CHEONG [DIR/CEO] 800 800 0.06						
08 Sep 2021 - 10 Sep 2021 E&O MR KOK TUCK CHEONG [DIR/CEO] 800 800 0.06				300		
				800		
1,000 134,535 12.51	13 Sep 2021 - 13 Sep 2021	ECOFIRS	DATO' TIONG KWING HEE [DIR/CEO]	1,000	134,533	12.51

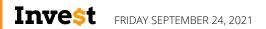
Disclaimer: The Information in Insider Activity is extracted from www.shareinvestor.com/fundamental/insider trades. The information on this page is provided as a service to readers. It does not constitute financial advice and/or any investment recommendations. We assume no liability for damages resulting from or arising out of the use of such information. Whilst every effort is made to ensure accuracy, the information presented is not the official record of shareholder fillings. Readers are advised to read the original fillings on the Bursa Malaysia website at www.bursamalaysia.com





Notice Period is 12 Co	ntombor 202	1 19 Contombox 2021)			
		1 - 18 September 2021)	Bought / (Sold)	No. of Shar Trade [
Effective Change Date	Stock Name	Buyer/ Seller Name [Classification]	[′000] Total	Total	% Held
13 Sep 2021 - 13 Sep 2021 14 Sep 2021 - 14 Sep 2021	ECOFIRS ECOFIRS-WD	DATO' TIONG KWING HEE [SSH] DATO' TIONG KWING HEE [DIR/CEO]	1,000 -1,652	134,533 59,164	12.51 13.973
09 Sep 2021 - 09 Sep 2021	ECONBHD	EMPLOYEES PROVIDENT FUND BOARD [SSH]	500	120,760	8.519
15 Sep 2021 - 15 Sep 2021 15 Sep 2021 - 15 Sep 2021	EMETALL EMETALL	DATO' GOH CHENG HUAT [DIR/CEO] DATO' GOH CHENG HUAT [SSH]	39 39	115,233 115,233	56.567 56.567
15 Sep 2021 - 15 Sep 2021	EMETALL	DATIN TAN PAK SAY [SSH]	39	115,233	56.567
14 Sep 2021 - 14 Sep 2021 14 Sep 2021 - 14 Sep 2021	EMETALL EMETALL	DATIN TAN PAK SAY [SSH] DATO' GOH CHENG HUAT [DIR/CEO]	181	115,194 115,194	56.548 56.548
14 Sep 2021 - 14 Sep 2021	EMETALL	DATO' GOH CHENG HUAT [SSH]	181	115,194	56.548
13 Sep 2021 - 13 Sep 2021 13 Sep 2021 - 13 Sep 2021	EMETALL EMETALL	DATIO GOH CHENG HUAT [SSH] DATIN TAN PAK SAY [SSH]	111	115,012 115,012	56.459 56.459
13 Sep 2021 - 13 Sep 2021	EMETALL EMETALL	DATIO GOH CHENG HUAT [DIR/CEO]	111 155	115,012 114,901	56.459 56.404
10 Sep 2021 - 10 Sep 2021 10 Sep 2021 - 10 Sep 2021	EMETALL	DATIN TAN PAK SAY [SSH] DATO' GOH CHENG HUAT [SSH]	155	114,901	56.404
10 Sep 2021 - 10 Sep 2021 13 Sep 2021 - 13 Sep 2021	F&N	DATO' GOH CHENG HUAT [DIR/CEO] EMPLOYEES PROVIDENT FUND BOARD [SSH]	155 -1	114,901 46,396	56.404 12.65
08 Sep 2021 - 08 Sep 2021	F&N	EMPLOYEES PROVIDENT FUND BOARD [SSH]	-7	46,397	12.65
10 Sep 2021 - 10 Sep 2021 10 Sep 2021 - 10 Sep 2021	G3 G3	MR PUAN CHAN CHEONG [DIR/CEO] GREEN PACKET HOLDINGS LTD [SSH]	-9,000 -9,000	240,361 240,361	11.106
10 Sep 2021 - 10 Sep 2021	G3	GREEN PACKET BERHAD [SSH]	-9,000	240,361	11.106
10 Sep 2021 - 10 Sep 2021 14 Sep 2021 - 14 Sep 2021	G3 GIIB	MR PUAN CHAN CHEONG [SSH] MR YEE WEI MENG [SSH]	-9,000 -2,000	240,361 40,869	11.106 6.912
13 Sep 2021 - 13 Sep 2021	GPACKET	MR PUAN CHAN CHEONG [DIR/CEO]	-42,750	124,853	9.61
13 Sep 2021 - 13 Sep 2021 17 Sep 2021 - 17 Sep 2021	GPACKET GTRONIC	MR PUAN CHAN CHEONG [SSH] GENERAL PRODUCE AGENCY SDN. BERHAD [SSH]	-42,750 4	124,853 53,099	9.61
17 Sep 2021 - 17 Sep 2021	GTRONIC	MR NG KWENG CHONG [DIR/CEO]	4	38,874	5.8
17 Sep 2021 - 17 Sep 2021 13 Sep 2021 - 15 Sep 2021	GTRONIC	MR NG KWENG CHONG [SSH] GENERAL PRODUCE AGENCY SDN. BERHAD [SSH]	12	35,979 53,095	
13 Sep 2021 - 15 Sep 2021	GTRONIC	MR NG KWENG CHONG [DIR/CEO]	12	38,870	5.8
13 Sep 2021 - 15 Sep 2021 13 Sep 2021 - 14 Sep 2021	GTRONIC HARNLEN-WB	MR NG KWENG CHONG [SSH] MR LOW KOK YONG [DIR/CEO]	12 800	35,975 21,430	38.37
13 Sep 2021 - 14 Sep 2021	HARNLEN-WB	PUAN SRI DATIN CHAN PUI LEORN [DIR/CEO]	800	21,379	38.28
13 Sep 2021 - 14 Sep 2021 06 Sep 2021 - 08 Sep 2021	HARNLEN-WB	MR LOW KOK YAOW [DIR/CEO] PUAN SRI DATIN CHAN PUI LEORN [DIR/CEO]	800 820	21,214	37.98 41.04
13 Sep 2021 - 13 Sep 2021	HARTA	EMPLOYEES PROVIDENT FUND BOARD [SSH]	100	285,874	8.34
10 Sep 2021 - 10 Sep 2021 13 Sep 2021 - 13 Sep 2021	HARTA HARTA	EMPLOYEES PROVIDENT FUND BOARD [SSH] DATO TAN GUAN CHEONG [DIR/CEO]	735 -380	285,774	8.337
09 Sep 2021 - 09 Sep 2021 08 Sep 2021 - 08 Sep 2021	HARTA HARTA	EMPLOYEES PROVIDENT FUND BOARD [SSH] EMPLOYEES PROVIDENT FUND BOARD [SSH]	434 2,000	285,039 284,605	8.316 8.303
15 Sep 2021 - 15 Sep 2021	HEXTAR	DATO' ONG CHOO MENG [DIR/CEO]	1,253	906,298	69.02
15 Sep 2021 - 15 Sep 2021	HEXTAR HEXTAR	DATO' ONG CHOO MENG [SSH] DATO' ONG CHOO MENG [SSH]	1,253 1,697	906,298	69.02 68.925
14 Sep 2021 - 14 Sep 2021	HEXTAR	DATO' ONG CHOO MENG [DIR/CEO]	1,697	905,046	68.925
13 Sep 2021 - 13 Sep 2021 13 Sep 2021 - 13 Sep 2021	HEXTAR HEXTAR	DATO' ONG CHOO MENG [SSH] DATO' ONG CHOO MENG [DIR/CEO]	2,000	903,348 903,348	68.796 68.796
13 Sep 2021 - 13 Sep 2021	HIGHTEC	MR TAN LYE HUAT [SSH]	-260	61,467	50.514
13 Sep 2021 - 13 Sep 2021 13 Sep 2021 - 13 Sep 2021	HIGHTEC	MISS TAN SOOK YEE [SSH] MR TAN LYE HUAT [DIR/CEO]	-110 -260	52,933 61,467	43.501 50.514
13 Sep 2021 - 13 Sep 2021	HIGHTEC	MISS TAN SOOK YEE [DIR/CEO]	-110	52,933	43.501
13 Sep 2021 - 13 Sep 2021 10 Sep 2021 - 10 Sep 2021	HLBANK	EMPLOYEES PROVIDENT FUND BOARD [SSH] EMPLOYEES PROVIDENT FUND BOARD [SSH]	446 596	209,138 208,692	10.023
09 Sep 2021 - 09 Sep 2021	HLBANK	EMPLOYEES PROVIDENT FUND BOARD [SSH]	-48	208,096	9.973
08 Sep 2021 - 08 Sep 2021 14 Sep 2021 - 14 Sep 2021	HLBANK IDMENSN	EMPLOYEES PROVIDENT FUND BOARD [SSH] DATO DR CHANG SENG KOOI [SSH]	-210 2,200	208,145 18,000	9.975 6.619
13 Sep 2021 - 13 Sep 2021	IDMENSN	DATO DR CHANG SENG KOOI [SSH]	2,500	15,800	5.81
13 Sep 2021 - 13 Sep 2021 10 Sep 2021 - 10 Sep 2021	IGBREIT	EMPLOYEES PROVIDENT FUND BOARD ("EPF BOARD") [SSH] EMPLOYEES PROVIDENT FUND BOARD ("EPF BOARD") [SSH]	1,740 400	380,186 378,446	10.651
09 Sep 2021 - 09 Sep 2021	IGBREIT	EMPLOYEES PROVIDENT FUND BOARD ("EPF BOARD") [SSH]	700	378,046	10.592
08 Sep 2021 - 08 Sep 2021 13 Sep 2021 - 13 Sep 2021	IGBREIT	EMPLOYEES PROVIDENT FUND BOARD ("EPF BOARD") [SSH] EMPLOYEES PROVIDENT FUND BOARD (SSH)	-148 -1,416	377,346 765,159	10.572 8.712
10 Sep 2021 - 10 Sep 2021	IHH	EMPLOYEES PROVIDENT FUND BOARD [SSH]	-2,663	766,575	8.728
09 Sep 2021 - 09 Sep 2021 08 Sep 2021 - 08 Sep 2021	IHH	EMPLOYEES PROVIDENT FUND BOARD [SSH] EMPLOYEES PROVIDENT FUND BOARD [SSH]	-5,890 4,612	769,238 775,127	8.758 8.825
14 Sep 2021 - 14 Sep 2021	IJM	KUMPULAN WANG PERSARAAN (DIPERBADANKAN) [SSH]	-1,347	301,029	8.396
13 Sep 2021 - 13 Sep 2021 10 Sep 2021 - 10 Sep 2021	IJM IJM	KUMPULAN WANG PERSARAAN (DIPERBADANKAN) [SSH] KUMPULAN WANG PERSARAAN (DIPERBADANKAN) [SSH]	-529 -1,900	302,376 302,906	8.431 8.444
10 Sep 2021 - 10 Sep 2021 10 Sep 2021 - 10 Sep 2021	IJMPLNT	HIGH QUEST HOLDINGS SDN BHD [SSH] GRATEFUL BLESSINGS FOUNDATION [SSH]	7,300 7,300	507,237 507,237	57.603 57.603
10 Sep 2021 - 10 Sep 2021	IJMPLNT	DATO' LEE HAU HIAN [SSH]	7,300	507,237	57.603
10 Sep 2021 - 10 Sep 2021 10 Sep 2021 - 10 Sep 2021	IJMPLNT	TAN SRI LEE OI HIAN [SSH] CUBIC CRYSTAL CORPORATION [SSH]	7,300 7,300	507,237 507,237	57.603 57.603
10 Sep 2021 - 10 Sep 2021	IJMPLNT	GRATEFUL BLESSINGS INC. [SSH]	7,300	507,237	57.603
10 Sep 2021 - 10 Sep 2021 10 Sep 2021 - 10 Sep 2021	IJMPLNT	BATU KAWAN BERHAD [SSH] WAN HIN INVESTMENTS SDN. BERHAD [SSH]	7,300 7,300	507,237 507,237	57.603 57.603
10 Sep 2021 - 10 Sep 2021	IJMPLNT	DI-YI SDN BHD [SSH]	7,300	507,237	57.603
10 Sep 2021 - 10 Sep 2021 10 Sep 2021 - 10 Sep 2021	IJMPLNT	ARUSHA ENTERPRISE SDN BHD [SSH] HIGH QUEST ANSTALT [SSH]	7,300	507,237 507,237	57.603 57.603
10 Sep 2021 - 10 Sep 2021	IJMPLNT	KUALA LUMPUR KEPONG BERHAD [SSH]	7,300	505,455	57.401
15 Sep 2021 - 15 Sep 2021 13 Sep 2021 - 13 Sep 2021	INARI	KUMPULAN WANG PERSARAAN (DIPERBADANKAN) [SSH] EMPLOYEES PROVIDENT FUND BOARD [SSH]	-40 -2,550	343,152 276,388	9.316 7.504
10 Sep 2021 - 10 Sep 2021	INARI	EMPLOYEES PROVIDENT FUND BOARD [SSH]	-3,330	278,937	7.573
13 Sep 2021 - 13 Sep 2021 09 Sep 2021 - 09 Sep 2021	INARI	KUMPULAN WANG PERSARAAN (DIPERBADANKAN) [SSH] EMPLOYEES PROVIDENT FUND BOARD [SSH]	-970	343,192 282,267	9.318 7.663
10 Sep 2021 - 10 Sep 2021	INARI	KUMPULAN WANG PERSARAAN (DIPERBADANKAN) [SSH] DATO' SRI THONG KOK KHEE [DIR/CEO]	150 -2,500	342,957 546,084	9.311 14.826
08 Sep 2021 - 08 Sep 2021 08 Sep 2021 - 08 Sep 2021	INARI	DATO'SKI THONG KOK KHEE [DIR/CEO] DATO'SRI THONG KOK KHEE [SSH]	-2,500	546,084	14.826
08 Sep 2021 - 08 Sep 2021 08 Sep 2021 - 08 Sep 2021	INARI	INSAS BERHAD [SSH] INSAS TECHNOLOGY BERHAD [SSH]	-2,500 -2,500	540,694 435,976	14.679 11.836
08 Sep 2021 - 08 Sep 2021	INARI	EMPLOYEES PROVIDENT FUND BOARD [SSH]	-300	283,237	7.69
08 Sep 2021 - 08 Sep 2021 08 Sep 2021 - 08 Sep 2021	INARI	DATO' WONG GIAN KUI [DIR/CEO] EMPLOYEES PROVIDENT FUND BOARD [SSH]	-196 -497	822,500	13.196
13 Sep 2021 - 14 Sep 2021	IPMUDA	DUTARIANG SDN BHD [SSH]	-530	9,535	9.398
13 Sep 2021 - 14 Sep 2021 13 Sep 2021 - 15 Sep 2021	IPMUDA KAB	MR NUM A/L DIN NIAM [SSH] FAITH CHOW POH TEN [SSH]	-530 -25,000	9,535 164,520	9.398 9.583
15 Sep 2021 - 15 Sep 2021	KAWAN	MR GAN THIAM CHAI [DIR/CEO]	1,000	96,882	26.947
15 Sep 2021 - 15 Sep 2021 15 Sep 2021 - 15 Sep 2021	KAWAN	MR GAN THIAM CHAI [SSH] MADAM KWAN SOK KAY [DIR/CEO]	1,000	96,882 26,436	26.947 7.353
15 Sep 2021 - 15 Sep 2021	KAWAN	MADAM KWAN SOK KAY [SSH]	1,000	26,436	7.353
09 Sep 2021 - 10 Sep 2021 09 Sep 2021 - 10 Sep 2021	KGB	MR GAN HUNG KENG [DIR/CEO] MR ONG WENG LEONG [DIR/CEO]	708	49,406 49,304	23.051
09 Sep 2021 - 10 Sep 2021	KGB	MR SOH TONG HWA [DIR/CEO]	708	49,156	22.934
09 Sep 2021 - 10 Sep 2021 09 Sep 2021 - 10 Sep 2021	KGB	MR CHAM TECK KUANG [DIR/CEO] MR HU KEQIN [DIR/CEO]	708 708	47,841 47,841	22.321
13 Sep 2021 - 13 Sep 2021	KIPREIT	DATO ONG CHOO MENG [SSH]	1,000	51,000	10.093
13 Sep 2021 - 13 Sep 2021 09 Sep 2021 - 09 Sep 2021	KIPREIT	HEXTAR RUBBER SDN BHD [SSH] DATO ONG CHOO MENG [SSH]	1,000 50,000	51,000	10.093 9.895
09 Sep 2021 - 09 Sep 2021	KIPREIT	THE ESTATE OF LATE DATO' CHEW LAK SEONG [SSH]	-30,000	87,330	17.283
09 Sep 2021 - 09 Sep 2021	tion in Insider	DATO' ONG KOOK LIONG [DIR/CEO] Activity is extracted from www.shareinvestor.com/fundamental/ir	-20,000 nsider trad	82,365 es. The info	16.301

Notice Period is 12 Sep	otember 2021	1 - 18 September 2021)	Bought		
Effective Change Date	Stock Name	Buyer/ Seller Name [Classification]	/ (Sold) ['000]	No. of Sha Trade	
09 Sep 2021 - 09 Sep 2021	KIPREIT	DATO' ONG KOOK LIONG [SSH]	Total -20,000	Total 82,365	% Held 16.301
09 Sep 2021 - 09 Sep 2021	KIPREIT	HEXTAR RUBBER SDN BHD [SSH]	50,000	50,000	9.895
09 Sep 2021 - 09 Sep 2021 13 Sep 2021 - 13 Sep 2021	KIPREIT	DATIN TEOH SIEW CHIN [SSH] EMPLOYEES PROVIDENT FUND BOARD [SSH]	-20,130 112	177,822	9.85
13 Sep 2021 - 13 Sep 2021	KLCC	EMPLOYEES PROVIDENT FUND BOARD [SSH]	112	177,822	9.85
09 Sep 2021 - 09 Sep 2021	KLCC	EMPLOYEES PROVIDENT FUND BOARD [SSH]	300	178,010	9.86
09 Sep 2021 - 09 Sep 2021 08 Sep 2021 - 08 Sep 2021	KLCC	EMPLOYEES PROVIDENT FUND BOARD [SSH] EMPLOYEES PROVIDENT FUND BOARD [SSH]	300	178,010 177,955	9.86 9.857
08 Sep 2021 - 08 Sep 2021	KLCC	EMPLOYEES PROVIDENT FUND BOARD [SSH]	315	177,955	9.857
13 Sep 2021 - 13 Sep 2021 09 Sep 2021 - 09 Sep 2021	KLK	EMPLOYEES PROVIDENT FUND BOARD [SSH] EMPLOYEES PROVIDENT FUND BOARD [SSH]	-1 -3	162,982 162,983	15.121 15.121
08 Sep 2021 - 08 Sep 2021	KLK	EMPLOYEES PROVIDENT FUND BOARD [SSH]	-121	162,986	15.121
14 Sep 2021 - 14 Sep 2021	KOMARK	KEY ALLIANCE GROUP BERHAD [SSH]	2,405	66,758	11.563
09 Sep 2021 - 09 Sep 2021 10 Sep 2021 - 10 Sep 2021	KOMARK	KEY ALLIANCE GROUP BERHAD [SSH] EMPLOYEES PROVIDENT FUND BOARD [SSH]	6,250 2,178	64,353 555,940	11.146
09 Sep 2021 - 09 Sep 2021	KPJ	EMPLOYEES PROVIDENT FUND BOARD [SSH]	607	553,762	
10 Sep 2021 - 10 Sep 2021 08 Sep 2021 - 08 Sep 2021	KPJ KPJ	KUMPULAN WANG PERSARAAN (DIPERBADANKAN) [SSH] EMPLOYEES PROVIDENT FUND BOARD [SSH]	564 656	235,233 553,155	
13 Sep 2021 - 13 Sep 2021	LAMBO	CHEETAH MARKETING SDN BHD [SSH]	239,500	239,550	20.013
13 Sep 2021 - 13 Sep 2021	LAMBO	CHEETAH HOLDINGS BERHAD [SSH]	239,500	239,550	20.013
13 Sep 2021 - 13 Sep 2021 13 Sep 2021 - 13 Sep 2021	LAMBO-WC	MR KOO KIEN YOON [DIR/CEO] MR KOO KIEN YOON [DIR/CEO]	4,008 1,603	4,025 1,603	0.336
27 Aug 2020 - 28 Aug 2020	LAYHONG	MR YEAP FOCK HOONG [DIR/CEO]	150	270	0.041
15 Sep 2021 - 15 Sep 2021 13 Sep 2021 - 13 Sep 2021	MACPIE	MR TAN DID HENG [DIR/CEO] KEY ALLIANCE GROUP BERHAD [SSH]	-100 11,496	55,963	5.913
10 Sep 2021 - 10 Sep 2021	MAXIS	EMPLOYEES PROVIDENT FUND BOARD ('EPF BOARD') [SSH]	51	936,727	11.969
08 Sep 2021 - 08 Sep 2021	MAXIS	EMPLOYEES PROVIDENT FUND BOARD ('EPF BOARD') [SSH]	-972	936,675	11.968
14 Sep 2021 - 14 Sep 2021 14 Sep 2021 - 14 Sep 2021	MAYBANK	AMANAHRAYA TRUSTEES BERHAD - AMANAH SAHAM BUMIPUTERA [SSH] PERMODALAN NASIONAL BERHAD [SSH]	-241 -33	4,066,598 837,313	34.777 7.161
14 Sep 2021 - 14 Sep 2021	MAYBANK	YAYASAN PELABURAN BUMIPUTRA ("YPB") [SSH]	-33	837,313	7.161
13 Sep 2021 - 13 Sep 2021	MAYBANK	EMPLOYEES PROVIDENT FUND BOARD [SSH]	-2,271	1,647,817	14.092
13 Sep 2021 - 13 Sep 2021 13 Sep 2021 - 13 Sep 2021	MAYBANK MAYBANK	AMANAHRAYA TRUSTEES BERHAD - AMANAH SAHAM BUMIPUTERA [SSH] YAYASAN PELABURAN BUMIPUTRA ("YPB") [SSH]	-1,405 -300	4,066,839 837,346	34.779 7.161
13 Sep 2021 - 13 Sep 2021	MAYBANK	PERMODALAN NASIONAL BERHAD [SSH]	-300	837,346	7.161
13 Sep 2021 - 13 Sep 2021 10 Sep 2021 - 10 Sep 2021	MAYBANK MAYBANK	KUMPULAN WANG PERSARAAN (DIPERBADANKAN) ("KWAP") [SSH] AMANAHRAYA TRUSTEES BERHAD - AMANAH SAHAM BUMIPUTERA [SSH]	100 -194	587,143 4,068,244	5.022 34.791
10 Sep 2021 - 10 Sep 2021	MAYBANK	YAYASAN PELABURAN BUMIPUTRA ("YPB") [SSH]	-2,970	837,646	7.163
10 Sep 2021 - 10 Sep 2021	MAYBANK	PERMODALAN NASIONAL BERHAD [SSH]	-2,970	837,646	7.163
09 Sep 2021 - 09 Sep 2021 09 Sep 2021 - 09 Sep 2021	MAYBANK	EMPLOYEES PROVIDENT FUND BOARD [SSH] AMANAHRAYA TRUSTEES BERHAD - AMANAH SAHAM BUMIPUTERA [SSH]	-50 -846	1,650,089 4,068,439	14.111 34.793
09 Sep 2021 - 09 Sep 2021	MAYBANK	YAYASAN PELABURAN BUMIPUTRA ("YPB") [SSH]	-2,724	840,616	7.189
09 Sep 2021 - 09 Sep 2021	MAYBANK	PERMODALAN NASIONAL BERHAD [SSH]	-2,724	840,616	7.189
08 Sep 2021 - 08 Sep 2021 13 Sep 2021 - 13 Sep 2021	MAYBANK MBMR	EMPLOYEES PROVIDENT FUND BOARD [SSH] EMPLOYEES PROVIDENT FUND BOARD [SSH]	-338 36	1,650,139 34,342	14.112 8.786
10 Sep 2021 - 10 Sep 2021	MBMR	EMPLOYEES PROVIDENT FUND BOARD [SSH]	137	34,306	8.776
09 Sep 2021 - 09 Sep 2021 08 Sep 2021 - 08 Sep 2021	MBMR	EMPLOYEES PROVIDENT FUND BOARD [SSH] EMPLOYEES PROVIDENT FUND BOARD [SSH]	95 235	34,169 34,074	8.741 8.717
14 Sep 2021 - 14 Sep 2021	MCEHLDG	LEMBAGA TABUNG AMANAH WARISAN NEGERI TERENGGANU [SSH]	130	34,074	6.717
14 Sep 2021 - 14 Sep 2021	MGRC	MADAM LIW CHAI YUK [SSH]	5,700	9,761	7.858
14 Sep 2021 - 14 Sep 2021 14 Sep 2021 - 14 Sep 2021	MGRC MGRC	DATUK MUNIRAH BINTI HAJI ABDUL HAMID [DIR/CEO] TAN SRI DATUK DR RAFIAH BINTI SALIM [DIR/CEO]	2,308	2,308	1.858 0.161
15 Sep 2021 - 15 Sep 2021	MISC	KUMPULAN WANG PERSARAAN (DIPERBADANKAN) (KWAP) [SSH]	212	229,397	5.14
13 Sep 2021 - 13 Sep 2021	MISC	EMPLOYEES PROVIDENT FUND BOARD [SSH]	97	512,725	11.49
14 Sep 2021 - 14 Sep 2021 10 Sep 2021 - 10 Sep 2021	MISC	KUMPULAN WANG PERSARAAN (DIPERBADANKAN) (KWAP) [SSH] EMPLOYEES PROVIDENT FUND BOARD [SSH]	-210 500	229,185 512,628	5.14 11.48
09 Sep 2021 - 09 Sep 2021	MISC	EMPLOYEES PROVIDENT FUND BOARD [SSH]	540	512,128	11.47
08 Sep 2021 - 08 Sep 2021	MISC	EMPLOYEES PROVIDENT FUND BOARD [SSH]	79	511,588	11.46 7.21
15 Sep 2021 - 15 Sep 2021 15 Sep 2021 - 15 Sep 2021	MLAB	FIRST UNITED TECHNOLOGY LTD [SSH] NETX HOLDINGS BERHAD [SSH]	80,000	104,460	7.21
14 Sep 2021 - 14 Sep 2021	MMSV	MR TAN HOCK HIN [DIR/CEO]	75	5,075	2.47
10 Sep 2021 - 10 Sep 2021 15 Sep 2021 - 15 Sep 2021	MRCB MYEG	LEMBAGA TABUNG HAJI [SSH] KUMPULAN WANG PERSARAAN (DIPERBADANKAN) [SSH]	-70 1,350	260,318 521,545	5.83 7.245
13 Sep 2021 - 13 Sep 2021	MYEG	EMPLOYEES PROVIDENT FUND BOARD [SSH]	-396	233,505	6.487
14 Sep 2021 - 14 Sep 2021	MYEG	MR WONG THEAN SOON [DIR/CEO]	1,160,407	2,320,814	32.239
14 Sep 2021 - 14 Sep 2021 14 Sep 2021 - 14 Sep 2021	MYEG	MR WONG THEAN SOON [SSH] ASIA INTERNET HOLDINGS SDN. BHD. [SSH]	1,160,407 728,878	2,320,814 1,457,755	32.239 20.25
14 Sep 2021 - 14 Sep 2021	MYEG	KUMPULAN WANG PERSARAAN (DIPERBADANKAN) [SSH]	262,253	520,195	7.226
14 Sep 2021 - 14 Sep 2021	MYEG	DATO' DR NORRAESAH BINTI HAJI MOHAMAD [DIR/CEO]	26,790	53,579 6,823	0.744
14 Sep 2021 - 14 Sep 2021 10 Sep 2021 - 10 Sep 2021	MYEG	DATUK MOHD JIMMY WONG BIN ABDULLAH [DIR/CEO] EMPLOYEES PROVIDENT FUND BOARD [SSH]	3,411 47	233,901	6.498
13 Sep 2021 - 13 Sep 2021	MYEG	KUMPULAN WANG PERSARAAN (DIPERBADANKAN) [SSH]	634	257,942	7.166
09 Sep 2021 - 09 Sep 2021 10 Sep 2021 - 10 Sep 2021	MYEG	EMPLOYEES PROVIDENT FUND BOARD [SSH] KUMPULAN WANG PERSARAAN (DIPERBADANKAN) [SSH]	-3,000 4,000	233,854 257,308	6.497 7.149
08 Sep 2021 - 08 Sep 2021	MYEG	EMPLOYEES PROVIDENT FUND BOARD [SSH]	-3,000	236,854	6.581
13 Sep 2021 - 13 Sep 2021 09 Sep 2021 - 09 Sep 2021	NESTLE NESTLE	EMPLOYEES PROVIDENT FUND BOARD [SSH] EMPLOYEES PROVIDENT FUND BOARD [SSH]	-12 -7	21,567 21,583	9.197 9.204
08 Sep 2021 - 09 Sep 2021 08 Sep 2021 - 08 Sep 2021	NESTLE	EMPLOYEES PROVIDENT FUND BOARD (SSH) EMPLOYEES PROVIDENT FUND BOARD (SSH)	-48	21,583	9.204
13 Sep 2021 - 13 Sep 2021	NETX	FINTEC GLOBAL BERHAD [SSH]	6,572	79,392	9.5
13 Sep 2021 - 13 Sep 2021 10 Sep 2021 - 10 Sep 2021	NETX	FINTEC GLOBAL LIMITED [SSH] FINTEC GLOBAL LIMITED [SSH]	6,572 19,667	79,392 72,820	9.5 8.71
10 Sep 2021 - 10 Sep 2021	NETX	FINTEC GLOBAL BERHAD [SSH]	19,667	72,820	8.71
17 Sep 2021 - 17 Sep 2021	NEXGRAM	TUAN HAJI MAZRU BIN MAT YUSOF [SSH]	61,687	1,011,087	22.905
17 Sep 2021 - 17 Sep 2021 09 Sep 2021 - 09 Sep 2021	NEXGRAM	TUAN HAJI MAZRU BIN MAT YUSOF [DIR/CEO] OZURA FIRSTLOGIX SDN BHD [SSH]	-716	1,011,087 502,524	22.905 11.546
17 Sep 2021 - 17 Sep 2021	NGGB	DATO' LIM THIAM HUAT [DIR/CEO]	1,000	84,365	11.734
17 Sep 2021 - 17 Sep 2021 17 Sep 2021 - 17 Sep 2021	NGGB NGGB	DATO' LIM THIAM HUAT [SSH] LING SIEW LUAN [SSH]	1,000 3,039	84,365 47,601	11.734 6.621
08 Sep 2021 - 08 Sep 2021	NGGB	DATO' GAN KONG HIOK [SSH]	150	117,538	16.348
13 Sep 2021 - 15 Sep 2021	NYLEX	DATO' SIEW KA WEI [SSH]	36	100,446	56.025
13 Sep 2021 - 15 Sep 2021 08 Sep 2021 - 10 Sep 2021	NYLEX	DATO' SIEW KA WEI [DIR/CEO] DATO' SIEW KA WEI [SSH]	36 27	100,446	56.025 56.005
08 Sep 2021 - 10 Sep 2021	NYLEX	DATO SIEW KA WEI [SIR] DATO' SIEW KA WEI [DIR/CEO]	27	100,411	56.005
14 Sep 2021 - 14 Sep 2021	OCNCASH	MISS CHEN LEE CHEW [SSH]	20	137,349	52.665
14 Sep 2021 - 14 Sep 2021 14 Sep 2021 - 14 Sep 2021	OCNCASH OCNCASH	MR TAN SIEW CHIN [SSH] MR TAN SIEW CHIN [DIR/CEO]	20	137,349	52.665 52.665
13 Sep 2021 - 13 Sep 2021	OVERSEA	MR TAY BEN SENG BENSON [DIR/CEO]	1,100	1,100	0.126
08 Sep 2021 - 08 Sep 2021 14 Sep 2021 - 14 Sep 2021	PADINI PARAGON	EMPLOYEES PROVIDENT FUND BOARD [SSH] MR LEE CHOON HEE [DIR/CEO]	-37 -25	36,460 930	5.542 1.345
14 Sep 2021 - 14 Sep 2021 13 Sep 2021 - 13 Sep 2021	PARAGON	MR LEE CHOON HEE [DIR/CEO]	-25	955	1.345
10 Sep 2021 - 10 Sep 2021	PARAGON	MR LEE CHOON HEE [DIR/CEO]	-10	1,166	1.686
09 Sep 2021 - 09 Sep 2021 09 Sep 2021 - 09 Sep 2021	PARKWD PARKWD	DATO' LIM CHEE MENG [SSH] LGB GROUP SDN BHD [SSH]	5,500 5,500	127,582 127,551	46.361 46.35
09 Sep 2021 - 09 Sep 2021	PARKWD	DATO' LIM CHEE MENG [SSH]	5,500	127,551	46.35
09 Sep 2021 - 09 Sep 2021	PARKWD	MR LIM CHIN SEAN [SSH]	5,500	127,551	46.35
09 Sep 2021 - 09 Sep 2021	PARKWD	ADIL CITA SDN BHD [SSH] It does not constitute financial advice and/or any investment rec	5,500	127,551	46.35



	Notice Period is 12 Se	ptember 2021	l - 18 September 2021)	Bought		
Symphon Symphon (symphon) Monoto (symphon Symphon) Symphon Symphon Symphon (symphon Symphon S	Effective Change Date	Stock Name	Buyer/ Seller Name [Classification]	/ (Sold)	No. of Shares Afte Trade ['000]	
						% Held
					_	46.35 46.35
MOMERNE MARCHER						46.35
	15 Sep 2021 - 15 Sep 2021		MR WING KWONG @ CHAN WING KWONG [DIR/CEO]			2.4
SWADER DESIGNATION OF MAKE REMOVED SERVICE SECURITY OF ASSEMBLY SERVICE SECURITY SECURIT					_	9.648
Stapp 2011 1989 201CHOME STANDER FROME PRODUCTION OF COMPOUND COMPOU						14.64
150-1902-11 150-1902-12 150-1902-12 150-1902-12 150-1902-12 150-1902-12 150-1902-12 		PBBANK				14.64
1969-201-1969-201 CHEMAL STATES SERVICE AMADES SERVICE AMADES SERVICE AMERICAN SERVICE AMADES SERVICE					-	7.707
1998 Degr. 1999					_	7.728 5.466
1988 (1989) (1					-	7.739
1900-000-11-10-12-12-12-12-12-12-12-12-12-12-12-12-12-					-	5.57
14400000000000000000000000000000000000	08 Sep 2021 - 08 Sep 2021	PCHEM	EMPLOYEES PROVIDENT FUND BOARD ("EPF BOARD") [SSH]	9,402	622,093	7.776
1998-201-1999-201FORMSCHOCKS <td></td> <td></td> <td></td> <td></td> <td></td> <td>5.385</td>						5.385
1989 (2007) (1989) 2017 OPEN STATE OF THE S					-	7.3
1969-100-100-100-100-100-100-100-100-100-10					-	13.114
1969-0201-1969-0201 PRETICU MARINOUS MARINOUS MARINOUS 1969-0201-1969-0201 PRESIDENT PRESI	08 Sep 2021 - 08 Sep 2021	PETGAS	EMPLOYEES PROVIDENT FUND BOARD ("EPF BOARD") [SSH]	230	259,372	13.108
						25.031
1400 200 100						25.03 25.031
				-417		5.31
OSEP 2017 1989 2011 PM MERCINET RECORD STORM 1,000 mm						12.403
Georgeone 1. Biological (1) Proc. 10 Proc.	10 Sep 2021 - 10 Sep 2021	PPB	EMPLOYEES PROVIDENT FUND BOARD [SSH]	489	176,281	12.391
1969 2011-1969 2012 2012 2012 2012 2012 2012 2013 20						12.357
1969 2007 1969 2007 2008					-	12.252 3.702
1366 1367						41.223
1949 1949		-				41.223
1969 2007 1969 2007 2007 2008 2008 2008 2008 2009	13 Sep 2021 - 13 Sep 2021	<u> </u>			-	12.141
1969 1969 2007 0.0 0		-				12.141
1949-0021-1969-0021 Q. BMC/USES ROUBERT FAMB DAMB [S96] 1947 19272 294		-			-	11.882
989-980-2019-089-02021 Q.L. BIANDERS BROWDERT FAND ROADERS PHILAD 1850, 100, 100, 100, 100, 100, 100 180, 100 180, 100, 100 180, 100 180, 100, 100 180, 100 180, 100 180, 100 180, 100 180, 100 180, 100 180, 100 180, 100 180, 100 180, 100 180, 100 180, 100 180, 100 180, 100 180, 100 180, 100 180, 100		-			-	7.913
1989 2015 0.5 0.0 0.					-	7.919
SEPS 1987 2017 0 0 0 PARE STOKES FOW DIDUCTION 177 28,336 1 1 28,366 1 28,567 1 28,567 1 28,576 1		QL				41.219
SESSION SESSION C. CHA SCONG FORD [SSIG] CENT SESSION CENT CENT SESSION		-				41.219
SESSES SESSES C. C. C. CAMERONS FATT [SING] C. C. C. C. C. C. C. C					-	12.137
1989-99-201- 08-99-2021 RECEAP					-	11.878
SERVICE SERVICE SECON TASKS RAMAN HISSHIN (SEP) SERVICE SECON SE	08 Sep 2021 - 08 Sep 2021	QL	CHIA SEONG FATT [DIR/CEO]	117	289,073	11.878
9.5 mg 2021-10 9 s p 2021-11 RECOV CLAN COLON SIN BID (SSI) 195.201 195.	08 Sep 2021 - 08 Sep 2021	QL	EMPLOYEES PROVIDENT FUND BOARD [SSH]		192,908	7.927
1959-1951-1959-2071 RECEAP CLEAR COLL SON BROUDSHIP 51 1952-21 51 50 50 50 50 50 50 5						58.43
99 Sep 2021 1 9 Sep 2021 1 RECKAPI CERRANA BARNAYA SIAN HOLISSHI 1 5.50 19.532 1 9.50 19.532 1 9.50 19.338 3 3 91 Sep 2021 1 13 Sep 2021 1 REX MIS DAMBERDANA AL KUNARETHAM (DIRECT) 9.50 19.338 3 3 91 Sep 2021 1 13 Sep 2021 1 REX MIS DAMBERDANA AL KUNARETHAM (SISH) 9.50 19.033 3 2 91 Sep 2021 1 13 Sep 2021 1 REX ARMATHAM SHAN SHIRL (SISH) 9.50 19.033 3 2 15 Sep 2021 1 13 Sep 2021 1 REX ARMATHAM SHAN SHIRL (SISH) 5.50 19.033 3 2 15 Sep 2021 1 13 Sep 2021 1 BRIBBANK MICHEL CHING CHIN SERBAN (DIPERBADANIAN) (SISH) 5.72 1.60 25.21 1 6.50 2.51,00 6.52 1.10 2.52,00 1.50 2.51,00 1.50 1.50 1.51 1.60 2.51,00 1.50 2.51,00 1.50 1.50 1.50 1.50 1.50 1.50 1.50 1.50 1.50 1.50 1.50 1.50 1.50 1.50 1.50 1.50 1.50 1.50 1.50						53.575 53.575
99 SP 2021-13 SP 2021 IRSC MR DARMENDAM AL KUNAMETNAM (SSH) 9,500 193.281 9 09 SP 2021-13 SP 2021 REX MR CHEE CHENG CHUN (DIDUTCI) 5,500 100.733 2 09 SP 2021-13 SP 2021 REX MR CHEE CHENG CHUN (SSH) 9,500 100.733 2 13 SP 2021-13 SP 2021 REX MCHEE CHENG CHUN (SSH) 5,500 103.33 2 13 SP 2021-13 SP 2021 RIBBANK GUNDLAN WANG PERSAMAN (DIPERBADANKA) (SSH) 572 16,679.75 4 14 SP 2021-13 SP 2021 RIBBANK GUNDLAN WANG PERSAMAN (DIPERBADANKA) (SSH) -100 22,230 6 15 SP 2021-13 SP 2021 RIBBANK CHANCUES PROVIDERT RUND BOARD (SSH) -1,146 1,574 4 15 SP 2021-13 SP 2021 STERBANK CHANCUES PROVIDERT RUND BOARD (SSH) -1,146 1,574 4 15 SP 2021-13 SP 2021 SCIEN ATT MAJ (MOHDER STRY) (BITCH) (BITCH) 1,360 1,677,102 4 14 SP 2021-13 SP 2021 SCIEN ATT MAJ (MOHDER STRY) (BITCH) (BITCH) 1,320 1,677,102 4 14 SP 2021-13 SP 2021					-	53.575
99 Spp 2021-13 Spp 2021 REX MR CHEE CHENG CHUN [DIRCEO] 9,500 130,733 2 09 Spp 2021-13 Spp 2021 REX DAMANITATIANS DN. BIDL [SSH] 9,500 190,733 2 15 Spp 2021-15 Spp 2021 REX MR CHEE CHENG CHUN [SSH] 9,500 190,733 2 15 Spp 2021-15 Spp 2021 RIBBANK CAMPULAN WANG PERSANAKI (DIFERRADANIAN) [SSH] -100 23,310 6 14 Spp 2021-14 Spp 2021 RIBBANK CAMPULAN WANG PERSANAKI (DIFERRADANIAN) [SSH] -100 22,260 6 10 Spp 2021-10 Spp 2021 RIBBANK CAMPULAN WANG PERSANAKI (DIFERRADANIAN) [SSH] -1,500 25,260 6 10 Spp 2021-10 Spp 2021 RIBBANK CAMPULAN WANG PERSANAKI (DIFERRADANIAN) [SSH] -1,500 1,560 1,560 1,560 1 1,560 1,560 1,560 1 1,560 1,560 1,560 1,560 1 1,560 1 1,560 1 1,570 1 1,560 1 1,570 1 1,560 1 1,570 1 1,560 1 1,571 1	09 Sep 2021 - 13 Sep 2021	REX	MR DARMENDRAN A/L KUNARETNAM [DIR/CEO]	9,500	193,283	39.185
09 Sep 2021-13 Sep 2021 REK DAMAM TAIPINS DN. BHD (SSH) 9,500 19,027.8 2 09 Sep 2021-13 Sep 2021 REMBANK MCREET CHING CHUR (SSH) 5,500 10,333 2 13 Sep 2021-13 Sep 2021 RIBBANK CAMPULAN MANN EPRSAMANA (DIFERBADANKA) (SSH) -572 1,667,975 4 14 Sep 2021-13 Sep 2021 RIBBANK KUMPULAN WANN EPRSAMANA (DIFERBADANKA) (SSH) -1,558 1,668,975 4 10 Sep 2021-10 Sep 2021 RIBBANK KUMPOVES PROVIDENT RUND BOARD (SSH) -1,558 1,668,974 4 15 SEP 2021-15 SEP 2021 RIBBANK EMPOVES PROVIDENT RUND BOARD (SSH) -1,568 1,670,105 4 15 SEP 2021-15 SEP 2021 SCH DATU HAIN MONDIN BIN HAIJ ISHAK (DIRCEG) 5 497 0 15 SEP 2021-15 SEP 2021 SCHWOLF PEC CHATTAL SIN BIN DISSH 13,800 1,600 1 14 SEP 2021-16 SEP 2021 SCHWOLF PEC CHATTAL SIN BIN DISSH 13,800 1,600 1 14 SEP 2021-16 SEP 2021 SCHWOLF PEC CHATTAL SIN BIN DISSH 1,700 1,600 1 14 SEP 2021					-	39.185
99 Spp 2021 - 13 Sep 2021 REX MR CHEE CHENG CHUN [SSH] 95 500 95,500 10,733 2 15 Sep 2021 - 15 Sep 2021 RIBBBANIK KUMPULON KERNON [SSH] 500 23,310 6 14 Sep 2021 - 15 Sep 2021 RIBBBANIK KUMPULON KERNON [SSH] 100 252,230 6 10 Sep 2021 - 10 Sep 2021 RIBBBANK KUMPULON KERNON [SSH] 1,00 1,366 1,670,00 1 10 Sep 2021 - 10 Sep 2021 RIBBBANK EMPLOYEES PROVIDENT FUND BOARD [SSH] 1,366 1,670,105 4 10 Sep 2021 - 10 Sep 2021 SCB DATU HAJI MOHDIN BIN HAJI ISHAK (DIRCEO) 5 472 4 11 Sep 2021 - 15 Sep 2021 SCHOWLE DATU HAJI MOHDIN BIN HAJI ISHAK (DIRCEO) 1,300 1,000 1 14 Sep 2021 - 14 Sep 2021 SCHOWLE PEG CARTA LAS DIR HOLSSHI 1,300 1,000 1 14 Sep 2021 - 14 Sep 2021 SCHOWLE PEG CARTA LAS DIR HOLSSHI 1,300 1,000 1 14 Sep 2021 - 15 Sep 2021 SCHOWLE PEG CARTA LAS DIR HOLSSHI 1,300 1,000 1 <td< td=""><td></td><td></td><td></td><td></td><td></td><td>26.504</td></td<>						26.504
15 Sep 2021 - 15 Sep 2021 RHBBANK RUMPULAN WANG PERSARANA (DIPERBADANKAN) (SSH) .572 .16673975 .1673976 .181890201 .181890201 .811890201 .811890201 .811890201 .811890201 .181890201 .811					-	26.504
14 Sep 2021 - 14 Sep 2021 RHBBANK RUMPULAN WANG PERSARAN (DIPERBADANKAN) [SSH] .1,000		RHBBANK	KUMPULAN WANG PERSARAAN (DIPERBADANKAN) [SSH]			6.222
10 Sep 2021 - 10 Sep 2021 RHBBANK	13 Sep 2021 - 13 Sep 2021	RHBBANK	EMPLOYEES PROVIDENT FUND BOARD [SSH]	-572	1,667,975	40.999
69 Sep 2021 - 09 Sep 2021 RHBBNAK EMPLOYEES PROVIDENT FUND BOARD [SSH] -1,346 1,376,105 4 08 Sep 2021 - 08 Sep 2021 RHBBNAK EMPLOYEES PROVIDENT FUND BOARD [SSH] -1,000 1,771,405 4 15 Sep 2021 - 19 Sep 2021 CSB OATU HAJI MOHDIN BIRH HAJI ISHAK [DIRVCEO] 5 497 0 10 Sep 2021 - 10 Sep 2021 CNOWLF DATO DR CHEW CHEN IN ESSH] 13,800 16,000 1 14 Sep 2021 - 14 Sep 2021 SCHWIGE PEG APITAL SON BHO ISSH] 13,800 16,000 1 14 Sep 2021 - 14 Sep 2021 SCHWIGE PEG APITAL SON BHO ISSH] 13,800 16,000 1 14 Sep 2021 - 15 Sep 2021 SCHWIGE PEG PLOIDING SON BHO [SSH] 3,800 61,000 4 15 Sep 2021 - 17 Sep 2021 SCHWICH MELEW PRING CHILD RE LEW AL CHOY [DIRVCEO] 40 12,356 3 15 Sep 2021 - 17 Sep 2021 SCHWICH MELEW PRING CHILD RE LEW AL CHOY [DIRVCEO] 40 12,356 3 15 Sep 2021 - 17 Sep 2021 SCHWICH MELEW PRING CHILD RE LEW AL CHOY [DIRVCEO] 40 12,356 3						6.209
68 Sep 2021 - 08 Sep 2021 RHBBMAW EMPLOYEES PROVIDENT FUND BOARD (SSH) 1,000 1,071,452 497 15 Sep 2021 - 15 Sep 2021 SCIB DATU HAJI MOHIDIN BIN HAJI ISHAK (DIRCCO) 5 497 0 14 Sep 2021 - 14 Sep 2021 SCIM DATU HAJI MOHIDIN BIN HAJI ISHAK (DIRCCO) 13,800 16,000 1 14 Sep 2021 - 14 Sep 2021 SCNWOLF PEG CAPITAL SDN BID (SSH) 13,800 16,000 1 17 Sep 2021 - 17 Sep 2021 SCNWOLF PEG CAPITAL SDN BID (SSH) 13,800 16,000 1 17 Sep 2021 - 17 Sep 2021 SCNWOLF-WA MR LIEW PENG CHURN ® LEWAH CHOY (DIRCCO) -50 614 1 18 Sep 2021 - 17 Sep 2021 SCNWOLF-WA MR LIEW PENG CHURN ® LEWAH CHOY (DIRCCO) -50 614 4 18 Sep 2021 - 17 Sep 2021 SCNWOLF-WA MR LIEW PENG CHURN ® LEWAH CHOY (DIRCCO) -50 614 4 18 Sep 2021 - 17 Sep 2021 SEDANIA DATUK NOOR AZRIN BIN MOHO NOOR (SISH) 40 123,536 3 19 Sep 2021 - 10 Sep 2021 SEDANIA DATUK NOOR AZRIN BIN MOHO NOOR (SISH) 30 123,536 3						41.013
10 Sep 2021 - 10 Sep 2021 SCIB DATU HAJI MOHIDIN BIN HAJI ISHAK [DIRVECD] 5 492 0 14 Sep 2021 - 14 Sep 2021 SCNWOLF DATO DR CHEW CHEN YEE (SSH) 13,800 16,000 1 14 Sep 2021 - 14 Sep 2021 SCNWOLF PEG FATHAL SDN BHD [SSH) 13,800 16,000 1 14 Sep 2021 - 14 Sep 2021 SCNWOLF-WA AR LUEW PENG CHUN B LIEW AH CHOY [DIRVECD] 200 414 0 15 Sep 2021 - 15 Sep 2021 SCNWOLF-WA AR LUEW PENG CHUN B LIEW AH CHOY [DIRVECD] 50 614 1 15 Sep 2021 - 15 Sep 2021 SCNWOLF-WA AR LUEW PENG CHUN B LIEW AH CHOY [DIRVECD] 40 12,536 3 15 Sep 2021 - 15 Sep 2021 SEDANIA DATUK NOOR AZRIN BIN MOHD NOOR [DIRVECD] 40 12,536 3 15 Sep 2021 - 10 Sep 2021 SEDANIA DATUK NOOR AZRIN BIN MOHD NOOR [DIRVECD] 30 12,346 3 10 Sep 2021 - 10 Sep 2021 SEBANIA DATUK NOOR AZRIN BIN MOHD NOOR [DIRVECD] 30 12,346 3 10 Sep 2021 - 10 Sep 2021 SEBONIA DATUK NOOR AZRIN BIN MOHD NOOR [DIRVECD] 30 12,346			1 1			41.084
14 Sep 2021 - 14 Sep 2021 SCNWOLF DATO DR CHEW CHEN YEE [SSH] 13,800 16,000 11 despe 2021 - 14 Sep 2021 SCNWOLF PEG CAPITAL SDN BHD [SSH] 13,800 16,000 11 despe 2021 - 14 Sep 2021 SCNWOLF PEG CAPITAL SDN BHD [SSH] 13,800 16,000 11 despe 2021 - 14 Sep 2021 SCNWOLF-WA MR LIEW PENG CHUEN B LIEW AH CHOY [DIR/CEO] 2:00 414 0 12 despe 2021 SCNWOLF-WA MR LIEW PENG CHUEN B LIEW AH CHOY [DIR/CEO] 5:50 614 1 10 sep 2021 - 10 Sep 2021 SCNWOLF-WA MR LIEW PENG CHUEN B LIEW AH CHOY [DIR/CEO] 5:50 614 1 10 sep 2021 - 10 Sep 2021 SCONNET MR SHUE YHSJEH BUERY (SSH) 5:43 48,832 6 1 1 1 1 1 1 1 1 1	15 Sep 2021 - 15 Sep 2021	SCIB	DATU HAJI MOHIDIN BIN HAJI ISHAK [DIR/CEO]	5	497	0.095
14 Sep 2021 - 14 Sep 2021 SCNWOLF PEG CAPITAL SDN BHD [SSH] 13,800 16,000 11 desp 2021 14 Sep 2021 SCNWOLF PEG HOLDING SDN. BHD. [SSH] 13,800 16,000 11 desp 2021 14 Sep 2021 SCNWOLF PEG HOLDING SDN. BHD. [SSH] 12 sep 2021 - 17 Sep 2021 SCNWOLF MR LEWP PENG CHUEN @ LEW AH CHOY [DIRCEO] 2-00 414 0 desp 2021 14 Sep 2021 SCNWOLF MR LEWP PENG CHUEN @ LEW AH CHOY [DIRCEO] 5-0 614 1 desp 2021 14 Sep 2021 SEDANIA DATUK NOOR AZRIN BIN WOHD NOOR [DIRCEO] 40 122,356 3 desp 2021 17 Sep 2021 SEDANIA DATUK NOOR AZRIN BIN MOHD NOOR [DIRCEO] 40 122,356 3 desp 2021 17 Sep 2021 SEDANIA DATUK NOOR AZRIN BIN MOHD NOOR [DIRCEO] 30 122,496 3 desp 2021 15 Sep 2021 SEDANIA DATUK NOOR AZRIN BIN MOHD NOOR [DIRCEO] 30 122,496 3 desp 2021 15 Sep 2021 SEBANIA DATUK NOOR AZRIN BIN MOHD NOOR [DIRCEO] 30 122,496 3 desp 2021 15 Sep 2021 SEBANIA DATUK NOOR AZRIN BIN MOHD NOOR [DIRCEO] 30 122,496 3 desp 2021 15 Sep 2021 SEBANIA DATUK NOOR AZRIN BIN MOHD NOOR [DIRCEO] 30 124,496 3 desp 2021 15 Sep 2021 SEBANIA DATUK NOOR AZRIN BIN MOHD NOOR [DIRCEO] 30 124,496 3 desp 2021 15 Sep 2021 SEBANIA DATUK NOOR AZRIN BIN MOHD NOOR [DIRCEO] 30 124,496 3 desp 2021 15 Sep 2021 SEBANIA DATUK NOOR AZRIN BIN MOHD NOOR [DIRCEO] 30 124,496 3 desp 2021 15 Sep 2021 SEBANIA DATUK NOOR AZRIN BIN MOHD NOOR [DIRCEO] 30 41,440 6 desp 2021 15 Sep 2021 SEBANIA DATUK NOOR AZRIN BIN MOHD NOOR [DIRCEO] 30 41,440 6 desp 2021 45 Sep 2021 SEBANIA DATUK NOOR AZRIN BIN MOHD NOOR [DIRCEO] 30 41,440 6 desp 2021 45 Sep 2021 SEBANIA DATUK NOOR AZRIN BIN MOHD NOOR [DIRCEO] 30 41,440 4 desp 2021 45 Sep 2021 5 SEB 2021 SEBANIA ABRON PLC [CREMENT SHAN SHAN SHAN SHAN SHAN SHAN SHAN SHAN						0.094
14 Sep 2021 - 14 Sep 2021 SCNWOLF-WA MR LEW PENG CHUEN B LEW AH CHOY [DIR/CEO] 200 414 0 0 12 Sep 2021 - 17 Sep 2021 SCNWOLF-WA MR LEW PENG CHUEN B LEW AH CHOY [DIR/CEO] 500 614 0 0 14 Sep 2021 - 17 Sep 2021 SCNWOLF-WA MR LEW PENG CHUEN B LEW AH CHOY [DIR/CEO] 500 614 0 0 0 0 0 0 0 0 0						10.157
14 Sep 2021 - 14 Sep 2021 SCHWOLF-WA MR LIEW PENG CHUEN @ LIEW AH CHOY [DIR/CEO] 5,433 483,832 6, 10 Sep 2021 - 19 Sep 2021 SCOMNET MR SHULE PHEJERRY (SSH) 5,433 483,832 6, 17 Sep 2021 - 17 Sep 2021 SCOMNET MR SHULE PHEJERRY (SSH) 5,433 483,832 6, 17 Sep 2021 - 17 Sep 2021 SEDANIA DATUK NOOR AZRIN BIN MOHD NOOR [DIR/CEO] 40 123,536 3, 10 Sep 2021 - 10 Sep 2021 SEDANIA DATUK NOOR AZRIN BIN MOHD NOOR [DIR/CEO] 30 123,496 3, 10 Sep 2021 - 10 Sep 2021 SEDANIA DATUK NOOR AZRIN BIN MOHD NOOR [DIR/CEO] 30 123,496 3, 10 Sep 2021 - 14 Sep 2021 SEDANIA DATUK NOOR AZRIN BIN MOHD NOOR [DIR/CEO] 30 132,496 3, 10 Sep 2021 - 14 Sep 2021 SERSOL DATO 'AWANG DAUD BIN AWANG PUTERA [DIR/CEO] 37 41,340 6, 14,340 6						10.157
09 Sep 2021 09 Sep 2021 SEONNIET MR SHIUE JYH-JEH @ JERRY ISSH] 5,433 483,832 6	17 Sep 2021 - 17 Sep 2021	SCNWOLF-WA	MR LIEW PENG CHUEN @ LIEW AH CHOY [DIR/CEO]	-200	414	0.788
17 Sep 2021 - 17 Sep 2021 SEDANIA DATUK NOOR AZRIN BIN MOHD NOOR (DIR/CEO) 40 123,536 3 17 Sep 2021 SEDANIA DATUK NOOR AZRIN BIN MOHD NOOR (SSH) 40 123,536 3 10 Sep 2021 SEDANIA DATUK NOOR AZRIN BIN MOHD NOOR (SSH) 30 123,496 3 10 Sep 2021 SEDANIA DATUK NOOR AZRIN BIN MOHD NOOR (SSH) 30 123,496 3 14 Sep 2021 SEBADIA DATUK NOOR AZRIN BIN MOHD NOOR (DIR/CEO) 30 123,496 3 14 Sep 2021 SEBBADK DATO' AWANG DAUB BIN AWANG PUTERA (DIR/CEO) 3-700 19,934 0 0 0 0 0 0 0 0 0	14 Sep 2021 - 14 Sep 2021	SCNWOLF-WA	MR LIEW PENG CHUEN @ LIEW AH CHOY [DIR/CEO]	-50	614	1.169
17 Sep 2021 - 17 Sep 2021 SEDANIA DATUK NOOR AZRIN BIN MOHD NOOR [SSH] 30 123,496 31 30 Sep 2021 - 10 Sep 2021 SEDANIA DATUK NOOR AZRIN BIN MOHD NOOR [SSH] 30 123,496 31 31 30 Sep 2021 SEDANIA DATUK NOOR AZRIN BIN MOHD NOOR [SSH] 30 123,496 31 31 32 32 32 32 32 32						64.076
10 Sep 2021 - 10 Sep 2021 SEDANIA DATUK NOOR AZRIN BIN MOHD NOOR (SEH) 30 123,496 31 10 Sep 2021 SEDANIA DATUK NOOR AZRIN BIN MOHD NOOR (DIR/CEO) 30 123,496 31 32 32,496 31 32 32 32 32 32 32 32						35.582 35.582
14 Sep 2021 14 Sep 2021 SERBADK DATOY AWANG DAUD BIN AWANG PUTERA [DIR/CEO] -3,700 19,934 0 09 Sep 2021 09 Sep 2021 SERSOL CREDIT SUISSE AG [SSH] -0.6 14,340 1						35.57
09 Sep 2021 - 09 Sep 2021 SERSOL CREDIT SUISSE AG [SSH] -0.6 14,340 6 09 Sep 2021 - 09 Sep 2021 SERSOL CREDIT SUISSE GROUP AG [SSH] -0.6 14,340 6 14 Sep 2021 - 15 Sep 2021 SHANG ABRON PICL (FORMERLY KNOWN AS STANDARD LIFE ABERDEEN PLC) [SSH] -884 35,384 8 14 Sep 2021 - 15 Sep 2021 SHANG ABERDEEN ASSET MANAGEMENT PLC [SSH] -884 35,384 8 14 Sep 2021 - 14 Sep 2021 SHANG ABERDEEN STANDARD INVESTMENTS (ASIA) LIMITED [SSH] -7 36,267 8 13 Sep 2021 - 13 Sep 2021 SHANG ABERDEEN ASSET MANAGEMENT PLC [SSH] -7 36,267 8 13 Sep 2021 - 13 Sep 2021 SHANG ABERDEEN ASSET MANAGEMENT PLC [SSH] -7 36,267 8 13 Sep 2021 - 10 Sep 2021 SHANG ABERDEEN ASSET MANAGEMENT PLC [SSH] -7 36,274 8 13 Sep 2021 - 10 Sep 2021 SHANG ABERDEEN STANDARD INVESTMENTS (ASIA) LIMITED [SSH] -47 36,274 8 13 Sep 2021 - 10 Sep 2021 SHANG ABRON PLC (FORMERLY KNOWN AS STANDARD LIFE ABERDEEN PLC) [SSH] -47 <t< td=""><td>10 Sep 2021 - 10 Sep 2021</td><td>SEDANIA</td><td>DATUK NOOR AZRIN BIN MOHD NOOR [DIR/CEO]</td><td>30</td><td>123,496</td><td>35.57</td></t<>	10 Sep 2021 - 10 Sep 2021	SEDANIA	DATUK NOOR AZRIN BIN MOHD NOOR [DIR/CEO]	30	123,496	35.57
09 Sep 2021 - 09 Sep 2021 SERSOL CREDIT SUISSE GROUP AG [SSH] -0.6 14,340 6 14 Sep 2021 - 15 Sep 2021 SHANG ABRON PLC (FORMERLY KNOWN AS STANDARD LIFE ABERDEEN PLC) [SSH] -884 35,384 8 14 Sep 2021 - 15 Sep 2021 SHANG ABERDEEN ASSET MANAGEMENT PLC [SSH] -884 35,384 8 14 Sep 2021 - 13 Sep 2021 SHANG ABERDEEN STANDARD LINVESTMENTS (ASIA) LIMITED [SSH] -7 36,267 8 13 Sep 2021 - 13 Sep 2021 SHANG ABERDEEN ASSET MANAGEMENT PLC [SSH] -7 36,267 8 13 Sep 2021 - 13 Sep 2021 SHANG ABERDEEN ASSET MANAGEMENT PLC [SSH] -7 28,733 6 13 Sep 2021 - 13 Sep 2021 SHANG ABERDEEN ASSET MANAGEMENT PLC [SSH] -7 28,733 6 13 Sep 2021 - 09 Sep 2021 SHANG ABERDEEN ASSET MANAGEMENT PLC [SSH] -7 28,733 6 09 Sep 2021 - 09 Sep 2021 SHANG ABERDEEN ASSET MANAGEMENT PLC [SSH] -47 36,274 8 09 Sep 2021 - 09 Sep 2021 SHANG ABERDEEN ASSET MANAGEMENT PLC [SSH] -47 36,274 8						0.537
14 Sep 2021 - 15 Sep 2021 SHANG ABRDN PLC (FORMERLY KNOWN AS STANDARD LIFE ABERDEEN PLC) (SSH) -884 35,384 8 14 Sep 2021 - 15 Sep 2021 SHANG ABERDEEN ASSET MANAGEMENT PLC (SSH) -884 35,384 8 14 Sep 2021 - 13 Sep 2021 SHANG ABERDEEN STANDARD INVESTMENTS (ASIA) LIMITED (SSH) -0.5 28,733 6 13 Sep 2021 - 13 Sep 2021 SHANG ABRON PLC (FORMERLY KNOWN AS STANDARD LIFE ABERDEEN PLC) (SSH) -7 36,267 8 13 Sep 2021 - 13 Sep 2021 SHANG ABERDEEN STANDARD INVESTMENTS (ASIA) LIMITED (SSH) -7 36,267 8 13 Sep 2021 - 13 Sep 2021 SHANG ABERDEEN STANDARD INVESTMENTS (ASIA) LIMITED (SSH) -7 36,274 8 09 Sep 2021 - 09 Sep 2021 SHANG ABERDEEN ASSET MANAGEMENT PLC (SSH) -7 36,274 8 09 Sep 2021 - 09 Sep 2021 SHANG ABERDEEN STANDARD INVESTMENTS (ASIA) LIMITED (SSH) -47 36,274 8 09 Sep 2021 - 09 Sep 2021 SHANG ABERDEEN STANDARD INVESTMENTS (ASIA) LIMITED (SSH) -47 36,274 8 13 Sep 2021 - 09 Sep 2021 SIME AMANAHARYA T						6.101
14 Sep 2021 - 15 Sep 2021 SHANG ABERDEEN ASSET MANAGEMENT PLC [SSH] -884 35,384 8 14 Sep 2021 - 14 Sep 2021 SHANG ABERDEEN STANDARD INVESTMENTS (ASIA) LIMITED [SSH] -0.5 28,733 6 13 Sep 2021 - 13 Sep 2021 SHANG ABRDD PLC (FORMERLY KNOWN AS STANDARD LIFE ABERDEEN PLC) [SSH] -7 36,267 8 13 Sep 2021 - 13 Sep 2021 SHANG ABERDEEN ASSET MANAGEMENT PLC [SSH] -7 28,733 6 09 Sep 2021 - 13 Sep 2021 SHANG ABERDEEN STANDARD INVESTMENTS (ASIA) LIMITED [SSH] -7 28,734 6 09 Sep 2021 - 09 Sep 2021 SHANG ABERDEEN ASSET MANAGEMENT PLC [SSH] -47 36,274 8 09 Sep 2021 - 09 Sep 2021 SHANG ABERDEEN ASSET MANAGEMENT PLC [SSH] -47 36,274 8 09 Sep 2021 - 09 Sep 2021 SHANG ABERDEEN ASSET MANAGEMENT PLC [SSH] -47 36,274 8 09 Sep 2021 - 09 Sep 2021 SHANG ABERDEEN STANDARD INVESTMENTS (ASIA) LIMITED [SSH] -47 36,274 8 13 Sep 2021 - 19 Sep 2021 SIME AMANAHAYA TRUSTEES BERHAD - AMANAH SHAMB BUMIPUTERA [SSH]						8.042
13 Sep 2021 - 13 Sep 2021 SHANG ABRDN PLC (FORMERLY KNOWN AS STANDARD LIFE ABERDEEN PLC) (SSH) -7 36,267 8 13 Sep 2021 - 13 Sep 2021 SHANG ABERDEEN ASSET MANAGEMENT PLC (SSH) -7 36,267 8 13 Sep 2021 - 13 Sep 2021 SHANG ABERDEEN STANDARD INVESTMENTS (ASIA) LIMITED (SSH) -7 28,733 6 09 Sep 2021 - 09 Sep 2021 SHANG ABERDEEN ASSET MANAGEMENT PLC (SSH) -47 36,274 8 09 Sep 2021 - 09 Sep 2021 SHANG ABERDEEN ASSET MANAGEMENT PLC (SSH) -47 36,274 8 09 Sep 2021 - 09 Sep 2021 SHANG ABERDEEN ASSET MANAGEMENT PLC (SSH) -47 36,274 8 09 Sep 2021 - 09 Sep 2021 SHANG ABERDEEN STANDARD INVESTMENTS (ASIA) LIMITED (SSH) -47 28,740 6 13 Sep 2021 - 10 Sep 2021 SIME AMANAHRAYA TRUSTEES BERHAD - AMANAH SAHAM BUMIPUTERA (SSH) -1,765 2,816,757 4 10 Sep 2021 - 10 Sep 2021 SIME EMPLOYEES PROVIDENT FUND BOARD (SSH) -1,736 622,786 9 09 Sep 2021 - 09 Sep 2021 SIME AMANAHRAYA TRUSTEES BERHAD - AMANAH SAHAM BUMIPUTERA (SHANG		-884		8.042
13 Sep 2021 - 13 Sep 2021 SHANG ABERDEEN ASSET MANAGEMENT PLC [SSH] -7 36,267 8 13 Sep 2021 - 13 Sep 2021 SHANG ABERDEEN STANDARD INVESTMENTS (ASIA) LIMITED [SSH] -7 28,733 6 09 Sep 2021 - 09 Sep 2021 SHANG ABERDEEN ASSET MANAGEMENT PLC [SSH] -47 36,274 8 09 Sep 2021 - 09 Sep 2021 SHANG ABRON PLC (FORMERLY KNOWN AS STANDARD LIFE ABERDEEN PLC) [SSH] -47 36,274 8 09 Sep 2021 - 09 Sep 2021 SHANG ABERDEEN STANDARD INVESTMENTS (ASIA) LIMITED [SSH] -47 28,740 6 13 Sep 2021 - 14 Sep 2021 SIME AMANAHRAYA TRUSTEES BERHAD - AMANAH SAHAM BUMIPUTERA [SSH] -1,765 2,816,757 4 13 Sep 2021 - 10 Sep 2021 SIME EMPLOYEES PROVIDENT FUND BOARD [SSH] -1,765 2,620,784 9 10 Sep 2021 - 09 Sep 2021 SIME EMPLOYEES PROVIDENT FUND BOARD [SSH] -1,736 622,786 9 10 Sep 2021 - 09 Sep 2021 SIME EMPLOYEES PROVIDENT FUND BOARD [SSH] -1,736 622,786 9 10 Sep 2021 - 09 Sep 2021 SIME EL EMPLOYEES PROVIDENT FUND BOARD [SSH] <td></td> <td></td> <td></td> <td></td> <td></td> <td>6.53</td>						6.53
13 Sep 2021 - 13 Sep 2021 SHANG ABERDEEN STANDARD INVESTMENTS (ASIA) LIMITED (SSH) -7 28,733 6 09 Sep 2021 - 09 Sep 2021 SHANG ABERDEEN ASSET MANAGEMENT PLC (SSH) -47 36,274 8 09 Sep 2021 - 09 Sep 2021 SHANG ABRDN PLC (FORMERLY KNOWN AS STANDARD LIFE ABERDEEN PLC) (SSH) -47 36,274 8 09 Sep 2021 - 09 Sep 2021 SHANG ABERDEEN STANDARD INVESTMENTS (ASIA) LIMITED (SSH) -47 28,740 6 13 Sep 2021 - 14 Sep 2021 SIME AMANAHRAYA TRUSTEES BERHAD - AMANAH SAHAM BUMIPUTERA (SSH) -1,765 2,816,757 4 13 Sep 2021 - 13 Sep 2021 SIME EMPLOYEES PROVIDENT FUND BOARD (SSH) 614 621,398 9 10 Sep 2021 - 09 Sep 2021 SIME EMPLOYEES PROVIDENT FUND BOARD (SSH) -1,736 622,786 9 90 Sep 2021 - 09 Sep 2021 SIME EMPLOYEES PROVIDENT FUND BOARD (SSH) -1,736 622,786 9 90 Sep 2021 - 09 Sep 2021 SIME EMPLOYEES PROVIDENT FUND BOARD (SSH) -36 2,818,522 4 08 Sep 2021 - 13 Sep 2021 SIMEPLT EMPLOYEES PROVIDENT FUND BOARD (SSH)						8.243 8.243
09 Sep 2021 - 09 Sep 2021 SHANG ABERDEEN ASSET MANAGEMENT PLC (SSH) -47 36,274 8 09 Sep 2021 - 09 Sep 2021 SHANG ABRDN PLC (FORMERLY KNOWN AS STANDARD LIFE ABERDEEN PLC) (SSH) -47 36,274 8 09 Sep 2021 - 09 Sep 2021 SHANG ABERDEEN STANDARD INVESTMENTS (ASIA) LIMITED [SSH] -47 28,740 6 13 Sep 2021 - 14 Sep 2021 SIME AMANAHRAYA TRUSTEES BERHAD - AMANAH SAHAM BUMIPUTERA (SSH) -1,765 2,816,757 4 13 Sep 2021 - 13 Sep 2021 SIME EMPLOYEES PROVIDENT FUND BOARD (SSH) 614 621,398 9 10 Sep 2021 - 10 Sep 2021 SIME EMPLOYEES PROVIDENT FUND BOARD (SSH) -2,002 620,784 9 90 Sep 2021 - 09 Sep 2021 SIME EMPLOYEES PROVIDENT FUND BOARD (SSH) -1,736 622,786 9 90 Sep 2021 - 09 Sep 2021 SIME EMPLOYEES PROVIDENT FUND BOARD (SSH) -1,002 624,522 9 10 Sep 2021 - 08 Sep 2021 SIME EMPLOYEES PROVIDENT FUND BOARD (SSH) -36 2,818,522 4 10 Sep 2021 - 13 Sep 2021 SIMEPLT EMPLOYEES PROVIDENT FUND BOARD (SSH) <						6.53
09 Sep 2021 - 09 Sep 2021 SHANG ABERDEEN STANDARD INVESTMENTS (ASIA) LIMITED [SSH] -47 28,740 6 13 Sep 2021 - 14 Sep 2021 SIME AMANAHRAYA TRUSTEES BERHAD - AMANAH SUMIPUTERA [SSH] -1,765 2,816,757 4 13 Sep 2021 - 13 Sep 2021 SIME EMPLOYEES PROVIDENT FUND BOARD [SSH] 614 621,398 9 10 Sep 2021 - 10 Sep 2021 SIME EMPLOYEES PROVIDENT FUND BOARD [SSH] -2,002 620,784 9 09 Sep 2021 - 09 Sep 2021 SIME EMPLOYEES PROVIDENT FUND BOARD [SSH] -1,736 622,786 9 09 Sep 2021 - 09 Sep 2021 SIME EMPLOYEES PROVIDENT FUND BOARD [SSH] -36 2,818,522 4 08 Sep 2021 - 08 Sep 2021 SIME EMPLOYEES PROVIDENT FUND BOARD [SSH] -3,000 624,522 9 10 Sep 2021 - 13 Sep 2021 SIMEPLT EMPLOYEES PROVIDENT FUND BOARD [SSH] -1,002 1,168,521 11 13 Sep 2021 - 10 Sep 2021 SIMEPLT KUMPULAN WANG PERSARAAN (DIPERBADANKAN) [SSH] 150 449,104 6 07 Sep 2021 - 10 Sep 2021 SIMEPLT KUMPULAN WANG PERSARAAN (DIPERBADANKAN) [SSH] <t< td=""><td></td><td></td><td></td><td></td><td></td><td>8.244</td></t<>						8.244
13 Sep 2021 - 14 Sep 2021 SIME AMANAHRAYA TRUSTEES BERHAD - AMANAH SHAM BUMIPUTERA [SSH] -1,765 2,816,757 4 13 Sep 2021 - 13 Sep 2021 SIME EMPLOYEES PROVIDENT FUND BOARD [SSH] 614 621,398 9 10 Sep 2021 - 10 Sep 2021 SIME EMPLOYEES PROVIDENT FUND BOARD [SSH] -2,002 620,784 9 09 Sep 2021 - 09 Sep 2021 SIME EMPLOYEES PROVIDENT FUND BOARD [SSH] -1,736 622,786 9 09 Sep 2021 - 09 Sep 2021 SIME AMANAHRAYA TRUSTEES BERHAD - AMANAH SAHAM BUMIPUTERA [SSH] -36 2,818,522 4 08 Sep 2021 - 08 Sep 2021 SIME EMPLOYEES PROVIDENT FUND BOARD [SSH] -3,000 624,522 9 10 Sep 2021 - 13 Sep 2021 SIMEPLT EMPLOYEES PROVIDENT FUND BOARD [SSH] -1,002 1,168,521 1 13 Sep 2021 - 10 Sep 2021 SIMEPLT KUMPULAN WANG PERSARAAN (DIPERBADANKAN) [SSH] 150 449,104 6 09 Sep 2021 - 10 Sep 2021 SIMEPLT KUMPULAN WANG PERSARAAN (DIPERBADANKAN) [SSH] 49 448,954 6 07 Sep 2021 - 10 Sep 2021 SIMEPLT EMPLOYEES PROVIDENT FUND BOARD [SSH] </td <td></td> <td></td> <td></td> <td></td> <td></td> <td>8.244</td>						8.244
13 Sep 2021 - 13 Sep 2021 SIME EMPLOYEES PROVIDENT FUND BOARD [SSH] 614 621,398 9 10 Sep 2021 - 10 Sep 2021 SIME EMPLOYEES PROVIDENT FUND BOARD [SSH] -2,002 620,784 9 09 Sep 2021 - 09 Sep 2021 SIME EMPLOYEES PROVIDENT FUND BOARD [SSH] -1,736 622,786 9 09 Sep 2021 - 09 Sep 2021 SIME AMANAHRAYA TRUSTEES BERHAD - AMANAH SUMIPUTERA [SSH] -36 2,818,522 4 08 Sep 2021 - 08 Sep 2021 SIME EMPLOYEES PROVIDENT FUND BOARD [SSH] -3,000 624,522 9 10 Sep 2021 - 13 Sep 2021 SIMEPLT EMPLOYEES PROVIDENT FUND BOARD [SSH] -1,002 1,168,521 1 13 Sep 2021 - 13 Sep 2021 SIMEPLT KUMPULAN WANG PERSARAAN (DIPERBADANKAN) [SSH] 150 449,104 6 09 Sep 2021 - 09 Sep 2021 SIMEPLT KUMPULAN WANG PERSARAAN (DIPERBADANKAN) [SSH] 49 448,954 6 07 Sep 2021 - 10 Sep 2021 SIMEPLT KUMPULAN WANG PERSARAAN (DIPERBADANKAN) [SSH] 49 448,954 6 07 Sep 2021 - 10 Sep 2021 SIMEPLT EMPLOYEES PROVIDENT FUND BOARD [SSH] -1,66						6.532
10 Sep 2021 - 10 Sep 2021 SIME EMPLOYEES PROVIDENT FUND BOARD [SSH] -2,002 620,784 9 09 Sep 2021 - 09 Sep 2021 SIME EMPLOYEES PROVIDENT FUND BOARD [SSH] -1,736 622,786 9 09 Sep 2021 - 09 Sep 2021 SIME AMANAHRAYA TRUSTEES BERHAD - AMANAH SUMIPUTERA [SSH] -36 2,818,522 4 08 Sep 2021 - 08 Sep 2021 SIME EMPLOYEES PROVIDENT FUND BOARD [SSH] -3,000 624,522 9 10 Sep 2021 - 13 Sep 2021 SIMEPLT EMPLOYEES PROVIDENT FUND BOARD [SSH] -1,002 1,168,521 11 13 Sep 2021 - 13 Sep 2021 SIMEPLT KUMPULAN WANG PERSARAAN (DIPERBADANKAN) [SSH] 150 449,104 6 09 Sep 2021 - 09 Sep 2021 SIMEPLT KUMPULAN WANG PERSARAAN (DIPERBADANKAN) [SSH] 49 448,954 6 07 Sep 2021 - 10 Sep 2021 SIMEPLT KUMPULAN WANG PERSARAAN (DIPERBADANKAN) [SSH] 49 448,954 6 07 Sep 2021 - 08 Sep 2021 SIMEPLT EMPLOYEES PROVIDENT FUND BOARD [SSH] -1,667 1,170,103 1 09 Sep 2021 - 09 Sep 2021 SIMEPROP EMPLOYEES PROVIDENT FUND BOARD [SSH]						9.135
09 Sep 2021 - 09 Sep 2021 SIME AMANAHRAYA TRUSTEES BERHAD - AMANAH SUMIPUTERA [SSH] -36 2,818,522 4 08 Sep 2021 - 08 Sep 2021 SIME EMPLOYEES PROVIDENT FUND BOARD [SSH] -3,000 624,522 9 10 Sep 2021 - 13 Sep 2021 SIMEPLT EMPLOYEES PROVIDENT FUND BOARD [SSH] -1,002 1,168,521 1 13 Sep 2021 - 13 Sep 2021 SIMEPLT KUMPULAN WANG PERSARAAN (DIPERBADANKAN) [SSH] 150 449,104 6 09 Sep 2021 - 09 Sep 2021 SIMEPLT KUMPULAN WANG PERSARAAN (DIPERBADANKAN) [SSH] 49 448,954 6 07 Sep 2021 - 10 Sep 2021 SIMEPLT KUMPULAN WANG PERSARAAN (DIPERBADANKAN) [SSH] 49 448,954 6 07 Sep 2021 - 08 Sep 2021 SIMEPLT EMPLOYEES PROVIDENT FUND BOARD [SSH] -1,667 1,170,103 11 09 Sep 2021 - 09 Sep 2021 SIMEPROP EMPLOYEES PROVIDENT FUND BOARD [SSH] -200 636,265 9 08 Sep 2021 - 08 Sep 2021 SIMERROP EMPLOYEES PROVIDENT FUND BOARD [SSH] -400 636,465 9 10 Sep 2021 - 10 Sep 2021 SINARAN ORIENTED MEDIA HOLDINGS LIMITED [SSH]						9.126
08 Sep 2021 - 08 Sep 2021 SIME EMPLOYEES PROVIDENT FUND BOARD [SSH] -3,000 624,522 9 10 Sep 2021 - 13 Sep 2021 SIMEPLT EMPLOYEES PROVIDENT FUND BOARD [SSH] -1,002 1,168,521 1 13 Sep 2021 - 13 Sep 2021 SIMEPLT KUMPULAN WANG PERSARAAN (DIPERBADANKAN) [SSH] 150 449,104 6 09 Sep 2021 - 09 Sep 2021 SIMEPLT EMPLOYEES PROVIDENT FUND BOARD [SSH] -581 1,169,523 1 10 Sep 2021 - 10 Sep 2021 SIMEPLT KUMPULAN WANG PERSARAAN (DIPERBADANKAN) [SSH] 49 448,954 6 07 Sep 2021 - 08 Sep 2021 SIMEPLT EMPLOYEES PROVIDENT FUND BOARD [SSH] -1,667 1,170,103 11 09 Sep 2021 - 09 Sep 2021 SIMEPROP EMPLOYEES PROVIDENT FUND BOARD [SSH] -200 636,265 9 08 Sep 2021 - 08 Sep 2021 SIMERROP EMPLOYEES PROVIDENT FUND BOARD [SSH] -400 636,465 9 10 Sep 2021 - 10 Sep 2021 SINARAN ORIENTED MEDIA HOLDINGS LIMITED [SSH] 10,400 135,000 11 15 Sep 2021 - 15 Sep 2021 SKPRES KUMPULAN WANG PERSARAAN (DIPERBADANKAN) [SSH] <td< td=""><td>09 Sep 2021 - 09 Sep 2021</td><td>SIME</td><td>EMPLOYEES PROVIDENT FUND BOARD [SSH]</td><td>-1,736</td><td>622,786</td><td>9.155</td></td<>	09 Sep 2021 - 09 Sep 2021	SIME	EMPLOYEES PROVIDENT FUND BOARD [SSH]	-1,736	622,786	9.155
10 Sep 2021 - 13 Sep 2021 SIMEPLT EMPLOYEES PROVIDENT FUND BOARD [SSH] -1,002 1,168,521 1 13 Sep 2021 - 13 Sep 2021 SIMEPLT KUMPULAN WANG PERSARAAN (DIPERBADANKAN) [SSH] 150 449,104 6 09 Sep 2021 - 09 Sep 2021 SIMEPLT EMPLOYEES PROVIDENT FUND BOARD [SSH] -581 1,169,523 1 10 Sep 2021 - 10 Sep 2021 SIMEPLT KUMPULAN WANG PERSARAAN (DIPERBADANKAN) [SSH] 49 448,954 6 07 Sep 2021 - 08 Sep 2021 SIMEPLT EMPLOYEES PROVIDENT FUND BOARD [SSH] -1,667 1,170,103 1 09 Sep 2021 - 09 Sep 2021 SIMEPROP EMPLOYEES PROVIDENT FUND BOARD [SSH] -200 636,265 9 08 Sep 2021 - 08 Sep 2021 SIMEPROP EMPLOYEES PROVIDENT FUND BOARD [SSH] -400 636,465 9 10 Sep 2021 - 10 Sep 2021 SINARAN ORIENTED MEDIA HOLDINGS LIMITED [SSH] 10,400 135,000 1 15 Sep 2021 - 15 Sep 2021 SKPRES KUMPULAN WANG PERSARAAN (DIPERBADANKAN) [SSH] -50 147,498 9 13 Sep 2021 - 13 Sep 2021 SKPRES EMPLOYEES PROVIDENT FUND BOARD [SSH] 89						41.433
13 Sep 2021 - 13 Sep 2021 SIMEPLT KUMPULAN WANG PERSARAAN (DIPERBADANKAN) [SSH] 150 449,104 6 09 Sep 2021 - 09 Sep 2021 SIMEPLT EMPLOYEES PROVIDENT FUND BOARD [SSH] -581 1,169,523 11 10 Sep 2021 - 10 Sep 2021 SIMEPLT KUMPULAN WANG PERSARAAN (DIPERBADANKAN) [SSH] 49 448,954 6 07 Sep 2021 - 08 Sep 2021 SIMEPLT EMPLOYEES PROVIDENT FUND BOARD [SSH] -1,667 1,170,103 11 09 Sep 2021 - 09 Sep 2021 SIMEPROP EMPLOYEES PROVIDENT FUND BOARD [SSH] -200 636,265 9 08 Sep 2021 - 08 Sep 2021 SIMEPROP EMPLOYEES PROVIDENT FUND BOARD [SSH] -400 636,465 9 10 Sep 2021 - 10 Sep 2021 SINARAN ORIENTED MEDIA HOLDINGS LIMITED [SSH] 10,400 135,000 11 15 Sep 2021 - 15 Sep 2021 SKPRES KUMPULAN WANG PERSARAAN (DIPERBADANKAN) [SSH] -50 147,498 9 13 Sep 2021 - 13 Sep 2021 SKPRES EMPLOYEES PROVIDENT FUND BOARD [SSH] 89 83,897 5 14 Sep 2021 - 14 Sep 2021 SKPRES KUMPULAN WANG PERSARAAN (DIPERBADANKAN) [SSH] -60 147,548 9					-	9.181
09 Sep 2021 - 09 Sep 2021 SIMEPLT EMPLOYEES PROVIDENT FUND BOARD [SSH] -581 1,169,523 1 10 Sep 2021 - 10 Sep 2021 SIMEPLT KUMPULAN WANG PERSARAAN (DIPERBADANKAN) [SSH] 49 448,954 6 07 Sep 2021 - 08 Sep 2021 SIMEPLT EMPLOYEES PROVIDENT FUND BOARD [SSH] -1,667 1,170,103 1 09 Sep 2021 - 09 Sep 2021 SIMEPROP EMPLOYEES PROVIDENT FUND BOARD [SSH] -200 636,265 9 08 Sep 2021 - 08 Sep 2021 SIMEPROP EMPLOYEES PROVIDENT FUND BOARD [SSH] -400 636,465 9 10 Sep 2021 - 10 Sep 2021 SINARAN ORIENTED MEDIA HOLDINGS LIMITED [SSH] 10,400 135,000 11 15 Sep 2021 - 15 Sep 2021 SKPRES KUMPULAN WANG PERSARAAN (DIPERBADANKAN) [SSH] -50 147,498 9 13 Sep 2021 - 13 Sep 2021 SKPRES EMPLOYEES PROVIDENT FUND BOARD [SSH] 89 83,897 5 14 Sep 2021 - 14 Sep 2021 SKPRES KUMPULAN WANG PERSARAAN (DIPERBADANKAN) [SSH] -60 147,548 9						6.494
07 Sep 2021 - 08 Sep 2021 SIMEPLT EMPLOYEES PROVIDENT FUND BOARD [SSH] -1,667 1,170,103 1 09 Sep 2021 - 09 Sep 2021 SIMEPROP EMPLOYEES PROVIDENT FUND BOARD [SSH] -200 636,265 9 08 Sep 2021 - 08 Sep 2021 SIMEPROP EMPLOYEES PROVIDENT FUND BOARD [SSH] -400 636,465 9 10 Sep 2021 - 10 Sep 2021 SINARAN ORIENTED MEDIA HOLDINGS LIMITED [SSH] 10,400 135,000 11 15 Sep 2021 - 15 Sep 2021 SKPRES KUMPULAN WANG PERSARAAN (DIPERBADANKAN) [SSH] -50 147,498 9 13 Sep 2021 - 13 Sep 2021 SKPRES EMPLOYEES PROVIDENT FUND BOARD [SSH] 89 83,897 5 14 Sep 2021 - 14 Sep 2021 SKPRES KUMPULAN WANG PERSARAAN (DIPERBADANKAN) [SSH] -60 147,548 9						16.911
09 Sep 2021 - 09 Sep 2021 SIMEPROP EMPLOYEES PROVIDENT FUND BOARD [SSH] -200 636,265 9 08 Sep 2021 - 08 Sep 2021 SIMEPROP EMPLOYEES PROVIDENT FUND BOARD [SSH] -400 636,465 9 10 Sep 2021 - 10 Sep 2021 SINARAN ORIENTED MEDIA HOLDINGS LIMITED [SSH] 10,400 135,000 11 15 Sep 2021 - 15 Sep 2021 SKPRES KUMPULAN WANG PERSARAAN (DIPERBADANKAN) [SSH] -50 147,498 9 13 Sep 2021 - 13 Sep 2021 SKPRES EMPLOYEES PROVIDENT FUND BOARD [SSH] 89 83,897 5 14 Sep 2021 - 14 Sep 2021 SKPRES KUMPULAN WANG PERSARAAN (DIPERBADANKAN) [SSH] -60 147,548 9	10 Sep 2021 - 10 Sep 2021	SIMEPLT	KUMPULAN WANG PERSARAAN (DIPERBADANKAN) [SSH]	49	448,954	6.491
08 Sep 2021 - 08 Sep 2021 SIMEPROP EMPLOYEES PROVIDENT FUND BOARD [SSH] -400 636,465 9 10 Sep 2021 - 10 Sep 2021 SINARAN ORIENTED MEDIA HOLDINGS LIMITED [SSH] 10,400 135,000 11 15 Sep 2021 - 15 Sep 2021 SKPRES KUMPULAN WANG PERSARAAN (DIPERBADANKAN) [SSH] -50 147,498 9 13 Sep 2021 - 13 Sep 2021 SKPRES EMPLOYEES PROVIDENT FUND BOARD [SSH] 89 83,897 5 14 Sep 2021 - 14 Sep 2021 SKPRES KUMPULAN WANG PERSARAAN (DIPERBADANKAN) [SSH] -60 147,548 9						16.92
10 Sep 2021 - 10 Sep 2021 SINARAN ORIENTED MEDIA HOLDINGS LIMITED [SSH] 10,400 135,000 11 15 Sep 2021 - 15 Sep 2021 SKPRES KUMPULAN WANG PERSARAAN (DIPERBADANKAN) [SSH] -50 147,498 9 13 Sep 2021 - 13 Sep 2021 SKPRES EMPLOYEES PROVIDENT FUND BOARD [SSH] 89 83,897 5 14 Sep 2021 - 14 Sep 2021 SKPRES KUMPULAN WANG PERSARAAN (DIPERBADANKAN) [SSH] -60 147,548 9						9.356
15 Sep 2021 - 15 Sep 2021 SKPRES KUMPULAN WANG PERSARAAN (DIPERBADANKAN) [SSH] -50 147,498 9 13 Sep 2021 - 13 Sep 2021 SKPRES EMPLOYEES PROVIDENT FUND BOARD [SSH] 89 83,897 5 14 Sep 2021 - 14 Sep 2021 SKPRES KUMPULAN WANG PERSARAAN (DIPERBADANKAN) [SSH] -60 147,548 9			<u> </u>			9.359
13 Sep 2021 - 13 Sep 2021 SKPRES EMPLOYEES PROVIDENT FUND BOARD [SSH] 89 83,897 5. 14 Sep 2021 - 14 Sep 2021 SKPRES KUMPULAN WANG PERSARAAN (DIPERBADANKAN) [SSH] -60 147,548 9.						9.441
		SKPRES	EMPLOYEES PROVIDENT FUND BOARD [SSH]		83,897	5.37
10 Sep 2021 - 10 Sep 2021 SKPRES EMPLOYEES PROVIDENT FUND BOARD [SSH] -95 83,808 5.						9.444
13 Sep 2021 - 13 Sep 2021 SKPRES KUMPULAN WANG PERSARAAN (DIPERBADANKAN) [SSH] -200 147,608 9.						5.364
					-	9.448 5.37
						9.461

ffective Change Date	Stock Name	Buyer/ Seller Name [Classification]	Bought / (Sold)	No. of Sha Trade [
rrective Change Date	Stock Name	buyer/ Seller Name [Classification]	['000] Total	Total	% H
08 Sep 2021 - 08 Sep 2021	SKPRES	EMPLOYEES PROVIDENT FUND BOARD [SSH]	-650	84,146	5.386
10 Sep 2021 - 10 Sep 2021	SMILE	DATO DR. WONG RUEN YUAN [DIR/CEO]	300	129,771	51.82
0 Sep 2021 - 10 Sep 2021	SMILE	DATO DR. WONG RUEN YUAN [SSH]	300	129,771	51.82
0 Sep 2021 - 10 Sep 2021	SMILE	DATIN WONG CHIEN YUE [DIR/CEO]	300	129,426	51.68
10 Sep 2021 - 10 Sep 2021	SMILE	DATIN WONG CHIEN YUE [SSH]	300	129,426	51.68
10 Sep 2021 - 10 Sep 2021	SMILE	SMILE-LINK RESOURCES (M) SDN BHD [SSH]	200	112,469	44.9
15 Sep 2021 - 15 Sep 2021	SNC	DATO' SRI (DR) SOW CHIN CHUAN [SSH]	2,420	37,585	32.5
15 Sep 2021 - 15 Sep 2021	SNC	DATO' SRI (DR) SOW CHIN CHUAN [DIR/CEO]	2,420	37,585	32.5
5 Sep 2021 - 15 Sep 2021	SNC	MISS EMILY SOW MEI CHET [SSH]	2,420	37,585	32.5
15 Sep 2021 - 15 Sep 2021 15 Sep 2021 - 15 Sep 2021	SNC	EDWARD SOW YUEN SENG [SSH] EDMUND SOW YONG MING [SSH]	2,420	37,585 37,585	32.5
15 Sep 2021 - 15 Sep 2021	SNC	DATIN' SRI CHU KIM GUEK [DIR/CEO]	2,420	37,585	32.5
15 Sep 2021 - 15 Sep 2021	SNC	EDWARD SOW YUEN SENG [DIR/CEO]	2,420	37,585	32.5
15 Sep 2021 - 15 Sep 2021	SNC	ERIC SOW YONG SHING [SSH]	2,420	37,585	32.5
15 Sep 2021 - 15 Sep 2021	SNC	MISS EMILY SOW MEI CHET [DIR/CEO]	2,420	37,585	32.5
15 Sep 2021 - 15 Sep 2021	SNC	DATIN' SRI CHU KIM GUEK [SSH]	2,420	37,585	32.5
5 Sep 2021 - 15 Sep 2021	SNC	EUGENE SOW CHUAN SHENG [SSH]	2,420	37,585	32.5
13 Sep 2021 - 15 Sep 2021	SNTORIA	DATO GAN KIM LEONG [SSH]	88	299,983	53.7
3 Sep 2021 - 15 Sep 2021	SNTORIA	DATO GAN KIM LEONG [DIR/CEO]	88	299,983	53.7
13 Sep 2021 - 13 Sep 2021	SPSETIA	EMPLOYEES PROVIDENT FUND BOARD [SSH]	315	242,354	5.95
14 Sep 2021 - 14 Sep 2021	SPSETIA	KUMPULAN WANG PERSARAAN (DIPERBADANKAN) [SSH]	-700	415,475	10.2
10 Sep 2021 - 10 Sep 2021	SPSETIA	EMPLOYEES PROVIDENT FUND BOARD [SSH]	516	242,039	5.95
09 Sep 2021 - 09 Sep 2021	SPSETIA	EMPLOYEES PROVIDENT FUND BOARD [SSH]	1,337	241,524	5.93
10 Sep 2021 - 10 Sep 2021	SPSETIA	KUMPULAN WANG PERSARAAN (DIPERBADANKAN) [SSH]	-1,000	416,175	10.2
08 Sep 2021 - 08 Sep 2021	SPSETIA	EMPLOYEES PROVIDENT FUND BOARD [SSH] EMPLOYEES PROVIDENT FUND BOARD [SSH]	1,558 300	240,187	5.90 15.2
13 Sep 2021 - 13 Sep 2021	SUNREIT	EMPLOYEES PROVIDENT FUND BOARD [SSH] EMPLOYEES PROVIDENT FUND BOARD [SSH]	300	521,184	15.2
09 Sep 2021 - 09 Sep 2021 08 Sep 2021 - 08 Sep 2021	SUNREIT	EMPLOYEES PROVIDENT FUND BOARD [SSH] EMPLOYEES PROVIDENT FUND BOARD [SSH]	221	520,884 520,492	15.2
13 Sep 2021 - 08 Sep 2021	SUNWAY	EMPLOYEES PROVIDENT FUND BOARD [SSH] EMPLOYEES PROVIDENT FUND BOARD [SSH]	-17	413,287	8.45
09 Sep 2021 - 09 Sep 2021	SUNWAY	EMPLOYEES PROVIDENT FUND BOARD [SSH] EMPLOYEES PROVIDENT FUND BOARD [SSH]	-17	413,267	8.47
13 Sep 2021 - 13 Sep 2021	SYSCORP	MR LING CHIONG SIENG [SSH]	-400	665,165	55.4
10 Sep 2021 - 10 Sep 2021	TAKAFUL	EMPLOYEES PROVIDENT FUND BOARD [SSH]	-10	44,530	5.32
09 Sep 2021 - 09 Sep 2021	TAKAFUL	EMPLOYEES PROVIDENT FUND BOARD [SSH]	-86	44,540	5.33
09 Sep 2021 - 09 Sep 2021	TENAGA	EMPLOYEES PROVIDENT FUND BOARD [SSH]	-204	1,003,108	17.5
08 Sep 2021 - 08 Sep 2021	TENAGA	EMPLOYEES PROVIDENT FUND BOARD [SSH]	-1,045	1,003,312	17.5
13 Sep 2021 - 13 Sep 2021	TGUAN	DATO' ANG POON KHIM [DIR/CEO]	-55	3,465	0.91
5 Sep 2021 - 15 Sep 2021	TIGER	MR GOH CHING MUN [SSH]	-19,000	251,752	17.1
10 Sep 2021 - 10 Sep 2021	TIGER	MR GOH CHING MUN [SSH]	-205	270,752	18.4
5 Sep 2021 - 15 Sep 2021	TIMECOM	KUMPULAN WANG PERSARAAN (DIPERBADANKAN) ("KWAP") [SSH]	100	92,231	5.05
3 Sep 2021 - 13 Sep 2021	TIMECOM	EMPLOYEES PROVIDENT FUND BOARD [SSH]	358	197,767	10.8
0 Sep 2021 - 10 Sep 2021	TIMECOM	EMPLOYEES PROVIDENT FUND BOARD [SSH]	649	197,409	10.8
09 Sep 2021 - 09 Sep 2021	TIMECOM	EMPLOYEES PROVIDENT FUND BOARD [SSH]	1,000	196,760	10.7
08 Sep 2021 - 08 Sep 2021	TIMECOM	EMPLOYEES PROVIDENT FUND BOARD [SSH]	734	195,760	10.7
3 Sep 2021 - 13 Sep 2021	TM	EMPLOYEE PROVIDENT FUND BOARD (EPF BOARD) [SSH]	645	653,515	17.3
10 Sep 2021 - 10 Sep 2021	TM	EMPLOYEE PROVIDENT FUND BOARD (EPF BOARD) [SSH]	944	652,870	17.3
09 Sep 2021 - 09 Sep 2021	TM	EMPLOYEE PROVIDENT FUND BOARD (EPF BOARD) [SSH]	-676	651,926	17.2
08 Sep 2021 - 08 Sep 2021	TM	EMPLOYEE PROVIDENT FUND BOARD (EPF BOARD) [SSH]	-59	652,602	17.2
01 Sep 2021 - 01 Sep 2021	TOCEAN	NADI CORPORATION CON PUR ISSUE	-12,000	14,716	32.6
01 Sep 2021 - 01 Sep 2021 01 Sep 2021 - 01 Sep 2021	TOCEAN	NADI CORPORATION SDN. BHD. [SSH] TRISILCO EQUITY SDN. BHD. [SSH]	-12,000 -12,000	14,716 14,716	32.6
01 Sep 2021 - 01 Sep 2021	TOCEAN	TAN SRI DR. MOHD NADZMI BIN MOHD SALLEH [SSH]	-12,000	14,716	32.6
01 Sep 2021 - 01 Sep 2021	TOCEAN	IBRONI SDN. BHD. [SSH]	-12,000	14,716	32.6
01 Sep 2021 - 01 Sep 2021	TOCEAN	KUMPULAN KENDERAAN MALAYSIA BERHAD [SSH]	-12,000	14,716	32.6
01 Sep 2021 - 01 Sep 2021	TOCEAN	MICROPLUS ELITE SDN. BHD. [SSH]	12,000	12,000	26.6
13 Sep 2021 - 13 Sep 2021	TOPGLOV	EMPLOYEES PROVIDENT FUND BOARD [SSH]	-1,500	493,967	6.16
10 Sep 2021 - 10 Sep 2021	TOPGLOV	EMPLOYEES PROVIDENT FUND BOARD [SSH]	1,088	495,467	6.18
09 Sep 2021 - 09 Sep 2021	TOPGLOV	EMPLOYEES PROVIDENT FUND BOARD [SSH]	-113	494,379	6.17
4 Sep 2021 - 14 Sep 2021	TRIMODE	MR YOONG KAH YIN [SSH]	60	8,330	5.01
7 Sep 2021 - 17 Sep 2021	TSH	KELVIN TAN AIK PEN [DIR/CEO]	300	237,299	17.1
5 Sep 2021 - 15 Sep 2021	TSH	KELVIN TAN AIK PEN [SSH]	300	236,999	17.1
5 Sep 2021 - 15 Sep 2021	TSH	KELVIN TAN AIK PEN [DIR/CEO]	300	236,999	17.1
4 Sep 2021 - 14 Sep 2021	TSH	KELVIN TAN AIK PEN [SSH]	300	236,699	17.1
10 Sep 2021 - 10 Sep 2021	TSH	EMPLOYEES PROVIDENT FUND BOARD [SSH]	-50	92,480	6.70
4 Sep 2021 - 14 Sep 2021	TSH	KELVIN TAN AIK PEN [DIR/CEO]	300	236,699	17.1
13 Sep 2021 - 13 Sep 2021	TSH	KELVIN TAN AIK PEN [SSH]	300	236,399	17.1
09 Sep 2021 - 09 Sep 2021	TSH	EMPLOYEES PROVIDENT FUND BOARD [SSH]	-844	91,819	6.65
3 Sep 2021 - 13 Sep 2021	TSH	KELVIN TAN AIK PEN [DIR/CEO]	300	236,399	17.1
0 Sep 2021 - 10 Sep 2021	TSH	KELVIN TAN AIK PEN [SSH] EMPLOYEES PROVIDENT FUND BOARD [SSH]	300 -1.252	236,099	6.71
08 Sep 2021 - 08 Sep 2021 13 Sep 2021 - 13 Sep 2021	TSH UMSNGB	MR IP TAI HOI PAUL [SSH]	-1,252 1,000	92,663 46,260	59.1
13 Sep 2021 - 13 Sep 2021 13 Sep 2021 - 13 Sep 2021	UMSNGB	MR CHENG WONG [DIR/CEO]	-1,000	40,190	51.3
13 Sep 2021 - 13 Sep 2021	UMSNGB	MR CHENG WONG [SIH]	-1,000	40,165	51.3
7 Sep 2021 - 17 Sep 2021	UNISEM	MR FRANCIS CHIA MONG TET [DIR/CEO]		2,970	
3 Sep 2021 - 13 Sep 2021	UOADEV	EMPLOYEES PROVIDENT FUND BOARD ("EPF BOARD") [SSH]	17	240,715	10.3
0 Sep 2021 - 10 Sep 2021	UOADEV	EMPLOYEES PROVIDENT FUND BOARD ("EPF BOARD") [SSH]	103	240,698	10.3
9 Sep 2021 - 09 Sep 2021	UOADEV	EMPLOYEES PROVIDENT FUND BOARD ("EPF BOARD") [SSH]	50	240,595	10.3
08 Sep 2021 - 08 Sep 2021	UOADEV	EMPLOYEES PROVIDENT FUND BOARD ("EPF BOARD") [SSH]	185	240,545	10.3
0 Sep 2021 - 10 Sep 2021	UOAREIT	DATO' GAN BOON KHUAY [DIR/CEO]	60	400	0.05
3 Sep 2021 - 13 Sep 2021	UTDPLT	EMPLOYEES PROVIDENT FUND BOARD [SSH]	-32	53,799	12.9
4 Sep 2021 - 14 Sep 2021	UTDPLT	MR R. NADARAJAN [DIR/CEO]	10	161	0.03
10 Sep 2021 - 10 Sep 2021	UTDPLT	EMPLOYEES PROVIDENT FUND BOARD [SSH]	-21	53,832	12.9
09 Sep 2021 - 09 Sep 2021	UTDPLT	EMPLOYEES PROVIDENT FUND BOARD [SSH]	-34	53,853	12.9
08 Sep 2021 - 08 Sep 2021	UTDPLT	EMPLOYEES PROVIDENT FUND BOARD [SSH]	-54	53,887	12.9
3 Sep 2021 - 13 Sep 2021	WPRTS	EMPLOYEES PROVIDENT FUND BOARD [SSH]	-57	216,932	6.36
4 Sep 2021 - 14 Sep 2021	WPRTS	KUMPULAN WANG PERSARAAN (DIPERBADANKAN) [SSH] EMPLOYEES PROVIDENT FUND BOARD [SSH]	-65	196,779 216,989	5.77 6.36
10 Sep 2021 - 10 Sep 2021 09 Sep 2021 - 09 Sep 2021	WPRTS	EMPLOYEES PROVIDENT FUND BOARD [SSH] EMPLOYEES PROVIDENT FUND BOARD [SSH]	-100	216,989	6.36
08 Sep 2021 - 09 Sep 2021	WPRTS	EMPLOYEES PROVIDENT FUND BOARD [SSH] EMPLOYEES PROVIDENT FUND BOARD [SSH]	-100	217,054	6.36
08 Sep 2021 - 08 Sep 2021 09 Sep 2021 - 10 Sep 2021	YBS	DATO DR PAHAMIN AB RAJAB [DIR/CEO]	-95 -700	8,000	3.24
14 Sep 2021 - 14 Sep 2021	YINSON	KUMPULAN WANG PERSARAAN (DIPERBADANKAN) [SSH]	28	103,090	9.68
13 Sep 2021 - 13 Sep 2021	YINSON	KUMPULAN WANG PERSARAAN (DIPERBADANKAN) [SSH] KUMPULAN WANG PERSARAAN (DIPERBADANKAN) [SSH]	271	103,090	9.68
13 Sep 2021 - 13 Sep 2021 10 Sep 2021 - 10 Sep 2021	YINSON	KUMPULAN WANG PERSARAAN (DIPERBADANKAN) [SSH] KUMPULAN WANG PERSARAAN (DIPERBADANKAN) [SSH]	190	103,062	9.65
09 Sep 2021 - 10 Sep 2021	YKGI	DATO' SRI VICTOR HII LU THIAN [DIR/CEO]	406	102,792	23.1
- 3ch 5051 03 3ch 2021	YKGI	MR CHRISTOPHER HII LU MING [DIR/CEO]	406	93,121	21.4
9 Sep 2021 - 09 Sep 2021	YKGI	DATO' DR HII WI SING [SSH]	406	84,927	19.5
09 Sep 2021 - 09 Sep 2021 09 Sep 2021 - 09 Sep 2021	YKGI	DATO' SRI VICTOR HII LU THIAN [SSH]	406	67,023	15.4
09 Sep 2021 - 09 Sep 2021					14.8
09 Sep 2021 - 09 Sep 2021 09 Sep 2021 - 09 Sep 2021		IR MICHAEL HII EE SING (SSH)	406	64.662	
09 Sep 2021 - 09 Sep 2021 09 Sep 2021 - 09 Sep 2021 09 Sep 2021 - 09 Sep 2021	YKGI	IR MICHAEL HII EE SING [SSH] DATO' HII NGO SING [SSH]	406 90	64,662	_
99 Sep 2021 - 09 Sep 2021 99 Sep 2021 - 09 Sep 2021 99 Sep 2021 - 09 Sep 2021 99 Sep 2021 - 09 Sep 2021		DATO' HII NGO SING [SSH]	406 90 406	60,451	13.9
09 Sep 2021 - 09 Sep 2021 09 Sep 2021 - 09 Sep 2021 09 Sep 2021 - 09 Sep 2021	YKGI YKGI		90		13.9 13.8 13.7
99 Sep 2021 - 09 Sep 2021 199 Sep 2021 - 09 Sep 2021	YKGI YKGI YKGI	DATO' HII NGO SING [SSH] MR ALEXANDER HII LU KWONG [SSH]	90 406	60,451 60,350	13.9







Capitaland Malaysia Mall **Trust**

On behalf of the Board, CIMB Investment Bank Berhad wishes to announce that Capitaland Malaysia Mall Trust (CMMT) had, on 22 September 2021, issued and allotted a total of 17,585,000 new Capitaland Malaysia Mall Trust Units pursuant to the Distribution Reinvestment Plan for the First Income Distribution. The new Capitaland Malaysia Mall Trust Units have been listed and quoted on the Main Market of Bursa Securities with effect from 9.00 a.m., Thursday, 23 September 2021. With the listing of the new Units, the total enlarged number of issued Units is 2,128,134,034, and the Distribution Reinvestment Plan for the First Income Distribution is now completed.





Hiap Huat Holdings Berhad

The Board of Directors of Hiap Huat Holdings Berhad (HHHCORP) wishes to announce that it has been informed as at the date of the announcement, the acquisition as stated in the Sale & Purchase Agreement of an industrial land within an ongoing development project known as Pulau Indah Industrial Park in the district and mukim of Klang, state of Selangor Darul Ehsan for a total cash consideration of RM11,965,932 has been completed.



Pentamaster Corporation Berhad


The Board of Directors of Pentamaster Corporation Berhad **(PENTA)** wishes to announce that the Company had on 22 September 2021 incorporated a new wholly-owned subsidiary, Pentamaster InnoTeg Sdn. Bhd. Its principal activities are technology and solution investment and to provide testing solution services. This incorporation is to expand Pentamaster Corporation Berhad Group's businesses through investment and acquisition into technology solutions and business applications that are synergistic to the Group.





Hock Seng Lee Berhad

The Board of Hock Seng Lee Berhad (HSL) wishes to announce that the aggregate amount of financial assistance in the form of advance payment to sub-contractors as at 30 June 2021 to facilitate the ordinary course of business of HSL was RM7,578,423. The provision for financial assistance has no effect on the share capital and shareholding structure of Hock Seng Lee Berhad.



Disclaimer: The information in the Investor Relations page is extracted from individual companies' announcements in www bursamalaysia.com. The information on this page is provided as a service to readers. We assume no liability for damages resulting from or arising out of the use of such information. Whilst every effort is made to ensure accuracy, the information presented has been simplified for your reading pleasure. Readers are advised to read the original and complete filings on the Bursa Malaysia website at https://www.bursamalaysia.com/market_inform



Over 5 trading days



ShareInvestor WebPro (www.shareinvestor.com/my)

1. Price > Stock Prices

2. Select Market: NASDAQ / NYSE / IDX / SET / HKEX / SGX (One bourse at a time)

3. select Stocks Tab

4. select Ranking Top Gainers or Top Losers (Over 5 Trading Days)

5. Mouse over Column Layout > select Edit Customs > select Name > select Last Done Price > select 5 Days Change > select 52 Weeks High > select 52 Weeks Low > Mouse Over Column Layout > select Custom



NASDAQ (USD)

Top Gainers				
Name	Last Done	Change Over 5 Days	52 Weeks High	52 Weeks Low
BOOKING HOLDINGS INC	2,475.510	+150.140	2,516.000	1,589.000
REMITLY GLOBAL INC	48.450	+47.881	6.700	0.231
UPSTART HLDGS INC	336.340	+43.080	329.470	22.610
FRESHWORKS INC	47.540	+41.090	6.500	4.280
SVB FINANCIAL GROUP	642.150	+33.700	623.000	221.550

Top Losers				
Name	Last Done	Change Over 5 Days	52 Weeks High	52 Weeks Low
ATRION CORP	675.340	-55.660	783.840	567.000
AMAZON COM INC	3,416.000	-46.520	3,773.078	2,881.000
ZEBRA TECHNOLOGIES	553.460	-31.300	594.770	246.830
PROTAGONIST THERAPEUTICS INC	18.000	-28.130	50.540	12.800
FACEBOOK INC	345.960	-27.100	384.330	244.610

NYSE (USD)

Top Gainers

Name	Last Done	Change Over 5 Days	52 Weeks High	52 Weeks Low
BERKSHIRE HATHAWAY INC	418,390.000	+1990.000	445,000.000	297,817.000
AUTOZONE INC	1,687.790	+94.910	1,704.020	1,085.850
BIGLARI HOLDINGS INC	847.000	+92.700	948.970	426.520
TEXAS PACIFIC LAND CORPORATION	1,307.040	+64.450	1,773.950	437.010
THERMO FISHER SCIENTIFIC INC	608.230	+47.790	610.190	412.800

Top Losers

Name	Last Done	Change Over 5 Days	52 Weeks High	52 Weeks Low
CABLE ONE INC	1,905.700	-58.150	2,326.800	1,674.350
NVR INC	4,977.340	-46.660	5,332.080	3,823.310
RAYMOND JAMES FINANCIAL INC	91.600	-42.850	143.140	67.660
FEDEX CORP	228.920	-29.460	319.900	228.980
FAIR ISAAC CORP	423.350	-21.090	553.970	380.000

IDX (Rupiah)

То	рG	ain	ers
	$_{P}$ $_{\sigma}$	alli	CIS

· · • · · · · · · · · · · · · · · · · ·				
Name	Last Done	Change Over 5 Days	52 Weeks High	52 Weeks Low
DCI INDONESIA TBK.	46,750.000	+2000.000	4,780.000	525.000
BANK JAGO TBK.	16,675.000	+1875.000	19,050.000	2,147.961
HARUM ENERGY TBK.	6,475.000	+1100.000	7,675.000	1,515.000
MULTISTRADA ARAH SARANA TBK.	3,880.000	+980.000	4,000.000	525.000
PIONEERINDO GOURMET INTERNATIONAL TBK.	4,730.000	+890.000	5,675.000	2,470.000

Top Losers				
Name	Last Done	Change Over 5 Days	52 Weeks High	52 Weeks Low
M CASH INTEGRASI TBK.	9,750.000	-2,000.000	15,000.000	1,780.000
TELEFAST INDONESIA TBK.	4,790.000	-1,510.000	8,225.000	140.000
GAYA ABADI SEMPURNA TBK.	3,460.000	-1,380.000	14,475.000	3,460.000
GUDANG GARAM TBK.	31,400.000	-950.000	49,975.000	29,925.000

8,025.000

-900.000

4,000.000

2,000.000

SET (Thai Baht)

Top Gainers

Name	Last Done	Change Over 5 Days	52 Weeks High	52 Weeks Low
SCB	130.000	+25.500	114.000	60.000
SFP	130.500	+15.500	135.000	98.000
STANLY	183.500	+14.500	212.000	142.000
ВН	142.000	+8.500	144.500	90.500
TIPH	43.500	+8.000	46.750	31.750

Top Losers

FKS MULTI AGRO TBK.

Name	Last Done	Change Over 5 Days	52 Weeks High	52 Weeks Low
DELTA	486.000	-76.000	838.000	148.000
AEONTS	191.500	-15.500	276.000	109.000
ABFTH	1,315.000	-14.000	1,372.000	960.400
FE	185.000	-10.000	240.000	140.500
OHTL	330.000	-10.000	380.000	300.000

HKEX (HKD)

Top Gainers

Top Camero				
Name	Last Done	Change Over 5 Days	52 Weeks High	52 Weeks Low
ANGELALIGN	352.000	+25.000	490.000	301.200
CANSINOBIO-B	282.000	+20.000	450.000	141.200
JOINN	114.000	+15.200	138.000	86.850
TENCENT	463.200	+12.200	775.500	412.200
TRIP.COM-S	229.000	+11.400	326.000	185.700

Top Losers				
Name	Last Done	Change Over 5 Days	52 Weeks High	52 Weeks Low
ZAI LAB-SB	940.000	-44.500	1,509.000	602.000
VTECH HOLDINGS	60.900	-11.100	84.300	44.550
ENN ENERGY	131.900	-7.900	178.800	79.450
HKEX	484.400	-7.800	587.000	353.600
PRU	150.300	-7.500	174.500	93.500

SGX (SGD)

Top Gainers

•				
Name	Last Done	Change Over 5 Days	52 Weeks High	52 Weeks Low
AZEUS	4.020	+0.200	4.020	1.300
SATS	4.130	+0.170	4.590	2.740
ISETAN	4.140	+0.140	4.780	2.780
SIA	5.040	+0.120	5.780	3.370
SHANGRI-LA HKD	6.360	+0.120	8.990	6.070

Top Losers

TOP LOSCIS				
Name	Last Done	Change Over 5 Days	52 Weeks High	52 Weeks Low
JMH USD	51.450	-1.840	68.880	39.550
JARDINE C&C	19.270	-0.600	23.880	17.630
DBS	29.550	-0.530	31.740	19.740
VENTURE	18.100	-0.410	21.210	18.000
RIVERSTONE	0.890	-0.270	1.998	0.875