A Weekly e-Publication by SHAREINVESTOR.com



- 03 LEADERBOARD
- 05 SHARIAH HOT STOCKS
- 06 COMPANY SPOTLIGHT
- 08 SHARIAH MOMENTUM UP STOCKS
- 10 NON SHARIAH HOT STOCKS
- 12 UP TRENDING STOCKS

- 14 GROWTH STOCKS
- 16 DIVIDEND STOCKS
- 17 BROKERS' CALL
- 18 LONG COMPANIES
- 20 MARKET SENTIMENTS
- 26 REGIONAL MARKETS

- 27 BEHIND THE ACTION
- 32 FROM THE OBSERVER
- 36 INSIDER ACTIVITY
- 40 INVESTOR RELATIONS
- 42 CAREERS AT SHAREINVESTOR



Invest with Knowledge

CORPORATE

Managing Director (Malaysia) & Publisher **Edward Stanislaus** edward@shareinvestor.com

SALES & MARKETING

Director Elizabeth Tan elizabeth.tan@shareinvestor.com

Online IR Manager Letticia Wong letticia.wong@shareinvestor.com

Advertising & Sponsorship Sales Manager Sharon Lee sharon.lee@shareinvestor.com

MARKET DATA ANALYTICS

(marketdata.my@shareinvestor.com) Account Manager Heidee Ahmad heidee.ahmad@shareinvestor.com Coordinator Watie Nordin watie.nordin@shareinvestor.com

MARKET DATA ANALYTICS

& EDITORIAL Market Data & Media Coordinator Silas Emmanuel Joseph silas.joseph@shareinvestor.com

MARKET DATA ANALYTICS

& EDITORIAL

Market Data Analyst Nickson Aw nickson.aw@shareinvestor.com

MARKETING COMMUNICATIONS

Marcomm Manager Danny Ng

CREATIVE & DESIGN

Manager Asst. Manager Web Developer

Andric See Ivy Yap Nurul Atigah Aiman Jasmin Izwan Rusli

IT APPS

Project Manager Sr. Software Engineer | Software Engineer


Amir Yusoff Mohd. Qasem Lian Kok Keong

FINANCE, ADMIN & HR

Manager Accounts Assistant

SHAREINVESTOR HOLDINGS

- Chairman Group CEO Group COO Group CFO
- | Patrick Daniel | Christopher Lee | Lim Dau Hee | Teo Siew May



XTRA Poltrona Frau 2022 Collection 100+10 Years of True Evolution





Never dull, always happy. HAPPY JACK sofa. Yours with a special campaign offer, ends 15 July. Browse the latest e-catalogue here.

| Shireen Goh Sn. Accounts Executive | Jessie Ho | Ng Jin Yng

LEADERBOARD

3

www.shareinvestor.com - market data at your fingertips



ShareInvestor WebPro (www.shareinvestor.com/my) Prices > Stock Prices > Bursa > click Stocks tab

- mouse over Ranking > select Top Active > all Shariah stocks are denoted with an [S] > mouse over Column Layout > select Edit Customs > select Name > select Volume > select Last Done Price > Mouse Over Column Layout > select Custom
- mouse over Ranking > select Top Turnover > all Shariah stocks are denoted with an [S] > mouse over Column Layout > select Edit Customs > select Name > select Last Done Price > select Value > Mouse Over Column Layout > select Custom

Shariah Top Actives (as at Yesterday)

Name	Price (RM)	Volume
MTRONIC	0.090	2,211,154
TWL	0.060	476,594
TOPGLOV	1.020	396,619
BSLCORP	0.095	387,293
YONGTAI	0.065	292,645
JADEM	0.845	285,120
WIDAD	0.370	282,948
DNEX	0.730	279,217
VELESTO	0.075	248,624
MYEG	0.805	242,784

Top Gainers (over 5 Trading days as at Yesterday)

Name	Price (RM)	Change (RM)
SOP	3.890	+1.397
NESTLE	134.000	+1.000
PETDAG	21.840	+0.580
HLCAP	5.780	+0.370
РРВ	15.880	+0.360
TAKAFUL	3.360	+0.190
MANULFE	2.250	+0.180
HEXTAR	1.700	+0.170
IOICORP	3.890	+0.160
GASMSIA	3.100	+0.150

Top Losers (over 5 Trading days as at Yesterday)

Name	Price (RM)	Change (RM)
MPI	27.560	-0.440
AEONCR	13.540	-0.380
1TECH	0.200	-0.345
PCHEM	8.030	-0.310
KOBAY	2.450	-0.270
BJFOOD	3.540	-0.250
DSR	1.070	-0.220
TEXCHEM	2.420	-0.220
WPRTS	3.390	-0.220
CHINTEK	8.640	-0.210

- mouse over Ranking > select Top Gainers (Over 5 Trading Days) > mouse over Column Layout > select Edit Customs
 select Name > select Last Done Price > select 5 Days Change > select 5 Days % Change > Mouse Over Column Layout > select Custom
- 4. mouse over Ranking > select Top Losers (Over 5 Trading Days)
- 5. mouse over Ranking > select Top % Gainers (Over 5 Trading Days)
- 6. mouse over Ranking > select Top % Losers (Over 5 Trading Days)

Name	Price (RM)	Value (RM)
PCHEM	8.030	46,308,127
TOPGLOV	1.020	40,518,268
HARTA	2.850	33,693,299
INARI	2.400	29,987,750
ІНН	6.440	25,748,369
JADEM	0.845	24,243,546
KLK	20.740	23,806,890
MGRC	1.040	22,432,855
MTRONIC	0.090	21,241,118
DNEX	0.730	20,322,344

Shariah Top Turnover (as at Yesterday)

Top % Gainers (over 5 Trading days as at Yesterday)

Name	Price (RM)	Change (%)
EAH	0.010	+100.00
VSOLAR	0.010	+100.00
SOP	3.890	+56.04
AT	0.015	+50.00
GOCEAN	0.015	+50.00
МСОМ	0.070	+40.00
хох	0.020	+33.33
BSLCORP	0.095	+26.67
JOE	0.025	+25.00
AGES	0.305	+24.49

Top % Losers	over 5 Trading days as at Y	(esterday)

Name	Price (RM)	Change (%)
1TECH	0.200	-63.30
COMPUGT	0.010	-33.33
DGB	0.015	-25.00
FOCUS	0.020	-20.00
IMPIANA	0.020	-20.00
SCOMIES	0.020	-20.00
YONGTAI	0.065	-18.75
SRIDGE	0.115	-17.86
CNASIA	0.255	-17.74
DSR	1.070	-17.05

Disclaimer: The information on this page is provided as a service to readers. It does not constitute financial advice and/or any investment recommendations. Past performance is not indicative of future results. We assume no liability for damages resulting from or arising out of the use of such information. It would be best if you did your own research to make your personal investment decisions wisely or consult a licenced investment advisor.

BE AHEAD WITH KDI



KDI SAVE ONE OF THE HIGHEST RETURNS IN TOWN



KDI INVEST

ACCESS INVESTMENT OPPORTUNITIES WITH GLOBAL ETFs



ZERO MANAGEMENT FEES* ***T&C APPLY**

100% 18 9:41 AM Welcome, ↓ Deposit Liew Jun Ming Total Investment Summary Total Current Value RM 8888.00 CMF ETF Total Returns Total Net Investment RM 1388.00 RM 7500.00 Cash Management Fund n Ď Performance Transaction My Account

FRIDAY JUL 15, 2022 Invest 4

SCAN THE QR CODE **TO SIGN UP TODAY** WWW.DIGITALINVESTING.COM.MY

CMF



SHARIAH HOT STOCKS

FRIDAY JUL 15, 2022

Price & Volume Distribution Charts (as at Yesterday)

DEFINITION: Shariah compliant stocks with Technical Analysis showing 5-days & 10-days Moving Average Price below Yesterday's Close over past 3 days and with Volume Spike.

CHART GUIDE: Volume Distribution Chart is a statistical interpretation of the current sentiment on each stock in graphical format. The highest bar categorized as >150k is likely to be traded by institutions or super dealers, while the lowest bar categorized as <15k usually represents retail investors. "Buy Up" refers to more buyers snatching up the lots queued at selling price. "Sell Down" refers to sellers selling their shares to the buying queue



TA)>select BURSA>add criteria A. Criteria

> click Add Criteria
 Technical Analysis Conditions tab select (i) Moving Average

ShareInvestor WebPro > Screener > Market Screener (FA &

- Below Close (ii) Volume Spike
- Fundamental Analysis Conditions tab >select (iii) Revenue
 Prices & Other Conditions tab > select (iv) Is Shariah Compliant
- 1. Moving Average Below Close select (MA) type (5) below close price for type (3) days

B. Conditions (Criteria Filters)

- Volume Spike Volume type (1) greater than type (5) days average
 Revenue ("000) select (more than) type (1) for the past select (1)
- financial year(s) 4. Is Shariah Compliant – select **Yes**
- 5. Moving Average Below Close select (MA) type (10) below close price for type (3) days
- 6. Last Done Price select (more than) type (0.3) 7. Moving Average Below Close - select (EMA) type (5) below close
- 7. Moving Average Below Close select (EMA) type (5) be price for type (3) days
- > click Save Template > Create New Template type

Inve\$t

- (Shariah Hot Stocks) > click Create > click Save Template as > select Shariah Hot Stocks >
- click Screen Now (may take a few minutes)
- > Sort By: Select (Vol) Select (Desc)
 > Mouse over stock name > <u>Charts > click C² Charts or</u>
- Volume Distribution

Analysis

- Technical Analysis Conditions tab select (v) Moving Average Below Close
 Prices & Other Conditions tab > select (vi) Last Done Price
 - Technical Analysis Conditions tab select (vii) Moving Average
 Below Close

MSIAN GENOMICS RES CENTRE BERHAD (0155) C² Chart

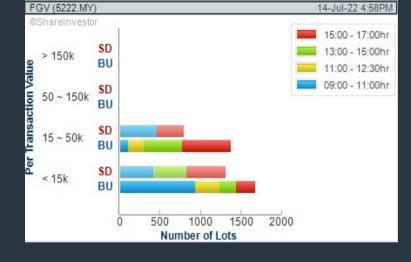




FGV HOLDINGS BERHAD (5222)

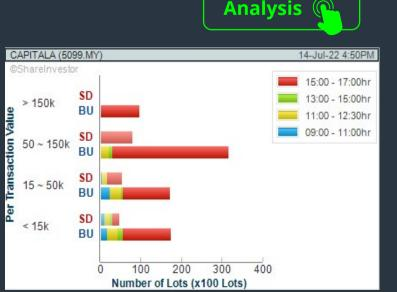
C² Chart





CAPITAL A BERHAD (5099)





Disclaimer: The information on this page is provided as a service to readers. It does not constitute financial advice and/or any investment recommendations. Past performance is not indicative of future results. We assume no liability for damages resulting from or arising out of the use of such information. It would be best if you did your own research to make your personal investment decisions wisely or open ut a light of the use of such information. It would be best if you did your own research to make your personal investment decisions

Technical Analysis

TUTORIAL VIDEO 5

COMPANY SPOTLIGHT

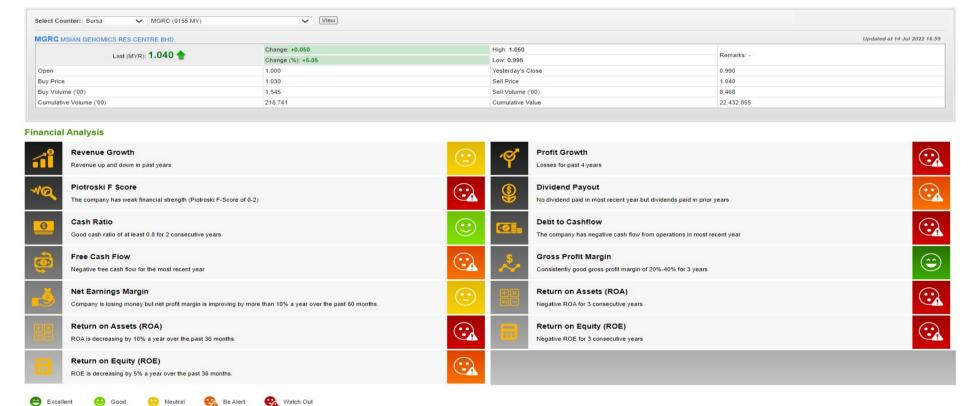
COMPANY BACKGROUND

Malaysian Genomics Resource Centre

Berhad (MGRC) is in the genomics and biopharmaceutical services industry. It provides genome sequencing and analyses, and genetic screening services. It has expanded into the biopharmaceutical sector with immunotherapy for various types of cancer. Its services include the sequencing and analyses of various human, animal, plant and microbial genomes for customers worldwide. Its genetic screening includes Dtect, which offers a range of test panels designed to screen for genetic markers in an individual's deoxyribonucleic acid (DNA).



The company also operates dialysis centers through MGRC Healthcare Sdn. Bhd.





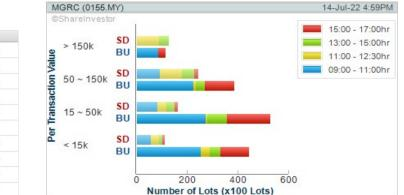


Sign Up Now

Key Statistics with Total Shareholder Returns



Period		Dividend Received	Capital Appreciation	Total Shareholder Return	
	5 Days	÷	+0.150	() () () () () () () () () ()	+16.85 %
Short Term Return	10 Days	4	+0.225	1 C C C C C C C C C C C C C C C C C C C	+27.61 %
	20 Days	2	+0.330		+46.48 %
	3 Months		+0.240		+30.00 %
Medium Term Return	6 Months	ē.	-0.020		-1.89 %
	1 Year		-0.520		-33.33 %
	2 Years		+0.725		+230.16 %
Long Term Return	3 Years	0.220	+0.914		+900.00 %
	5 Years	0.220	+0.810		+447.83 %
Annualised Return	Annualised	2			+40.52 %



⊡i⊴€æ

Disclaimer: The information on this page is provided as a service to readers. It does not constitute financial advice and/or any investment recommendations. Past performance is not indicative of future results. We assume no liability for damages resulting from or arising out of the use of such information. It would be best if you did your own research to make your personal investment decisions wisely or consult a licenced investment advisor.





Purnell Asia Tel.:+65.9817.3378 Email:sales.sg@purnellwatches.com @ Purnell_Official www.purnellwatches.com



SHARIAH MOMENTUM UP STOCKS

Price & Volume Distribution Charts (as at Yesterday)

DEFINITION: Shariah compliant stocks with Technical Analysis showing Bullish Momentum and Price Uptrend. The share price closed at the highest price yesterday. The typical price was higher than the previous day's typical price.

CHART GUIDE: Volume Distribution Chart is a statistical interpretation of the current sentiment on each stock in graphical format. The highest bar categorized as >150k is likely to be traded by institutions or super dealers, while the lowest bar categorized as <15k usually represents retail investors. "Buy Up" refers to more buyers snatching up the lots queued at selling price. "Sell Down" refers to sellers selling their shares to the buying queue.



ShareInvestor WebPro > Screener > Market Screener (FA & TA)>select BURSA>add criteria A. Criteria

- > click Add Criteria Fundamental Analysis Conditions tab >select (i) Revenue Technical Analysis Conditions tab select (ii) Average Volume
- Prices & Other Conditions tab > select (iii) Last Done Price Prices & Other Conditions tab > select (iv) Is Shariah Compliant
- Technical Analysis Conditions tab select (v) RSI Overbought Technical Analysis Conditions tab select (vi) Moving Average
- Below Close
- Technical Analysis Conditions tab select (vii) CCI Overbought

B. Conditions (Criteria Filters)

- 1. Revenue ("000) select (more than) type (1) for the past select (1) financial year(s)
- 2. Average Volume type (1) days average volume greater than type
- 3. Last Done Price select (more than) type (0.3)
- 4. Is Shariah Compliant select Yes 5. RSI Overbought – select RSI 1 above 99 for 1 days
- 6. Moving Average Below Close select (MA) type (10) below close price for type (1) days
- 7. CCI Overbought select CCI (2) above (0) for (1) days
- > click Save Template > Create New Template type (Shariah Momentum Up Stocks) > click Create
- click Save Template as > select Shariah Momentum

Invest

Technical Analysis

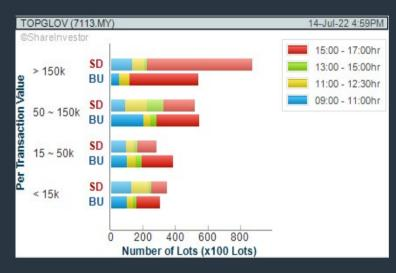
8

- Up Stocks > click Save click Screen Now (may take a few minutes)
- Sort By: Select (Vol) Select (Desc) Mouse over stock name > Charts > click C² Charts tab
- or Volume Distribution

Analysis

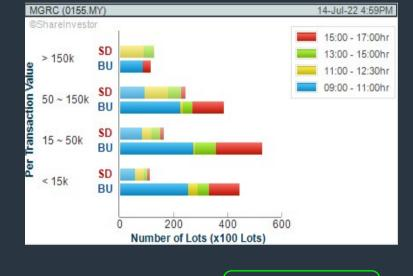
TOP GLOVE CORPORATION BERHAD (7113)





MSIAN GENOMICS RES CENTRE BERHAD (0155) C² Chart

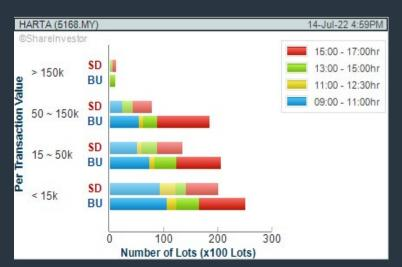




HARTALEGA HOLDINGS BERHAD (5168)







Disclaimer: The information on this page is provided as a service to readers. It does not constitute financial advice and/or any investment recommendations. Past performance is not indicative of future

Analysis

Analysis







Color is the essence of light, and light is the essence of life.

 \times

Felipe Pantone



Archibald Anniversary Limited Edition

Pelle Frau[®] Impact Less leather



X-TRA FURNITURE SDN BHD

The Gardens Mall, Mid Valley City, Lot S-236 & 237, 2nd floor, Lingkaran Syed Putra, 59200 Kuala Lumpur +603 2282 9088 | living@xtrafurniture.com www.xtrafurniture.com



poltronafrau.com

NON SHARIAH HOT STOCK

Price & Volume Distribution Charts (as at Yesterday)

DEFINITION: Stocks with Technical Analysis showing 5-days & 10-days Moving Average Price below Close over past 1 days and with Volume Spike

CHART GUIDE: Volume Distribution Chart is a statistical interpretation of the current sentiment on each stock in graphical format. The highest bar categorized as >150k is likely to be traded by institutions or super dealers, while the lowest bar categorized as <15k usually represents retail investors. "Buy Up" refers to more buyers snatching up the lots queued at selling price. "Sell Down" refers to sellers selling their shares to the buying queue.



select BURSA > add criteria A. Criteria

> click Add Criteria

 Technical Analysis Conditions tab select (i) Moving Average Below Close (ii) Volume Spike • Fundamental Ánalysis Conditions tab >select (iii) Revenue Prices & Other Conditions tab > select (iv) Is Shariah Compliant Technical Analysis Conditions tab select (v) Moving Average **Below Close** • Prices & Other Conditions tab > select (vi) Last Done Price

ShareInvestor WebPro > Screener > Market Screener (FA & TA) >

 Technical Analysis Conditions tab select (vii) Moving Average Below Close

B. Conditions (Criteria Filters)

- . Moving Average Below Close select (MA) type (5) below close price for type (3) days 2. Volume Spike - Volume type (1) greater than type (5) days average
- 3. Revenue ("000) select (more than) type (1) for the past select (1) financial year(s)
- 4. Is Shariah Compliant select NO 5. Moving Average Below Close - select (MA) type (10) below close
- price for type (1) days 6. Last Done Price - select (more than) type (0.3) 7. Moving Average Below Close - select (EMA) type (5) below close
- price for type (1) days

> click Save Template > Create New Template type (Non-Shariah Hot Stocks) > click Create

Invest |10

Technical Analysis

- click Save Template as > select Non-Shariah Hot Stocks > click Save
- Sort By: Select (Vol) Select (Desc)
- Mouse over stock name > Charts > click C² Charts tab or Volume Distribution

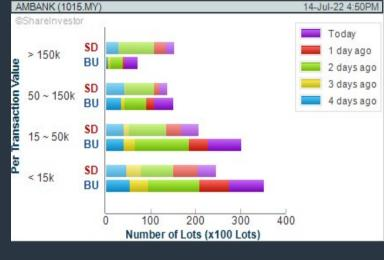
Analysis

Analysis

Analysis

AMMB HOLDINGS BERHAD (1015)





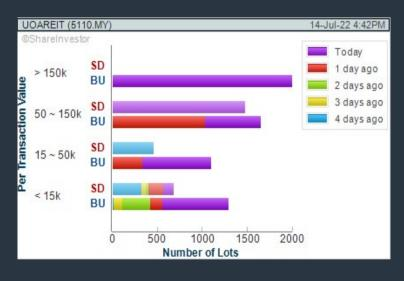
UOA REITS (5110)

C² Chart



7-ELEVEN MALAYSIA HOLDINGS BERHAD (5250) C² Chart







Disclaimer: The information on this page is provided as a service to readers. It does not constitute financial advice and/or any investment recommendations. Past performance is not indicative of future


SHARE INVESTOR WEBPR

Smiley Grid

Are you struggling to analyse financial information? Do you find financial data overwhelming?

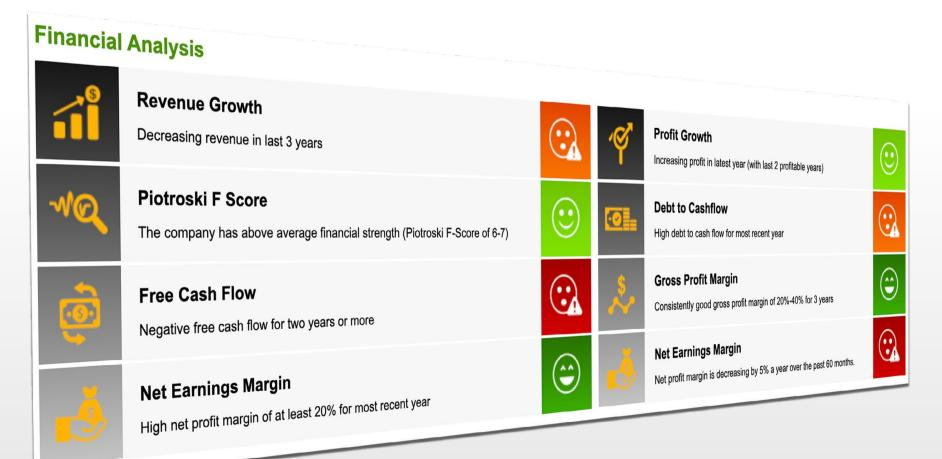
Worry not, introducing our NEW feature, Smiley Grid

Smiley Grid makes the Factsheet fast and easy to understand. It is a shortcut where key financial data have now been interpreted for you, and presented in easy-to-understand, colour coded icons.



With just a glance, you can easily identify strong or weak areas of a particular counter.

We do the analysis so you can make faster decisions.



Sign up for our 9 Days Free Trial and give it a try

9-Days FREE TRIAL WORTH (RM 9)

UP TRENDING STOCKS

FRIDAY JUL 15, 2022 Invest | 12

Price & Volume Distribution Charts (Over 5 trading days as at Yesterday)

DEFINITION: Stocks with Technical Analysis showing Bullish Momentum and Price Uptrend

CHART GUIDE: Volume Distribution Chart is a statistical interpretation of the current sentiment on each stock in graphical format. The highest bar categorized as >150k is likely to be traded by institutions or super dealers, while the lowest bar categorized as <15k usually represents retail investors. "Buy Up" refers to more buyers snatching up the lots queued at selling price. "Sell Down" refers to sellers selling their shares to the buying queue.



ShareInvestor WebPro > Screener > Market Screener (FA & TA) > select BURSA > add criteria A. Criteria > click Add Criteria

 Fundamental Analysis Conditions tab >select (i) Revenue Technical Analysis Conditions tab select (ii) Moving Average **Below Close** Technical Analysis Conditions tab select (iii) Average Volume • Prices & Other Conditions tab > select (iv) Last Done Price Technical Analysis Conditions tab select (v) Moving Average **Below Close** Technical Analysis Conditions tab select (v) Moving Average **Bullish Crossover**

- **B.** Conditions 1. Revenue - select (more than) type (1) for the past select (1) financial year(s)
- 2. Moving Average Below Close select (MA) type (20) below close price for type (1) days 3. Average Volume - type (5) days average volume type (10000) lots
- 4. Last Done Price select (more than) type (0.3) 5. Moving Average Below Close - select (MA) type (10) below close price for type (1) days

6. Moving Average Bullish Crossover - select (MA) type (5) crossed above select (MA) type (10)

TOPGLOV (7113.MY)

> 150k

50~150k

15~50k

< 15k

Transaction Value

Per

SD

BU

SD

BU

SD

BU

SD

BU

0

1000

Number of Lots (x100 Lots)

> click Save Template > Create New Template type (Non-Shariah Up-Trending Stocks) > click Create Click Save Template As > select Non-Shariah Up Trending

> click Screen Now (may take a few minutes) Sort By: Select (Vol) Select (Desc)

Mouse over stock name > Charts > click C² Charts tab or Volume Distribution

Analysis

14-Jul-22 4:59PM

Today

1 day ago

2 days ago 3 days ago

4 days ago

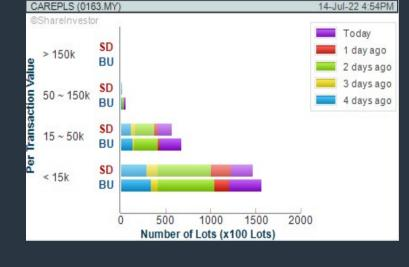
TOP GLOVE CORPORATION BERHAD (7113)



CAREPLUS GROUP BERHAD (0163)

C² Chart



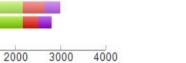


FIAMMA HOLDINGS BERHAD (6939)





Analysis



Analysis

Technical Analysis

FRIDAY JUL 15, 2022 Invest | 13

COMPANY ANALYSIS AT YOUR FINGERTIPS

Click the Analysis buttons to access the Factsheets of any company featured on the Hot Stocks, Momentum-Up, Up-Trending, Growth and Dividend Stocks pages.

Invest with knowledge



GROWTH STOCKS

Price & Total Shareholder Return (as at Yesterday)

DEFINITION: Company revenue is growing and making good quality of earnings with positive Free Cash Flow.

CHART GUIDE: Total Shareholder Return (TSR) combines share price appreciation and distributions paid to show the total return to the shareholder expressed as a percentage.



ShareInvestor WebPro > Screener > Market Screener (FA & TA) > select BURSA > add criteria A.Criteria

- 1.Fundamental Analysis Conditions tab >select (i) Free Cash Flow, (ii) Revenue Growth, (iii) Gross Profit (Earnings) Margin, (iv) Quality of Earnings, (v) Total Shareholder Returns, > click Add Criteria
- 2.Fundamental Analysis Conditions tab >select (vi) Total Shareholder Returns > click Add Criteria

B. Conditions (Criteria Filters)

- Free Cash Flow select (more than) type (1) for the past select (1) financial year(s)
 Revenue Growth select (more than) type (1) for the past select (1)
- financial year(s) 3.Gross Profit (Earnings) Margin - select (more than) type (30) % for
- the past select (1) financial year(s) 4.Quality of Earnings – select (more than) type (1) for the past select (1) financial year(s)
- (1) financial year(s)
 5. Total Shareholder Return – select (more than) type (5) % for the past select (3) financial year(s)
- 6.Total Shareholder Return – select (more than) type (5) % for the past select (5) financial year(s)

IOW.

Invest |14

> click Save Template > Create New Template type (Growth Companies) > click Create > click Save Template as a callest Create Companies

- > click Save Template as > select Growth Companies > click Save
 > click Screen Now (may take a few minutes)
- Sort By: Select (Revenue Growth) Select (Desc)
 Mouse over stock name > Factsheet > looking for Total Shareholder Return

Analysis





PCHEM (5183.MY) Period Dividend Capital **Total Shareholder Return** Received Appreciati 5 Days -0.620 -7.17 % 10 Days -1.040 -11.47 % -1.500 -15.74 % 20 Days -2.230 -21.73 % 3 Months 0.230 -0.970 -8.22 % 6 Months 0.560 +8.25 % 1 Year +0.095 2 Years 0.680 +1.923 +42.62 % Long Tern 3 Years 0.860 +0.204 +13.60 % +1.172 +38.23 % 5 Years 1.450 +6.69 % Ann

TA ANN HOLDINGS BERHAD (5012) C² Chart




MENANG CORPORATION (M) BERHAD (1694) C² Chart





Period		Dividend Received	Capital Appreciation	Total Shareholder Ro	turn
	5 Days	-	-0.005	I	-0.94 %
Short Term Return	10 Days		-0.020		-3.67 %
	20 Days	-	+0.040		+8.25
	3 Months	-	-0.085		-13.93
Medium Term Return	6 Months	-	+0.010	l.	+1.94
	1 Year	-	+0.114		+27.74
	2 Years	-	+0.138		+35.66
Long Term Return	3 Years	-	+0.189		+56.25
	5 Years	-1	+0.058	-	+12.42
Annualised Return	Annualised	-	-	1	+2.37



Analysis

Disclaimer: The information on this page is provided as a service to readers. It does not constitute financial advice and/or any investment recommendations. Past performance is not indicative of future results. We assume no liability for damages resulting from or arising out of the use of such information. It would be best if you did your own research to make your personal investment decisions wisely or consult a licensed investment advicer.

BURSASTATION Professional

FRIDAY JUL 15, 2022

Stock Scanning

Technical Analysis

 (TA) Market Scanner
 Fundamental Analysis
 (FA) Market Scanner

Monitoring

→Portfolio →Stock Alerts →Price Spread Calculator

Market Data

Invest |15

→Equities→Derivatives

Charts

 →Intraday Charts
 →Interactive Charts
 →Historical Charts
 →Volume Distribution Charts Be The Intelligent Investor

Analyse.

Scan.

Chart.

Fundamentals

→Factsheets
 →Financials
 →Insider Trades





- →Time & Sales
- Trade Summary Matrix
- →Quote Movements
- →5 Levels Market Depth
- Historical Price Download

Brought to you as a collaborative effort by ShareInvestor and Bursa Malaysia, **BursaStation Professional** is designed with you, the user, in mind, as a user-friendly yet full of powerful features that will appeal to investors/traders who need instant access to fundamental, technical, and trading data, anytime, anywhere. **BursaStation Professional** is a state-of-the-art Stock Market Tracker with Charting Software that places in your hands the power to make better investment decisions.

CLICK HERE TO START YOUR 14-DAYS FREE TRIAL

DIVIDEND STOCKS

Price & Total Shareholder Return (as at Yesterday)

DEFINITION: Company is paying out dividend with low or moderate leverage.

CHART GUIDE: Total Shareholder Return (TSR) combines share price appreciation and distributions paid to show the total return to the shareholder expressed as a percentage.





ShareInvestor WebPro > Screener > Market Screener (FA & TA) > select BURSA > add criteria A. Criteria > click Add Criteria

- Fundamental Analysis Conditions tab >select (i) Dividend Yield
 Fundamental Analysis Conditions tab >select (ii) Dividend Payout
- (Historical) Fundamental Analysis Conditions tab >select (iii) Total Debt To
- Equity
- Fundamental Analysis Conditions tab >select (iv) Total Shareholder Returns
- Fundamental Analysis Conditions tab >select (v) Total Share
- holder Returns
 Fundamental Analysis Conditions tab / >select (vi) CAGR of
- Dividend Per Share
- Fundamental Analysis Conditions tab >select (vii) CAGR of Dividend Per Share
 B. Conditions (Criteria Filters)
- Dividend Yield select (more than) type (1) % for the past select (1) financial year(s)
 Dividend Payout (Historical) - select (between) type (0.5) to type (1)
- times for the past select (1) financial year(s) 3. Total Debt to Equity – select (less than) type (1) for the past select (1) financial year(c)
- (1) financial year(s)
 4. Total Shareholder Return – select (more than) type (5) % for the part elect (2) financial year(a)
- past select (3) financial year(s) 5. Total Shareholder Return - – select (more than) type (5) % for the past select (5) financial year(s)

FPI (9172.MY) Period

Divide

Capital Appreciat



UNITED PLANTATIONS BERHAD (2089)



UTDPLT (2089.MY) Capital Appreciati Dividen Total Shareholder Return 5 Days hort Tern 10 Days -0.140 -1.00 % 20 Days -0.500 -3.48 % 3 Months 0.850 -2.224 -8.53 % 6 Months 0.850 -0.050 +5.74 % Term Retur +11.37 % 1 Year 1.150 +0.385 +24.60 % 2 Years 2.000 +1.135 3 Years 3.350 +1.786 +42.47 % 5 Years 6.250 +2.399 +75.33 % +11.89 %

FORMOSA PROSONIC INDUSTRIES (9172)





UCHI TECHNOLOGIES BERHAD (7100)







Period		Dividend Capital Received Appreciation		Total Shareholder Return	
	5 Days	-			
Short Term Return	10 Days		+0.010	+0.3	
	20 Days	0.110	-0.070	+1.3	
	3 Months	0.110	-0.130	-0.6	
Medium Term Return	6 Months	0.110	-0.100	+0.3	
	1 Year	0.200	-0.090	+3.0	
	2 Years	0.370	+0.430	+31.	
Long Term Return	3 Years	0.530	+0.110	+22.	
	5 Years	0.920	+1.259	+128	
Annualised Return	Annualised		-	+17.	

Disclaimer: The information on this page is provided as a service to readers. It does not constitute financial advice and/or any investment recommendations. Past performance is not indicative of future results. We assume no liability for damages resulting from or arising out of the use of such information. It would be best if you did your own research to make your personal investment decisions



Total Shareholder Retur

Fundamental Analysis

6. CAGR of Dividend Per Share - - select (less than) type

(30) % for the past select (5) financial year(s) 7. CAGR of Dividend Per Share - – select (more than)

type (1) % for the past select (5) financial year(s)

> click Save Template > Create New Template type

> click Save Template as > select Dividend Companies >

(Dividend Companies) > click Create

Total Shareholder Return

> click Screen Now (may take a few minutes)

> Sort By: Select (Dividend Yield) Select (Desc)

> Mouse over stock name > Factsheet > looking for

BROKERS' CALL

Week: 08 July - 14 July 2022

FRIDAY JUL 15, 2022 Invest | 17

More Brokers' Call

AMINVESTMENT BANK See More	Call	Target Price	Release Date
Sunway Construction Berhad (6777)	HOLD	RM1.69	08 Jul 2022
Sunway Real Estate Investment Trust (5176)	BUY	RM1.76	12 Jul 2022
BIMB SECURITIES SDN BHD See More	Call	Target Price	Release Date
Westports Holdings Berhad (5246)	HOLD	RM3.75	12 Jul 2022
Petronas Dagangan Berhad (5681)	HOLD	RM23.60	13 Jul 2022
KENANGA See More	Call	Target Price	Release Date
P.I.E. Industrial Berhad (7095)	OUTPERFORM	RM4.10	12 Jul 2022
OCK Group Berhad (0172)	OUTPERFORM	RM0.45	13 Jul 2022
Boilermech Holdings Berhad (0168)	OUTPERFORM	RM0.90	14 Jul 2022

MALACCA SECURITIES SDN BHD	Call	Target Price	Release Date
See More			
Rexit Berhad (0106)	BUY	RM0.83	08 Jun 2022

UOB KAYHIAN See More	Call	Target Price	Release Date
Ho Wah Genting Berhad (9601)	BUY	RM0.23	08 Jul 2022
Westports Holdings Berhad (5246)	HOLD	RM3.85	12 Jul 2022
Fiamma Holdings Berhad (6939)	BUY	RM0.99	12 Jul 2022
Hextar Global Berhad (5151)	BUY	RM1.82	12 Jul 2022
MyNews Holdings Berhad (5275)	BUY	RM0.66	13 Jul 2022
Careplus Group Berhad (0163)	BUY	RM0.66	13 Jul 2022
Rubberex Corporation (M) Berhad (7803)	BUY	RM0.77	13 Jul 2022

Disclaimer: Inve\$t does not accept any liability whatsoever for any direct, indirect or consequential losses (including loss of profit) or damages that may arise from the use of information or opinions in this publication. The information and opinions in Inve\$t are not to be considered as an offer to sell or buy any of the securities discussed. Opinions expressed are subject to change without notice. The Brokers may, from time to time, have interests or positions in the securities mentioned. For the full report on each item listed on this page, please visit https://www.shareinvestor.com/my/brokers_call.

LONG COMPANIES

DEFINITION: Top 10 stocks with Technical Analysis plus Pattern Matching by 60 pre-defined indicators by the system showing a higher probability of bullish sentiment on the share price.

WIDAD GROUP BERHAD (0162.MY)

WIDAD

Price updated at 14 Jul 2022 16:57

0 270	Change: -	Volume: 282,948
Last: 0.370	Change (%): -	Range: 0.365 - 0.375

TA Scanner Results based on historical data up to 14 Jul 2022

Condition	Signal	Explanation
Bollinger Band: Bullish Long Term Volatility Breakout and Trending	Long	 Close price above upper bollinger band(33,1). Volume above average volume(50). Average volume(50) is above 300,000.
Bollinger Band: Bullish Short Term Volatility Breakout and Trending	Long	 Close price above upper bollinger band(33,1). Volume above average volume(10). Average volume(10) is above 300,000.
Bollinger Band: High Above Upper Bollinger Band	Neutral	 High above upper bollinger band(20,2). Average volume(5) is above 100,000.
Donchian Channels: High Above Upper Donchian Channels	Long	High crossed above the upper Donchian Channel(14,4)
Volume: 10 Days large value Buy Up trade	Long	 150K value Buy Up greater than Sell Down by 20% for 10 days. 50K-100K value Buy Up greater than Sell Down by 20% for 10 days. Average volume(10) is above 1000000
Volume: 5 Days large value Buy Up trade	Long	 150K value Buy Up greater than Sell Down by 20% for 5 days. 50K-100K value Buy Up greater than Sell Down by 20% for 5 days. Average volume(10) is above 1000000

TOYO VENTURES HOLDINGS BERHAD (7173.MY)

TOYOVEN

Price updated at 14 Jul 2022 16:59

0 6 5 0	Change: -0.020			Volume: 31,851
Last: 0.650	Change (%): -2.99			Range: 0.650 - 0.695
TA Scanner Resu	lts based on	historical	data up	to 14 Jul 2022
Conditio	n	Signal		Explanation
Bollinger Band: Bull Term Volatility Brea Trending	•	Long	band(33 2. Volun	e price above upper bollinger 3,1). ne above average volume(50). Ige volume(50) is above 300,000.
Bollinger Band: Bull Term Volatility Brea Trending		Long	band(33 2. Volun	e price above upper bollinger 3,1). ne above average volume(10). ge volume(10) is above 300,000.
MA: Bullish Price Cr	rossover	Long	within th 2. Previo	price crossed above MA(40) ne last 1 day. ous day close price is below the for the last 5 days
RSI: Short Term RSI Crossover	50 Bullish	Long	1 day ar the last 2. Volun	0) crossed above 50 within the last nd RSI(20) 1 day ago below 50 for 5 days. ne above average volume(125). nge volume(5) is above 100,000.
Williams %R: Bearis %R	h Williams	Short		ms %R(26) between 0 and -20. ge volume(5) is above 100,000.

Disclaimer: The information on this page is provided as a service to readers. It does not constitute financial advice and/or any investment recommendations. Past performance is not indicative of future results. We assume no liability for damages resulting from or arising out of the use of such information. It would be best if you did your own research to make your personal investment decisions wisely or consult a licenced investment advisor.



ShareInvestor WebPro > Screener > Predefined TA Screens > select market BURSA > Most Long Signals > click Scan Results or mouse over each company

KUMPULAN JETSON BERHAD (9083.MY)

JETSON

Price updated at 14 Jul 2022 16:59				
Last: 0.220	Change: -	0.010		Volume: 86,371
Last: U.22U	Change (%	5): -4.3	5	Range: 0.215 - 0.235
TA Scanner Resu	lts based or	n historica	l data up	to 14 Jul 2022
Conditio	n	Signal		Explanation
Bollinger Band: Low Lower Bollinger Bar		Neutral		elow lower bollinger band(20,2). ge volume(5) is above 100,000.
CCI: Bullish CCI Ove Reversing	ersold And	Long	ago decr	5) below -100 and CCI(26) 1 day reasing for the last 3 days. 5) above CCI(26) 1 day ago
Candlestick: Bullish	Hammer	Long	Bullish: H	lammer
MACD: Oversold		Long	new 6 m 2. MACD	Histogram(12,26,9) reached a onth low. Histogram(12,26,9) has been for the last 3 weeks.
Williams %R: Bullish %R	ı Williams	Long		ns %R(26) between -80 and -100. ge volume(5) is above 100,000.

RUBBEREX CORPORATION (M) BERHAD (7803.MY)

RUBEREX

Price updated at 14 Jul 2022 16:57

Last: 0.520	Change: 🕇	0.010		Volume: 18,695
Last: 0.320	Change (%)): +1.96	5	Range: 0.515 - 0.525
TA Scanner Resul	ts based on	historical	data up	to 14 Jul 2022
Conditio	n	Signal		Explanation
Volume: 10 Days lar Up trade	ge value Buy	Long	Down b 2. 50K-1 Sell Dov	Cvalue Buy Up greater than Sell y 20% for 10 days. 100K value Buy Up greater than wn by 20% for 10 days. age volume(10) is above 1000000
Volume: 5 Days larg Up trade	e value Buy	Long	Down b 2. 50K-1 Sell Dov	Value Buy Up greater than Sell y 20% for 5 days. 100K value Buy Up greater than wn by 20% for 5 days. age volume(10) is above 1000000
Williams %R: Bullish	Williams %R	Long		ams %R(26) between -80 and -100. age volume(5) is above 100,000.

AEON CO. (M) BERHAD (6599.MY)

AEON

Price	updated	at	14	hul	2022	16.56
FIICE	upuateu	αι	14.	Jui	2022	10.50

1 220	Change: +0.020	Volume: 10,091		
Last: 1.320	Change (%): +1.54	Range: 1.280 - 1.330		
TA Scanner Results based on historical data up to 14 Jul 2022				

Condition	Signal	Explanation
Candlestick: Bullish Engulfing	Long	Bullish: Engulfing
MACD: Bullish MACD Crossover	Long	 MACD(12,26) diff line crossed above the MACD(12,26) signal line. MACD Histogram(12,26) is above 0.
Stochastic: Fast Stochastic Buy Signal	Long	 Fast Stochastic(15,5) %K crossed above 20. Fast Stochastic(15,5) %K 1 day ago was below 20 for the last 5 days. Average volume(30) is above 50000
Williams %R: Bullish Williams %R	Long	1. Williams %R(26) between -80 and -100. 2. Average volume(5) is above 100,000.



LONG COMPANIES



PERTAMA DIGITAL BERHAD MI (8532.MY)

PERTAMA

Price updated at 14 Jul 2022 16:59

Last: 0.860 Change: +0.010		Volume: 178,876
Last: U.00U	Change (%): +1.18	Range: 0.850 - 0.860

TA Scanner Results based on historical data up to 14 Jul 2022

Condition	Signal	Explanation	
Candlestick: Indecision Doji	Neutral	Indecision: Doji	
Volume: 10 Days large value Buy Up trade	Long	 1. 150K value Buy Up greater than Sell Down by 20% for 10 days. 2. 50K-100K value Buy Up greater than Sell Down by 20% for 10 days. 3. Average volume(10) is above 1000000 	
Volume: 5 Days large value Buy Up trade	Long	 1. 150K value Buy Up greater than Sell Down by 20% for 5 days. 2. 50K-100K value Buy Up greater than Sell Down by 20% for 5 days. 3. Average volume(10) is above 1000000 	
Williams %R: Bullish Williams %R	Long	1. Williams %R(26) between -80 and -100. 2. Average volume(5) is above 100,000.	

GENETEC TECHNOLOGY BERHAD (0104.MY) Mĩ

GENETEC

Last: 1.910	Change: -0.030	Volume: 9,598		
	Change (%): -1.55	Range: 1.900 - 1.950		
TA Scappor Posults based on historical data up to 14, Jul 2022				

Scanner Results based on historical data up to 14 Jul 2022

· .			
Condition	Signal	Explanation	
Candlestick: Bullish Engulfing	Long	Bullish: Engulfing	
MACD: Bullish MACD Crossover	Long	 MACD(12,26) diff line crossed above the MACD(12,26) signal line. MACD Histogram(12,26) is above 0. 	
Williams %R: Bullish Williams %R	Long	1. Williams %R(26) between -80 and -100. 2. Average volume(5) is above 100,000.	

CN ASIA CORPORATION BERHAD (7986.MY) ŶŤ

CNASIA

Price updated at 14 Jul 2022 16:54

	3 ()		
Last: 0.255	Change (%): -10.53	Range: 0.215 - 0.300	
Last: 0.255	Change: -0.030	Volume: 33,554	

TA Scanner Results based on historical data up to 14 Jul 2022

TA Scanner Results based of filstorical data up to 14 Jul 2022				
Condition	Signal	Explanation		
Bollinger Band: Low Below Lower Bollinger Band	Neutral	 Low below lower bollinger band(20,2). Average volume(5) is above 100,000. 		
Candlestick: Indecision Doji	Neutral	Indecision: Doji		
Price: New 52 Week Low	Short	 Stock reach a new 52 week low. Average volume(30) is above 50000. 		
Volume: 10 Days large value Buy Up trade	Long	 1. 150K value Buy Up greater than Sell Down by 20% for 10 days. 2. 50K-100K value Buy Up greater than Sell Down by 20% for 10 days. 3. Average volume(10) is above 1000000 		
Volume: 5 Days large value Buy Up trade	Long	 1. 150K value Buy Up greater than Sell Down by 20% for 5 days. 2. 50K-100K value Buy Up greater than Sell Down by 20% for 5 days. 3. Average volume(10) is above 1000000 		
Williams %R: Bullish Williams %R	Long	1. Williams %R(26) between -80 and -100. 2. Average volume(5) is above 100,000.		

TROPICANA CORPORATION BERHAD (5401.MY) M

TROP

Price updated at ?	14 Jul 2022	16:50
--------------------	-------------	-------

		Change: -0.015		5	Volume: 1,938	
	Last: 0.960	Change (%): -1.54			Range: 0.955 - 0.970	
TA Scanner Results based on historical			on historio	cal data up	to 14 Jul 2022	
	Condition Signal					
	Condition		Signal		Explanation	

Trending		 Volume above average volume(50). Average volume(50) is above 300,000.
Bollinger Band: Bullish Lower Bollinger Band Support	Long	 Low 1 day ago below lower bollinger band(20,2). Close above close 1 day ago. Average volume(5) is above 100,000.
Bollinger Band: Bullish Short Term Volatility Breakout and Trending	Long	 Close price above upper bollinger band(33,1). Volume above average volume(10). Average volume(10) is above 300,000.
MA: Short Term Bullish Moving Average Crossover	Long	MA(10) crossed above MA(15) within the last 1 day.
Williams %R: Bearish Williams %R	Short	1. Williams %R(26) between 0 and -20. 2. Average volume(5) is above 100,000.

MR D.I.Y. GROUP (M) BERHAD (5296.MY) M

MRDIY

Price updated at 14 Jul 2022 16:57

Last: 2.080	Change: -0.010	Volume: 32,009
Last: 2.000	Change (%): -0.48	Range: 2.070 - 2.120

TA Scanner Results based on historical data up to 14 Jul 2022

Condition	Signal	Explanation		
Candlestick: Bullish Engulfing	Long	Bullish: Engulfing		
Volume: 10 Days large value Buy Up trade	Long	 1. 150K value Buy Up greater than Sell Down by 20% for 10 days. 2. 50K-100K value Buy Up greater than Sell Down by 20% for 10 days. 3. Average volume(10) is above 1000000 		
Volume: 5 Days large value Buy Up trade	Long	 1. 150K value Buy Up greater than Sell Down by 20% for 5 days. 2. 50K-100K value Buy Up greater than Sell Down by 20% for 5 days. 3. Average volume(10) is above 1000000 		

Disclaimer: The information on this page is provided as a service to readers. It does not constitute financial advice and/or any investment recommendations. Past performance is not indicative of future results. We assume no liability for damages resulting from or arising out of the use of such information. It would be best if you did your own research to make your personal investment decisions wisely or consult a licenced investment advisor.

BANK STOCKS STILL OFFER HEDGE AGAINST INFLATION, SAYS RHB IB

A coording to RHB Investment Bank Bhd (RHB IB), it has maintained its "overweight" call on bank stocks as it believes banks still offer some degree of hedging against inflation despite rising recessionary risks. These stocks had recorded a modest 5% growth for year-to-date July 2022, retreating from an almost 10% gain between January 2022 and early May 2022. Still, Malaysian banks have fared relatively better than their regional peers in Singapore and Indonesia, which are down 7% and 5% respectively in US dollar terms. Malaysian banks would continue to outperform the broader market, offering decent earnings growth of 5% and dividend yields, while trading at an undemanding 1.0 times price-to-book value ratio. In terms of the net profit margin (NIM), the earlier and higher-than-expected overnight policy rate hikes should have a positive impact on banks' NIMs in 2022-2023. Its calculations point to an about 2% uplift in financial year

2022 (FY22) sector earnings, with smaller banks expected to post stronger improvement of 3% to 5%, versus about 2% for large banks. Its economists expect Bank Negara Malaysia to raise interest rate by 25 basis points to 2.50% in September 2022, its third hike for the year. On loan growth, banks would sustain their loan growth in the second half of 2022 as the rebound in consumption and business activities from the depressed levels during the pandemic lockdown periods should see banks achieving their mid-single-digit loan growth for 2022. It projected the banking sector to see its earnings grow 5.4% in FY22, capped by Cukai Makmur (the Prosperity Tax). Overall, the domestic economic recovery, reopening of international borders, and special RM10,000 Employees Provident Fund withdrawal from April 2020 should sustain banks' business momentum and support the delivery of another set of decent results for the second quarter of 2022. However, the recovery outlook was getting clouded, noting that with the Russia-Ukraine war likely to drag on for quite a while longer, global inflation had been made worse. Aggressive monetary tightening across the world would also exacerbate the risk of a recession. RHB IB expects gross domestic product growth to moderate to 4.5% in 2023 from 5.3% in 2022.

FRIDAY JUL 15, 2022 Invest | 21

BURSA MALAYSIA DERIVATIVES INKS MOU WITH THE SHANGHAI FUTURES EXCHANGE AND SHANGHAI INTERNATIONAL ENERGY EXCHANGE

According to Bursa Malaysia Derivatives (BMD) CEO Samuel Ho, Bursa Malaysia Derivatives Bhd, the Shanghai Futures Exchange (SHFE) and the Shanghai International Energy Exchange (INE) have inked a memorandum of understanding (MoU) to strengthen existing business partnership. The MoU will commit the exchanges to share information and best practices pertaining to product development, market operations, and in the areas of common interest for all three markets. The signing of this MoU is a positive development that will lay the groundwork for a long-term relationship between Bursa Malaysia Derivatives, SHFE and INE. Aside from driving the growth of the ASEAN derivatives markets, this collaboration will indirectly support and

contribute towards the China-Malaysia economic trade, given China's position as Malaysia's largest trading partner and rubber importer. BMD looks forward to working with SHFE and INE on the development of new products that will not only complement existing offerings, but will also meet the needs of increasingly sophisticated customers. Meanwhile, according to SHFE and INE CEO Wang Fenghai, the MoU between SHFE, INE and Bursa Malaysia Derivatives is the culmination of the three exchanges' close friendship over the years. SHFE and INE are keen to collaborate with Bursa Malaysia Derivatives in order to learn while deepening mutual understanding of each other's markets, and provide more risk management tools to investors. Currently, INE has attracted overseas investors from more than 20 countries and regions across six continents, including Asia, Europe, North America, South America, Africa, and Oceania. It also has the most international products than any other China commodity futures exchanges.

FRIDAY JUL 15, 2022 Invest | 22

RAM RATINGS REVISES 2022 INFLATION FORECAST TO 3%

According to RAM Ratings, the rating agency has revised the inflation forecast for 2022 to 3% from 2.5% earlier. The revision reflected recent changes in subsidies and the price ceiling for key price-controlled food items, as well as a stronger-than-expected cost pass-through to consumers so far this year. The removal of subsidies for bottled cooking oil, as well as a higher price ceiling for food items like chicken and eggs had taken effect on July 1. It estimates these measures to lift headline inflation in the second half of 2022 (2H22) by approximately 0.3 percentage points. Food inflation already climbed to 5.2% in May 2022, compared to 3.2% in December 2021. Given the prolonged price pressures faced by businesses, more prevalent cost pass-through to consumers will also be inevitable in 2H22. The low base due to the Pemulih electricity tariff discount in the third quarter of 2021 will also push the overall inflation rate higher this year. While the government is currently considering alternative schemes for petrol subsidies, the current subsidies in place for RON95 petrol and diesel as well as

electricity and water tariff would help to temper further inflationary pressures. These items collectively constitute close to 13% of the consumer price index (CPI) basket. Following the recent hike in the overnight policy rate to 2.25%, its updated projection is for the rate to end the year at 2.5%. Barring an unexpected economic slowdown, it expects the tightening cycle to continue in 2023, at a measured pace and quantum.

FRIDAY JUL 15, 2022 Invest | 23

TRADING ACTIVITY ON BURSA TO REMAIN VOLATILE – CGS-CIMB RESEARCH

According to CGS-CIMB Research, it expects trading activity on Bursa Malaysia to remain volatile in 2H22 as market sentiment remains weak with potential further downside risks in 3Q22. That is as investors worry about corporate earnings and try to price in the peak of the interest rate cycle by the Federal Reserve (Fed) which is trying to engineer a soft landing of the American economy that is facing inflationary pressures. It noted the benchmark 30-stock FBM KLCI has fallen by 16% from its highs of 1,685 points in December 2020 after pricing in the earnings risks from a slowing global economy and political concerns and could go lower in the 3Q22 pricing in the next rate hikes by the Fed as well as lower commodity prices and higher costs due to rise in the minimum wage level. Thereafter, the market could be range-bound with potential upside if concerns over rate hikes or US recession risks subside and earnings risks for Malaysian corporates have been priced in. This could offer trading opportunities for investors looking for bargains in the stock market over the medium term. The research house lowered its earnings estimates for the FBM KLCI to reflect its earnings downgrade for Top Glove Corp Bhd and MR DIY Group (M) Bhd. It now projects the market benchmark's earnings to fall 0.1% in 2022 and rise 10.7% in 2023. This lowers its end-2022 FBM KLCI target to 1,506 points (from 1,568 points), on unchanged 12.9 times target price-to-earnings (2.5 standard deviation below three-year mean). The research house advises investors to take shelter in sectors with defensive earnings (utilities, telco, healthcare, consumers) and high dividend yields. It also likes banks as beneficiaries of rising interest rates. It also noted the earnings of the FBM KLCI during the global financial crisis in 2008 fell by 8.7%

due to the collapse in commodity prices and consumer sentiment before rebounding in 2009 while during the Covid-19 pandemic, earnings fell by 6.6%, due to a significant drop in demand caused by lockdown measures. Given the high inflation and rising risk of a US recession, there could be downside risks to its 2023 earnings growth forecast of 10.7%. On the assumption that FBM KLCI earnings reflect a similar degree of decline as during the global financial crisis (i.e. minus 8.7%) and Covid-19 (minus 6.6%), its FBM KLCI target falls to 1,213 and 1,245 points from the revised FBM KLCI target of 1,506 points.

FRIDAY JUL 15, 2022 Invest | 24

The research house's analysis of past market downturns revealed that in four out of the past six downturn cycles since 1997, the FBM KLCI bottomed in the August to October period. The exception was during the dotCom bubble when the market bottomed in April and during the Covid-19 pandemic where it bottomed in March. Historically, during a market downturn period, the FBM KLCI corrected by 16% to 79% from its peak. The index has fallen by 15% from its recent peak of 1,685 points in December 2020, which means Bursa Malaysia is not in a bear market. To be in a bear market, the market needs to fall to 1,348 points or below. Investor sentiment and the market could get a lift from the return of foreign workers to worker-starved sectors and better-than-expected inbound tourist numbers. Easing inflationary pressure could also contribute together with the resolution to some of the environmental, social and governance concerns relating to forced labour, a market friendly Budget 2023, and additional liquidity at domestic institutional funds like the Employees Provident Fund following the end of the withdrawal schemes under stimulus packages announced in 2020, 2021 and 1H22 totalling around RM141bil.

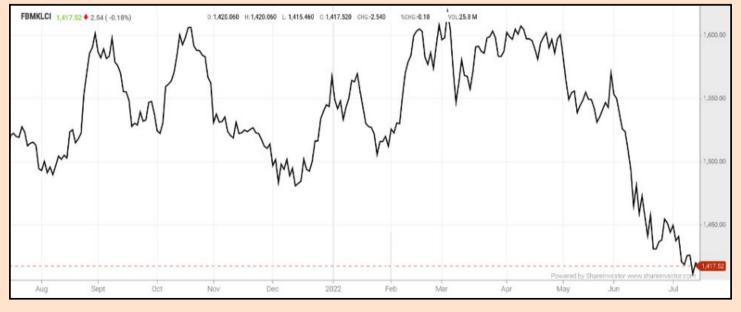
The 15th General Election (GE15) will be crucial as a more stable political environment post-GE15 could provide more clarity and certainty on policy direction on issues like 5G, foreign workers and construction projects which would help boost earnings visibility and investments and in turn attract liquidity into the equity market from domestic and foreign institutional investors. Sectors that tend to perform better against the market benchmark during past market downturns were consumer, technology, telco, healthcare and utilities

suggesting investors best take shelter in utilities (Gas Malaysia Bhd, Malakoff Corp Bhd and Tenaga Nasional Bhd), telco (Telekom Malaysia Bhd), healthcare (IHH Healthcare Bhd), consumer (QL Resources Bhd, MR DIY and Genting Malaysia Bhd). The brokerage identified seven themes for 2H22, namely beneficiaries of the overnight policy rate hike cycle (RHB Bank Bhd, Hong Leong Bank Bhd, Public Bank Bhd, AMMB Holdings Bhd), beneficiaries of a weaker ringgit (IHH, PBB Group Bhd, Yinson Holdings Bhd). Other themes include high dividend yielders (Maxis Bhd, Gas Malaysia); beneficiaries of GE15 (Telekom, Maxis, Tenaga Nasional Bhd, Gamuda Bhd, Farm Fresh Bhd); value plays (WCT Holdings Bhd, SP Setia Bhd, UEM Sunrise Bhd, Star Media Group Bhd); ESG picks (Malayan Banking Bhd, AMMB) and ESG and syariah picks (MISC Bhd, Dialog Group Bhd, Maxis Bhd). The research house retains RHB Bank (target price of RM7.70), MR DIY (target price of RM2.40) and Genting Malaysia (target price of RM3.40) as its top three picks.

FRIDAY JUL 15, 2022 Invest | 25

EYE ON THE MARKETS

This week, on Friday (15July), the Ringgit opened at 4.4475 against the USD from 4.4330 on Tuesday (12July). Meanwhile, the Ringgit was 3.1685 to the Sing Dollar on Friday (15July). On Tuesday (12July), the FBM KLCI opened at 1426.19. As at Friday (15July) 10:00am, the FBM KLCI is down 9.50 points for the week at 1416.69. Over in US, the overnight Dow Jones Industrial Average closed down 142.62 points (-0.46%) to 30,630.17 whilst the NASDAQ added 3.60 points (+0.03%) to 11,251.18.



KLCI 1 Year Chart

REGIONAL MARKETS

FRIDAY JUL 15, 202



Over 5 trading days

\$	SHAREINVESTOR WEBPR step-by-step GUIDE

Price > Stock Prices		
Select Market: NASDAO	/ NYSE / IDX / SET / HKEX	/ SGX (One hourse at a t

select Stocks Tab
 select Ranking Top Gainers or Top Losers (Over 5 Trading Days)

ShareInvestor WebPro (www.shareinvestor.com/my)

select Ranking Top Gainers or Top Losers (Over 5 Trading Days)
 Mouse over Column Layout > select Edit Customs > select Name > select Last Done Price > select 5 Day

Change > select 52 Weeks H	igh > select 52 Weeks	Low > Mouse Ov	/er Column Layout > s	elect Custom

NASDAQ (USD)												
	Top Gainers					Top Losers						
Name	Last Done	Change Over 5 Days	52 Weeks High	52 Weeks Low		Name	Last Done	Change Over 5 Days	52 Weeks High	52 Weeks Low		
KURA SUSHI USA INC	77.340	+23.240	85.620	30.950		ALPHABET INC (GOOGL.NQ)	2,207.350	-179.720	3,030.932	2,037.694		
IRHYTHM TECHNOLOGIES INC	137.110	+22.040	169.540	41.656		ALPHABET INC (GOOG.NQ)	2,228.800	-174.570	3,042.000	2,044.160		
COSTCO WHOLESALE CORP	511.940	+16.990	612.270	404.700		BOOKING HOLDINGS INC	1,673.910	-112.010	2,715.660	1,689.460		
ATRION CORP	632.140	+13.950	805.620	585.271		COCA-COLA CONSOLIDATED INC	514.320	-62.680	656.110	378.150		
OREILLY AUTOMOTIVE INC NEW	673.780	+12.160	748.680	562.900		MERCADOLIBRE INC	655.690	-65.930	1,970.130	600.685		

NYSE (USD)												
	Top Gain	ers			Top Losers							
Name	Last Done	Change Over 5 Days	52 Weeks High	52 Weeks Low	Name	Last Done	Change Over 5 Days	52 Weeks High	52 Weeks Low			
TEXAS PACIFIC LAND CORPORATION	1,650.000	+117.760	1,756.000	946.290	BERKSHIRE HATHAWAY INC	412,600.000	-9,200.000	544,389.260	396,500.000			
MURPHY USA INC	269.340	+18.940	269.860	139.350	SERVICENOW INC	420.970	-76.080	707.600	406.470			
CONSTELLATION BRANDS INC	250.970	+9.360	261.525	207.350	CHIPOTLE MEXICAN GRILL	1,265.840	-73.440	1,958.545	1,196.280			
(STZ.B.NY)					METTLER-TOLEDO INTERNATIONAL	1,138.220	-69.080	1,714.750	1,082.780			
CONSTELLATION BRANDS INC (STZ.	311.000	+9.000	305.820	209.900		1,130.220	09.000	1,714.750	1,002.700			
					MARKEL CORP	1,243.460	-58.470	1,519.245	1,175.350			
BOEING CO	147.150	+7.180	241.150	113.020								
	I.											

	IDX (Rupiah)										
	Top Gain	ers			Top Losers						
Name	Last Done	Change Over 5 Days	52 Weeks High	52 Weeks Low	Name	Last Done	Change Over 5 Days	52 Weeks High	52 Weeks Low		
UNITED TRACTORS TBK.	29,800.000	+3025.000	33,375.000	18,550.000	GUDANG GARAM TBK.	29,225.000	-2,550.000	41,000.000	29,125.000		
INDO TAMBANGRAYA MEGAH TBK.	34,025.000	+2175.000	37,000.000	14,800.000	DIAN SWASTATIKA SENTOSA TBK	32,600.000	-2,450.000	56,400.000	11,500.000		
DCI INDONESIA TBK.	41,625.000	+1725.000	59,000.000	31,975.000	BAYAN RESOURCES TBK.	72,350.000	-900.000	85,000.000	13,450.000		
BERKAH BETON SADAYA TBK.	4,420.000	+870.000	7,450.000	322.000	PIONEERINDO GOURMET	2,900.000	-460.000	8.375.000	2.870.000		
CHANDRA ASRI PETROCHEMICAL TBK.	9,400.000	+700.000	11,125.000	6,800.000	INTERNATIONAL TBK. MEGA PERINTIS TBK.	1,325.000	-400.000	1,860.000	386.000		

	SET (Thai Baht)										
	Top Gainers				Top Losers						
Name	Last Done	Change Over 5 Days	52 Weeks High	52 Weeks Low		Name	Last Done	Change Over 5 Days	52 Weeks High	52 Weeks Low	
FE	198.000	+22.000	246.000	158.500		JTS	107.500	-20.000	594.000	39.250	
ТОРР	166.000	+7.000	210.000	157.000		STANLY	167.000	-12.500	198.500	160.000	
EGCO	183.000	+6.500	185.000	160.000		OHTL	324.000	-12.000	398.000	300.000	
EA	80.250	+2.000	105.500	57.000		AEONTS	156.000	-8.000	209.000	155.000	
GYT	182.000	+2.000	238.000	173.000		THG	62.000	-5.750	99.500	27.250	

HKEX (HKD)											
	Top Gainers				Top Losers						
Name	Last Done	Change Over 5 Days	52 Weeks High	52 Weeks Low	Name	Last Done	Change Over 5 Days	52 Weeks High	52 Weeks Low		
ORIENT OVERSEAS INT	226.800	+8.800	284.800	111.300	BYD COMPANY LIMITED	283.000	-42.000	333.000	165.000		
JOINN LABORATORIES (CHINA) CO LTD	79.100	+6.100	138.000	48.500	WEIBO CORPORATION	162.200	-19.000	275.000	154.000		
SHANGHAI KINDLY MED INSTRS CO LTD	25.050	+3.300	38.300	10.800	TENCENT HOLDINGS LIMITED	335.000	-16.600	555.029	297.000		
REDCO HEALTHY LIVING CO LTD	14.020	+3.020	14.080	4.510	BILIBILI INC	189.600	-16.400	919.000	125.000		
YANCOAL AUSTRALIA LTD	30.000	+2.550	49.400	12.200	YUM CHINA HOLDINGS INC	371.800	-15.200	516.500	281.000		

SGX (SGD)												
	Top Gainers				Top Losers							
Name	Last Done	Change Over 5 Days	52 Weeks High	52 Weeks Low	Name	Last Done	Change Over 5 Days	52 Weeks High	52 Weeks Low			
UOI	7.050	+0.250	7.170	6.545	JMH USD	51.640	-1.370	64.050	49.980			
SGX	9.730	+0.240	12.130	8.930	CITYDEV	7.530	-0.410	8.531	6.351			
FUXING CHINA	0.840	+0.130	0.850	0.595	UOB	26.050	-0.380	33.330	25.280			
SATS	4.000	+0.110	4.700	3.760	DBS	29.800	-0.360	37.490	29.180			
SEMBCORP IND	2.920	+0.080	3.040	1.780	JARDINE C&C	26.550	-0.360	32.000	18.930			

Disclaimer: The information on this page is provided as a service to readers. It does not constitute financial advice and/or any investment recommendations. Past performance is not indicative of future results. We assume no liability for damages resulting from or arising out of the use of such information. It would be best if you did your own research to make your personal investment decisions wisely or consult a licenced investment advisor.

LOADED GUNS



Pankaj C Kumar

Pankaj is a former CIO and Head of Research, presently focused on economic, market and corporate analyses. The views expressed here are entirely the writer's own. From Manila to Ottawa and from Singapore to Seoul, central banks had a busy week battling against inflationary pressure which has persistently risen globally. The Bank of Korea took the first shot when it raised its benchmark rate by another 50bps to 2.25%. Not to be outdone, the Reserve Bank of New Zealand (RBNZ) pulled the trigger for a 50bps hike in its benchmark Official Cash Rate (OCR) to 2.5% and vowed to continue to raise rates at pace until it is assured that inflation is contained. RBNZ has raised the OCR by 225bps since it begin lifting rates in October last year.

Next, the Bank of Canada took out the bazooka with a 100bps hike to 2.5% while the Monetary Authority of Singapore (MAS) fired an unexpected move by re-centering the midpoint of the Singapore dollar nominal effective exchange rate (S\$NEER) policy band up to its prevailing level, but no changes were made as to the slope and width of the band. This was MAS' fourth move to tighten its monetary policy amid inflation pressure. Meanwhile, Bangko Sentral ng Pilipinas (BSP), the Philippines' central bank, too came out with guns blazing with an unexpected 75 bps hike and raised

its key interest rate to 3.25%. The BSP has previously downplayed the need to raise rates aggressively and was only considering a 50bps hike in its mid-August meeting.

With the US Consumer Price Index (CPI) rising by 9.1% from a year earlier, the largest gain since the end of 1981 and well ahead of the median forecast of 8.8%, investors are also betting that the Fed will be under pressure to be more aggressive in raising rates of up to 100bps in its coming Federal Open Market Committee (FOMC) meeting later this month, from the 75bps hike predicted earlier. Meanwhile, the US core CPI gained 5.9% from a year ago, above the 5.7% forecast by economists.

As the dollar rose to a fresh two-decade high, the Euro reached parity, while the Yen has now lost almost 20% of its value year-to-date and was last seen trading at a 24-year low. The Dollar's strength sent commodity prices lower as these commodities became more expensive in non-Dollar terms. Meanwhile, the International Monetary Fund (IMF), which is set to lower its 2022 and 2023 GDP growth in its soon-to-be-published World Economic Outlook later this month, has lowered the US GDP growth forecast for this year to just 2.3% from 2.9% predicted last month while growth for 2023 has been slashed by 70bps to 1.0% from 1.7% previously.

Separately, the IMF also warned of another brewing crisis – a global debt crisis, as central banks raise rates to tackle inflationary pressure but this comes at a price in the form of higher debt servicing costs, especially for vulnerable nations.

ECONOMY

Out of the US, the June Non-Farm Payrolls increased by more than expected at 372,000 against the market forecast of a 268,000 gain, while the unemployment rate was held steady at 3.6%. In other news, the Federal Reserve Beige Book revealed that while economic activities expanded at a modest pace since mid-May, several Fed regions reported growing signs of a slowdown in demand, while some noted concerns over an increased risk of a recession.

FRIDAY JUL 15, 2022 Invest | 29

Out of China, the June headline inflation and Producer Price Index (PPI) for June came in a tad faster than expected as both data increased by 2.5% y-o-y and 6.1% y-o-y respectively against the market forecast of 2.4% and 6% rise. The headline inflation data for June was faster than the preceding month's pace of 2.1% but the PPI eased from May's reading of 6.4%. Meanwhile, China's external trade data was a mixed picture as exports for June rose by 17.9% y-o-y but import growth was a modest 1%

y-o-y. Exports were better than the market forecast of a 12% y-o-y gain while imports came in below the expected 3.9% y-o-y rise. The June exports data was also stronger than the preceding month's pace of 16.9% y-o-y expansion, basically a reflection of the re-opening of several cities that were in lockdown in recent months.

Across the causeway, the advanced 2Q 2022 GDP data showed Singapore's economy expanded at a slower pace than expected, rising by 4.8% y-o-y against 5.4% estimated, while on a q-o-q basis, the economy was flat with zero growth. Singapore also raised its core inflation outlook this year to between 3% and 4% from an earlier estimate of between 2.5% and 3.5%, while the headline inflation forecast was raised to 5%-6% from 4.5%-5.5% previously.

Locally, Malaysia's May Manufacturing Sales grew 15.7% y-o-y to RM142.0bil, driven by growth in the Electrical and Electronics sector, which expanded by 24.9% y-o-y, and the Food, Beverage, and Tobacco sector, which saw sales increase by 20.3% y-o-y. The Wholesale and Retail sales data for May too were robust as total sales value surged 19.9% y-o-y to RM129.8bil. Growth for the month was led by the Retail Trade, which expanded by 29.9% y-o-y to RM56.3bil while Motor Vehicle Sales jumped 20.1% y-o-y to RM13.9bil. Wholesale Trade rose by 11.7% y-o-y to RM59.6bil. In other news, Malaysia's Industrial Production Index for May expanded by 4.1%, led by the manufacturing sector, which grew by 6.9% y-o-y. The Electricity sector improved by 2.8% y-o-y, but the Mining sector contracted by 4.9% y-o-y.

Meanwhile, according to Malaysia Palm Oil Board (MPOB), the June 2022 palm oil stocks rose by 8.8% m-o-m to 1.66mil metric tonnes (MT)

FRIDAY JUL 15, 2022 **Inveșt** | 30

from 1.52mil MT in May while production improved by 5.8% to 1.55mil MT against 1.46mil in May. June exports fell by 13.3% m-o-m to 1.19mil MT from 1.38mil MT in May. Meanwhile, MPOB expects crude palm oil to average RM5,300 per MT in the 2H of 2022.

CORPORATE

In contract news, a 65%-owned subsidiary of Chin Hin Group Property Group won a RM330mil contract for the substructure and superstructure works for the Intel Pelican development project in Penang.

EQUITY

With rate hikes and weak economic data points continuing to dominate market sentiment, global markets were generally weaker the past week. Markets that experienced losses shed between 0.5% to as much as 4.1% on the Hang Seng Index while markets that rose saw advances of between 0.1% and 0.9%. Locally, the KLCI closed the week on a mixed to firmer note as resource-based stocks continue to be under pressure but selected buying interest among other index-based stocks helped to stem the losses. The 30-stock benchmark index closed the week just 1.37 pts or 0.1% firmer at 1,420.06 pts.

For the holiday-shortened week ended July 13, retail market participants emerged as sole net buyers with a net inflow of RM69.6mil while foreign market participants and local institutions were net sellers with an outflow of RM53.6mil and RM16mil respectively.

EYE ON WEEK AHEAD

China's 2Q GDP data, along with the June Industrial Production, Retail Sales, and the year-to-date Fixed Asset Investments are due today. As a result of Covid-19 restrictions, the Chinese economy is only seen expanding 1% y-o-y in the 2Q period. Over

T SENTIMENTS

DBY

LAYSIA'S DIVERSIFIED

H HOT STOCKS

me Distribu

GUIDE

OMIC STRUCTURE

GATE DISRUPT

SSIA-UKR

Bank Negara Malaysia (BNM) gover. hd Yunus, although Malaysia as a si be affected by disruptions caused b

pact on growth will be mitigated by cture, which has always been the

cure, which has always been the cour ngoing military conflict in Ukraine is e bects via several channels, including o nancial sanctions, higher commodity p s. But having said that, she also highli liversified economy with various o

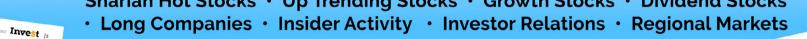
but naving said that, she also highlig iversified economy with various sourc ucture, which underpins its economic net commodity exporter, Malaysia wo and crude palm oil prices. The higher ysia's trade surplus and benefit firme.

in the US, the June Retail Sales data is due with the market looking for a m-o-m growth of 0.8%, while the University of Michigan preliminary Consumer Sentiment Index for July may show a lower print of 49.9 against 50.0 in June.

Next week, on Tuesday, July 19, the US Housing Starts and Building Permits for June are due with consensus looking at a slight pick-up in both data to 1.56mil and 1.76mil annualized rate. The next day, all eyes will again be on the People's Bank of China (PBoC) as it makes a call on its 1-year Loan Prime Rate while the United Kingdom will be releasing the headline and core inflation data for June. Locally, the Department of Statistics will be releasing the June external trade data on the same day.

Pankaj is a former CIO and Head of Research, presently focused on economic, market and corporate analyses. The views expressed here are entirely the writer's own.





Contraction of the second of t

DATASO (5216.M

ert 0.465 Charg

Condition Notificon Bandt that Terry Volgelby 17

Parkinger fland, my Team Muleality the

EVER BERF

Invest |32

Price & Volume Distribution Charts (as at

INSIDER ACTIVITY

Invest |27

LONG COMPANIES

Condition Nig-

Term Velanity Persing August Loss

MY E.G. S

We. Top 10 stocks with Xestraical Area moving a higher and which y of ballship

MALAYSIA AIRPORTS HOLDINGS BERHAD (50

Volume 16,496 Range 6.810 - 6.990

Invest |22

INVESTOR RELATIONS

Healthcare

Berhad

The Board of Dir Berhad (KPJ) is

KPJ

In

Standbauerter HeldPig - Fr Sentt han i detet Barte -et - Standb

KPJ

y, via Point Zone (M)

Invest 142

 (\cdot)

MULTIPLE SANCTIONS ON KHEE SAN BERHAD



Devanesan Evanson

Chief Executive Officer, Minority Shareholders Watch Group

ursa Malaysia Securities Berhad recently acted against candy manufacturer, Khee San Berhad by reprimanding the Company and issuing a fine of RM885,000 against nine of its directors. The Company was designated as a Practice Note 17 (PN17) counter in November 2021 after one of its wholly-owned subsidiaries was placed under judicial management. The announcement of classification as a PN17affected issuer came after Khee San triggered the suspended criteria of PN17 back in July 2020. It was not classified as an affected listed issuer then due to Bursa Malaysia's COVID-19 relief measures. Bursa Malaysia Securities in a statement said the Company was publicly reprimanded for breaches of disclosing default in payments, solvency declarations and corporate governance (CG). This was not the first time

FROM THE OBSERVER

Khee San was sanctioned by regulators over misconduct. Recall that back in May 2018, the Company and its directors were reprimanded by the Securities Commission (SC) for failing to comply with approved accounting standards for the financial years ended 30 June 2015 and 2016. The SC had imposed a total fine of RM1.86 million on the directors.

FRIDAY JUL 15, 2022 Invest | 33

DEFAULT IN PAYMENTS

The latest development saw Khee San reprimanded by Bursa Malaysia Securities for failing to make an immediate announcement to the bourse after its major subsidiary, Khee San Food Industries Sdn Bhd defaulted on various payments on its credit facilities. The Company had defaulted on RM73.16 million of credit facilities as of 30 June 2019, but it only made the complete disclosure of the defaults in payment to all creditor banks on 6 July 2020 - a delay of more than one year. This was notwithstanding that the listing requirement states that a listed issuer must make an immediate announcement of default in payment upon the occurrence of default even if negotiations with the lender are still pending or ongoing. Minority shareholders must take note that defaulting on payments is a serious issue. It implies that a company is unable to pay its dues as and when they fall due. That is often seen as a precursor to many bad things happening to the company, unless the company can arrest and address the situation urgently.

INACCURATE SOLVENCY DECLARATIONS

Secondly, the regulator said that Khee San had failed to ensure the accuracy of the representation that the Company was solvent and would be able to meet its commitments within 12 months via its announcements to the bourse on 9 August 2019, 23 June and 6 July 2020. The Company had asserted in the statements, that "the solvency declarations were accurate and not false or misleading." Bursa Malaysia Securities in reprimanding the Company and its directors said, it views

FROM THE OBSERVER

the contraventions seriously as the requirements to make an immediate announcement of material default of credit facilities and provide accurate solvency declarations are fundamental to enable investors to make informed decisions concerning the Company's financial condition.

FRIDAY JUL 15, 2022 **Invest** | 34

CG BREACH

Lastly, the bourse also reprimanded Khee San for CG breaches when it falsely declared the position of Dato' Sri Liew Yew Chung as nonexecutive chairman/director in the annual report ended 30 June 2017 (which was issued on 31 October 2017) and the annual report for the 18-month financial period ended 31 December 2018 (which was issued on 8 May 2019). This was a false misrepresentation as Liew was carrying out an executive role in the Company and was calling all the shots. The false declaration of Liew as a non-executive chairman/ director in the annual reports was a breach of CG practice. It misleads shareholders as they rely on annual reports as one of their sources of information to make investment decisions.

CONCLUSION

Bursa Malaysia Securities' action against Khee San and its board sends a strong signal that the bourse will not hesitate to act against PLCs and directors who disregard the rules of Bursa or do not adhere to CG practices. Almost always, the bourse takes regulatory action against the culpable directors and not the company. Imposing fines on the company only hurt minority shareholders as the bottom line will suffer. Directors are natural persons. They are the alter ego of the company. The company is only a legal person which has neither the mind nor heart nor motivation to do wrong. To that extent, the bourse should be commended. Regulators should continue to act without fear or favour so that investors' confidence in the stock

market can be enhanced. This will invite more foreign investors to invest substantially. That confidence can only spell good news to the minority shareholders as more market activities take place. PLCs and directors owe a duty to shareholders to navigate their companies in compliance with Bursa's rules and in adherence to CG practices followed. Anything lesser, would be detrimental to the investing community. Khee San, being a PN17 or a distressed Company, should have been more compliant in observing the rules. As it was, shareholders already had a negative perception of the Company due to its PN17 status. The reprimand and fine do nothing to improve the negative perception. Khee San is currently trading at 12 sen which is around its lowest level in 52 weeks. The market capitalisation for the Company is around RM16.5 million. What may have started as a sweet adventure for minority shareholders may leave minority shareholders with a bitter after-taste.

This article appeared in the The Observer, a weekly newsletter published by The Minority Shareholders Watch Group (MSWG) and reproduced here with their permission. Do follow MSWG's Twitter account at @MSWGMalaysia and share your thought on their tweets from time to time.



FRIDAY JUL 15, 2022 Inveșt | 35

ON: Insider Activity shows the trades made by substantial shareholders or directors of the company. Purchases by the directors and company share buyback may indicate the share price is undervalued and brings confidence to the price trend of the share price.



ShareInvestor WebPro > Fundamental > Insider Trades > click Search tab > Select Bursa > click Stock name > scroll up and leave at <Select Counter> Type Date Range for Announcement Date > click Search

Notice Period is 3 July 20	lotice Period is 3 July 2022 – 9 July 2022													
Effective Change Date	Stock	Buyer/ Seller Name [Classification]	Bought / (Sold) ['000]	No. of S After T ['00	rade		Effective Change Date	Stock	Buyer/ Seller Name [Classification]					
-	Name	-	Total	Total	%			Name		ľ				
06 Jul 2022 - 07 Jul 2022	3A	MR TEO KWEE HOCK [SSH]	182	49,614	Held 10.146	·	04 Jul 2022 05 Jul 2022	RECHOM		╞				
30 Jun 2022 - 01 Jul 2022	ABLEGLOB	MR NG KENG HOE (HUANG QINGHE) [DIR/CEO]	65	37,911	12.327	•	04 Jul 2022 - 05 Jul 2022 04 Jul 2022 - 05 Jul 2022	BESHOM	MADAM PHAN VAN DENH [SSH] AKINTAN SDN BHD [SSH]	╀				
30 Jun 2022 - 01 Jul 2022	ABLEGLOB	MADAM LAI SHIN LIN [SSH]	65	37,911	12.327	·	04 Jul 2022 - 05 Jul 2022	BIMB	EMPLOYEES PROVIDENT FUND BOARD [SSH]	╀				
30 Jun 2022 - 01 Jul 2022	ABLEGLOB	MR NG KENG HOE (HUANG QINGHE) [SSH]	65	37,911	12.327	ľ	04 Jul 2022 - 04 Jul 2022	BIMB	EMPLOYEES PROVIDENT FUND BOARD [SSH]	t				
05 Jul 2022 - 05 Jul 2022	ABMB	EMPLOYEES PROVIDENT FUND BOARD [SSH]	-637	173,248	11.191	-	30 Jun 2022 - 30 Jun 2022	BIMB	EMPLOYEES PROVIDENT FUND BOARD [SSH]	t				
04 Jul 2022 - 04 Jul 2022	ABMB	EMPLOYEES PROVIDENT FUND BOARD [SSH]	-127	173,884	11.232	ľ	29 Jun 2022 - 29 Jun 2022	BIMB	EMPLOYEES PROVIDENT FUND BOARD [SSH]	t				
30 Jun 2022 - 30 Jun 2022	ABMB	EMPLOYEES PROVIDENT FUND BOARD [SSH]	-119	174,011	11.24		05 Jul 2022 - 05 Jul 2022	BIOHLDG	MR HON TIAN [DIR/CEO]	t				
29 Jun 2022 - 29 Jun 2022	ABMB	EMPLOYEES PROVIDENT FUND BOARD [SSH]	-227	174,130	11.248		05 Jul 2022 - 05 Jul 2022	BIOHLDG	MR HON TIAN KOK @ WILLIAM [SSH]	t				
04 Jul 2022 - 04 Jul 2022	AEON	EMPLOYEES PROVIDENT FUND BOARD [SSH]	3	144,802	10.314		05 Jul 2022 - 05 Jul 2022	BJCORP	TAN SRI DATO' SERI VINCENT TAN CHEE YIOUN [DIR/CEO]	T				
06 Jul 2022 - 06 Jul 2022	AEONCR	ABRDN PLC (FORMERLY KNOWN AS STANDARD LIFE ABER- DEEN PLC) [SSH]	-10	13,239	5.185		05 Jul 2022 - 05 Jul 2022	BJCORP	TAN SRI DATO' SERI VINCENT TAN CHEE YIOUN [SSH]	I				
06 Jul 2022 - 06 Jul 2022	AEONCR	ABERDEEN ASSET MANAGEMENT PLC [SSH]	-10	13,239	5.185		01 Jul 2022 - 01 Jul 2022	BJFOOD	DATUK ZAINUN AISHAH BINTI AHMAD [DIR/CEO]	1				
08 Jun 2022 - 08 Jun 2022	AHB	TAN SRI MAZLAN BIN LAZIM [DIR/CEO]	300	600	0.16		05 Jul 2022 - 06 Jul 2022	BOILERM	DR CHIA SONG KUN [DIR/CEO]	4				
05 Jul 2022 - 05 Jul 2022	AHB	MR TEH BOON HONG [DIR/CEO]	3,600	8,082	2.151		05 Jul 2022 - 06 Jul 2022	BOILERM	DR CHIA SONG KUN [SSH]	4				
07 Jul 2022 - 07 Jul 2022	AHEALTH	MR ROBERT DOBSON MILLNER [DIR/CEO]	76	250	0.052	-	05 Jul 2022 - 06 Jul 2022	BOILERM	CBG (L) FOUNDATION [SSH]	4				
06 Jul 2022 - 06 Jul 2022	AHEALTH	MR ROBERT DOBSON MILLNER [DIR/CEO]	80	174	0.036	ŀ	05 Jul 2022 - 06 Jul 2022	BOILERM	CBG (L) PTE LTD [SSH]	4				
05 Jul 2022 - 05 Jul 2022	AIRPORT	EMPLOYEES PROVIDENT FUND BOARD [SSH]	144	254,987	15.368	-	05 Jul 2022 - 06 Jul 2022	BOILERM	QL RESOURCES BERHAD [SSH]	+				
06 Jul 2022 - 06 Jul 2022	AIRPORT	KUMPULAN WANG PERSARAAN (DIPERBADANKAN) [SSH]	226	94,166	5.676	ŀ	05 Jul 2022 - 06 Jul 2022 01 Jul 2022 - 01 Jul 2022	BOILERM	QL GREEN RESOURCES SDN. BHD. [SSH] DR CHIA SONG KUN [DIR/CEO]	╀				
05 Jul 2022 - 05 Jul 2022	AIRPORT	KUMPULAN WANG PERSARAAN (DIPERBADANKAN) [SSH]	104	93,939	5.662	ŀ	01 Jul 2022 - 01 Jul 2022	BOILERM	DR CHIA SONG KUN [SSH]	╀				
05 Jul 2022 - 05 Jul 2022	ALLIANZ	EMPLOYEES PROVIDENT FUND BOARD [SSH]	200	12,198	6.854	ľ	01 Jul 2022 - 01 Jul 2022	BOILERM	CBG (L) PTE LTD [SSH]	╀				
01 Jul 2022 - 01 Jul 2022	ALLIANZ	EMPLOYEES PROVIDENT FUND BOARD [SSH]	23	11,998	6.742	ľ	01 Jul 2022 - 01 Jul 2022	BOILERM	CBG (L) FOUNDATION [SSH]	ł				
05 Jul 2022 - 05 Jul 2022	AMBANK	EMPLOYEES PROVIDENT FUND BOARD [SSH]	1,500	318,755	9.628	ľ	01 Jul 2022 - 01 Jul 2022	BOILERM	QL GREEN RESOURCES SDN. BHD. [SSH]	t				
04 Jul 2022 - 04 Jul 2022	AMBANK	EMPLOYEES PROVIDENT FUND BOARD [SSH]	937	317,255	9.582	ľ	01 Jul 2022 - 01 Jul 2022	BOILERM	QL RESOURCES BERHAD [SSH]	t				
30 Jun 2022 - 30 Jun 2022	AMBANK	EMPLOYEES PROVIDENT FUND BOARD [SSH]	1,000	316,319	9.554	ľ	07 Jul 2022 - 07 Jul 2022	BONIA	MR CHIANG SANG SEM [DIR/CEO]	t				
05 Jul 2022 - 06 Jul 2022	AME	MR CHANG TIAN KWANG [DIR/CEO]	20	300	0.047		04 Jul 2022 - 04 Jul 2022	BONIA	MR CHIANG SANG SEM [DIR/CEO]	t				
28 Jun 2022 - 28 Jun 2022 28 Jun 2022 - 28 Jun 2022	AMEDIA	MR KHIU FU SIANG [SSH] DATO DR KHIU FU SIANG [SSH]	6,943 6,943	15,568 15,568	5		07 Jul 2022 - 07 Jul 2022	BORNOIL	DATUK JOSEPH LEE YOK MIN @ AMBROSE [DIR/CEO]	Ī				
30 Jun 2022 - 30 Jun 2022	AMEDIA	MR OH TEIK KENG [DIR/CEO]	100	100	0.032		30 Jun 2022 - 30 Jun 2022	BSLCORP	MR ER SOON PUAY [SSH]					
04 Jul 2022 - 06 Jul 2022	ANCOMNY	DATO' SIEW KA WEI [DIR/CEO]	-324	184,149	21.466		31 May 2022 - 31 May 2022	CFM	TAN SRI HAJI MAZLAN BIN LAZIM [DIR/CEO]	1				
04 Jul 2022 - 06 Jul 2022	ANCOMNY	DATO' SIEW KA WEI [SSH]	-324	184,149	21.466		05 Jul 2022 - 05 Jul 2022	СННВ	TAN SRI LEE KIM TIONG @ LEE KIM YEW [SSH]	4				
04 Jul 2022 - 04 Jul 2022	ANCOMNY	DATO' SIEW KA WEI [DIR/CEO]	3	42,331	26.646		05 Jul 2022 - 05 Jul 2022	СННВ	TAN SRI LEE KIM TIONG @ LEE KIM YEW [DIR/CEO]	4				
30 Jun 2022 - 01 Jul 2022	ANCOMNY	MR LEE CHEUN WEI [DIR/CEO]	270	51,380	5.959		05 Jul 2022 - 05 Jul 2022	СННВ	TAN SRI LEE KIM TIONG @ LEE KIM YEW [SSH]	ļ				
30 Jun 2022 - 01 Jul 2022	ANCOMNY	MR LEE CHEUN WEI [SSH]	270	51,380	5.959		05 Jul 2022 - 05 Jul 2022	СННВ		+				
30 Jun 2022 - 29 Jul 2022	ANCOMNY	DATO' SIEW KA WEI [SSH]	293	184,473	21.514	·	01 Jul 2022 - 01 Jul 2022	СННВ	TAN SRI LEE KIM TIONG @ LEE KIM YEW [SSH]	╀				
29 Jun 2022 - 01 Jul 2022	ANCOMNY	DATO' SIEW KA WEI [DIR/CEO]	293	184,473	21.514	·	01 Jul 2022 - 01 Jul 2022 30 Jun 2022 - 30 Jun 2022	СННВ	TAN SRI LEE KIM TIONG @ LEE KIM YEW [DIR/CEO] TAN SRI LEE KIM TIONG @ LEE KIM YEW [SSH]	╀				
01 Jul 2022 - 01 Jul 2022	APEX	CONCRETE PARADE SDN BHD [SSH]	7,580	17,580	8.675	r	30 Jun 2022 - 30 Jun 2022	СННВ	TAN SRI LEE KIM TIONG @ LEE KIM YEW [DIR/CEO]	╀				
01 Jul 2022 - 01 Jul 2022	APEX	MR LIM BENG GUAN [SSH]	7,580	17,580	8.675	·	05 Jul 2022 - 05 Jul 2022	СННВ-WB	TAN SRI LEE KIM TIONG @ LEE KIM YEW [SING CO]	t				
05 Jul 2022 - 05 Jul 2022	AXIATA	EMPLOYEES PROVIDENT FUND BOARD [SSH]	-352	1,546,459	16.852	ľ	05 Jul 2022 - 05 Jul 2022	CHHB-WB	TAN SRI LEE KIM TIONG @ LEE KIM YEW [DIR/CEO]	t				
04 Jul 2022 - 04 Jul 2022	AXIATA	EMPLOYEES PROVIDENT FUND BOARD [SSH]	-0.3	1,546,811	16.856	ľ	05 Jul 2022 - 05 Jul 2022	CHHB-WB	COUNTRY HEIGHTS INTERNATIONAL SDN BHD [SSH]	t				
01 Jul 2022 - 01 Jul 2022	AXIATA	EMPLOYEES PROVIDENT FUND BOARD [SSH]	-643	1,546,812	16.856		05 Jul 2022 - 05 Jul 2022	CHHB-WB	COUNTRY HEIGHTS INTERNATIONAL SDN BHD [DIR/CEO]	t				
30 Jun 2022 - 30 Jun 2022 29 Jun 2022 - 29 Jun 2022	AXIATA	EMPLOYEES PROVIDENT FUND BOARD [SSH]	-178	1,547,454	16.863	ľ	01 Jul 2022 - 01 Jul 2022	CHHB-WB	TAN SRI LEE KIM TIONG @ LEE KIM YEW [DIR/CEO]	t				
29 Jul 2022 - 29 Jul 2022	AXIATA	EMPLOYEES PROVIDENT FUND BOARD [SSH] EMPLOYEES PROVIDENT FUND BOARD [SSH]	-944 8	1,547,632 263,135	16.865 16.035		01 Jul 2022 - 01 Jul 2022	CHHB-WB	TAN SRI LEE KIM TIONG @ LEE KIM YEW [SSH]	Ī				
03 Jul 2022 - 03 Jul 2022	AXREIT	EMPLOYEES PROVIDENT FUND BOARD [SSH]	232	263,127	16.034		01 Jul 2022 - 01 Jul 2022	CHHB-WB	COUNTRY HEIGHTS INTERNATIONAL SDN BHD [SSH]					
05 Jul 2022 - 05 Jul 2022	BAUTO	PRUDENTIAL PLC [SSH]	-167	62,410	5.37		06 Jul 2022 - 07 Jul 2022	CIHLDG	DATO' SUKUMARAN S/O RAMASAMY [DIR/CEO]					
05 Jul 2022 - 05 Jul 2022	BAUTO	DATO' AMER HAMZAH BIN AHMAD [SSH]	150	172,867	14.874		10 Jun 2022 - 10 Jun 2022	CIHLDG	DATIN MARIAM PRUDENCE BINTI YUSOF [DIR/CEO]	4				
05 Jul 2022 - 05 Jul 2022	BAUTO	DATO' SRI YEOH CHOON SAN [DIR/CEO]	150	171,954	14.796		10 Jun 2022 - 10 Jun 2022	CIHLDG	DATIN MARIAM PRUDENCE BINTI YUSOF [SSH]	4				
05 Jul 2022 - 05 Jul 2022	BAUTO	DATO' SRI YEOH CHOON SAN [SSH]	150	171,954	14.796	-	06 Jul 2022 - 06 Jul 2022	CIMB	KUMPULAN WANG PERSARAAN (DIPERBADANKAN) [SSH]	4				
05 Jul 2022 - 05 Jul 2022	BAUTO	DATO' LEE KOK CHUAN [DIR/CEO]	150	171,944	14.795	ł	05 Jul 2022 - 05 Jul 2022	CIMB	KUMPULAN WANG PERSARAAN (DIPERBADANKAN) [SSH]	4				
05 Jul 2022 - 05 Jul 2022	BAUTO	DATO' LEE KOK CHUAN [SSH]	150	171,944	14.795	·	04 Jul 2022 - 04 Jul 2022	CIMB	KUMPULAN WANG PERSARAAN (DIPERBADANKAN) [SSH]	+				
05 Jul 2022 - 05 Jul 2022	BAUTO	DYNAMIC MILESTONE SDN BHD [SSH]	150	168,423	14.492	r	01 Jul 2022 - 01 Jul 2022	CIMB	EMPLOYEES PROVIDENT FUND BOARD [SSH]	+				
05 Jul 2022 - 05 Jul 2022	BAUTO	KUMPULAN WANG PERSARAAN (DIPERBADANKAN) [SSH]	-36	62,194	5.351	·	01 Jul 2022 - 01 Jul 2022 30 Jun 2022 - 30 Jun 2022	CIMB	KUMPULAN WANG PERSARAAN (DIPERBADANKAN) [SSH] KUMPULAN WANG PERSARAAN (DIPERBADANKAN) [SSH]	╀				
04 Jul 2022 - 04 Jul 2022	BAUTO	KUMPULAN WANG PERSARAAN (DIPERBADANKAN) [SSH]	-88	62,230	5.354	·	29 Jun 2022 - 29 Jun 2022	CLMT	EMPLOYEES PROVIDENT FUND BOARD [SSH]	╀				
30 Jun 2022 - 30 Jun 2022	BAUTO	DATO' AMER HAMZAH BIN AHMAD [SSH]	200	172,717	14.861	r	01 Jul 2022 - 01 Jul 2022	COASTAL	MR NG CHIN HENG [DIR/CEO]	╀				
30 Jun 2022 - 30 Jun 2022	BAUTO	DATO' SRI YEOH CHOON SAN [SSH]	200	171,804	14.783	·	01 Jul 2022 - 01 Jul 2022	COASTAL	MADAM PANG FONG THAU [SSH]	t				
30 Jun 2022 - 30 Jun 2022	BAUTO	DATO' SRI YEOH CHOON SAN [DIR/CEO]	200	171,804	14.783	ľ	01 Jul 2022 - 01 Jul 2022	COASTAL	MR NG CHIN HENG [SSH]	t				
30 Jun 2022 - 30 Jun 2022	BAUTO	DATO' LEE KOK CHUAN [SSH]	200	171,794	14.782	ŀ	07 Jul 2022 - 07 Jul 2022	CRG	DATO' SRI CHIANG FONG YEE [DIR/CEO]	t				
30 Jun 2022 - 30 Jun 2022	BAUTO	DATO' LEE KOK CHUAN [DIR/CEO]	200	171,794	14.782		07 Jul 2022 - 07 Jul 2022	CRG	DATO' SRI CHIANG FONG YEE [SSH]	t				
30 Jun 2022 - 30 Jun 2022	BAUTO	DYNAMIC MILESTONE SDN BHD [SSH]	200	168,273	14.479		04 Jul 2022 - 06 Jul 2022	CRG	DATO' SRI CHIANG FONG YEE [DIR/CEO]	T				
06 Jul 2022 - 07 Jul 2022	BESHOM	MADAM TAN KENG SONG [SSH]	54 73	79,036	26.337		04 Jul 2022 - 06 Jul 2022	CRG	DATO' SRI CHIANG FONG YEE [SSH]	ſ				
06 Jul 2022 - 07 Jul 2022 06 Jul 2022 - 07 Jul 2022	BESHOM	MR TAN KENG KANG [SSH] MADAM PHAN VAN DENH [SSH]	73	78,292 78,292	26.089 26.089		04 Jul 2022 - 04 Jul 2022	CTOS	CREADOR II LLC [SSH]					
06 Jul 2022 - 07 Jul 2022	BESHOM	MADAM PHAN VAN DENH [SSH] MR TAN KENG KANG [DIR/CEO]	73	78,292	26.089		04 Jul 2022 - 04 Jul 2022	CTOS	INODES LIMITED [SSH]					
06 Jul 2022 - 07 Jul 2022	BESHOM	AKINTAN SDN BHD [SSH]	73 54	25,186	8.393		01 Jul 2022 - 04 Jul 2022	CYPARK	ENCIK MEGAT ABDUL MUNIR BIN MEGAT ABDULLAH RAFAIE	ſ				
08 Jul 2022 - 07 Jul 2022	BESHOM	MADAM TAN KENG SONG [SSH]	26	78,982	26.319		04 Jul 2022 - 05 Jul 2022	DESTINI	[DIR/CEO] DATO' ROZABIL @ ROZAMUJIB BIN ABDUL RAHMAN [DIR/CEO]	ł				
04 Jul 2022 - 05 Jul 2022	BESHOM	MR TAN KENG KANG [SSH]	26	78,219	26.064		04 Jul 2022 - 05 Jul 2022 04 Jul 2022 - 05 Jul 2022	DESTINI	DATO ROZABIL @ ROZAMUJIB BIN ABDUL RAHMAN [DIR/CEO] DATO' ROZABIL @ ROZAMUJIB BIN ABDUL RAHMAN [SSH]	ł				
04 Jul 2022 - 05 Jul 2022	BESHOM	MR TAN KENG KANG [DIR/CEO]	26	78,219	26.064		30 Jun 2022 - 01 Jul 2022	DESTINI	DATO ROZABIL @ ROZAMUJIB BIN ABDUL RAHMAN [JSH] DATO' ROZABIL @ ROZAMUJIB BIN ABDUL RAHMAN [DIR/CEO]	t				
								5201111		ſ				



StromWatch Asia Tele :+65.9817.3378 Email : II.stromasia@gmail.com WWW.STROMWATCH.SWISS

SWISS TIMEPIECES & JEWELLERY

STROM





Bought / (Sold)

['000] Total

26

26

175

500 600

875

-4.931

4,931

7,000

7,000

-55

280 280

280

280

280

280

262

262

262

262

262

262

53

40

100 1,532

100

1,000

1,000

1,000

1,000

30

30

-4,980

4.980

-1,126

-1.126

1,126

-1,126

3,961

-3,961

-3,961

23

750

750

1.000

1,000

150

1,425

-34

1,000

229 200

200

200

129

129

206

206

1,000

1,000

-7,050

7,050

-5,920

200

No. of Shares

After Trade ['000]

Held

26.064

8.374

13.566 13.558

13.535

13.507

10.077

10.077

35.679 35.178

0.074

52.6

52.6

52.52 52.52

52.52

52.52

52.54 52.54

52.46

52.46

52.46

52.46

71.938

71.912 17.373

5.134 0.356

61.955

61.955

61.62

61.62 61.284

61.284 61.274

61.274 66.13

66.13

13.92

13.92

67.008

67.008

14.797

2.206

21.664

21.664

6.79

6.78

6.77

6.77

6.77

13.542

46.824

46.69

46.69 34.177

25.037 34.161

25.021 30.387

30.387

0.154

15.756

15.756

16.18

16.43

Total

78,219

25,132

292.392

292,217

291,717

291,117

138.863

138,863

1,977,264

,949,509

271,379

271,379

270,979

270,979

270,979

270,979

271,099

271,099

270,699

270,699

270,699

270,699

144,593

144.540

1,430,357

14,166

184,465

184,465

183,465

83,465

182,465

182,465

182,435

182.435

84,869

84,869

7,864

17,864

85,995

85,995

18,990

3,573

35.095

35,095

711.097

710,097

709.097

,720,406

708,947

708,980

291,853

246.547

245,842

245,842

275,351

201,712

275,222

201.583

701,932

701,932

262,127

262,127

269,177

906

729

265

FRIDAY JUL 15, 2022

Invest |37

Notice Period is 3 July 2022 – 9 July 2022						Notice Period is 3 July 2022 – 9 July 2022					
Effective Change Date	Stock Name	Buyer/ Seller Name [Classification]	Bought / (Sold) ['000] Total	No. of S After T ['000 Total	Trade	Effective Change Date	Stock Name	Buyer/ Seller Name [Classification]	Bought / (Sold) ['000] Total	No. of S After 1 ['00 Total	Trade
30 Jun 2022 - 01 Jul 2022	DESTINI	DATO' ROZABIL @ ROZAMUJIB BIN ABDUL RAHMAN [SSH]	-5,920	269,177	16.18	05 Jul 2022 - 05 Jul 2022	KEN	TO' PUAN LAU PEK KUAN [SSH]	-18	94,270	52.566
06 Jul 2022 - 07 Jul 2022	DFX	MR KENNY CHIN WUI CHEE [DIR/CEO]	200	960	0.129	06 Jul 2022 - 06 Jul 2022	KENANGA	KENANGA INVESTMENT BANK BERHAD [SSH]	50	8,370	1.138
04 Jul 2022 - 04 Jul 2022	DFX	INSAS BERHAD [SSH]	605	196,021	26.286	05 Jul 2022 - 07 Jul 2022	ККВ	DATO SRI KHO KAK BENG [DIR/CEO]	10	117,633	40.742
04 Jul 2022 - 04 Jul 2022	DFX	INSAS TECHNOLOGY BERHAD [SSH]	605	196,021	26.286	05 Jul 2022 - 07 Jul 2022	ККВ	DATO SRI KHO KAK BENG [SSH]	10	117,145	40.573
04 Jul 2022 - 04 Jul 2022 05 Jul 2022 - 05 Jul 2022	DFX DIGI	DATO' SRI THONG KOK KHEE [SSH] EMPLOYEE PROVIDENT FUND BOARD [SSH]	605 -188	196,021 1,157,525	26.286 14.888	05 Jul 2022 - 07 Jul 2022	ККВ	MADAM KHO POH LIN [DIR/CEO]	10	113,305	39.243
04 Jul 2022 - 04 Jul 2022	DIGI	EMPLOYEE PROVIDENT FUND BOARD [SSH]	-188	1,157,525	14.89	05 Jul 2022 - 07 Jul 2022	KKB	MR KHO POK TONG [SSH]	10	112,911	39.107
01 Jul 2022 - 01 Jul 2022	DIGI	EMPLOYEE PROVIDENT FUND BOARD [SSH]	-881	1,157,801	14.891	05 Jul 2022 - 07 Jul 2022 05 Jul 2022 - 07 Jul 2022	ККВ ККВ	MR KHO POK TONG [DIR/CEO] MADAM KHO POH LIN [SSH]	10 10	112,911 112,705	39.107 39.035
30 Jun 2022 - 30 Jun 2022	DIGI	EMPLOYEE PROVIDENT FUND BOARD [SSH]	-39	1,158,682	14.903	05 Jul 2022 - 07 Jul 2022	ККВ	DATIN SRI LIEW MOI FAH [SSH]	10	112,382	38.924
29 Jun 2022 - 29 Jun 2022	DIGI	EMPLOYEE PROVIDENT FUND BOARD [SSH]	-354	1,158,721	14.903	05 Jul 2022 - 07 Jul 2022	ККВ	MADAM KHO POH JOO [SSH]	10	112,278	38.888
06 Jul 2022 - 06 Jul 2022	DLADY	AMANAHRAYA TRUSTEES BERHAD - AMANAH SAHAM BUMIPUTERA [SSH]	7	4,870	7.609	05 Jul 2022 - 07 Jul 2022	ККВ	KHO KAK BENG HOLDING COMPANY SDN. BHD. [SSH]	10	112,086	38.821
05 Jul 2022 - 05 Jul 2022	DPHARMA	EMPLOYEES PROVIDENT FUND BOARD [SSH]	109	89,268	9.375	30 Jun 2022 - 01 Jul 2022	ККВ	DATO SRI KHO KAK BENG [DIR/CEO]	23	117,622	40.738
30 Jun 2022 - 30 Jun 2022	DPHARMA	EMPLOYEES PROVIDENT FUND BOARD [SSH]	22	89,159	9.363	30 Jun 2022 - 01 Jul 2022	ККВ	DATO SRI KHO KAK BENG [SSH]	23	117,134	40.569
29 Jun 2022 - 29 Jun 2022	DPHARMA	EMPLOYEES PROVIDENT FUND BOARD [SSH]	184	88,536	9.298	30 Jun 2022 - 01 Jul 2022	ККВ	MADAM KHO POH LIN [DIR/CEO]	23	113,294	39.239
30 Jun 2022 - 30 Jun 2022 08 Jul 2022 - 08 Jul 2022	DRBHCOM DSONIC	EMPLOYEES PROVIDENT FUND BOARD [SSH] DATUK HAJI ABU HANIFAH BIN NOORDIN [SSH]	-135 7,281	209,668 173,186	10.845 6.047	30 Jun 2022 - 01 Jul 2022 30 Jun 2022 - 01 Jul 2022	ККВ	MR KHO POK TONG [DIR/CEO] MR KHO POK TONG [SSH]	23 23	112,901 112,901	39.103 39.103
07 Jul 2022 - 07 Jul 2022	DSONIC	DATUK HAJI ABU HANIFAH BIN NOORDIN [SSH]	2,000	165,905	5.792	30 Jun 2022 - 01 Jul 2022	ККВ	MADAM KHO POH LIN [SSH]	23	112,694	39.031
06 Jul 2022 - 06 Jul 2022	DSONIC	DATUK HAJI ABU HANIFAH BIN NOORDIN [SSH]	1,807	163,905	5.723	30 Jun 2022 - 01 Jul 2022	ККВ	DATIN SRI LIEW MOI FAH [SSH]	23	112,372	38.92
05 Jul 2022 - 05 Jul 2022	DSONIC	DATUK HAJI ABU HANIFAH BIN NOORDIN [SSH]	500	162,098	5.66	30 Jun 2022 - 01 Jul 2022	ККВ	MADAM KHO POH JOO [SSH]	23	112,268	38.884
04 Jul 2022 - 04 Jul 2022	DSONIC	DATUK HAJI ABU HANIFAH BIN NOORDIN [SSH]	500	161,598	5.642	30 Jun 2022 - 01 Jul 2022	ККВ	KHO KAK BENG HOLDING COMPANY SDN. BHD. [SSH]	23	112,076	38.817
30 Jun 2022 - 30 Jun 2022 29 Jun 2022 - 29 Jun 2022	ECONBHD ECONBHD	EMPLOYEES PROVIDENT FUND BOARD [SSH] EMPLOYEES PROVIDENT FUND BOARD [SSH]	3,400 664	118,348 114,948	8.349 8.109	05 Jul 2022 - 05 Jul 2022	KLK	EMPLOYEES PROVIDENT FUND BOARD [SSH]	1,000	114,965	10.663
29 Jul 2022 - 29 Jul 2022	EG	DATO' KANG PANG KIANG [DIR/CEO]	869	57,130	14.322	04 Jul 2022 - 04 Jul 2022	KLK	EMPLOYEES PROVIDENT FUND BOARD [SSH]	100	113,965	10.57
05 Jul 2022 - 05 Jul 2022	EG	DATO' KANG PANG KIANG [SSH]	869	57,130	14.322	01 Jul 2022 - 01 Jul 2022 29 Jun 2022 - 29 Jun 2022	KLK KLK	EMPLOYEES PROVIDENT FUND BOARD [SSH] EMPLOYEES PROVIDENT FUND BOARD [SSH]	113 4	113,865 113,752	10.561
06 Jul 2022 - 06 Jul 2022	ENGKAH	MADAM NEOH LAY HWA [SSH]	112	55,607	47.08	29 Jun 2022 - 29 Jun 2022 04 Jul 2022 - 04 Jul 2022	KLK KOSSAN	EMPLOYEES PROVIDENT FUND BOARD [SSH]	4	113,752	6.08
06 Jul 2022 - 06 Jul 2022	ENGKAH	MR EWE ENG KAH [SSH]	112	55,607	47.08	01 Jul 2022 - 01 Jul 2022	KOSSAN	EMPLOYEES PROVIDENT FUND BOARD [SSH]	138	155,194	6.082
06 Jul 2022 - 06 Jul 2022	ENGKAH	MR EWE ENG KAH [DIR/CEO]	112	55,209	47.08	30 Jun 2022 - 30 Jun 2022	KOSSAN	EMPLOYEES PROVIDENT FUND BOARD [SSH]	2,986	155,055	6.077
01 Jul 2022 - 01 Jul 2022 01 Jul 2022 - 01 Jul 2022	ENGTEX	DATO' NG HOOK [SSH] DATIN YAP SENG KUAN [DIR/CEO]	400 400	124,508 124,508	28.641 28.641	28 Jun 2022 - 29 Jun 2022	KOSSAN	EMPLOYEES PROVIDENT FUND BOARD [SSH]	-3,523	152,069	5.96
01 Jul 2022 - 01 Jul 2022	ENGTEX	DATIN YAP SENG KUAN [DIR/CEO] DATIN YAP SENG KUAN [SSH]	400	124,508	28.641	06 Jul 2022 - 06 Jul 2022	KPOWER	ENCIK MUSTAKIM BIN MAT NUN [SSH]	-14,435	39,950	7.36
01 Jul 2022 - 01 Jul 2022	ENGTEX	DATO' NG HOOK [DIR/CEO]	400	124,508	28.641	06 Jul 2022 - 06 Jul 2022	KPOWER	ENCIK MUSTAKIM BIN MAT NUN [DIR/CEO]	-14,435	39,950	7.36
07 Jul 2022 - 07 Jul 2022	FAJAR	DATUK SERI LAU KUAN KAM [DIR/CEO]	100	34,593	4.664	06 Jul 2022 - 06 Jul 2022	KPOWER KPOWER	CIK SARAH AZREEN BINTI ABDUL SAMAT [DIR/CEO]	-14,435	1,440 54,385	0.265
06 Jul 2022 - 06 Jul 2022	FAJAR	DATUK SERI LAU KUAN KAM [DIR/CEO]	30	34,493	4.651	04 Jul 2022 - 05 Jul 2022 04 Jul 2022 - 05 Jul 2022	KPOWER	ENCIK MUSTAKIM BIN MAT NUN [SSH] ENCIK MUSTAKIM BIN MAT NUN [DIR/CEO]	-2,915	54,385	10.02
29 Jun 2022 - 04 Jul 2022	FGV	FEDERAL LAND DEVELOPMENT AUTHORITY (FELDA) [SSH]	1,676	2,917,772	79.979	04 Jul 2022 - 05 Jul 2022	KPOWER	CIK SARAH AZREEN BINTI ABDUL SAMAT [DIR/CEO]	-2,915	15,875	2.925
07 Jul 2022 - 07 Jul 2022 07 Jul 2022 - 07 Jul 2022	FM GAMUDA	MR ONG LOOI CHAI [DIR/CEO] KUMPULAN WANG PERSARAAN (DIPERBADANKAN) [KWAP]	100 -175	10,678 205,714	1.912 8.05	30 Jun 2022 - 30 Jun 2022	KPOWER	ENCIK MUSTAKIM BIN MAT NUN [SSH]	-7,530	57,300	10.557
		[SSH]				30 Jun 2022 - 30 Jun 2022	KPOWER	ENCIK MUSTAKIM BIN MAT NUN [DIR/CEO]	-7,530	57,300	10.557
06 Jul 2022 - 06 Jul 2022	GAMUDA	KUMPULAN WANG PERSARAAN (DIPERBADANKAN) [KWAP] [SSH]	-41	205,889	8.06	30 Jun 2022 - 30 Jun 2022	KPOWER	CIK SARAH AZREEN BINTI ABDUL SAMAT [DIR/CEO]	-5,330	18,790	3.462
01 Jul 2022 - 01 Jul 2022	GAMUDA	EMPLOYEES PROVIDENT FUND BOARD (EPF BOARD) [SSH]	680	376,412	14.74	01 Jul 2022 - 04 Jul 2022	KSSC	MR KOH SENG LEE [SSH]	1,916	25,260	19.491
04 Jul 2022 - 04 Jul 2022	GAMUDA	KUMPULAN WANG PERSARAAN (DIPERBADANKAN) [KWAP] [SSH]	-64	205,929	8.06	01 Jul 2022 - 01 Jul 2022	KSSC	KOH SENG LEE [DIR/CEO]	1,916	25,260	19.491
30 Jun 2022 - 30 Jun 2022	GAMUDA	EMPLOYEES PROVIDENT FUND BOARD (EPF BOARD) [SSH]	-592	375,732	14.71	05 Jul 2022 - 05 Jul 2022 05 Jul 2022 - 05 Jul 2022	KYM KYM	DATO' LIM KHENG YEW [SSH] MR LIM TZE THEAN [SSH]	300 500	60,750 21,950	40.022
29 Jun 2022 - 29 Jun 2022	GASMSIA	EMPLOYEES PROVIDENT FUND BOARD [SSH]	138	64,990	5.062	05 Jul 2022 - 05 Jul 2022	КҮМ	MR LIM TZE THEAN [DIR/CEO]	500	21,950	14.461
29 Jun 2022 - 29 Jun 2022	GBGAQRS	EMPLOYEES PROVIDENT FUND BOARD [SSH]	400	29,584	5.451	05 Jul 2022 - 05 Jul 2022	LBS	TAN SRI DATO' SRI LIM HOCK SAN JP [DIR/CEO]	20	597,591	38.321
01 Jul 2022 - 01 Jul 2022	GCAP	MR LEE POH HIN [SSH]	79	31,729	9.894	05 Jul 2022 - 05 Jul 2022	LBS	TAN SRI DATO' SRI LIM HOCK SAN JP [SSH]	20	592,838	38.016
06 Jul 2022 - 06 Jul 2022 04 Jul 2022 - 04 Jul 2022	GENP	KUMPULAN WANG PERSARAAN (DIPERBADANKAN) [SSH] KUMPULAN WANG PERSARAAN (DIPERBADANKAN) [SSH]	-15 -42	66,984 66,999	7.466	01 Jul 2022 - 04 Jul 2022	LBS	TAN SRI DATO' SRI LIM HOCK SAN JP [DIR/CEO]	108	597,571	38.32
01 Jul 2022 - 01 Jul 2022	GENP	KUMPULAN WANG PERSARAAN (DIPERBADANKAN) [SSH]	-82	67,041	7.472	01 Jul 2022 - 04 Jul 2022	LBS	TAN SRI DATO' SRI LIM HOCK SAN JP [SSH]	108	592,818	38.015
05 Jul 2022 - 05 Jul 2022	HARTA	EMPLOYEES PROVIDENT FUND BOARD [SSH]	-505	256,079	7.471	29 Jun 2022 - 29 Jun 2022 29 Jun 2022 - 29 Jun 2022	LBS	TAN SRI DATO' SRI LIM HOCK SAN JP [DIR/CEO] TAN SRI DATO' SRI LIM HOCK SAN JP [SSH]	123	597,463 592,710	38.313 38.008
04 Jul 2022 - 04 Jul 2022	HARTA	EMPLOYEES PROVIDENT FUND BOARD [SSH]	-377	256,584	7.486	05 Jul 2022 - 05 Jul 2022	LEESK	DATO' LEE KONG SIM [SSH]	630	97,859	60.498
01 Jul 2022 - 01 Jul 2022	HARTA	EMPLOYEES PROVIDENT FUND BOARD [SSH]	-324	256,961	7.497	05 Jul 2022 - 05 Jul 2022	LEESK	DATO' LEE KONG SIM [DIR/CEO]	630	97,859	60.498
30 Jun 2022 - 30 Jun 2022 29 Jun 2022 - 29 Jun 2022	HARTA	EMPLOYEES PROVIDENT FUND BOARD [SSH] EMPLOYEES PROVIDENT FUND BOARD [SSH]	14,407 6,488	257,284 242,878	7.506 7.086	06 Jul 2022 - 06 Jul 2022	LIIHEN	TOK SOON HING [SSH]	30	231,566	42.882
06 Jul 2022 - 06 Jul 2022	HEXTAR	DATO' ONG CHOO MENG [SSH]	9,420	847,089	65.08	04 Jul 2022 - 04 Jul 2022	LKL	MR ANG KIAN YOU [SSH]	2,100	87,777	9.034
06 Jul 2022 - 06 Jul 2022	HEXTAR	DATO' ONG CHOO MENG [DIR/CEO]	9,420	847,089	65.08	05 Jul 2022 - 05 Jul 2022	LSTEEL	DATO' GOH CHENG HUAT [SSH]	170	68,671	51.044
06 Jul 2022 - 06 Jul 2022	HIBISCS	DR KENNETH GERARD PEREIRA [DIR/CEO]	400	179,558	8.922	05 Jul 2022 - 05 Jul 2022	LSTEEL	DATIN TAN PAK SAY [DIR/CEO]	170	68,671	51.044
06 Jul 2022 - 06 Jul 2022	HIBISCS	DR KENNETH GERARD PEREIRA [SSH]	400	179,558	8.922	05 Jul 2022 - 05 Jul 2022 05 Jul 2022 - 05 Jul 2022	LSTEEL	DATIN TAN PAK SAY [SSH] DATO' GOH CHENG HUAT [DIR/CEO]	170 170	68,671 68,671	51.044
05 Jul 2022 - 05 Jul 2022 04 Jul 2022 - 04 Jul 2022	HLBANK	EMPLOYEES PROVIDENT FUND BOARD [SSH] EMPLOYEES PROVIDENT FUND BOARD [SSH]	24 82	208,702 208,678	10.002	06 Jul 2022 - 07 Jul 2022	MAGNI	MR TAN POAY SENG [DIR/CEO]	176	106,064	24.47
01 Jul 2022 - 01 Jul 2022	HLBANK	EMPLOYEES PROVIDENT FUND BOARD [SSH]	-28	208,595	9.997	04 Jul 2022 - 04 Jul 2022	MALPAC	MR LIM HONG LIANG [DIR/CEO]	46	19,065	25.42
30 Jun 2022 - 30 Jun 2022	HLBANK	EMPLOYEES PROVIDENT FUND BOARD [SSH]	475	208,624	9.998	04 Jul 2022 - 04 Jul 2022	MALPAC	MR LIM HONG LIANG [SSH]	46	19,065	25.42
29 Jun 2022 - 29 Jun 2022	HLBANK	EMPLOYEES PROVIDENT FUND BOARD [SSH]	-13	208,148	9.975	04 Jul 2022 - 04 Jul 2022	MATANG	MR ANG KIAN YOU [SSH]	7,115	192,253	8.047
05 Jul 2022 - 07 Jul 2022	HUBLINE	MR ROYSTON LING ING DING [DIR/CEO]	9,640	81,290	1.895	05 Jul 2022 - 05 Jul 2022	MATRIX	EMPLOYEES PROVIDENT FUND BOARD [SSH]	-313	69,247	8.301
05 Jul 2022 - 07 Jul 2022 05 Jul 2022 - 07 Jul 2022	HUBLINE	MISS KATRINA LING SHIEK NGEE [DIR/CEO] DENNIS LING LI KUANG [DIR/CEO]	9,640 9,640	81,290 81,290	1.895 1.895	04 Jul 2022 - 04 Jul 2022 01 Jul 2022 - 01 Jul 2022	MATRIX	EMPLOYEES PROVIDENT FUND BOARD [SSH] EMPLOYEES PROVIDENT FUND BOARD [SSH]	-671 -287	69,561 70,232	8.338
01 Jul 2022 - 01 Jul 2022	HUBLINE	MR ROYSTON LING ING DING [DIR/CEO]	5,000	71,649	1.671	30 Jun 2022 - 30 Jun 2022	MATRIX	EMPLOYEES PROVIDENT FOND BOARD [SSH]	-287	70,232	8.475
01 Jul 2022 - 01 Jul 2022	HUBLINE	MISS KATRINA LING SHIEK NGEE [DIR/CEO]	5,000	71,649	1.67	29 Jun 2022 - 29 Jun 2022	MATRIX	EMPLOYEES PROVIDENT FUND BOARD [SSH]	-81	70,748	8.481
01 Jul 2022 - 01 Jul 2022	HUBLINE	DENNIS LING LI KUANG [DIR/CEO]	5,000	71,649	1.508	05 Jul 2022 - 05 Jul 2022	MAXIS	EMPLOYEES PROVIDENT FUND BOARD ('EPF BOARD') [SSH]	-413	929,812	11.875
05 Jul 2022 - 05 Jul 2022	IHH	EMPLOYEES PROVIDENT FUND BOARD [SSH]	-578	858,711	9.755	04 Jul 2022 - 04 Jul 2022	MAXIS	EMPLOYEES PROVIDENT FUND BOARD ('EPF BOARD') [SSH]	-630	930,224	11.88
04 Jul 2022 - 04 Jul 2022 04 Jul 2022 - 04 Jul 2022	IHH	EMPLOYEES PROVIDENT FUND BOARD [SSH] URUSHARTA JAMAAH SDN BHD [SSH]	-410 15	859,289 216,406	9.762 6.137	01 Jul 2022 - 01 Jul 2022	MAXIS	EMPLOYEES PROVIDENT FUND BOARD ('EPF BOARD') [SSH]	-420	930,855	11.888
01 Jul 2022 - 01 Jul 2022	IJM	URUSHARTA JAMAAH SDN BHD [SSH]	41	216,391	6.136	30 Jun 2022 - 30 Jun 2022	MAXIS	EMPLOYEES PROVIDENT FUND BOARD ('EPF BOARD') [SSH]	-312	931,275	11.894
29 Jun 2022 - 29 Jun 2022	IJM	URUSHARTA JAMAAH SDN BHD [SSH]	11	2,166,350	6.134	29 Jun 2022 - 29 Jun 2022 06 Jul 2022 - 06 Jul 2022	MAXIS	EMPLOYEES PROVIDENT FUND BOARD ('EPF BOARD') [SSH]	-210 3,679	931,587 3,984,311	11.903 33.286
07 Jul 2022 - 07 Jul 2022	INARI	KUMPULAN WANG PERSARAAN (DIPERBADANKAN) [SSH]	-266	344,504	9.291	06 Jul 2022 - 06 Jul 2022	MATBANK	BUMIPUTERA [SSH]	3,079	3,984,311	33.280
04 Jul 2022 - 04 Jul 2022	INARI	EMPLOYEES PROVIDENT FUND BOARD [SSH]	2,000	313,727	8.462	05 Jul 2022 - 05 Jul 2022	MAYBANK	EMPLOYEES PROVIDENT FUND BOARD [SSH]	-1,775	1,645,159	13.744
01 Jul 2022 - 01 Jul 2022 29 Jun 2022 - 29 Jun 2022	INARI	EMPLOYEES PROVIDENT FUND BOARD [SSH]	2,000 -29	311,727 672,434	8.408 10.823	04 Jul 2022 - 04 Jul 2022	MAYBANK	EMPLOYEES PROVIDENT FUND BOARD [SSH]	46	1,646,934	13.759
29 Jun 2022 - 29 Jun 2022 10 Jun 2022 - 10 Jun 2022	IOICORP	EMPLOYEES PROVIDENT FUND BOARD [SSH] MISS LEE YOKE HAR [DIR/CEO]	-29	672,434 7,081	0.129	01 Jul 2022 - 01 Jul 2022 30 Jun 2022 - 30 Jun 2022	MAYBANK	EMPLOYEES PROVIDENT FUND BOARD [SSH] EMPLOYEES PROVIDENT FUND BOARD [SSH]	816 -498	1,646,888	13.758 13.752
06 Jul 2022 - 06 Jul 2022	ITRONIC	DATUK CHU BOON TIONG [DIR/CEO]	843	9,021	2.186	30 Jun 2022 - 30 Jun 2022 30 Jun 2022 - 30 Jun 2022	MAYBANK	AMANAHRAYA TRUSTEES BERHAD - AMANAH SAHAM	2,098	3,980,632	33.255
06 Jul 2022 - 06 Jul 2022	JADEM	GLOBAL LEGACY PARTNERS SDN. BHD. [SSH]	-3,700	23,485	7.16			BUMIPUTERA [SSH]			
06 Jul 2022 - 06 Jul 2022	JADEM	LEGACY TRUST COMPANY LIMITED [SSH]	-3,700	23,485	7.16	29 Jun 2022 - 29 Jun 2022	MAYBANK	EMPLOYEES PROVIDENT FUND BOARD [SSH]	-4,100	1,646,569	13.756
05 Jul 2022 - 05 Jul 2022	JADEM	DATO SRI CHONG WEI CHUAN [SSH]	4,170	35,432	10.801	07 Jul 2022 - 07 Jul 2022	MBMR	LEMBAGA TABUNG HAJI [SSH]	-66 -5	20,018 20,084	5.121 5.138
05 Jul 2022 - 05 Jul 2022 05 Jul 2022 - 05 Jul 2022	JADEM JADEM	X INFINITY GROUP BERHAD [SSH] X INFINITY HOLDING SDN BHD [SSH]	4,170 4,170	33,482 33,482	10.207 10.207	06 Jul 2022 - 06 Jul 2022 04 Jul 2022 - 04 Jul 2022	MERCURY	LEMBAGA TABUNG HAJI [SSH] MR CHONG WEI KEONG [SSH]	4,000	4,018	6.249
04 Jul 2022 - 04 Jul 2022		DATO SRI CHONG WEI CHUAN [SSH]	-322	31,262	9.53	30 Jun 2022 - 30 Jun 2022	MERCURY	DATO' TIONG KWING HEE [DIR/CEO]	11,050	15,887	24.707
04 Jul 2022 - 04 Jul 2022	JADEM	X INFINITY GROUP BERHAD [SSH]	-322	29,312	8.936	30 Jun 2022 - 30 Jun 2022	MERCURY	DATO' TIONG KWING HEE [SSH]	11,050	15,828	24.707
04 Jul 2022 - 04 Jul 2022	JADEM	X INFINITY HOLDING SDN BHD [SSH]	-322	29,312	8.936	30 Jun 2022 - 30 Jun 2022	MERCURY	MR TAN YOU TIONG [SSH]	6,050	6,067	9.435
30 Jun 2022 - 04 Jul 2022	JADEM	GLOBAL LEGACY PARTNERS SDN. BHD. [SSH]	-2,120	27,185	8.288	06 Jul 2022 - 07 Jul 2022	MESB	DATUK WONG SAK KUAN [DIR/CEO]	255	610	1.781
30 Jun 2022 - 04 Jul 2022	JADEM	LEGACY TRUST COMPANY LIMITED [SSH]	-2,120	27,185	8.288	04 Jul 2022 - 05 Jul 2022	MESB	DATUK WONG SAK KUAN [DIR/CEO]	155	355	1.035
06 Jul 2022 - 06 Jul 2022	JAG	DATO' NG AIK KEE [SSH]	2,000	142,241	23.82	30 Jun 2022 - 01 Jul 2022	MESB	DATUK WONG SAK KUAN [DIR/CEO]	92	200	0.583

Disclaimer: The Information in Insider Activity is extracted from <u>www.shareinvestor.com/fundamental/insider_trades</u>. The information on this page is provided as a service to readers. It does not constitute financial advice and/or any investment recommendations. We assume no liability for damages resulting from or arising out of the use of such information. Whilst every effort is made to ensure accuracy, the information presented is not the official record of shareholder filings. Readers are advised to read the original filings on the Bursa Malaysia website at www.bursamalaysia.com

Invest |38

Notice Period is 3 July 20	22 – 9 July 20	022	Bought	No. of S	harac	Notice Period is 3 July 20			Bought	No. of S	hares
Effective Change Date	Stock	Buver/ Seller Name [Classification]	/ (Sold) ['000]	After T ['00	rade	Effective Change Date	Stock	Buyer/ Seller Name [Classification]	/ (Sold) ['000]	After T	Гrade
Ellective change succ	Name	Buyen seller wante jelassification,	Total	Total	% Held	Ellective change succ	Name	Buyer/ Seller Name [classification]	Total	Total	% Held
28 Jun 2022 - 29 Jun 2022	MFGROUP	DATO' WONG BOON MING [SSH]	-1,000	280,685	Held 87.719	05 Jul 2022 - 05 Jul 2022	PANTECH	DATIN SHUM KAH LIN [SSH]	300	154,226	18.784
28 Jun 2022 - 29 Jun 2022	MFGROUP	DATIN LIM GUN KIAU [SSH]	-1,000	280,685	87.719	04 Jul 2022 - 04 Jul 2022	PANTECH	MR TAN ANG ANG [DIR/CEO]	50	16,399	1.997
28 Jun 2022 - 29 Jun 2022	MFGROUP	DATIN LIM GUN KIAU [DIR/CEO]	-1,000	280,685	87.719	05 Jul 2022 - 05 Jul 2022	PBBANK	EMPLOYEES PROVIDENT FUND BOARD [SSH]	-3,671	2,955,136	15.22
28 Jun 2022 - 29 Jun 2022 05 Jul 2022 - 05 Jul 2022	MFGROUP	DATO WONG BOON MING [DIR/CEO] MR TEH WEE CHYE [DIR/CEO]	-1,000 2,116	280,685 186,157	87.719 18.26	04 Jul 2022 - 04 Jul 2022 01 Jul 2022 - 01 Jul 2022	PBBANK	EMPLOYEES PROVIDENT FUND BOARD [SSH] EMPLOYEES PROVIDENT FUND BOARD [SSH]	480 -719	2,958,807 2,958,327	15.24 15.24
05 Jul 2022 - 05 Jul 2022	MFLOUR	MR TEH WEE CHYE [SSH]	2,116	186,157	18.26	30 Jun 2022 - 30 Jun 2022	PBBANK	EMPLOYEES PROVIDENT FUND BOARD [SSH]	2,200	2,959,046	15.24
05 Jul 2022 - 05 Jul 2022	MFLOUR	MR TEH WEE CHYE [DIR/CEO]	1,500	48,787	44.53	29 Jun 2022 - 29 Jun 2022	PBBANK	EMPLOYEES PROVIDENT FUND BOARD [SSH]	-842	2,956,846	15.23
05 Jul 2022 - 05 Jul 2022	MGRC	BINTAI KINDEN CORPORATION BERHAD [SSH]	100	6,350	5.112	05 Jul 2022 - 05 Jul 2022	PCHEM	EMPLOYEES PROVIDENT FUND BOARD ("EPF BOARD") [SSH]	50	639,654	7.996
05 Jul 2022 - 05 Jul 2022	MGRC	BINTAI TRADING SDN BHD [SSH]	100	6,350	5.112	04 Jul 2022 - 04 Jul 2022	PCHEM	EMPLOYEES PROVIDENT FUND BOARD ("EPF BOARD") [SSH]	2,000	639,604	7.995
30 Jun 2022 - 30 Jun 2022 29 Jun 2022 - 29 Jun 2022	MI	EMPLOYEES PROVIDENT FUND BOARD [SSH] EMPLOYEES PROVIDENT FUND BOARD [SSH]	320 322	45,803 45,483	5.11 5.076	01 Jul 2022 - 01 Jul 2022 30 Jun 2022 - 30 Jun 2022	PCHEM PCHEM	EMPLOYEES PROVIDENT FUND BOARD ("EPF BOARD") [SSH] EMPLOYEES PROVIDENT FUND BOARD ("EPF BOARD") [SSH]	1,808 3,771	637,604 635,796	7.97
05 Jul 2022 - 05 Jul 2022	MISC	EMPLOYEES PROVIDENT FUND BOARD [SSH]	31	569,138	12.75	29 Jun 2022 - 29 Jun 2022	PCHEM	EMPLOYEES PROVIDENT FUND BOARD ("EPF BOARD") [SSH]	2,000	632,025	7.9
06 Jul 2022 - 06 Jul 2022	MISC	KUMPULAN WANG PERSARAAN (DIPERBADANKAN) (KWAP)	291	236,195	5.29	05 Jul 2022 - 05 Jul 2022	PELIKAN	MR LOO HOOI KEAT [DIR/CEO]	50	101,787	16.874
04 Jul 2022 - 04 Jul 2022	MISC	[SSH] EMPLOYEES PROVIDENT FUND BOARD [SSH]	205	569,107	12.75	05 Jul 2022 - 05 Jul 2022	PELIKAN	MR LOO HOOI KEAT [SSH]	50	101,648	16.851
05 Jul 2022 - 05 Jul 2022	MISC	KUMPULAN WANG PERSARAAN (DIPERBADANKAN) (KWAP)	56	235,904	5.28	01 Jul 2022 - 01 Jul 2022	PELIKAN	MR LOO HOOI KEAT [DIR/CEO]	280	101,737	16.866
			170			01 Jul 2022 - 01 Jul 2022 05 Jul 2022 - 05 Jul 2022	PELIKAN	MR LOO HOOI KEAT [SSH] EMPLOYEES PROVIDENT FUND BOARD [SSH]	280 66	101,598 277,034	16.843 14.001
30 Jun 2022 - 30 Jun 2022 29 Jun 2022 - 29 Jun 2022	MISC	EMPLOYEES PROVIDENT FUND BOARD [SSH] EMPLOYEES PROVIDENT FUND BOARD [SSH]	-470 1,000	568,902 569,372	12.74 12.76	04 Jul 2022 - 04 Jul 2022	PETGAS	EMPLOYEES PROVIDENT FUND BOARD [SSH]	221	276,968	13.997
04 Jul 2022 - 04 Jul 2022	MSNIAGA	SHAPADU CAPITAL SDN. BHD. [SSH]	3	16,181	26.79	01 Jul 2022 - 01 Jul 2022	PETGAS	EMPLOYEES PROVIDENT FUND BOARD [SSH]	-183	276,746	13.986
30 Jun 2022 - 30 Jun 2022	MTOUCHE	MITSUBISHI UFJ FINANCIAL GROUP INC [SSH]	0.001	61,800	6.669	30 Jun 2022 - 30 Jun 2022	PETGAS	EMPLOYEES PROVIDENT FUND BOARD [SSH]	-44	276,929	13.995
30 Jun 2022 - 30 Jun 2022	MTOUCHE	MORGAN STANLEY [SSH]	0.001	61,800	6.669	29 Jun 2022 - 29 Jun 2022	PETGAS	EMPLOYEES PROVIDENT FUND BOARD [SSH]	-109	276,973	13.997
01 Jul 2022 - 01 Jul 2022	MUDAJYA	MR LEE ENG LEONG [DIR/CEO]	300	1,000	0.07	28 Jun 2022 - 28 Jun 2022	PGB	EXPORT-IMPORT BANK OF MALAYSIA BERHAD [SSH]	-50	48,877	8.088
04 Jul 2022 - 04 Jul 2022 04 Jul 2022 - 04 Jul 2022	MUHIBAH	FIL LIMITED [SSH] PANDANUS ASSOCIATES INC. [SSH]	-170 -170	42,479 42,479	5.858 5.858	01 Jul 2022 - 01 Jul 2022 04 Jul 2022 - 04 Jul 2022	PICORP	DATO DR LUKMAN BIN IBRAHIM [DIR/CEO] EMPLOYEES PROVIDENT FUND BOARD [SSH]	526 18	526 162,301	0.8
04 Jul 2022 - 04 Jul 2022	MUHIBAH	FIL INVESTMENT MANAGEMENT (HONG KONG) LIMITED [SSH]	-170	42,479	5.851	01 Jul 2022 - 01 Jul 2022	PPB	EMPLOYEES PROVIDENT FUND BOARD [SSH]	3	162,283	11.407
04 Jul 2022 - 04 Jul 2022	МИНІВАН	FIL ASIA HOLDINGS PTE. LIMITED [SSH]	-170	42,430	5.851	30 Jun 2022 - 30 Jun 2022	PPB	EMPLOYEES PROVIDENT FUND BOARD [SSH]	-36	162,280	11.407
30 Jun 2022 - 30 Jun 2022	MYCRON	TUNKU DATO' YAACOB KHYRA [DIR/CEO]	-16	20,189	92.8	29 Jun 2022 - 29 Jun 2022	PPB	EMPLOYEES PROVIDENT FUND BOARD [SSH]	124	162,317	11.41
30 Jun 2022 - 30 Jun 2022	MYCRON	KHYRA LEGACY BERHAD [SSH]	-16	20,189	92.8	08 Jul 2022 - 08 Jul 2022	PTRANS	DATIN SRI LIM SOW KENG [SSH]	-5,400	216,542	31.014
30 Jun 2022 - 30 Jun 2022	MYCRON	MELEWAR EQUITIES (BVI) LTD [SSH]	-16	20,189	92.8	07 Jul 2022 - 07 Jul 2022 07 Jul 2022 - 07 Jul 2022	PTRANS PTRANS	DATIN SRI LIM SOW KENG [SSH] DATO' SRI CHEONG KONG FITT [SSH]	930 930	216,542 216,542	31.014 31.014
30 Jun 2022 - 30 Jun 2022 30 Jun 2022 - 30 Jun 2022	MYCRON MYCRON	MELEWAR KHYRA SDN BHD [SSH] MELEWAR INDUSTRIAL GROUP BERHAD [SSH]	-16 -16	20,189 20,189	92.8 92.8	07 Jul 2022 - 07 Jul 2022	PTRANS	DATO'SRI CHEONG KONG FITT [JSH]	930	216,542	31.014
30 Jun 2022 - 30 Jun 2022	MYCRON	TUNKU DATO' YAACOB KHYRA [SSH]	-16	20,189	92.8	06 Jul 2022 - 06 Jul 2022	PTRANS	DATIN SRI LIM SOW KENG [SSH]	1,700	215,612	30.881
05 Jul 2022 - 05 Jul 2022	MYNEWS	EMPLOYEES PROVIDENT FUND BOARD [SSH]	-662	37,088	5.437	06 Jul 2022 - 06 Jul 2022	PTRANS	DATO' SRI CHEONG KONG FITT [SSH]	1,700	215,612	30.881
04 Jul 2022 - 04 Jul 2022	MYNEWS	EMPLOYEES PROVIDENT FUND BOARD [SSH]	-97	37,749	5.534	06 Jul 2022 - 06 Jul 2022	PTRANS	DATO' SRI CHEONG KONG FITT [DIR/CEO]	1,700	215,612	30.881
30 Jun 2022 - 30 Jun 2022	MYNEWS	EMPLOYEES PROVIDENT FUND BOARD [SSH]	-997	37,846	5.548	05 Jul 2022 - 05 Jul 2022	PTRANS PTRANS	DATO' SRI CHEONG KONG FITT [SSH]	2,651	213,911 213,911	30.637 30.637
01 Jul 2022 - 01 Jul 2022 29 Jun 2022 - 29 Jun 2022	MYNEWS MYNEWS	MR DING LIEN BING [DIR/CEO] EMPLOYEES PROVIDENT FUND BOARD [SSH]	100 -756	1,075 38,842	0.158 5.694	05 Jul 2022 - 05 Jul 2022 05 Jul 2022 - 05 Jul 2022	PTRANS	DATO' SRI CHEONG KONG FITT [DIR/CEO] DATIN SRI LIM SOW KENG [SSH]	2,651	213,911	30.637
06 Jul 2022 - 07 Jul 2022	NCT	DATO' SRI YAP NGAN CHOY [SSH]	400	588,910	55.31	06 Jul 2022 - 06 Jul 2022	PWROOT	DATO' WONG FUEI BOON [SSH]	300	78,788	18.96
06 Jul 2022 - 07 Jul 2022	NCT	DATO' SRI YAP NGAN CHOY [DIR/CEO]	400	588,910	55.31	06 Jul 2022 - 06 Jul 2022	PWROOT	DATO' WONG FUEI BOON [DIR/CEO]	300	78,788	18.96
01 Jul 2022 - 01 Jul 2022	NCT	DATO' SRI YAP NGAN CHOY [DIR/CEO]	92,000	588,510	55.272	06 Jul 2022 - 06 Jul 2022	PWROOT	MR WONG TAK KEONG [DIR/CEO]	355	10,355	21.329
01 Jul 2022 - 01 Jul 2022	NCT	DATO' SRI YAP NGAN CHOY [SSH]	92,000	588,510	55.272	06 Jul 2022 - 06 Jul 2022	PWROOT	MR WONG TAK KEONG [SSH]	355	10,355	21.329
01 Jul 2022 - 01 Jul 2022	NCT	DATO' YAP FOOK CHOY [SSH]	92,000	584,620	54.907	05 Jul 2022 - 05 Jul 2022 05 Jul 2022 - 05 Jul 2022	PWROOT PWROOT	MR WONG TAK KEONG [SSH] MR WONG TAK KEONG [DIR/CEO]	19 19	10,000	20.597 20.597
01 Jul 2022 - 01 Jul 2022 01 Jul 2022 - 01 Jul 2022	NCT NCT	DATO' YAP FOOK CHOY [DIR/CEO] YBG YAP CONSOLIDATED SDN. BHD. [SSH]	92,000 92,000	584,620 582,384	54.907 54.697	04 Jul 2022 - 04 Jul 2022	PWROOT	MR WONG TAK KEONG [DIR/CEO]	38	9,981	20.558
04 Jul 2022 - 04 Jul 2022	NESTLE	EMPLOYEES PROVIDENT FUND BOARD [SSH]	-0.1	21,907	9.342	04 Jul 2022 - 04 Jul 2022	PWROOT	MR WONG TAK KEONG [SSH]	38	9,981	20.558
01 Jul 2022 - 01 Jul 2022	NESTLE	EMPLOYEES PROVIDENT FUND BOARD [SSH]	-2	21,907	9.342	05 Jul 2022 - 05 Jul 2022	QL	EMPLOYEES PROVIDENT FUND BOARD [SSH]	-59	162,953	6.696
30 Jun 2022 - 30 Jun 2022	NESTLE	EMPLOYEES PROVIDENT FUND BOARD [SSH]	-0.1	21,909	9.343	04 Jul 2022 - 04 Jul 2022	QL	EMPLOYEES PROVIDENT FUND BOARD [SSH]	-256	163,012	6.698
29 Jun 2022 - 29 Jun 2022	NESTLE	EMPLOYEES PROVIDENT FUND BOARD [SSH]	-0.5	21,909	9.343	01 Jul 2022 - 01 Jul 2022	QL	EMPLOYEES PROVIDENT FUND BOARD [SSH]	-164	163,268	6.709
05 Jul 2022 - 06 Jul 2022 07 Jul 2022 - 07 Jul 2022	NEXGRAM NGGB	OZURA FIRSTLOGIX SDN BHD [SSH] DATO' GAN KONG HIOK [SSH]	-54,000 146	328,637 152,032	7.445 19.748	30 Jun 2022 - 30 Jun 2022 29 Jun 2022 - 29 Jun 2022	QL QL	EMPLOYEES PROVIDENT FUND BOARD [SSH] EMPLOYEES PROVIDENT FUND BOARD [SSH]	-113 -893	163,433 163,545	6.716 6.72
07 Jul 2022 - 07 Jul 2022	NIHSIN	ENCIK SOFIYAN BIN YAHYA [DIR/CEO]	140	14,368	2.711	06 Jul 2022 - 06 Jul 2022	RCECAP	TAN SRI AZMAN HASHIM [SSH]	24	427,082	58.331
30 Jun 2022 - 01 Jul 2022	NIHSIN	ENCIK SOFIYAN BIN YAHYA [DIR/CEO]	715	12,361	2.332	06 Jul 2022 - 06 Jul 2022	RCECAP	CLEAR GOAL SDN BHD [SSH]	24	391,686	53.496
06 Jul 2022 - 07 Jul 2022	NOTION	MR CHOO WING HONG [SSH]	232	38,751	7.514	06 Jul 2022 - 06 Jul 2022	RCECAP	AMCORP GROUP BERHAD [SSH]	24	391,686	53.496
06 Jul 2022 - 07 Jul 2022	NOTION	MR CHOO WING HONG [DIR/CEO]	232	38,751	7.514	06 Jul 2022 - 06 Jul 2022	RCECAP	CEMPAKA EMPAYAR SDN BHD [SSH]	24	391,686	53.496
04 Jul 2022 - 05 Jul 2022	NOTION	MR CHOO WING HONG [SSH]	167	38,519	7.469	04 Jul 2022 - 04 Jul 2022 04 Jul 2022 - 04 Jul 2022	RCECAP	TAN SRI AZMAN HASHIM [SSH] CLEAR GOAL SDN BHD [SSH]	52 52	427,058 391,662	58.328 53.493
04 Jul 2022 - 05 Jul 2022 06 Jul 2022 - 06 Jul 2022	NOTION OCK	MR CHOO WING HONG [DIR/CEO] MR OOI CHIN KHOON [SSH]	167 230	38,519 368,170	7.469 34.914	04 Jul 2022 - 04 Jul 2022	RCECAP	AMCORP GROUP BERHAD [SSH]	52	391,662	53.493
06 Jul 2022 - 06 Jul 2022	оск	MR 00I CHIN KHOON [DIR/CE0]	230	368,170	34.914	04 Jul 2022 - 04 Jul 2022	RCECAP	CEMPAKA EMPAYAR SDN BHD [SSH]	52	391,662	53.493
06 Jul 2022 - 06 Jul 2022	оск	ALIRAN ARMADA SDN BHD [SSH]	230	366,705	34.775	30 Jun 2022 - 01 Jul 2022	RESINTC	MISS WEI HWEI HONG [DIR/CEO]	50	9,778	6.706
05 Jul 2022 - 05 Jul 2022	оск	EMPLOYEES PROVIDENT FUND BOARD [SSH]	-178	70,929	6.726	30 Jun 2022 - 01 Jul 2022	RESINTC	MR TEH LENG KANG [SSH]	50	9,778	6.706
04 Jul 2022 - 05 Jul 2022	OCK	MR 00I CHIN KHOON [SSH]	321	367,940	34.892	30 Jun 2022 - 01 Jul 2022 30 Jun 2022 - 01 Jul 2022	RESINTC	MISS WEI HWEI HONG [SSH] MR TEH LENG KANG [DIR/CEO]	50 50	9,778 9,778	6.706 6.706
04 Jul 2022 - 05 Jul 2022 04 Jul 2022 - 05 Jul 2022	оск	MR OOI CHIN KHOON [DIR/CEO] ALIRAN ARMADA SDN BHD [SSH]	321 321	367,940 366,475	34.892 34.753	01 Jul 2022 - 01 Jul 2022	RGTECH	MR TEN LENG KANG [DIR/CEO] MR TEVANAIGAM RANDY CHITTY [DIR/CEO]	50	2,100	0.4
01 Jul 2022 - 01 Jul 2022	оск	EMPLOYEES PROVIDENT FUND BOARD [SSH]	-1,000	71,107	6.743	07 Jul 2022 - 07 Jul 2022	RHBBANK	KUMPULAN WANG PERSARAAN (DIPERBADANKAN) [SSH]	17	226,694	5.382
30 Jun 2022 - 30 Jun 2022	оск	EMPLOYEES PROVIDENT FUND BOARD [SSH]	-158	72,107	6.838	05 Jul 2022 - 05 Jul 2022	RHBBANK	EMPLOYEES PROVIDENT FUND BOARD [SSH]	-52	1,788,339	42.457
01 Jul 2022 - 01 Jul 2022	оск	MR OOI CHIN KHOON [SSH]	720	367,619	34.862	04 Jul 2022 - 04 Jul 2022	RHBBANK	EMPLOYEES PROVIDENT FUND BOARD [SSH]	20	1,788,391	42.459
01 Jul 2022 - 01 Jul 2022	оск	MR OOI CHIN KHOON [DIR/CEO]	720	367,619	34.862	05 Jul 2022 - 05 Jul 2022	RHBBANK	KUMPULAN WANG PERSARAAN (DIPERBADANKAN) [SSH]	6	226,676	5.381
01 Jul 2022 - 01 Jul 2022	OCK	ALIRAN ARMADA SDN BHD [SSH]	720	366,154	34.723	01 Jul 2022 - 01 Jul 2022 04 Jul 2022 - 04 Jul 2022	RHBBANK	EMPLOYEES PROVIDENT FUND BOARD [SSH] KUMPULAN WANG PERSARAAN (DIPERBADANKAN) [SSH]	-300 125	1,788,371 226,670	42.458 5.381
29 Jun 2022 - 29 Jun 2022 29 Jun 2022 - 29 Jun 2022	OCK OCNCASH	EMPLOYEES PROVIDENT FUND BOARD [SSH] MR TAN SIEW CHIN [DIR/CEO]	-550 20	72,266	6.853 52.936	29 Jun 2022 - 29 Jun 2022	RHBBANK	EMPLOYEES PROVIDENT FUND BOARD [SSH]	1,000	1,788,672	42.465
29 Jun 2022 - 29 Jun 2022	OCNCASH	MISS CHEN LEE CHEW [SSH]	20	138,057	52.936	01 Jul 2022 - 01 Jul 2022	RL	MR THIEN CHIET CHAI [SSH]	2,000	97,705	33.64
29 Jun 2022 - 29 Jun 2022	OCNCASH	MR TAN SIEW CHIN [SSH]	20	138,057	52.936	01 Jul 2022 - 01 Jul 2022	RL	MR THIEN CHIET CHAI [DIR/CEO]	2,000	97,705	33.64
05 Jul 2022 - 05 Jul 2022	ОКА	MR GAN BOON KOO @ GAN BOON KIU [DIR/CEO]	-5	190	0.077	01 Jul 2022 - 01 Jul 2022	RL	DATO' WAN HASSAN BIN MOHD JAMIL [SSH]	2,000	90,369	31.114
05 Jul 2022 - 05 Jul 2022	PA	DATUK SERI LAU KUAN KAM [DIR/CEO]	500	58,805	4.537	01 Jul 2022 - 01 Jul 2022	RL	DATO' WAN HASSAN BIN MOHD JAMIL [DIR/CEO]	2,000	90,369	31.114
04 Jul 2022 - 04 Jul 2022 01 Jul 2022 - 01 Jul 2022	PA PA	DATUK SERI LAU KUAN KAM [DIR/CEO] DATUK SERI LAU KUAN KAM [DIR/CEO]	133 50	58,305 58,171	4.501 4.491	01 Jul 2022 - 01 Jul 2022 01 Jul 2022 - 01 Jul 2022	RL	MR MAD HAIMI BIN ABU HASSAN [SSH] RESERVOIR LINK HOLDINGS SDN BHD [SSH]	2,000	82,826 80,200	28.517 27.613
01 Jul 2022 - 01 Jul 2022 04 Jul 2022 - 04 Jul 2022	PA	YONG PANG CHAUN [SSH]	13	300,844	4.491	06 Jul 2022 - 06 Jul 2022	SAPIND	MR KOH KOK HOOI [SSH]	41	5,091	6.995
04 Jul 2022 - 04 Jul 2022	PADINI	CHONG CHIN LIN [SSH]	13	300,844	45.727	04 Jul 2022 - 04 Jul 2022	SAPIND	MR KOH KOK HOOI [SSH]	8	5,050	6.939
04 Jul 2022 - 04 Jul 2022	PADINI	CHONG CHIN LIN [DIR/CEO]	13	300,844	45.727	01 Jul 2022 - 01 Jul 2022	SAPIND	MR KOH KOK HOOI [SSH]	5	5,042	6.928
04 Jul 2022 - 04 Jul 2022	PADINI	YONG PANG CHAUN [DIR/CEO]	13	300,844	45.727	30 Jun 2022 - 30 Jun 2022	SAPIND	MR KOH KOK HOOI [SSH]	11	5,037	6.921
01 Jul 2022 - 01 Jul 2022	PADINI	YONG PANG CHAUN [SSH]	12	300,831	45.725	06 Jul 2022 - 06 Jul 2022	SCGM	DATO' SRI LEE HOCK GUAN [SSH]	-100	40,008	20.777
01 Jul 2022 - 01 Jul 2022 01 Jul 2022 - 01 Jul 2022	PADINI	CHONG CHIN LIN [SSH]	12 12	300,831 300,831	45.725 45.725	04 Jul 2022 - 04 Jul 2022 04 Jul 2022 - 04 Jul 2022	SCIB SCIB	ENCIK ROSLAND BIN OTHMAN [DIR/CEO] ENCIK ROSLAND BIN OTHMAN [DIR/CEO]	-8,460 -8,460	1,283 1,283	0.22
01 Jul 2022 - 01 Jul 2022 01 Jul 2022 - 01 Jul 2022	PADINI PADINI	CHONG CHIN LIN [DIR/CEO] YONG PANG CHAUN [DIR/CEO]	12	300,831	45.725	04 Jul 2022 - 04 Jul 2022	SCIB	ENCIK NOOR AZRI BIN DATO' SRI NOOR AZERAI [DIR/CEO]	1,000	1,200	0.226
01 Jul 2022 - 01 Jul 2022	PADINI	MR ANDREW YONG TZE HOW [DIR/CEO]	12	32	0.005	04 Jul 2022 - 04 Jul 2022	SCIB	ENCIK NOOR AZRI BIN DATO' SRI NOOR AZERAI [DIR/CEO]	1,000	1,200	0.206
05 Jul 2022 - 05 Jul 2022	PANTECH	DATO' CHEW TING LENG [DIR/CEO]	300	154,226	18.783	05 Jul 2022 - 06 Jul 2022	SCIENTX	MR LIM PENG CHEONG [SSH]	70	828,435	53.413
05 Jul 2022 - 05 Jul 2022	PANTECH	DATO' CHEW TING LENG [SSH]	300	154,226	18.783	04 Jul 2022 - 06 Jul 2022	SCIENTX	MR LIM PENG CHEONG [DIR/CEO]	80	834,453	53.801
						06 Jul 2022 - 07 Jul 2022	SDRED	MR LOONG CHING HONG [DIR/CEO]	9	2,594	0.61

MR LOONG CHING HONG [DIR/CEO]

Invest |39

Notice Period is 3 July 2022 – 9 July 2022					– Notice Period is 3 July 2022 – 9 July 2022						
			Bought	No. of S	hares		July 2		Bought	No. of S	hares
	Stock	Demond Galler New York 10 11	/ (Sold)	After T	Trade		Stock	Duran (Callen Man, Col., 10, 11, 1	/ (Sold) ['000]	After T ['00	rade
Effective Change Date	Name	Buyer/ Seller Name [Classification]	['000]	['00	w	Effective Change Date	Name	Buyer/ Seller Name [Classification]		-	0] %
			Total	Total	Held				Total	Total	Held
07 Jul 2022 - 07 Jul 2022	SEM	TAN SRI DATO' SERI VINCENT TAN CHEE YIOUN [SSH]	119	505,484	44.879	29 Jun 2022 - 29 Jun 2022	TIMECOM	EMPLOYEES PROVIDENT FUND BOARD [SSH]	-93	200,294	10.971
01 Jul 2022 - 01 Jul 2022	SEM	TAN SRI DATO' SERI VINCENT TAN CHEE YIOUN [SSH]	38	505,365	44.869	05 Jul 2022 - 05 Jul 2022	тм	EMPLOYEE PROVIDENT FUND BOARD (EPF BOARD) [SSH]	-608	714,796	18.942
06 Jul 2022 - 06 Jul 2022	SIME	PERMODALAN NASIONAL BERHAD [SSH]	-807	420,198	6.17	04 Jul 2022 - 04 Jul 2022	тм	EMPLOYEE PROVIDENT FUND BOARD (EPF BOARD) [SSH]	-1,010	715,403	18.958
06 Jul 2022 - 06 Jul 2022	SIME	YAYASAN PELABURAN BUMIPUTRA [SSH]	-807	420,198	6.17	05 Jul 2022 - 05 Jul 2022	тм	KUMPULAN WANG PERSARAAN (DIPERBADANKAN) [SSH]	470	397,685	10.533
05 Jul 2022 - 05 Jul 2022	SIME	EMPLOYEES PROVIDENT FUND BOARD [SSH]	650	617,724	9.071	05 Jul 2022 - 05 Jul 2022	тм	KUMPULAN WANG PERSARAAN (DIPERBADANKAN) [SSH]	470	397,685	10.539
09 Jun 2022 - 06 Jul 2022	SIME	AMANAHRAYA TRUSTEES BERHAD - AMANAH SAHAM	-3,024	2,731,000	40.103	01 Jul 2022 - 01 Jul 2022	тм	EMPLOYEE PROVIDENT FUND BOARD (EPF BOARD) [SSH]	-546	716,414	18.984
09 5011 2022 - 00 501 2022	SIVIE	BUMIPUTERA [SSH]	-3,024	2,731,000	40.103		ТМ		-64	716,960	18.999
04 Jul 2022 - 04 Jul 2022	SIME	EMPLOYEES PROVIDENT FUND BOARD [SSH]	634	617,074	9.061	30 Jun 2022 - 30 Jun 2022		EMPLOYEE PROVIDENT FUND BOARD (EPF BOARD) [SSH]			
04 Jul 2022 - 04 Jul 2022	SIME	KUMPULAN WANG PERSARAAN (DIPERBADANKAN) [SSH]	76	519,550	7.629	01 Jul 2022 - 01 Jul 2022	тм	KUMPULAN WANG PERSARAAN (DIPERBADANKAN) [SSH]	-95	397,215	10.526
04 Jul 2022 - 04 Jul 2022	SIMEPLT	KUMPULAN WANG PERSARAAN (DIPERBADANKAN) [SSH]	1,000	457,440	6.615	29 Jun 2022 - 29 Jun 2022	ТМ	EMPLOYEE PROVIDENT FUND BOARD (EPF BOARD) [SSH]	209	717,023	19.001
29 Jun 2022 - 29 Jun 2022	SIMEPLT	KUMPULAN WANG PERSARAAN (DIPERBADANKAN) [SSH]	1,000	456,440	6.6	04 Jul 2022 - 05 Jul 2022	TOPGLOV	TAN SRI DR LIM WEE CHAI [SSH]	2,200	2,888,235	36.071
04 Jul 2022 - 04 Jul 2022	SIMEPROP	KUMPULAN WANG PERSARAAN (DIPERBADANKAN) [SSH]	-1,477	434,466	6.388	04 Jul 2022 - 05 Jul 2022	TOPGLOV	TAN SRI DR LIM WEE CHAI [DIR/CEO]	2,200	2,888,235	36.071
07 Jul 2022 - 07 Jul 2022	SKPRES	KUMPULAN WANG PERSARAAN (DIPERBADANKAN) [SSH]	-415	141,472	9.055	04 Jul 2022 - 05 Jul 2022	TOPGLOV	PUAN SRI TONG SIEW BEE [SSH]	2,200	2,888,235	36.071
						04 Jul 2022 - 05 Jul 2022	TOPGLOV	MR LIM HOOI SIN [DIR/CEO]	2,200	2,888,035	36.068
05 Jul 2022 - 05 Jul 2022	SMILE	SMILE-LINK RESOURCES (M) SDN BHD [SSH]	100	116,134	46.377	04 Jul 2022 - 05 Jul 2022	TOPGLOV	MR LIM HOOI SIN [SSH]	2,200	2,888,035	36.068
04 Jul 2022 - 05 Jul 2022	SMILE	DATO DR. WONG RUEN YUAN [SSH]	200	134,206	53.616	04 Jul 2022 - 05 Jul 2022	TOPGLOV	MR LIM JIN FENG [SSH]	2,200	2,788,173	34.82
04 Jul 2022 - 05 Jul 2022	SMILE	DATO DR. WONG RUEN YUAN [DIR/CEO]	200	134,206	53.616	07 Jul 2022 - 07 Jul 2022	TOYOVEN	MR LIM GUAN LEE [SSH]	-100	11,697	9.938
04 Jul 2022 - 05 Jul 2022	SMILE	DATIN WONG CHIEN YUE [SSH]	200	133,691	53.31						
04 Jul 2022 - 05 Jul 2022	SMILE	DATIN WONG CHIEN YUE [DIR/CEO]	200	133,491	53.31	07 Jul 2022 - 07 Jul 2022	TOYOVEN	MR LIM GUAN LEE [DIR/CEO]	-100	11,697	9.938
06 Jul 2022 - 06 Jul 2022	SNTORIA	TWL CAPITAL BERHAD [SSH]	6,100	39,383	7.062	01 Jul 2022 - 04 Jul 2022	TOYOVEN	MR LIM GUAN LEE [DIR/CEO]	-100	11,797	10.023
06 Jul 2022 - 06 Jul 2022	SNTORIA	TWL CAPITAL BERHAD [SSH]	6,090	33,293	5.97	01 Jul 2022 - 04 Jul 2022	TOYOVEN	MR LIM GUAN LEE [SSH]	-100	11,697	10.023
06 Jul 2022 - 06 Jul 2022	SNTORIA	MISS TAN LEE CHIN [DIR/CEO]	-11,200	16,882	3.027	01 Jul 2022 - 01 Jul 2022	TOYOVEN	MISS LIM SOEK FUN(LIN SHUFEN) [DIR/CEO]	100	100	0.085
05 Jul 2022 - 05 Jul 2022	SNTORIA	MISS TAN LEE CHIN [SH]	-3,000	31,082	5.574	08 Jul 2022 - 08 Jul 2022	TSH	TAN AIK PEN [DIR/CEO]	500	279,649	20.262
						07 Jul 2022 - 07 Jul 2022	TSH	TAN AIK PEN [SSH]	500	279,149	20.226
05 Jul 2022 - 05 Jul 2022	SNTORIA	TWL HOLDINGS BERHAD [SSH]	-3,000	31,082	5.574	07 Jul 2022 - 07 Jul 2022	TSH	TAN AIK PEN [DIR/CEO]	500	279,149	20.226
05 Jul 2022 - 05 Jul 2022	SNTORIA	MISS TAN LEE CHIN [DIR/CEO]	-3,000	28,082	5.036	06 Jul 2022 - 06 Jul 2022	TSH	TAN AIK PEN [SSH]	500	278,649	20.189
05 Jul 2022 - 05 Jul 2022	SNTORIA	MISS TAN LEE CHIN [SSH]	-3,000	28,082	5.036	06 Jul 2022 - 06 Jul 2022	тѕн	TAN AIK PEN [DIR/CEO]	500	278,649	20.189
05 Jul 2022 - 05 Jul 2022	SNTORIA	TWL HOLDINGS BERHAD [SSH]	-3,000	28,082	5.036	05 Jul 2022 - 05 Jul 2022	TSH	TAN AIK PEN [SSH]	500	278,149	20.153
27 Jun 2022 - 27 Jun 2022	SNTORIA	MISS TAN LEE CHIN [DIR/CEO]	5,870	31,082	5.574						
05 Jul 2022 - 07 Jul 2022	STRAITS	RITHAUDDIN HUSSEIN JAMALATIFF BIN JAMALUDDIN [SSH]	1,390	67,667	7.542	05 Jul 2022 - 05 Jul 2022	TSH	TAN AIK PEN [DIR/CEO]	500	278,149	20.153
04 Jul 2022 - 06 Jul 2022	SUCCESS	ABIGAIL P. JOHNSON [SSH]	-389	17,460	7.62	04 Jul 2022 - 04 Jul 2022	TSH	TAN AIK PEN [SSH]	500	277,649	20.117
04 Jul 2022 - 06 Jul 2022	SUCCESS	FMR LLC [SSH]	-389	17,460	7.62	04 Jul 2022 - 04 Jul 2022	TSH	TAN AIK PEN [DIR/CEO]	500	277,649	20.117
04 Jul 2022 - 06 Jul 2022	SUCCESS	PANDANUS ASSOCIATES INC. [SSH]	-389	16,001	6.984	01 Jul 2022 - 01 Jul 2022	TSH	TAN AIK PEN [SSH]	500	277,149	20.081
04 Jul 2022 - 06 Jul 2022	SUCCESS	FIDELITY INVESTMENTS CANADA ULC [SSH]	-389	16,001	6.984	22 Jun 2022 - 22 Jun 2022	TWL	DATIN SEK CHIAN NEE [SSH]	78,450	767,010	21.605
						22 Jun 2022 - 22 Jun 2022	TWL	TWL CAPITAL BERHAD [SSH]	78,450	767,010	21.605
04 Jul 2022 - 06 Jul 2022	SUCCESS	483A BAY STREET HOLDINGS MANAGEMENT LIMITED [SSH]	-389	16,001	6.984	22 Jun 2022 - 22 Jun 2022	TWL	MISS TAN LEE CHIN [DIR/CEO]	78,450	767,010	21.605
04 Jul 2022 - 06 Jul 2022	SUCCESS	FIL LIMITED [SSH]	-389	16,001	6.984	22 Jun 2022 - 22 Jun 2022	TWL	DATO' TAN WEI LIAN [DIR/CEO]	78,450	767,010	21.605
04 Jul 2022 - 06 Jul 2022	SUCCESS	BLUEJAY LUX 1 S.À R.L. [SSH]	-389	16,001	6.984	22 Jun 2022 - 22 Jun 2022	TWL	DATO' TAN WEI LIAN [SSH]	78,450	767,010	21.605
04 Jul 2022 - 06 Jul 2022	SUCCESS	483A BAY STREET HOLDINGS MANAGEMENT LLC [SSH]	-389	16,001	6.984	22 Jun 2022 - 22 Jun 2022	TWL	MISS TAN LEE CHIN [SSH]	78,450	767,010	21.605
04 Jul 2022 - 06 Jul 2022	SUCCESS	FIDELITY MANAGEMENT & RESEARCH COMPANY LLC [SSH]	-389	16,001	6.984	22 Jun 2022 - 22 Jun 2022	TWL	DATIN SEK CHIAN NEE [DIR/CEO]	78,450	767,010	21.605
05 Jul 2022 - 05 Jul 2022	SUNREIT	EMPLOYEES PROVIDENT FUND BOARD [SSH]	150	521,984	15.24						
01 Jul 2022 - 01 Jul 2022	SUNREIT	EMPLOYEES PROVIDENT FUND BOARD [SSH]	200	521,834	15.24	05 Jul 2022 - 06 Jul 2022	UMCCA	DATO' SRI TEE LIP SIN [DIR/CEO]	122	48,636	23.186
30 Jun 2022 - 30 Jun 2022	SUNWAY	EMPLOYEES PROVIDENT FUND BOARD [SSH]	-376	407,906	8.34	05 Jul 2022 - 06 Jul 2022	UMCCA	MR TEE CHENG HUA [DIR/CEO]	122	42,873	20.439
05 Jul 2022 - 07 Jul 2022	SWIFT	MR LOO HOOI KEAT [SSH]	80	341,802	38.496	30 Jun 2022 - 01 Jul 2022	UMCCA	DATO' SRI TEE LIP SIN [DIR/CEO]	24	48,513	23.127
05 Jul 2022 - 07 Jul 2022	SWIFT	MR LOO HOOI KEAT [DIR/CEO]	80	341,802	38.496	30 Jun 2022 - 01 Jul 2022	UMCCA	MR TEE CHENG HUA [DIR/CEO]	24	42,751	20.38
05 Jul 2022 - 07 Jul 2022			200		0.169	04 Jul 2022 - 04 Jul 2022	UTDPLT	EMPLOYEES PROVIDENT FUND BOARD [SSH]	0.9	38,259	9.224
	SWIFT	SWIFT HAULAGE BERHAD [SSH]		1,500		30 Jun 2022 - 30 Jun 2022	UTDPLT	EMPLOYEES PROVIDENT FUND BOARD [SSH]	500	38,257	9.223
30 Jun 2022 - 01 Jul 2022	SWIFT	MR LOO HOOI KEAT [SSH]	80	341,722	38.456	05 Jul 2022 - 05 Jul 2022	VERSATL	MR LOH TECK WAH [DIR/CEO]	37	2,937	1.049
30 Jun 2022 - 01 Jul 2022	SWIFT	MR LOO HOOI KEAT [DIR/CEO]	80	341,722	38.456	06 Jul 2022 - 06 Jul 2022	WIDAD	TAN SRI MUHAMMAD IKMAL OPAT BIN ABDULLAH [SSH]	9,500	1,396,824	50.747
04 Jul 2022 - 04 Jul 2022	TAANN	DATUK AMAR ABDUL HAMED BIN HAJI SEPAWI [SSH]	40	149,902	34.033	04 Jul 2022 - 05 Jul 2022	WIDAD	TAN SRI MUHAMMAD IKMAL OPAT BIN ABDULLAH [SSH]	-6,700	1,387,324	50.402
04 Jul 2022 - 04 Jul 2022	TAANN	DATUK AMAR ABDUL HAMED BIN HAJI SEPAWI [DIR/CEO]	40	149,902	34.033	01 Jul 2022 - 01 Jul 2022	WIDAD	TAN SRI MUHAMMAD IKMAL OPAT BIN ABDULLAH [SSH]	-9,900	1,394,024	50.645
01 Jul 2022 - 01 Jul 2022	TAANN	DATUK AMAR ABDUL HAMED BIN HAJI SEPAWI [SSH]	40	149,862	34.024		WIDAD				44.657
01 Jul 2022 - 01 Jul 2022	TAANN	DATUK AMAR ABDUL HAMED BIN HAJI SEPAWI [DIR/CEO]	40	149,862	34.024	01 Jul 2022 - 01 Jul 2022		WIDAD BUSINESS GROUP SDN. BHD. [SSH]	-7,000	1,229,177	
05 Jul 2022 - 05 Jul 2022	TAKAFUL	EMPLOYEES PROVIDENT FUND BOARD [SSH]	60	94,785	11.32	05 Jul 2022 - 05 Jul 2022	WPRTS	EMPLOYEES PROVIDENT FUND BOARD [SSH]	5	266,995	7.83
04 Jul 2022 - 04 Jul 2022	TAKAFUL	EMPLOYEES PROVIDENT FUND BOARD [SSH]	135	94,725	11.313	04 Jul 2022 - 04 Jul 2022	WPRTS	EMPLOYEES PROVIDENT FUND BOARD [SSH]	400	266,990	7.83
01 Jul 2022 - 01 Jul 2022	TAKAFUL	EMPLOYEES PROVIDENT FUND BOARD [SSH]	500	94,590	11.297	01 Jul 2022 - 01 Jul 2022	WPRTS	EMPLOYEES PROVIDENT FUND BOARD [SSH]	774	266,590	7.818
						30 Jun 2022 - 30 Jun 2022	WPRTS	EMPLOYEES PROVIDENT FUND BOARD [SSH]	0.1	265,816	7.795
29 Jun 2022 - 29 Jun 2022	TAKAFUL	EMPLOYEES PROVIDENT FUND BOARD [SSH]	57	94,090	11.237	29 Jun 2022 - 29 Jun 2022	WPRTS	EMPLOYEES PROVIDENT FUND BOARD [SSH]	1,000	265,805	7.795
04 Jul 2022 - 04 Jul 2022	TAMBUN	MR TEH KIAK SENG [DIR/CEO]	2,100	211,208	48.08	06 Jul 2022 - 06 Jul 2022	wтк	MR WONG KIE CHIE [SSH]	540	163,369	34.875
07 Jul 2022 - 07 Jul 2022	TIMECOM	KUMPULAN WANG PERSARAAN (DIPERBADANKAN) ("KWAP") [SSH]	500	96,531	5.288	04 Jul 2022 - 05 Jul 2022	WTK	MR WONG KIE CHIE [SSH]	750	162,829	34.76
05 Jul 2022 - 05 Jul 2022	TIMECOM	EMPLOYEES PROVIDENT FUND BOARD [SSH]	-586	198,249	10.859	30 Jun 2022 - 01 Jul 2022	wтк	MR WONG KIE CHIE [SSH]	2,094	162,079	34.6
06 Jul 2022 - 06 Jul 2022	TIMECOM	KUMPULAN WANG PERSARAAN (DIPERBADANKAN) ("KWAP") [SSH]	814	96,031	5.261	05 Jul 2022 - 05 Jul 2022	XL	MR NG MIN LIN [DIR/CEO]	4,351	37,816	17.363
04 Jul 2022 - 04 Jul 2022	TIMECOM	EMPLOYEES PROVIDENT FUND BOARD [SSH]	-1,012	198,834	10.891	05 Jul 2022 - 05 Jul 2022	XL	MR NG MIN LIN [SSH]	4,351	37,816	17.363
05 Jul 2022 - 05 Jul 2022	TIMECOM	KUMPULAN WANG PERSARAAN (DIPERBADANKAN) ("KWAP")	395	95,217	5.216	13 Jun 2022 - 13 Jun 2022	YINSON	KUMPULAN WANG PERSARAAN (DIPERBADANKAN) [SSH]	28,716	191,639	9.14
		[SSH]		50,217	0.210	28 Jun 2022 - 30 Jun 2022	YINSON	KUMPULAN WANG PERSARAAN (DIPERBADANKAN) [SSH]	-20	218,644	7.455
01 Jul 2022 - 01 Jul 2022	TIMECOM	EMPLOYEES PROVIDENT FUND BOARD [SSH]	-180	199,846	10.947	07 Jul 2022 - 07 Jul 2022	ZECON	DATUK HAJI ZAINAL ABIDIN BIN HAJI AHMAD [DIR/CEO]	15	63,514	43.089
04 Jul 2022 - 04 Jul 2022	TIMECOM	KUMPULAN WANG PERSARAAN (DIPERBADANKAN) ("KWAP")	952	94,823	5.194	07 Jul 2022 - 07 Jul 2022	ZECON	DATUK HAJI ZAINAL ABIDIN BIN HAJI AHMAD [SSH]	15	63,514	43.089
		[SSH]				29 Jun 2022 - 29 Jun 2022	ZENTECH	CN ASIA CORPORATION BHD. [SSH]	108,607	108,607	17.465
30 Jun 2022 - 30 Jun 2022	TIMECOM	EMPLOYEES PROVIDENT FUND BOARD [SSH]	-268	200,026	10.957						
01 Jul 2022 - 01 Jul 2022	TIMECOM	KUMPULAN WANG PERSARAAN (DIPERBADANKAN) ("KWAP")	151	93,870	5.142						
		[SSH]									

Disclaimer: The Information in Insider Activity is extracted from <u>www.shareinvestor.com/fundamental/insider_trades</u>. The information on this page is provided as a service to readers. It does not constitute financial advice and/or any investment recommendations. We assume no liability for damages resulting from or arising out of the use of such information. Whilst every effort is made to ensure accuracy, the information presented is not the official record of shareholder filings. Readers are advised to read the original filings on the Bursa Malaysia website at www.bursamalaysia.com



Stock Markets Data At Your Fingertips

Powerful browser-based market analytics platform. Access from anywhere

click here to start your 9 Day free trial

INVESTOR RELATIONS





KEJURUTERAAN ASASTERA BERHAD



On behalf of the Board of Kejuruteraan Asastera Berhad **(KAB)**, Mercury Securities wishes to announce that the Board had on 13 July 2022 fixed the issue price for the placement of 10,000,000 Placement Shares, being the fifth tranche of the Private Placement, at RM0.3750 per Placement Share.

The Issue Price represents a discount of 5.11% to the 5-day Volume-Weighted Average Price of the Shares up to and including 12 July 2022 of RM0.3952, being the last market day immediately preceding the Price-fixing Date.

INVESTOR RELATIONS



PENTAMASTER CORPORATION BERHAD

The Board of Directors of Pentamaster

Corporation Berhad (**PENTA**) is pleased to announce that its whollyowned subsidiary, Pentamaster InnoTeq Sdn. Bhd. ("PISB") had on 7 July 2022 formalized the investment of up to USD1,000,000 equivalent to approximately RM4,428,000.00 over the period of four years in Wisdom Capital Limited Partnership, a Taiwan-based Global DeepTech-Semiconductor Fund in Taiwan and across the world.

The Company was notified of the Proposed Investment clearance from the relevant authorities in Taiwan and the Partnership for the remittance of the 1st tranche of investment of USD254,000 only on 7 July 2022.



ECOMATE HOLDINGS BERHAD

On behalf of the board of directors of Ecomate Holdings Berhad **(ECOMATE)**, M

& A Securities Sdn Bhd is pleased to announce that Bursa Malaysia Securities Berhad had vide its letter dated 13 July 2022 approved the Company's application for the exemption from moratorium imposed on the Ecomate shares held by the specified shareholders of Ecomate pursuant to Rule 3.19(1B) of the ACE Market Listing Requirements of Bursa Securities.

Upcoming	18th July 2022	ECOSCIENCE INTERNATIONAL BERHAD (ACE MARKET)
I PO	26th July 2022	UMEDIC GROUP BERHAD (ACE MARKET)
	5th Aug 2022	UNIQUE FIRE HOLDINGS BERHAD (ACE MARKET)

Disclaimer: The information in the Investor Relations page is extracted from individual companies' announcements in www.bursamalaysia.com. The information on this page is provided as a service to readers. We assume no liability for damages resulting from or arising out of the use of such information. Whilst every effort is made to ensure accuracy, the information presented has been simplified for your reading pleasure. Readers are advised to read the original and complete filings on the Bursa Malaysia website at <a href="https://www.bursamalaysia.com/market_information/announcements/company_announcements/comp

CAREER WITH US

FRIDAY JUL 15, 2022 Invest | 42

ShareInvestor is a technology based company with a focus on Internet media and we have operations in Malaysia, Singapore and Thailand.

We are the market leader in providing a combination of market data, analysis and news on various platforms to traders and investors.

Our websites include <u>www.shareinvestor.com</u> and <u>www.bursastation.com</u>. More information about our products and services can be found at <u>www.shareinvestorholdings.com</u>

We're looking for Drupal Developers who will be in charge of front-end development and back-end/module development. This role requires expertise in PHP, HTML, CSS, JS, and an eye for design aesthetics. The candidates should be familiar and have a passion working with content management systems.

Interested candidates are encouraged to apply with full resume, present and expected salary and a recent photograph.

Please send these to <u>hr.my@shareinvestor.com</u> for processing. ShareInvestor regrets that only shortlisted candidates shall be notified.

Drupal Developers (2 vacancies)

Job Responsibilities:

- Active participation in all UI / UX decisions
- Contribute actively to the continuous development and maintenance of development projects
- Enhance Drupal development quality
- Provide solutions to issues and suggestions for improvements.
- Designing and implementing new features to the system
- Ensuring optimal performance

Required Skills:

- At least 3 years of Drupal Theming and Front-End Development experience
- Proficient in PHP, HTML5/XHTML, CSS, Javascript, jQuery, AJAX, XML, Json
- Good Diploma/Degree in Computer Science/Computer Engineering.
- Experience working with Drupal's main modules, such as CTools, Views, Rules, Webform, and so on
- Ability to create custom Drupal modules
- Strong troubleshooting skills to fix bugs

Benefits:

- Career & growth opportunities
- Interesting projects
- Medical Insurance
- Incentives



CAREER WITH US

ShareInvestor is a technology based company with a focus on Internet media and we have operations in Malaysia, Singapore and Thailand.

We are the market leader in providing a combination of market data, analysis and news on various platforms to traders and investors.

Our websites include <u>www.shareinvestor.com</u> and <u>www.bursastation.com</u>. More information about our products and services can be found at <u>www.shareinvestorholdings.com</u>

We are looking for Developers to join our team, in a challenging, yet fun and fulfilling environment. The successful applicants will leverage on the latest Internet technologies to help create financial applications and platforms for investors, listed companies and financial institutions. Fresh graduates are welcome to apply.

Interested candidates are encouraged to apply with full resume, present and expected salary and a recent photograph.

Please send these to <u>hr.my@shareinvestor.com</u> for processing. ShareInvestor regrets that only shortlisted candidates shall be notified.

Ruby on Rails Developer (1 vacancy)

Responsibilities:

- Develop quality web-based software modules on schedule with a focus on Ruby and Ruby on Rails applications.
- Explore and utilize the latest web-based technologies.
- Document design specifications, logic concepts and module description.
- Maintain and enhance existing web-based applications.

Requirements:

- Experience in web-based programming/scripting is essential. Candidate must be able to explain clearly technical aspects of his/her past experiences and projects.
- Passion for programming and desire to learn new languages like Go.
- Good Diploma/Degree in Computer Science/Computer Engineering.
- Able to work well in a team and be able to follow documentation and coding standards.
- Knowledge in any of the following would be an added advantage
 - Ruby and Ruby on Rails Framework
 - Javascript and jQuery library
- Go
- Perl

Responsibilities:

- Deliver quality software modules on schedule.
- Document design specifications, conceptions, module description.
- Maintain and enhance existing applications.

Requirements:

- Passion for programming and desire to learn.
- Good Diploma/Degree in Computer Science/Computer Engineering.
- Skills in C++ is essential.
- Experience with Visual Studio, networking stack and Golang would be an advantage.
- Proactive, resourceful and self-motivated with strong analytical skills.
- Good interpersonal, written and communication skills.
- Able to work with little supervision.

Application Developer (C++/STL) (1 vacancy)