# Invest

A free weekly e-Publication by SHAREINVESTOR.com





- O2 BNM MAINTAINS OPR AT 1.75%
- 04 LEADERBOARD
- 06 BEHIND THE ACTION
- **U8** FROM THE OBSERVER
- 09 CAREERS AT SHAREINVESTOR
- 10 SHARIAH HOT STOCKS
- 11 SHARIAH MOMENTUM UP STOCKS
- 12 нот этоскя
- 13 UPTRENDING STOCKS

- 14 GROWTH STOCKS
- 15 DIVIDEND STOCKS
- 16 LONG COMPANIES
- 17 INSIDER ACTIVITY
- 21 INVESTOR RELATIONS
- 22 REGIONAL MARKETS

AUREO
GALLERY

JUSANIBANK

GOLD ART

your alternative investment asset

PLAY

Explore Your Options →

Invest with Knowledge

#### **Corporate**

Managing Director (Malaysia) | Edward Stanislaus & Publisher edward@shareinvestor.com

#### **Sales & Marketing**

Director

| Elizabeth Tan

elizabeth.tan@shareinvestor.com

Online IR

Manager

| Letticia Wong letticia.wong@shareinvestor.com

**Advertising & Sponsorship Sales** 

Manager

| Sharon Lee sharon.lee@shareinvestor.com

#### Market Data Analytics: (marketdata.my@shareinvestor.com)

**Account Manager** 

| Heidee Ahmad

heidee.ahmad@shareinvestor.com | Foo Yong Jui

Assistant Manager

yongjui.foo@shareinvestor.com | Watie Nordin

Coordinator

**Market Data Analytics & Editorial** 

Data Analyst Market Data & Media Coordinator | Evelyn Yong | Silas Emmanuel Joseph silas.joseph@shareinvestor.com

#### **Marketing Communications**

Marcomm Manager

| Danny Ng

#### **Creative & Design**

Manager Asst. Manager Web Developer | Andric See | Ivy Yap | Nurul Atiqah | Aiman Jasmin

| Izwan Rusli | Hamed Bohloul

### **IT Apps**

Project Manager Sr. Software Engineer Software Engineer

| Amir Yusoff | Mohd. Qasem | Lian Kok Keong

### Finance, Admin & HR

Manager **Accounts Executive** 

| Shireen Goh | Jessie Ho

# **Shareinvestor Holdings**

Chairman **Group CEO Group COO Group CFO** 

| Patrick Daniel | Christopher Lee | Lim Dau Hee | Teo Siew May



GIVE A MAN A FISH AND YOU FEED HIM FOR A DAY; TEACH A MAN TO FISH AND YOU FEED HIM FOR A LIFETIME

SI Portal.com Sdn Bhd (200001023956) (526564-M)

Unit No. DF2-07-03A. Level 7, Persoft Tower, 6B Persiaran Tropicana, 47410 Petaling Jaya, Selangor Darul Ehsan.

Hotline : 603 7803 1791 Mobile : 011 6343 8939 : 603 7803 1792

Website: www.ShareInvestor.com.my www.ShareInvestorHoldings.com www.Facebook.com/ShareInvestorMalaysia

**ADVERTISEMENT ENQUIRY** 

# **BNM** maintains OPR at 1.75%

ccording to Bank Negara Malaysia (BNM), it has kept the overnight policy rate (OPR) unchanged at 1.75%, following the Monetary Policy Committee (MPC) meeting today, as it noted the strengthening in the global economy supported by improvements in manufacturing and services activity. However, the pace of recovery varies across countries, pointing out that economies making better progress in their vaccination programmes have been able to ease containment measures, enabling a swift recovery in domestic activity. Financial conditions remain supportive of growth. Overall, the balance of risks to the growth outlook remains tilted to the downside, due mainly to uncertainty over the path of the pandemic as well as potential risks of heightened financial market volatility. For Malaysia, the better-than-expected economic activity in the first quarter of 2021 continued into April, as reflected by the latest indicators, particularly exports, retail spending and labour market conditions. The re-imposition of nationwide containment measures, however, will dampen growth momentum, with the degree of economic impact highly dependent on the stringency and duration of containment measures. Despite that, continued allowances for essential economic sectors to operate, albeit at a reduced capacity, and higher adaptability to remote work, automation and digitalisation will partly mitigate the impact of restrictions. The various policy support packages will alleviate some of the financial burdens of households and businesses. Favourable external demand conditions will continue to provide a lift to growth. Going forward, the gradual relaxation of containment measures, alongside the rapid progress of the domestic vaccination programme and continued strength in external demand will provide support for the growth recovery into 2022. The growth outlook, however, remains subject to significant downside risks, due mainly to factors that could lead to a delay in the easing of containment measures or imposition of tighter containment measures, and a weaker-than-expected global growth recovery. The materialisation of these risks could undermine the growth recovery. As it had expected, headline inflation had spiked recently due to the low base effect of fuel prices in the second quarter of last year, although the spike is transitory with headline inflation to moderate in the near term as the base effect dissipates. Headline inflation is projected to average closer to the lower bound of the forecast range for 2021, while underlying inflation is expected to remain subdued, averaging between 0.5% and 1.5% for the year, amid continued spare capacity in the economy, although the outlook is subject to global commodity price developments. The MPC considers the stance of monetary policy to be appropriate and accommodative. In addition, fiscal and financial measures will continue to cushion the economic impact on businesses and households and provide support to economic activity. Given the uncertainties surrounding the pandemic, the stance of monetary policy will continue to be determined by new data and information and their implications on the overall outlook for inflation and domestic growth. The bank remains committed to utilise its policy levers as appropriate to foster enabling conditions for a sustainable economic recovery.

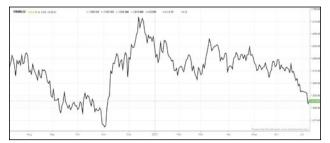
## 2021 GDP growth at 5-6% for Malaysia -**Kenanga Investment Bank**

According to Kenanga Investment Bank head of

economic research Wan Suhaimie Wan Mohd Saidie, the bank has settled on a 5-6% gross domestic product (GDP) expansion projection for 2021, taking into account the economy's recent performance and the Covid-19 situation. The forecast is predicated on an improvement in private consumption from second-half 2021 (H2'21) onwards. The bank anticipated private consumption to grow by 6.7% year-on-year (y-o-y) in the second half compared with 5% y-o-y in the first half of the year. At Kenanga's Q3 2021 Market Outlook virtual briefing, he said that it is a story of two halves. Initially, they were looking at a higher first half but now they are looking at a higher second half because of the recovery and the intensity of Covid-19's rise. Previously, they had projected 3.9% growth for 2021 then revised the forecast up to 6.5% before bringing it down to the current 5-6%. The forecast of 5-6% growth is still below the government's unrevised expectation of 6-7.5%. Should the country reach phase two of the recovery, between August and September, hopefully this will reduce the number of cases and the government will gradually reopen the economy. For now it is still 50-50, giving credit to the government but there is a possibility that they might revise that 5-6% growth. With regard to services, the sector is still underperforming with an anticipated growth of 5% equivalent to a 2.9% contribution to GDP growth of 5-6%, although it will be far higher than the 5.5% decline registered in the previous year. However, this is still below the three-year average of more than 6% experienced pre-Covid. We still underperform but hopefully this will gradually change once the economy reopens with the restart of travel and tourism, which will take another six to 12 months. Meanwhile the manufacturing sector has been a saviour of the Malaysian economy and it is projected to grow by almost 8% this year, contributing 1.8% to GDP growth, primarily due to the high export demand for electric & electronics goods, commodities and rubber products, particularly gloves. As for second quarter GDP, he projected a growth figure of about 11% or in the lower teens. However, this will translate into negative quarter-on-quarter growth, signifying a technical recession. The growth projection of 5-6% translates into a W-shaped recovery, underpinned by broad-based improvements across components and sectors, lifted by various policy measures, stronger external demand and wider vaccine rollout. However, there may be a need to revise downwards, should the government extend the MCO after July 16.

# **Eye On The Markets**

This week, on Thursday (8July), the Ringgit was 4.1815 against the USD from 4.1565 on Monday (5July). Meanwhile, the Ringgit was 3.0928 to the Sing Dollar on Thursday (8July). On Monday (5July), the FBM KLCI opened at 1534.04. As at Friday (9July) 10:00am, the FBM KLCI is down 19.83 points for the week at 1514.21. Over in US, the overnight Dow Jones Industrial Average closed down 259.86 points (-0.75%) to 34,421.93 whilst the NASDAQ shed 105.3 points (-0.72%) to 14,559.80.



KLCI 1 Year Chart







1 Jul - 30 Sept 2021

To the Moon with CME Micro E-mini

US Indices & Precious Metals

Just USD2



\*USD2 refers to commission rate. T&C apply.





Brought to You by Phillip Futures Sdn Bhd (362533-U)

# For more information, please visit https://bit.ly/to-the-moon-promo

Kota Damansara 03-92122820 phillipfutures@poems.com.my

Malacca 06-2250018 pfmk@poems.com.my Johor Bahru 07-5572188 pfjb@poems.com.my

Penang 04-2020038 pfpg@poems.com.my Kuching 082-247633 pfkc@poems.com.my

**Sibu** 084-377933 pfsibu@poems.com.my



Phillip Futures Sdn Bhd



Phillip Futures



Phillip Futures Sdn Bhd



phillipfuturesmalaysia

Risk Disclaimer: This advertisement is for general information only and does not constitute a recommendation, offer or solicitation to buy or sell any investment product. It does not have regard to your specific investment objectives, financial situation or particular needs. Investments are subject to investment risks. The risk of loss in Futures trading can be substantial and you could lose in excess of your initial funds. You may wish to seek advice from a registered representative, pursuant to a separate engagement, and to read the governing Terms and Conditions and the Risk Disclosure Statement carefully before making a decision whether or not to invest in such products. The Securities Commission Malaysia has not reviewed this marketing/promotional material and takes no responsibilities for the contents of this marketing/promotional material and expressly disclaims all liability, however arising from this marketing/promotional material.

# Leaderboard

#### www.shareinvestor.com - market data at your fingertips



#### ShareInvestor WebPro (www.shareinvestor.com/my)

mouse over Ranking > select Top Active > all Shariah stocks are denoted with an [S] > mouse over Column Layout > select Edit Customs > select Name > select Volume > select Last Done Price > Mouse Over Column Layout > select Custom

- mouse over Ranking > select Top Turnover > all Shariah stocks are denoted with an [S] > mouse over Column Layout > select Edit Customs > select Name > select Last Done Price > select Value > Mouse Over Column Layout > select Custom
   mouse over Ranking > select Top Gainers (Over 5 Trading Days) > mouse over Column Layout > select Edit Customs > select Name
- > select Last Done Price > select 5 Days Change > select 5 Days % Change > Mouse Over Column Layout > select Custom
  4. mouse over Ranking > select Top Losers (Over 5 Trading Days)
  5. mouse over Ranking > select Top % Gainers (Over 5 Trading Days)
  6. mouse over Ranking > select Top % Losers (Over 5 Trading Days)

#### **Shariah Top Actives**

Name	Price (RM)	Volume
SERBADK [S]	0.440	3,700,221
ASB [S]	0.170	1,211,252
PELIKAN [S]	0.385	1,199,949
DNEX [S]	0.665	1,061,330
MTRONIC [S]	0.045	1,059,862
PPG [S]	0.380	1,021,775
NEXGRAM [S]	0.020	905,298
SEDANIA [S]	0.840	863,036
QES [S]	0.835	679,320
PASUKGB [S]	0.300	673.953

#### **Shariah Top Turnover**

Price (RM)	Value (RM)
0.440	170,458,256
3.720	147,003,069
4.340	94,657,554
3.370	81,249,292
0.840	78,685,327
0.665	72,351,928
1.400	65,893,319
0.835	58,010,373
7.990	53,426,248
3.060	52,916,464
	0.440 3.720 4.340 3.370 0.840 0.665 1.400 0.835 7.990

#### **Top Gainers**

5 Trading days as at Yesterday)

(over 5 Trading days as at resterday)				
Name	Price (RM)	Change (RM)		
GENETEC	17.00	+6.980		
HIGHTEC	4.34	+1.980		
WIDETEC	4.20	+1.360		
Y&G	1.65	+0.800		
KOBAY	3.37	+0.550		
SKBSHUT	1.70	+0.480		
AEONCR	12.18	+0.360		
UNISEM	7.67	+0.360		
MSNIAGA	1.81	+0.350		
MPI	39.80	+0.340		

#### **Top % Gainers**

Name	Price (RM)	Change (%)
Y&G	1.650	+94.12
HIGHTEC	4.340	+83.90
GENETEC	17.000	+69.66
FSBM	0.235	+62.07
WIDETEC	4.200	+47.89
ANCOMLB	0.315	+46.51
SKBSHUT	1.700	+39.34
ASDION	0.715	+38.83
PINEAPP	1.230	+36.67
STELLA	1.160	+34.88

#### Top Losers

(over 5 Trading days as at Yesterday)					
Name	Price (RM)	Change (RM)			
HEIM	22.50	-0.76			
KLK	19.68	-0.62			
CARLSBG	21.50	-0.58			
DLADY	33.42	-0.54			
TOPGLOV	3.72	-0.35			
HENGYUAN	4.51	-0.34			
GENP	7.00	-0.33			
тм	5.83	-0.31			
NESTLE	133.00	-0.30			
HLIND	8.89	-0.29			

# **Top % Losers**

(over 5 Trading days as at Yesterday)					
Name	Price (RM)	Change (%)			
DAYA	0.010	-33.33			
NEXGRAM	0.020	-33.33			
PWORTH	0.010	-33.33			
EDUSPEC	0.015	-25.00			
APPASIA	0.165	-19.51			
EAH	0.025	-16.67			
IMPIANA	0.050	-16.67			
TALAMT	0.025	-16.67			
GLBHD	0.400	-15.79			
SHCHAN	0.480	-15.79			

Disclaimer: The information on this page is provided as a service to readers. It does not constitute financial advice and/or any investment recommendations. Past performance is not indicative of future results. We assume no liability for damages resulting from or arising out of the use of such information. It would be best if you did your own research to make your personal investment decisions wisely or consult a licenced investment advisor.





# CHA

C<sup>2</sup> Chart is WebPro's new feature-packed technical analysis tool for the modern stock investor





# Over 100 Indicators

Select your preferred indicators to best suit your technical strategies



# **Drawing Tools**

Multiple drawing tools to easily identify chart patterns



# **Events Indicators**

Key events can be pinned onto your charts for a better overview



# **Compare Tool**

Conveniently compare multiple stock prices at the same time



# **Historical Data**

Extract price data from over 30 years



# **Over 10 Chart Styles**

Various charts to suit your preferred style



# No App Needed

Access your charts from any computer or mobile



# Easy Zoom

Intuitive zooming function on charts





**BursaStation Professional** is a state-of-the-art Stock Market Tracker / Share Market Tracker cum Charting Software (Charting Tool) that places in your hands the power to make better investment decisions.

BursaStation is designed with you, the user, in mind, as a user-friendly yet full of powerful features that will appeal to investors/traders who need instant access to fundamental, technical, and trading data, via the Internet, anywhere, anytime.









Intraday Charts



Portfolio Management



**World Indices** 



Bursa news



Financial; Results



Stock Alerts



Dynamic Data Exchange



Pankaj C Kumar

# EMCO & Political Impasse - A Potential Growth Dampener

#### **Markets**

The June 2021 minutes of the US Federal Open Market Committee (FOMC) highlighted that the Federal Reserve (Fed) is nowhere near communicating a timeframe as to when it expects to start the tapering of its asset purchase program, mainly due to the high level of uncertainty of the economic data points. Nevertheless, there is also a view among some members that they do expect certain conditions for the Fed to begin to reduce its asset purchase program to be met much earlier than previously thought. This sent bond prices higher and both the benchmark 10-year and the 30-year yields dropped to the level last seen in February this year. Malaysia meanwhile, as widely expected, left the key benchmark Overnight Policy Rate (OPR) unchanged at 1.75%.

The Klang Valley, which is the heart of the nation's economic output and activities, now faces challenging growth prospects with the imposition of Enhanced Movement Control Order (EMCO), covering most parts of the state of Selangor and some localities within Kuala Lumpur. The EMCO, which started on July 3, is expected to last for a period of two weeks, and up to July 16. With only essential services or manufacturing activities allowed to be in operation, the disruptive nature of the EMCO period could derail Malaysia's economic recovery momentum going into the 3Q period of 2021.

Meanwhile, Malaysia has been downgraded to Tier-3 in this year's US State Department's Trafficking in Persons report. In response, the government is expected to look into issues that were highlighted in the report, which among others include recruitment fees charged, forced and child labour issues, and agreement with home countries of the migrant workers.

As the nation is grappling with sustained pressure from the spread of Covid-19, the political landscape took a turn for the worse. Despite new appointments of a Deputy Prime Minister and a Senior Minister from UMNO, the party announced yesterday that it is withdrawing its support for the Perikatan Nasional government with immediate effect.

# Economy

The JP Morgan Global Composite Output Index moderated marginally to 56.6 in June 2021, down from the 181-month high of 58.5 in the preceding month. Similarly, the JPMorgan Global Manufacturing PMI fell marginally to 55.5 in June, down from May's 11-year high of 56.0. The US June 2021 jobs

report came in surprisingly strong with nonfarm payrolls hitting 850k, well above the forecast of 711k. However, the unemployment rate ticked up to 5.9% against a forecast of a drop to 5.6%. Meanwhile, the US Institute for Supply Management (ISM) said its Purchasing Managers' Index (PMI) for the manufacturing and the non-manufacturing sector dipped to 60.6 and 60.1 in June from 61.2 and 64.0 in the preceding month respectively. Other economic data showed that the US trade deficit widened to US\$71.2bil in May as the pace of growth in exports of goods and services of 0.6% lagged imports, which expanded by 1.3%. Meanwhile, the Final IHS Markit's Eurozone Composite PMI Output Index for June hit a 15-year high at 59.5 from May's reading of 57.1.

Malaysia also moved ahead in terms of its journey towards being a 5G nation with the award of an RM11bil contract to Ericson (Malaysia) Sdn. Bhd., which will design and build the network. Ericson is also expected to undertake financing related to the infrastructure while Digital Nasional Bhd (DNB), the asset owner, will securitize its future cashflow from its wholesale business to repay the vendor financing expenditures and operating expenditure. In economic news, income from e-commerce transactions surged 30% to RM254.6bil in the 1Q of 2021 as compared with RM195.9bil a year ago.

Two other statistical data were released this week. The first was from Bank Negara Malaysia which showed that our international reserves as at June 30, 2021, stood at US\$111.1bil or RM461.6bil. This was US\$0.1bil higher than the preceding fortnight total of US\$111bil. The second was Malaysia's labour market statistics from the Department of Statistics. The data showed that Malaysia's unemployment rate improved to 4.5% in May 2021 against 4.6% in the preceding month.

# Corporate

Green Packet, which had announced an earlier plan to call for a rights issue exercise to raise as much as RM328.4mil has now decided to call off the exercise, and instead the company will undertake a private placement to raise between RM30.5mil and RM49mil. In land deals, NPC Resources accepted a non-binding offer from IOI Corporation for the former to acquire two pieces of plantation landbank measuring 11,435.5 acres for RM281.2mil. TSH Resources (TSH) too was involved in land disposal as it sold 7,432 acres of two oil palm estates for RM228mil and a palm oil mill for RM20mil, located in the District of Kinabatangan, Sabah, to Sharikat Keratong SB in cash. TSH is expected

to realize a gain on investment amounting to RM104.3mil from the sale of the plantation assets. In other land deals, UEM Sunrise sold 431.1 acres of landbank located in Mersing for RM45.1mil to a subsidiary 70% owned by Lagenda Properties while Media Prima bought back its Bangsar Headquarters from Permodalan Nasional Bhd for RM156.4mil or RM1,030psf, having sold the same to the seller for RM118.7mil three years ago.

AirAsia Group (AA) announced the acquisition of the Indonesian ride-hailing Gojek's Thailand business via a share-swap deal that values the transaction at US\$50mil. In return, Gojek will take a 4.76% stake in AirAsia SuperApp, valuing the start-up at US\$1.05bil post-money. In another corporate deal this week, Pelikan International Corporation announced plans to dispose of its logistics centre located in Germany for a cash consideration of €81mil or RM399.3mil and realizing a gain of RM184,8mil from the sale or RM0.30 per share.

### **Equity**

Global equity markets closed mix to lower the past week with markets that closed higher experiencing gains of between 0.5% and 1.4% while markets that fell were lower by between 0.4% and 5.8%. Shares on Bursa Malaysia too remained under pressure on the rising number of Covid-19 cases and deaths as well as the political uncertainty brought about by UMNO's withdrawal of its support of the government. The KLCI fell by 25.52 pts week-on-week to close 1,508.71 pts on Thursday. For the period between July 1st and July 8th, local retailers maintained their net buying interest in the market with an inflow of RM230.6mil while local institutions too turned net buyers with a total inflow of RM33.2mil. This left foreigners again as net sellers with an outflow of RM263.8mil.

### **Eye On Week Ahead**

On Tuesday, all eyes will be on US headline and core inflation reading for June with expectations of 0.7% and 0.6% m-o-m increase respectively, followed by Producer Price Index the next day, where the market is looking at a 0.8% jump on a month to month basis. Locally, Malaysia will release data in relation to Wholesale and Retail Trade on Monday while Industrial Production Index (IPI) and Manufacturing statistics too be out on the same day. On Wednesday, the monthly rubber statistics for May will also be released.







Devanesan Evanson Chief Executive Officer, Minority Shareholders Watch Group

# Employees should be prioritised in ESOS exercises

Employee share option scheme (ESOS) is a tool to incentivise, motivate and reward employees through the creation of a sense of belonging and ownership in the company they work in. ESOS is often granted to eligible employees to allow them to subscribe for company's new shares at a pre-determined exercise price. The shares which are not exercised will lapse at the end of the exercise period. The strongest rationale for granting ESOS to employees is to align their interest with that of shareholders; both like to see the company performs better. The better performance will then translate into an increase in share price and, hopefully, better dividend payout. Such better performance will encourage employees to tag along with the increased valuation of the company. On the Company's side of the equation, ESOS allows the company to reduce the cash outflow that would have resulted from paying high salaries and/or high bonuses.

#### **KNM's ESOS**

The KNM Group Berhad had awarded substantial ESOS shares to an executive director and to persons connected to that director. In a reply to MSWG queries, KNM stated that, of the ESOS option allocated on 27 March 2019 (194.34 million shares at exercise price of 11 sen per share), 73.6% or 143 million were granted to Madam Gan Siew Liat and to persons connected to her. Madam Gan was the executive vice chairman of KNM before she resigned from the company with effect from 26 June 2021 "to pursue personal interest". Her resignation was announced on 28 June - a day prior to the KNM's 19th annual general meeting. In contrast to the substantial grant to Madam Gan and persons connected to her, the portion for employees and directors of subsidiaries stood at 23.1% (44.84 million option shares) while the portion for board members was at 3.3% or 6.5 million shares.

Options allocated on 27 March 2019	Option Shares	Percentage (%)
Madam Gan Siew Liat and persons connected to her	143,000,000	73.6
Board Members as at the date of allocation	6,500,000	3.3
Employees and directors of subsidiaries	44,838,000	23.1
	194,338,000	100.00

KNM's ESOS was established in April 2014 with an option size of not exceeding 15% of the issued and paid-up share capital of the Company. Since the establishment of the ESOS, it has granted approximately 342 million share options to eligible employees within the Group (Source: KNM's Annual Report 2020). As of 21 June 2021, Madam Gan had 1.49% direct interest and 8.49% indirect interest in KNM.

#### **ESOS for INEDs**

Some Malaysian PLCs grant ESOS options to non-executive directors including independent directors (INEDs). MSWG does not encourage the granting of ESOS to independent directors, though there are allowed to do so under the listing requirements. A common argument used by PLCs to justify the grant of ESOS to INEDs is that they wish to recognise the independent directors' contribution to the company and/or to enable independent directors to participate in the company's future growth. INEDs are required to be impartial. There is a risk that receiving shares under the ESOS may compromise their independence and/or impartiality or at least create such a perception. A company can always reward outstanding INEDs by increasing their remuneration - it does not necessarily have to be by way of granting ESOS shares. Independent directors should be paid a fee that is commensurate with their roles, responsibilities and according to the skills and experience that they bring to the company.

There is a risk – or perceived risk – that INEDs who also hold shares under the ESOS, may be 'fixated' by share price considerations when making decisions, especially of a financial nature. A typical example of this would be a decision whether, or not, to make an impairment to their assets in the financial statements; impairments lower profits and profits have a correlation to share prices. Paragraph 7.23 (Remuneration of Directors) of Bursa Securities Listing Requirements states that the fees payable to non-executive directors shall be by a fixed sum, and not by a commission on or percentage of profits or turnover. By granting ESOS shares to nonexecutive directors including INEDs, the above provision might be indirectly violated as independent directors might be remunerated based on share price movement which is highly correlated with the financial performance of a company. The intention of paragraph 7.23 is to give them a fixed sum of benefits; an ESOS gives them a varying sum of benefits.

Loyalty of independent directors can be secured in many ways apart from the granting of ESOS shares. The many ways include a competitive remuneration package and a conducive work environment, good governance and good board culture, among others. Likewise, a competitive remuneration package can be used to entice quality independent directors. Another important point in attracting quality directors is the performance, good governance and reputation of the company. Increasingly, more and more potential independent directors are doing a 'due diligence' on the company that they intend to join. Based on the abovementioned reasons, MSWG has always been advising minority shareholders to vote against the resolution of granting ESOS shares to INEDs.

ESOS can be an effective tool for aligning the interest of managers or employees, with those of shareholders, and provides a stronger link between pay and performance. However, granting ESOS to independent directors may contribute to some unintended consequences which may be to the detriment of minority shareholders.

This article appeared in the The Observer, a weekly newsletter published by The Minority Shareholders Watch Group (MSWG) and reproduced here with their permission. Do follow MSWG's Twitter account at @MSWGMalaysia and share your thought on their tweets from time to time.



ShareInvestor is a technology based company with a focus on Internet media and we have operations in Malaysia, Singapore and Thailand. We are the market leader in providing a combination of market data, analysis and news on various platforms to traders and investors.

Our websites include <u>www.shareinvestor.com</u> and <u>www.bursastation.com</u>. More information about our products and services can be found at <u>www.shareinvestorholdings.com</u>

We are looking for Developers to join our team, in a challenging, yet fun and fulfilling environment. The successful applicants will leverage on the latest Internet technologies to help create financial applications and platforms for investors, listed companies and financial institutions. Fresh graduates are welcome to apply.

Interested candidates are encouraged to apply with full resume, present and expected salary and a recent photograph. Please send these to <a href="https://nr.my@shareinvestor.com">hr.my@shareinvestor.com</a> for processing. ShareInvestor regrets that only shortlisted candidates shall be notified.

# Ruby on Rails Developer

# Application Developer (C++/STL)

# PHP Developer

#### Responsibilities:

- Develop quality web-based software modules on schedule with a focus on Ruby and Ruby on Rails applications.
- Explore and utilize the latest web-based technologies.
- Document design specifications, logic concepts and module description.
- · Maintain and enhance existing web-based applications.

#### **Requirements:**

- Experience in web-based programming/scripting is essential. Candidate must be able to explain clearly technical aspects of his/her past experiences and projects.
- Passion for programming and desire to learn new languages like Go.
- Good Diploma/Degree in Computer Science/Computer Engineering.
- Able to work well in a team and be able to follow documentation and coding standards.
- · Knowledge in any of the following would be an added advantage
  - Ruby and Ruby on Rails Framework
  - Javascript and jQuery library
  - Go
  - Perl

# Responsibilities:

- Deliver quality software modules on schedule.
- Document design specifications, conceptions, module description.
- · Maintain and enhance existing applications.

# Requirements:

- Passion for programming and desire to learn.
- Good Diploma/Degree in Computer Science/Computer Engineering.
- Skills in C++ is essential.
- Experience with Visual Studio, networking stack and Golang would be an advantage.
- · Proactive, resourceful and self-motivated with strong analytical skills.
- Good interpersonal, written and communication skills.
- Able to work with little supervision.

### Responsibilities:

- Develop web applications in PHP
- Work with Front-End Developers for integration with visuals.
- Perform R&D work based on new ideas and concepts for future requirements and enhancement.
- Use JSON and REST API's for integration
- Advise and consult on technical queries on web development.
- · Present ideas and concepts internally and be creative to propose and deliver solutions
- Provide support and maintenance for all related projects.
- Be actively involved in internal discussions, brainstorm-sessions, and other meetings.

# Requirements:

- Bachelor's Degree/Diploma in Computer Science; Information Technology or equivalent.
- Minimum 3-5 years of experience working with at least one of the following PHP based frameworks: Drupal, Symfony, WordPress
- Experience with Drupal, AWS & Containerisation (Docker, GitLab, Podman) strongly preferred.
- Proven experience developing custom modules or framework extensions
- Very comfortable integrating with 3rd party APIs
- Strong skills in PHP, MySQL, BootStrap, HTML, CSS, Javascript/Jquery.
- Excellent communication skills to support healthy relationships with teammates and clients
- Good problem solving capabilities
- Able to showcase PHP projects which the candidate has implemented before.
- Familiar with secure coding practices

# **SHARIAH HOT STOCKS**

# Price & Volume Distribution Charts (As at Yesterday)



**Definition** 

Shariah compliant stocks with Technical Analysis showing the closing price Yesterday is higher than previous closing price and 5-days Moving Average Price with Volume Spike



Volume Distribution Chart is a statistical interpretation of the current sentiment on each stock in graphical format. The highest bar categorized as >150k is likely to be traded by institutions or super dealers, while the lowest bar categorized as <15k usually represents retail investors. "Buy Up" refers to more buyers snatching up the lots queued at selling price. "Sell Down" refers to sellers selling their shares to the buying queue







ShareInvestor WebPro > Screener > Market Screener (FA & TA) > select BURSA

- ndamental Analysis Conditions tab >select (i) Revenue Technical Analysis Conditions tab select (ii) Moving Average Below Close (iii) select ADX Trend (iv) select Bullish ADX +DI/-DI (v) select Volume Spike (vi)
- select RSI Overbought
  Prices & Other Conditions tab > select (vii) Is Shariah Compliant
- B.Conditions (Criteria Filters)
- B.Conditions (Criteria Filters)

  Revenue select (more than) type (1) for the past select (1) financial year(s)

  Moving Average Below Close select (MA) type (5) below close price for type (1) days

  ADX Trend ADX type (5) type (1) above type (20) for type (1) days

  Bullish ADX +DI/-DI ADX type (5) type (1): +DI above -DI

  Volume Spike Volume type (1) times greater than type (5) days average

  RSI Overbought RSI type (1) above (99) for (1) days

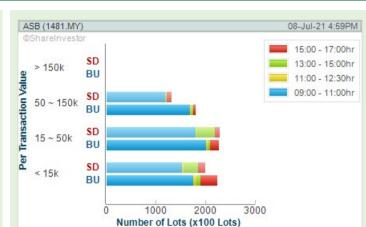
- > click Save Template > Create New Template type (Shariah Hot
- > click Screen Now (may take a few minutes) > Sort By: Select (Vol) Select (Desc)
- > Mouse over stock name > Charts > click Interactive Charts or

Is Shariah Compliant – select Yes

**ADVANCE SYNERGY BERHAD** (1481)

Analysis @



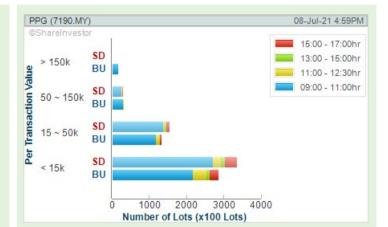




**PELANGI PUBLISHING GROUP BERHAD** (7190)

Analysis @



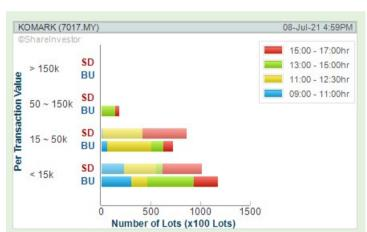




**KOMARKCORP BERHAD** (7017)

Analysis 🙉



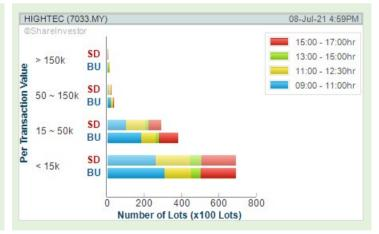




**KUMPULAN** H&L **HIGH-TECH BERHAD** (7033)

Analysis @

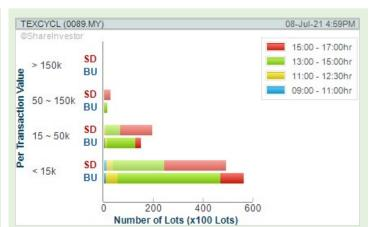




**TEX CYCLE TECHNOLOGY (M) BERHAD** (0089)

Analysis @





# **SHARIAH MOMENTUM UP STOCKS**

# Price & Volume Distribution Charts (As at Yesterday)

**Technical Analysis** 

**Definition** 

Shariah compliant stocks with Technical Analysis showing Bullish Momentum and Price Uptrend. The share price closed at the highest price yesterday. Both the highest and lowest price were higher than the previous day's highest and lowest price.



Volume Distribution Chart is a statistical interpretation of the current sentiment on each stock in graphical format. The highest bar categorized as >150k is likely to be traded by institutions or super dealers, while the lowest bar categorized as <15k usually represents retail investors. "Buy Up" refers to more buyers snatching up the lots queued at selling price. "Sell Down" refers to sellers selling their shares to the buying queue.





ShareInvestor WebPro > Screener > Market Screener (FA & TA) > select BURSA >

- L'riteria
  Fundamental Analysis Conditions tab: select (i)Revenue
  Technical Analysis Conditions tab: select (ii) Stochastic Overbrought (iii) select
  Bullish ADX +DI/-DI (iv) select Average Volume (v) select RSI Overbought
  Prices & Other Conditions tab: select (vi) Last Done Price (vii) select Is Shariah

- Revenue select (more than) type (1) for the past select (1) financial year(s) Stochastic Overbrought FatSO type (1), type (1) above type (99) for type (1) days Bullish ADX+DI/-DI ADX Type (1), type (1): +DI above -DI Average Volume type (1) days average volume greater than type (1000) lots RSI Overbought RSI type (1) above (99) for (1) days Last Done Price - select (more than) type (0.3)

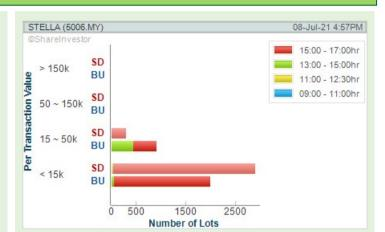
B. Conditions

- > click Save Template > Create New Template type (Shariah Momentum Up Stocks) > click Create
- > click Save Template as > select Shariah Momentum Up Stocks >
- click Save > click Screen Now (may take a few minutes)
- Sort By: Select (Vol) Select (Desc) Mouse over stock name > Charts > click Interactive Charts tab or
- Volume Distribution

**STELLA HOLDINGS BERHAD** (5006)





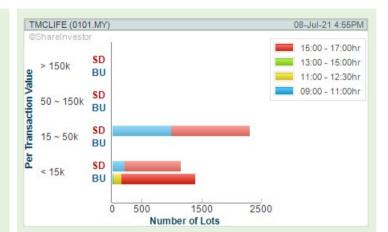




**TMC** LIFE **SCIENCES BERHAD** (0101)





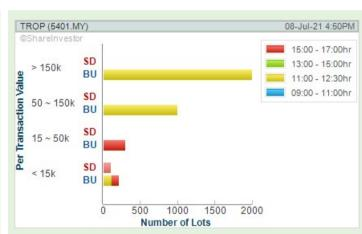




**TROPICANA CORPORATION BERHAD** (5401)





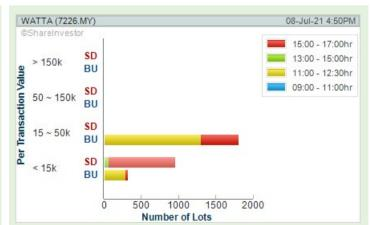




**WATTA** HOLDING **BERHAD** (7226)

Analysis @



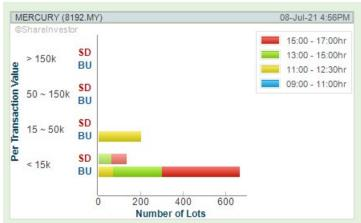




**MERCURY** (8192)

Analysis





# **HOT STOCKS**

# **Price & Volume Distribution Charts** (Over 5 trading days As at Yesterday)

**Technical Analysis** 

**Definition** 

Non-Shariah compliant stocks with Technical Analysis showing the closing price Yesterday is higher than previous closing price and 5-days Moving Average Price with Volume Spike



**Chart Guide** 

Volume Distribution Chart is a statistical interpretation of the current sentiment on each stock in graphical format. The highest bar categorized as >150k is likely to be traded by institutions or super dealers, while the lowest bar categorized as <15k usually represents retail investors. "Buy Up" refers to more buyers snatching up the lots queued at selling price. "Sell Down" refers to sellers selling their shares to the buying queue.



ShareInvestor WebPro > Screener > Market Screener (FA & TA) > select

- Fundamental Analysis Conditions tab >select (i) Revenue
- Technical Analysis Conditions tab select (ii) Moving Average Below Close (iii) select Volume Spike (iv) select RSI Overbought Price & Other Conditions tab > select (v) Is Shariah Compliant
- **B.Conditions** 

  - Revenue select (more than) type (1) for the past select (1) financial year(s)

    Moving Average Below Close select (MA) type (5) below close price for type (1) days

    Volume Spike Volume type (1) times greater than type (5) days average

    RSI Overbought - RSI type (1) above (99) for (1) days

    Is Shariah Compliant select No

- > click Save Template > Create New Template type (Non-Shariah Hot

- Stocks) > click Create

  > click Save Template as > select Non-Shariah Hot Stocks > click Save

  > click Screen Now (may take a few minutes)

  > Sort By: Select (Vol) Select (Desc)

  Mouse over stock name > Charts > click Interactive Charts tab or Volume

**MLABS SYSTEMS BERHAD** (0085)

Analysis @



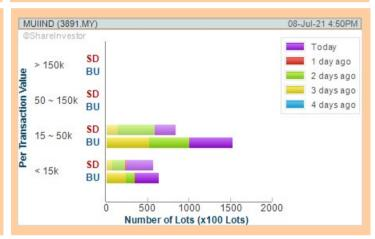
MLAB (0085.MY) 08-Jul-21 4:57PM Today SD 1 day ago > 150k BU 2 days ago 3 days ago **Transaction** 50 ~ 150k 4 days ago SD 15 ~ 50k BU Per SD < 15k BU 1000 2000 3000 Number of Lots (x100 Lots)



**MALAYAN** UNITED **INDUSTRIES BERHAD** (3891)

Analysis @



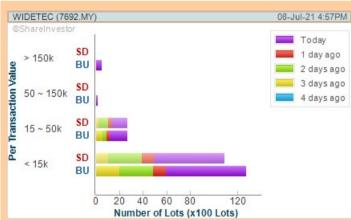




WIDETECH (M) **BERHAD** (7692)

Analysis @





IJM **PLANTATIONS BERHAD** (2216)

**Analysis** @

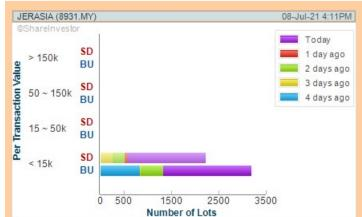




**JERASIA CAPITAL BERHAD** (8931)

**Analysis** 





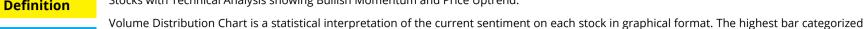
# **UP TRENDING STOCKS**

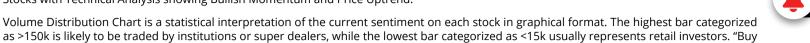
# Price & Volume Distribution Charts (Over 5 trading days As at Yesterday)

**Technical Analysis** 

**Definition** 

Stocks with Technical Analysis showing Bullish Momentum and Price Uptrend.





Stocks > click Save

**Chart Guide** 

SHAREINVEST WEBPR

GUIDE

- ndamental Analysis Conditions tab >select (i) Revenue Technical Analysis Conditions tab (ii) select Moving Average Below Close (iii) select Average Volume (iv) select Bullish ADX +DI/-DI (v) select ADX Trend Prices & Other Conditions tab: select (vi) Last Done Price

**TECHNOLOGY** 

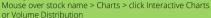
Analysis @

**BERHAD** 

(6971)

Up" refers to more buyers snatching up the lots queued at selling price. "Sell Down" refers to sellers selling their shares to the buying queue.

- click Screen Now (may take a few minutes)



> click Save Template > Create New Template type (Non-Shariah Up-Trending Stocks) > click Create
Click Save Template As > select Non-Shariah Up Trending



BU

SD

BU

SD

BU SD

BU

1000

Number of Lots (x100 Lots)

1500

2 days ago

4 days ago

3 days ago

**Transaction Value** 

50 ~ 150k

15 ~ 50k

< 15k

# **GROWTH STOCKS**

# Price & Total Shareholder Return (As at Yesterday)

**Fundamental Analysis** 

**Definition** 

A growth company is any company whose business generates significant positive cash flows or earnings which increase at significantly faster rates than the overall economy. A growth company tends to have very profitable reinvestment opportunities for its own retained earnings.



**Chart Guide** 

Total Shareholder Return (TSR) combines share price appreciation and dividends paid to show the total return to the shareholder expressed as a percentage.



ShareInvestor WebPro > Screener > Market Screener (FA & TA) > select BURSA

- Fundamental Analysis Conditions tab > select (i) Free Cash Flow, (ii) Revenue Growth, (iii) Gross Profit (Earnings) Margin, (iv) Quality of Earnings, (v) Total Shareholder Returns,
- Fundamental Analysis Conditions tab >select (vi) Total Shareholder Returns > click Add Criteria

- Free Cash Flow select (more than) type (1) for the past select (1) financial year(s) Revenue Growth select (more than) type (1) for the past select (1) financial year(s) Gross Profit (Earnings) Margin select (more than) type (30) % for the past select (1) financial

- > click Save Template > Create New Template type (Growth Companies) > click Create > click Save Template as > select Growth Companies > click

- Save
   Save
   Save
   Sort By: Select (Revenue Growth) Select (Desc)
   Mouse over stock name > Factsheet > looking for Total Shareholder Return

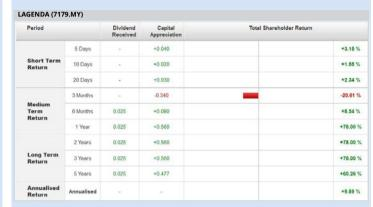
year(s)
Quality of Earnings – select (more than) type (1) for the past select (1) financial year(s)
Total Shareholder Return - select (more than) type (5) % for the past select (3) financial year(s)
Total Shareholder Return - select (more than) type (5) % for the past select (5) financial year(s)



**LAGENDA PROPERTIES BERHAD** (7179)









**HARTALEGA HOLDINGS BERHAD** (5168)





Period		Dividend Capital Received Appreciation		Total Shareholder Return	
	5 Days	10	-0.160		-2.24 %
Short Term Return	10 Days		-0.690		-9.00 %
	20 Days	(4)	-1.440		-17.10 %
Medium Term 6 Mc Return	3 Months	0.177	-3.160	-	-29.42 %
	6 Months	0.274	-3.920	-	-33.45 %
	1 Year	0.333	-9.620	_	-55.95 %
	2 Years	0.409	+1.760	_	+41.55 9
Long Term Return	3 Years	0.494	+0.880		+22.82 9
	5 Years	0.694	+4.735		+241.83
Annualised Return	Annualised			-	+27.87 9



**TOP GLOVE CORPORATION BERHAD** (7113)





Period		Dividend Capital Received Appreciation		Total Shareholder Return	
	5 Days	9.	-0.450	1	-10.79 %
Short Term Return	10 Days	-	-0.730		-16.40 %
	20 Days	0.180	-1.065		-18.50 %
Medium Term Return	3 Months	0.180	-1.134	1	-19.65 %
	6 Months	0.432	-1.974		-27.08 %
	1 Year	0.682	-3.049		-34.97 %
	2 Years	0.822	+2.141		+187.65
Long Term Return	3 Years	0.907	+2.090		+183.87
	5 Years	1.207	+2.980		+565.81
Annualised Return	Annualised				+46.11 %




**SUPERMAX CORPORATION BERHAD** (7106)





Period		Dividend Capital Received Appreciation		Total Shareholder Return	
	5 Days	×	-0.240	1	-7.27 %
Short Term Return	10 Days	W	-0.380	1	-11.05 %
	20 Days	×	-0.810	1	-20.93 %
Medium Term 61 Return	3 Months	0.130	-0.860	1	-18.62 %
	6 Months	0.168	-2.669		-43.66 %
	1 Year	0.168	-2.222		-38.89 %
	2 Years	0.168	+2.277		+312.26 1
Long Term Return	3 Years	0.203	+2.073		+230.60
	5 Years	0.318	+2.561		+576.95 %
Annualised Return	Annualised	12			+46.59 %





Period		Dividend Received	Capital Appreciation	Total Shareholder Return	
	5 Days	-	+0.015	1	+1.60 %
Short Term Return	10 Days	0.020	-0.030	i	-1.02 %
	20 Days	0.020	-0.105	-	-8.02 %
Medium Term Return	3 Months	0.020	-0.105		-8.02 %
	6 Months	0.060	-0.185	-	-10.96 %
	1 Year	0.105	+0.265		+53.62
	2 Years	0.115	+0.275		+57.35
Long Term Return	3 Years	0.115	+0.205		+42.67
	5 Years	0.185	+0.345		+86.89
Annualised Return	Annualised				+13.32

**DIVIDEND STOCKS** 

# Price & Total Shareholder Return (As at Yesterday)

**Fundamental Analysis** 

**Definition** 

A dividend company is any company that pays out regular dividends. It is usually a well-established company with a track record of distributing earnings back to shareholders.

**Chart Guide** 

Total Shareholder Return (TSR) combines share price appreciation and dividends paid to show the total return to the shareholder expressed as a percentage.







ShareInvestor WebPro > Screener > Market Screener (FA & TA) > select

- Fundamental Analysis Conditions tab > select (i) Dividend Yield, (ii) Dividend Payout, (iii) Total Debt To Equity, (iv) Total Shareholder Returns > click Add Criteria
- · Fundamental Analysis Conditions tab >select (v) Total Shareholder Returns

- Dividend Yield select (more than) type (5) % for the past select (1) financial year(s)
  Dividend Payout (Historical) select (more than) type (0.5) times for the past select (1)
- Total Debt To Equity select (less than) type (1) for the past select (1) financial year(s)
  Total Shareholder Return select (more than) type (5) % for the past select (3) financial
- year(s) Total Shareholder Return select (more than) type (5) % for the past select (5) financial
- > click Save Template > Create New Template type (Dividend Companies) > click Create > click Save Template as > select Dividend Companies >

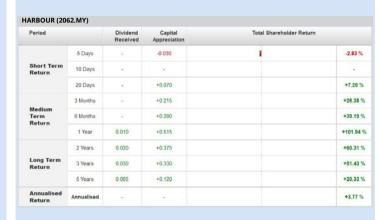
- click Save > click Screen Now (may take a few minutes) > Sort By: Select (Dividend Yield) Select (Desc) > Mouse over stock name > Factsheet > looking for Total Shareholder Return



HARBOUR-LINK **GROUP BERHAD** (2062)

Analysis @



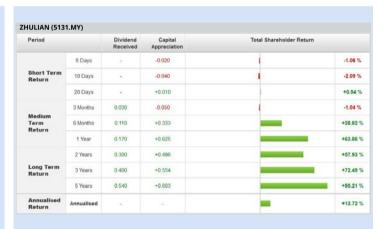




**ZHULIAN CORPORATION BERHAD** (5131)

Analysis







**TALIWORKS** CORPORATION **BERHAD** (8524)

Analysis @



Period		Dividend Capital Received Appreciation		Total Shareholder Return	
	5 Days	×	+0.005		+0.60 %
Short Term Return	10 Days	*	+0.010	1	+1.20 %
	20 Days		-0.015		-1.74 %
Medium Term Return	3 Months	0.017	-0.005	1	+1.41 %
	6 Months	0.033	+0.035	_	+8.40 %
	1 Year	0.066	-0.025	-	+4.71 9
	2 Years	0.135	-0.060	_	+8.29 %
Long Term Return	3 Years	0.179	+0.143		+45.87
	5 Years	0.319	-0.013		+35.66
Annualised Return	Annualised			_	+6.29 %



**SARAWAK PLANTATION** (5135)

**Analysis** @







**INNOPRISE PLANTATIONS BERHAD** (6262)

Analysis @



NO (6262.M	Y)				
Period		Dividend Received	Capital Appreciation	Total Shareholder R	eturn
	5 Days	-	+0.015	1	+1.60 %
Short Term Return	10 Days	0.020	-0.030	1	-1.02 %
	20 Days	0.020	-0.105	-	-8.02 %
	3 Months	0.020	-0.105		-8.02 %
Medium Term Return	6 Months	0.060	-0.185	_	-10.96 %
tetui ii	1 Year	0.105	+0.265		+53.62 %
	2 Years	0.115	+0.275		+57.35 %
ong Term Return	3 Years	0.115	+0.205		+42.67 %
	5 Years	0.185	+0.345		+86.89 %
Annualised Return	Annualised	-			+13.32 %

**Long Companies** 



company > Charts > click Interactive Charts for Price & Volume Distribution

# **Definition**

Top 9 stocks with Technical Analysis plus Pattern Matching by 60 pre-defined indicators by the system showing a higher probability of bullish sentiment on the share price.



# JKG LAND BERHAD (6769)

# JKGLAND

Price updated at 08 Jul 2021 16:56

. 0 10E	Change: -0.005	Volume: <b>28,726</b>
Last: <b>0.105</b>	Change (%): -4.55	Range: <b>0.100 - 0.110</b>

TA Scanner Results based on historical data up to 08 Jul 2021

Condition	Signal	Explanation
Bollinger Band: Bullish Long Term Volatility Breakout and Trending	Long	Close price above upper bollinger band(33,1).     Volume above average volume(50).     Average volume(50) is above 300,000.
Bollinger Band: Bullish Short Term Volatility Breakout and Trending	Long	Close price above upper bollinger band(33,1).     Volume above average volume(10).     Average volume(10) is above 300,000.
Bollinger Band: High Above Upper Bollinger Band	Neutral	High above upper bollinger band(20,2).     Average volume(5) is above 100,000.
Candlestick: Bullish Engulfing	Long	Bullish: Engulfing
DM: Bullish Directional Movement	Long	-DI(14) crossed below +DI(14)
Donchian Channels: High Above Upper Donchian Channels	Long	High crossed above the upper Donchian Channel(14,4)
MA: Bullish Price Crossover	Long	Close price crossed above MA(40) within the last 1 day.     Previous day close price is below the MA(10) for the last 5 days
MACD: Bullish MACD Crossover	Long	MACD(12,26) diff line crossed above the MACD(12,26) signal line.     MACD Histogram(12,26) is above 0.
Parabolic SAR: Bearish Parabolic SAR Reversal	Neutral	Parabolic SAR 1 day ago above close price 1 day ago for the last 5 days.     Parabolic SAR below close price
RSI: Short Term RSI 50 Bullish Crossover	Long	RSI(20) crossed above 50 within the last 1 day and RSI(20) 1 day ago below 50 for the last 5 days.     Volume above average volume(125).     Average volume(5) is above 100,000.



# WONG ENGINEERING **CORPORATION BERHAD** (7050)

### WONG

Price updated at 08 Jul 2021 16:59

1 250	Change: -	Volume: <b>128,283</b>		
Last: <b>1.350</b>	Change (%): -	Range: <b>1.300 - 1.510</b>		
TA Conner Desults based on historical data up to 08 Iul 2021				

Condition	Signal	Explanation
Bollinger Band: Bullish Long Term Volatility Breakout and Trending	Long	Close price above upper bollinger band(33,1).     Volume above average volume(50).     Average volume(50) is above 300,000.
Bollinger Band: Bullish Short Term Volatility Breakout and Trending	Long	Close price above upper bollinger band(33,1).     Volume above average volume(10).     Average volume(10) is above 300,000.
Bollinger Band: High Above Upper Bollinger Band	Neutral	High above upper bollinger band(20,2).     Average volume(5) is above 100,000.
Donchian Channels: High Above Upper Donchian Channels	Long	High crossed above the upper Donchian Channel(14,4)
MACD: Bullish MACD Crossover	Long	MACD(12,26) diff line crossed above the MACD(12,26) signal line.     MACD Histogram(12,26) is above 0.
Parabolic SAR: Bearish Parabolic SAR Reversal	Neutral	Parabolic SAR 1 day ago above close price 1 day ago for the last 5 days.     Parabolic SAR below close price
Price: New 52 Week High	Long	1. Stock reach a new 52 week high. 2. Average volume(30) is above 50000.
Williams %R: Bearish Williams %R	Short	1. Williams %R(26) between 0 and -20. 2. Average volume(5) is above 100,000.



# **EVERSAFE RUBBER BERHAD (0190)**

# **ESAFE**

Frice updated at 00 jul 2021 10.39			
0 220	Change: -0.040	Volume: <b>72,638</b>	
Last: <b>0.320</b>	Change (%): -11.11	Range: <b>0.315 - 0.360</b>	

TA Scanner Results based on historical data up to 08 Jul 2021

Condition	Signal	Explanation
Bollinger Band: Bullish Long Term Volatility Breakout and Trending	Long	Close price above upper bollinger band(33,1).     Volume above average volume(50).     Average volume(50) is above 300,000.
Bollinger Band: Bullish Short Term Volatility Breakout and Trending	Long	Close price above upper bollinger band(33,1).     Volume above average volume(10).     Average volume(10) is above 300,000.
Candlestick: Bullish Engulfing	Long	Bullish: Engulfing
MACD: Bullish MACD Crossover	Long	1. MACD(12,26) diff line crossed above the MACD(12,26) signal line. 2. MACD Histogram(12,26) is above 0.



# **BOUSTEAD PLANTATIONS** BERHAD (5254)

#### **BPLANT**

Price updated at 08 Jul 2021 16:59

0.610	Change: -0.010	Volume: <b>122,974</b>
Last: <b>0.610</b>	Change (%): -1.61	Range: <b>0.595 - 0.650</b>

TA Scanner Results based on historical data up to 08 Jul 2021

Condition	Signal	Explanation
Bollinger Band: Bullish Long Term Volatility Breakout and Trending	Long	Close price above upper bollinger band(33,1).     Volume above average volume(50).     Average volume(50) is above 300,000.
Bollinger Band: Bullish Short Term Volatility Breakout and Trending	Long	Close price above upper bollinger band(33,1).     Volume above average volume(10).     Average volume(10) is above 300,000.
Bollinger Band: High Above Upper Bollinger Band	Neutral	High above upper bollinger band(20,2).     Average volume(5) is above 100,000.
Donchian Channels: High Above Upper Donchian Channels	Long	High crossed above the upper Donchian Channel(14,4)
MA: Bullish Price Crossover	Long	Close price crossed above MA(40) within the last 1 day.     Previous day close price is below the MA(10) for the last 5 days
RSI: Short Term RSI 50 Bullish Crossover	Long	1. RSI(20) crossed above 50 within the last 1 day and RSI(20) 1 day ago below 50 for the last 5 days. 2. Volume above average volume(125). 3. Average volume(5) is above 100,000.
Williams %R: Bearish Williams %R	Short	1. Williams %R(26) between 0 and -20. 2. Average volume(5) is above 100,000.



# INTA BINA GROUP BERHAD (0192)

# INTA

Price updated at 08 Jul 2021 16:57

1 N 21N	Change: -0.010	Volume: <b>16,425</b>
Last: <b>0.3 10</b>	Change (%): -3.13	Range: <b>0.305 - 0.320</b>

TA Scanner Results based on historical data up to 08 Jul 2021

Condition	Signal	Explanation
Bollinger Band: Bullish Long Term Volatility Breakout and Trending	Long	1. Close price above upper bollinger band(33,1). 2. Volume above average volume(50). 3. Average volume(50) is above 300,000.
Bollinger Band: Bullish Short Term Volatility Breakout and Trending	Long	Close price above upper bollinger band(33,1).     Volume above average volume(10).     Average volume(10) is above 300,000.
DM: Bullish Directional Movement	Long	-DI(14) crossed below +DI(14)
MACD: Bullish MACD Crossover	Long	MACD(12,26) diff line crossed above the MACD(12,26) signal line.     MACD Histogram(12,26) is above 0.
RSI: Short Term RSI 50 Bullish Crossover	Long	RSI(20) crossed above 50 within the last 1 day and RSI(20) 1 day ago below 50 for the last 5 days.     Volume above average volume(125).     Average volume(5) is above 100,000.



# CHIN HIN GROUP BERHAD (5273)

## CHINHIN

Price updated at 08 Jul 2021 16:52

Last: <b>1.210</b>	Change: -0.020	Volume: <b>31,682</b>
Last: 1.210	Change (%): -1.63	Range: <b>1.200 - 1.240</b>

Condition	Signal	Explanation
Bollinger Band: Bullish Long Term Volatility Breakout and Trending	Long	Close price above upper bollinger band(33,1).     Volume above average volume(50).     Average volume(50) is above 300,000.
Bollinger Band: Bullish Short Term Volatility Breakout and Trending	Long	Close price above upper bollinger band(33,1).     Volume above average volume(10).     Average volume(10) is above 300,000.
Volume: 10 Days large value Buy Up trade	Long	1. 150K value Buy Up greater than Sell Down by 20% for 10 days. 2. 50K-100K value Buy Up greater than Sell Down by 20% for 10 days. 3. Average volume(10) is above 1000000
Volume: 5 Days large value Buy Up trade	Long	1. 150K value Buy Up greater than Sell Down by 20% for 5 days. 2. 50K-100K value Buy Up greater than Sell Down by 20% for 5 days. 3. Average volume(10) is above 1000000
Volume: Consecutive Days Of Increasing Average Volume	Long	Average Volume(20) has been increasing over the last 2 weeks.     Average volume(20) is above 100000
Williams %R: Bearish Williams %R	Short	1. Williams %R(26) between 0 and -20. 2. Average volume(5) is above 100,000.



# G3 GLOBAL BERHAD (7184)

# G3

Price updated at 08 Jul 2021 16:59

. 0 165	Change: -0.015	Volume: <b>345,161</b>
Last: <b>0.165</b>	Change (%): -8.33	Range: <b>0.165 - 0.185</b>

TA Scanner Results based on historical data up to 08 Jul 2021

Condition	Signal	Explanation
Bollinger Band: Bullish Long Term Volatility Breakout and Trending	Long	Close price above upper bollinger band(33,1).     Volume above average volume(50).     Average volume(50) is above 300,000.
Bollinger Band: Bullish Short Term Volatility Breakout and Trending	Long	Close price above upper bollinger band(33,1).     Volume above average volume(10).     Average volume(10) is above 300,000.
Bollinger Band: High Above Upper Bollinger Band	Neutral	"1. High above upper bollinger band(20,2). 2. Average volume(5) is above 100,000."
Chaikin Volatility: Increasing Chaikin Volatility	Neutral	Chaikin Volatility(10,10) has been increasing for 5 days
Donchian Channels: High Above Upper Donchian Channels	Long	High crossed above the upper Donchian Channel(14,4)
Parabolic SAR: Bearish Parabolic SAR Reversal	Neutral	Parabolic SAR 1 day ago above close price 1 day ago for the last 5 days.     Parabolic SAR below close price
RSI: Short Term RSI 50 Bullish Crossover	Long	1. RSI(20) crossed above 50 within the last 1 day and RSI(20) 1 day ago below 50 for the last 5 days. 2. Volume above average volume(125). 3. Average volume(5) is above 100,000.
Volume: Volume Spike	Long	Volume is more than 500% above average volume(10).     Volume above 200000.     Close price above 0.10



#### **TELADAN SETIA GROUP** BERHAD (0230)

# **TELADAN**

Price updated at 08 Jul 2021 16:58

	Lasti N SON	Change: -0.015	Volume: <b>40,735</b>
		Change (%): -2.48	Range: <b>0.580 - 0.610</b>

TA Scanner Results based on historical data up to 08 Jul 2021

TA Scanner Results based on hi		a ap to objai 2021
Condition	Signal	Explanation
Bollinger Band: Bullish Lower Bollinger Band Support	Long	Low 1 day ago below lower bollinger band(20,2).     Close above close 1 day ago.     Average volume(5) is above 100,000.
Bollinger Band: High Above Upper Bollinger Band	Neutral	1. High above upper bollinger band(20,2). 2. Average volume(5) is above 100,000.
DM: Bullish Directional Movement	Long	-DI(14) crossed below +DI(14)
Donchian Channels: High Above Upper Donchian Channels	Long	High crossed above the upper Donchian Channel(14,4)
Volume: 10 Days large value Buy Up trade	Long	1. 150K value Buy Up greater than Sell Down by 20% for 10 days. 2. 50K-100K value Buy Up greater than Sell Down by 20% for 10 days. 3. Average volume(10) is above 1000000
Volume: 5 Days large value Buy Up trade	Long	1. 150K value Buy Up greater than Sell Down by 20% for 5 days. 2. 50K-100K value Buy Up greater than Sell Down by 20% for 5 days. 3. Average volume(10) is above 1000000



# **GENETEC TECHNOLOGY BERHAD (0104)**

### **GENETEC**

Price updated at 08 Jul 2021 16:59

17 000	Change: -0.980	Volume: <b>17,085</b>	
Last: <b>17.000</b>	Change (%): -5.45	Range: <b>16.240 - 18.500</b>	
TA Conservation beautiful base	d bi-to-il d-t t- 00	1.1.2021	

Condition	Signal	Explanation
Bollinger Band: High Above Upper Bollinger Band	Neutral	High above upper bollinger band(20,2).     Average volume(5) is above 100,000.
MACD: Overbought	Short	MACD Histogram(12,26,9) reached a new 6 month high.     MACD Histogram(12,26,9) has been above 0 for the last 3 weeks.
Price: Consecutive Days Gains	Long	Close price has been increasing over the last 5 days.     Average volume(5) above 100,000.
Price: New 52 Week High	Long	1. Stock reach a new 52 week high. 2. Average volume(30) is above 50000.
RSI: RSI Overbought	Short	1. RSI(20) is above 80. 2. RSI(20) is increasing for the last 3 days. 3. Stock has more than 75 days of historical data.
Volume: 10 Days large value Buy Up trade	Long	1. 150K value Buy Up greater than Sell Down by 20% for 10 days. 2. 50K-100K value Buy Up greater than Sell Down by 20% for 10 days. 3. Average volume(10) is above 1000000
Volume: Consecutive Days Of Increasing Average Volume	Long	Average Volume(20) has been increasing over the last 2 weeks.     Average volume(20) is above 100000

**Disclaimer:** The information on this page is provided as a service to readers. It does not constitute financial advice and/or any investment recommendations. Past performance is not indicative of future results. We assume no liability for damages resulting from or arising out of the use of such information. It would be best if you did your own research to make your personal investment decisions wisely or consult a licenced investment advisor.



# Sign Up for Inve\$t

# **Definition**

**Insider Activity** 

Insider Activity shows the trades made by substantial shareholders or directors of the company. Purchases by the directors and company share buyback may indicate the share price is undervalued and brings confidence to the price trend of the share price.



**ShareInvestor WebPro** > Fundamental > Insider Trades > click Search tab > Select Bursa > **click Stock name** > scroll up and leave at <Select Counter> Type Date Range for Announcement Date > click Search

Notice Period is (27 Ju	ıne 2021 - 03 l	uly 2021)			-
(2.17)			Bought	No. of Sha	res After
Effective Change Date	Stock Name	Buyer/ Seller Name [Classification]	/ (Sold) ['000]	Trade	
29 Jun 2021 - 29 Jun 2021	24	MR TEO KWEE HOCK [SSH]	Total -187	<b>Total</b> 50,960	% Held 10.395
25 Jun 2021 - 28 Jun 2021	3A 3A	MR TEO KWEE HOCK [SSH]	150	51,147	10.393
30 Jun 2021 - 30 Jun 2021	ADVPKG	MR PETER LING EE KONG [DIR/CEO]	1,972	1,972	10.316
28 Jun 2021 - 28 Jun 2021	ADVPKG	MAH SIEW SENG [SSH]	250	1,086	5.681
28 Jun 2021 - 28 Jun 2021	ADVPKG	MAH SIEW SENG [DIR/CEO]	250	250	1.308
28 Jun 2021 - 28 Jun 2021	ADVPKG	MR NG CHOO TIM [DIR/CEO]	-250		
29 Jun 2021 - 29 Jun 2021	AEM	MISS SEAH YEE TENG [SSH]	-5,500	46,933	6.508
28 Jun 2021 - 28 Jun 2021	AEON	EMPLOYEES PROVIDENT FUND BOARD [SSH]	-360	156,666	11.159
23 Jun 2021 - 23 Jun 2021	AEON	EMPLOYEES PROVIDENT FUND BOARD [SSH]	-91	157,026	11.184
30 Jun 2021 - 30 Jun 2021	AEONCR	STANDARD LIFE ABERDEEN PLC (REFER TO REMARKS) [SSH]	-9	15,548	6.09
30 Jun 2021 - 30 Jun 2021 25 Jun 2021 - 25 Jun 2021	AEONCR AEONCR	ABERDEEN ASSET MANAGEMENT PLC [SSH]  STANDARD LIFE ABERDEEN PLC (REFER TO REMARKS) [SSH]	-9 -18	15,548 15,557	6.09
25 Jun 2021 - 25 Jun 2021	AEONCR	ABERDEEN ASSET MANAGEMENT PLC [SSH]	-18	15,557	6.094
24 Jun 2021 - 24 Jun 2021	AEONCR	STANDARD LIFE ABERDEEN PLC (REFER TO REMARKS) [SSH]	-25	15,576	6.101
24 Jun 2021 - 24 Jun 2021	AEONCR	ABERDEEN ASSET MANAGEMENT PLC [SSH]	-25	15,576	6.101
23 Jun 2021 - 24 Jun 2021	AFFIN	LEMBAGA TABUNG ANGKATAN TENTERA [SSH]	-284	749,156	
30 Jun 2021 - 30 Jun 2021	AHEALTH	DR KEE KIRK CHIN [DIR/CEO]	75	470	
29 Jun 2021 - 29 Jun 2021	AIRPORT	EMPLOYEES PROVIDENT FUND BOARD [SSH]	57	247,199	14.899
30 Jun 2021 - 30 Jun 2021	AIRPORT	KUMPULAN WANG PERSARAAN (DIPERBADANKAN) [SSH]	101	93,745	5.65
28 Jun 2021 - 28 Jun 2021	AIRPORT	EMPLOYEES PROVIDENT FUND BOARD [SSH]	98	247,142	14.895
29 Jun 2021 - 29 Jun 2021	AIRPORT	KUMPULAN WANG PERSARAAN (DIPERBADANKAN) [SSH]	82	93,644	5.644
25 Jun 2021 - 25 Jun 2021	AIRPORT	EMPLOYEES PROVIDENT FUND BOARD [SSH]	183	247,045	14.89
28 Jun 2021 - 28 Jun 2021	AIRPORT	KUMPULAN WANG PERSARAAN (DIPERBADANKAN) [SSH]	142	93,562	5.639
24 Jun 2021 - 24 Jun 2021 25 Jun 2021 - 25 Jun 2021	AIRPORT	EMPLOYEES PROVIDENT FUND BOARD [SSH]  KUMPULAN WANG PERSARAAN (DIPERBADANKAN) [SSH]	142	246,862	14.878
23 Jun 2021 - 25 Jun 2021 23 Jun 2021 - 23 Jun 2021	AIRPORT	EMPLOYEES PROVIDENT FUND BOARD [SSH]	267 295	93,419	5.631 14.870
29 Jun 2021 - 29 Jun 2021	ALAQAR	EMPLOYEES PROVIDENT FUND BOARD [55H]	7	81,541	. 2.070
25 Jun 2021 - 25 Jun 2021	ALAQAR	EMPLOYEES PROVIDENT FUND BOARD [SSH]	20	81,533	
24 Jun 2021 - 24 Jun 2021	ALAQAR	EMPLOYEES PROVIDENT FUND BOARD [SSH]	7	81,514	
23 Jun 2021 - 23 Jun 2021	ALAQAR	EMPLOYEES PROVIDENT FUND BOARD [SSH]	8	81,507	
29 Jun 2021 - 29 Jun 2021	ALLIANZ	EMPLOYEES PROVIDENT FUND BOARD [SSH]	100	10,652	6.001
28 Jun 2021 - 28 Jun 2021	ALLIANZ	EMPLOYEES PROVIDENT FUND BOARD [SSH]	33	10,552	5.944
25 Jun 2021 - 25 Jun 2021	ALLIANZ	EMPLOYEES PROVIDENT FUND BOARD [SSH]	14	10,518	5.926
24 Jun 2021 - 24 Jun 2021	ALLIANZ	EMPLOYEES PROVIDENT FUND BOARD [SSH]	14	10,504	5.918
24 Jun 2021 - 24 Jun 2021	AMBANK	EMPLOYEES PROVIDENT FUND BOARD [SSH]	200	322,567	9.757
29 Jun 2021 - 29 Jun 2021	APEX	MR CHIN KOK SANG [DIR/CEO]	3	3	0.001
24 Jun 2021 - 24 Jun 2021	APEX	MR CHIN KOK SANG [DIR/CEO]	7	7	0.003
28 Jun 2021 - 28 Jun 2021 28 Jun 2021 - 28 Jun 2021	APM	DATO TAN HENG CHEW [DIR/CEO]  DATO TAN HENG CHEW [SSH]	4	103,597 99,994	52.992 51.149
30 Jun 2021 - 30 Jun 2021	ARMADA	MR GARY NEAL CHRISTENSON [DIR/CEO]	12,277	12,277	0.208
25 Jun 2021 - 25 Jun 2021	ASTINO	MR NG BAK SENG [SSH]	60	84,528	31.475
25 Jun 2021 - 25 Jun 2021	ASTINO	MR NG BAK SENG [SSH]	1,691	86,219	31.453
25 Jun 2021 - 25 Jun 2021	ASTINO	SEAVISION SDN BHD [SSH]	1,671	85,216	31.087
25 Jun 2021 - 25 Jun 2021	ASTINO	MR NG BACK TENG [DIR/CEO]	425	21,650	7.898
25 Jun 2021 - 25 Jun 2021	ASTINO	MR NG BACK TENG [SSH]	425	21,650	7.898
25 Jun 2021 - 25 Jun 2021	ASTINO	MR NG HUNG SEH [SSH]	337	17,210	6.278
25 Jun 2021 - 25 Jun 2021	ASTINO	MR NG HUNG SEH [DIR/CEO]	337	17,210	6.278
25 Jun 2021 - 25 Jun 2021	ASTINO	DR CHEAH SOO JIN [DIR/CEO]	24	1,247	0.453
25 Jun 2021 - 25 Jun 2021	ASTINO	MR NG HUNG WENG [DIR/CEO]	23	1,159	0.423
24 Jun 2021 - 24 Jun 2021	ASTINO	MR NG BAK SENG [SSH]	275	84,528	31.453
29 Jun 2021 - 29 Jun 2021	ASTRO ASTRO	EMPLOYEES PROVIDENT FUND BOARD ("EPF") [SSH]  EMPLOYEES PROVIDENT FUND BOARD ("EPF") [SSH]	-2,035 -2,457	385,480 387,515	7.392 7.431
28 Jun 2021 - 28 Jun 2021 25 Jun 2021 - 25 Jun 2021	ASTRO	EMPLOYEES PROVIDENT FUND BOARD ("EPF") [SSH]	-2,457	389,972	7.431
29 Jun 2021 - 29 Jun 2021	AT	MR MAK SIEW WEI [SSH]	35,000		
29 Jun 2021 - 29 Jun 2021	AT	MR MAK SIEW WEI [DIR/CEO]	35,000		
28 Jun 2021 - 28 Jun 2021	AWC	DATO' AHMAD KABEER BIN MOHAMED NAGOOR [SSH]	549	106,273	33.584
28 Jun 2021 - 28 Jun 2021	AWC	DATO' AHMAD KABEER BIN MOHAMED NAGOOR [DIR/CEO]	549	106,273	33.584
28 Jun 2021 - 28 Jun 2021	AXIATA	EMPLOYEES PROVIDENT FUND BOARD [SSH]	-0.8	1,571,508	17.132
25 Jun 2021 - 25 Jun 2021	AXIATA	EMPLOYEES PROVIDENT FUND BOARD [SSH]	-16	1,571,509	17.132
24 Jun 2021 - 24 Jun 2021	AXIATA	EMPLOYEES PROVIDENT FUND BOARD [SSH]	-27	1,571,525	17.133
23 Jun 2021 - 23 Jun 2021	AXIATA	EMPLOYEES PROVIDENT FUND BOARD [SSH]	-120	1,571,551	17.133
01 Jul 2021 - 01 Jul 2021	AXREIT	KUMPULAN WANG PERSARAAN (DIPERBADANKAN) [SSH]	218	174,412	12.058
29 Jun 2021 - 29 Jun 2021 28 Jun 2021 - 28 Jun 2021	AXREIT	EMPLOYEES PROVIDENT FUND BOARD [SSH]  EMPLOYEES PROVIDENT FUND BOARD [SSH]	230 179	217,655 217,425	15.047 15.031
29 Jun 2021 - 29 Jun 2021	AXREIT	KUMPULAN WANG PERSARAAN (DIPERBADANKAN) [SSH]	-69	174,194	12.043
25 Jun 2021 - 25 Jun 2021	AXREIT	EMPLOYEES PROVIDENT FUND BOARD [SSH]	48	217,246	15.019
28 Jun 2021 - 28 Jun 2021	AXREIT	KUMPULAN WANG PERSARAAN (DIPERBADANKAN) [SSH]	-200	174,263	12.048
24 Jun 2021 - 24 Jun 2021	AXREIT	EMPLOYEES PROVIDENT FUND BOARD [SSH]	377	217,198	15.016
25 Jun 2021 - 25 Jun 2021	AXREIT	KUMPULAN WANG PERSARAAN (DIPERBADANKAN) [SSH]	-200	174,463	12.062
23 Jun 2021 - 23 Jun 2021	AXREIT	EMPLOYEES PROVIDENT FUND BOARD [SSH]	2	216,820	14.990
29 Jun 2021 - 29 Jun 2021	BAUTO	EMPLOYEES PROVIDENT FUND BOARD [SSH]	-150	239,644	20.634
28 Jun 2021 - 28 Jun 2021	BAUTO	EMPLOYEES PROVIDENT FUND BOARD [SSH]	-10	239,794	20.646
28 Jun 2021 - 30 Jun 2021	BAUTO	DATO' AMER HAMZAH BIN AHMAD [SSH]	212	169,940	14.632
28 Jun 2021 - 30 Jun 2021	BAUTO	DATO' SRI YEOH CHOON SAN [SSH]	212	168,985	14.549
28 Jun 2021 - 30 Jun 2021	BAUTO	DATO' SRI YEOH CHOON SAN [DIR/CEO]	212	168,985	14.549
28 Jun 2021 - 30 Jun 2021	BAUTO	DATO' LEE KOK CHUAN [SSH]	212	167,447	14.417
28 Jun 2021 - 30 Jun 2021 28 Jun 2021 - 30 Jun 2021	BAUTO	DATO' LEE KOK CHUAN [DIR/CEO]  DYNAMIC MILESTONE SDN BHD [SSH]	212	167,447 165,496	14.417
		r Activity is extracted from www.shareinvestor.com/fundamental/			

	une 2021 - 03 J		Bought / (Sold)	No. of Shares Afte	
Effective Change Date	Stock Name	Buyer/ Seller Name [Classification]	['000]	Trade	[000]
25 Jun 2021 - 25 Jun 2021	DAUTO	EMPLOYEES PROVIDENT FUND BOARD (SSH)	Total	Total	% Held
24 Jun 2021 - 24 Jun 2021	BAUTO	EMPLOYEES PROVIDENT FUND BOARD [SSH]	-1,204 -251	239,804	20.751
24 Jun 2021 - 25 Jun 2021	BAUTO	DATO' AMER HAMZAH BIN AHMAD [SSH]	90	169,728	14.614
24 Jun 2021 - 25 Jun 2021	BAUTO	DATO' SRI YEOH CHOON SAN [DIR/CEO]	90	168,773	14.531
24 Jun 2021 - 25 Jun 2021	BAUTO	DATO' SRI YEOH CHOON SAN [SSH]	90	168,773	14.531
24 Jun 2021 - 25 Jun 2021	BAUTO	DATO' LEE KOK CHUAN [SSH]	90	167,236	14.399
24 Jun 2021 - 25 Jun 2021	BAUTO	DATO' LEE KOK CHUAN [DIR/CEO]	90	167,236 165,284	14.399
24 Jun 2021 - 25 Jun 2021 23 Jun 2021 - 23 Jun 2021	BAUTO	DYNAMIC MILESTONE SDN BHD [SSH]  EMPLOYEES PROVIDENT FUND BOARD [SSH]	-786	241,259	20.773
23 Apr 2021 - 23 Apr 2021	BCMALL	MR LIOW WEI KIM [SSH]	-28,500	241,233	20.773
06 Apr 2021 - 06 Apr 2021	BCMALL	MR LIOW WEI KIM [SSH]	-6,200	33,800	5.400
25 Jun 2021 - 25 Jun 2021	BENALEC	MR KOO HOONG KWAN [DIR/CEO]	-75	195	0.023
24 Jun 2021 - 24 Jun 2021	BIMB	EMPLOYEES PROVIDENT FUND BOARD [SSH]	-42	278,222	13.403
23 Jun 2021 - 23 Jun 2021	BIMB	EMPLOYEES PROVIDENT FUND BOARD [SSH]	-28	278,264	13.405
28 Jun 2021 - 28 Jun 2021	BJCORP	TAN SRI DATO' SERI VINCENT TAN CHEE YIOUN [DIR/CEO]	33,500	2,513,335	49.151
28 Jun 2021 - 28 Jun 2021	BJCORP	TAN SRI DATO' SERI VINCENT TAN CHEE YIOUN [SSH]	33,500	2,498,386	48.859
28 Jun 2021 - 29 Jun 2021 28 Jun 2021 - 29 Jun 2021	BJCORP-LD BJFOOD	TAN SRI DATO' SERI VINCENT TAN CHEE YIOUN [DIR/CEO]  MR SYDNEY LAWRANCE QUAYS [DIR/CEO]	-33,544 -9	223,155 541	45.271 0.152
24 Jun 2021 - 25 Jun 2021	BJFOOD	MR SYDNEY LAWRANCE QUAYS [DIR/CEO]	-10	550	0.155
25 Jun 2021 - 25 Jun 2021	ВЈТОТО	TAN SRI DATO' SERI VINCENT TAN CHEE YIOUN [SSH]	-586	667,444	49.739
01 Jul 2021 - 01 Jul 2021	BONIA	MR CHIANG SANG SEM [DIR/CEO]	19	143,845	71.566
01 Jul 2021 - 01 Jul 2021	BONIA	MR CHIANG SANG SEM [SSH]	19	130,863	65.107
28 Jun 2021 - 30 Jun 2021	BONIA	MR CHIANG SANG SEM [DIR/CEO]	134	143,826	71.557
28 Jun 2021 - 30 Jun 2021	BONIA	MR CHIANG SANG SEM [SSH]	134	130,844	65.098
25 Jun 2021 - 25 Jun 2021	BONIA	MR CHIANG SANG SEM [DIR/CEO]	20	143,692	71.490
25 Jun 2021 - 25 Jun 2021	BONIA	MR CHIANG SANG SEM [SSH]	20	130,710	65.031
29 Jun 2021 - 29 Jun 2021	BURSA	EMPLOYEES PROVIDENT FUND BOARD (SSH)	500	58,636	7.245
28 Jun 2021 - 28 Jun 2021	BURSA	EMPLOYEES PROVIDENT FUND BOARD (SSH)	300 50	58,136	7.183 7.146
25 Jun 2021 - 25 Jun 2021 24 Jun 2021 - 24 Jun 2021	BURSA	EMPLOYEES PROVIDENT FUND BOARD [SSH]  EMPLOYEES PROVIDENT FUND BOARD [SSH]	136	57,836 57,786	7.140
23 Jun 2021 - 23 Jun 2021	BURSA	EMPLOYEES PROVIDENT FUND BOARD [55H]	300	57,760	7.123
30 Jun 2021 - 30 Jun 2021	CAELY	DATO' WIRA NG CHUN HAU [SSH]	50	62,804	24.396
30 Jun 2021 - 30 Jun 2021	CAELY	DATO' WIRA NG CHUN HAU [DIR/CEO]	50	62,804	24.396
28 Jun 2021 - 28 Jun 2021	CAELY	DATO' WIRA NG CHUN HAU [DIR/CEO]	50	62,754	24.377
28 Jun 2021 - 28 Jun 2021	CAELY	DATO' WIRA NG CHUN HAU [SSH]	50	62,754	24.377
24 Jun 2021 - 25 Jun 2021	CAELY	DATO' WIRA NG CHUN HAU [SSH]	167	62,704	24.357
24 Jun 2021 - 25 Jun 2021	CAELY	DATO' WIRA NG CHUN HAU [DIR/CEO]	167	62,704	24.357
24 Jun 2021 - 24 Jun 2021	CAREPLS	MR LIM KWEE SHYAN [SSH]	80	133,490	24.223
24 Jun 2021 - 24 Jun 2021	CAREPLS	MADAM NG SHU SI [SSH]	80	133,490	24.223
24 Jun 2021 - 24 Jun 2021	CAREPLS	MR LIM KWEE SHYAN [DIR/CEO]	80	133,490	24.223
24 Jun 2021 - 24 Jun 2021	CAREPLS	MADAM YEW YEE PENG [DIR/CEO]	53 67	2,840	0.515
24 Jun 2021 - 24 Jun 2021 24 Jun 2021 - 24 Jun 2021	CHEETAH	MR LOO TECK LOOI [DIR/CEO]  UBS AG LONDON [SSH]	3,289	10,034	8.736
24 Jun 2021 - 24 Jun 2021	CHEETAH	UBS GROUP AG [SSH]	3,289	10,034	8.736
24 Jun 2021 - 24 Jun 2021	CHEETAH	UBS AG [SSH]	3,289	10,034	8.736
23 Jun 2021 - 23 Jun 2021	CHEETAH	UBS AG LONDON [SSH]	-3,289	6,745	5.872
23 Jun 2021 - 23 Jun 2021	CHEETAH	UBS GROUP AG [SSH]	-3,289	6,745	5.872
23 Jun 2021 - 23 Jun 2021	CHEETAH	UBS AG [SSH]	-3,289	6,745	5.872
29 Jun 2021 - 29 Jun 2021	CHGP-WA	MR CHIAU HAW CHOON [DIR/CEO]	34,774	37,562	33.093
28 Jun 2021 - 29 Jun 2021	CHGP-WA	DATUK SERI CHIAU BENG TEIK [DIR/CEO]		37,562	33.093
30 Jun 2021 - 30 Jun 2021	СННВ	TAN SRI LEE KIM TIONG @ LEE KIM YEW [DIR/CEO]	9	179,031	65.446
30 Jun 2021 - 30 Jun 2021	СННВ	TAN SRI LEE KIM TIONG @ LEE KIM YEW [SSH]	9	179,031	65.446
29 Jun 2021 - 29 Jun 2021 29 Jun 2021 - 29 Jun 2021	СННВ	TAN SRI LEE KIM TIONG @ LEE KIM YEW [SSH]  TAN SRI LEE KIM TIONG @ LEE KIM YEW [DIR/CEO]	11	179,022 179,022	65.442 65.442
28 Jun 2021 - 28 Jun 2021	СННВ	TAN SRI LEE KIM TIONG @ LEE KIM YEW [DIR/CEO]  TAN SRI LEE KIM TIONG @ LEE KIM YEW [SSH]	17	179,022	65.442
28 Jun 2021 - 28 Jun 2021	СННВ	TAN SRI LEE KIM TIONG @ LEE KIM YEW [53H]  TAN SRI LEE KIM TIONG @ LEE KIM YEW [DIR/CEO]	17	179,011	65.438
25 Jun 2021 - 25 Jun 2021	СННВ	TAN SRI LEE KIM TIONG @ LEE KIM YEW [DIR/CEO]	20	178,994	65.432
25 Jun 2021 - 25 Jun 2021	СННВ	TAN SRI LEE KIM TIONG @ LEE KIM YEW [SSH]	20	178,994	65.432
29 Jun 2021 - 29 Jun 2021	CHINHIN	DATUK SERI CHIAU BENG TEIK JP [SSH]	-5,000	477,455	57.235
29 Jun 2021 - 29 Jun 2021	CHINHIN	DATUK SERI CHIAU BENG TEIK JP [DIR/CEO]	-5,000	477,455	57.235
29 Jun 2021 - 29 Jun 2021	CHINHIN	MR CHIAU HAW CHOON [DIR/CEO]	5,000	345,118	41.371
29 Jun 2021 - 29 Jun 2021	CHINHIN	MR CHIAU HAW CHOON [SSH]	5,000	345,118	41.371
30 Jun 2021 - 30 Jun 2021	CIHLDG	DATO' SUKUMARAN S/O RAMASAMY [DIR/CEO]	29	3,159	1.95
29 Jun 2021 - 29 Jun 2021	CIMP	DATO' SUKUMARAN S/O RAMASAMY [DIR/CEO]	-300	3,130	1.932
28 Jun 2021 - 28 Jun 2021 24 Jun 2021 - 24 Jun 2021	CIMB	KUMPULAN WANG PERSARAAN (DIPERBADANKAN) [SSH]  EMPLOYEES PROVIDENT FUND BOARD [SSH]	-300 -3,862	668,213 1,551,949	6.67 15.5
25 Jun 2021 - 25 Jun 2021	CIMB	KUMPULAN WANG PERSARAAN (DIPERBADANKAN) [SSH]	-925	668,513	6.670
	CIMB	EMPLOYEES PROVIDENT FUND BOARD [SSH]	-9,773	1,555,810	15.540
23 Jun 2021 - 23 Jun 2021	CMMT	EMPLOYEES PROVIDENT FUND BOARD [SSH]	199	286,297	13.565
23 Jun 2021 - 23 Jun 2021 28 Jun 2021 - 28 Jun 2021			68	286,099	13.556
	CMMT	EMPLOYEES PROVIDENT FUND BOARD [SSH]	00		
28 Jun 2021 - 28 Jun 2021		EMPLOYEES PROVIDENT FUND BOARD [SSH]  EMPLOYEES PROVIDENT FUND BOARD [SSH]	296	286,030	13.552
28 Jun 2021 - 28 Jun 2021 24 Jun 2021 - 24 Jun 2021	СММТ				13.552
28 Jun 2021 - 28 Jun 2021 24 Jun 2021 - 24 Jun 2021 23 Jun 2021 - 23 Jun 2021	CMMT CMMT	EMPLOYEES PROVIDENT FUND BOARD [SSH]	296	286,030	13.552
28 Jun 2021 - 28 Jun 2021 24 Jun 2021 - 24 Jun 2021 23 Jun 2021 - 23 Jun 2021 29 Jun 2021 - 29 Jun 2021	CMMT CMMT CMSB	EMPLOYEES PROVIDENT FUND BOARD [SSH]  EMPLOYEES PROVIDENT FUND BOARD [SSH]	296 -2,993	286,030 61,166	13.552
28 Jun 2021 - 28 Jun 2021 24 Jun 2021 - 24 Jun 2021 23 Jun 2021 - 23 Jun 2021 29 Jun 2021 - 29 Jun 2021 28 Jun 2021 - 28 Jun 2021	CMMT CMSB CMSB	EMPLOYEES PROVIDENT FUND BOARD [SSH] EMPLOYEES PROVIDENT FUND BOARD [SSH] EMPLOYEES PROVIDENT FUND BOARD [SSH]	296 -2,993 -792	286,030 61,166 64,160	13.552
28 Jun 2021 - 28 Jun 2021 24 Jun 2021 - 24 Jun 2021 23 Jun 2021 - 23 Jun 2021 29 Jun 2021 - 29 Jun 2021 28 Jun 2021 - 28 Jun 2021 25 Jun 2021 - 29 Jun 2021	CMMT CMSB CMSB CMSB	EMPLOYEES PROVIDENT FUND BOARD [SSH] EMPLOYEES PROVIDENT FUND BOARD [SSH] EMPLOYEES PROVIDENT FUND BOARD [SSH] LEMBAGA TABUNG HAJI [SSH]	296 -2,993 -792 -880	286,030 61,166 64,160 83,245	13.552

**Disclaimer:** The Information in Insider Activity is extracted from <a href="https://www.shareinvestor.com/fundamental/insider trades">www.shareinvestor.com/fundamental/insider trades</a>. The information on this page is provided as a service to readers. It does not constitute financial advice and/or any investment recommendations. We assume no liability for damages resulting from or arising out of the use of such information. Whilst every effort is made to ensure accuracy, the information presented is not the official record of shareholder filings. Readers are advised to read the original filings on the Bursa Malaysia website at www.bursamalaysia.com





ffective Change Date	une 2021 - 03	Buyer/ Seller Name [Classification]	Bought / (Sold) ['000]	No. of Sha Trade	
3 Jun 2021 - 30 Jun 2021	CRG	DATO' SRI CHIANG FONG YEE [DIR/CEO]	216	247,874	30.767
2 Jul 2021 - 02 Jul 2021 2 Jul 2021 - 02 Jul 2021	CVIEW	PUAN SADIAH BINTI SULEIMAN [SSH] ENCIK MUNAWIR BIN KHADRI [SSH]	-190 -190	17,913 7,880	7.88
2 Jul 2021 - 02 Jul 2021	CVIEW	NEOASAS TEKNIK SDN. BHD. [SSH]	-190	7,880	7.88
4 Jun 2021 - 24 Jun 2021 D Jun 2021 - 30 Jun 2021	DAYANG DESTINI	URUSHARTA JAMAAH SDN BHD [SSH]  DATO' ROZABIL @ ROZAMUJIB BIN ABDUL RAHMAN [SSH]	-330 300	92,290 315,527	7.971
) Jun 2021 - 30 Jun 2021	DESTINI	DATO' ROZABIL @ ROZAMUJIB BIN ABDUL RAHMAN [DIR/CEO]	300	315,527	20.686
9 Jun 2021 - 29 Jun 2021 8 Jun 2021 - 28 Jun 2021	DIALOG	EMPLOYEES PROVIDENT FUND BOARD [SSH]  EMPLOYEES PROVIDENT FUND BOARD [SSH]	2,000	651,091 650,070	11.54
5 Jun 2021 - 25 Jun 2021	DIALOG	EMPLOYEES PROVIDENT FUND BOARD [SSH]	2,000	648,070	11.49
4 Jun 2021 - 24 Jun 2021 3 Jun 2021 - 23 Jun 2021	DIALOG	EMPLOYEES PROVIDENT FUND BOARD [SSH]  EMPLOYEES PROVIDENT FUND BOARD [SSH]	1,045	646,070 644,070	11.450
3 Jun 2021 - 28 Jun 2021 5 Jun 2021 - 25 Jun 2021	DIGI	EMPLOYEES PROVIDENT FUND BOARD [SSH]  EMPLOYEES PROVIDENT FUND BOARD [SSH]	538 99	1,167,407 1,166,869	15.015 15.008
3 Jun 2021 - 23 Jun 2021	DIGI	EMPLOYEES PROVIDENT FUND BOARD [SSH]	-100	1,166,770	15.007
5 Jun 2021 - 25 Jun 2021 5 Jun 2021 - 25 Jun 2021	DPHARMA DPHARMA	PERMODALAN NASIONAL BERHAD [SSH]  YAYASAN PELABURAN BUMIPUTRA [SSH]	282	338,424 338,424	47.913 47.913
5 Jun 2021 - 25 Jun 2021	DPHARMA	EMPLOYEES PROVIDENT FUND BOARD [SSH]	-132	58,927	8.343
4 Jun 2021 - 24 Jun 2021 4 Jun 2021 - 24 Jun 2021	DPHARMA DPHARMA	PERMODALAN NASIONAL BERHAD [SSH]  YAYASAN PELABURAN BUMIPUTRA [SSH]	1,718	338,141 338,141	47.873 47.873
3 Jun 2021 - 23 Jun 2021	DPHARMA	EMPLOYEES PROVIDENT FUND BOARD [SSH]	-2,550	59,059	8.361
9 Jun 2021 - 29 Jun 2021 4 Jun 2021 - 24 Jun 2021	DRBHCOM DRBHCOM	EMPLOYEES PROVIDENT FUND BOARD [SSH]  EMPLOYEES PROVIDENT FUND BOARD [SSH]	300	186,236 185,736	9.633
3 Jun 2021 - 23 Jun 2021	DRBHCOM	EMPLOYEES PROVIDENT FUND BOARD [SSH]	300	185,436	9.592
9 Jun 2021 - 29 Jun 2021 8 Jun 2021 - 28 Jun 2021	DSONIC	URUSHARTA JAMAAH SDN. BHD. [SSH]  MR CHEW BEN BEN [SSH]	600	238,696	8.274 17.357
9 Jun 2021 - 29 Jun 2021	DUFU	WONG SER YIAN [SSH]	-10	26,796	5.14
5 Jun 2021 - 25 Jun 2021 5 Jun 2021 - 25 Jun 2021	DUFU	MR LEE HUI-TA ALSO KNOWN AS LI HUI TA [SSH]  MR LEE HUI-TA ALSO KNOWN AS LI HUI TA [DIR/CEO]	72 72	106,046	20.339
5 Jun 2021 - 25 Jun 2021	DUFU	MADAM WANG KUEI-HUA [SSH]	72	66,522	12.759
5 Jun 2021 - 25 Jun 2021 5 Jun 2021 - 25 Jun 2021	DUFU	PERFECT FULL YEN SDN BHD [SSH]  LEE SU HUI-FEN ALSO KNOWN AS FLORA SU [SSH]	72	56,410 51,709	9.918
5 Jun 2021 - 25 Jun 2021	DUFU	LEE WEN-JUNG [SSH]	29	51,434	9.865
5 Jun 2021 - 25 Jun 2021 9 Jun 2021 - 01 Jul 2021	DUFU EATECH	PERFECT COMMERCE SDN. BHD. [SSH]  DATUK DATO' ABDUL HAK BIN MD. AMIN [SSH]	29 -906	51,369	9.853
5 Jun 2021 - 01 Jul 2021 5 Jun 2021 - 28 Jun 2021	EATECH	DATUK DATO' ABDUL HAK BIN MD. AMIN [SSH]  DATUK DATO' ABDUL HAK BIN MD. AMIN [SSH]	-956		
1 Jul 2021 - 01 Jul 2021 9 Jun 2021 - 29 Jun 2021	ECOHLDS ECOWLD	YAP NAM FEE [SSH] DATO' LEONG KOK WAH [SSH]	1,000	19,194 1,208,794	5.565 41.054
9 Jun 2021 - 29 Jun 2021 9 Jun 2021 - 29 Jun 2021	ECOWLD	DATO' LEONG KOK WAH [SSH]  DATO' LEONG KOK WAH [DIR/CEO]	-400 -400	1,208,794	41.054
9 Jun 2021 - 29 Jun 2021 9 Jun 2021 - 29 Jun 2021	ECOWLD ECOWLD	TAN SRI DATO' SRI LIEW KEE SIN [DIR/CEO]  TAN SRI DATO' SRI LIEW KEE SIN [SSH]	400	434,138 434,138	14.744
9 Jun 2021 - 29 Jun 2021	ECOWLD	TAN SRI ABDUL RASHID BIN ABDUL MANAF [SSH]	-400	238,875	8.113
9 Jun 2021 - 29 Jun 2021	ECOWLD	ECO WORLD DEVELOPMENT HOLDINGS SDN. BHD. [SSH]  TAN SRI ABDUL RASHID BIN ABDUL MANAF [DIR/CEO]	-400	238,875	8.113
9 Jun 2021 - 29 Jun 2021 9 Jun 2021 - 29 Jun 2021	ECOWLD ECOWLD	PUAN SRI ABDUL RASHID BIN ABDUL MANAF [DIR/CEO]  PUAN SRI DATIN SRI HOW TENG TENG [SSH]	-400 400	238,875 157,150	8.113 5.337
9 Jun 2021 - 30 Jun 2021	EITA	MR FU WING HOONG [DIR/CEO]	60	51,692	19.882
9 Jun 2021 - 30 Jun 2021 9 Jun 2021 - 30 Jun 2021	EITA	MR FU WING HOONG [SSH]  MADAM LEE PEK SEE [SSH]	60	51,692 51,650	19.882 19.865
1 Jul 2021 - 01 Jul 2021	EMETALL	DATIN TAN PAK SAY [SSH]	28	108,959	53.487
1 Jul 2021 - 01 Jul 2021 1 Jul 2021 - 01 Jul 2021	EMETALL	DATO' GOH CHENG HUAT [SSH]  DATO' GOH CHENG HUAT [DIR/CEO]	28	108,959 108,959	53.487 53.487
) Jun 2021 - 30 Jun 2021	EMETALL	DATO' GOH CHENG HUAT [SSH]	128	108,933	53.473
0 Jun 2021 - 30 Jun 2021 0 Jun 2021 - 30 Jun 2021	EMETALL EMETALL	DATIN TAN PAK SAY [SSH]  DATO' GOH CHENG HUAT [DIR/CEO]	128	108,931 108,931	53.474 53.473
5 Jun 2021 - 35 Jun 2021	EMETALL	DATO' GOH CHENG HUAT [SINCEO]	20	108,803	53.411
5 Jun 2021 - 25 Jun 2021	EMETALL	DATIN TAN PAK SAY [SSH]	20	108,803	53.411
5 Jun 2021 - 25 Jun 2021 4 Jun 2021 - 24 Jun 2021	EMETALL EMETALL	DATO' GOH CHENG HUAT [DIR/CEO]  DATO' GOH CHENG HUAT [DIR/CEO]	50	108,803	53.411
4 Jun 2021 - 24 Jun 2021	EMETALL	DATO' GOH CHENG HUAT [SSH]	50	108,783 108,783	53.401 53.401
4 Jun 2021 - 24 Jun 2021 1 Jul 2021 - 01 Jul 2021	EMETALL ENGTEX	DATIN TAN PAK SAY [SSH] DATO' NG HOOK [SSH]	200	114,766	26.302
1 Jul 2021 - 01 Jul 2021	ENGTEX	DATIN YAP SENG KUAN [DIR/CEO]	200	114,766	26.302
1 Jul 2021 - 01 Jul 2021 1 Jul 2021 - 01 Jul 2021	ENGTEX ENGTEX	DATIO' NG HOOK [DIR/CEO]  DATIN YAP SENG KUAN [SSH]	200	114,766 114,766	26.302 26.302
3 Jun 2021 - 28 Jun 2021	ENGTEX	DATIN YAP SENG KUAN [DIR/CEO]	250	114,566	26.256
3 Jun 2021 - 28 Jun 2021 3 Jun 2021 - 28 Jun 2021	ENGTEX ENGTEX	DATIN YAP SENG KUAN [SSH] DATO' NG HOOK [SSH]	250 250	114,566 114,566	26.256 26.256
3 Jun 2021 - 28 Jun 2021	ENGTEX	DATO' NG HOOK [DIR/CEO]	250	114,566	26.256
5 Jun 2021 - 25 Jun 2021 5 Jun 2021 - 25 Jun 2021	ESCERAM ESCERAM	MR WONG FOOK LIN [SSH]  MR WONG FOOK LIN [DIR/CEO]	246	70,260 70,260	13.927 13.927
9 Jun 2021 - 29 Jun 2021	F&N	EMPLOYEES PROVIDENT FUND BOARD [SSH]	173	46,794	12.758
3 Jun 2021 - 28 Jun 2021 5 Jun 2021 - 25 Jun 2021	FAJAR FAJAR	TAN SRI DATUK TA KIN YAN [SSH]  TAN SRI DATUK TA KIN YAN [SSH]	142 50	39,653 39,511	10.694
9 Jun 2021 - 30 Jun 2021	FARLIM	FARLIM HOLDING SDN. BHD. [SSH]	-30	70,173	45.857
9 Jun 2021 - 01 Jul 2021 4 Jun 2021 - 28 Jun 2021	FGV FGV	FEDERAL LAND DEVELOPMENT AUTHORITY (FELDA) [SSH] FEDERAL LAND DEVELOPMENT AUTHORITY (FELDA) [SSH]	2,996 4,204	2,861,646 2,858,651	78.441 78.359
9 Jun 2021 - 29 Jun 2021	GAMUDA	EMPLOYEES PROVIDENT FUND BOARD (EPF BOARD) [SSH]	2,500	367,549	14.62
5 Jun 2021 - 25 Jun 2021 O Jun 2021 - 30 Jun 2021	GAMUDA GDB	KUMPULAN WANG PERSARAAN (DIPERBADANKAN) [KWAP] [SSH] MADAM KOW POH GEK [DIR/CEO]	30 -120	206,578	8.220
5 Jun 2021 - 25 Jun 2021	GDB	MR CHEAH HAM CHEIA [DIR/CEO]	152,950	458,850	48.944
5 Jun 2021 - 25 Jun 2021 5 Jun 2021 - 25 Jun 2021	GDB GDB	CHC HOLDINGS SDN. BHD. [SSH]  MR CHEAH HAM CHEIA [SSH]	152,950 152,950	458,850 458,850	48.944 48.944
5 Jun 2021 - 25 Jun 2021	GDB	MR ALEXANDER LO TZONE LEONG [DIR/CEO]	65,846	197,539	21.071
5 Jun 2021 - 25 Jun 2021 5 Jun 2021 - 25 Jun 2021	GDB GDB	MR ALEXANDER LO TZONE LEONG [SSH] MR CHEAH HAM CHEIA [DIR/CEO]	65,846 122,360	197,539 122,360	21.071 48.944
5 Jun 2021 - 25 Jun 2021 5 Jun 2021 - 25 Jun 2021	GDB	MR CHEAH HAM CHEIA [DIR/CEO]  MR ALEXANDER LO TZONE LEONG [DIR/CEO]	52,677	52,677	21.071
5 Jun 2021 - 25 Jun 2021	GDB GDB	MR CHEAH JUN KAI [DIR/CEO]	775	2,325	0.248
5 Jun 2021 - 25 Jun 2021 5 Jun 2021 - 25 Jun 2021	GDB	MR CHEAH JUN KAI [DIR/CEO]  TAN SRI DATO' IR HJ. ZAINI BIN OMAR [DIR/CEO]	620 175	620 525	0.248
5 Jun 2021 - 25 Jun 2021	GDB GDB	DATUK SR CHIA LUI MENG [DIR/CEO]  MADAM KOW POH GEK [DIR/CEO]	150	450 250	0.048
5 Jun 2021 - 25 Jun 2021 5 Jun 2021 - 25 Jun 2021	GDB	MADAM KOW POH GEK [DIR/CEO]  TAN SRI DATO' IR HJ. ZAINI BIN OMAR [DIR/CEO]	150	250 140	0.027
5 Jun 2021 - 25 Jun 2021	GDB	DATUK SR CHIA LUI MENG [DIR/CEO]	120	120	0.048
5 Jun 2021 - 25 Jun 2021 1 Jul 2021 - 01 Jul 2021	GDB GENETEC	MADAM KOW POH GEK [DIR/CEO]  MR CHEN KHAI VOON [SSH]	120 260	9,142	0.048 18.163
9 Jun 2021 - 29 Jun 2021	GENP	EMPLOYEES PROVIDENT FUND BOARD [SSH]	25	124,157	13.838
4 Jun 2021 - 24 Jun 2021 9 Jun 2021 - 29 Jun 2021	GREENYB	MR THAM KIN WAI [DIR/CEO]  EMPLOYEES PROVIDENT FUND BOARD ("EPF BOARD") [SSH]	-172 -55	2,000 127,784	0.599
3 Jun 2021 - 29 Jun 2021	GTRONIC	LEMBAGA TABUNG HAJI [SSH]	918	34,529	
5 Jun 2021 - 25 Jun 2021 2 Jul 2021 - 02 Jul 2021	GTRONIC HANDAL	LEMBAGA TABUNG HAJI (SSH)  MR SUNILDEEP SINGH DHALIWAL [DIR/CEO]	500	33,611 69,769	5.02 30.38
2 Jul 2021 - 02 Jul 2021 2 Jul 2021 - 02 Jul 2021	HANDAL	MR SUNILDEEP SINGH DHALIWAL [DIR/CEO]  MR SUNILDEEP SINGH DHALIWAL [SSH]	20	69,769	30.38
3 Jun 2021 - 28 Jun 2021	HANDAL	MR SUNILDEEP SINGH DHALIWAL [DIR/CEO]	51	69,749	30.370
3 Jun 2021 - 28 Jun 2021 9 Jun 2021 - 29 Jun 2021	HANDAL HARTA	MR SUNILDEEP SINGH DHALIWAL [SSH] EMPLOYEES PROVIDENT FUND BOARD [SSH]	408	69,749 261,932	30.370 7.642
9 Juli 2021 - 29 Juli 2021	HARTA	EMPLOYEES PROVIDENT FUND BOARD [SSH]	411	261,524	7.63
3 Jun 2021 - 28 Jun 2021		MR KUAN KAM PENG [SSH]			37.006
	HARTA HARTA	EMPLOYEES PROVIDENT FUND BOARD [SSH]	-10,000	1,268,421 261,113	7.618
8 Jun 2021 - 28 Jun 2021 8 Jun 2021 - 28 Jun 2021 5 Jun 2021 - 25 Jun 2021 4 Jun 2021 - 24 Jun 2021	_		-10,000 -188		_
3 Jun 2021 - 28 Jun 2021 3 Jun 2021 - 28 Jun 2021 5 Jun 2021 - 25 Jun 2021	HARTA	EMPLOYEES PROVIDENT FUND BOARD [SSH]	-	261,113	7.618

Effective Change Date	Stock Name	Buyer/ Seller Name [Classification]	Bought / (Sold)	No. of Sha Trade	
Effective Change Date	Stock Name	Buyer/ Selier Name [Classification]	['000] Total	Total	% Held
28 Jun 2021 - 28 Jun 2021 28 Jun 2021 - 28 Jun 2021	HEXTAR HEXTAR	DATO' ONG CHOO MENG [SSH]  DATO' ONG CHOO MENG [DIR/CEO]	338,006 338,006	901,348 901,348	68.643 68.643
28 Jun 2021 - 28 Jun 2021	HEXTAR	HEXTAR HOLDINGS SDN. BHD. [SSH]	306,663	817,767	62.278
28 Jun 2021 - 28 Jun 2021 28 Jun 2021 - 28 Jun 2021	HEXTAR HEXTAR	DATO' ONG SOON HO [DIR/CEO]  DATO' ONG SOON HO [SSH]	306,663 306,663	817,767 817,767	62.278 62.278
28 Jun 2021 - 28 Jun 2021	HEXTAR	MADAM LEE CHOOI KENG [DIR/CEO]	763	2,033	0.155
30 Jun 2021 - 01 Jul 2021 30 Jun 2021 - 01 Jul 2021	HHGROUP	POLARGAS SDN. BHD. [SSH]  MR LIM ENG YAT [SSH]	55 55	9,812 9,812	7.073
23 Jun 2021 - 23 Jun 2021 23 Jun 2021 - 23 Jun 2021	HIAPTEK	TS LAW INVESTMENTS LIMITED [SSH]  TAN SRI DATO' LAW TIEN SENG [DIR/CEO]	55,033 55,033	492,713 492,713	28.576 28.576
23 Jun 2021 - 23 Jun 2021	HIAPTEK	TAN SRI DATO' LAW TIEN SENG [DIR/CEO]	35,033	437,681	28.238
23 Jun 2021 - 23 Jun 2021 29 Jun 2021 - 29 Jun 2021	HLBANK	TS LAW INVESTMENTS LIMITED [SSH]  EMPLOYEES PROVIDENT FUND BOARD [SSH]	35,033 -125	437,681 213,454	28.238 10.23
28 Jun 2021 - 28 Jun 2021 25 Jun 2021 - 25 Jun 2021	HLBANK HLBANK	EMPLOYEES PROVIDENT FUND BOARD [SSH]  EMPLOYEES PROVIDENT FUND BOARD [SSH]	220 -135	213,580 213,360	10.236
24 Jun 2021 - 24 Jun 2021	HLBANK	EMPLOYEES PROVIDENT FUND BOARD [SSH]	324	213,495	10.232
23 Jun 2021 - 23 Jun 2021 01 Jul 2021 - 01 Jul 2021	HLBANK	EMPLOYEES PROVIDENT FUND BOARD [SSH]  MADAM TANG SING NGIIK [SSH]	400 498	213,171	10.216 58.924
30 Jun 2021 - 30 Jun 2021 30 Jun 2021 - 28 Jul 2021	HSL IBHD	MADAM TANG SING NGIIK [SSH]  TAN SRI LIM KIM HONG [DIR/CEO]	400 1,326	323,298 768,751	58.834 67.667
28 Jun 2021 - 30 Jun 2021	IBHD	TAN SRI LIM KIM HONG [SIN]	1,326	768,751	67.667
28 Jun 2021 - 30 Jun 2021 28 Jun 2021 - 30 Jun 2021	IBHD IBHD	SUMUR VENTURES SDN BHD [SSH] SUMURWANG SDN BHD [SSH]	1,326 1,326	735,177 649,587	64.712 57.179
4 Jun 2021 - 25 Jun 2021	IBHD	TAN SRI LIM KIM HONG [DIR/CEO]	3,403	767,425	67.551
4 Jun 2021 - 25 Jun 2021 4 Jun 2021 - 25 Jun 2021	IBHD IBHD	TAN SRI LIM KIM HONG [SSH] SUMUR VENTURES SDN BHD [SSH]	3,403 2,512	767,425 733,851	67.551 64.596
4 Jun 2021 - 25 Jun 2021 4 Jun 2021 - 25 Jun 2021	IBHD-PA	SUMURWANG SDN BHD [SSH]  TAN SRI LIM KIM HONG [DIR/CEO]	2,512 2,162	648,261 592,324	57.062 82.127
4 Jun 2021 - 25 Jun 2021	IBHD-PA	TAN SRI LIM KIM HONG [SSH]	2,162	592,324	82.127
4 Jun 2021 - 25 Jun 2021 4 Jun 2021 - 25 Jun 2021	IBHD-PA	SUMUR VENTURES SDN BHD [SSH] SUMURWANG SDN BHD [SSH]	500	570,412 502,084	79.089 69.615
1 Mar 2020 - 31 Mar 2020	ICON IGBREIT	DATO' SRI HADIAN BIN HASHIM [DIR/CEO]	1,491 42	16,591	2.535
9 Jun 2021 - 29 Jun 2021 8 Jun 2021 - 28 Jun 2021	IGBREIT	EMPLOYEES PROVIDENT FUND BOARD ("EPF BOARD") [SSH] EMPLOYEES PROVIDENT FUND BOARD ("EPF BOARD") [SSH]	24	372,488 372,446	10.444
5 Jun 2021 - 25 Jun 2021 4 Jun 2021 - 24 Jun 2021	IGBREIT IGBREIT	EMPLOYEES PROVIDENT FUND BOARD ("EPF BOARD") [SSH]  EMPLOYEES PROVIDENT FUND BOARD ("EPF BOARD") [SSH]	33	372,422 372,422	10.442
3 Jun 2021 - 23 Jun 2021	IGBREIT	EMPLOYEES PROVIDENT FUND BOARD ("EPF BOARD") [SSH]	45	372,389	10.441
9 Jun 2021 - 29 Jun 2021 8 Jun 2021 - 28 Jun 2021	IHH	EMPLOYEES PROVIDENT FUND BOARD [SSH]  EMPLOYEES PROVIDENT FUND BOARD [SSH]	-265 -3	843,337 843,602	9.606
5 Jun 2021 - 25 Jun 2021	IHH	EMPLOYEES PROVIDENT FUND BOARD [SSH]	-840	843,604	9.609
24 Jun 2021 - 24 Jun 2021 23 Jun 2021 - 23 Jun 2021	IHH	EMPLOYEES PROVIDENT FUND BOARD [SSH]  EMPLOYEES PROVIDENT FUND BOARD [SSH]	-596 -1	844,445 845,041	9.619
9 Jun 2021 - 29 Jun 2021	IJM	KUMPULAN WANG PERSARAAN (DIPERBADANKAN) [SSH]	465	333,886	9.25
3 Jun 2021 - 23 Jun 2021 11 Jul 2021 - 01 Jul 2021	IJM	DATO' SERI ISMAIL @ FAROUK BIN ABDULLAH [DIR/CEO]	260 10,037	221,904 619,249	6.145 50.091
1 Jul 2021 - 01 Jul 2021 1 Jul 2021 - 01 Jul 2021	IMPIANA	DATO' SERI ISMAIL @ FAROUK BIN ABDULLAH [SSH] IMPIANA SDN BHD [SSH]	10,037 10,037	619,249 354,362	50.091 28.664
1 Jul 2021 - 01 Jul 2021	INARI	KUMPULAN WANG PERSARAAN (DIPERBADANKAN) [SSH]	346	339,870	10.156
9 Jun 2021 - 29 Jun 2021 8 Jun 2021 - 28 Jun 2021	INARI	EMPLOYEES PROVIDENT FUND BOARD [SSH]  EMPLOYEES PROVIDENT FUND BOARD [SSH]	-13 -2,344	278,383 278,396	8.319 8.319
5 Jun 2021 - 25 Jun 2021	INARI	EMPLOYEES PROVIDENT FUND BOARD [SSH]	1,184	280,739	8.389
24 Jun 2021 - 24 Jun 2021 25 Jun 2021 - 25 Jun 2021	INARI	EMPLOYEES PROVIDENT FUND BOARD [SSH]  KUMPULAN WANG PERSARAAN (DIPERBADANKAN) [SSH]	-2,838 620	279,555 339,524	8.354 10.146
23 Jun 2021 - 23 Jun 2021	INARI	EMPLOYEES PROVIDENT FUND BOARD [SSH]	620	282,393	8.439
9 Jun 2021 - 29 Jun 2021 8 Jun 2021 - 29 Jun 2021	IOIPG	EMPLOYEES PROVIDENT FUND BOARD [SSH]  MISS LEE YOKE HAR [DIR/CEO]	-62 3,237	450,700 4,194	0.076
25 Jun 2021 - 25 Jun 2021 30 Jun 2021 - 30 Jun 2021	IOIPG IPMUDA	EMPLOYEES PROVIDENT FUND BOARD [SSH]  MR WONG KICHIN [SSH]	-2,374 -1,288	450,761	8.187
0 Jun 2021 - 30 Jun 2021	IPMUDA	MENTARI MAKSIMA SDN BHD [SSH]	-1,288		
28 Jun 2021 - 29 Jun 2021 28 Jun 2021 - 29 Jun 2021	IPMUDA IPMUDA	MR WONG KICHIN [SSH]  MENTARI MAKSIMA SDN BHD [SSH]	-1,775 -1,775	5,145 5,145	5.071
28 Jun 2021 - 28 Jun 2021	IPMUDA	ENCIK JEEFRI BIN MUHAMAD YUSUP [DIR/CEO]	100	3,300	3.253
24 Jun 2021 - 25 Jun 2021 24 Jun 2021 - 25 Jun 2021	IPMUDA IPMUDA	MR WONG KICHIN [SSH]  MENTARI MAKSIMA SDN BHD [SSH]	-1,130 -1,130	6,920	6.821
9 Jun 2021 - 29 Jun 2021	IREKA	GREENWAY URBAN TRAFFIC (EUROPE) CO. LTD. [SSH]	-15,836	200.000	40.700
o1 Jul 2021 - 01 Jul 2021 o1 Jul 2021 - 01 Jul 2021	IRIS IRIS	DR POH SOON SIM [SSH] DR POH SOON SIM [DIR/CEO]	324 324	388,090 388,090	12.799 12.799
30 Jun 2021 - 30 Jun 2021 30 Jun 2021 - 30 Jun 2021	IRIS IRIS	DR POH SOON SIM [DIR/CEO]  DR POH SOON SIM [SSH]	176 176	387,766 387,766	12.779 12.779
5 Jun 2021 - 25 Jun 2021	JHM	MR CHEAH CHOON GHEE [SSH]	-5,000	76,271	13.679
5 Jun 2021 - 25 Jun 2021 5 Jun 2021 - 25 Jun 2021	JHM	MR CHEAH CHOON GHEE [DIR/CEO]  MR ONG HOCK SEONG [SSH]	-5,000 -10,474	76,271 70,510	13.679 12.645
5 Jun 2021 - 25 Jun 2021	JHM	NOBLE MATTERS SDN. BHD. [SSH]	-5,000	70,441	12.633
8 Jun 2021 - 30 Jun 2021 5 Jun 2021 - 25 Jun 2021	KAB	KINGTON TONG KUM LOONG [SSH] KINGTON TONG KUM LOONG [SSH]	365 512	163,898 163,533	9.687 9.666
0 Jun 2021 - 30 Jun 2021	KARYON KARYON	MADAM TEOH KOOI KIM [SSH]	500	101,755	21.39
0 Jun 2021 - 30 Jun 2021 0 Jun 2021 - 30 Jun 2021	KARYON	DR CHUA KEE LAM [DIR/CEO] DR CHUA KEE LAM [SSH]	500	64,178	13.5
0 Jun 2021 - 30 Jun 2021 0 Jun 2021 - 30 Jun 2021	KARYON	MR CHUA LING HONG [DIR/CEO]  MR CHUA LING HONG [SSH]	500 500	64,178 64,178	13.49 13.49
0 Jun 2021 - 30 Jun 2021	KARYON	MADAM CHUA LING LEE [SSH]	500	64,178	13.5
8 Jun 2021 - 28 Jun 2021 0 Jun 2021 - 30 Jun 2021	KERJAYA KGB	EMPLOYEES PROVIDENT FUND BOARD [SSH]  STANDARD LIFE ABERDEEN PLC [SSH]	-113 -14	84,709 17,585	6.846 5.47
9 Jun 2021 - 30 Jun 2021	KGB	ABERDEEN ASSET MANAGEMENT PLC [SSH]	-14	17,585	5.47
9 Jun 2021 - 29 Jun 2021 5 Jun 2021 - 25 Jun 2021	KGB KGB	EMPLOYEES PROVIDENT FUND BOARD [SSH]  ABERDEEN ASSET MANAGEMENT PLC [SSH]	318 -14	16,203 17,599	5.04
5 Jun 2021 - 25 Jun 2021 4 Jun 2021 - 24 Jun 2021	KGB KGB	STANDARD LIFE ABERDEEN PLC [SSH] STANDARD LIFE ABERDEEN PLC [SSH]	-14 -840	17,599 17,613	5.474 5.478
4 Jun 2021 - 24 Jun 2021	KGB	ABERDEEN ASSET MANAGEMENT PLC [SSH]	-840	17,613	5.478
4 Jun 2021 - 24 Jun 2021 0 Jun 2021 - 30 Jun 2021	KGB KHIND	ABERDEEN STANDARD INVESTMENTS (MALAYSIA) SDN. BHD. [SSH] CHENG PING KEAT [DIR/CEO]	-822 1,171	16,784 22,159	5.221 55.316
0 Jun 2021 - 30 Jun 2021	KHIND	KOH GUAT KUAN [SSH]	1,171	2,245	5.605
9 Jun 2021 - 30 Jun 2021 9 Jun 2021 - 30 Jun 2021	KIALIM	DATUK NG YENG KENG @ NG KA HIAT [SSH] DATUK NG YENG KENG @ NG KA HIAT [DIR/CEO]	-427 -427	30,148 30,148	48.675 48.675
9 Jun 2021 - 30 Jun 2021 9 Jun 2021 - 30 Jun 2021	KIALIM	MISS GOH MAY LEE [SSH] MR NG CHIN KANG [SSH]	-427 -427	29,231 13,018	47.194 21.018
9 Jun 2021 - 30 Jun 2021	KIALIM	MR NG CHIN KANG [DIR/CEO]	-427	13,018	21.018
9 Jun 2021 - 30 Jun 2021 9 Jun 2021 - 30 Jun 2021	KIALIM	KIA LIM TIMBER TRADING SDN. BHD. [SSH]  NG HOO TEE HOLDINGS SDN. BHD. [SSH]	-427 -427	13,018 5,954	21.018 9.613
19 Jun 2021 - 29 Jun 2021	KLCC	EMPLOYEES PROVIDENT FUND BOARD [SSH]	73	177,116	9.811
9 Jun 2021 - 29 Jun 2021 8 Jun 2021 - 28 Jun 2021	KLCC	EMPLOYEES PROVIDENT FUND BOARD [SSH]  EMPLOYEES PROVIDENT FUND BOARD [SSH]	73 34	177,116 177,043	9.811 9.807
28 Jun 2021 - 28 Jun 2021	KLCC	EMPLOYEES PROVIDENT FUND BOARD [SSH]	34	177,043	9.807
25 Jun 2021 - 25 Jun 2021 25 Jun 2021 - 25 Jun 2021	KLCC	EMPLOYEES PROVIDENT FUND BOARD [SSH] EMPLOYEES PROVIDENT FUND BOARD [SSH]	160 160	177,010 177,010	9.805 9.805
4 Jun 2021 - 24 Jun 2021	KLCC	EMPLOYEES PROVIDENT FUND BOARD [SSH]	200	176,850	9.796
4 Jun 2021 - 24 Jun 2021 3 Jun 2021 - 23 Jun 2021	KLCC	EMPLOYEES PROVIDENT FUND BOARD [SSH]  EMPLOYEES PROVIDENT FUND BOARD [SSH]	200 129	176,850 176,650	9.796 9.785
3 Jun 2021 - 23 Jun 2021	KLCC KLK	EMPLOYEES PROVIDENT FUND BOARD [SSH] EMPLOYEES PROVIDENT FUND BOARD [SSH]	129	176,650	9.785
9 Jun 2021 - 29 Jun 2021 4 Jun 2021 - 24 Jun 2021	KLK	EMPLOYEES PROVIDENT FUND BOARD [SSH]  EMPLOYEES PROVIDENT FUND BOARD [SSH]	190 98	164,584 164,394	15.263 15.243
23 Jun 2021 - 23 Jun 2021 28 Jun 2021 - 29 Jun 2021	KLK KOSSAN	EMPLOYEES PROVIDENT FUND BOARD [SSH]	115	164,296	15.234
	KUSSAN	EMPLOYEES PROVIDENT FUND BOARD [SSH]	-272	223,731	8.768

28 Jun 2021 - 29 Jun 2021 KOSSAN EMPLOYEES PROVIDENT FUND BOARD [SSH]

-272 223,731 8.768

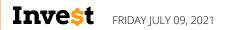


fective Change Date	Stock Name	Buyer/ Seller Name [Classification]		No. of Sha Trade	['000]
Jun 2021 - 25 Jun 2021	KOSSAN	EMPLOYEES PROVIDENT FUND BOARD [SSH]	Total -272	<b>Total</b> 224,004	% He 8.779
Jun 2021 - 25 Jun 2021 Jun 2021 - 24 Jun 2021	КРЈ КРЈ	EMPLOYEES PROVIDENT FUND BOARD [SSH]  EMPLOYEES PROVIDENT FUND BOARD [SSH]	-3,000 -1,829	608,950 611,950	
Jun 2021 - 29 Jun 2021	KPOWER	DATO' DR IR. TS. MOHD ABDUL KARIM BIN ABDULLAH [SSH]	-7,300	139,088	30.749
Jun 2021 - 29 Jun 2021 Jun 2021 - 29 Jun 2021	KPOWER KPOWER	DATO' DR IR. TS. MOHD ABDUL KARIM BIN ABDULLAH [DIR/CEO]  ENCIK MUSTAKIM BIN MAT NUN [SSH]	-7,300 7,300	139,088 76,615	16.938
Jun 2021 - 29 Jun 2021 Jun 2021 - 29 Jun 2021	KPOWER KPOWER	ENCIK MUSTAKIM BIN MAT NUN [DIR/CEO]  CIK SARAH AZREEN BINTI ABDUL SAMAT [DIR/CEO]	7,300 7,300	76,615 70,573	16.938
Jun 2021 - 29 Jun 2021	KPOWER	GRAND DEAL VISION SDN. BHD [SSH]	7,300	70,573	15.602
Jun 2021 - 29 Jun 2021 Jun 2021 - 25 Jun 2021	KPOWER	CIK SARAH AZREEN BINTI ABDUL SAMAT [SSH]  DATIN TOH SIEW CHUON [DIR/CEO]	7,300	70,573 225,850	15.602 56.442
Jun 2021 - 25 Jun 2021	KPPROP	JAVAWANA SDN BHD [SSH]	200	225,850	56.442
Jun 2021 - 25 Jun 2021 Jun 2021 - 25 Jun 2021	KPPROP KPPROP	DATIN TOH SIEW CHUON [SSH]  DATUK TEE ENG HO [SSH]	200	225,850 225,850	56.442
Jun 2021 - 25 Jun 2021 Jun 2021 - 25 Jun 2021	KPPROP KPPROP	MR TEE ENG SENG [SSH] MR TEE ENG SENG [DIR/CEO]	200	225,850 225,850	56.442
Jun 2021 - 25 Jun 2021	KSENG	DATO' HO CHENG CHONG @ HO KIAN HOCK [SSH]	271	127,886	35.59
Jun 2021 - 25 Jun 2021 Jun 2021 - 25 Jun 2021	KSENG	DATO' HO CHENG CHONG @ HO KIAN HOCK [DIR/CEO]  MR HO KIM SWEE @ HO KIAN GUAN [SSH]	271	127,886 127,382	35.59 35.45
Jun 2021 - 25 Jun 2021 Jun 2021 - 25 Jun 2021	KSENG	MR HO KIM SWEE @ HO KIAN GUAN [DIR/CEO] HO YEOW KOON & SONS PTE LTD [SSH]	271	127,382 80,174	35.45 22.31
Jun 2021 - 28 Jun 2021	KSSC	ZAINAL RASHID BIN HAJI MOHD EUSOFF [DIR/CEO]	-100		
Jul 2021 - 01 Jul 2021 Jun 2021 - 30 Jun 2021	M3TECH M3TECH	MR CHEW SHIN YONG MARK [DIR/CEO]  MR CHEW SHIN YONG MARK [DIR/CEO]	-27,905 -2,095	8,325 36,230	0.977 4.251
Jun 2021 - 28 Jun 2021	MALAKOF MALAKOF	EMPLOYEES PROVIDENT FUND BOARD [SSH] EMPLOYEES PROVIDENT FUND BOARD [SSH]	0.5	631,143	12.91
Jun 2021 - 24 Jun 2021 Jun 2021 - 30 Jun 2021	MALTON	TAN SRI LIM SIEW CHOON [SSH]	-500 390	631,142 218,691	41.40
Jun 2021 - 30 Jun 2021 Jun 2021 - 29 Jun 2021	MALTON MATRIX	TAN SRI LIM SIEW CHOON [DIR/CEO]  EMPLOYEES PROVIDENT FUND BOARD [SSH]	390 225	218,691 83,269	41.40 9.981
Jun 2021 - 24 Jun 2021	MATRIX	EMPLOYEES PROVIDENT FUND BOARD [SSH]	300	83,044	9.954
Jun 2021 - 23 Jun 2021 Jun 2021 - 29 Jun 2021	MATRIX MAYBANK	EMPLOYEES PROVIDENT FUND BOARD [SSH]  EMPLOYEES PROVIDENT FUND BOARD [SSH]	300 4,000	82,744 1,663,889	9.919
Jun 2021 - 29 Jun 2021	MAYBANK	AMANAHRAYA TRUSTEES BERHAD - AMANAH SAHAM BUMIPUTERA [SSH]	110,706	4,077,862	34.87
Jun 2021 - 29 Jun 2021 Jun 2021 - 29 Jun 2021	MAYBANK MAYBANK	PERMODALAN NASIONAL BERHAD [SSH]  YAYASAN PELABURAN BUMIPUTRA ("YPB") [SSH]	22,993	849,639 849,639	7.266 7.266
Jun 2021 - 28 Jun 2021 Jun 2021 - 25 Jun 2021	MAYBANK MAYBANK	EMPLOYEES PROVIDENT FUND BOARD [SSH]  EMPLOYEES PROVIDENT FUND BOARD [SSH]	680 -1,064	1,618,911 1,618,232	13.84
Jun 2021 - 24 Jun 2021	MAYBANK	EMPLOYEES PROVIDENT FUND BOARD [SSH]	-702	1,619,296	13.84
Jun 2021 - 23 Jun 2021 Jun 2021 - 25 Jun 2021	MAYBANK MENANG	EMPLOYEES PROVIDENT FUND BOARD [SSH]  DATO' LEE CHIN HWA [SSH]	1,597	1,619,998 41,157	13.85 8.560
Jun 2021 - 25 Jun 2021	MENANG	MR LEE MIN HUAT [DIR/CEO]	13,000	18,473	3.842
Jun 2021 - 25 Jun 2021 Jun 2021 - 24 Jun 2021	MFLOUR MHB	TUN ARSHAD BIN AYUB [DIR/CEO]  CITIGROUP NOMINEES (TEMPATAN) SDN BHD URUSHARTA JAMAAH SDN BHD	16	12,956 81,937	5.121
Jul 2021 - 01 Jul 2021	MICROLN	(1)-IC [SSH]  MR MONTEIRO GERARD CLAIR [DIR/CEO]	250	250	0.104
Jun 2021 - 30 Jun 2021	MICROLN	DATO' SERI MOHD KHAIRI BIN DATO' MAT JAHYA [SSH]	-320	39,680	16.44
Jun 2021 - 30 Jun 2021 Jun 2021 - 29 Jun 2021	MICROLN	DATO' SERI MOHD KHAIRI BIN DATO' MAT JAHYA [DIR/CEO]  OMESTI BERHAD [SSH]	-320 88	39,680 129,551	16.44 53.69
Jun 2021 - 29 Jun 2021 Jun 2021 - 25 Jun 2021	MICROLN MICROLN	OMESTI HOLDINGS BERHAD [SSH] OMESTI BERHAD [SSH]	88	129,551	53.69 53.65
Jun 2021 - 25 Jun 2021	MICROLN	OMESTI BERNAD (SSH) OMESTI HOLDINGS BERHAD (SSH)	81	129,463 129,463	53.65
Jun 2021 - 28 Jun 2021 Jun 2021 - 28 Jun 2021	MIKROMB MIKROMB	MR LOW KHEK HENG @ LOW CHOON HUAT [SSH]  MR MICHAEL AW MING HAN [DIR/CEO]	834 1,151	100,491	17.05 3.769
Jun 2021 - 24 Jun 2021	MIKROMB	MR MICHAEL AW MING HAN [DIR/CEO]	1,000	21,058	3.574
Jun 2021 - 30 Jun 2021 Jun 2021 - 29 Jun 2021	MILUX	DATUK KHOO TECK KEE [DIR/CEO]  EMPLOYEES PROVIDENT FUND BOARD [SSH]	200	501,593	0.085
Jun 2021 - 28 Jun 2021 Jun 2021 - 25 Jun 2021	MISC	EMPLOYEES PROVIDENT FUND BOARD [SSH]	637	501,369	11.23
Jun 2021 - 25 Jun 2021	MISC	EMPLOYEES PROVIDENT FUND BOARD [SSH]  EMPLOYEES PROVIDENT FUND BOARD [SSH]	-70	500,732 500,403	11.22
Jun 2021 - 23 Jun 2021 Jun 2021 - 28 Jun 2021	MISC MSNIAGA	EMPLOYEES PROVIDENT FUND BOARD [SSH]  SHAPADU CAPITAL SDN. BHD. [SSH]	200 259	500,473 14,532	11.21 24.06
Jun 2021 - 25 Jun 2021	MSNIAGA	SHAPADU CAPITAL SDN. BHD. [SSH]	37	14,273	23.63
Jun 2021 - 30 Jun 2021 Jun 2021 - 30 Jun 2021	MTOUCHE	CREDIT SUISSE AG [SSH]  CREDIT SUISSE GROUP AG [SSH]	3,000	61,998	6.69
Jun 2021 - 28 Jun 2021	MTOUCHE	CREDIT SUISSE AG [SSH]	6,000	58,998	6.37
Jun 2021 - 28 Jun 2021 Jun 2021 - 25 Jun 2021	MTOUCHE	CREDIT SUISSE GROUP AG [SSH]  CREDIT SUISSE GROUP AG [SSH]	6,000 17,858	58,998 52,998	5.72
Jun 2021 - 25 Jun 2021 Jul 2021 - 01 Jul 2021	MTOUCHE MUDA	CREDIT SUISSE AG [SSH]  DATIN KHOO SAW SIM [SSH]	17,858 94	52,998 65,402	5.72 21.43
Jul 2021 - 01 Jul 2021	MUDA	PRESTIGE ELEGANCE (M) SDN BHD [SSH]	94	65,402	21.43
Jul 2021 - 01 Jul 2021 Jun 2021 - 30 Jun 2021	MUDA	ASIA FILE CORPORATION BHD [SSH]  TAN SRI LIM GUAN TEIK [SSH]	94	65,402 128,016	21.44
Jun 2021 - 30 Jun 2021	MUDA	DATUK WIRA LIM CHIUN CHEONG [DIR/CEO]	30	128,016	41.96
Jun 2021 - 30 Jun 2021 Jun 2021 - 30 Jun 2021	MUDA	PUAN SRI TEOW SOOK INN @ TEO AH KIANG [SSH]  TAN SRI LIM GUAN TEIK [DIR/CEO]	30	128,016 128,016	41.96
Jun 2021 - 30 Jun 2021	MUDA MUDA	DATUK WIRA LIM CHIUN CHEONG [SSH] DATO' LIM SOON HUAT [SSH]	30 169	128,016	41.96
Jun 2021 - 01 Jul 2021 Jun 2021 - 24 Jun 2021	MUDA	DATO' LIM SOON HUAT [SSH]  DATO' LIM SOON HUAT [SSH]	8	69,234 69,065	22.64
Jun 2021 - 24 Jun 2021 Jun 2021 - 24 Jun 2021	MUDA MUDA	DATIN KHOO SAW SIM [SSH] PRESTIGE ELEGANCE (M) SDN BHD [SSH]	8	65,308 65,308	21.40
Jun 2021 - 24 Jun 2021	MUDA	ASIA FILE CORPORATION BHD [SSH]	8	65,308	21.40
Jun 2021 - 25 Jun 2021 Jun 2021 - 25 Jun 2021	MUDA	TAN SRI LIM GUAN TEIK [DIR/CEO] PUAN SRI TEOW SOOK INN @ TEO AH KIANG [SSH]	30	127,986 127,986	41.95
Jun 2021 - 25 Jun 2021 Jun 2021 - 25 Jun 2021	MUDA MUDA	DATUK WIRA LIM CHIUN CHEONG [DIR/CEO]  DATUK WIRA LIM CHIUN CHEONG [SSH]	30	127,986 127,986	41.95
Jun 2021 - 25 Jun 2021	MUDA	PUAN SRI TEOW SOOK INN @ TEO AH KIANG [SSH]	30	127,986	41.95
Jul 2021 - 01 Jul 2021 Jun 2021 - 29 Jun 2021	MYEG MYEG	KUMPULAN WANG PERSARAAN (DIPERBADANKAN) [SSH]  EMPLOYEES PROVIDENT FUND BOARD [SSH]	-406 -1,295	230,317 275,861	7.667
Jun 2021 - 28 Jun 2021	MYEG	EMPLOYEES PROVIDENT FUND BOARD [SSH]	-2,057	277,156	7.701
Jun 2021 - 25 Jun 2021 Jun 2021 - 23 Jun 2021	MYEG MYEG	EMPLOYEES PROVIDENT FUND BOARD [SSH] EMPLOYEES PROVIDENT FUND BOARD [SSH]	-690 -2,101	279,213 279,903	7.756
Jun 2021 - 28 Jun 2021 Jun 2021 - 28 Jun 2021	NESTCON NESTCON	DATUK IR DR LIM JEE GIN [SSH] DATUK IR DR LIM JEE GIN [DIR/CEO]	-27,572 -27,572	385,994 385,994	59.95
Jun 2021 - 28 Jun 2021 Jun 2021 - 28 Jun 2021	NESTCON	MR ONG YONG CHUAN [SSH]	-4,320	64,981	10.09
Jun 2021 - 28 Jun 2021 Jun 2021 - 28 Jun 2021	NESTCON NESTCON	MR ONG YONG CHUAN [DIR/CEO]  MADAM HII PICK HUNG [SSH]	-4,320 -4,320	64,981 64,981	10.09
Jun 2021 - 28 Jun 2021	NESTCON	MISS LIM JOO SENG [DIR/CEO]	2,000	2,000	0.311
Jun 2021 - 28 Jun 2021 Jun 2021 - 28 Jun 2021	NESTCON NESTCON	MR MOHD NOOR BIN SETAPA [DIR/CEO]  MR YEOH SHEONG LEE [DIR/CEO]	500	500	0.078
Jun 2021 - 28 Jun 2021	NESTCON	MR NOR AZZAM BIN ABDUL JALIL [DIR/CEO]	500	500	0.078
Jun 2021 - 29 Jun 2021 Jun 2021 - 28 Jun 2021	NESTLE NESTLE	EMPLOYEES PROVIDENT FUND BOARD [SSH]  EMPLOYEES PROVIDENT FUND BOARD [SSH]	16	21,349 21,339	9.104
Jun 2021 - 25 Jun 2021	NESTLE	EMPLOYEES PROVIDENT FUND BOARD [SSH]	12	21,322	9.093
Jun 2021 - 23 Jun 2021 Jun 2021 - 28 Jun 2021	NESTLE NEXGRAM	EMPLOYEES PROVIDENT FUND BOARD [SSH]  OZURA FIRSTLOGIX SDN BHD [SSH]	200,000	21,310 289,506	9.088
Jun 2021 - 29 Jun 2021	NEXGRAM NGGB	TUAN HAJI MAZRU BIN MAT YUSOF [DIR/CEO] LING SIEW LUAN (SSHI	18,600	50,900 42,649	1.651 6.132
Jun 2021 - 24 Jun 2024	LINGUD	Elito diett conit [dati]	100	72,049	+
Jun 2021 - 24 Jun 2021 Jun 2021 - 25 Jun 2021	NWP	DATUK CHU BOON TIONG [DIR/CEO]	-156	5,844	1.110
	+	DATUK CHU BOON TIONG [DIR/CEO]  MR CHOY CHENG CHOONG [SSH]  EMPLOYEES PROVIDENT FUND BOARD [SSH]	-156 430 336	5,844 5,397 81,151	7.696

Effective Change Date	Stock Name	Buyer/ Seller Name [Classification]	Bought / (Sold) ['000]	No. of Sha Trade	
			Total	Total	% Hel
28 Jun 2021 - 28 Jun 2021 25 Jun 2021 - 25 Jun 2021	ORIENT	EMPLOYEE PROVIDENT FUND BOARD [SSH] EMPLOYEE PROVIDENT FUND BOARD [SSH]	-169 -183	58,430 58,599	9.419
24 Jun 2021 - 24 Jun 2021	ORIENT	EMPLOYEE PROVIDENT FUND BOARD [SSH]	-69	58,782	9.475
23 Jun 2021 - 23 Jun 2021 29 Jun 2021 - 29 Jun 2021	PANAMY	EMPLOYEE PROVIDENT FUND BOARD [SSH]  EMPLOYEES PROVIDENT FUND BOARD [SSH]	-92 -9	58,851 8,280	9.487
23 Jun 2021 - 23 Jun 2021	PANAMY PBBANK	EMPLOYEES PROVIDENT FUND BOARD (SSH)	-4	8,289	13.645
29 Jun 2021 - 29 Jun 2021 28 Jun 2021 - 28 Jun 2021	PBBANK	EMPLOYEES PROVIDENT FUND BOARD [SSH]  EMPLOYEES PROVIDENT FUND BOARD [SSH]	3,303	2,877,986 2,875,295	14.83
25 Jun 2021 - 25 Jun 2021 24 Jun 2021 - 24 Jun 2021	PBBANK PBBANK	EMPLOYEES PROVIDENT FUND BOARD [SSH]	4,100	2,871,992 2,867,892	14.8
23 Jun 2021 - 23 Jun 2021	PBBANK	EMPLOYEES PROVIDENT FUND BOARD [SSH]  EMPLOYEES PROVIDENT FUND BOARD [SSH]	5,166 4,031	2,862,726	14.770
30 Jun 2021 - 01 Jul 2021	PCCS	MR CHAN CHOW TEK [DIR/CEO]	190	8,976	4.199
28 Jun 2021 - 28 Jun 2021 25 Jun 2021 - 25 Jun 2021	PCCS PCCS	MR CHAN CHOW TEK [DIR/CEO]  MR CHAN CHOW TEK [DIR/CEO]	400 380	8,786 8,386	4.11 3.923
29 Jun 2021 - 29 Jun 2021	PCHEM PCHEM	EMPLOYEES PROVIDENT FUND BOARD ("EPF BOARD") [SSH]	176 254	629,268	7.866
28 Jun 2021 - 28 Jun 2021 25 Jun 2021 - 25 Jun 2021	PCHEM	EMPLOYEES PROVIDENT FUND BOARD ("EPF BOARD") [SSH]  EMPLOYEES PROVIDENT FUND BOARD ("EPF BOARD") [SSH]	-4,580	629,092 628,838	7.864
25 Jun 2021 - 25 Jun 2021 24 Jun 2021 - 24 Jun 2021	PCHEM PCHEM	AMANAHRAYA TRUSTEES BERHAD - AMANAH SAHAM BUMIPUTERA ("ASB") [SSH]  EMPLOYEES PROVIDENT FUND BOARD ("EPF BOARD") [SSH]	2,524 -392	489,337 633,418	6.117 7.918
24 Jun 2021 - 24 Jun 2021	PCHEM	AMANAHRAYA TRUSTEES BERHAD - AMANAH SAHAM BUMIPUTERA ("ASB") [SSH]	902	486,813	6.085
23 Jun 2021 - 23 Jun 2021 28 Jun 2021 - 28 Jun 2021	PCHEM PEKAT	EMPLOYEES PROVIDENT FUND BOARD ("EPF BOARD") [SSH]  MR WEE CHEK AIK [DIR/CEO]	-92 7	633,810 56,247	7.923 8.721
28 Jun 2021 - 28 Jun 2021	PEKAT	MR WEE CHEK AIK [SSH]	7	56,247	8.721
23 Jun 2021 - 25 Jun 2021 23 Jun 2021 - 25 Jun 2021	PEKAT PEKAT	MR WEE CHEK AIK [DIR/CEO]  MR WEE CHEK AIK [SSH]	602 602	56,240 56,240	8.720 8.720
29 Jun 2021 - 29 Jun 2021	PENTA	EMPLOYEES PROVIDENT FUND BOARD [SSH]	200	37,127	5.212
23 Jun 2021 - 23 Jun 2021	PENTA	EMPLOYEES PROVIDENT FUND BOARD [SSH]	-46	36,927	5.184
28 Jun 2021 - 28 Jun 2021 30 Jun 2021 - 01 Jul 2021	PERSTIM PERTAMA	MITSUI & CO. LTD. [SSH] PERFECT HEXAGON LIMITED [SSH]	-1 17,598	9,461 47,600	7.329 10.984
30 Jun 2021 - 01 Jul 2021	PERTAMA	PERFECT HEXAGON COMMODITY & INVESTMENT BANK LIMITED [SSH]	17,598	47,600	10.984
29 Jun 2021 - 29 Jun 2021 29 Jun 2021 - 29 Jun 2021	PERTAMA PERTAMA	PERFECT HEXAGON COMMODITY & INVESTMENT BANK LIMITED [SSH] PERFECT HEXAGON LIMITED [SSH]	8,678 8,678	30,002	6.923
01 Jul 2021 - 01 Jul 2021	PESTECH	MR LIM AH HOCK [DIR/CEO]	200	259,373	34.075
01 Jul 2021 - 01 Jul 2021 80 Jun 2021 - 30 Jun 2021	PESTECH PESTECH	MR LIM AH HOCK [SSH] MR LIM AH HOCK [SSH]	250	259,373 259,173	34.049
30 Jun 2021 - 30 Jun 2021	PESTECH	MR LIM AH HOCK [DIR/CEO]	250	259,173	34.049
24 Jun 2021 - 24 Jun 2021 23 Jun 2021 - 23 Jun 2021	PETDAG PETDAG	EMPLOYEES PROVIDENT FUND BOARD [SSH]  EMPLOYEES PROVIDENT FUND BOARD [SSH]	28 75	109,153 109,125	10.98
29 Jun 2021 - 29 Jun 2021	PETGAS	EMPLOYEES PROVIDENT FUND BOARD ("EPF BOARD") [SSH]	140	255,214	12.898
28 Jun 2021 - 28 Jun 2021 25 Jun 2021 - 25 Jun 2021	PETGAS PETGAS	EMPLOYEES PROVIDENT FUND BOARD ("EPF BOARD") [SSH]  EMPLOYEES PROVIDENT FUND BOARD ("EPF BOARD") [SSH]	103	255,074 254,971	12.89
24 Jun 2021 - 24 Jun 2021	PETGAS	EMPLOYEES PROVIDENT FUND BOARD ("EPF BOARD") [SSH]	69	254,771	12.875
23 Jun 2021 - 23 Jun 2021	PETGAS	EMPLOYEES PROVIDENT FUND BOARD ("EPF BOARD") [SSH]	119 -421	254,702	12.872
29 Jun 2021 - 30 Jun 2021 25 Jun 2021 - 25 Jun 2021	PHARMA PHARMA	LEMBAGA TABUNG ANGKATAN TENTERA [SSH]  LEMBAGA TABUNG ANGKATAN TENTERA [SSH]	-421	26,924 27,345	10.27
23 Jun 2021 - 23 Jun 2021	PHARMA	LEMBAGA TABUNG ANGKATAN TENTERA [SSH]	-370	27,368	10.446
28 Jun 2021 - 28 Jun 2021 28 Jun 2021 - 28 Jun 2021	POHKONG POHKONG	MR YEO SENG CHONG [SSH]  MADAM LIM MEE HWA [SSH]	500	22,075	5.379
29 Jun 2021 - 29 Jun 2021	PPB	EMPLOYEES PROVIDENT FUND BOARD [SSH]	86	172,202	12.10
28 Jun 2021 - 28 Jun 2021 25 Jun 2021 - 25 Jun 2021	PPB PPB	EMPLOYEES PROVIDENT FUND BOARD [SSH]  EMPLOYEES PROVIDENT FUND BOARD [SSH]	431 234	172,116 171,685	12.068
24 Jun 2021 - 24 Jun 2021	PPB	EMPLOYEES PROVIDENT FUND BOARD [SSH]	287	171,452	12.052
23 Jun 2021 - 23 Jun 2021 29 Jun 2021 - 29 Jun 2021	PPB PRESTAR	EMPLOYEES PROVIDENT FUND BOARD [SSH]  DATO' TOH YEW PENG [DIR/CEO]	78 200	171,165 81,971	12.032
29 Jun 2021 - 29 Jun 2021	PRESTAR	DATO' TOH YEW PENG [SSH]	200	81,791	38.194
25 Jun 2021 - 25 Jun 2021 25 Jun 2021 - 25 Jun 2021	PRESTAR PRESTAR	ENCIK MD NAHAR BIN NOORDIN [DIR/CEO]  DATO' TOH YEW PENG [DIR/CEO]	100	850	0.397
25 Jun 2021 - 25 Jun 2021 25 Jun 2021 - 25 Jun 2021	PRESTAR	DATO TOH YEW PENG [DIRCEO]	100	81,771 81,591	38.101
01 Jul 2021 - 01 Jul 2021	PRG	DATO' LUA CHOON HANN [DIR/CEO]	-229	33,288	
01 Jul 2021 - 01 Jul 2021 24 Jun 2021 - 24 Jun 2021	PRG PRLEXUS	DATO' LUA CHOON HANN [SSH]  MR LAU MONG YING [DIR/CEO]	-229 8,740	32,988 57,150	21.390
24 Jun 2021 - 24 Jun 2021	PRLEXUS	MR LAU MONG YING [SSH]	8,740	55,340	
24 Jun 2021 - 24 Jun 2021 24 Jun 2021 - 24 Jun 2021	PRLEXUS PRLEXUS	MR LAU MONG YING [DIR/CEO]  MR LAU MONG YING [SSH]	9,706 9,706	48,409 46,600	18.120
24 Jun 2021 - 24 Jun 2021	PRLEXUS	MR LAU MONG FAH [DIR/CEO]	8,740	28,006	10.480
24 Jun 2021 - 24 Jun 2021 24 Jun 2021 - 24 Jun 2021	PRLEXUS PRLEXUS	MR LAU MONG FAH [SSH]  JE HOLDINGS SDN BHD [SSH]	8,740 8,740	28,006 26,221	
24 Jun 2021 - 24 Jun 2021	PRLEXUS	MR LAU MONG FAH [SSH]	595	19,266	
24 Jun 2021 - 24 Jun 2021	PRLEXUS	MR LAU MONG FAH [DIR/CEO]	595	19,266	7.210
24 Jun 2021 - 24 Jun 2021 24 Jun 2021 - 24 Jun 2021	PRLEXUS	ENCIK KHADMUDIN BIN MOHAMED RAFIK [DIR/CEO]  MR CHOONG CHEE MUN [DIR/CEO]	241	1,773 724	0.660
24 Jun 2021 - 24 Jun 2021	PRLEXUS	MR BOO CHIN LIONG [DIR/CEO]	217	651	0.240
24 Jun 2021 - 24 Jun 2021 29 Jun 2021 - 29 Jun 2021	PRLEXUS	MR CHIN CHEW MUN [DIR/CEO]  DATIN SRI LIM SOW KENG [SSH]	215	645 193,573	30.49
29 Jun 2021 - 29 Jun 2021	PTRANS	DATO' SRI CHEONG KONG FITT [DIR/CEO]		193,573	30.49
29 Jun 2021 - 29 Jun 2021 28 Jun 2021 - 28 Jun 2021	PTRANS PUC	DATO' SRI CHEONG KONG FITT [SSH]  ENCIK WAN HAZREEK PUTRA HUSSAIN YUSUF [SSH]	2,372	193,573 67,649	30.49
24 Jun 2021 - 24 Jun 2021	PUC	ENCIK WAN HAZREEK PUTRA HUSSAIN YUSUF [SSH]	-6,275	65,277	5.703
29 Jun 2021 - 30 Jun 2021 29 Jun 2021 - 30 Jun 2021	PWF PWF	DATO' SIAH GIM ENG [SSH]  DATO' SIAH GIM ENG [DIR/CEO]	66 66	95,045 94,775	52.81 52.81
29 Jun 2021 - 30 Jun 2021	PWF	DATIN LAW HOOI LEAN [SSH]	66	94,775	52.81
29 Jun 2021 - 30 Jun 2021 29 Jun 2021 - 30 Jun 2021	PWF PWF	DATIN LAW HOOI LEAN [DIR/CEO] SL GOLD SDN. BHD. [SSH]	66 66	94,775 35,799	52.81 19.95
29 Jun 2021 - 30 Jun 2021 29 Jun 2021 - 29 Jun 2021	QL	EMPLOYEES PROVIDENT FUND BOARD [SSH]	-345	207,145	8.512
25 Jun 2021 - 29 Jun 2021 25 Jun 2021 - 29 Jun 2021	QL QL	CHIA SONG KUN [DIR/CEO] CHIA SONG KUN [SSH]	306 306	1,002,309 1,002,309	41.18
25 Jun 2021 - 29 Jun 2021 25 Jun 2021 - 29 Jun 2021	QL	CHIA SEONG POW [SSH]	306	294,552	12.10
25 Jun 2021 - 29 Jun 2021 25 Jun 2021 - 29 Jun 2021	QL	MR CHIA SEONG POW [DIR/CEO] CHIA SEONG FATT [DIR/CEO]	306	294,552	12.10
25 Jun 2021 - 29 Jun 2021 25 Jun 2021 - 29 Jun 2021	QL QL	CHIA SEONG FATT [DIR/CEO]  CHIA SEONG FATT [SSH]	306 306	288,245 288,245	11.84
25 Jun 2021 - 25 Jun 2021	QL	EMPLOYEES PROVIDENT FUND BOARD [SSH]	-41	207,489	8.526
28 Jun 2021 - 28 Jun 2021 28 Jun 2021 - 28 Jun 2021	RCECAP RCECAP	TAN SRI AZMAN HASHIM [SSH]  CLEAR GOAL SDN BHD [SSH]	71	212,625 194,927	58.81
28 Jun 2021 - 28 Jun 2021	RCECAP	AMCORP GROUP BERHAD [SSH]	71	194,927	53.91
28 Jun 2021 - 28 Jun 2021 24 Jun 2021 - 24 Jun 2021	RCECAP RCECAP	CEMPAKA EMPAYAR SDN BHD [SSH]  TAN SRI AZMAN HASHIM [SSH]	71 62	194,927 212,554	53.91
24 Jun 2021 - 24 Jun 2021	RCECAP	CLEAR GOAL SDN BHD [SSH]	62	194,856	53.89
24 Jun 2021 - 24 Jun 2021	RCECAP	CEMPAKA EMPAYAR SDN BHD [SSH]	62	194,856	53.89
24 Jun 2021 - 24 Jun 2021 11 Jul 2021 - 01 Jul 2021	RCECAP RGB	AMCORP GROUP BERHAD [SSH]  DATUK LIM TOW BOON [DIR/CEO]	-500	194,856 6,589	0.427
29 Jun 2021 - 29 Jun 2021	RHBBANK	EMPLOYEES PROVIDENT FUND BOARD [SSH]	1,000	1,649,411	41.13
28 Jun 2021 - 28 Jun 2021 25 Jun 2021 - 25 Jun 2021	RHBBANK RHBBANK	EMPLOYEES PROVIDENT FUND BOARD [SSH]  EMPLOYEES PROVIDENT FUND BOARD [SSH]	-193	1,648,411 1,647,512	41.10
24 Jun 2021 - 24 Jun 2021	RHBBANK	EMPLOYEES PROVIDENT FUND BOARD [SSH]	211	1,647,705	41.08
23 Jun 2021 - 23 Jun 2021 29 Jun 2021 - 30 Jun 2021	RHBBANK RL-WA	EMPLOYEES PROVIDENT FUND BOARD [SSH]  MR THIEN CHIET CHAI [DIR/CEO]	-362 613	1,647,494 12,392	41.08 17.39
29 Jun 2021 - 30 Jun 2021	RL-WA	DATO' WAN HASSAN BIN MOHD JAMIL [DIR/CEO]	613	11,577	16.24
25 Jun 2021 - 28 Jun 2021	RL-WA	MR THIEN CHIET CHAI [DIR/CEO]	400	11,779	16.53
25 Jun 2021 - 28 Jun 2021	RL-WA	DATO' WAN HASSAN BIN MOHD JAMIL [DIR/CEO]	400	10,964	15.38
	ROHAS	TAN SRI NIK AWANG @ WAN AZMI BIN WAN HAMZAH [SSH]	133	210,082	44.44
29 Jun 2021 - 30 Jun 2021 29 Jun 2021 - 30 Jun 2021 25 Jun 2021 - 25 Jun 2021	ROHAS ROHAS	TAN SRI NIK AWANG @ WAN AZMI BIN WAN HAMZAH [SSH] PUAN SRI NIK ANIDA BINTI NIK MANSHOR [SSH] TAN SRI NIK AWANG @ WAN AZMI BIN WAN HAMZAH [SSH]	133 133 400	210,082 210,082 209,949	44.44 44.41

25 Jun 2021 - 25 Jun 2021 ROHAS

PUAN SRI NIK ANIDA BINTI NIK MANSHOR [SSH]



Effective Change Date	Stock Name	Buyer/ Seller Name [Classification]	Bought / (Sold)	No. of Sha Trade	
enective change bate	Stock Name	buyer/ Seller Name [Classification]	[′000] Total	Total	% Hel
29 Jun 2021 - 30 Jun 2021 24 Jun 2021 - 24 Jun 2021	RSAWIT RSAWIT	MR TIONG CHIONG ONG [DIR/CEO]  MR TIONG CHIONG ONG [DIR/CEO]	110 50	6,660 6,550	0.326
29 Jun 2021 - 29 Jun 2021	SAMAIDEN-WA	MR FONG YENG FOON [DIR/CEO]	-6,325	68,097	64.854
29 Jun 2021 - 29 Jun 2021 25 Jun 2021 - 25 Jun 2021	SAMAIDEN-WA SANICHI	IR CHOW PUI HEE [DIR/CEO]  CITA REALITI SDN BHD [SSH]	-6,325 -63,980	68,097 137,230	64.854 4.560
24 Jun 2021 - 24 Jun 2021 28 Jun 2021 - 28 Jun 2021	SANICHI SCGM	M N C WIRELESS BERHAD [SSH]  DATO' SRI LEE HOCK SENG [DIR/CEO]	-38,990	48,538	25.206
28 Jun 2021 - 28 Jun 2021	SCGM	MISS LEE LIH CHYONG [DIR/CEO]		48,538	25.206
02 Jul 2021 - 02 Jul 2021 80 Jun 2021 - 30 Jun 2021	SCIB SCIB	DATU HAJI MOHIDIN BIN HAJI ISHAK [DIR/CEO] ENCIK ROSLAND BIN OTHMAN [DIR/CEO]	-10 -1,090	110 21,899	0.045 4.464
29 Jun 2021 - 29 Jun 2021 29 Jun 2021 - 29 Jun 2021	SCIB SCIB	ENCIK ROSLAND BIN OTHMAN [DIR/CEO]  ENCIK ROSLAND BIN OTHMAN [SSH]	-3,156 -3,156	22,989	4.686
28 Jun 2021 - 28 Jun 2021	SCIB	ENCIK ROSLAND BIN OTHMAN [DIR/CEO]	-10,159	26,145	5.329
28 Jun 2021 - 28 Jun 2021 28 Jun 2021 - 28 Jun 2021	SCIB SCIB	ENCIK ROSLAND BIN OTHMAN [SSH]  DATU HAJI MOHIDIN BIN HAJI ISHAK [DIR/CEO]	-10,159 7	26,145 470	5.329 0.096
25 Jun 2021 - 25 Jun 2021 25 Jun 2021 - 25 Jun 2021	SCIB SCIB	DATO DR IR. TS. MOHD ABDUL KARIM BIN ABDULLAH [DIR/CEO]  DATU HAJI MOHIDIN BIN HAJI ISHAK [DIR/CEO]	-2,919 8	33,333 463	13.595 0.094
30 Jun 2021 - 30 Jun 2021 28 Jun 2021 - 28 Jun 2021	SCNWOLF SCOPE-OR	DATO TAN SIN KEAT [DIR/CEO]	258 -3,080	4,178	3.98 7.158
28 Jun 2021 - 28 Jun 2021	SCOPE-OR	MR LEE MIN HUAT [DIR/CEO]  MR LIM CHIOW HOO [DIR/CEO]	-3,080	27,526 1,000	0.26
29 Jun 2021 - 29 Jun 2021 29 Jun 2021 - 29 Jun 2021	SEDANIA SEDANIA	DATUK NOOR AZRIN BIN MOHD NOOR [DIR/CEO]  DATUK NOOR AZRIN BIN MOHD NOOR [SSH]	67	123,436 123,436	35.553 35.553
29 Jun 2021 - 29 Jun 2021 29 Jun 2021 - 29 Jun 2021	SERBADK SERBADK	DATO' DR IR TS MOHD ABDUL KARIM BIN ABDULLAH [DIR/CEO]  DATO' DR IR TS MOHD ABDUL KARIM BIN ABDULLAH [SSH]	-95,000 -95,000	801,055 801,055	21.594
29 Jun 2021 - 29 Jun 2021	SERBADK	DATO' DR IR TS MOHD ABDUL KARIM BIN ABDULLAH [DIR/CEO]	-61,707	896,055	24.155
29 Jun 2021 - 29 Jun 2021 28 Jun 2021 - 28 Jun 2021	SERBADK SERBADK	DATO' DR IR TS MOHD ABDUL KARIM BIN ABDULLAH [SSH]  DATO' DR IR TS MOHD ABDUL KARIM BIN ABDULLAH [DIR/CEO]	-61,707 -46,300	896,055 957,762	24.155 25.818
28 Jun 2021 - 28 Jun 2021 28 Jun 2021 - 30 Jun 2021	SERBADK SERBADK	DATO' DR IR TS MOHD ABDUL KARIM BIN ABDULLAH [SSH]  DATO' AWANG DAUD BIN AWANG PUTERA [DIR/CEO]	-46,300 -26,955	957,762 25,434	25.818 0.686
25 Jun 2021 - 25 Jun 2021	SERBADK	EMPLOYEES PROVIDENT FUND BOARD [SSH]	-96,000	23,434	0.000
25 Jun 2021 - 25 Jun 2021 23 Jun 2021 - 23 Jun 2021	SERBADK SERBADK	DATO' AWANG DAUD BIN AWANG PUTERA [DIR/CEO]  EMPLOYEES PROVIDENT FUND BOARD [SSH]	-8,000 -2,035	52,389 281,085	7.577
24 Jun 2021 - 24 Jun 2021	SIGN	DATO' CHE HALIN BIN MOHD HASHIM [DIR/CEO]	2,000	3,000	1.038
01 Jul 2021 - 01 Jul 2021 22 Jun 2021 - 23 Jun 2021	SIME	KUMPULAN WANG PERSARAAN (DIPERBADANKAN) [SSH] EMPLOYEES PROVIDENT FUND BOARD [SSH]	-932	469,748 643,925	6.905 9.466
30 Jun 2021 - 30 Jun 2021 01 Jul 2021 - 01 Jul 2021	SIMEPROP SKPRES	KUMPULAN WANG PERSARAAN (DIPERBADANKAN) [SSH] KUMPULAN WANG PERSARAAN (DIPERBADANKAN) [SSH]	1,000 307	428,153 154,892	6.296 9.914
25 Jun 2021 - 25 Jun 2021	SKPRES	KUMPULAN WANG PERSARAAN (DIPERBADANKAN) [SSH]	200	154,585	9.894
30 Jun 2021 - 30 Jun 2021 25 Jun 2021 - 28 Jun 2021	SMETRIC SMILE	MR YONG KIM FUI [DIR/CEO]  DATO DR. WONG RUEN YUAN [DIR/CEO]	-2,000 160	12,325 128,373	2.299 51.266
25 Jun 2021 - 28 Jun 2021 25 Jun 2021 - 28 Jun 2021	SMILE SMILE	DATO DR. WONG RUEN YUAN [SSH]  DATIN WONG CHIEN YUE [DIR/CEO]	160	128,373 128,028	51.266 51.128
25 Jun 2021 - 28 Jun 2021	SMILE	DATIN WONG CHIEN YUE [SSH]	160	127,868	51.128
25 Jun 2021 - 28 Jun 2021 02 Jul 2021 - 02 Jul 2021	SMILE SNTORIA	SMILE LINK RESOURCES (M) SDN. BHD. [SSH]  DATO GAN KIM LEONG [SSH]	110	111,241 301,432	44.425 54.051
02 Jul 2021 - 02 Jul 2021 29 Jun 2021 - 29 Jun 2021	SNTORIA SNTORIA	DATO GAN KIM LEONG [DIR/CEO]  DATO GAN KIM LEONG [DIR/CEO]	11 30	301,432 301,421	54.051 54.049
29 Jun 2021 - 29 Jun 2021	SNTORIA	DATO GAN KIM LEONG [SSH]	30	301,421	54.049
28 Jun 2021 - 28 Jun 2021 28 Jun 2021 - 28 Jun 2021	SNTORIA SNTORIA	DATO GAN KIM LEONG [SSH]  DATO GAN KIM LEONG [DIR/CEO]	90	301,391 301,391	54.044 54.044
2 Jun 2021 - 22 Jun 2021	SOLID	MR KER BOON KEE [SSH]	-4,000	74,034	14.255
30 Jun 2021 - 01 Jul 2021 30 Jun 2021 - 01 Jul 2021	SPRITZER SPRITZER	DATO' LIM A HENG @ LIM KOK CHEONG [DIR/CEO]  DATIN CHUA SHOK TIM @ CHUA SIOK HOON [SSH]	55 55	103,838	49.454 49.454
30 Jun 2021 - 01 Jul 2021 30 Jun 2021 - 01 Jul 2021	SPRITZER SPRITZER	DATO' LIM A HENG @ LIM KOK CHEONG DPMP JSM JP [SSH]  DAPE LTD. [SSH]	55 55	103,838 92,256	49.454 43.938
30 Jun 2021 - 01 Jul 2021	SPRITZER	MR YONG MING CHONG [SSH]	55	92,256	43.938
30 Jun 2021 - 01 Jul 2021 30 Jun 2021 - 01 Jul 2021	SPRITZER SPRITZER	DYMON ASIA CAPITAL LTD. [SSH]  MR TAN KENG SOON [SSH]	55 55	92,256 92,256	43.938 43.938
30 Jun 2021 - 01 Jul 2021 30 Jun 2021 - 01 Jul 2021	SPRITZER SPRITZER	UNIKAMPAR CREDIT AND LEASING SDN. BHD. [SSH]  YEE LEE ORGANIZATION BHD. [SSH]	55 55	87,681 87,681	41.759 41.759
30 Jun 2021 - 01 Jul 2021	SPRITZER	UNIYELEE SDN. BHD. [SSH]	55	87,681	41.759
30 Jun 2021 - 01 Jul 2021 30 Jun 2021 - 01 Jul 2021	SPRITZER SPRITZER	YELETA HOLDINGS SDN. BHD. [SSH] YOUNG WEI HOLDINGS SDN. BHD. [SSH]	55	87,681 87,681	41.759
30 Jun 2021 - 01 Jul 2021	SPRITZER	LANGIT MAKMUR SDN. BHD. [SSH]	55 55	64,869	30.895 30.895
30 Jun 2021 - 01 Jul 2021 30 Jun 2021 - 01 Jul 2021	SPRITZER SPRITZER	YEE LEE CORPORATION BHD. [SSH]  LAYAR TENANG LTD. [SSH]	55	64,869 64,869	30.895
30 Jun 2021 - 01 Jul 2021 30 Jun 2021 - 01 Jul 2021	SPRITZER SPRITZER	DIAMOND GP HOLDINGS II LTD. [SSH]  DYMON ASIA PRIVATE EQUITY (S.E. ASIA) II LTD [SSH]	55 55	64,869 64,869	30.895
24 Jun 2021 - 25 Jun 2021	SPRITZER	DATO' LIM A HENG @ LIM KOK CHEONG [DIR/CEO]	87	103,783	49.427
24 Jun 2021 - 25 Jun 2021 24 Jun 2021 - 25 Jun 2021	SPRITZER SPRITZER	DATIN CHUA SHOK TIM @ CHUA SIOK HOON [SSH]  DATO' LIM A HENG @ LIM KOK CHEONG DPMP JSM JP [SSH]	87 87	103,783	49.428 49.427
24 Jun 2021 - 25 Jun 2021 24 Jun 2021 - 25 Jun 2021	SPRITZER SPRITZER	DAPE LTD. [SSH] MR YONG MING CHONG [SSH]	87 87	92,201 92,201	43.912 43.912
24 Jun 2021 - 25 Jun 2021	SPRITZER	DYMON ASIA CAPITAL LTD. [SSH]	87	92,201	43.912
24 Jun 2021 - 25 Jun 2021 24 Jun 2021 - 25 Jun 2021	SPRITZER SPRITZER	MR TAN KENG SOON [SSH]  YEE LEE ORGANIZATION BHD. [SSH]	87 87	92,201 87,626	43.912 41.733
24 Jun 2021 - 25 Jun 2021 24 Jun 2021 - 25 Jun 2021	SPRITZER SPRITZER	YOUNG WEI HOLDINGS SDN. BHD. [SSH] YELETA HOLDINGS SDN. BHD. [SSH]	87 87	87,626 87,626	41.733
24 Jun 2021 - 25 Jun 2021	SPRITZER	UNIYELEE SDN. BHD. [SSH]	87	87,626	41.733
24 Jun 2021 - 25 Jun 2021 24 Jun 2021 - 25 Jun 2021	SPRITZER SPRITZER	UNIKAMPAR CREDIT AND LEASING SDN. BHD. [SSH] YEE LEE CORPORATION BHD. [SSH]	87 87	87,626 64,814	41.733 30.869
24 Jun 2021 - 25 Jun 2021	SPRITZER	DYMON ASIA PRIVATE EQUITY (S.E. ASIA) II LTD [SSH]	87	64,814	30.869
24 Jun 2021 - 25 Jun 2021 24 Jun 2021 - 25 Jun 2021	SPRITZER SPRITZER	DIAMOND GP HOLDINGS II LTD. [SSH]  LAYAR TENANG LTD. [SSH]	87 87	64,814 64,814	30.869
24 Jun 2021 - 25 Jun 2021 30 Jun 2021 - 30 Jun 2021	SPRITZER SPSETIA	LANGIT MAKMUR SDN. BHD. [SSH]  AMANAHRAYA TRUSTEES BERHAD - AMANAH SAHAM BUMIPUTERA [SSH]	87 -1,000	64,814 1,053,602	30.869 25.972
29 Jun 2021 - 29 Jun 2021	SPSETIA	EMPLOYEES PROVIDENT FUND BOARD [SSH]	-140	230,458	5.681
29 Jun 2021 - 29 Jun 2021 28 Jun 2021 - 28 Jun 2021	SPSETIA SPSETIA	AMANAHRAYA TRUSTEES BERHAD - AMANAH SAHAM BUMIPUTERA [SSH]  AMANAHRAYA TRUSTEES BERHAD - AMANAH SAHAM BUMIPUTERA [SSH]	-1,481 -1,519	1,054,602 1,056,084	25.996 26.033
25 Jun 2021 - 25 Jun 2021 24 Jun 2021 - 24 Jun 2021	SPSETIA SPSETIA	EMPLOYEES PROVIDENT FUND BOARD [SSH] EMPLOYEES PROVIDENT FUND BOARD [SSH]	-882 -100	230,598 231,481	5.684 5.706
25 Jun 2021 - 25 Jun 2021	SPSETIA	KUMPULAN WANG PERSARAAN (DIPERBADANKAN) [SSH]	500	418,434	10.314
23 Jun 2021 - 23 Jun 2021 01 Jul 2021 - 01 Jul 2021	SPSETIA STRAITS	EMPLOYEES PROVIDENT FUND BOARD [SSH]  DATO' SRI HO KAM CHOY [SSH]	-179 477	231,581 125,682	5.709 16.097
11 Jul 2021 - 01 Jul 2021 29 Jun 2021 - 29 Jun 2021	STRAITS STRAITS	DATO' SRI HO KAM CHOY [DIR/CEO]  DATO' SRI HO KAM CHOY [SSH]	477 267	125,682 125,205	16.097 16.037
29 Jun 2021 - 29 Jun 2021	STRAITS	DATO' SRI HO KAM CHOY [DIR/CEO]	267	125,205	16.037
8 Jun 2021 - 28 Jun 2021 8 Jun 2021 - 28 Jun 2021	STRAITS STRAITS	DATO' SRI HO KAM CHOY [SSH]  DATO' SRI HO KAM CHOY [DIR/CEO]	200	124,938 124,938	16.001 16.001
25 Jun 2021 - 25 Jun 2021 25 Jun 2021 - 25 Jun 2021	STRAITS STRAITS	DATO' SRI HO KAM CHOY [SSH] DATO' SRI HO KAM CHOY [DIR/CEO]	100	124,738 124,738	15.975 15.975
24 Jun 2021 - 24 Jun 2021	SUNREIT	EMPLOYEES PROVIDENT FUND BOARD [SSH]	152	519,482	15.170
23 Jun 2021 - 23 Jun 2021 29 Jun 2021 - 29 Jun 2021	SUNREIT	EMPLOYEES PROVIDENT FUND BOARD [SSH] EMPLOYEES PROVIDENT FUND BOARD [SSH]	300 -1,200	519,331 426,847	15.160 8.73
28 Jun 2021 - 28 Jun 2021	SUNWAY	EMPLOYEES PROVIDENT FUND BOARD [SSH]	-1,000	428,047	8.76
25 Jun 2021 - 25 Jun 2021	SUNWAY	EMPLOYEES PROVIDENT FUND BOARD [SSH]  EMPLOYEES PROVIDENT FUND BOARD [SSH]	-1,000 -3,553	429,047 430,047	8.78 8.800
24 Jun 2021 - 24 Jun 2021	SYMLIFE	MR LOI CHEE FONG [DIR/CEO]  EMPLOYEES PROVIDENT FUND BOARD [SSH]	3,400 42	4,930 31,187	0.756 7.08
29 Jun 2021 - 30 Jun 2021	TAANINI	EINI EOTEES FROMDEINT FOIND BUAKD [SSH]	14/	- 31 IX/	7.08
29 Jun 2021 - 30 Jun 2021 28 Jun 2021 - 28 Jun 2021	TAANN	DATO' SRI ANDREW LIM ENG GUAN [DIR/CEO]	-200	79,883	64.455
29 Jun 2021 - 30 Jun 2021 28 Jun 2021 - 28 Jun 2021 28 Jun 2021 - 29 Jun 2021 28 Jun 2021 - 29 Jun 2021	TAFI TAFI	DATO' SRI ANDREW LIM ENG GUAN [SSH]	-200 -200	79,883 79,883	64.455
29 Jun 2021 - 30 Jun 2021 28 Jun 2021 - 28 Jun 2021 28 Jun 2021 - 29 Jun 2021	TAFI		-200	79,883	_

Factive Charge	Steeled	Puvov/ Colley Namo (Classification)	Bought / (Sold)	No. of Sha Trade	
fective Change Date	Stock Name	Buyer/ Seller Name [Classification]	['000] Total	Total	% He
Jun 2021 - 01 Jul 2021 Jun 2021 - 29 Jun 2021	TAMBUN TAMBUN	MR TEH KIAK SENG [SSH] MR TEH KIAK SENG [SSH]	51 238	195,896 195,844	
Jun 2021 - 29 Jun 2021	TAMBUN	MR TEH KIAK SENG [DIR/CEO]	238	195,844	45.05
Jun 2021 - 30 Jun 2021 Jun 2021 - 29 Jun 2021	TAWIN TCHONG	MR TAN POO CHUAN [DIR/CEO]  DATO' TAN HENG CHEW [DIR/CEO]	-28,983 44	117,658 322,440	3.451 49.44
Jun 2021 - 29 Jun 2021 Jun 2021 - 29 Jun 2021	TCHONG TCHONG	DATO' (DR) KHOR SWEE WAH @ KOH BEE LENG [DIR/CEO]  DATO' TAN HENG CHEW [SSH]	44	322,440 307,880	49.44 47.20
Jun 2021 - 29 Jun 2021 Jun 2021 - 28 Jun 2021	TCHONG	DATO (DR) KHOR SWEE WAH @ KOH BEE LENG [DIR/CEO]	49	322,396	49.43
Jun 2021 - 28 Jun 2021 Jun 2021 - 28 Jun 2021	TCHONG TCHONG	DATO' TAN HENG CHEW [DIR/CEO]  DATO' TAN HENG CHEW [SSH]	49	322,396 307,836	49.43 47.20
Jun 2021 - 28 Jun 2021	TDEX	YTM DATO' SERI DIRAJA TAN SRI TENGKU ABDUL HAMID THANI IBNI ALMARHUM SULTAN BADLISHAH [DIR/CEO]	500	24,600	3.048
Jun 2021 - 29 Jun 2021	TECHNAX	YM TUNKU NURUL HAYATI BINTI TUNKU BAHADOR [SSH]	150	316,716	15.82
Jun 2021 - 29 Jun 2021 Jun 2021 - 29 Jun 2021	TECHNAX	YAM TUNKU NAQUIYUDDIN IBNI TUANKU JA'AFAR [DIR/CEO] YAM TUNKU NAQUIYUDDIN IBNI TUANKU JA'AFAR [SSH]	150 150	316,716 316,716	15.82 15.82
Jun 2021 - 29 Jun 2021 Jun 2021 - 29 Jun 2021	TECHNAX	YAM TUNKU JAWAHIR BINTI TUANKU JA'AFAR [SSH]  YAM TUNKU DARA TUNKU TAN SRI NAQUIAH BINTI TUANKU JA'AFAR [SSH]	150 150	316,714 316,714	15.82 15.82
Jun 2021 - 29 Jun 2021	TECHNAX	YAM TUNKU DATOʻ SERI NADZARUDDIN IBNI TUANKU JA'AFAR [SSH]	150	316,714	15.82
Jun 2021 - 29 Jun 2021 Jun 2021 - 29 Jun 2021	TECHNAX	YAM TUNKU TAN SRI IMRAN IBNI TUANKU JA'AFAR [SSH]  YAM TUNKU IRINAH BINTI TUANKU JA'AFAR [SSH]	150 150	316,714 316,714	15.82 15.82
Jun 2021 - 29 Jun 2021 Jun 2021 - 29 Jun 2021	TECHNAX TECHNAX	YM TUNKU MOHAMED ALAUDDIN TUNKU NAQUIYUDDIN [SSH] ROCK POINT ALLIANCE PTE. LTD. [SSH]	150 150	308,962 285,150	15.43 14.24
Jun 2021 - 29 Jun 2021	TENAGA	EMPLOYEES PROVIDENT FUND BOARD [SSH]	-300	1,016,876	17.76
Jun 2021 - 28 Jun 2021 Jun 2021 - 25 Jun 2021	TENAGA	EMPLOYEES PROVIDENT FUND BOARD [SSH]  EMPLOYEES PROVIDENT FUND BOARD [SSH]	-199 -200	1,017,176	17.76
Jun 2021 - 24 Jun 2021	TENAGA	EMPLOYEES PROVIDENT FUND BOARD [SSH]	-108	1,017,575	17.77
Jun 2021 - 23 Jun 2021 Jun 2021 - 30 Jun 2021	TIGER	EMPLOYEES PROVIDENT FUND BOARD [SSH]  MR GOH CHING MUN [SSH]	-200 -22	1,017,683 302,196	17.77 20.57
Jun 2021 - 28 Jun 2021 Jun 2021 - 24 Jun 2021	TIGER	MR GOH CHING MUN [SSH] MR GOH CHING MUN [SSH]	-312 -121	302,218 302,530	20.57
Jul 2021 - 01 Jul 2021	TIMECOM	KUMPULAN WANG PERSARAAN (DIPERBADANKAN) ("KWAP") [SSH]	-20	31,769	5.254
Jun 2021 - 30 Jun 2021 Jun 2021 - 29 Jun 2021	TIMECOM	MR LEE GUAN HONG [DIR/CEO] EMPLOYEES PROVIDENT FUND BOARD [SSH]	-140 -734	639 68,475	0.106
Jun 2021 - 30 Jun 2021 Jun 2021 - 28 Jun 2021	TIMECOM	KUMPULAN WANG PERSARAAN (DIPERBADANKAN) ("KWAP") [SSH] EMPLOYEES PROVIDENT FUND BOARD [SSH]	-138 -105	31,789 69,209	5.257
Jun 2021 - 25 Jun 2021	TIMECOM	EMPLOYEES PROVIDENT FUND BOARD [SSH]	29	69,314	11.46
Jun 2021 - 24 Jun 2021 Jun 2021 - 23 Jun 2021	TIMECOM	EMPLOYEES PROVIDENT FUND BOARD [SSH]  EMPLOYEES PROVIDENT FUND BOARD [SSH]	-62 -833	69,285 69,346	11.49
Jun 2021 - 29 Jun 2021	ТМ	EMPLOYEE PROVIDENT FUND BOARD (EPF BOARD) [SSH]	-220	662,739	17.56
Jun 2021 - 30 Jun 2021 Jun 2021 - 29 Jun 2021	TM	KUMPULAN WANG PERSARAAN (DIPERBADANKAN) [SSH] KUMPULAN WANG PERSARAAN (DIPERBADANKAN) [SSH]	-13 -80	364,569 364,582	9.661 9.661
Jun 2021 - 25 Jun 2021 Jun 2021 - 28 Jun 2021	TM	EMPLOYEE PROVIDENT FUND BOARD (EPF BOARD) [SSH]  KUMPULAN WANG PERSARAAN (DIPERBADANKAN) [SSH]	169	662,958 364,662	17.56 9.663
Jun 2021 - 24 Jun 2021	ТМ	EMPLOYEE PROVIDENT FUND BOARD (EPF BOARD) [SSH]	1,663	662,789	17.56
Jun 2021 - 23 Jun 2021 Jun 2021 - 25 Jun 2021	TNLOGIS	EMPLOYEE PROVIDENT FUND BOARD (EPF BOARD) [SSH]  MR CHEN KUOK CHIN [DIR/CEO]	1,002	1,596	0.310
Jun 2021 - 29 Jun 2021	TOPGLOV	PUAN AZRINA BINTI ARSHAD [DIR/CEO]	10	10	25.42
Jun 2021 - 30 Jun 2021 Jun 2021 - 30 Jun 2021	TOPGLOV	TAN SRI DR LIM WEE CHAI [SSH]  TAN SRI DR LIM WEE CHAI [DIR/CEO]	2,000	2,836,224 2,836,224	35.43 35.43
Jun 2021 - 30 Jun 2021 Jun 2021 - 30 Jun 2021	TOPGLOV	PUAN SRI TONG SIEW BEE [SSH] PUAN SRI TONG SIEW BEE [DIR/CEO]	2,000	2,836,224 2,836,224	35.43 35.43
Jun 2021 - 30 Jun 2021	TOPGLOV	MR LIM HOOI SIN [DIR/CEO]	2,000	2,836,024	35.43
Jun 2021 - 30 Jun 2021 Jun 2021 - 30 Jun 2021	TOPGLOV	MR LIM HOOI SIN [SSH] MR LIM JIN FENG [SSH]	2,000	2,836,024 2,736,163	35.43 34.18
Jun 2021 - 25 Jun 2021 Jun 2021 - 29 Jun 2021	TOPGLOV	DATO' LEE KIM MEOW [DIR/CEO]  DATO' SRI TEE LIP SIN [DIR/CEO]	-1,000 73	1,884	0.023
Jun 2021 - 29 Jun 2021 Jun 2021 - 29 Jun 2021	UMCCA	MR TEE CHENG HUA [DIR/CEO]	73	46,821 41,256	19.66
Jun 2021 - 29 Jun 2021 Jun 2021 - 25 Jun 2021	UMCCA	PROSPER PALM OIL MILL SDN. BHD. [SSH]  EMPLOYEES PROVIDENT FUND BOARD [SSH]	73 -155	24,301 153,659	11.58
Jun 2021 - 24 Jun 2021	UMW	EMPLOYEES PROVIDENT FUND BOARD [SSH]	-20	153,814	13.16
Jun 2021 - 23 Jun 2021 Jul 2021 - 02 Jul 2021	UMW	EMPLOYEES PROVIDENT FUND BOARD [SSH]  MR JOHN CHIA SIN TET [SSH]	-103 12,000	153,834 214,858	13.16
Jul 2021 - 02 Jul 2021	UNISEM	JOHN CHIA SIN TET [DIR/CEO]	12,000	214,858	
Jul 2021 - 02 Jul 2021 Jul 2021 - 02 Jul 2021	UNISEM	JOHN CHIA SIN TET [DIR/CEO]  MR JOHN CHIA SIN TET [SSH]	-20 -20	52,236 52,236	
Jul 2021 - 01 Jul 2021 Jul 2021 - 01 Jul 2021	UNISEM	JOHN CHIA SIN TET [DIR/CEO]  MR JOHN CHIA SIN TET [SSH]	-100 -100	202,858	
Jun 2021 - 25 Jun 2021	UNISEM	JOHN CHIA SIN TET [DIR/CEO]	-0.6	202,958	
Jun 2021 - 25 Jun 2021 Jun 2021 - 29 Jun 2021	UNISEM	MR JOHN CHIA SIN TET [SSH]  EMPLOYEES PROVIDENT FUND BOARD [SSH]	-0.6 -7	202,958 54,855	13.22
Jun 2021 - 25 Jun 2021	UTDPLT	EMPLOYEES PROVIDENT FUND BOARD [SSH]	-52	54,862	13.22
Jun 2021 - 24 Jun 2021 Jun 2021 - 23 Jun 2021	UTDPLT	EMPLOYEES PROVIDENT FUND BOARD [SSH] EMPLOYEES PROVIDENT FUND BOARD [SSH]	-5 -4	54,914 54,919	13.23
Jun 2021 - 25 Jun 2021 Jun 2021 - 24 Jun 2021	UWC	EMPLOYEES PROVIDENT FUND BOARD [SSH]  EMPLOYEES PROVIDENT FUND BOARD [SSH]	-265 -236	55,152	5.011
Jun 2021 - 23 Jun 2021	UWC	EMPLOYEES PROVIDENT FUND BOARD [SSH]	-679	55,388	5.032
Jun 2021 - 30 Jun 2021 Jun 2021 - 30 Jun 2021	VC VS	MADAM CHAN SWEE YING [DIR/CEO]  KUMPULAN WANG PERSARAAN [SSH]	-40,259 250	42,000 339,183	15.78 8.904
Jun 2021 - 30 Jun 2021	VS	DATO' CHANG LIK SEAN [DIR/CEO]	400	400	0.053
Jun 2021 - 30 Jun 2021 Jun 2021 - 29 Jun 2021	VS VS	DATO' CHANG LIK SEAN [DIR/CEO]  KUMPULAN WANG PERSARAAN [SSH]	-400 120	338,933	8.897
Jun 2021 - 28 Jun 2021 Jun 2021 - 28 Jun 2021	VS VS	KUMPULAN WANG PERSARAAN [SSH]  DATO' CHANG LIK SEAN [DIR/CEO]	32 -200	338,813 400	8.894 0.011
Jun 2021 - 28 Jun 2021	WARISAN	DATO' TAN HENG CHEW [DIR/CEO]	10	35,216	54.09
Jun 2021 - 28 Jun 2021 Jun 2021 - 28 Jun 2021	WARISAN WCEHB	DATO' TAN HENG CHEW [SSH]  DATUK SERI PANG TEE NAM [SSH]	60	32,220 226,594	49.49 10.24
Jun 2021 - 25 Jun 2021 Jun 2021 - 29 Jun 2021	WCEHB WPRTS	DATUK SERI PANG TEE NAM [SSH] EMPLOYEES PROVIDENT FUND BOARD [SSH]	60 533	226,534 216,724	10.24 6.356
Jun 2021 - 28 Jun 2021	WPRTS	EMPLOYEES PROVIDENT FUND BOARD [SSH]	853	216,191	6.34
Jun 2021 - 25 Jun 2021 Jun 2021 - 24 Jun 2021	WPRTS WPRTS	EMPLOYEES PROVIDENT FUND BOARD [SSH] EMPLOYEES PROVIDENT FUND BOARD [SSH]	932	215,338 215,298	6.315
Jun 2021 - 23 Jun 2021 Jun 2021 - 29 Jun 2021	WPRTS WZSATU	EMPLOYEES PROVIDENT FUND BOARD [SSH]  DATO' SRI TENGKU UZIR BIN TENGKU DATO' UBAIDILLAH [SSH]	616 300	214,366 47,915	6.286
Jun 2021 - 29 Jun 2021	WZSATU	DATO' SRI TENGKU UZIR BIN TENGKU DATO' UBAIDILLAH [DIR/CEO]	300	47,915	6.754
Jun 2021 - 25 Jun 2021 Jun 2021 - 25 Jun 2021	WZSATU WZSATU	TAN SRI DATO' SRI MOHAMAD NORZA BIN ZAKARIA [DIR/CEO]  TAN SRI DATO' SRI MOHAMAD NORZA BIN ZAKARIA [SSH]	2,223	173,209 173,209	24.41
Jun 2021 - 25 Jun 2021	WZSATU	ENCIK IKHLAS BIN KAMARUDIN [SSH]	2,223	173,209	24.41
Jun 2021 - 25 Jun 2021 Jun 2021 - 25 Jun 2021	WZSATU WZSATU	ENCIK IKHLAS BIN KAMARUDIN [DIR/CEO]  CITAGLOBAL SDN. BHD. [SSH]	2,223	173,209 173,209	24.41
Jun 2021 - 25 Jun 2021 Jun 2021 - 25 Jun 2021	WZSATU WZSATU	CITAGLOBAL ENERGY RESOURCES SDN. BHD. [SSH]  DATO' SRI TENGKU UZIR BIN TENGKU DATO' UBAIDILLAH [SSH]	2,223 300	173,209 47,615	24.41 6.712
Jun 2021 - 25 Jun 2021	WZSATU	DATO' SRI TENGKU UZIR BIN TENGKU DATO' UBAIDILLAH [DIR/CEO]	300	47,615	6.712
Jun 2021 - 24 Jun 2021 Jun 2021 - 29 Jun 2021	WZSATU-PA WZSATU-WA	DATO' SRI TENGKU UZIR BIN TENGKU DATO' UBAIDILLAH [DIR/CEO]  DATO' SRI TENGKU UZIR BIN TENGKU DATO' UBAIDILLAH [DIR/CEO]	40 100	49,637 65,864	15.62 35.94
Jun 2021 - 25 Jun 2021	WZSATU-WA	DATO' SRI TENGKU UZIR BIN TENGKU DATO' UBAIDILLAH [DIR/CEO]	200	65,764	35.88
Jun 2021 - 24 Jun 2021 Jul 2021 - 01 Jul 2021	WZSATU-WB YINSON	DATO' SRI TENGKU UZIR BIN TENGKU DATO' UBAIDILLAH [DIR/CEO]  KUMPULAN WANG PERSARAAN (DIPERBADANKAN) [SSH]	-559	6,121 95,891	9.570
Jun 2021 - 29 Jun 2021	YINSON	EMPLOYEES PROVIDENT FUND BOARD [SSH]	4	172,119	16.15
Jun 2021 - 30 Jun 2021 Jun 2021 - 28 Jun 2021	YINSON	KUMPULAN WANG PERSARAAN (DIPERBADANKAN) [SSH] EMPLOYEES PROVIDENT FUND BOARD [SSH]	-604 256	96,449 172,114	9.053
Jun 2021 - 29 Jun 2021 Jun 2021 - 25 Jun 2021	YINSON	KUMPULAN WANG PERSARAAN (DIPERBADANKAN) [SSH] EMPLOYEES PROVIDENT FUND BOARD [SSH]	200 82	97,053 171,859	9.11
Jun 2021 - 28 Jun 2021	YINSON	KUMPULAN WANG PERSARAAN (DIPERBADANKAN) [SSH]	-130	96,853	9.091
		EMPLOYEES PROVIDENT FUND BOARD [SSH]	500	171,777	16.12
Jun 2021 - 23 Jun 2021 Jun 2021 - 24 Jun 2021	YINSON YSPSAH	MR TU SHU YAO [DIR/CEO]	13	2,242	1.592







# AirAsia Group Berhad

AirAsia Group Berhad (AIRASIA) wishes to announce that as at 30 June 2021, 21.48% of the issued and paid-up share capital of 3,898,052,879 ordinary shares were held by foreigners. The percentage

of ownership of shares in the Company by foreigners has not exceeded the limit of 45% of the Company's total issued and paidup share capital ("Prescribed Limit"). Pursuant to the Securities Industry (Central Depositories) (Foreign Ownership) Regulations 1996, shares held by foreigners which are within the Prescribed Limit shall be entitled to all rights and entitlements attached to the shares.





### **Boustead Holdings Berhad**

# **Boustead Holdings Berhad**

Boustead Holdings Berhad (BSTEAD), Angkatan Koperasi Kebangsaan Malaysia Berhad ("ANGKASA"), and one of the world's largest independent insurance brokerage company have collaborated under MyAngkasa Digital Services, a subsidiary of ANGKASA, to apply for an Islamic digital banking license from Bank Negara Malaysia. A host of strategic partners, including world's leading core digital banking provider, MAMBU, cloud solution specialist, Amazon's AWS and BNM licensed eMoney player, MRuncit Commerce Sdn Bhd, along with other well-proven ecosystem partners form part of the consortium that has also received full backing from the Ministry of Entrepreneur Development and Cooperatives and the Cooperative Commission of Malaysia.



On behalf of the Board, CIMB Investment Bank Berhad wishes to announce that the management company of Capitaland Malaysia Mall Trust (CMMT), CapitaLand Malaysia Mall REIT Management Sdn. Bhd. has changed its name to "CapitaLand Malaysia REIT Management Sdn. Bhd." with effect from 7 July 2021 to be in-line with the expanded investment objective and policy of Capitaland Malaysia Mall Trust.





# Sunsuria Berhad

The Board of Sunsuria Berhad (SUNSURIA) wishes to announce that pursuant to the banking facilities of RM340.0 million granted by OCBC Bank (Malaysia) Berhad to BHP Development (Facilities), the Company has on 2 July 2021 granted the corporate guarantee for 51.0% of the Facilities amounting to RM173.4 million which is in proportion to the Company's 51.0% shareholding in BHP Development.



### TAN CHONG MOTOR HOLDINGS BERHAD (12969-P)

The Board of Directors of Tan Chong Motor Holdings Berhad (TCHONG) is pleased to announce the information in relation to the loans extended by TC Capital Resources Sdn Bhd, a whollyowned subsidiary of Tan Chong Motor Holdings Berhad, in the ordinary course

**Tan Chong Motor** 

**Holdings Berhad** 

of its business as a licensed money lender for the second quarter ended 30 June 2021.

**Disclaimer:** The information in the Investor Relations page is extracted from individual companies' announcements in www. bursamalaysia.com. The information on this page is provided as a service to readers. We assume no liability for damages resulting from or arising out of the use of such information. Whilst every effort is made to ensure accuracy, the information presented has been simplified for your reading pleasure. Readers are advised to read the original and complete filings on the Bursa Malaysia website at <a href="https://www.bursamalaysia.com/market">https://www.bursamalaysia.com/market</a>



# **Upcoming IPO**

13th Jul 2021 RAMSSOL GROUP BERHAD

(ACE MARKET)

15th Jul 2021 YENHER HOLDINGS BERHAD

(MAIN MARKET)

19th Jul 2021 CTOS DIGITAL BERHAD

(MAIN MARKET)

21st Jul 2021 **HAILY GROUP BERHAD** 

(ACE MARKET)

30th Jul 2021 **IGB COMMERCIAL REAL ESTATE** 

**INVESTMENT TRUST** (MAIN MARKET)



# **Over 5 trading days**







# NASDAQ (USD)

Top Gainers				
Name	Last Done	Change Over 5 Days	52 Weeks High	52 Weeks Low
AMAZON COM INC	3,731.410	+220.430	3,734.200	2,871.000
EQUINIX INC	828.190	+30.550	839.770	586.730
NEWEGG COMMERCE INC	45.800	+28.340	29.690	9.570
INTUITIVE SURGICAL INC	951.870	+24.410	949.290	566.210
IDEXX LABORATORIES INC	659.940	+20.990	660.300	329.690

Top Losers				
Name	Last Done	Change Over 5 Days	52 Weeks High	52 Weeks Low
BOOKING HOLDINGS INC	2,163.920	-74.970	2,516.000	1,589.000
FIRST CITIZENS BANCSHARES INC NRTH	769.520	-72.410	901.170	310.270
POP CULTURE GROUP CO LTD	19.600	-40.300	78.000	12.260
AMERCO	568.490	-34.610	657.860	289.950
MICROSTRATEGY	618.440	-32.420	1,315.000	114.210

### NYSE (USD)

#### **Top Gainers**

Name	Last Done	Change Over 5 Days	52 Weeks High	52 Weeks Low
CABLE ONE INC	1,936.680	+21.050	2,326.800	1,674.350
MSCLINC	553.540	+19.510	557.155	336.030
PALO ALTO NETWORKS INC	386.510	+15.820	403.000	219.340
TELEFLEX INC	422.510	+15.670	449.375	312.330
SERVICENOW INC	560.470	+15.300	598.370	390.840

#### **Top Losers**

Name	Last Done	Change Over 5 Days	52 Weeks High	52 Weeks Low
BERKSHIRE HATHAWAY INC	411,840.010	-8159.990	445,000.000	267,307.000
TEXAS PACIFIC LAND CORPORATION	1,460.070	-155.770	1,773.950	427.690
NVR INC	5,053.020	-58.870	5,308.475	3,199.530
WHITE MOUNTAINS INSURANCE GROUP	1,132.440	-25.930	1,267.520	752.100
INSPIRE MEDICAL SYSTEMS INC	179.590	-18.740	252.250	85.030

# IDX (Rupiah)

То	рG	ain	ers
	$_{P}$ $_{\sigma}$	alli	CIS

Last Done	Change Over 5 Days	52 Weeks High	52 Weeks Low
14,450.000	+5200.000	22,500.000	12,775.000
37,100.000	+3425.000	47,000.000	8,850.000
7,300.000	+2900.000	7,700.000	2,710.000
4,670.000	+1510.000	5,250.000	114.000
3,060.000	+1130.000	3,750.000	1,130.000
	14,450.000 37,100.000 7,300.000 4,670.000	14,450.000 +5200.000 37,100.000 +3425.000 7,300.000 +2900.000 4,670.000 +1510.000	Last Done         Over 5 Days         High           14,450.000         +5200.000         22,500.000           37,100.000         +3425.000         47,000.000           7,300.000         +2900.000         7,700.000           4,670.000         +1510.000         5,250.000

Τ	O	n	ı	n	S	e	r
	•	~	_	•	•	•	•

. ор 2000.0				
Name	Last Done	Change Over 5 Days	52 Weeks High	52 Weeks Low
GUDANG GARAM TBK.	40,575.000	-3625.000	55,000.000	32,750.000
JEMBO CABLE COMPANY TBK.	7,500.000	-2000.000	7,000.000	4,810.000
SINARMAS MULTIARTHA TBK.	10,550.000	-1550.000	18,000.000	10,400.000
MULTIPOLAR TECHNOLOGY TBK.	3,380.000	-600.000	5,750.000	530.000
INTI BANGUN SEJAHTERA TBK.	5,650.000	-575.000	9,700.000	5,100.000

# SET (Thai Baht)

# **Top Gainers**

Name	Last Done	Change Over 5 Days	52 Weeks High	52 Weeks Low
ABFTH	1,310.000	+30.000	1,372.000	960.400
OHTL	348.000	+13.000	420.000	308.000
SAPPE-F	25.750	+12.250	25.750	13.500
YCI-F	25.000	+10.791	25.000	25.000
SCGP-F	63.250	+9.250	63.250	35.000

# **Top Losers**

Name	Last Done	Change Over 5 Days	52 Weeks High	52 Weeks Low
GYT	210.000	-25.000	260.000	193.000
SCC-F	418.000	-18.000	464.000	324.000
KBANK	111.500	-10.500	153.000	70.000
SCB-P	93.250	-9.750	111.000	60.500
BBL	104.500	-9.500	134.500	90.000

# HKEX (HKD)

# **Top Gainers**

Name	Last Done	Change Over 5 Days	52 Weeks High	52 Weeks Low
HKEX	490.000	+27.200	587.000	335.400
HAOHAI BIOTEC	115.700	+20.400	150.000	40.250
GX CN EV BATT	171.300	+14.300	172.900	69.980
GANFENGLITHIUM	127.700	+11.700	149.700	35.650
HK AERO TECH	36.400	+9.400	50.000	1.030

Top Losers				
Name	Last Done	Change Over 5 Days	52 Weeks High	52 Weeks Low
BILIBILI-SW	784.500	-171.500	1,052.000	696.000
CANSINOBIO-B	331.200	-81.400	450.000	141.100
ZAI LAB-SB	1,289.000	-70.000	1,509.000	602.000
TENCENT	528.000	-56.000	775.500	499.400

267.600

-52.800

460.000

182.100

# SGX (SGD)

# **Top Gainers**

•				
Name	Last Done	Change Over 5 Days	52 Weeks High	52 Weeks Low
NANOFILM	5.800	+0.300	5.800	2.750
OIO	0.525	+0.285	0.635	0.082
PLATOCAPITAL	1.460	+0.260	1.500	0.555
PROPNEX	1.740	+0.140	1.960	0.510
DUKANG	0.320	+0.132	0.570	0.053

# **Top Losers**

MEITUAN-W

TOP LOSCIS				
Name	Last Done	Change Over 5 Days	52 Weeks High	52 Weeks Low
JARDINE C&C	20.960	-0.610	23.880	17.630
VENTURE	18.660	-0.570	21.210	16.350
DBS	29.540	-0.470	30.880	19.450
CITYDEV	6.840	-0.350	8.755	6.168
DIGILIFE TECH	1.950	-0.200	3.000	1.200