





BURSA MALAYSIA, LONDON STOCK EXCHANGE TO ROLL OUT CENTRALISED SUSTAINABILITY REPORTING PLATFORM NEXT MONTH – PM ANWAR

- 04 LEADERBOARD
- 06 SHARIAH HOT STOCKS
- 07 COMPANY SPOTLIGHT
- 08 SHARIAH MOMENTUM UP STOCKS
- 10 NON SHARIAH HOT STOCKS
- 12 UP TRENDING STOCKS

- 14 VALUE STOCKS
- 15 GROWTH STOCKS
- 16 DIVIDEND STOCKS
- 17 BROKERS' CALL
- 18 LONG COMPANIES
- 20 MARKET SENTIMENTS

24 REGIONAL MARKETS

in all and

- 25 FROM THE OBSERVER
- 28 INSIDER ACTIVITY

(page 20)

- 32 INVESTOR RELATIONS
- 35 CAREERS AT SHAREINVESTOR



Director Elizabeth Tan elizabeth.tan@shareinvestor.com

> Manager Letticia Wong letticia.wong@shareinvestor.com

MARKETING COMMUNICATIONS

Marcomm Manager Danny Ng danny.ng@shareinvestor.com

Marcomm Executive Farah Azwani farah.azwani@shareinvestor.com

CREATIVE & DESIGN

Manager Asst. Manager Sr. Graphic Designer Web Developers

IT APPS

Project Manager Sr. Software Engineers

Systems Team Lead Sr. Systems Admin Software Engineers

Technical Architect

FINANCE, ADMIN & HR

Manager Sr. Accounts Executive Accounts Assistant

Lucky Phan
 Law Kee Chai
 Lau Teck Wei
 Lian Kok Keong
 Gary Ooi
 Katrina Delrosario

Andric See

Anthony Lau

Nurul Atigah

Izwan Rusli

Amir Yusoff

Mark Leona

Mohd. Oasem

Harris Mulyadi

Aiman Jasmin

lvy Yap

Shireen Goh Jessie Ho Ng Jin Yng

SHAREINVESTOR HOLDINGS

BOARD OF DIRECTORS	
Chairman	Patrick Daniel
Group CEO	Christopher Lee
Group COO	Lim Dau Hee
Group CFO	Teo Siew May
Group MD	Shanison Lin



GIVE A MAN A FISH AND YOU FEED HIM FOR A DAY; TEACH A MAN TO FISH AND YOU FEED HIM FOR A LIFETIME

ShareInvestor Malaysia Sdn. Bhd.

(20001023956) (526564-M) Unit No. DF2-07-03A. Level 7, Persoft Tower, 6B Persiaran Tropicana, 47410 Petaling Jaya, Selangor Darul Ehsan.

Hotline : 603 7803 1791 Mobile : 011 6343 8939 Website : www.ShareInvestor.com.my www.ShareInvestorHoldings.com www.Facebook.com/ShareInvestorMalaysia

ADVERTISEMENT ENQUIRY

Humanscale[®] **FREEDOM HEADREST** "THE GOLD STANDARD IN OFFICE SEATING" as voted by The New York Times



INVESTOR PLATFORMS

General Manager Darren Chong darren.chong@shareinvestor.com

MARKET DATA SERVICES

(marketdata.my@shareinvestor.com) Account Manager Heidee Ahmad heidee.ahmad@shareinvestor.com

Admin Watie Nordin watie.nordin@shareinvestor.com

Community Growth Tan Yong Sheng yongsheng.tan@shareinvestor.com

PROCESS AUTOMATION & DATA

ANALYTICS Data Analyst Nickson Aw

Market Data & Media Coordinator Silas Emmanuel Joseph

ADS & EVENTS SPONSORSHIP SALES

Manager Sharon Lee sharon.lee@shareinvestor.com

Senior Marketing Executive Daniel Wong daniel.wong@shareinvestor.com

CORPORATE

Managing Director (Malaysia) & Publisher Edward Stanislaus edward@shareinvestor.com

XTRA



Purnell Asia Tel.:+65.9817.3378 Email:sales.sg@purnellwatches.com @ Purnell_Official www.purnellwatches.com

PURNELL

R



FRIDAY MAR 10, 2023 Invest 3

N

LEADERBOARD

www.shareinvestor.com - market data at your fingertips



ShareInvestor WebPro (www.shareinvestor.com/my) Prices > Stock Prices > Bursa > click Stocks tab

- mouse over Ranking > select Top Active > all Shariah stocks are denoted with an [S] > mouse over Column Layout > select Edit Customs > select Name > select Volume > select Last Done Price > Mouse Over Column Layout > select Custom
- mouse over Ranking > select Top Turnover > all Shariah stocks are denoted with an [S] > mouse over Column Layout > select Edit Customs > select Name > select Last Done Price > select Value > Mouse Over Column Layout > select Custom

Shariah Top Actives (as at Yesterday)

Name	Price (RM)	Volume
TOPGLOV [S]	0.715	736,507.000
CAREPLS [S]	0.260	674,890.000
VINVEST [S]	0.225	635,994.000
BSLCORP [S]	0.130	627,281.000
AWANTEC [S]	0.445	536,410.000
PICORP [S]	0.135	438,206.000
MYEG [S]	0.745	389,119.000
WIDAD [S]	0.415	368,486.000
HONGSENG [S]	0.145	362,304.000
MINDA [S]	0.130	349,313.000

Top Gainers (over 5 Trading days as at Yesterday)

Name	Price (RM)	Change (RM)
PETDAG	20.740	+2.375
AJI	14.720	+1.040
HARISON	8.050	+0.650
AYER	7.200	+0.600
HEIM	29.240	+0.540
BKAWAN	21.600	+0.500
PERTAMA	2.340	+0.460
AAX	1.140	+0.375
HLFG	18.560	+0.340
RAPID	17.300	+0.300

Top Losers (over 5 Trading days as at Yesterday)

Name	Price (RM)	Change (RM)
DLADY	26.680	-2.240
CFM	1.480	-1.170
NESTLE	134.800	-0.700
BAT	10.560	-0.640
F&N	26.280	-0.640
CARLSBG	21.820	-0.620
РРВ	16.980	-0.620
MPI	29.120	-0.580
PANAMY	22.640	-0.480
UWC	3.500	-0.460

- mouse over Ranking > select Top Gainers (Over 5 Trading Days) > mouse over Column Layout > select Edit Customs
 select Name > select Last Done Price > select 5 Days Change > select 5 Days % Change > Mouse Over Column Layout > select Custom
- 4. mouse over Ranking > select Top Losers (Over 5 Trading Days)
- 5. mouse over Ranking > select Top % Gainers (Over 5 Trading Days)
- 6. mouse over Ranking > select Top % Losers (Over 5 Trading Days)

Name	Price (RM)	Value (RM)
PCHEM [S]	7.160	66,760,351
TIMECOM [S]	5.760	64,471,430
GAMUDA [S]	4.150	52,859,165
TOPGLOV [S]	0.715	52,630,938
HARTA [S]	1.580	37,518,905
MYEG [S]	0.745	29,295,950
SIME [S]	2.160	28,814,731
CAPITALA [S]	0.820	28,488,168
AWANTEC [S]	0.445	23,188,894
PMETAL [S]	5.100	22,193,183

Shariah Top Turnover (as at Yesterday)

Top % Gainers (over 5 Trading days as at Yesterday)

Name	Price (RM)	Change (%)
MINDA	0.130	+52.94
BARAKAH	0.045	+50.00
AAX	1.140	+49.02
САТСНА	0.280	+43.59
M&G	0.175	+34.62
JOE	0.020	+33.33
MMAG	0.020	+33.33
хох	0.020	+33.33
BSTEAD	0.855	+30.53
PHARMA	0.325	+30.00

Top % Losers	(over 5	Trading of	days as a	at Yesterday)
--------------	---------	------------	-----------	---------------

	,	,
Name	Price (RM)	Change (%)
PICORP	0.135	-51.79
CFM	1.480	-44.15
AT	0.010	-33.33
TALAMT	0.015	-25.00
XDL	0.020	-20.00
EIG	0.305	-19.74
OVERSEA	0.110	-18.52
LANDMRK	0.155	-18.42
ENCORP	0.270	-12.90
ARK	0.275	-12.70

Disclaimer: The information on this page is provided as a service to readers. It does not constitute financial advice and/or any investment recommendations. Past performance is not indicative of future results. We assume no liability for damages resulting from or arising out of the use of such information. It would be best if you did your own research to make your personal investment decisions wisely or consult a licenced investment advisor.

FRIDAY MAR 10 2023 Invest 15

SHAREINVESTOR WEBPR

STOCK MARKET DATA AT YOUR FINGERTIPS

Powerful browser-based market analytics platform. Access from anywhere



Introducing Smiley Grid

Financial Analysis Revenue Growth Decreasing revenue in last 3 years Profit Growth ncreasing profit in latest year (with last 2 profitable year Piotroski F Score bebt to Cashflow The company has above average financial strength (Piotroski F-Score of 6-7) High debt to cash flow for most recent ve ٢ **Gross Profit Margin** \odot Free Cash Flow Consistently good gross profit margin of 20%-40% for 3 years Negative free cash flow for two years or more Net Earnings Margin Net profit margin is decreasing by 5% a year over the past 60 months. ۲ Net Earnings Margin High net profit margin of at least 20% for most recent year

 Smiley Grid makes the Factsheet fast and easy to understand.

 It is a shortcut where key financial data have now been interpreted for you, and presented in easy-to-understand, colour coded icons



Click here to start your 9 days FREE trial (Valued at RM10)



SHARIAH HOT STOCKS

Price & Volume Distribution Charts (as at Yesterday)

DEFINITION: Shariah compliant stocks with Technical Analysis showing 5-days & 10-days Moving Average Price below Yesterday's Close over past 3 days and with Volume Spike.

CHART GUIDE: Volume Distribution Chart is a statistical interpretation of the current sentiment on each stock in graphical format. The highest bar categorized as >150k is likely to be traded by institutions or super dealers, while the lowest bar categorized as <15k usually represents retail investors. "Buy Up" refers to more buyers snatching up the lots queued at selling price. "Sell Down" refers to sellers selling their shares to the buying queue



A. Criteria > click Add Criteria

Below Close

TA)>select BURSA>add criteria

- Technical Analysis Conditions tab select (i) Moving Average Below Close (ii) Volume Spike
- Fundamental Analysis Conditions tab >select (iii) Revenue
 Prices & Other Conditions tab > select (iv) Is Shariah Compliant

ShareInvestor WebPro > Screener > Market Screener (FA &

- 1. Moving Average Below Close select (MA) type (5) below close price for type (3) days
 - 2. Volume Spike Volume type (1) greater than type (5) days average 3. Revenue ("000) - select (more than) type (1) for the past select (1)

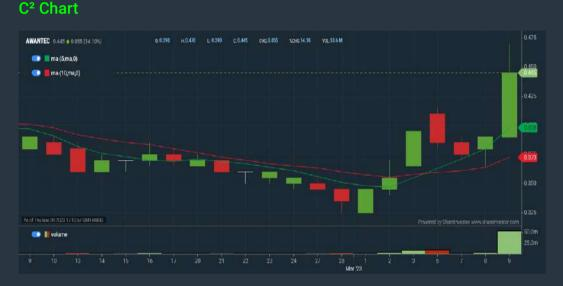
B. Conditions (Criteria Filters)

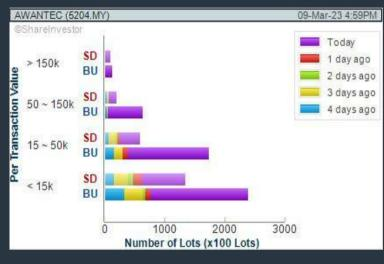
- financial year(s) 4. Is Shariah Compliant - select Yes
- 5. Moving Average Below Close select (MA) type (10) below close
- price for type (3) days Last Done Price - select (more than) type (0.3)
- 7. Moving Average Below Close select (EMA) type (5) below close
- price for type (3) days
- > click Save Template > Create New Template type (Shariah Hot Stocks) > click Create
- > click Save Template as > select Shariah Hot Stocks >
- > click Screen Now (may take a few minutes)
- > Sort By: Select (Vol) Select (Desc) > Mouse over stock name > Charts > click C² Charts or Volume Distribution

Analysis

- Technical Analysis Conditions tab select (v) Moving Average
- Below Close
- Technical Analysis Conditions tab select (vii) Moving Average

AWANBIRU TECHNOLOGY BERHAD (5204)





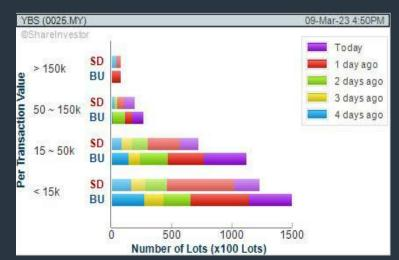
JAG BERHAD (0024) C² Chart



JAG (0024.MY) 09-Mar-23 4:50PM Today SD 1 day ago > 150k BU **Tansaction Value** 2 days ago 3 days ago SD 50~150k 4 days ago BU SD 15~50k BU Jer SD < 15k BU 1000 1500 0 500 Number of Lots (x100 Lots)

YBS INTERNATIONAL BERHAD (0025) C² Chart





Disclaimer: The information on this page is provided as a service to readers. It does not constitute financial advice and/or any investment recommendations. Past performance is not indicative of future

Technical Analysis

6

Inve_{\$}t





Analysis

COMPANY SPOTLIGHT

COMPANY BACKGROUND

AwanBiru Technology Berhad provides multi-cloud management and talent lifecycle services for digitalization. Its segments include Software & Services and Talent, Education, Employment services, Concession, and Others.

The company distributes software licensing, conducts training and certification for ICT and O&G. The Education segment provides specialized computer science and engineering education. Its Employment services segment offers human resource management services for foreign talents



recruitment and documentation services, and the Concession segment provides solutions for an integrated immigration system.

WANTEC AWANBIRU TECHNOLOGY BERHAD				Updated at 09 Mar 2023
Last (MYR): 0.445 👚	Change: +0.055	Hig	th: 0.470	Remarks: -
Last (MYR): 0.443	Change (%): +14.10	Lov	v: 0.390	Relians
open	0.390	Yes	sterday's Close	0.390
uy Price	0.445	Se	Il Price	0.450
uy Volume ('00)	15,262	Se	I Volume ('00)	5,120
cumulative Volume ('00)	536,410	Cu	mulative Value	23,188,894
Decreasing revenue in last 3 years			Profit Growth Profit down sharply in latest year	r (< 35%) (with last 2 profitable years)
	ingth (Piotroski F-Score of 3-4)		Profit down sharply in latest yea Current Ratio The company is well-positioned	r (< 35%) (with last 2 profitable years) to cover its short-term obligations with its current assets (ratio between 1.5 to
Decreasing revenue in last 3 years Piotroski F Score			Profit down sharply in latest yea Current Ratio	to cover its short-term obligations with its current assets (ratio between 1.5 to





WebPro 9-Days Free Trial Registration (worth RM9) Sign Up Now



Key Statistics with Total Shareholder Returns

Excellen



AWANTEC (5204.MY) 09-Mar-23 4:59PM Today SD 1 day ago > 150k BU Transaction Value 2 davs ado 3 days ago SD 50~150k 4 days ago BU SD 15~50k BU Per SD < 15k BU 2000 3000 1000 Number of Lots (x100 Lots)

Disclaimer: The information on this page is provided as a service to readers. It does not constitute financial advice and/or any investment recommendations. Past performance is not indicative of future results. We assume no liability for damages resulting from or arising out of the use of such information. It would be best if you did your own research to make your personal investment decisions wisely or consult a licenced investment advisor.

Invest |7 FRIDAY MAR 10 2023

SHARIAH MOMENTUM UP STOCKS

Price & Volume Distribution Charts (as at Yesterday)

DEFINITION: Shariah compliant stocks with Technical Analysis showing Bullish Momentum and Price Uptrend. The share price closed at the highest price yesterday. The typical price was higher than the previous day's typical price.

CHART GUIDE: Volume Distribution Chart is a statistical interpretation of the current sentiment on each stock in graphical format. The highest bar categorized as >150k is likely to be traded by institutions or super dealers, while the lowest bar categorized as <15k usually represents retail investors. "Buy Up" refers to more buyers snatching up the lots queued at selling price. "Sell Down" refers to sellers selling their shares to the buying queue.



ShareInvestor WebPro > Screener > Market Screener (FA & TA)>select BURSA>add criteria A. Criteria

- > click Add Criteria Fundamental Analysis Conditions tab >select (i) Revenue Technical Analysis Conditions tab select (ii) Average Volume
- Prices & Other Conditions tab > select (iii) Last Done Price Prices & Other Conditions tab > select (iii) Is Shariah Compliant
- Technical Analysis Conditions tab select (v) RSI Overbought
- Technical Analysis Conditions tab select (vi) Moving Average Below Close
- Technical Analysis Conditions tab select (vii) CCI Overbought

B. Conditions (Criteria Filters)

- 1. Revenue ("000) select (more than) type (1) for the past select (1) financial vear(s)
- 2. Average Volume type (1) days average volume greater than type (10000) lots
- 3. Last Done Price select (more than) type (0.3)
- 4. Is Shariah Compliant select Yes 5. RSI Overbought select RSI 1 above 99 for 1 days
- 6. Moving Average Below Close select (MA) type (10) below close price for type (1) days
- 7. CCI Overbought select CCI (2) above (0) for (1) days
- > click Save Template > Create New Template type (Shariah Momentum Up Stocks) > click Create
- click Save Template as > select Shariah Momentum

Invest

Technical Analysis

8

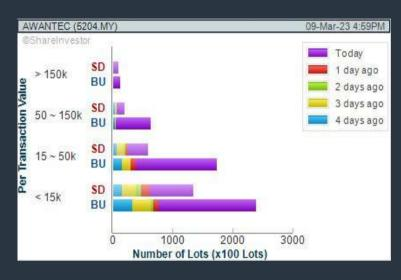
- Up Stocks > click Save > click Screen Now (may take a few minutes)
- Sort By: Select (Vol) Select (Desc)
- or Volume Distribution

Analysis

Analysis

AWANBIRU TECHNOLOGY BERHAD (5204)

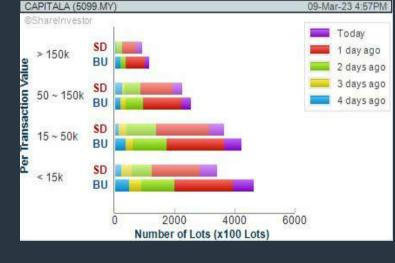




CAPITAL A BERHAD (5099)

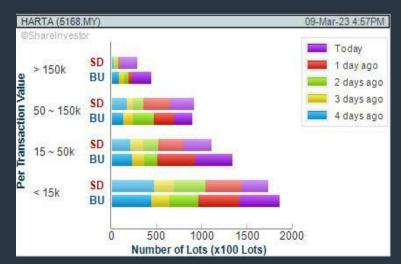
C² Chart





HARTALEGA HOLDINGS BERHAD (5168) C² Chart





Disclaimer: The information on this page is provided as a service to readers. It does not constitute financial advice and/or any investment recommendations. Past performance is not indicative of future

Analvsis

FRIDAY MAR 10 2023 Invest 9

CONTRACTOR OF CONTRACT

MAKE BETTER TRADING STRATEGIES with SHAREINVESTOR STATION

8 Markets Data

 Get access to data from Bursa, NYSE, Nasdaq, HKEX, SGX, IDX, SET & ASX

 \odot

 \odot

Intraday Data

- Market Depth
- Trade Summary Matrix & Chart

 \odot

- Times & Sales
- Intraday Market Ticker

Market Screener

- ▶ 96 criteria ranging from FA,
- TA, Consensus Estimate
- Real-time Data

Dynamic Chart

- Candlestick Pattern Recognition
- 111 Indicators

ña

▶ 39 Drawing Tools

 \odot

 \odot

▶ Performance Comparison Chart

Power Frame

 Combining few Dynamic Charts together with intraday information in one frame

 \odot

Technical Analysis

 \odot

Fundamental Analysis

Financial Analysis Statement

- Profit & Loss
- Balance Sheet
- Cash Flow Statement
- More than 20 Financial Ratios
- Dividend Analysis

Start your 18 days FREE trial now (Valued at RM82)



FactSheet

- Key Stock Information
- Ownership
- Consensus Estimates
- Annual Report
- Historical Price
- Insider Trades

NON SHARIAH HOT STOCK

FRIDAY MAR 10, 2023

Price & Volume Distribution Charts (as at Yesterday)

DEFINITION: Stocks with Technical Analysis showing 5-days & 10-days Moving Average Price below Close over past 1 days and with Volume Spike

CHART GUIDE: Volume Distribution Chart is a statistical interpretation of the current sentiment on each stock in graphical format. The highest bar categorized as >150k is likely to be traded by institutions or super dealers, while the lowest bar categorized as <15k usually represents retail investors. "Buy Up" refers to more buyers snatching up the lots queued at selling price. "Sell Down" refers to sellers selling their shares to the buying queue.



select BURSA > add criteria A. Criteria

> click Add Criteria

Below Close

 Technical Analysis Conditions tab select (i) Moving Average Below Close (ii) Volume Spike
 Fundamental Analysis Conditions tab >select (iii) Revenue
 Prices & Other Conditions tab > select (iv) Is Shariah Compliant
 Technical Analysis Conditions tab select (v) Moving Average Below Close

ShareInvestor WebPro > Screener > Market Screener (FA & TA) >

Prices & Other Conditions tab > select (vi) Last Done Price
Technical Analysis Conditions tab select (vii) Moving Average

B. Conditions (Criteria Filters)

- Moving Average Below Close select (MA) type (5) below close price for type (3) days
 Volume Spike - Volume type (1) greater than type (5) days average
- 3. Revenue ("000) select (more than) type (1) for the past select (1) financial year(s)
- 4. Is Shariah Compliant select NO 5. Moving Average Below Close - select (MA) type (10) below close
- price for type (1) days 6. Last Done Price - select (more than) type (0.3) 7. Moving Average Below Close - select (EMA) type (5) below close
- Moving Average Below Close select (EMA) type (5) below clos price for type (1) days

 > click Save Template > Create New Template type (Non-Shariah Hot Stocks) > click Create

- click Save Template as > select Non-Shariah Hot Stocks > click Save
- Sort By: Select (Vol) Select (Desc)
- Mouse over stock name > Charts > click C² Charts tab or Volume Distribution

Analysis

Analysis

Analysis

ASTRO MALAYSIA HOLDINGS BERHAD (6399)



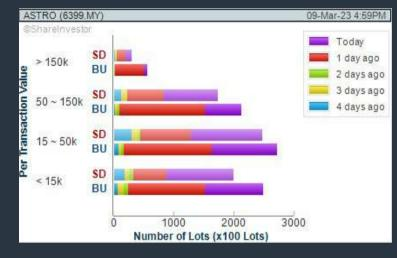
YTL CORPORATION BERHAD (4677) C² Chart



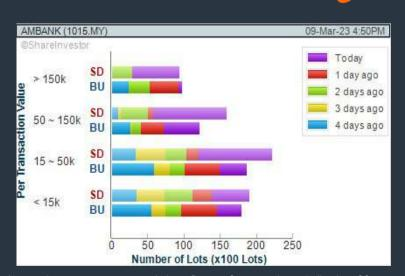
AMMB HOLDINGS BERHAD (1015)

C² Chart









Disclaimer: The information on this page is provided as a service to readers. It does not constitute financial advice and/or any investment recommendations. Past performance is not indicative of future results. We assume no liability for damages resulting from or arising out of the use of such information. It would be best if you did your own research to make your personal investment decisions wisely or consult a licensed investment advisor.

Invest |10

Technical Analysis



Martha rocking chair designed by Roberto Lazzeroni Chester Line sofa designed by Poltrona Frau Style & Design Centre

poltronafrau.com



Invest |11

FRIDAY MAR 10, 2023

XTRA



UP TRENDING STOCKS

FRIDAY MAR 10, 2023

Technical Analysis

Price & Volume Distribution Charts (Over 5 trading days as at Yesterday)

DEFINITION: Stocks with Technical Analysis showing Bullish Momentum and Price Uptrend

CHART GUIDE: Volume Distribution Chart is a statistical interpretation of the current sentiment on each stock in graphical format. The highest bar categorized as >150k is likely to be traded by institutions or super dealers, while the lowest bar categorized as <15k usually represents retail investors. "Buy Up" refers to more buyers snatching up the lots queued at selling price. "Sell Down" refers to sellers selling their shares to the buying queue.



ShareInvestor WebPro > Screener > Market Screener (FA & TA) > select BURSA > add criteria A. Criteria > click Add Criteria

 Fundamental Analysis Conditions tab >select (i) Revenue
 Technical Analysis Conditions tab select (ii) Moving Average Below Close
 Technical Analysis Conditions tab select (iii) Average Volume
 Prices & Other Conditions tab > select (iv) Last Done Price
 Technical Analysis Conditions tab select (v) Moving Average

Below Close • Technical Analysis Conditions tab select (v) Moving Average Bullish Crossover

- **B. Conditions** 1. Revenue - select (more than) type (1) for the past select (1) financial year(s)
- Moving Average Below Close select (MA) type (20) below close price for type (1) days
 Average Volume - type (5) days average volume type (10000) lots
- 4. Last Done Price select (more than) type (0.3) 5. Moving Average Below Close - select (MA) type (10) below close price for type (1) days

6. Moving Average Bullish Crossover - select (MA) type (5) crossed above select (MA) type (10) > click Save Template > Create New Template type (Non-Shariah Up-Trending Stocks) > click Create Click Save Template As > select Non-Shariah Up Trending Stocks > click Save

> click Screen Now (may take a few minutes) Sort By: Select (Vol) Select (Desc)

Mouse over stock name > Charts > click C² Charts tab or Volume Distribution

Analysis

YTL CORPORATION BERHAD (4677) C² Chart



Analysis YTL (4677.MY) 09-Mar-23 4:59PM Today SD 1 day ago > 150k BU Value 2 days ago 3 days ago SD Transaction 50~150k BU 4 days ago SD 15~50k BU Per SD < 15k BU 1200 200 400 600 800 0 Number of Lots (x100 Lots)

HARTALEGA HOLDINGS BERHAD (5168)

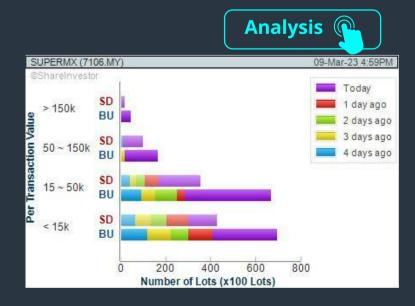
C² Chart



9-Mar-23 4:57PM HARTA (5168.MY) Today SD 📕 1 day ago > 150k BU Transaction Value 2 days ago 3 davs ago SD 50~150k 4 days ago BU SD 15~50k BU Per SD < 15k BU 1000 1500 2000 Ő 500 Number of Lots (x100 Lots)

SUPERMAX CORPORATION BERHAD (7106) C² Chart





Disclaimer: The information on this page is provided as a service to readers. It does not constitute financial advice and/or any investment recommendations. Past performance is not indicative of future results. We assume no liability for damages resulting from or arising out of the use of such information. It would be best if you did your own research to make your personal investment decisions wisely or consult a licenced investment advisor.

Stock Scanning

Technical Analysis

 (TA) Market Scanner
 Fundamental Analysis
 (FA) Market Scanner

Monitoring

→Portfolio
 →Stock Alerts
 →Price Spread
 Calculator

Market Data

Invest |13

FRIDAY MAR 10, 2023

BURSASTATION

→Equities
→Derivatives

Professional

Charts

 →Intraday Charts
 →Interactive Charts
 →Historical Charts
 →Volume Distribution Charts Be The Intelligent Investor

Scan.

Chart.

Analyse.

Fundamentals

→Factsheets
 →Financials
 →Insider Trades





- →Streaming Prices
- →Time & Sales
- Trade Summary Matrix
- →Quote Movements
- →5 Levels Market Depth
- Historical Price Download

Brought to you as a collaborative effort by ShareInvestor and Bursa Malaysia, **BursaStation Professional** is designed with you, the user, in mind, as a user-friendly yet full of powerful features that will appeal to investors/traders who need instant access to fundamental, technical, and trading data, anytime, anywhere. **BursaStation Professional** is a state-of-the-art Stock Market Tracker with Charting Software that places in your hands the power to make better investment decisions.

CLICK HERE TO START YOUR 14-DAYS FREE TRIAL

VALUE STOCKS

Price & Total Shareholder Return (as at Yesterday)

DEFINITION: Share price of a company trading at a lower price as compared to its fundamentals (FA) such as financial performance and dividend, allowing it to be attractive to value investors.

CHART GUIDE: Total Shareholder Return (TSR) combines share price appreciation and dividend distributions paid to show the total return to the shareholder expressed as a percentage.



ShareInvestor WebPro > Screener > Market Screener (FA & TA) > select BURSA > add criteria A. Criteria

> click Add Criteria · Fundamental Analysis Conditions tab (i) Price Earnings Ratio Fundamental Analysis Conditions tab >select (ii) CAGR of Net Earn-

• Fundamental Analysis Conditions tab >select (iii) Net Debt To Equity • Fundamental Analysis Conditions tab >select (iv) Return On Equity

B. Conditions

- 1. Price Earnings Ratio select (less than) type (15) times now 2. CAGR of Net Earnings - select (more than) type (10) % for the
- past type (3) financial year(s)
- 3. Net Debt To Equity select (less than) type (1) for the past
- select (1) financial year(s) 4. Return On Equity (ROE) - select (more than) type (10) % for the
- past select (1) financial year(s)

LIONPSIM (8486.MY)

Short Term Return

Medium Term Return

Long Term Return

Annualised Return

5 Days

10 Days

20 Days

3 Months

6 Months

1 Year

2 Vears

3 Years

5 Years

Annualised

Dividenc

Capita Appreciati

-0.040

-0.020

+0.010

-0.025

+0.040

-0.040

-0.170

+0.110

-0.220

> click Save Template > Create New Template type (Value Stock) > click Create > click Save Template as > select Value Companies >

- click Save
- Sort by: Select (PE Ratio) Select (Ascending)
- > Mouse over stock name > Factsheet > looking for

> Mouse over stock name > Charts > click C2 Charts tab

Analysis

Analysis

Total Shareholder Return

-3.00%

417%

+2.22 %

-5.15%

+9.52 %

-3.00%

-26.58 % +31.43%

SUNMOW HOLDING BERHAD (03050) C² Chart



SUNMOW (03050.MY) Period Dividend Capital Total Shareholder Return Received Appreciation 5 Days Short Term Return 10 Days 20 Davs ۰. -010 -1.52% 3 Months Medium Term Return 6 Months 0.300 11.58% 0.285 10.48 % 1 Year 10.48 % Annualised Return Annualised

LION POSIM BERHAD (8486)

C² Chart



TECK GUAN PERDANA BERHAD (7439)

C² Chart







Period		Dividend Received	Capital Appreciation	Total Shareholder Return	
	5 Days		+0.040	1	+2.2
Short Term Return	10 Days		+0.070		+3.9
	20 Days	*	*		
	3 Months	*	+0.470		+34.0
Medium Term Return	6 Months		+0.640		+52.0
	1 Vear	0.030	+0.310		+28.7
	2 Years	0.030	+0.610		+50,4
Long Term Return	3 Years	0.030	+0.810		+84.3
	5 Years	0.030	+0.670		+59.3
Annualised Return	Annualised				+9.7



- > click Screen Now (may take a few minutes)
- Total Shareholder Return



Fundamental Analysis

GROWTH STOCKS

Price & Total Shareholder Return (as at Yesterday)

DEFINITION: Company revenue is growing and making good quality of earnings with positive Free Cash Flow.

CHART GUIDE: Total Shareholder Return (TSR) combines share price appreciation and distributions paid to show the total return to the shareholder expressed as a percentage.

SHAREINVESTOR WEBPR step-by-step GUIDE

ShareInvestor WebPro > Screener > Market Screener (FA & TA) > select BURSA > add criteria A.Criteria

- 1.Fundamental Analysis Conditions tab >select (i) Free Cash Flow, (ii) Revenue Growth, (iii) Gross Profit (Earnings) Margin, (iv) Quality of Earnings, (v) Total Shareholder Returns, > click Add Criteria
- 2.Fundamental Analysis Conditions tab >select (vi) Total Shareholder Returns
 > click Add Criteria

B. Conditions (Criteria Filters)

- 1.Free Cash Flow select (more than) type (1) for the past select (1) financial year(s)
- Revenue Growth select (more than) type (1) for the past select (1) financial year(s)
 Gross Profit (Earnings) Margin select (more than) type (30) % for
- the past select (1) financial year(s) 4.Quality of Earnings – select (more than) type (1) for the past select
- (1) financial year(s) 5.Total Shareholder Return - – select (more than) type (5) % for the
- past select (3) financial year(s) 6.Total Shareholder Return - – select (more than) type (5) % for the
- past select (5) financial year(s)
- > click Save Template > Create New Template type (Growth Companies) > click Create
 > click Save Template ac > cloct Create
- > click Save Template as > select Growth Companies > click Save
 > click Screen Now (may take a few minutes)
- > Sort By: Select (Revenue Growth) Select (Desc)
 > Mouse over stock name > Factsheet > looking for Total Shareholder Return

Analysis

HIBISCUS PETROLEUM BERHAD (5199)



CLASSIC SCENIC BERHAD (7202)

C² Chart



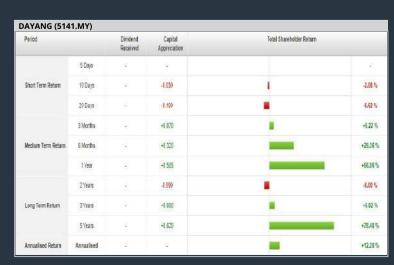
DAYANG ENTERPRISE HOLDINGS BERHAD (5141) C² Chart



Disclaimer: The information on this page is provided as a service to readers. It does not constitute financial advice and/or any investment recommendations. Past performance is not indicative of future

Period		Dividend Received	Capital Appreciation	Total Shareholder Return	
	5 Days	4	32		22
Short Term Return	10 Days	(1)	+0.020		+1.89%
	20 Days		-0.050	1.81	-4.42 %
	3 Months	0.010	+0.020	1	+2.83 %
Medium Term Return	6 Months	0.010	+0.000		+9.00 %
	1 Year	0.020	-0.260		-17.91 %
	2 Years	0.030	+0.410	1 in succession	+65.67 %
Long Tenn Return	3 Years	0.035	+0.645	N.	+156.32 5
	5 Years	0.035	+0.210	100	+28.15 %
Annualised Return	Annualised	191	(4)	D.	+5.09 %

CSCENIC (7202.MY) Capita Total Shareholder Return Period Dividend 5 Days Short Term Return 10 Days -0.140 -12.28% 20 Days -0.110 -9.91 % -0.270 -21.26 % 3 Wonths -0.050 4.76% 6 Months +53,85 % 1 Yea +0.350 +0.270 +36.99 % 2'Years +0.597 +160.55 % Long Term Return 3 Years 0.050 +0.215 +51.59 % 5 Years 0.198 +8.68% Annualised Return Annualis



). _____

Analysis

Analysis

Invest |15



DIVIDEND STOCKS

Price & Total Shareholder Return (as at Yesterday)

DEFINITION: Company is paying out dividend with low or moderate leverage.

CHART GUIDE: Total Shareholder Return (TSR) combines share price appreciation and distributions paid to show the total return to the shareholder expressed as a percentage.





ShareInvestor WebPro > Screener > Market Screener (FA & TA) > select BURSA > add criteria A. Criteria > click Add Criteria

- Fundamental Analysis Conditions tab >select (i) Dividend Yield
 Fundamental Analysis Conditions tab >select (ii) Dividend Payout
- (Historical) Fundamental Analysis Conditions tab >select (iii) Total Debt To
- Equity • Fundamental Analysis Conditions tab >select (iv) Total Share-
- holder Returns • Fundamental Analysis Conditions tab >select (v) Total Share-
- Fundamental Analysis Conditions tab >select (v) T holder Returns
- Fundamental Analysis Conditions tab / >select (vi) CAGR of Dividend Per Share
- **UNITED PLANTATIONS BERHAD (2089)**



JAYCORP BERHAD (7152)

C² Chart



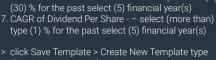
UCHI TECHNOLOGIES BERHAD (7100) C² Chart



Fundamental Analysis Conditions tab >select (vii) CAGR of Dividend
Per Share

B. Conditions (Criteria Filters)

- Dividend Yield select (more than) type (1) % for the past select (1) financial year(s)
 Dividend Payout (Historical) select (between) type (0.5) to type (1)
- times for the past select (1) financial year(s) 3. Total Debt to Equity – select (less than) type (1) for the past select
- (1) financial year(s) 4. Total Shareholder Return - – select (more than) type (5) % for the
- past select (3) financial year(s) 5. Total Shareholder Return - – select (more than) type (5) % for the past select (5) financial year(s)



- (Dividend Companies) > click Create > click Save Template as > select Dividend Companies > click Save
- > click Screen Now (may take a few minutes)
 > Sort By: Select (Dividend Vield) Select (Deep
- > Sort By: Select (Dividend Yield) Select (Desc)
 > Mouse over stock name > Factsheet > looking for Total Shareholder Return



Period		Dividend Received	Capital Appreciation	Total Shareholder Return	
	5 Days	14	-0 060		-0.36 %
Short Term Return	10 Days	14	+0.640		+4.04 %
	20 Days	14	+0.600		+4.30 %
Medium Term Return	3 Wonths	(4)	+1.440		+9.57 %
	6 Months	0.400	+1 260		+11.05
	1 Year	1.250	+1.068	-	+15.04
Long Term Return	2 Years	2.200	+2.928		+37.84
	3 Years	3.450	+4.615		+67.97
	5 Years	6.350	+4.455		+89.87
Annualised Return	Annualised	(4)	an.		+13.68



Period		Dividend Capital Received Appreciation		Total Shareholder Return	
	5 Days	12	+0.010	1	+1.42 %
Short Term Return	10 Days	12	201		18
	20 Days	12	-0 005		-0.69 %
Medium Term Return	3 Months	0.040	-0.040		18
	6 Months	0.040	+0.030		+10.22 1
	1 Year	0.060	+0.040		+14.81
Long Term Return	2 Years	0.165	-0.115		+6.02 9
	3 Years	0 265	+0.245		+108.51
	5 Years	0.415	+0.110		+83.74 %
Annualised Return	Annualised	82	22.1		+12.94

Period		Dividend Capital Received Appreciation		Total Shareholder Return	
	5 Days	12	+0.010		+0.30 %
Short Term Return	10 Days	64	+0.110		+3.46 %
	20 Days		+0.010		+0.30 %
	3 Months	0.120	-0.020		+3.02 %
Medium Term Return	6 Months	0.120	+0.040		+4.92 %
	1 Year	0.230	+0.360	-	+20.145
	2 Years	0.415	+0.130		+17.25 5
Long Term Return	3 Years	⊈575	+0.790		+54.60 9
	5 Years	0.870	+0.772		+65.21
Annualised Return	Annualised	12	54		+10.56





Invest |16

BROKERS' CALL

FRIDAY MAR 10, 2023 Invest | 17

Week: 03 March 2023 – 09 March 2023		More Bro	okers' Call 👰
AMINVESTMENT BANK See More	Call	Target Price	Release Date
Sime Darby Berhad (4197)	BUY	RM2.58	03 Mar 2023
PPB Group Berhad (4065)	BUY	RM19.40	06 Mar 2023
S P Setia Berhad (8664)	HOLD	RM0.64	07 Mar 2023
Lee Swee Kiat Group Berhad (8079)	BUY	RM1.02	08 Mar 2023
APEX See More	Call	Target Price	Release Date
Telekom Malaysia Berhad (4863)	BUY	RM6.31	03 Mar 2023
BIMB SECURITIES SDN BHD See More	Call	Target Price	Release Date
Gamuda Berhad (5398)	BUY	RM4.76	06 Mar 2023
CGS CIMB See More	Call	Target Price	Release Date
DKSH Holdings(M) Berhad (5908)	HOLD	RM5.00	03 Mar 2023
Bermaz Auto Berhad (5248)	ADD	RM3.10	07 Mar 2023
KENANGA See More	Call	Target Price	Release Date
Telekom Malaysia Berhad (4863)	OUTPERFORM	RM7.69	03 Mar 2023
PPB Group Berhad (4065)	OUTPERFORM	RM19.30	06 Mar 2023
JHM Consolidation Berhad (0127)	MARKET PERFORM	RM0.80	07 Mar 2023
KESM Industries Berhad (9334)	MARKET PERFORM	RM8.26	09 Mar 2023
MIDF See More	Call	Target Price	Release Date
Telekom Malaysia Berhad (4863)	BUY	RM6.60	03 Mar 2023
Cahya Mata Sarawak Berhad (2852)	BUY	RM1.55	07 Mar 2023
UEM Sunrise Berhad (5148)	NEUTRAL	RM0.25	09 Mar 2023
UOB KAYHIAN See More	Call	Target Price	Release Date
Malaysia Smelting Corporation Berhad (5916)	BUY	RM3.09	06 Mar 2023
Astino Berhad (7162)	BUY	RM0.640	07 Mar 2023
Farm Fresh Berhad (5306)	HOLD	RM1.57	08 Mar 2023

Disclaimer: Inve\$t does not accept any liability whatsoever for any direct, indirect or consequential losses (including loss of profit) or damages that may arise from the use of information or opinions in this publication. The information and opinions in Inve\$t are not to be considered as an offer to sell or buy any of the securities discussed. Opinions expressed are subject to change without notice. The Brokers may, from time to time, have interests or positions in the securities mentioned. For the full report on each item listed on this page , please visit https://www.shareinvestor.com/my/brokers_call.

LONG COMPANIES

FRIDAY MAR 10 2023



SHAREINVESTOR WEBPR step-by-step GUIDE

ShareInvestor WebPro > Screener > Predefined TA Screens > select market BURSA > Most Long Signals > click Scan Results or mouse over each company

ASTRO MALAYSIA HOLDINGS BERHAD (6399.MY)

system showing a higher probability of bullish sentiment on the share price.

DEFINITION: Top 9 stocks with Technical Analysis plus Pattern Matching by 60 pre-defined indicators by the

ASTRO

Price updated at 09 Mar 2023 16:59

Last: 0.670	Change:	-0.060)	Volume: 648,053	
Change		(%): -8.22		Range: 0.660 - 0.755	
TA Scanner Resul	on histori	cal data up	to 09 Mar 2023		
Condition	Ì	Signal		Explanation	
Bollinger Band: Bullish Long Term Volatility Breakout and Trending		Long	band(33,1) 2. Volume	ice above upper bollinger). above average volume(50). volume(50) is above 300,000.	
Bollinger Band: Bullish Short Term Volatility Breakout and Trending		Long	 Close price above upper bollinger band(33,1). Volume above average volume(10). Average volume(10) is above 300,000. 		
Bollinger Band: Hig Upper Bollinger Ba		Neutral	2. Average	ove upper bollinger band(14,2). volume(5) is above 100,000.	
DM: Bullish Directi Movement	onal	Long	-DI(14) cro	ssed below +DI(14)	
Donchian Channels: High Above Upper Donchian Channels		Long	High cross Channel(14	ed above the upper Donchian 4,4)	
RSI: Short Term RSI 50 Bullish Crossover		Long	last 1 day a for the last 2. Volume	crossed above 50 within the and RSI(20) 1 day ago below 50 t 5 days. above average volume(125). volume(5) is above 100,000.	
Volume: 10 Days large value Buy Up trade		Long	Down by 2 2. 50K-100 Sell Down	lue Buy Up greater than Sell 0% for 10 days. IK value Buy Up greater than by 20% for 10 days. volume(10) is above 1000000	
Volume: 5 Days large value Buy Up trade		Long	Down by 2 2. 50K-100 Sell Down	lue Buy Up greater than Sell 0% for 5 days. IK value Buy Up greater than by 20% for 5 days. volume(10) is above 1000000	
Volume: Volume Spike Lo		Long	average vo 2. Volume	is more than 500% above Jume(10). above 200000. rice above 0.10"	
Williams %R: Beari Williams %R	sh	Short		s %R(26) between 0 and -20. volume(5) is above 100,000.	

KOSSAN RUBBER INDUSTRIES BERHAD (7153.MY)

KOSSAN

Price updated at 09 Mar 2023 16:59						
1 100	Change: -	Volume: 108,078				
Last: 1.120	Change (%): -	Range: 1.080 - 1.150				

TA Scanner Results based on historical data up to 09 Mar 2023

Condition	Signal	Explanation
Bollinger Band: Bullish Long Term Volatility Breakout and Trending	Long	 Close price above upper bollinger band(33,1). Volume above average volume(50). Average volume(50) is above 300,000.
Bollinger Band: Bullish Short Term Volatility Breakout and Trending	Long	 Close price above upper bollinger band(33,1). Volume above average volume(10). Average volume(10) is above 300,000.
MACD: Bullish MACD Crossover	Long	 MACD(12,26) diff line crossed above the MACD(12,26) signal line. MACD Histogram(12,26) is above 0.
Volume: 10 Days large value Buy Up trade	Long	 1. 150K value Buy Up greater than Sell Down by 20% for 10 days. 2. 50K-100K value Buy Up greater than Sell Down by 20% for 10 days. 3. Average volume(10) is above 1000000
Volume: 5 Days large value Buy Up trade	Long	 1. 150K value Buy Up greater than Sell Down by 20% for 5 days. 2. 50K-100K value Buy Up greater than Sell Down by 20% for 5 days. 3. Average volume(10) is above 1000000

PETRONAS DAGANGAN BERHAD (5681.MY)

PETDAG

Price updated at 09 Mar 2023 16:59					
Last: 20.740	Change: -	0.060		Volume: 1,813	
Last: 20.740	Change (%): -0.29		9	Range: 20.400 - 20.800	
TA Scanner Resu	Its based o	n historica	l data	a up to 09 Mar 2023	
Conditio	on	Signal		Explanation	
Bollinger Band: High Above Upper Bollinger Band		Neutral	ban	igh above upper bollinger d(14,2). verage volume(5) is above 100,000.	
CCI: Bearish CCI Overbought And Reversing		Short	ago	CI(26) above 100 and CCI(26) 1 day increasing for the last 3 days. CI(26) below CCI(26) 1 day ago	
DM: Bullish Directional Movement		Long	-DI(1	14) crossed below +DI(14)	
Donchian Channels: High Above Upper Donchian Channels		Long		n crossed above the upper chian Channel(14,4)	
MA: Bullish Price Crossover		Long	with 2. P	lose price crossed above MA(40) in the last 1 day. revious day close price is below the (10) for the last 5 days	
MACD: Bullish MACD Crossover		Long	the	IACD(12,26) diff line crossed above MACD(12,26) signal line. IACD Histogram(12,26) is above 0.	
Parabolic SAR: Bearish Parabolic SAR Reversal		Neutral	pric	arabolic SAR 1 day ago above close e 1 day ago for the last 5 days. arabolic SAR below close price	
Price: New 52 Week High		Long		tock reach a new 52 week high. verage volume(30) is above 50000.	
Williams %R: Bear Williams %R	ish	Short		/illiams %R(26) between 0 and -20. verage volume(5) is above 100,000.	

JKG LAND BERHAD (6769.MY)

JKGLAND

Price updated	at 09 Mar	2023 16:59
i noe apaatea	at 0 > 1 mai	2020 10.09

lact III	Change: +0.005	Volume: 55,357		
	Change (%): +4.55	Range: 0.105 - 0.115		

TA Scanner Results based on historical data up to 09 Mar 2023

TA Scaliner Results based on historical data up to 09 Mar 2025					
Condition	Signal	Explanation			
Bollinger Band: Bullish Long Term Volatility Breakout and Trending	Long	 Close price above upper bollinger band(33,1). Volume above average volume(50). Average volume(50) is above 300,000. 			
Bollinger Band: Bullish Short Term Volatility Breakout and Trending	Long	 Close price above upper bollinger band(33,1). Volume above average volume(10). Average volume(10) is above 300,000. 			
Bollinger Band: High Above Upper Bollinger Band	Neutral	 High above upper bollinger band(14,2). Average volume(5) is above 100,000. 			
Donchian Channels: High Above Upper Donchian Channels	Long	High crossed above the upper Donchian Channel(14,4)			
MACD: Bullish MACD Crossover	Long	 MACD(12,26) diff line crossed above the MACD(12,26) signal line. MACD Histogram(12,26) is above 0. 			
Price: New 52 Week High	Long	 Stock reach a new 52 week high. Average volume(30) is above 50000. 			
Volume: Volume Spike	Long	 Volume is more than 500% above average volume(10). Volume above 200000. Close price above 0.10 			

Disclaimer: The information on this page is provided as a service to readers. It does not constitute financial advice and/or any investment recommendations. Past performance is not indicative of future results. We assume no liability for damages resulting from or arising out of the use of such information. It would be best if you did your own research to make your personal investment decisions wisely or consult a licenced investment advisor.

LONG COMPANIES

FRIDAY MAR 10 2023



APB RESOURCES BERHAD (5568.MY)

APB

Price updated at 09 Mar 2023 16:57

Last: 1.380	Change: -0.040	Volume: 5,197
Last: 1.380	Change (%): -2.82	Range: 1.370 - 1.410

TA Scanner Results based on historical data up to 09 Mar 2023

Condition	Signal	Explanation
Bollinger Band: Bullish Lower Bollinger Band Support	Long	 Low 1 day ago below lower bollinger band(20,2). Close above close 1 day ago. Average volume(5) is above 100,000.
Candlestick: Bullish Harami	Long	Bullish: Harami
MA: Medium Term Bearish Moving Average Crossover	Short	MA(25) crossed below MA(50) within the last 1 day.
Volume: 10 Days large value Buy Up trade	Long	 1. 150K value Buy Up greater than Sell Down by 20% for 10 days. 2. 50K-100K value Buy Up greater than Sell Down by 20% for 10 days. 3. Average volume(10) is above 1000000
Volume: 5 Days large value Buy Up trade	Long	 1. 150K value Buy Up greater than Sell Down by 20% for 5 days. 2. 50K-100K value Buy Up greater than Sell Down by 20% for 5 days. 3. Average volume(10) is above 1000000
Volume: Consecutive Days Of Increasing Average Volume	Long	 Average Volume(20) has been increasing over the last 2 weeks. Average volume(20) is above 100000

CATCHA DIGITAL BERHAD (0173.MY)

CATCHA

Price updated at (09 Mar 2023 16:58	
Last: 0.280	Change: -0.035	Volume: 188,662
Last: U.20U	Change (%): -11.11	Range: 0.270 - 0.335

TA Scanner Results based on historical data up to 09 Mar 2023

Condition	Signal	Explanation
Bollinger Band: High Above Upper Bollinger Band	Neutral	 High above upper bollinger band(14,2). Average volume(5) is above 100,000.
CCI: Bearish CCI Overbought And Reversing	Short	 CCI(26) above 100 and CCI(26) 1 day ago increasing for the last 3 days. CCI(26) below CCI(26) 1 day ago
MA: Medium Term Bullish Moving Average Crossover	Long	MA(25) crossed above MA(50) within the last 1 day.
MACD: Overbought	Short	 MACD Histogram(12,26,9) reached a new 6 month high. MACD Histogram(12,26,9) has been above 0 for the last 3 weeks.
Price: Consecutive Days Gains	Long	 Close price has been increasing over the last 5 days. Average volume(5) above 100,000.
Price: New 52 Week High	Long	 Stock reach a new 52 week high. Average volume(30) is above 50000.
Volume: Volume Spike	Long	 Volume is more than 500% above average volume(10). Volume above 200000. Close price above 0.10
Williams %R: Bearish Williams %R	Short	1. Williams %R(26) between 0 and -20. 2. Average volume(5) is above 100,000.

KARYON INDUSTRIES BERHAD (0054.MY)

KARYON

Price updated at 09 Mar 2023 16:58

0.205	Change:	+0.01	5	Volume: 137,769		
Last: 0.205	Change	(%): +7.	89	Range: 0.195 - 0.215		
TA Scanner Resul	ts based	on historio	cal data	up to 09 Mar 2023		
Condition		Signal	Explanation			
DM: Bullish Directi Movement	onal	Long	-DI(14)	crossed below +DI(14)		
MA: Bullish Price Crossover	MA: Bullish Price			e price crossed above MA(40) he last 1 day. jous day close price is below the		

MA(10) for the last 5 days

CAB CAKARAN CORPORATION BERHAD (7174.MY)

CAB

Price updated at 09 Mar 2023 16:57

Last: 0.610	Change: -0.005	Volume: 12,593		
Last: U.010	Change (%): -0.81	Range: 0.605 - 0.620		
TA Scanner Resu	lts based on historical data up	to 09 Mar 2023		

Condition	Signal	Explanation		
Bollinger Band: High Above Upper Bollinger Band	Neutral	 High above upper bollinger band(14,2). Average volume(5) is above 100,000. 		
Price: New 52 Week High	Long	 Stock reach a new 52 week high. Average volume(30) is above 50000. 		
Volume: 10 Days large value Buy Up trade	Long	 1. 150K value Buy Up greater than Sell Down by 20% for 10 days. 2. 50K-100K value Buy Up greater than Sell Down by 20% for 10 days. 3. Average volume(10) is above 1000000 		
Volume: 5 Days large value Buy Up trade	Long	 1. 150K value Buy Up greater than Sell Down by 20% for 5 days. 2. 50K-100K value Buy Up greater than Sell Down by 20% for 5 days. 3. Average volume(10) is above 1000000 		
Volume: Consecutive Days Of Increasing Average Volume	Long	 Average Volume(20) has been increasing over the last 2 weeks. Average volume(20) is above 100000 		
Williams %R: Bearish Williams %R	Short	1. Williams %R(26) between 0 and -20. 2. Average volume(5) is above 100,000.		

PERTAMA DIGITAL BERHAD (8532.MY)

PERTAMA

Price updated at 09 Mar 2023 16:52

Last: 2.340	Change:	-0.060		Volume: 65,940				
Last: 2.340	Change	(%): -2.	.50 Range: 2.330 - 2.410					
TA Scanner Resu	lts based	on historia	cal data up	to 09 Mar 2023				
Condition	ı	Signal		Explanation				
Bollinger Band: Hi Upper Bollinger Ba		Neutral		ove upper bollinger band(14,2). volume(5) is above 100,000.				
MA: Short Term Bu Moving Average C		Long	MA(10) crossed above MA(15) within the last 1 day.					
Price: New 52 Wee	Long	 Stock reach a new 52 week high. Average volume(30) is above 50000. 						
RSI: RSI Overboug	Short	 RSI(20) is above 80. RSI(20) is increasing for the last 3 days. Stock has more than 75 days of historical data. 						
Volume: 10 Days I value Buy Up trade	Long	 1. 150K value Buy Up greater than Sell Down by 20% for 10 days. 2. 50K-100K value Buy Up greater than Sell Down by 20% for 10 days. 3. Average volume(10) is above 1000000 						
Volume: 5 Days la Buy Up trade	Long	 1. 150K value Buy Up greater than Sell Down by 20% for 5 days. 2. 50K-100K value Buy Up greater than Sell Down by 20% for 5 days. 3. Average volume(10) is above 1000000 						
Williams %R: Bear Williams %R	ish	Short	 Williams %R(26) between 0 and -20. Average volume(5) is above 100,000. 					

Disclaimer: The information on this page is provided as a service to readers. It does not constitute financial advice and/or any investment recommendations. Past performance is not indicative of future results. We assume no liability for damages resulting from or arising out of the use of such information. It would be best if you did your own research to make your personal investment decisions wisely or consult a licenced investment advisor.

RSI: Short Term RSI 50 Bullish Crossover	Long	 RSI(20) crossed above 50 within the last 1 day and RSI(20) 1 day ago below 50 for the last 5 days. Volume above average volume(125). Average volume(5) is above 100,000.
Volume: Volume Spike	Long	 Volume is more than 500% above average volume(10). Volume above 200000. Close price above 0.10

BURSA MALAYSIA, **LONDON STOCK EXCHANGE TO ROLL OUT CENTRALISED SUSTAINABILITY** REPORTING **PLATFORM NEXT** MONTH **– PM ANWAR**

Prime Minister Datuk Seri Anwar Ibrahim said Bursa Malaysia and the London Stock Exchange Group (LSEG) will be rolling out a Centralised Sustainability Reporting platform in April. The platform will enable companies, both public-listed companies as well as non-listed small and medium enterprises (SMEs), to calculate their carbon emissions impact. It will also help the companies to disclose standardised common environmental, social and governance (ESG) data in a way that conforms to established global standards. This

MARKET SENTIMENTS

platform has the potential to become a key enabler to Malaysia's pivot to green and support sustainable development while creating highskilled jobs for progress towards a high-income nation.

FRIDAY MAR 10 2023 Invest | 21

The Prime Minister, in his keynote address at Invest Malaysia 2023 event organised by Bursa Malaysia and co-hosted by Maybank on Wednesday, said that Malaysia is not only open but also accelerates the transition and transformation of industries and local players towards ESG adoption, even for SMEs. For example, through the Ministry of International Trade and Industry (MITI), consultation and engagement with local and international stakeholders are ongoing to develop the National ESG framework for the manufacturing sector by 2024.

He added that Malaysia is taking a leadership role in the low carbon journey, by bringing a platform to help companies measure, monitor, and drive reduction in carbon. With the growing need for companies to scale their businesses, he said the Securities Commission Malaysia (SC) together with Bursa Malaysia will introduce the LEAP Market Transfer Framework for companies to migrate from the LEAP Market to the ACE Market. At the same time, Bursa Malaysia will introduce a new Recognised Approved Adviser Framework that will expand the pool of advisers for the ACE Market.

He said that New Investment Policy is a forward-looking framework to ensure Malaysia remains ready to cater to changes in the global economy and to spur investment in future growth sectors. In many ways, it guides, facilitates and helps implement reforms to strengthen the fundamentals of the investment ecosystem. Being open to innovation in emerging opportunities, part of this is dealing with the review of Intellectual Property (IP) policies to address issues such as 'evergreening' or artificial extensions of market exclusivity that exist in certain sectors.

BNM KEEPS OPR UNCHANGED AT 2.75%

At its meeting on Thursday March 9, the Monetary Policy Committee (MPC) of Bank Negara Malaysia decided to maintain the Overnight

MARKET SENTIMENTS

Policy Rate (OPR) at 2.75 percent. In a statement, BNM said that that in the global economy, there were some positive developments with the reopening of China's economy and better-than-expected growth outturns in major economies, supported by resilient domestic demand. Nevertheless, the global economy continues to be weighed down by elevated cost pressures and higher interest rates.

FRIDAY MAR 10 2023 Invest | 22

Headline inflation moderated slightly from high levels in recent months, but core inflation remained above historical averages. Some central banks are expected to continue raising interest rates to manage inflationary pressures. This will continue to pose headwinds to the global growth outlook. The growth outlook remains subject to downside risks, mainly from an escalation of geopolitical tensions, higher-thananticipated inflation outturns, and a sharp tightening in financial market conditions.

The Malaysian economy expanded strongly by 8.7% in 2022 driven by the recovery in private and public sector spending following the full reopening of the economy. After the strong performance in 2022, the economy is expected to moderate in 2023 amid a slower global economy. Growth will remain driven by domestic demand. Household spending will be underpinned by sustained improvements in employment and income prospects. Tourist arrivals are expected to continue rising, further lifting tourism-related activities. The continued progress of multi-year infrastructure projects will support investment activity. The implementation of projects from the recently re-tabled Budget 2023 would provide upside risks to the domestic growth outlook. Downside risks continue to stem mainly from global developments, including from weaker-than-expected growth outturns or much tighter and more volatile global financial conditions.

Headline and core inflation are expected to moderate over the course of 2023, but will continue to be elevated amid lingering demand and cost factors. The extent of upward pressures to inflation will remain partly contained by existing price controls and fuel subsidies, and the remaining spare capacity in the economy. The balance of risk to the inflation outlook is tilted to the upside and continues to be highly

MARKET SENTIMENTS

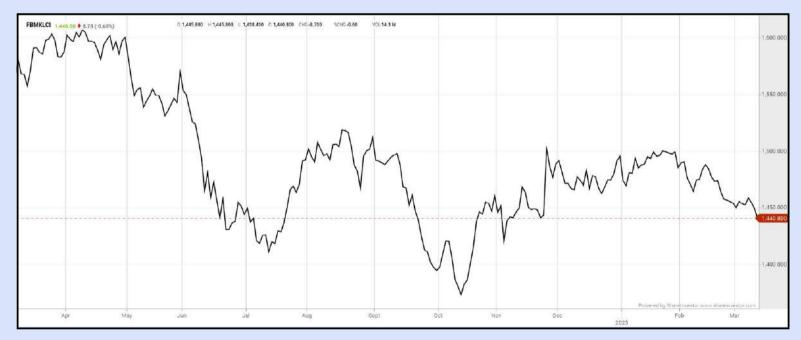
FRIDAY MAR 10 2023 Invest | 23

subject to any changes to domestic policy on subsidies and price controls, as well as global commodity price developments.

At the current OPR level, the stance of monetary policy remains accommodative and supportive of economic growth. The MPC will continue to assess the impact of the cumulative OPR adjustments, given the lag effects of monetary policy on the economy. The MPC remains vigilant to cost factors, including those arising from financial market developments, that could affect the inflation outlook. Further normalisation to the degree of monetary policy accommodation would be informed by the evolving conditions and their implications to the domestic inflation and growth outlook. The MPC will continue to calibrate the monetary policy settings that balance the risks to domestic inflation and sustainable growth.

EYE ON THE MARKETS

This week, on Friday (10Mar), the Ringgit opened at 4.5225 against the USD from 4.4725 on Monday (6Mar). Meanwhile, the Ringgit was 3.3422 to the Sing Dollar on Friday (10Mar). On Monday (6Mar), the FBM KLCI opened at 1458.77. As at Friday (10Mar) 10:00am, the FBM KLCI is down 18.7 points for the week at 1440.07. Over in US, the overnight Dow Jones Industrial Average closed down 543.54 points (-1.66%) to 32,254.86 whilst the NASDAQ shed 237.65 points (-2.05%) to 11,338.36.



KLCI 1 Year Chart

REGIONAL MARKETS

Invest |24

Over 5 trading days



1. Price > Stock Prices
 2. Select Market: NASDAQ / NYSE / IDX / SET / HKEX / SGX (One bourse at a time)
 3. select Stocks Tab

ShareInvestor WebPro (www.shareinvestor.com/my)

 select Ranking Top Gainers or Top Losers (Over 5 Trading Days)
 Mouse over Column Layout > select Edit Customs > select Name > select Last Done Price > select 5 Days Change > select 52 Weeks High > select 52 Weeks Low > Mouse Over Column Layout > select Custom

NASDAQ (USD)												
	Top Gainers					Top Losers						
Name Last Done Change 52 Weeks 52 Days High		52 Weeks Low	Name Change 52 Weeks Days High		52 Weeks High	52 Weeks Low						
PREFORMED LINE PRODUCTS CO	121.260	+13.280	124.700	57.708	SVB FINANCIAL GROUP	106.040	-171.130	597.160	198.100			
FIRST SOLAR INC	211.250	+13.030	217.760	59.600	BOOKING HOLDINGS INC	2,505.390	-115.010	2,630.000	1,616.850			
VERISK ANALYTICS INC	183.170	+12.060	222.110	156.050	FIRST CITIZENS BANCSHARES INC NRTH	642.670	-55.200	885.380	598.010			
GENELUX CORPORATION	26.120	+9.750	39.272	5.350	MICROSTRATEGY	210.820	-42.070	522.803	132.560			
MAXEON SOLAR TECHNOLOGIES LIMITED	27.320	+9.420	27.990	8.850	ASML HOLDING NV EUR0.09 NY REGISTRY SHS 2012	604.740	-32.640	714.620	363.150			

SHS 2012

NYSE (USD)												
	Top Gain	ners				Top Losers						
Name	Last Done	st Done Change 52 Weeks 52 Weeks Name Days		Name	Last Done	Change Over 5 Days	52 Weeks High	52 Weeks Low				
NVR INC	5,308.120	+90.710	5,500.000	3,576.010	BERKSHIRE HATHAWAY INC	461,030.000	-12,226.110	544,389.260	393,012.250			
CHIPOTLE MEXICAN GRILL	1,551.100	+41.100	1,754.560	1,196.280	AUTOZONE INC	2,422.190	-75.150	2,610.050	1,703.320			
MSCI INC	535.040	+17.750	572.500	376.410	TEXAS PACIFIC LAND CORPORATION	1,749.060	-63.910	2,739.000	1,240.690			
DICKS SPORTING GOODS INC	149.330	+17.220	152.608	63.450	MARKEL CORP	1,285.710	-51.280	1,519.245	1,064.090			
SEA LIMITED ADS EACH REP ONE CLASS A ORD SHS	77.570	+14.010	136.430	40.665	WHITE MOUNTAINS INSURANCE GROUP	1,364.870	-50.180	1,560.210	1,030.380			

IDX (Rupiah)												
	Top Gain	ers				Top Losers						
Name	Last Done Change Over 5 Days 52 Weeks High 52 Weeks Low		Name	Last Done	Change Over 5 Days	52 Weeks High	52 Weeks Low					
GUDANG GARAM TBK	25,800.000	+625.000	33,575.000	16,500.000	UNITED TRACTORS	27,025.000	-1,300.000	36,200.000	23,600.000			
RODA VIVATEX	10,600.000	+600.000	17,000.000	6,700.000	METROPOLITAN KENTJ	26,200.000	-600.000	46,200.000	16,950.000			
NFC INDONESIA TBK	7,025.000	+475.000	13,375.000	4,460.000	SINGARAJA PUTRA TBK	1,840.000	-580.000	2,600.000	188.000			
LIPPO GENERAL INSURANCE	6,300.000	+400.000	7,025.000	4,250.000	MULTISTRADA ARAH SARANA	4,060.000	-540.000	5,475.000	1,870.000			
INDO TAMBANGRAYA MEGAH TBK	38,350.000	+350.000	45,650.000	25,500.000	BANK MEGA	5,325.000	-500.000	7,700.000	4,720.000			

SET (Thai Baht)										
	Top Gainers					Top Losers				
Name	Last Done	Change Over 5 Days	52 Weeks High	52 Weeks Low	Name	Last Done	Change Over 5 Days	52 Weeks High	52 Weeks Low	
КҮЕ	310.000	+10.000	372.000	300.000	ВКІ	286.000	-6.000	296.000	264.000	
MASTER	85.500	+8.250	89.500	61.250	DELTA	994.000	-6.000	1,016.000	287.000	
NEW	97.000	+7.000	123.000	46.000	PTTEP	149.000	-6.000	195.000	135.500	
SAPPE	56.250	+6.250	58.500	24.500	FMT	30.500	-4.500	35.250	29.500	
ADVANC	207.000	+5.000	240.000	181.500	СНОТІ	144.000	-4.500	179.000	116.000	

HKEX (HKD)										
	Top Gainers			Top Losers						
Name	Last Done	Change Over 5 Days	52 Weeks High	52 Weeks Low	Name		Last Done	Change Over 5 Days	52 Weeks High	52 Weeks Low
FAST RETAILING CO LTD HDR (1DR:0.01SHS)	47.000	+31.333	47.000	11.500		TENCENT HOLDINGS LIMITED	340.200	-22.600	416.600	188.213
TELEVISION BROADCASTS	11.400	+7.540	17.900	2.650		WEIBO CORPORATION	135.400	-18.200	227.800	81.300
CHINA MOTOR BUS CO	78.300	+6.800	93.000	64.300		YUM CHINA HOLDINGS INC	466.400	-17.400	500.000	281.000
ZTO EXPRESS (CAYMAN) INC	197.800	+4.800	235.800	123.000		360 DIGITECH INC	75.000	-14.750	98.350	50.000
SUPER HI INTERNATIONAL HOLDING LTD	22.100	+3.820	24.300	7.000		TRIP COM GROUP LTD	283.400	-13.400	321.800	123.300

SGX (SGD)									
		Top Losers							
Name	Last Done	Change Over 5 Days	52 Weeks High	52 Weeks Low	Name Change 52 Days				52 Weeks Low
CORTINA	4.000	+0.300	4.827	3.511	JARDINE C&C	29.250	-1.710	36.850	22.650
SGX	8.950	+0.290	10.130	8.160	UOB	29.310	-0.340	32.620	25.910
NIO inc. USD OV	9.190	+0.200	25.350	8.830	HAW PAR	9.750	-0.320	11.930	8.980
SEMBCORP IND	3.800	+0.170	3.830	2.540	CITYDEV	7.380	-0.290	8.579	6.741
SOUTHERN PKG	0.385	+0.135	0.630	0.240	UOL	6.510	-0.280	7.570	5.950

Disclaimer: The information on this page is provided as a service to readers. It does not constitute financial advice and/or any investment recommendations. Past performance is not indicative of future results. We assume no liability for damages resulting from or arising out of the use of such information. It would be best if you did your own research to make your personal investment decisions wisely or consult a licenced investment advisor.

THE BEDROCK OF VALUE INVESTING



Devanesan Evanson

Chief Executive Officer, Minority Shareholders Watch Group here have been many principles and practices in investing over the past decades. However, there is only one philosophy that can bring reliable and sustainable returns over a long period of time. It is value investing. Value investing is an investment philosophy first introduced by Benjamin Graham in 1934 and popularised by Warren Buffett, arguably Graham's most successful disciple.

Buffett's company, Berkshire Hathaway, has achieved a 19.8% compounded annual gain in market value for 58 years! There are other value investors with 20 to 40 years of successful records. Buffett attributes his investment success to Graham's value investing principles. In 'The Superinvestors of Graham and Doddsville', an article published in 1984, Buffett laid out the performances of a group of investors who have outperformed the S&P 500 stock index. They all have one thing in common: value investing. These value investors simply search for discrepancies between price and value of a business. And they buy when the price is at

FROM THE OBSERVER

a significant discount to intrinsic value. That's all they do to beat the market.

Basically, the fundamental philosophy of value investing has three concepts:

- 1. A stock is a piece of ownership in a company.
- 2. The market is there to serve you, not to instruct you.
- 3. Always seek a wide margin of safety.

BUSINESS OWNERSHIP MINDSET

A stock is a piece of ownership in a company, not just a stock code or a piece of paper. Most people trade a stock like a piece of paper because it is easy to trade. However, a business does not change much in value on a daily or monthly basis but it takes years or decades. Over the long term, the stock price is determined by the intrinsic value of the underlying business. If the business does well, the stock will follow too.

Before you start investing, do your homework. Pick one business and study it from A to Z. Think like a business owner and ask: how does the business make money, how does it finance its operations, how does the management allocate capital, how does it compare to the competition and what are the characteristics of the industry. Never lose sight of the basic truth that a stock is a business. With this ownership mindset, you will approach investing in a different way than just buying for a quick profit.

In his recent 2022 letter to Berkshire Hathaway shareholders, Buffett wrote "We own publicly-traded stocks based on our expectations about their long-term business performance, not because we view them as vehicles for adroit purchases and sales. That point is crucial: *Charlie and I are not stock-pickers; we are business-pickers.*"

MR MARKET IS YOUR SERVANT, NOT YOUR MASTER

Value investors use market fluctuations to their advantage. The stock market exists to serve them, not to instruct them. In Chapter 8 of The Intelligent Investor (Buffett said this is by far the best book on investing ever written), Graham explains how investors should view market

FROM THE OBSERVER

fluctuations using Mr Market analogy. He said that you should imagine market quotations as coming from a remarkably accommodating fellow named Mr Market who is your partner in a private business. Without fail, Mr Market appears daily and names a price at which he will either buy your interest or sell you his. The prices he offers are ultimately irrational and based on emotions. Every now and then, however, he will give you a chance to make a profit by buying low and selling high. But you must heed one warning: Mr Market is there to serve you, not to guide you.

FRIDAY MAR 10 2023 Invest | 27

In summary, Graham said "Basically, price fluctuations have only one significant meaning for the true investor. They provide him with an opportunity to buy wisely when prices fall sharply and to sell wisely when they advance a great deal. At other times, he will do better if he forgets about the stock market and pays attention to his dividend returns and to the operating results of his companies."

BUILD IN A MARGIN OF SAFETY

The key to this concept is to know what a business is worth and pay a much lower price. For example, if a business is worth RM10 million, you buy it at RM5 million. You don't buy it at RM9.5 million. Investing is about predicting the future. And the future is unpredictable. Therefore, you need to build a margin of safety, so you don't lose much if you are wrong. The larger the margin, the more room for error. The idea is to protect investors from losing money. Remember Buffett's Rules No 1 and 2. That is the cornerstone of his investment success.

Investing is simple but also hard at the same time. These principles are simple to understand but not easy to execute. If you can master these three principles, coupled with patience and long-term thinking, you will be ahead of 99% of other investors.

As Buffett says, there will continue to be wide discrepancies between price and value in the stock market, and those who practice value investing will continue to prosper.

Jackson Tan, *Manager, Corporate Monitoring*

DEFINITION: Insider Activity shows the trades made by substantial shareholders or directors of the company. Purchases by the directors and company share buyback may indicate the share price is undervalued and brings confidence to the price trend of the share price.



ShareInvestor WebPro > Fundamental > Insider Trades > click Search tab > Select Bursa > click Stock name > scroll up and leave at <Select Counter> Type Date Range for Announcement Date > click Search

Invest |28

Notice Period is 26 Febr	uary <u>– 4 Ma</u>	rch 2023				Notice Period is 26
Effective Change Date	Stock Name	Buyer/ Seller Name [Classification]	Bought / (Sold) ['000]	No. of After Tra		Effective Change Da
			Total	Total	% Held	
28 FEB 2023 - 28 FEB 2023	ЗA	MR TEO KWEE HOCK [SSH]	163	45,003	9.203	27 FEB 2023 - 27 FEB 202
24 FEB 2023 - 27 FEB 2023	ЗA	MR TEO KWEE HOCK [SSH]	674	44,841	9.17	27 FEB 2023 - 27 FEB 202
23 FEB 2023 - 23 FEB 2023	ABMB	EMPLOYEES PROVIDENT FUND BOARD [SSH]	-6	161,497	10.432	02 MAR 2023 - 02 MAR 20
28 FEB 2023 - 28 FEB 2023	ADVPKG	MR PETER LING EE KONG [DIR/CEO]	18	8,420	10.507	
28 FEB 2023 - 28 FEB 2023	ADVPKG	MR PETER LING EE KONG [SSH]	18	8,420	10.507	28 FEB 2023 - 28 FEB 202
23 FEB 2023 - 23 FEB 2023	AEON	EMPLOYEES PROVIDENT FUND BOARD [SSH]	216	155,584	11.081	28 FEB 2023 - 28 FEB 202
02 MAR 2023 - 02 MAR 2023	AIRPORT	KUMPULAN WANG PERSARAAN (DIPERBADANKAN) [SSH]	-2	101,698	6.129	27 FEB 2023 - 27 FEB 202
28 FEB 2023 - 28 FEB 2023	AIRPORT	EMPLOYEES PROVIDENT FUND BOARD [SSH]	-46	253,968	15.307	27 FEB 2023 - 27 FEB 202
01 MAR 2023 - 01 MAR 2023	AIRPORT	KUMPULAN WANG PERSARAAN (DIPERBADANKAN) [SSH]	-364	101,700	6.129	
27 FEB 2023 - 27 FEB 2023	AIRPORT	EMPLOYEES PROVIDENT FUND BOARD [SSH]	-2	254014	15.309	24 FEB 2023 - 24 FEB 202
24 FEB 2023 - 24 FEB 2023	AIRPORT	EMPLOYEES PROVIDENT FUND BOARD [SSH]	-400	254015	15.31	23 FEB 2023 - 23 FEB 202
27 FEB 2023 - 27 FEB 2023	AIRPORT	KUMPULAN WANG PERSARAAN (DIPERBADANKAN) [SSH]	-255	102064	6.151	22 FEB 2023 - 22 FEB 202
23 FEB 2023 - 23 FEB 2023	AIRPORT	EMPLOYEES PROVIDENT FUND BOARD [SSH]	-1,470	254,415	15.334	01 MAR 2023 - 01 MAR 20
24 FEB 2023 - 24 FEB 2023	AIRPORT	KUMPULAN WANG PERSARAAN (DIPERBADANKAN) [SSH]	-106	102,319	6.167	27 FEB 2023 - 27 FEB 202
22 FEB 2023 - 22 FEB 2023	AIRPORT	EMPLOYEES PROVIDENT FUND BOARD [SSH]	-85	255,885	15.422	24 FEB 2023 - 24 FEB 202
28 FEB 2023 - 28 FEB 2023	ALLIANZ	EMPLOYEES PROVIDENT FUND BOARD [SSH]	-37	13,396	7.527	27 FEB 2023 - 27 FEB 202
23 FEB 2023 - 23 FEB 2023	ALLIANZ	EMPLOYEES PROVIDENT FUND BOARD [SSH]	-50	13,433	7.548	24 FEB 2023 - 24 FEB 202
22 FEB 2023 - 22 FEB 2023	ALLIANZ	EMPLOYEES PROVIDENT FUND BOARD [SSH]	-8	13,483	7.576	24 FEB 2023 - 24 FEB 202
28 FEB 2023 - 28 FEB 2023	AMBANK	EMPLOYEES PROVIDENT FUND BOARD [SSH]	-45	313,260	9.467	28 FEB 2023 - 28 FEB 202
27 FEB 2023 - 27 FEB 2023	AMBANK	EMPLOYEES PROVIDENT FUND BOARD [SSH]	5	313,305	9.468	27 FEB 2023 - 27 FEB 202
28 FEB 2023 - 01 MAR 2023	ANCOMNY	DATO' SIEW KA WEI [DIR/CEO]	-400	203,614	21.941	27 FEB 2023 - 27 FEB 202
28 FEB 2023 - 28 FEB 2023	ANCOMNY	DATO' SIEW KA WEI [DIR/CEO]	5	23,870	21.085	27 FEB 2023 - 01 MAR 20
28 FEB 2023 - 01 MAR 2023	ANCOMNY	DATO' SIEW KA WEI [SSH]	-400	203,614	21.941	27 FEB 2023 - 01 MAR 20
28 FEB 2023 - 28 FEB 2023	ANCOMNY	MR LEE CHEUN WEI [DIR/CEO]	50	66,680	7.185	02 MAR 2023 - 02 MAR 2
28 FEB 2023 - 28 FEB 2023	ANCOMNY	MR LEE CHEUN WEI [SSH]	50	66,680	7.185	28 FEB 2023 - 28 FEB 202
01 MAR 2023 - 01 MAR 2023	APOLLO	AMANAHRAYA TRUSTEES BERHAD-AMANAH SAHAM BUMIPUTERA [SSH]	-19	8,867	11.083	01 MAR 2023 - 01 MAR 20
28 FEB 2023 - 28 FEB 2023	APOLLO	AMANAHRAYA TRUSTEES BERHAD-AMANAH SAHAM	-6	8,885	11.107	27 FEB 2023 - 27 FEB 202
		BUMIPUTERA [SSH]				27 FEB 2023 - 27 FEB 202
27 FEB 2023 - 27 FEB 2023	APOLLO	AMANAHRAYA TRUSTEES BERHAD-AMANAH SAHAM BUMIPUTERA [SSH]	-43	8,892	11.115	24 FEB 2023 - 24 FEB 202
24 FEB 2023 - 24 FEB 2023	APOLLO	AMANAHRAYA TRUSTEES BERHAD-AMANAH SAHAM BUMIPUTERA [SSH]	-27	8,934	11.168	24 FEB 2023 - 24 FEB 202 23 FEB 2023 - 23 FEB 202
23 FEB 2023 - 23 FEB 2023	APOLLO	AMANAHRAYA TRUSTEES BERHAD-AMANAH SAHAM	-45	8,962	11.202	22 FEB 2023 - 22 FEB 202
	ADTRONUC		1.000	16 500	5.006	23 FEB 2023 - 23 FEB 202
24 FEB 2023 - 24 FEB 2023	ARTRONIQ	PROVEN VENTURE CAPITAL PLT [SSH]	1,000	16,500	5.026	22 FEB 2023 - 22 FEB 202
28 FEB 2023 - 28 FEB 2023	ASTINO	ASTINO BERHAD [SSH]	102	1,323	0.26809	28 FEB 2023 - 02 MAR 20
24 FEB 2023 - 24 FEB 2023	ATECH	DATO' F'NG MEOW CHENG [DIR/CEO]	-26	14	0.004	28 FEB 2023 - 02 MAR 20
01 MAR 2023 - 01 MAR 2023	ATRIUM	GLORY BLITZ INDUSTRIES SDN BHD [SSH]	-1	14,480	5.666	24 FEB 2023 - 24 FEB 202

Notice Period is 26 Febru	uary – 4 Mar	rch 2023			
Effective Change Date	Stock Name	Buyer/ Seller Name [Classification]	Bought / (Sold) ['000]	No. of S After Tra	
			Total	Total	% Held
27 FEB 2023 - 27 FEB 2023	BIG	MADAM HAR MEI YEE [SSH]	14,392	14,392	22.67
27 FEB 2023 - 27 FEB 2023	BIG	MADAM HAR MEI YEE [SSH]	-14,392	16,381	25.804
02 MAR 2023 - 02 MAR 2023	BIMB	AMANAHRAYA TRUSTEES BERHAD-AMANAH SAHAM BUMIPUTERA [SSH]	-390	147,197	6.56
28 FEB 2023 - 28 FEB 2023	BIMB	EMPLOYEES PROVIDENT FUND BOARD [SSH]	867	350,576	15.623
28 FEB 2023 - 28 FEB 2023	BIMB	AMANAHRAYA TRUSTEES BERHAD-AMANAH SAHAM BUMIPUTERA [SSH]	-1,503	147,586	6.577
27 FEB 2023 - 27 FEB 2023	BIMB	EMPLOYEES PROVIDENT FUND BOARD [SSH]	972	349,958	15.595
27 FEB 2023 - 27 FEB 2023	BIMB	AMANAHRAYA TRUSTEES BERHAD-AMANAH SAHAM BUMIPUTERA [SSH]	-20	149,089	6.644
24 FEB 2023 - 24 FEB 2023	BIMB	EMPLOYEES PROVIDENT FUND BOARD [SSH]	919	348,986	15.552
23 FEB 2023 - 23 FEB 2023	BIMB	EMPLOYEES PROVIDENT FUND BOARD [SSH]	1,265	348,067	15.511
22 FEB 2023 - 22 FEB 2023	BIMB	EMPLOYEES PROVIDENT FUND BOARD [SSH]	205 130	346,802 20,000	15.455 1.451
01 MAR 2023 - 01 MAR 2023 27 FEB 2023 - 27 FEB 2023	BIOHLDG	MR HON TIAN KOK @ WILLIAM [DIR/CEO]			1.451
24 FEB 2023 - 24 FEB 2023	BIOHLDG- PA	MR HON TIAN KOK @ WILLIAM [DIR/CEO] MR HON TIAN KOK @ WILLIAM [DIR/CEO]	2,520 5,725	19,870 263,887	57.733
27 FEB 2023 - 27 FEB 2023	BURSA	EMPLOYEES PROVIDENT FUND BOARD [SSH]	112	81,653	10.089
24 FEB 2023 - 24 FEB 2023	ССК	MR LAU LIONG KII [DIR/CEO]	127	56,616	9.112
24 FEB 2023 - 24 FEB 2023	ССК	MR LAU LIONG KII [SSH]	127	42,357	6.817
28 FEB 2023 - 28 FEB 2023	CDB	EMPLOYEES PROVIDENT FUND BOARD [SSH]	742	1,171,639	9.987
27 FEB 2023 - 27 FEB 2023	CFM	TAN SRI DATUK SERI (DR) MAZLAN BIN LAZIM [DIR/CEO]	-11	84	0.065
27 FEB 2023 - 27 FEB 2023	CHGP	DATIN LEE TEOH KEE [SSH]	-234	36,676	7.378
27 FEB 2023 - 01 MAR 2023	CHINHIN	DATUK SERI CHIAU BENG TEIK JP [DIR/CEO]	6,351	1,009,315	57.042
27 FEB 2023 - 01 MAR 2023	CHINHIN	DATUK SERI CHIAU BENG TEIK JP [SSH]	6,351	1,009,315	57.042
02 MAR 2023 - 02 MAR 2023	CIMB	KUMPULAN WANG PERSARAAN (DIPERBADANKAN) [SSH]	864	711,059	6.66
28 FEB 2023 - 28 FEB 2023	CIMB	EMPLOYEES PROVIDENT FUND BOARD [SSH]	700	1,409,217	13.21
01 MAR 2023 - 01 MAR 2023	CIMB	KUMPULAN WANG PERSARAAN (DIPERBADANKAN) [SSH]	1,000	710,196	6.66
27 FEB 2023 - 27 FEB 2023	CIMB	EMPLOYEES PROVIDENT FUND BOARD [SSH]	6,928	1,408,517	13.21
27 FEB 2023 - 27 FEB 2023	CIMB	KUMPULAN WANG PERSARAAN (DIPERBADANKAN) [SSH]	196	709,196	6.67
24 FEB 2023 - 24 FEB 2023	CIMB	EMPLOYEES PROVIDENT FUND BOARD [SSH]	2,320	1,401,589	13.14
24 FEB 2023 - 24 FEB 2023	CIMB	KUMPULAN WANG PERSARAAN (DIPERBADANKAN) [SSH]	898	709,000	6.65
23 FEB 2023 - 23 FEB 2023	CIMB	EMPLOYEES PROVIDENT FUND BOARD [SSH]	-2,500	1,399,270	13.12
22 FEB 2023 - 22 FEB 2023	CIMB	EMPLOYEES PROVIDENT FUND BOARD [SSH]	-6,000	1,401,770	13.14
23 FEB 2023 - 23 FEB 2023	CLMT	EMPLOYEES PROVIDENT FUND BOARD [SSH]	-350	285,391	12.932
22 FEB 2023 - 22 FEB 2023	CLMT	EMPLOYEES PROVIDENT FUND BOARD [SSH]	-719	295,741	13.401
28 FEB 2023 - 02 MAR 2023	CRG	DATO' SRI CHIANG FONG YEE [DIR/CEO]	945	280,950	34.872
28 FEB 2023 - 02 MAR 2023	CRG	DATO' SRI CHIANG FONG YEE [SSH]	945	256,781	31.872
24 FEB 2023 - 24 FEB 2023	CRG	DATO' SRI CHIANG FONG YEE [DIR/CEO]	20	280,005	34.755
24 FEB 2023 - 24 FEB 2023 01 MAR 2023 - 01 MAR 2023	CRG CTOS	DATO' SRI CHIANG FONG YEE [SSH] ABRDN HOLDINGS LIMITED (FORMERLY KNOWN AS ABER-	20 469	255,836 121,692	31.755 5.268
01 MAD 2022 01 MAD 2022	CTOS	DEEN ASSET MANAGEMENT PLC) [SSH]	460	110.072	E 104
01 MAR 2023 - 01 MAR 2023 01 MAR 2023 - 01 MAR 2023	CTOS CTOS	ABRON MALAYSIA SON BHD [SSH]	469 469	119,973	5.194 5.268
28 FEB 2023 - 28 FEB 2023	CTOS	ABRDN PLC [SSH] ABRDN HOLDINGS LIMITED (FORMERLY KNOWN AS ABER- DEEN ASSET MANAGEMENT PLC) [SSH]	125	121,692 121,223	5.248
28 FEB 2023 - 28 FEB 2023	CTOS	ABRDN MALAYSIA SDN BHD [SSH]	125	119,504	5.173
28 FEB 2023 - 28 FEB 2023	CTOS	ABRDN PLC [SSH]	125	121,223	5.248
27 FEB 2023 - 27 FEB 2023	CTOS	ABRDN HOLDINGS LIMITED (FORMERLY KNOWN AS ABER- DEEN ASSET MANAGEMENT PLC) [SSH]	105	121,098	5.242
27 FEB 2023 - 27 FEB 2023	CTOS	ABRDN MALAYSIA SDN BHD [SSH]	105	119,379	5.168
27 FEB 2023 - 27 FEB 2023	CTOS	ABRDN PLC [SSH]	105	121,098	5.242
24 FEB 2023 - 24 FEB 2023	CTOS	EMPLOYEES PROVIDENT FUND BOARD [SSH]	300	268,429	11.62
02 MAR 2023 - 02 MAR 2023	CYL	MR CHEN YAT LEE [DIR/CEO]	-200	34,096	34.096
02 MAR 2023 - 02 MAR 2023	CYL	MR CHEN YAT LEE [SSH]	-200	34,096	34.096
01 MAR 2023 - 01 MAR 2023	CYL	MR CHEN YAT LEE [DIR/CEO]	-152	34,296	34.296
01 MAR 2023 - 01 MAR 2023	CYL	MR CHEN YAT LEE [SSH]	-152	34,296	34.296
28 FEB 2023 - 28 FEB 2023	CYL	CHEN YAT LEE [DIR/CEO]	-14	34,448	34.448
28 FEB 2023 - 28 FEB 2023	CYL	MR CHEN YAT LEE [SSH]	-14	34,448	34.448
02 MAR 2023 - 02 MAR 2023	CYPARK	MOHAMED IZANI BIN MOHAMED JAKEL [SSH]	1,500	184,799	23.859
02 MAR 2023 - 02 MAR 2023	CYPARK	MR CHUNG CHEE YANG [SSH]	1,639	79,150	10.219
01 MAR 2023 - 01 MAR 2023	CYPARK	MOHAMED NIZAM BIN MOHAMED JAKEL [SSH]	1,191	187,240	24.174
02 MAR 2023 - 02 MAR 2023	DIALOG	KUMPULAN WANG PERSARAAN (DIPERBADANKAN) [SSH]	122	551,426	9.77
28 FEB 2023 - 28 FEB 2023	DIALOG	EMPLOYEES PROVIDENT FUND BOARD [SSH]	1,025	828,860	14.69
01 MAR 2023 - 01 MAR 2023	DIALOG	KUMPULAN WANG PERSARAAN (DIPERBADANKAN) [SSH]	128	551,304	9.77

Disclaimer: The Information in Insider Activity is extracted from www.shareinvestor.com/fundamental/insider trades. The information on this page is provided as a service to readers. It does not constitute financial advice and/or any investment recommendations. We assume no liability for damages resulting from or arising out of the use of such information. Whilst every effort is made to ensure accuracy, the information presented is not the official record of shareholder filings. Readers are advised to read the original filings on the Bursa Malaysia website at www.bursamalaysia.com



27 FEB 2023 - 27 FEB 2023

28 FEB 2023 - 28 FEB 2023

27 FEB 2023 - 27 FEB 2023

24 FEB 2023 - 24 FEB 2023

23 FEB 2023 - 23 FEB 2023

22 FEB 2023 - 22 FEB 2023

01 MAR 2023 - 02 MAR 2023

28 FEB 2023 - 28 FEB 2023

27 FEB 2023 - 27 FEB 2023

24 FEB 2023 - 24 FEB 2023

23 FEB 2023 - 23 FEB 2023

22 FEB 2023 - 22 FEB 2023

27 FEB 2023 - 27 FEB 2023

27 FEB 2023 - 27 FEB 2023

AXIATA

AXREIT

AXREIT

AXREIT

AXREIT

AXREIT

BAUTO

BERTAM

BERTAM

EMPLOYEES PROVIDENT FUND BOARD [SSH]

DATO' SRI YEOH CHOON SAN [DIR/CEO]

DATO' AMER HAMZAH BIN AHMAD [SSH]

DATO' SRI YEOH CHOON SAN [SSH]

DATO' LEE KOK CHUAN [DIR/CEO]

DYNAMIC MILESTONE SDN BHD [SSH]

DATO' SRI YEOH CHOON SAN [DIR/CEO]

DATO' AMER HAMZAH BIN AHMAD [SSH]

DYNAMIC MILESTONE SDN BHD [SSH]

EMPLOYEES PROVIDENT FUND BOARD [SSH]

DATO' SRI YEOH CHOON SAN [SSH]

DATO' LEE KOK CHUAN [DIR/CEO]

DATO' LEE KOK CHUAN [SSH]

MR LIM NYUK FOH [DIR/CEO]

PRUDENTIAL PLC [SSH]

MR LIM NYUK FOH [SSH]

DATO' LEE KOK CHUAN [SSH]

PRUDENTIAL PLC [SSH]

PRUDENTIAL PLC [SSH]

PRUDENTIAL PLC [SSH]

-105

-1,000

-76

-200

-740

-786

150

150

150

150

150

150

300

300

200

100

100

100

100

100

100

200

-441

-500

-500

1,549,794

285,123

286,123

286.198

286,399

287,139

174,694

174.694

175,103

174,337

174,337

170,659

62,133

61,833

61,533

174,544

174.544

174,953

174,187

174,187

170,509

61,333

173.871

32,343

32,343

16.887

16.376

16.434

16.438

16.45

16.492

14.992

14.992

15.027

14.962

14.962

14.646

5.333

5.307

5.281

14.981

14.981

15.016

14.951

14.951

14.635

5.264

14.923

13.035

13.035





StromWatch Asia Tele :+65.9817.3378 Email : II.stromasia@gmail.com WWW.STROMWATCH.SWISS

Invest |29

Bought

/ (Sold) ['000]

Total

3,694

1,625

1,816

-1,000

-11,000

200

500

480

-1,166

-70

24

87

-300

-300

-300

-100

528

152

450

692

1,854

827

2,000

1,822

-239

-11

-50

-3,026

800

800

495

495

36

36

1,000

1,000

5,758

2,750

50

93

6

96

129,461

129,461

225

-7.000

-7,000 200

-150

-150

9

23

-51

-3,092

-2,265

-849

-2,735

-112

21

21

91

-650

-650

-1,739

-1,739

-1,423

-1,423

-33

-800

-19

265

265

1,370

1.100

70,000

350

350

350

500

-1,000

No. of Shares

After Trade ['000]

% Held

10.483

10.441

10.423

6.061

8.434

7.262

8.428

8.414

6.09 17.418

15.56

15.53

28.168

28.168

14.605

9.164

9.166

10.672

5.621

5.599

10.867

10.855

10.826

10.812

10.78

7.987

7.991

7.992

11.908 7.347

7.347

6.708

6.708

6.563

6.563

6.553

6.553 17.24

16.92

10.809

10.805

10.796

0.293

5.074

5.074

3.79447

66.301

66.301

0.022

42.999

42.999

26.05

6.46

11.782

32.514

32.539

13.628

32.558

9.387

58.851

58.851

0.316

23.145

23.145

23.256

23.256

23.551

23.551

13.214

13.214

13.232

22.708

22.708

5.325

5.31

5.299

53.028

53.028

53.028

52.976

Total

923,142

919,448

917,823

212,924

296,280

255,091

296,080

295,580

213,924

611.862

12,448

12,424

122,012

122,012

63.263

342,087

342,187

398,392

39.675

39,523

674,508

673,816

671,962

671,135

669,135

439,784

440,023

440,034

84,261

8,963

31,963

23,000

23,000

22,505

22,505

22,469

22,469

311,695

305,937

116,572

116,522

116,429

2,836

129,461

129,461

15,183

1,543,251

1,543,251

232,196

232,196

112,897

68,537

922,521

3,919,246

3,922,338

1,642,720

3,924,603

36691

348,197

348,197

3,391

136,379

136,379

137,029

137,029

138,768

138,768

589,823

589,856

590,656

92,817

92,817

502,260

500.890

499,790

361,448

361,448

361.448

361,098

800

							Netice Davied is 26 February - 4 Marsh 2022					
Notice Period is 26 Febr Effective Change Date	uary – 4 Ma Stock Name	rch 2023 Buyer/ Seller Name [Classification]	Bought / (Sold) ['000]	No. of After Tra		Notice Period is 26 Febru Effective Change Date	uary – 4 Ma Stock Name	rch 2023 Buyer/ Seller Name [Classification]				
			Total	Total	% Held							
27 FEB 2023 - 27 FEB 2023 24 FEB 2023 - 24 FEB 2023	DIALOG	EMPLOYEES PROVIDENT FUND BOARD [SSH] EMPLOYEES PROVIDENT FUND BOARD [SSH]	1,156 1,646	827,835 826,679	14.67 14.65	27 FEB 2023 - 27 FEB 2023 24 FEB 2023 - 24 FEB 2023	ІНН	EMPLOYEES PROVIDENT FUND BOARD [SSH]				
01 MAR 2023 - 01 MAR 2023	DPHARMA	PERMODALAN NASIONAL BERHAD [SSH]	10,000	419,033	44.005	23 FEB 2023 - 23 FEB 2023	інн	EMPLOYEES PROVIDENT FUND BOARD [SSH]				
01 MAR 2023 - 01 MAR 2023	DPHARMA	YAYASAN PELABURAN BUMIPUTRA [SSH]	10,000	419,033	44.005	28 FEB 2023 - 28 FEB 2023	IJM	URUSHARTA JAMAAH SDN BHD [SSH]				
28 FEB 2023 - 28 FEB 2023	DPHARMA	EMPLOYEES PROVIDENT FUND BOARD [SSH]	563	99,760	10.476	01 MAR 2023 - 01 MAR 2023	IJM	KUMPULAN WANG PERSARAAN (DIPERBADANKAN) [SSH]				
27 FEB 2023 - 27 FEB 2023	DPHARMA	PERMODALAN NASIONAL BERHAD [SSH]	-10,000	409,033	42.955	28 FEB 2023 - 28 FEB 2023	IJМ	AMANAHRAYA TRUSTEES BERHAD - AMANAH SAHAM BUMIPUTERA [SSH]				
27 FEB 2023 - 27 FEB 2023	DPHARMA	YAYASAN PELABURAN BUMIPUTRA [SSH]	-10,000	409,033	42.955	28 FEB 2023 - 28 FEB 2023	IJM	KUMPULAN WANG PERSARAAN (DIPERBADANKAN) [SSH]				
02 MAR 2023 - 02 MAR 2023	DSS	MR BEH SENG LEE [DIR/CEO]	695	294,931	61.444	27 FEB 2023 - 27 FEB 2023	IJM	KUMPULAN WANG PERSARAAN (DIPERBADANKAN) [SSH]				
02 MAR 2023 - 02 MAR 2023 01 MAR 2023 - 02 MAR 2023	DSS	MR BEH SENG LEE [SSH] MISS LUCILLE TEOH SOO LIEN [DIR/CEO]	695 3,594	294,931 321,254	61.444 66.928	23 FEB 2023 - 23 FEB 2023	IJM	URUSHARTA JAMAAH SDN BHD [SSH]				
01 MAR 2023 - 02 MAR 2023	DSS	MISS LUCILLE TEOH SOO LIEN [DIR/CEO]	3,594	321,254	66.928	22 FEB 2023 - 22 FEB 2023	IJМ	EMPLOYEES PROVIDENT FUND BOARD [SSH]				
27 FEB 2023 - 27 FEB 2023	E&O-LR	DATUK TEE ENG HO [DIR/CEO]	59,580	660,618	60.7	01 MAR 2023 - 01 MAR 2023	IMASPRO	MR YU KUAN CHON [SSH]				
27 FEB 2023 - 27 FEB 2023	E&O-LR	MR KOK TUCK CHEONG [DIR/CEO]	1,000	4,600	0.42	28 FEB 2023 - 28 FEB 2023	IMASPRO	MR YU KUAN CHON [SSH]				
27 FEB 2023 - 27 FEB 2023	E&O-LR	MR TEE ENG SENG [DIR/CEO]	120,965	655,404	60.22	28 FEB 2023 - 28 FEB 2023	IMPIANA	DATO' SERI ISMAIL @ FAROUK BIN ABDULLAH [DIR/CEO]				
01 MAR 2023 - 01 MAR 2023	ELKDESA	ZHONGXIN RESOURCES SDN BHD [SSH]	2,000	114,400	37.73	28 FEB 2023 - 28 FEB 2023 28 FEB 2023 - 28 FEB 2023	IMPIANA	DATO' SERI ISMAIL @ FAROUK BIN ABDULLAH [SSH]				
01 MAR 2023 - 02 MAR 2023	EMETALL	DATIN TAN PAK SAY [SSH]	388	118,593	42.88	27 FEB 2023 - 27 FEB 2023	INARI	KUMPULAN WANG PERSARAAN (DIPERBADANKAN) [SSH]				
01 MAR 2023 - 02 MAR 2023	EMETALL	DATO' GOH CHENG HUAT [DIR/CEO]	388	118,593	42.88	24 FEB 2023 - 24 FEB 2023	INARI	KUMPULAN WANG PERSARAAN (DIPERBADANKAN) [SSH]				
01 MAR 2023 - 02 MAR 2023	EMETALL	DATO' GOH CHENG HUAT [SSH]	388	118,593	42.88	22 FEB 2023 - 22 FEB 2023	INARI	EMPLOYEES PROVIDENT FUND BOARD [SSH]				
27 FEB 2023 - 28 FEB 2023 27 FEB 2023 - 28 FEB 2023	EMETALL	DATIN TAN PAK SAY [SSH] DATO' GOH CHENG HUAT [DIR/CEO]	406 406	118,205 118,205	42.74 42.74	27 FEB 2023 - 27 FEB 2023	INNATURE	PRUDENTIAL PLC [SSH]				
27 FEB 2023 - 28 FEB 2023	EMETALL	DATO' GOH CHENG HUAT [SSH]	406	118,205	42.74	24 FEB 2023 - 24 FEB 2023	INNATURE	PRUDENTIAL PLC [SSH]				
27 FEB 2023 - 27 FEB 2023	EMETALL	MR CHUAH THEONG YEE [SSH]	1,000	21,179	7.658	28 FEB 2023 - 28 FEB 2023	IOICORP	EMPLOYEES PROVIDENT FUND BOARD [SSH]				
28 FEB 2023 - 28 FEB 2023	F&N	EMPLOYEES PROVIDENT FUND BOARD [SSH]	-290	47,702	13.006	27 FEB 2023 - 27 FEB 2023	IOICORP	EMPLOYEES PROVIDENT FUND BOARD [SSH]				
27 FEB 2023 - 27 FEB 2023	F&N	EMPLOYEES PROVIDENT FUND BOARD [SSH]	-30	47,992	13.085	24 FEB 2023 - 24 FEB 2023 23 FEB 2023 - 23 FEB 2023	IOICORP	EMPLOYEES PROVIDENT FUND BOARD [SSH]				
24 FEB 2023 - 24 FEB 2023	F&N	EMPLOYEES PROVIDENT FUND BOARD [SSH]	-64	48,022	13.093	22 FEB 2023 - 22 FEB 2023	IOICORP	EMPLOYEES PROVIDENT FUND BOARD [SSH] EMPLOYEES PROVIDENT FUND BOARD [SSH]				
23 FEB 2023 - 23 FEB 2023	F&N	EMPLOYEES PROVIDENT FUND BOARD [SSH]	-45	48,086	13.11	27 FEB 2023 - 27 FEB 2023	IOIPG	EMPLOYEES PROVIDENT FUND BOARD [SSH]				
22 FEB 2023 - 22 FEB 2023	F&N	EMPLOYEES PROVIDENT FUND BOARD [SSH]	-5	48,131	13.123	24 FEB 2023 - 24 FEB 2023	IOIPG	EMPLOYEES PROVIDENT FUND BOARD [SSH]				
01 MAR 2023 - 01 MAR 2023 28 FEB 2023 - 28 FEB 2023	FAST	MR BU YAW SENG [SSH] EMPLOYEES PROVIDENT FUND BOARD [SSH]	800 233	12,399 116,559	5.984 6.274	22 FEB 2023 - 22 FEB 2023	IOIPG	EMPLOYEES PROVIDENT FUND BOARD [SSH]				
27 FEB 2023 - 27 FEB 2023	FFB	EMPLOYEES PROVIDENT FUND BOARD [SSH]	147	116,327	6.261	27 FEB 2023 - 01 MAR 2023	ITRONIC	BLUEMOUNT INVESTMENT FUND SPC [SSH]				
22 FEB 2023 - 22 FEB 2023	FFB	EMPLOYEES PROVIDENT FUND BOARD [SSH]	346	116,180	6.253	27 FEB 2023 - 27 FEB 2023	JADEM	MR CHONG WEI CHUAN [DIR/CEO]				
24 FEB 2023 - 24 FEB 2023	FLBHD	MR WONG YOKE NYEN [DIR/CEO]	-10	1,710	0.784	27 FEB 2023 - 27 FEB 2023	JADEM	MR CHONG WEI CHUAN [SSH]				
02 MAR 2023 - 02 MAR 2023	GAMUDA	KUMPULAN WANG PERSARAAN (DIPERBADANKAN) [KWAP]	-40	139,629	5.25	02 MAR 2023 - 02 MAR 2023	JIANKUN	DATO' SAIFUL NIZAM BIN MOHD YUSOFF [DIR/CEO]				
28 FEB 2023 - 28 FEB 2023	GAMUDA	[SSH] EMPLOYEES PROVIDENT FUND BOARD (EPF BOARD) [SSH]	-5,350	380,601	14.32	02 MAR 2023 - 02 MAR 2023 01 MAR 2023 - 01 MAR 2023	JIANKUN	DATO' SAIFUL NIZAM BIN MOHD YUSOFF [SSH] DATO' SAIFUL NIZAM BIN MOHD YUSOFF [DIR/CEO]				
02 MAR 2023 - 02 MAR 2023	GAMUDA	DATO' IR HA TIING TAI [DIR/CEO]	2	31,522	1.18	01 MAR 2023 - 01 MAR 2023	JIANKUN	DATO' SAIFUL NIZAM BIN MOHD YUSOFF [SSH]				
02 MAR 2023 - 02 MAR 2023	GAMUDA	YTM RAJA DATO' SERI ELEENA BINTI ALMARHUM SULTAN	1,991	116,728	4.39	28 FEB 2023 - 28 FEB 2023	JIANKUN	DATO' SAIFUL NIZAM BIN MOHD YUSOFF [DIR/CEO]				
07 FED 0000 07 FED 0000	CANUDA	AZLAN MUHIBUDDIN SHAH AL-MAGHFUR-LAH [DIR/CEO] EMPLOYEES PROVIDENT FUND BOARD (EPF BOARD) [SSH]	1.050	205.050	14.50	28 FEB 2023 - 28 FEB 2023	JIANKUN	DATO' SAIFUL NIZAM BIN MOHD YUSOFF [SSH]				
27 FEB 2023 - 27 FEB 2023 28 FEB 2023 - 28 FEB 2023	GAMUDA	EMPLOYEES PROVIDENT FUND BOARD (EPF BOARD) [SSH]	-1,359 -60	385,952 139,669	14.52 5.33	24 FEB 2023 - 24 FEB 2023	КАВ	MR KINGTON TONG KUM LOONG [SSH]				
	OAMODA	[SSH]		105,005	0.00	23 FEB 2023 - 23 FEB 2023	KAB	MR KINGTON TONG KUM LOONG [SSH]				
24 FEB 2023 - 24 FEB 2023	GAMUDA	EMPLOYEES PROVIDENT FUND BOARD (EPF BOARD) [SSH]	-5,365	387,310	14.77	28 FEB 2023 - 28 FEB 2023	KLK	EMPLOYEES PROVIDENT FUND BOARD [SSH]				
27 FEB 2023 - 27 FEB 2023	GAMUDA	KUMPULAN WANG PERSARAAN (DIPERBADANKAN) [KWAP] [SSH]	-825	139,729	5.33	27 FEB 2023 - 27 FEB 2023	KLK	EMPLOYEES PROVIDENT FUND BOARD [SSH]				
23 FEB 2023 - 23 FEB 2023	GAMUDA	EMPLOYEES PROVIDENT FUND BOARD (EPF BOARD) [SSH]	-3,011	392,675	14.98	24 FEB 2023 - 24 FEB 2023 01 MAR 2023 - 01 MAR 2023	KLK	EMPLOYEES PROVIDENT FUND BOARD [SSH] DR CHEE YAU KUAN @ CHIA YAN KUAN [DIR/CEO]				
24 FEB 2023 - 24 FEB 2023	GAMUDA	KUMPULAN WANG PERSARAAN (DIPERBADANKAN) [KWAP] [SSH]	-520	140,554	5.36	01 MAR 2023 - 01 MAR 2023	KOSSAN	ABRDN HOLDINGS LIMITED (FORMERLY KNOWN AS ABER-				
22 FEB 2023 - 22 FEB 2023	GAMUDA	EMPLOYEES PROVIDENT FUND BOARD (EPF BOARD) [SSH]	-1,136	395,686	15.09			DEEN ASSET MANAGEMENT PLC) [SSH]				
27 FEB 2023 - 27 FEB 2023	GDEX	GDEX BERHAD [SSH]	1,000	90,724	1.60817	01 MAR 2023 - 01 MAR 2023 02 MAR 2023 - 02 MAR 2023	KOSSAN	ABRDN PLC [SSH] KERJAYA PROSPEK PROPERTY BERHAD [SSH]				
28 FEB 2023 - 01 MAR 2023	GLOMAC	SHAPADU CAPITAL SDN. BHD. [SSH]	48	87,007	11.336	02 MAR 2023 - 02 MAR 2023	KRETAM	DATUK LIM NYUK SANG @ FREDDY LIM [DIR/CEO]				
24 FEB 2023 - 24 FEB 2023	GLOMAC	SHAPADU CAPITAL SDN. BHD. [SSH]	7	86,958	11.33	02 MAR 2023 - 02 MAR 2023	KRETAM	DATUK LIM NYUK SANG @ FREDDY LIM [SSH]				
24 FEB 2023 - 24 FEB 2023	GPACKET	SILVER PEAK SDN BHD [SSH]	358,183	358,183	18.09	01 MAR 2023 - 01 MAR 2023	LHI	MISS CHU NYET KIM [DIR/CEO]				
21 FEB 2023 - 22 FEB 2023	HEKTAR	HEKTAR BLACK SDN BHD [SSH]	-1,545	132,097	28.03	28 FEB 2023 - 28 FEB 2023	LIIHEN	TAN BEE ENG [DIR/CEO]				
02 MAR 2023 - 02 MAR 2023 01 MAR 2023 - 01 MAR 2023	HEXIND	MR ANG SUI AIK [DIR/CEO] MR SHAM WENG KONG [DIR/CEO]	100 200	100 750	0.004	28 FEB 2023 - 28 FEB 2023	LIIHEN	TAN BEE ENG [SSH]				
02 MAR 2023 - 02 MAR 2023	HEXTAR	MADAM LEE CHOOI KENG [DIR/CEO]	200	1,417	0.027	02 MAR 2023 - 02 MAR 2023	MAGNI	MR TAN POAY SENG [DIR/CEO]				
01 MAR 2023 - 01 MAR 2023	HHGROUP	MR NG CHIN NAM [DIR/CEO]	37,059	48,986	6.071	28 FEB 2023 - 28 FEB 2023	MAXIM	MR SIMSON SIM XIAN ZHI [SSH]				
01 MAR 2023 - 01 MAR 2023	HHGROUP	MR NG CHIN NAM [SSH]	37,059	48,986	6.071	27 FEB 2023 - 27 FEB 2023 01 MAR 2023 - 01 MAR 2023	MAXIS	EMPLOYEES PROVIDENT FUND BOARD ('EPF BOARD') [SSH] AMANAHRAYA TRUSTEES BERHAD - AMANAH SAHAM				
06 DEC 2022 - 06 DEC 2022	HHGROUP	MR LEE YEE WOOI [DIR/CEO]	1,270	1,370	0.176	01 MAR 2023 - 01 MAR 2023	WATDANK	BUMIPUTERA [SSH]				
28 FEB 2023 - 28 FEB 2023	HLBANK	EMPLOYEES PROVIDENT FUND BOARD [SSH]	200	207,990	9.968	28 FEB 2023 - 28 FEB 2023	MAYBANK	AMANAHRAYA TRUSTEES BERHAD - AMANAH SAHAM BUMIPUTERA [SSH]				
27 FEB 2023 - 27 FEB 2023	HLBANK	EMPLOYEES PROVIDENT FUND BOARD [SSH]	-19	207,790	9.958	28 FEB 2023 - 28 FEB 2023	MAYBANK	EMPLOYEES PROVIDENT FUND BOARD [SSH]				
24 FEB 2023 - 24 FEB 2023	HLBANK	EMPLOYEES PROVIDENT FUND BOARD [SSH]	-255	207,809	9.959	27 FEB 2023 - 27 FEB 2023	MAYBANK	AMANAHRAYA TRUSTEES BERHAD - AMANAH SAHAM				
23 FEB 2023 - 23 FEB 2023 22 FEB 2023 - 22 FEB 2023	HLBANK	EMPLOYEES PROVIDENT FUND BOARD [SSH]	1,000 598	208,145 207,145	9.975 9.927	22 FEB 2023 - 22 FEB 2023	MBMR	BUMIPUTERA [SSH]				
01 MAR 2023 - 01 MAR 2023	HUBANK	EMPLOYEES PROVIDENT FUND BOARD [SSH] TAN SRI DATUK SERI (DR) MAZLAN BIN LAZIM [DIR/CEO]	240	305	0.062	22 FEB 2023 - 22 FEB 2023 24 FEB 2023 - 24 FEB 2023	MGB	EMPLOYEES PROVIDENT FUND BOARD [SSH] TAN SRI DATO' SRI LIM HOCK SAN JP [DIR/CEO]				
27 FEB 2023 - 27 FEB 2023	HUBLINE	MADAM LAU SWEE ENG [SSH]	19,000	518,985	12.097	24 FEB 2023 - 24 FEB 2023	MGB	TAN SRI DATO' SRI LIM HOCK SAN JP [SSH]				
27 FEB 2023 - 27 FEB 2023	HUBLINE	MISS KATRINA LING SHIEK NGEE [DIR/CEO]	19,000	518,985	12.098	23 FEB 2023 - 23 FEB 2023	MICROLN	TAN SRI DATUK SERI (DR) MAZLAN BIN LAZIM [DIR/CEO]				
27 FEB 2023 - 27 FEB 2023	HUBLINE	MISS KATRINA LING SHIEK NGEE [SSH]	19,000	518,985	12.098	28 FEB 2023 - 28 FEB 2023	MIKROMB	MR YIM YUEN WAH [DIR/CEO]				
27 FEB 2023 - 27 FEB 2023	HUBLINE	MR BERNARD LING ING TAH [SSH]	19,000	518,985	12.097	28 FEB 2023 - 28 FEB 2023	MIKROMB	MR YIM YUEN WAH [SSH]				
27 FEB 2023 - 27 FEB 2023	HUBLINE	MR DENNIS LING LI KUANG [DIR/CEO]	19,000	518,985	12.098	27 FEB 2023 - 27 FEB 2023	MIKROMB	MR YIM YUEN WAH [DIR/CEO]				
27 FEB 2023 - 27 FEB 2023	HUBLINE	MR LING LI KUANG [SSH]	19,000	518,985	12.098	27 FEB 2023 - 27 FEB 2023	MIKROMB	MR YIM YUEN WAH [SSH]				
27 FEB 2023 - 27 FEB 2023	HUBLINE	MR ROYSTON LING ING DING [DIR/CEO]	19,000	518,985	12.098	24 FEB 2023 - 24 FEB 2023	MIKROMB	MR YIM YUEN WAH [DIR/CEO]				
27 FEB 2023 - 27 FEB 2023 27 FEB 2023 - 27 FEB 2023	HUBLINE	MR ROYSTON LING ING DING [SSH] BNDM INCORPORATED HOLDINGS SDN. BHD. [SSH]	19,000	518,985 928,701	12.098 21.648	24 FEB 2023 - 24 FEB 2023 27 FEB 2023 - 27 FEB 2023	MIKROMB	MR YIM YUEN WAH [SSH] EMPLOYEES PROVIDENT FUND BOARD [SSH]				
27 FEB 2023 - 27 FEB 2023	HUBLINE	DATO RICHARD WEE LIANG HUAT @ RICHARD WEE LIANG	-16,200	928,773	21.65	24 FEB 2023 - 24 FEB 2023	MISC	EMPLOYEES PROVIDENT FUND BOARD [SSH]				
		CHIAT [DIR/CEO]				22 FEB 2023 - 22 FEB 2023	MISC	EMPLOYEES PROVIDENT FUND BOARD [SSH]				
27 FEB 2023 - 27 FEB 2023	HUBLINE	DATO RICHARD WEE LIANG HUAT @ RICHARD WEE LIANG CHIAT [SSH]	-16,200	928,773	21.65	28 FEB 2023 - 28 FEB 2023	MNHLDG	DATO' TOH ENG KEAT [DIR/CEO]				
01 MAR 2023 - 01 MAR 2023	ICON	DATO' SRI HADIAN BIN HASHIM [DIR/CEO]	2,000	93,816	3.466	28 FEB 2023 - 28 FEB 2023	MNHLDG	DATO' TOH ENG KEAT [SSH]				
02 MAR 2023 - 02 MAR 2023	IGBB	IGB BERHAD [SSH]	20	4,539	0.50131	24 FEB 2023 - 24 FEB 2023	MRDIY	EMPLOYEES PROVIDENT FUND BOARD [SSH]				
28 FEB 2023 - 28 FEB 2023	IGBCR	MISS ELIZABETH TAN HUI NING [DIR/CEO]	20	636	0.027	23 FEB 2023 - 23 FEB 2023	MRDIY	EMPLOYEES PROVIDENT FUND BOARD [SSH]				
27 FEB 2023 - 27 FEB 2023	IGBCR	MISS ELIZABETH TAN HUI NING [DIR/CEO]	96	616	0.026	21 FEB 2023 - 21 FEB 2023	MRDIY	EMPLOYEES PROVIDENT FUND BOARD [SSH]				
02 MAR 2023 - 02 MAR 2023	IGBREIT	KUMPULAN WANG PERSARAAN (DIPERBADANKAN) [SSH]	-136	264,038	7.354	28 FEB 2023 - 28 FEB 2023	MTAG	MADAM ANG YAM FUNG [SSH]				
28 FEB 2023 - 28 FEB 2023	IGBREIT	EMPLOYEES PROVIDENT FUND BOARD ("EPF BOARD") [SSH]	-233	408,374	11.374	28 FEB 2023 - 28 FEB 2023	MTAG	MR CHAW KAM SHIANG [DIR/CEO]				
28 FEB 2023 - 28 FEB 2023	IGBREIT	KUMPULAN WANG PERSARAAN (DIPERBADANKAN) [SSH]	-188	264,174 924,814	7.358	28 FEB 2023 - 28 FEB 2023 24 FEB 2023 - 24 FEB 2023	MTAG MTAG	MR CHAW KAM SHIANG [SSH] MADAM ANG YAM FUNG [SSH]				
28 FEB 2023 - 28 FEB 2023	ІНН	EMPLOYEES PROVIDENT FUND BOARD [SSH]	1,672	924,814	10.502	241 LD 2023 - 24 FEB 2023	MIAU					

Disclaimer: The Information in Insider Activity is extracted from <u>www.shareinvestor.com/fundamental/insider_trades</u>. The information on this page is provided as a service to readers. It does not constitute financial advice and/or any investment recommendations. We assume no liability for damages resulting from or arising out of the use of such information. Whilst every effort is made to ensure accuracy, the information presented is not the official record of shareholder filings. Readers are advised to read the original filings on the Bursa Malaysia website at www.bursamalaysia.com

Invest |30

Bought

/ (Sold) ['000]

Total

13

45

45

45

45

54

54

54

54

50

-14,827

-14,827

50

-2.000

-1.794

-1,085

195

1,124

1,013

336

336

-5,000

-5.000

-5,000

-5,000

-2,000

6,050

6.050

-30,000

-30,000

-30,000

12,000

12.000

1,560

1,560

1,560

1,560

1.560

1,560

1,560

500

209

1,634

104

-2,702

5,357

-1.922

969

1,571

-1,000

-200

-200

191

183

-640

190

1,700

369

352

5,000

7.500

7,500

184

458

274

274

274

274

274

274

274

274

184

-22

-108

-1,105

-1,234

300

300

1,194

No. of Shares

After Trade ['000]

Total

429,606

394,197

394,197

394,197

429.593

394,152

394,152

394,152

429,548

50

25342

25342

2190

1.722.538

1.724.538

1,726,332

242,077

1,727,417

1,726,293

112,347

112,347

64,553

64,553

63,519

63,519

12,000

286,571

286.571

155,000

280,521

280521

310521

310521

62311

62311

62311

62311

23560

95299

78560

56084

534405

847253

534195

2640876

845669

2643577

988855

987896

619373

12536

12536

101861

130056

101671

129873

102310

129682

129313

19595

202317

199502

107272

107272

107088

107088

66913

89724

89724

66913

89724

89724

89724

107272

233458

233480

233588

234693

16701

16701

324639

% Held

58.622

53.79

53.79

53.79

58.62

53.783

53.783

53.783

58.614

0.005

5.256

5.256

0.417

40.555

40.602

40.645

5.699

40.67

40.644

26.427

26.427

18.161

18.161

17.87

17.87

6.037

27.648

27.648 15.505

28.061 28.061

31.062

31.062

21.275

21.275

21.275

21.275

8.045

32.538

26.824

11.454

7.841 12.432

7.838

38.748

12.408

38.787

14.299

14.285

9.107

12.915

12.915

6.52

8.324

6.507

8.312

6.548

8.276

2.935

30.307

29.885

50.397

50.398

50.311

50.311

31.436

42.154

42.154

31.436

42.154

42.154

42.154

50.397

5.728

5.729

5.732

5.759

8.212

8.212

44.792

8.3

Notice Period is 26 Febr	uary – 4 Ma	rch 2023				Notice Period is 26 Febr	uary – 4 Ma	rch 2023
Effective Change Date	Stock Name	Buyer/ Seller Name [Classification]	Bought / (Sold) ['000]	No. of S After Tra	de ['000]	Effective Change Date	Stock Name	Buyer/ Seller Name [Classification]
04 FED 2022 - 04 FED 2022	MTAG		Total	Total	% Held	01 MAD 2022 01 MAD 2022	DOFOAD	
24 FEB 2023 - 24 FEB 2023 24 FEB 2023 - 24 FEB 2023	MTAG MTAG	MR CHAW KAM SHIANG [DIR/CEO] MR CHAW KAM SHIANG [SSH]	500 500	361,098 361,098	52.976 52.976	01 MAR 2023 - 01 MAR 2023 27 FEB 2023 - 27 FEB 2023	RCECAP	TAN SRI AZMAN HASHIM [SSH] AMCORP GROUP BERHAD [SSH]
03 MAR 2023 - 03 MAR 2023	MYEG	MR WONG THEAN SOON [DIR/CEO]	2,000	2,227,572	30.014	27 FEB 2023 - 27 FEB 2023	RCECAP	CEMPAKA EMPAYAR SDN BHD [SSH]
03 MAR 2023 - 03 MAR 2023	MYEG	MR WONG THEAN SOON [SSH]	2,000	2,227,572	30.014	27 FEB 2023 - 27 FEB 2023	RCECAP	CLEAR GOAL SDN BHD [SSH]
02 MAR 2023 - 02 MAR 2023	MYEG	KUMPULAN WANG PERSARAAN (DIPERBADANKAN) [SSH]	153	560,599	7.554	27 FEB 2023 - 27 FEB 2023	RCECAP	TAN SRI AZMAN HASHIM [SSH]
02 MAR 2023 - 02 MAR 2023	MYEG	ASIA INTERNET HOLDINGS SDN. BHD. [SSH]	2,500	1,310,466	17.657	23 FEB 2023 - 23 FEB 2023	RCECAP	AMCORP GROUP BERHAD [SSH]
02 MAR 2023 - 02 MAR 2023	MYEG	MR WONG THEAN SOON [DIR/CEO]	2,500	2,225,572	29.987	23 FEB 2023 - 23 FEB 2023	RCECAP	CEMPAKA EMPAYAR SDN BHD [SSH]
02 MAR 2023 - 02 MAR 2023	MYEG	MR WONG THEAN SOON [SSH]	2,500	2,225,572	29.987	23 FEB 2023 - 23 FEB 2023	RCECAP	CLEAR GOAL SDN BHD [SSH]
01 MAR 2023 - 01 MAR 2023	MYEG	KUMPULAN WANG PERSARAAN (DIPERBADANKAN) [SSH]	1,102	560,446	7.551	23 FEB 2023 - 23 FEB 2023	RCECAP	TAN SRI AZMAN HASHIM [SSH]
28 FEB 2023 - 28 FEB 2023	MYEG	KUMPULAN WANG PERSARAAN (DIPERBADANKAN) [SSH]	4,521	559,344	7.537	15 DEC 2022 - 19 JAN 2023	REACH	ENCIK YUSOFF BIN HASSAN [DIR/CEO]
28 FEB 2023 - 28 FEB 2023	MYEG	MR WONG THEAN SOON [DIR/CEO]	2,000	2,223,072	29.953	27 FEB 2023 - 27 FEB 2023	REVENUE	DATUK NG CHEE SIONG [DIR/CEO]
28 FEB 2023 - 28 FEB 2023	MYEG	MR WONG THEAN SOON [SSH]	2,000	2,223,072	29.953	27 FEB 2023 - 27 FEB 2023	REVENUE	DATUK NG CHEE SIONG [SSH]
27 FEB 2023 - 27 FEB 2023	MYEG	KUMPULAN WANG PERSARAAN (DIPERBADANKAN) [SSH]	1,000	554,823	7.476	23 FEB 2023 - 23 FEB 2023	RGTECH	MR TEVANAIGAM RANDY CHITTY [DIR/CEO]
24 FEB 2023 - 24 FEB 2023	MYEG	KUMPULAN WANG PERSARAAN (DIPERBADANKAN) [SSH]	12,900	553,823	7.462	28 FEB 2023 - 28 FEB 2023	RHBBANK	EMPLOYEES PROVIDENT FUND BOARD [SSH]
24 FEB 2023 - 27 FEB 2023	NATGATE	MISS JU SIEW LEE [DIR/CEO]	-140	860	0.042	27 FEB 2023 - 27 FEB 2023	RHBBANK	EMPLOYEES PROVIDENT FUND BOARD [SSH]
28 FEB 2023 - 28 FEB 2023	NESTLE	EMPLOYEES PROVIDENT FUND BOARD [SSH]	118	21,039	8.972	24 FEB 2023 - 24 FEB 2023	RHBBANK	EMPLOYEES PROVIDENT FUND BOARD [SSH]
27 FEB 2023 - 27 FEB 2023	NESTLE	EMPLOYEES PROVIDENT FUND BOARD [SSH]	40	20,922	8.922	27 FEB 2023 - 27 FEB 2023	RHBBANK	KUMPULAN WANG PERSARAAN (DIPERBADANKAN) [SSH]
24 FEB 2023 - 24 FEB 2023	NESTLE	EMPLOYEES PROVIDENT FUND BOARD [SSH]	10	20,882	8.905	23 FEB 2023 - 23 FEB 2023	RHBBANK	EMPLOYEES PROVIDENT FUND BOARD [SSH]
23 FEB 2023 - 23 FEB 2023	NESTLE	EMPLOYEES PROVIDENT FUND BOARD [SSH]	7	20,873	8.901	22 FEB 2023 - 22 FEB 2023	RHBBANK	EMPLOYEES PROVIDENT FUND BOARD [SSH]
22 FEB 2023 - 22 FEB 2023	NESTLE	EMPLOYEES PROVIDENT FUND BOARD [SSH]	17	20,867	8.898	27 FEB 2023 - 27 FEB 2023	SASBADI	MR LEE SWEE HANG [DIR/CEO]
01 MAR 2023 - 01 MAR 2023	NIHSIN	ENCIK SOFIYAN BIN YAHYA [DIR/CEO]	300	17,679	3.374	27 FEB 2023 - 27 FEB 2023	SASBADI	MR LEE SWEE HANG [SSH]
01 MAR 2023 - 01 MAR 2023	NIHSIN	MISS KHOO WUAN RU [DIR/CEO]	50	96,851	18.484	28 FEB 2023 - 28 FEB 2023	SCICOM	KRISHNAN A/L C K MENON [DIR/CEO]
01 MAR 2023 - 01 MAR 2023	NIHSIN	MR KHOO CHEE KONG [SSH]	50	95,901	18.303	28 FEB 2023 - 28 FEB 2023	SCICOM	KRISHNAN A/L C K MENON [SSH]
02 MAR 2023 - 02 MAR 2023	OKA	MR CHOK HOOA @ CHOK YIN FATT [DIR/CEO]	-93	1,529	0.623	28 FEB 2023 - 28 FEB 2023	SCICOM	NETINSAT ASIA SDN BHD [SSH]
23 FEB 2023 - 23 FEB 2023	ORIENT	EMPLOYEE PROVIDENT FUND BOARD [SSH]	-0.2	55,407	8.931	28 FEB 2023 - 28 FEB 2023	SCICOM	SREEKUMAR A/L P NARAYANA PILLAI [SSH]
28 FEB 2023 - 28 FEB 2023	PANAMY	EMPLOYEES PROVIDENT FUND BOARD [SSH]	-3	7,866	12.949	20 FEB 2023 - 22 FEB 2023	SCNWOLF	MR CHOOI YOEY SUN [SSH]
27 FEB 2023 - 27 FEB 2023	PANAMY	EMPLOYEES PROVIDENT FUND BOARD [SSH]	-1	7,869	12.953	02 MAR 2023 - 02 MAR 2023	SERNKOU	MR LOW PENG SIAN @ CHUA PENG SIAN [DIR/CEO]
24 FEB 2023 - 24 FEB 2023	PANAMY	EMPLOYEES PROVIDENT FUND BOARD [SSH]	-4	7,870	12.956	02 MAR 2023 - 02 MAR 2023	SERNKOU	MR LOW PENG SIAN @ CHUA PENG SIAN [SSH]
23 FEB 2023 - 23 FEB 2023	PANAMY	EMPLOYEES PROVIDENT FUND BOARD [SSH]	-12	7,873	12.961	28 FEB 2023 - 28 FEB 2023	SERNKOU	GENIUS SUCCESS CAPITAL SDN BHD [SSH]
22 FEB 2023 - 22 FEB 2023	PANAMY	EMPLOYEES PROVIDENT FUND BOARD [SSH]	-14	7,886	12.981	28 FEB 2023 - 28 FEB 2023	SERNKOU	MR LOW PENG SIAN @ CHUA PENG SIAN [DIR/CEO]
28 FEB 2023 - 01 MAR 2023 28 FEB 2023 - 28 FEB 2023	PARAGON	MR WONG EE-COLN [DIR/CEO]	-50 -449	300	0.358	28 DEC 2022 - 28 DEC 2022 28 FEB 2023 - 28 FEB 2023	SERNKOU	MR LOW PENG SIAN @ CHUA PENG SIAN [SSH]
27 FEB 2023 - 27 FEB 2023	PBBANK	EMPLOYEES PROVIDENT FUND BOARD [SSH]	3,000	2,890,520 2,890,969	14.89	28 DEC 2022 - 28 DEC 2022	SERNKOU	MR LOW PENG SIAN @ CHUA PENG SIAN [DIR/CEO] MR LOW PENG SIAN @ CHUA PENG SIAN [SSH]
24 FEB 2023 - 24 FEB 2023	PBBANK	EMPLOYEES PROVIDENT FOND BOARD [SSH]	200	2,890,909	14.89	27 FEB 2023 - 27 FEB 2023	SHCHAN	DATO' CHOO KENG WENG [SSH]
23 FEB 2023 - 23 FEB 2023	PBBANK	EMPLOYEES PROVIDENT FUND BOARD [SSH]	1,244	2,887,769	14.88	27 FEB 2023 - 27 FEB 2023	SHCHAN	DATO CHOO KENG WENG [DIR/CEO]
28 FEB 2023 - 28 FEB 2023	PCHEM	EMPLOYEES PROVIDENT FUND BOARD ("EPF BOARD") [SSH]	1,387	825,525	10.319	27 FEB 2023 - 27 FEB 2023	SHCHAN	MR CHOO KIN CHOONG [DIR/CEO]
27 FEB 2023 - 27 FEB 2023	PCHEM	EMPLOYEES PROVIDENT FUND BOARD ("EPF BOARD") [SSH]	6,103	824,138	10.302	27 FEB 2023 - 27 FEB 2023	SHCHAN	MR CHOO KIN CHOONG [SSH]
24 FEB 2023 - 24 FEB 2023	PCHEM	EMPLOYEES PROVIDENT FUND BOARD ("EPF BOARD") [SSH]	6,337	818,035	10.225	27 FEB 2023 - 27 FEB 2023	SHCHAN	SENG HOE & CHOONG CORPORATION SDN BHD [SSH]
23 FEB 2023 - 23 FEB 2023	PCHEM	EMPLOYEES PROVIDENT FUND BOARD ("EPF BOARD") [SSH]	7,829	811,698	10.146	27 FEB 2023 - 27 FEB 2023	SHCHAN	TAN SRI DATO' SERI HAJI ESA BIN HAJI MOHAMED [SSH]
23 FEB 2023 - 23 FEB 2023	PELIKAN	MARKTRADE SDN. BHD. [SSH]	-2,500	34,969	5.797	27 FEB 2023 - 27 FEB 2023	SHCHAN	TUNAS SELATAN SDN BHD [SSH]
27 FEB 2023 - 27 FEB 2023	PENTA	EMPLOYEES PROVIDENT FUND BOARD [SSH]	281	51,851	7.289	01 MAR 2023 - 01 MAR 2023	SIAB	DATO DR CHANG LIK SEAN [SSH]
24 FEB 2023 - 24 FEB 2023	PENTA	EMPLOYEES PROVIDENT FUND BOARD [SSH]	18	51,570	7.25	01 MAR 2023 - 01 MAR 2023	SIME	KUMPULAN WANG PERSARAAN (DIPERBADANKAN) [SSH]
23 FEB 2023 - 23 FEB 2023	PENTA	EMPLOYEES PROVIDENT FUND BOARD [SSH]	123	51,552	7.247	27 FEB 2023 - 27 FEB 2023	SIME	EMPLOYEES PROVIDENT FUND BOARD [SSH]
22 FEB 2023 - 22 FEB 2023	PENTA	EMPLOYEES PROVIDENT FUND BOARD [SSH]	337	51,429	7.23	27 FEB 2023 - 28 FEB 2023	SIME	KUMPULAN WANG PERSARAAN (DIPERBADANKAN) [SSH]
28 FEB 2023 - 28 FEB 2023	PETGAS	EMPLOYEES PROVIDENT FUND BOARD [SSH]	-59	285,066	14.406	24 FEB 2023 - 27 FEB 2023	SIME	AMANAHRAYA TRUSTEES BERHAD - AMANAH SAHAM
27 FEB 2023 - 27 FEB 2023	PETGAS	EMPLOYEES PROVIDENT FUND BOARD [SSH]	-77	285,125	14.409	23 FEB 2023 - 24 FEB 2023	SIME	BUMIPUTERA [SSH] EMPLOYEES PROVIDENT FUND BOARD [SSH]
24 FEB 2023 - 24 FEB 2023	PETGAS	EMPLOYEES PROVIDENT FUND BOARD [SSH]	-214	285,202	14.413	23 FEB 2023 - 24 FEB 2023	SIME	AMANAHRAYA TRUSTEES BERHAD - AMANAH SAHAM
23 FEB 2023 - 23 FEB 2023	PETGAS	EMPLOYEES PROVIDENT FUND BOARD [SSH]	-54	285,416	14.424	231ED 2023 - 231ED 2023	SINE	BUMIPUTERA [SSH]
22 FEB 2023 - 22 FEB 2023	PETGAS	EMPLOYEES PROVIDENT FUND BOARD [SSH]	-56	285,470	14.427	27 FEB 2023 - 27 FEB 2023	SIMEPLT	EMPLOYEES PROVIDENT FUND BOARD [SSH]
27 FEB 2023 - 27 FEB 2023	PMCORP	CHERUBIM INVESTMENT (HK) LIMITED [SSH]	-33,500	394,646	51.152	23 FEB 2023 - 24 FEB 2023	SIMEPLT	EMPLOYEES PROVIDENT FUND BOARD [SSH]
27 FEB 2023 - 27 FEB 2023	PMCORP	CIMB COMMERCE TRUSTEE BERHAD [SSH]	20,000	63,515	8.233	27 FEB 2023 - 27 FEB 2023	SIMEPROP	EMPLOYEES PROVIDENT FUND BOARD [SSH]
27 FEB 2023 - 27 FEB 2023	PMCORP	KKP HOLDINGS SDN BHD [SSH]	-33,500	394,646	51.152	01 MAR 2023 - 01 MAR 2023	SJC	DATIN LEE NAI YEE [DIR/CEO]
27 FEB 2023 - 27 FEB 2023	PMCORP	MALAYAN UNITED INDUSTRIES BERHAD [SSH]	-33,500	394,646	51.152	01 MAR 2023 - 01 MAR 2023	SJC	DATIN LEE NAI YEE [DIR/CEO]
27 FEB 2023 - 27 FEB 2023	PMCORP	NORCROSS LIMITED [SSH]	-33,500	394,646	51.152	28 FEB 2023 - 28 FEB 2023	SKPRES	EMPLOYEES PROVIDENT FUND BOARD [SSH]
27 FEB 2023 - 27 FEB 2023	PMCORP	SOO LAY HOLDINGS SDN BHD [SSH]	-33,500	394,646	51.152	01 MAR 2023 - 01 MAR 2023	SKPRES	KUMPULAN WANG PERSARAAN (DIPERBADANKAN) [SSH]
27 FEB 2023 - 27 FEB 2023	PMCORP	TAN SRI DATO' KHOO KAY PENG [SSH]	-33,500	394,646	51.152	27 FEB 2023 - 27 FEB 2023	SKPRES	EMPLOYEES PROVIDENT FUND BOARD [SSH]
28 FEB 2023 - 28 FEB 2023	PPB	EMPLOYEES PROVIDENT FUND BOARD [SSH]	514	144,445	10.154	28 FEB 2023 - 28 FEB 2023	SKPRES	KUMPULAN WANG PERSARAAN (DIPERBADANKAN) [SSH]
27 FEB 2023 - 27 FEB 2023	PPB	EMPLOYEES PROVIDENT FUND BOARD [SSH]	490	143,931	10.117	24 FEB 2023 - 24 MAR 2023	SKPRES	EMPLOYEES PROVIDENT FUND BOARD [SSH]
24 FEB 2023 - 24 FEB 2023	PPB	EMPLOYEES PROVIDENT FUND BOARD [SSH]	311	143,441	10.083	27 FEB 2023 - 27 FEB 2023	SKPRES	KUMPULAN WANG PERSARAAN (DIPERBADANKAN) [SSH]
23 FEB 2023 - 23 FEB 2023 22 FEB 2023 - 22 FEB 2023	PPB PPB	EMPLOYEES PROVIDENT FUND BOARD [SSH] EMPLOYEES PROVIDENT FUND BOARD [SSH]	289 27	143,130	10.061	24 FEB 2023 - 24 FEB 2023	SKPRES	KUMPULAN WANG PERSARAAN (DIPERBADANKAN) [SSH]
02 MAR 2023 - 02 MAR 2023	РРВ	MADAM LEE KOOI LAN [SSH]	1,200	142,841 343,230	51.382	01 MAR 2023 - 01 MAR 2023	SLVEST	MR CHONG CHUN SHIONG [DIR/CEO]
02 MAR 2023 - 02 MAR 2023	PPJACK	MR LIM BOON HUA [DIR/CEO]	1,200	343,230	51.381	01 MAR 2023 - 01 MAR 2023	SLVEST	MR LIM CHIN SIU [DIR/CEO]
02 MAR 2023 - 02 MAR 2023	PPJACK	MR LIM BOON HUA [DIR/CEO]	1,200	343,230	51.381	01 MAR 2023 - 01 MAR 2023	SLVEST	MR TAN CHYI BOON [DIR/CEO]
01 MAR 2023 - 01 MAR 2023	PPJACK	MADAM LEE KOOI LAN [SSH]	3,600	342,030	51.202	02 MAR 2023 - 02 MAR 2023 28 FEB 2023 - 02 MAR 2023	SPRITZER	DATO' LIM A HENG @ LIM KOK CHEONG DPMP JSM JP [SSH] DATIN CHUA SHOK TIM @ CHUA SIOK HOON [SSH]
01 MAR 2023 - 01 MAR 2023	PPJACK	MR LAW BOOK CHING [DIR/CEO]	2,230	321,868	48.18	28 FEB 2023 - 01 MAR 2023	SPRITZER	DATIV CHOA SHOK TIM @ CHOA SIOK HOON [SSH] DATO' LIM A HENG @ LIM KOK CHEONG DPMP JSM JP [SSH]
01 MAR 2023 - 01 MAR 2023	PPJACK	MR LAW BOOK CHING [SH]	2,230	321,868	48.18	28 FEB 2023 - 01 MAR 2023	SPRITZER	DATO LIM A HENG @ LIM KOK CHEONG DPMP JSM JP [SSH] DATO' LIM A HENG @ LIM KOK CHEONG [DIR/CEO]
01 MAR 2023 - 01 MAR 2023	PPJACK	MR LAW BOOK CHING [35H] MR LIM BOON HUA [DIR/CEO]	3,600	342,030	51.201	28 FEB 2023 - 01 MAR 2023	SPRITZER	LANGIT MAKMUR SDN. BHD. [SSH]
01 MAR 2023 - 01 MAR 2023	PPJACK	MR LIM BOON HUA [SSH]	3,600	342,030	51.201	28 FEB 2023 - 01 MAR 2023	SPRITZER	UNIKAMPAR CREDIT AND LEASING SDN. BHD. [SSH]
03 MAR 2023 - 03 MAR 2023	PTRANS	DATIN SRI LIM SOW KENG [SSH]	-1,250	216,922	30.508	28 FEB 2023 - 01 MAR 2023	SPRITZER	UNIYELEE SDN. BHD. [SSH]
03 MAR 2023 - 03 MAR 2023	PTRANS	DATO' SRI CHEONG KONG FITT [DIR/CEO]	-1,250	216,922	30.508	28 FEB 2023 - 01 MAR 2023	SPRITZER	YEE LEE CORPORATION BHD. [SSH]
03 MAR 2023 - 03 MAR 2023	PTRANS	DATO' SRI CHEONG KONG FITT [SIN 023]	-1,250	216,922	30.508	28 FEB 2023 - 01 MAR 2023	SPRITZER	YEE LEE ORGANIZATION BHD. [SSH]
23 FEB 2023 - 23 FEB 2023	PWF	DATIN LAW HOOI LEAN [DIR/CEO]	1,000	107,225	51.95	28 FEB 2023 - 01 MAR 2023	SPRITZER	YELETA HOLDINGS SDN. BHD. [SSH]
23 FEB 2023 - 23 FEB 2023	PWF	DATIN LAW HOOI LEAN [SSH]	1,000	107,225	51.95	28 FEB 2023 - 01 MAR 2023	SPRITZER	YOUNG WEI HOLDINGS SDN. BHD. [SSH]
23 FEB 2023 - 23 FEB 2023	PWF	DATO' SIAH GIM ENG [DIR/CEO]	1,000	107,225	51.96	02 FEB 2023 - 02 MAR 2023	SPRITZER	DATO' LIM A HENG @ LIM KOK CHEONG [DIR/CEO]
23 FEB 2023 - 23 FEB 2023	PWF	DATO' SIAH GIM ENG [SSH]	1,000	107,225	51.96	27 FEB 2023 - 27 FEB 2023	SPSETIA	EMPLOYEES PROVIDENT FUND BOARD [SSH]
23 FEB 2023 - 23 FEB 2023	PWF	MR SIAH WOOI KONG [DIR/CEO]	500	8,180	3.96	24 MAR 2023 - 24 MAR 2023	SPSETIA	EMPLOYEES PROVIDENT FUND BOARD [SSH]
23 FEB 2023 - 23 FEB 2023	PWF	MR SIAH WOOI YANG [DIR/CEO]	500	8,180	3.96	23 FEB 2023 - 23 FEB 2023	SPSETIA	EMPLOYEES PROVIDENT FUND BOARD [SSH]
02 MAR 2023 - 02 MAR 2023	PWROOT	KUMPULAN WANG PERSARAAN (DIPERBADANKAN) [SSH]	-44	28,340	6.69	22 FEB 2023 - 22 FEB 2023	SPSETIA	EMPLOYEES PROVIDENT FUND BOARD [SSH]
01 MAR 2023 - 01 MAR 2023	PWROOT	KUMPULAN WANG PERSARAAN (DIPERBADANKAN) [SSH]	-128	28,384	6.7	28 FEB 2023 - 28 FEB 2023	SRIDGE	DATO' KHOO YIK CHOU [DIR/CEO]
01 MAR 2023 - 01 MAR 2023	RCECAP	AMCORP GROUP BERHAD [SSH]	13	394,210	53.791	28 FEB 2023 - 28 FEB 2023	SRIDGE	DATO' KHOO YIK CHOU [SSH]
01 MAR 2023 - 01 MAR 2023	RCECAP	CEMPAKA EMPAYAR SDN BHD [SSH]	13	394,210	53.791	27 FEB 2023 - 01 MAR 2023	STAR	MALAYSIAN CHINESE ASSOCIATION [SSH]
01 MAR 2023 - 01 MAR 2023	RCECAP	CLEAR GOAL SDN BHD [SSH]	13	394210	53.791			

Disclaimer: The Information in Insider Activity is extracted from <u>www.shareinvestor.com/fundamental/insider_trades</u>. The information on this page is provided as a service to readers. It does not constitute financial advice and/or any investment recommendations. We assume no liability for damages resulting from or arising out of the use of such information. Whilst every effort is made to ensure accuracy, the information presented is not the official record of shareholder filings. Readers are advised to read the original filings on the Bursa Malaysia website at www.bursamalaysia.com

FRIDAY MAR 10, 2023 Invest 31

Notice Period is 26 Febr	uary – 4 Mar	rch 2023				
Effective Change Date	Stock Name	Buyer/ Seller Name [Classification]	Bought / (Sold) ['000]	No. of Shares After Trade ['000]		
27 FEB 2023 - 27 FEB 2023	STAR	AMANAHRAYA TRUSTEES BERHAD - AMANAH SAHAM	Total -1,000	Total 45000	% Held 6.209	
23 FEB 2023 - 23 FEB 2023	STAR	BUMIPUTERA [SSH] AMANAHRAYA TRUSTEES BERHAD - AMANAH SAHAM	-1,000	46000	6.347	
22 FEB 2023 - 22 FEB 2023	STELLA	BUMIPUTERA [SSH] ABDUL JALIL BIN MOHD ABD GHANI [SSH]	-1,000	8307	12.398	
22 FEB 2023 - 22 FEB 2023	STELLA	CERDIK CEMPAKA SDN BHD [SSH] -		8307	12.398	
22 FEB 2023 - 22 FEB 2023	STELLA	DATO' SERI LEE TIAN HOCK [SSH]	-1,000	8307	12.398	
22 FEB 2023 - 22 FEB 2023	STELLA	MOHD SUFIAN BIN ABD MURAD [SSH]	-1,000	8307	12.398	
01 MAR 2023 - 01 MAR 2023 01 MAR 2023 - 01 MAR 2023	SUCCESS	483A BAY STREET HOLDINGS MANAGEMENT LIMITED [SSH] 483A BAY STREET HOLDINGS MANAGEMENT LLC [SSH]	-1 -1	12995 12995	5.665 5.665	
01 MAR 2023 - 01 MAR 2023	SUCCESS	ABIGAIL P. JOHNSON [SSH]	-1	12995	5.665	
01 MAR 2023 - 01 MAR 2023	SUCCESS	BLUEJAY LUX 1 S.A R.L. [SSH]	-1	12995	5.665	
01 MAR 2023 - 01 MAR 2023	SUCCESS	FIDELITY INVESTMENTS CANADA ULC [SSH]	-1	12995	5.665	
01 MAR 2023 - 01 MAR 2023 01 MAR 2023 - 01 MAR 2023	SUCCESS	FIDELITY MANAGEMENT & RESEARCH COMPANY LLC [SSH] FIL FINANCIAL SERVICES HOLDINGS LIMITED [SSH]	-1 -1	12995 12995	5.665 5.665	
01 MAR 2023 - 01 MAR 2023	SUCCESS	FIL LIMITED [SSH]	-1	12995	5.665	
01 MAR 2023 - 01 MAR 2023	SUCCESS	FMR LLC [SSH]	-1	12995	5.665	
01 MAR 2023 - 01 MAR 2023	SUCCESS	PANDANUS ASSOCIATES INC. [SSH]	-1	12995	5.665	
22 FEB 2023 - 22 FEB 2023	SUNCON	EMPLOYEES PROVIDENT FUND BOARD [SSH]	100	123383	9.569	
28 FEB 2023 - 28 FEB 2023 27 FEB 2023 - 27 FEB 2023	SUNWAY	ACTIVE EQUITY SDN BHD [SSH]	7,000	408195 2953443	8.35 60.41	
27 FEB 2023 - 27 FEB 2023	SUNWAY	EMPLOYEES PROVIDENT FUND BOARD [SSH]	168	408056	8.35	
27 FEB 2023 - 27 FEB 2023	SUNWAY	MADAM SARENA CHEAH YEAN TIH [DIR/CEO]	7,000	3126538	63.95	
27 FEB 2023 - 27 FEB 2023	SUNWAY	MADAM SARENA CHEAH YEAN TIH [SSH]	7,000	3126538	63.95	
27 FEB 2023 - 27 FEB 2023 27 FEB 2023 - 27 FEB 2023	SUNWAY SUNWAY	MR ADRIAN CHEAH YEAN SUN [SSH] MR EVAN CHEAH YEAN SHIN [SSH]	7,000 7,000	3121287 3125482	63.84 63.93	
27 FEB 2023 - 27 FEB 2023	SUNWAY	PUAN SRI DATIN SERI (DR) SUSAN CHEAH SEOK CHENG	7,000	3130730	64.04	
		[SSH]				
27 FEB 2023 - 27 FEB 2023 27 FEB 2023 - 27 FEB 2023	SUNWAY	SUNGEI WAY CORPORATION SDN BHD [SSH] TAN SRI DATO' SERI DR JEFFREY CHEAH FOOK LING AO	7,000	2789493 3130730	57.06 64.04	
		[DIR/CEO]				
27 FEB 2023 - 27 FEB 2023	SUNWAY	TAN SRI DATO' SERI DR JEFFREY CHEAH FOOK LING AO [SSH]	7,000	3130730	64.04	
24 FEB 2023 - 24 FEB 2023	SUNWAY	EMPLOYEES PROVIDENT FUND BOARD [SSH]	67	407891	8.34	
24 FEB 2023 - 24 FEB 2023	SUNWAY	ACTIVE EQUITY SDN BHD [SSH]	7,400	2946443	60.26	
24 FEB 2023 - 24 FEB 2023 24 FEB 2023 - 24 FEB 2023	SUNWAY	MADAM SARENA CHEAH YEAN TIH [DIR/CEO] MADAM SARENA CHEAH YEAN TIH [SSH]	7,400 7,400	3119538 3119538	63.81 63.81	
24 FEB 2023 - 24 FEB 2023	SUNWAY	MR ADRIAN CHEAH YEAN SUN [SSH]	7,400	3114287	63.7	
24 FEB 2023 - 24 FEB 2023	SUNWAY	MR EVAN CHEAH YEAN SHIN [SSH]	7,400	3118482	63.79	
24 FEB 2023 - 24 FEB 2023	SUNWAY	PUAN SRI DATIN SERI (DR) SUSAN CHEAH SEOK CHENG [SSH]	7,400	3123730	63.89	
24 FEB 2023 - 24 FEB 2023	SUNWAY	TAN SRI DATO' SERI DR JEFFREY CHEAH FOOK LING AO [DIR/CEO]	7,400	3123730	63.9	
24 FEB 2023 - 24 FEB 2023	SUNWAY	TAN SRI DATO' SERI DR JEFFREY CHEAH FOOK LING AO	7,400	3123730	63.9	
22 FED 2022 22 FED 2022	CUNIMAY	[SSH]	082	407760	9.24	
23 FEB 2023 - 23 FEB 2023 22 FEB 2023 - 22 FEB 2023	SUNWAY	EMPLOYEES PROVIDENT FUND BOARD [SSH] EMPLOYEES PROVIDENT FUND BOARD [SSH]	983 37	407769 406737	8.34 8.32	
27 FEB 2023 - 27 FEB 2023	SWKPLNT	DATO WONG KUO HEA [DIR/CEO]	30	88335	31.657	
27 FEB 2023 - 27 FEB 2023	SWKPLNT	DATO WONG KUO HEA [SSH]	30	88335	31.657	
24 FEB 2023 - 24 FEB 2023	SWKPLNT	DATO WONG KUO HEA [DIR/CEO]	77	88305	31.647	
24 FEB 2023 - 24 FEB 2023 01 MAR 2023 - 01 MAR 2023	SWKPLNT TAFI	DATO WONG KUO HEA [SSH] ARMANI SYNERGY SDN. BHD. [SSH]	77 200	88305 199554	31.647 52.593	
01 MAR 2023 - 01 MAR 2023	TAFI	DATO' SRI AZLAN BIN AZMI [DIR/CEO]	200	199334	52.636	
01 MAR 2023 - 01 MAR 2023	TAFI	DATO' SRI AZLAN BIN AZMI [SSH]	200	199719	52.636	
28 FEB 2023 - 01 MAR 2023	TAFI	DATO' SRI ANDREW LIM ENG GUAN [DIR/CEO]	508	207850	54.78	
28 FEB 2023 - 01 MAR 2023	TAFI	DATO' SRI ANDREW LIM ENG GUAN [SSH]	508	207850	54.78	
28 FEB 2023 - 01 MAR 2023 28 FEB 2023 - 01 MAR 2023	TAFI TAFI	DATO' SRI WONG SZE CHIEN [DIR/CEO] DATO' SRI WONG SZE CHIEN [SSH]	400 400	206607 206607	54.452 54.452	
24 FEB 2023 - 24 FEB 2023	TAFI	ARMANI SYNERGY SDN. BHD. [SSH]	108	199354	54.452	
24 FEB 2023 - 24 FEB 2023	TAFI	DATO' SRI ANDREW LIM ENG GUAN [DIR/CEO]	108	207342	54.646	
24 FEB 2023 - 24 FEB 2023	TAFI	DATO' SRI ANDREW LIM ENG GUAN [SSH]	108	207342	54.646	
24 FEB 2023 - 24 FEB 2023		DATO' SRI AZLAN BIN AZMI [DIR/CEO]	108	199519	52.584	
24 FEB 2023 - 24 FEB 2023 24 FEB 2023 - 24 FEB 2023	TAFI TAFI	DATO' SRI AZLAN BIN AZMI [SSH] DATO' SRI WONG SZE CHIEN [DIR/CEO]	108 108	199519 206207	52.584 54.347	
24 FEB 2023 - 24 FEB 2023	TAFI	DATO SRI WONG SZE CHIEN [SH]	108	206207	54.347	
01 MAR 2023 - 01 MAR 2023	TAMBUN	MR TEH KIAK SENG [DIR/CEO]	100	213958	48.71	
27 FEB 2023 - 27 FEB 2023	TASHIN	FORMULA NAGA SDN. BHD. [SSH]	-2,900	109616	31.41	
27 FEB 2023 - 27 FEB 2023		MR LEE MENG YIM [SSH]	-1,150	113186	32.433	
27 FEB 2023 - 27 FEB 2023 27 FEB 2023 - 27 FEB 2023	TASHIN TASHIN	MR LIM CHOON TEIK [DIR/CEO] MR LIM CHOON TEIK [SSH]	-1,750 -1,750	113116 113116	32.413 32.413	
02 MAR 2023 - 02 MAR 2023	TENAGA	KUMPULAN WANG PERSARAAN (DIPERBADANKAN) [SSH]	305	423735	7.37	
01 MAR 2023 - 01 MAR 2023	TENAGA	KUMPULAN WANG PERSARAAN (DIPERBADANKAN) [SSH]	800	423430	7.36	
28 FEB 2023 - 28 FEB 2023	TENAGA	KUMPULAN WANG PERSARAAN (DIPERBADANKAN) [SSH]	50	422630	7.35	
24 FEB 2023 - 24 FEB 2023 22 FEB 2023 - 22 FEB 2023	TENAGA TENAGA	KUMPULAN WANG PERSARAAN (DIPERBADANKAN) [SSH] EMPLOYEES PROVIDENT FUND BOARD [SSH]	20 100	422580 925735	7.35	
03 MAR 2023 - 03 MAR 2023	TEXCHEM	TEXCHEM RESOURCES BERHAD [SSH]	1,053	925735	7.34478	
02 MAR 2023 - 02 MAR 2023	TIMECOM	KUMPULAN WANG PERSARAAN (DIPERBADANKAN) ("KWAP") ISSH]	-257	104252	5.67	
28 FEB 2023 - 28 FEB 2023	TIMECOM	("KWAP") [SSH] EMPLOYEES PROVIDENT FUND BOARD [SSH]	200	95824	5.212	
01 MAR 2023 - 01 MAR 2023	TIMECOM	KUMPULAN WANG PERSARAAN (DIPERBADANKAN)	-948	104509	5.684	
27 FEB 2023 - 27 FEB 2023	TIMECOM	("KWAP") [SSH] EMPLOYEES PROVIDENT FUND BOARD [SSH]	300	95624	5.201	
28 FEB 2023 - 28 FEB 2023	TIMECOM	KUMPULAN WANG PERSARAAN (DIPERBADANKAN)	-526	105456	5.736	
	TIMECOM	("KWAP") [SSH]	442	95324	5.185	
24 FEB 2023 - 24 FEB 2023 27 FEB 2023 - 27 FEB 2023	TIMECOM	EMPLOYEES PROVIDENT FUND BOARD [SSH] KUMPULAN WANG PERSARAAN (DIPERBADANKAN)	442	95324 105982	5.185 5.764	
		("KWAP") [SSH]				
23 FEB 2023 - 23 FEB 2023	TIMECOM	EMPLOYEES PROVIDENT FUND BOARD [SSH]	-1,129	94882	5.161	

Notice Period is 26 Febr	uary – 4 Mai	rch 2023			
	Bought (Sold) No. of Shares				
Effective Change Date	Stock Name	Buyer/ Seller Name [Classification]	/ (Sold) ['000]	After Tra	
			Total	Total	% Held
24 FEB 2023 - 24 FEB 2023	TIMECOM	KUMPULAN WANG PERSARAAN (DIPERBADANKAN)	-447	105937	5.762
22 FEB 2023 - 22 FEB 2023	TIMECOM	("KWAP") [SSH] EMPLOYEES PROVIDENT FUND BOARD [SSH]	-842	96011	5.222
24 FEB 2023 - 28 FEB 2023	TRIMODE	DATIN SAM CHOI LAI [DIR/CEO]	150	34137	20.564
24 FEB 2023 - 28 FEB 2023	TRIMODE	DATIN SAM CHOI LAI [SSH]	150	34137	20.564
24 FEB 2023 - 28 FEB 2023	TRIMODE	DATO' HEW HAN SENG [DIR/CEO]	150	117488	70.776
24 FEB 2023 - 28 FEB 2023	TRIMODE	DATO' HEW HAN SENG [SSH]	150	117488	70.776
28 FEB 2023 - 28 FEB 2023	TROP	TAN SRI DR LIM WEE CHAI [SSH]	-1,064	161145	7.891
23 FEB 2023 - 24 FEB 2023	TUNEPRO	MISS AIREEN OMAR [DIR/CEO]	100	600	0.08
24 FEB 2023 - 24 FEB 2023	UCHITEC	EMPLOYEES PROVIDENT FUND BOARD [SSH]	272	25208	5.528
28 FEB 2023 - 28 FEB 2023	UEMS	URUSHARTA JAMAAH SDN BHD [SSH]	77	319252	6.311
23 FEB 2023 - 23 FEB 2023	UEMS	URUSHARTA JAMAAH SDN BHD [SSH]	98	319175	6.31
22 FEB 2023 - 22 FEB 2023	UEMS	URUSHARTA JAMAAH SDN BHD [SSH]	29	319076	6.308
24 FEB 2023 - 24 FEB 2023	UMCCA	DATO' SRI TEE LIP SIN [DIR/CEO] MR TEE CHENG HUA [DIR/CEO]	23 23	49875	23.776 20.996
24 FEB 2023 - 24 FEB 2023 02 MAR 2023 - 02 MAR 2023	UMCCA	KUMPULAN WANG PERSARAAN (DIPERBADANKAN) (KWAP)	-110	44043 106343	9.103
02 MAR 2023 - 02 MAR 2023	OWW	[SSH]	-110	100345	9.103
28 FEB 2023 - 28 FEB 2023	UMW	EMPLOYEES PROVIDENT FUND BOARD [SSH]	-508	118169	10.115
27 FEB 2023 - 27 FEB 2023	UMW	EMPLOYEES PROVIDENT FUND BOARD [SSH]	-144	118676	10.158
24 FEB 2023 - 24 FEB 2023	UMW	EMPLOYEES PROVIDENT FUND BOARD [SSH]	-49	118820	10.17
23 FEB 2023 - 23 FEB 2023	UMW	EMPLOYEES PROVIDENT FUND BOARD [SSH]	-425	118868	10.175
24 FEB 2023 - 24 FEB 2023	UMW	KUMPULAN WANG PERSARAAN (DIPERBADANKAN) (KWAP) [SSH]	-107	106452	9.112
22 FEB 2023 - 22 FEB 2023	UMW	EMPLOYEES PROVIDENT FUND BOARD [SSH]	-65	119293	10.211
27 FEB 2023 - 27 FEB 2023	UWC	DATO' NG CHAI ENG [DIR/CEO]	15	636878	57.81
27 FEB 2023 - 27 FEB 2023	UWC	DATO' NG CHAI ENG [SSH]	15	636878	57.81
27 FEB 2023 - 27 FEB 2023	UWC	DR NG CHIN LIANG [DIR/CEO]	15	391	0.035
01 MAR 2023 - 02 MAR 2023	VERSATL	MR LIM AH CHAI [SSH]	174	103723	37.031
01 MAR 2023 - 02 MAR 2023	VERSATL	MR LIM AH CHUAN [SSH]	174	103723	37.031
01 MAR 2023 - 02 MAR 2023	VERSATL	MR LIM CHOU BU [SSH]	174	103723	37.031
01 MAR 2023 - 02 MAR 2023	VERSATL	NSK TRADING SDN BHD [SSH]	174 316	103723 103549	37.031
27 FEB 2023 - 28 FEB 2023 27 FEB 2023 - 28 FEB 2023	VERSATL	MR LIM AH CHAI [SSH] MR LIM AH CHUAN [SSH]	316	103549	36.969 36.969
27 FEB 2023 - 28 FEB 2023	VERSATL	MR LIM CHOU BU [SSH]	316	103549	36.969
27 FEB 2023 - 28 FEB 2023	VERSATL	NSK TRADING SDN BHD [SSH]	316	103549	36.969
28 FEB 2023 - 28 FEB 2023	VS	EMPLOYEES PROVIDENT FUND BOARD [SSH]	3,000	247455	6.432
27 FEB 2023 - 27 FEB 2023	VS	EMPLOYEES PROVIDENT FUND BOARD [SSH]	2,459	244455	6.354
24 FEB 2023 - 24 FEB 2023	VS	EMPLOYEES PROVIDENT FUND BOARD [SSH]	2,600	241996	6.29
23 FEB 2023 - 23 FEB 2023	VS	EMPLOYEES PROVIDENT FUND BOARD [SSH]	3,000	239396	6.222
28 FEB 2023 - 28 FEB 2023	VSTECS	VSTECS HOLDINGS (SINGAPORE) LIMITED [SSH]	248	154429	43.311
28 FEB 2023 - 28 FEB 2023	VSTECS	VSTECS HOLDINGS LIMITED [SSH]	248	154429	43.311
24 FEB 2023 - 27 FEB 2023	VSTECS	VSTECS HOLDINGS (SINGAPORE) LIMITED [SSH]	183	154181	43.242
24 FEB 2023 - 27 FEB 2023	VSTECS	VSTECS HOLDINGS LIMITED [SSH]	183	154181	43.242
01 MAR 2023 - 01 MAR 2023	WANGZNG	MR HUI CHING CHI [DIR/CEO]	400	96052	60.57
01 MAR 2023 - 01 MAR 2023	WANGZNG	MR HUI CHING CHI [SSH]	400	96052	60.57
28 FEB 2023 - 28 FEB 2023	WANGZNG	MR HUI CHING CHI [DIR/CEO]	300	95652	60.32
28 FEB 2023 - 28 FEB 2023	WANGZNG	MR HUI CHING CHI [SSH]	300	95652	60.32
01 MAR 2023 - 01 MAR 2023	WIDAD	TAN SRI MUHAMMAD IKMAL OPAT BIN ABDULLAH [SSH]	-7,160	1417383	50.196
01 MAR 2023 - 01 MAR 2023 28 FEB 2023 - 28 FEB 2023	WIDAD	WIDAD BUSINESS GROUP SDN. BHD. [SSH] TAN SRI MUHAMMAD IKMAL OPAT BIN ABDULLAH [SSH]	-400 1,920	1235938 1424543	43.77 50.449
27 FEB 2023 - 27 FEB 2023	WIDAD	TAN SRI MUHAMMAD IKMAL OPAT BIN ABDULLAH [SSH]	5,600	1422623	50.395
24 FEB 2023 - 24 FEB 2023	WIDAD	TAN SRI MUHAMMAD IKMAL OPAT BIN ABDULLAH [SSH]	1,107	1417023	50.196
02 MAR 2023 - 02 MAR 2023	WOODLAN	DATO' SERI MUN WENG SUM [DIR/CEO]	7	7056	17.638
02 MAR 2023 - 02 MAR 2023	WOODLAN	DATO? SERI MUN WENG SUM [SSH]	7	7056	17.638
27 FEB 2023 - 27 FEB 2023	WOODLAN	DATO' SERI MUN WENG SUM [DIR/CEO]	15	7049	17.62
27 FEB 2023 - 27 FEB 2023	WOODLAN	DATO? SERI MUN WENG SUM [SSH]	15	7049	17.62
27 FEB 2023 - 27 FEB 2023	WPRTS	EMPLOYEES PROVIDENT FUND BOARD [SSH]	947	311866	9.146
24 FEB 2023 - 24 FEB 2023	WPRTS	EMPLOYEES PROVIDENT FUND BOARD [SSH]	3,146	310919	9.118
23 FEB 2023 - 23 FEB 2023	WPRTS	EMPLOYEES PROVIDENT FUND BOARD [SSH]	97	307773	9.026
24 FEB 2023 - 24 FEB 2023	WPRTS	KUMPULAN WANG PERSARAAN (DIPERBADANKAN) [SSH]	88	233687	6.853
22 FEB 2023 - 22 FEB 2023	WPRTS	EMPLOYEES PROVIDENT FUND BOARD [SSH]	60	307676	9.023
02 MAR 2023 - 02 MAR 2023	YINSON	KUMPULAN WANG PERSARAAN (DIPERBADANKAN) [SSH]	-118	196115	6.748
01 MAR 2023 - 01 MAR 2023	YINSON	KUMPULAN WANG PERSARAAN (DIPERBADANKAN) [SSH]	-541	196233	6.752
27 FEB 2023 - 27 FEB 2023	YINSON	EMPLOYEES PROVIDENT FUND BOARD [SSH]	-940	500116	17.257
28 FEB 2023 - 28 FEB 2023	YINSON	KUMPULAN WANG PERSARAAN (DIPERBADANKAN) [SSH]	47	196774	6.771
27 FEB 2023 - 27 FEB 2023 27 FEB 2023 - 27 FEB 2023	YINSON	MADAM BAH KIM LIAN [DIR/CEO]	6,954	638921	21.984
27 FEB 2023 - 27 FEB 2023 27 FEB 2023 - 27 FEB 2023	YINSON	MADAM BAH KIM LIAN [SSH] MR LIM HAN WENG [DIR/CEO]	6,954 6,954	638921 711066	21.984 24.467
27 FEB 2023 - 27 FEB 2023 27 FEB 2023 - 27 FEB 2023	YINSON	MR LIM HAN WENG [DIR/CEO] MR LIM HAN WENG [SSH]	3,108	711066	24.467
24 FEB 2023 - 24 FEB 2023	YINSON	EMPLOYEES PROVIDENT FUND BOARD [SSH]	-535	501056	17.289
27 FEB 2023 - 27 FEB 2023	YINSON	KUMPULAN WANG PERSARAAN (DIPERBADANKAN) [SSH]	-1,591	196727	6.788
24 FEB 2023 - 24 FEB 2023	YINSON	KUMPULAN WANG PERSARAAN (DIPERBADANKAN) [SSH]	-200	198318	6.843
22 FEB 2023 - 22 FEB 2023	YINSON	EMPLOYEES PROVIDENT FUND BOARD [SSH]	107	501592	17.315
28 FEB 2023 - 28 FEB 2023	YTL	EMPLOYEES PROVIDENT FUND BOARD [SSH]	-10,000	602127	5.492
01 MAR 2023 - 01 MAR 2023	ZENTECH	DATO' ZHANG LI [DIR/CEO]	35,468	169971	7.008
01 MAR 2023 - 01 MAR 2023	ZENTECH	DATO' ZHANG LI [SSH]	35,468	169971	7.008
01 MAR 2023 - 01 MAR 2023	ZENTECH	MR ZHANG YANG [DIR/CEO]	35,468	169971	7.008
01 MAR 2023 - 01 MAR 2023	ZENTECH	ZHANG YANG [SSH]	35,468	169971	7.008
01 MAR 2023 - 01 MAR 2023	ZEN- TECH-WB	DATO' ZHANG LI [DIR/CEO]	18,455	126167	11.705
01 MAR 2023 - 01 MAR 2023	ZEN-	MR ZHANG YANG [DIR/CEO]	18,455	126167	11.705
0111112020	TECH-WB		,		

Disclaimer: The Information in Insider Activity is extracted from www.shareinvestor.com/fundamental/insider_trades. The information on this page is provided as a service to readers. It does not constitute financial advice and/or any investment recommendations. We assume no liability for damages resulting from or arising out of the use of such information. Whilst every effort is made to ensure accuracy, the information presented is not the official record of shareholder filings. Readers are advised to read the original filings on the Bursa Malaysia website at www.bursamalaysia.com



On behalf of the Board of Directors of **Affin Bank Berhad (AFFIN)**, Affin Hwang Investment Bank Berhad

wishes to announce that BNM has, vide its letter dated 6 March 2023 (which was received on 9 March 2023), granted an approval for Affin to increase its issued ordinary share capital by up to 5% arising from the issuance of new Affin Shares under the Proposed Share Grant Scheme.



The Board of Directors of **Able Global Berhad (ABLEGLOB)** wishes to announce that Able Development Sdn Bhd, a 70% owned subsidiary of Able Global Berhad, had on 9 March 2023 entered into a sale and purchase agreement with Able Perfect

Sdn Bhd in relation to the Disposal by Able Development Sdn Bhd. The Disposal is deemed to be a related party transaction pursuant to Chapter 10 of the Main Market Listing Requirements of Bursa Malaysia Securities Berhad (Listing Requirements) due to the interests of a director and major shareholder of Able Global Berhad and/or persons connected with them as set out in Section 9 of this announcement.

The Land is a freehold land located along the eastern side of Jalan Pusara within Banting. The existing use of the Land is Agricultural (with oil palms). Assuming the Principal SPA has been completed, the net book value of the Land is RM13.5 million.



Disclaimer: The information in the Investor Relations page is extracted from individual companies' announcements in www.bursamalaysia.com. The information on this page is provided as a service to readers. We assume no liability for damages resulting from or arising out of the use of such information. Whilst every effort is made to ensure accuracy, the information presented has been simplified for your reading pleasure. Readers are advised to read the original and complete filings on the Bursa Malaysia website at <a href="https://www.bursamalaysia.com/market_information/announcements/company_announcements/co



On behalf of the Board of **Gamuda Berhad** (GAMUDA), RHB Investment Bank wishes to announce that Gamuda has allotted and issued 35,792,794 new Gamuda Shares on 2 March 2023 pursuant to the Dividend Reinvestment

Plan Application. The said new Gamuda Shares were listed and quoted on the Main Market of Bursa Securities with effect from 9.00 a.m. on Friday, 3 March 2023, thereby marking the completion of the DRP Application.

With the listing of the said new Gamuda Shares, the enlarged number of issued Gamuda Shares is 2,657,749,626 Gamuda Shares.



On behalf of the Board of Directors of **Malayan Banking Berhad** (**MAYBANK**), Maybank Investment Bank Berhad wishes to announce that Maybank proposes to establish and implement an Employees' Share Grant Plan of up to 3.5% of the issued Shares (excluding treasury shares) at any point in time during the duration of the Proposed ESGP for the award of new ESGP Shares to the employees and Executive Director of Maybank and its branches and subsidiaries in Malaysia and overseas, excluding dormant subsidiaries ("Participating Maybank Group"), who fulfil the criteria for eligibility which will be stipulated in the

by-laws governing the Proposed ESGP and subject to such Proposed ESGP not contravening any applicable laws, regulatory requirements and/or administrative constraints in the respective countries of the Participating Maybank Group. The Nomination and Remuneration Committee of Maybank may from time to time, within the period of the Proposed ESGP, have full discretion to determine the composition of the corporations within the Participating Maybank Group to be eligible to participate in the Proposed ESGP. In the event that any applicable laws, regulatory requirements and/or administrative constraints prevent or restrict the ability of Maybank to allow the Eligible Employees of overseas branches and subsidiaries within the Participating Maybank Group to participate in the Proposed ESGP, an alternative cash-settled performance-based scheme may be made available to them.

Teladan etia

The Board of Directors of **Teladan Setia Group Berhad (TELADAN)** wishes to announce that Pavilion Link Sdn. Bhd., a wholly-owned subsidiary of Teladan

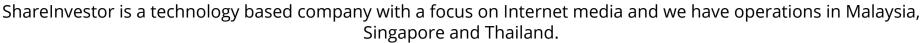
FRIDAY MAR 10 2023 Invest | 34

Setia Group Berhad, had on 7 March 2023, entered into a Sale and Purchase Agreement with Complete Achievement Sdn. Bhd. for the purchase of all that one piece of freehold vacant land held under Geran 179151, Lot 14121 Mukim Seremban, District of Seremban and State of Negeri Sembilan measuring approximately 70,020 sq. metres in land area bearing postal address known as T/K, Taman Bkt. Intan, Off Jalan Labu Seremban, NSDK Negeri Sembilan, at a total cash consideration of RM24,118,249, upon the terms and conditions as stipulated in the SPA.

Upcoming **OFFER PERIOD ISSUE PRICE** LISTING DATE OF NAME OF COMPANY (Per Ordinary Share) SOUGHT LISTING **OPENING** CLOSING ACE 22 Feb 2023 03 Mar 2023 RM0.63 15 Mar 2023 **OPPSTAR BERHAD** MARKET MAIN 10 Mar 2023 16 Feb 2023 24 Feb 2023 RM0.90 **CAPE EMS BERHAD** MARKET

Disclaimer: The information in the Investor Relations page is extracted from individual companies' announcements in www.bursamalaysia.com. The information on this page is provided as a service to readers. We assume no liability for damages resulting from or arising out of the use of such information. Whilst every effort is made to ensure accuracy, the information presented has been simplified for your reading pleasure. Readers are advised to read the original and complete filings on the Bursa Malaysia website at <a href="https://www.bursamalaysia.com/market_information/announcements/company_announcements/comp

CAREER WITH US



We are the market leader in providing a combination of market data, analysis and news on various platforms to traders and investors.

Our websites include <u>www.shareinvestor.com</u> and <u>www.bursastation.com</u>. More information about our products and services can be found at <u>www.shareinvestorholdings.com</u>

We're looking for Drupal Developers who will be in charge of front-end development and backend/module development. This role requires expertise in PHP, HTML, CSS, JS, and an eye for design aesthetics. The candidates should be familiar and have a passion working with content management systems.

Interested candidates are encouraged to apply with full resume, present and expected salary and a recent photograph. Please send these to <u>hr.my@shareinvestor.com</u> for processing. ShareInvestor regrets that only shortlisted candidates shall be notified.

Drupal Developers (2 vacancies)

Job Responsibilities:

- Active participation in all UI / UX decisions
- Contribute actively to the continuous development and maintenance of development projects
- Enhance Drupal development quality
- Provide solutions to issues and suggestions for improvements.
- Designing and implementing new features to the system
- Ensuring optimal performance

Required Skills:

- At least 3 years of Drupal Theming and Front-End Development experience
- Proficient in PHP, HTML5/XHTML, CSS, Javascript, jQuery, AJAX, XML, Json
- Good Diploma/Degree in Computer Science/Computer Engineering.
- Experience working with Drupal's main modules, such as CTools, Views, Rules, Webform, and so on
- Ability to create custom Drupal modules
- Strong troubleshooting skills to fix bugs

Benefits:

- Career & growth opportunities
- Interesting projects
- Medical Insurance
- Incentives

Ruby on Rails Developer (1 vacancy)

Job Responsibilities:

- Develop quality web-based software modules on schedule with a focus on Ruby and Ruby on Rails applications.
- Explore and utilize the latest web-based technologies.
- Document design specifications, logic concepts and module description.
- Maintain and enhance existing web-based applications.

Required Skills:

- Experience in web-based programming/scripting is essential. Candidate must be able to explain clearly technical aspects of his/her past experiences and projects.
- Passion for programming and desire to learn new languages like Go.
- Good Diploma/Degree in Computer Science/Computer Engineering.
- Able to work well in a team and be able to follow documentation and coding standards.
- Knowledge in any of the following would be an added advantage
 - Ruby and Ruby on Rails Framework
 - Javascript and jQuery library
 - Go
 - Perl

CAREER WITH US

Application Developer (C++/STL) (1vacancy)

Job Responsibilities

- Deliver quality software modules on schedule.
- Document design specifications, conceptions, module description.
- Maintain and enhance existing applications.

Required Skills:

- Passion for programming and desire to learn.
- Good Diploma/Degree in Computer Science/Computer Engineering.
- Skills in C++ is essential.
- Experience with Visual Studio, networking stack and Golang would be an advantage.
- Proactive, resourceful and self-motivated with strong analytical skills.
- Good interpersonal, written and communication skills.
- Able to work with little supervision.

Junior Market Data Support Specialist

As a Junior Market Data Support Specialist, you will be involved in reviewing, analysing and collecting accurate and timely financial information on listed companies for our market data information services.

Job Responsibilities

- Collect, compute and analyse relevant financial data of listed companies, organise and present them on the company portal, in timely manner, for the consumption by our subscribers and our corporate clients
- Capture corporate events / actions and translate them to adjustments of impacted financial data
- Research, evaluate, propose new solutions or recommendations for adhoc project requirements that are related to the financial data or the financial fundamentals of listed companies
- Provide support to users' queries related to financial information displayed on our platforms
- Perform any other duties assigned from time to time, including rare occasions of working during weekends

Required Skills

- Minimum academic qualification: Diploma in any finance-related discipline
- Knowledge of basic accounting and financial terms is required
- Flair for data precision / accuracy / quality / thoroughness plus strict adherence to structured data process and timeline is a must
- Proficient in Microsoft Excel
- Team player with pleasant personality
- Proficient in English, oral and written.

Fresh graduates are welcome to apply.

Interested candidates are encouraged to apply with full resume, present and expected salary and a recent photograph. Please send these to <u>hr.my@shareinvestor.com</u> for processing. ShareInvestor regrets that only shortlisted candidates shall be notified.