A Weekly e-Publication by SHAREINVESTOR.com

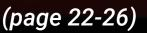





Dato' Philip He

Chairman, Malaysian REIT Managers Association (MRMA)

Inve\$t brings you Part 2 of our coverage on MRMA's 3rd Annual Malaysian REIT Forum - 'M-REITs and the Road Ahead.' Find out how M-REITs are performing and leverage this asset class for investment.





CONTENTS

- 03 LEADERBOARD
- 05 SHARIAH HOT STOCKS
- 06 **COMPANY SPOTLIGHT**
- 80 SHARIAH MOMENTUM UP STOCKS
- 11 **NON SHARIAH HOT STOCKS**
- **UP TRENDING STOCKS** 13
- 15 VALUE STOCKS
- 17 **GROWTH STOCKS**
- 18 **DIVIDEND STOCKS**

BROKERS' CALL 19

- 20 LONG COMPANIES
- 22 MRMA 3RD ANNUAL MALAYSIAN REIT FORUM 2022
- MARKET SENTIMENTS 27
- 34 **REGIONAL MARKETS**
- 35 **FROM THE OBSERVER**
- 39 INVESTOR EDUCATION
- 43 **INSIDER ACTIVITY**

- INVESTOR RELATIONS 46
- 50 GOOD LIFE
- 60 INDULGE
- **CAREERS AT** 61 **SHAREINVESTOR**





SHAREINVESTOR®

Invest with Knowledge

CORPORATE

Managing Director (Malaysia) & Publisher **Edward Stanislaus** edward@shareinvestor.com

SALES & MARKETING

Director Elizabeth Tan elizabeth.tan@shareinvestor.com

Online IR, Ads & Sponsorship Sales Manager Letticia Wong letticia.wong@shareinvestor.com Sharon Lee sharon.lee@shareinvestor.com

MARKET DATA ANALYTICS

(marketdata.my@shareinvestor.com) Account Manager Heidee Ahmad heidee.ahmad@shareinvestor.com

Coordinator Watie Nordin watie.nordin@shareinvestor.com

MARKET DATA ANALYTICS & EDITORIAL

Market Data & Media Coordinator Silas Emmanuel Joseph

Market Data Analyst Nickson Aw Balgis Binti Mohd Azman

MARKETING COMMUNICATIONS Marcomm Manager

Danny Ng

danny.ng@shareinvestor.com

Marcomm Executive Farah Azwani farah.azwani@shareinvestor.com

CREATIVE & DESIGN

Manager Asst. Manager Senior Graphic Designer | Anthony Lau Web Developer

| Andric See | Ivy Yap | Nurul Atigah Aiman Jasmin Izwan Rusli

IT APPS

Project Manager Sr. Software Engineer Software Engineer

| Amir Yusoff | Mohd. Qasem | Lian Kok Keong

| Shireen Goh

| Ng Jin Yng

| Christopher Lee

| Lim Dau Hee

| Teo Siew May

FINANCE, ADMIN & HR

Manager Sn. Accounts Executive | Jessie Ho Accounts Assistant

SHAREINVESTOR HOLDINGS | Patrick Daniel

Chairman Group CEO Group COO Group CFO



GIVE A MAN A FISH AND YOU FEED HIM FOR A DAY; TEACH A MAN TO FISH AND YOU FEED HIM FOR A LIFETIME

ShareInvestor Malavsia Sdn. Bhd.

(200001023956) (526564-M) Unit No. DF2-07-03A. Level 7, Persoft Tower, 6B Persiaran Tropicana, 4/410 Petaling Jaya, Selangor Darul Ehsan.

Hotline: 603 7803 1791 Mobile : 011 6343 8939

Website : www.ShareInvestor.com.my www.ShareInvestorHoldings.com www.Facebook.com/ShareInvestorMalaysia

ADVERTISEMENT ENQUIRY

LEADERBOARD

3

www.shareinvestor.com - market data at your fingertips



ShareInvestor WebPro (www.shareinvestor.com/my) Prices > Stock Prices > Bursa > click Stocks tab

- mouse over Ranking > select Top Active > all Shariah stocks are denoted with an [S] > mouse over Column Layout > select Edit Customs > select Name > select Volume > select Last Done Price > Mouse Over Column Layout > select Custom
- mouse over Ranking > select Top Turnover > all Shariah stocks are denoted with an [S] > mouse over Column Layout > select Edit Customs > select Name > select Last Done Price > select Value > Mouse Over Column Layout > select Custom

Shariah Top Actives (as at Yesterday)

Name	Price (RM)	Volume
TOPGLOV [S]	0.720	1,448,681
ASB [S]	0.065	1,266,431
HEXIND [S]	0.625	626,054
CITAGLB [S]	0.290	577,352
ALAM [S]	0.015	361,213
TANCO [S]	0.405	304,818
HARTA [S]	1.920	295,987
MTRONIC [S]	0.020	291,143
CAREPLS [S]	0.455	288,146
SOLUTN [S]	0.320	274,333

Top Gainers (over 5 Trading days as at Yesterday)

Name	Price (RM)	Change (RM)
HEXTECH	12.100	+1.100
HENGYUAN	4.650	+0.450
KOTRA	4.800	+0.450
UNISEM	2.780	+0.340
DBHD	0.750	+0.310
KESM	7.500	+0.300
LKL	0.455	+0.240
COASTAL	2.200	+0.210
PTRANS	1.150	+0.205
HEXTAR	2.400	+0.200

Top Losers (over 5 Trading days as at Yesterday)

Name	Price (RM)	Change (RM)
NESTLE	130.800	-2.400
KLK	20.960	-1.240
TEXCHEM	2.420	-0.740
DUFU	1.740	-0.610
SEM	1.730	-0.560
HLBANK	20.440	-0.560
F&N	19.860	-0.540
BLDPLNT	8.390	-0.520
PPB	16.140	-0.520
МРНВСАР	0.900	-0.510

- mouse over Ranking > select Top Gainers (Over 5 Trading Days) > mouse over Column Layout > select Edit Customs
 select Name > select Last Done Price > select 5 Days Change > select 5 Days % Change > Mouse Over Column Layout > select Custom
- mouse over Ranking > select Top Losers (Over 5 Trading Days)
- 5. mouse over Ranking > select Top % Gainers (Over 5 Trading Days)
- 6. mouse over Ranking > select Top % Losers (Over 5 Trading Days)

Name	Price (RM)	Value (RM)
TOPGLOV [S]	0.720	108,116,214
HARTA [S]	1.920	59,521,842
PCHEM [S]	8.500	51,717,557
IHH [S]	5.910	40,996,581
HEXIND [S]	0.625	37,383,303
DUFU [S]	1.740	29,892,694
TM [S]	5.350	26,123,869
PMETAL [S]	4.350	24,402,133
LITRAK [S]	4.980	22,497,486
MYEG [S]	0.870	19,619,520

Shariah Top Turnover (as at Yesterday)

Top % Gainers (over 5 Trading days as at Yesterday)

Name	Price (RM)	Change (%)
LKL	0.455	+111.63
FINTEC	0.010	+100.00
РНВ	0.010	+100.00
DBHD	0.750	+70.45
DOLPHIN	0.025	+66.67
AIM	0.120	+60.00
AT	0.015	+50.00
EATECH	0.105	+50.00
SAUDEE	0.045	+50.00
SCOMIES	0.060	+50.00

Top % Losers	(over 5	Trading	days a	s at Y	(esterday)
--------------	---------	---------	--------	--------	------------

Name	Price (RM)	Change (%)
KNM	0.040	-60.00
ALAM	0.015	-57.14
NEXGRAM	0.005	-50.00
MPHBCAP	0.900	-36.17
ANZO	0.010	-33.33
TOPBLDS	0.020	-33.33
DPS	0.070	-30.00
DUFU	1.740	-25.96
FOCUS	0.015	-25.00
TALAMT	0.015	-25.00

Disclaimer: The information on this page is provided as a service to readers. It does not constitute financial advice and/or any investment recommendations. Past performance is not indicative of future results. We assume no liability for damages resulting from or arising out of the use of such information. It would be best if you did your own research to make your personal investment decisions wisely or consult a licenced investment advisor.





OPTIMAX HOLDINGS BERHAD

for the successful transfer to the Main Market of Bursa Securities under the "Healthcare" sector on 3rd November 2022.

From



SHARE INVESTOR®

Online Investor Relations services provider for Public Listed Companies <u>www.shareinvestor.com.my</u>

SHARIAH HOT STOCKS

Price & Volume Distribution Charts (as at Yesterday)

DEFINITION: Shariah compliant stocks with Technical Analysis showing 5-days & 10-days Moving Average Price below Yesterday's Close over past 3 days and with Volume Spike.

CHART GUIDE: Volume Distribution Chart is a statistical interpretation of the current sentiment on each stock in graphical format. The highest bar categorized as >150k is likely to be traded by institutions or super dealers, while the lowest bar categorized as <15k usually represents retail investors. "Buy Up" refers to more buyers snatching up the lots queued at selling price. "Sell Down" refers to sellers selling their shares to the buying queue

B. Conditions (Criteria Filters)

4. Is Shariah Compliant - select Yes

for type (3) days

financial year(s)

price for type (3) days

price for type (3) days

1. Moving Average Below Close - select (MA) type (5) below close price

2. Volume Spike - Volume type (1) greater than type (5) days average

3. Revenue ("000) - select (more than) type (1) for the past select (1)

5. Moving Average Below Close - select (MA) type (10) below close

7. Moving Average Below Close - select (EMA) type (5) below close

Last Done Price - select (more than) type (0.3)



A. Criteria > click Add Criteria

TA)>select BURSA>add criteria

• Technical Analysis Conditions tab select (i) Moving Average Below Close (ii) Volume Spike

ShareInvestor WebPro > Screener > Market Screener (FA &

- Fundamental Analysis Conditions tab >select (iii) Revenue
 Prices & Other Conditions tab > select (iv) Is Shariah Compliant Technical Analysis Conditions tab select (v) Moving Average
- Below Close
- Technical Analysis Conditions tab select (vii) Moving Average Below Close

LKL INTERNATIONAL BERHAD (0182)





KEJURUTERAAN ASASTERA BERHAD (0193)

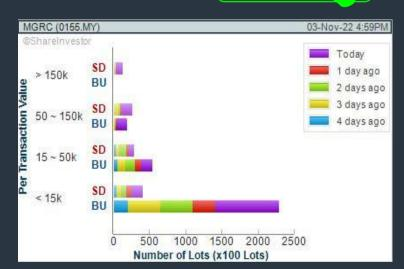
C² Chart



KAB (0193.MY) 03-Nov-22 4:50PM Today SD 1 day ago > 150k BU Value 2 days ago 3 days ago SD ransaction 50~150k BU 4 days ago SD 15~50k BU SD < 15k BU 2000 3000 4000 0 1000 Number of Lots (x100 Lots)

MSIAN GENOMICS RES CENTRE BERHAD (0155)





Technical Analysis

> click Save Template > Create New Template type (Shariah Hot Stocks) > click Create > click Save Template as > select Shariah Hot Stocks >

Inve_{\$}t

- > Sort By: Select (Vol) Select (Desc)
- > Mouse over stock name > Charts > click C² Charts or Volume Distribution

Analysis

Analysis

TUTORIAL VIDEO

|5



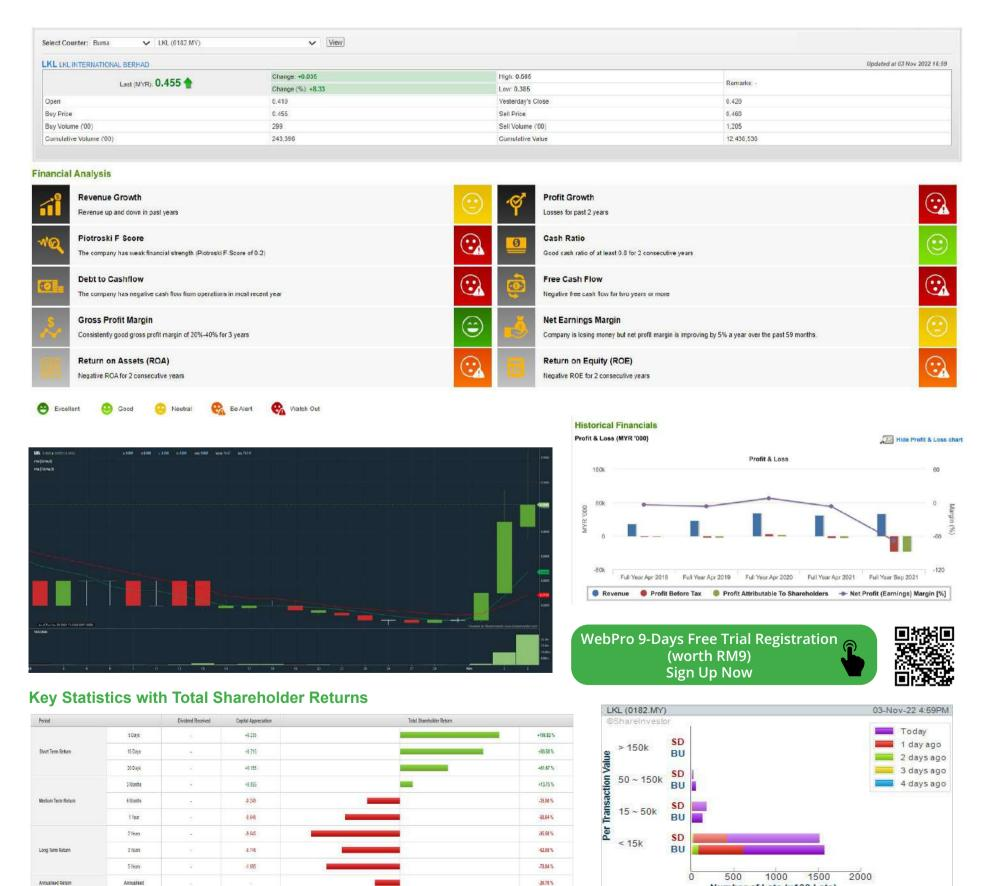


COMPANY SPOTLIGHT

COMPANY BACKGROUND

LKL International Berhad is engaged in the provision of medical equipment and healthcare products with presence in 50 countries across 6 continents. Its portfolio of customers include hospitals, medical centres, clinics and specialist institutions. Medical/healthcare beds, medical peripherals, and related accessories are provided under the LKL brand. The Company also sells its products to education facilities/medical schools, wellness, beauty and aesthetics centers, pharmacies and also to individuals. LKL's segments include manufacturing, trading, and investment holding.





 Annualises Return
 Annualises Return
 Number of Lots (x100 Lots)

 Disclaimer:
 The information on this page is provided as a service to readers. It does not constitute financial advice and/or any investment recommendations. Past performance is not indicative of future results. We assume no liability for damages resulting from or arising out of the use of such information. It would be best if you did your own research to make your personal investment decisions wisely or consult a licenced investment advisor.







SHARIAH MOMENTUM UP STOCKS

FRIDAY NOV 04. 2022

Price & Volume Distribution Charts (as at Yesterday)

DEFINITION: Shariah compliant stocks with Technical Analysis showing Bullish Momentum and Price Uptrend. The share price closed at the highest price yesterday. The typical price was higher than the previous day's typical price.

CHART GUIDE: Volume Distribution Chart is a statistical interpretation of the current sentiment on each stock in graphical format. The highest bar categorized as >150k is likely to be traded by institutions or super dealers, while the lowest bar categorized as <15k usually represents retail investors. "Buy Up" refers to more buyers snatching up the lots queued at selling price. "Sell Down" refers to sellers selling their shares to the buying queue.



ShareInvestor WebPro > Screener > Market Screener (FA & TA)>select BURSA>add criteria A. Criteria

> click Add Criteria
 Fundamental Analysis Conditions tab >select (i) Revenue
 Technical Analysis Conditions tab select (ii) Average Volume

- Prices & Other Conditions tab > select (iii) Last Done Price
 Prices & Other Conditions tab > select (iv) Is Shariah Compliant
- Technical Analysis Conditions tab select (v) RSI Overbought
 Technical Analysis Conditions tab select (vi) Moving Average
- Below Close
 Technical Analysis Conditions tab select (vii) CCI Overbought

B. Conditions (Criteria Filters)

- Revenue ("000) select (more than) type (1) for the past select (1) financial year(s)
 Average Volume type (1) days average volume greater than type
 - (10000) lots
- 3. Last Done Price select (more than) type (0.3)
- 4. Is Shariah Compliant select Yes 5. RSI Overbought – select RSI 1 above 99 for 1 days
- 6. Moving Average Below Close select (MA) type (10) below close price for type (1) days
- 7. CCI Overbought select CCI (2) above (0) for (1) days
- > click Save Template > Create New Template type
- (Shariah Momentum Up Stocks) > click Create > click Save Template as > select Shariah Momentum

Invest

Technical Analysis

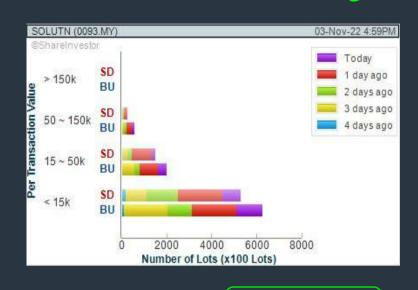
8

- Up Stocks > click Save > click Screen Now (may take a few minutes)
- Sort By: Select (Vol) Select (Desc)
- or Volume Distribution

Analysis

SOLUTION GROUP BERHAD (0093) C² Chart





LKL INTERNATIONAL BERHAD (0182) C² Chart



LKL (0182.MY) 03-Nov-22 4:59PM Today SD 1 day ago > 150k BU ransaction Value 2 days ago 3 days ago SD 50~150k 4 days ago BU SD 15~50k BU Jer SD < 15k BU 1000 1500 2000 500 0 Number of Lots (x100 Lots)

MSIAN GENOMICS RES CENTRE BERHAD (0155) C² Chart



MGRC (0155.MY) 03-Nov-22 4:59PN ShareInvestor 15:00 - 17:00hr SD 13:00 - 15:00hr > 150k BU Value 11:00 - 12:30hr 09:00 - 11:00hr SD Transaction 50~150k BU SD 15~50k BU Per SD < 15k BU 400 600 0 200 800 Number of Lots (x100 Lots)

Disclaimer: The information on this page is provided as a service to readers. It does not constitute financial advice and/or any investment recommendations. Past performance is not indicative of future results. We assume no liability for damages resulting from or arising out of the use of such information. It would be best if you did your own research to make your personal investment decisions wisely or consult a licenced investment advisor

Analysis

Analysis



ShareInvestor Mobile App



Charting | Market | Watchlist | News | Prices | Alerts Time & Sales | Key Statistics | More

Now available on





CONGRATULATIONS!!

To



SHARE INVESTOR®

Keppel Corp

ISENSUS ESTIMATES HISTORY

OUE

Rating

CONSENSUS ESTIMATES

BUY Ian Target Price 2.507

+0.957 (+61.725

For the launching of SI Station Android Application

Technology on the move

Developed by manzibar



Best wishes from the Management & Staff of



We make 17 happen!!



CIOECUD

manzibar intergrated technologies sdn bhd 1246820-h Level 15 . Dpulze Cyberjaya . Lingkaran cyber point timur . Cyber 12 . 63000 Cyberjaya www.manzibar.com

NON SHARIAH HOT STOCK

Price & Volume Distribution Charts (as at Yesterday)

DEFINITION: Stocks with Technical Analysis showing 5-days & 10-days Moving Average Price below Close over past 1 days and with Volume Spike

CHART GUIDE: Volume Distribution Chart is a statistical interpretation of the current sentiment on each stock in graphical format. The highest bar categorized as >150k is likely to be traded by institutions or super dealers, while the lowest bar categorized as <15k usually represents retail investors. "Buy Up" refers to more buyers snatching up the lots queued at selling price. "Sell Down" refers to sellers selling their shares to the buying queue.



select BURSA > add criteria A. Criteria

> click Add Criteria

 Technical Analysis Conditions tab select (i) Moving Average Below Close (ii) Volume Spike • Fundamental Ánalysis Conditions tab >select (iii) Revenue Prices & Other Conditions tab > select (iv) Is Shariah Compliant Technical Analysis Conditions tab select (v) Moving Average **Below Close** • Prices & Other Conditions tab > select (vi) Last Done Price

ShareInvestor WebPro > Screener > Market Screener (FA & TA) >

 Technical Analysis Conditions tab select (vii) Moving Average Below Close

B. Conditions (Criteria Filters)

- . Moving Average Below Close select (MA) type (5) below close price for type (3) days 2. Volume Spike - Volume type (1) greater than type (5) days average
- 3. Revenue (*000) select (more than) type (1) for the past select (1) financial year(s)
- 4. Is Shariah Compliant select NO 5. Moving Average Below Close - select (MA) type (10) below close
- 6. Last Done Price select (more than) type (0.3)
 7. Moving Average Below Close select (EMA) type (5) below close
- price for type (1) days

YOCB (5159.MY)

Tansaction Value

Per

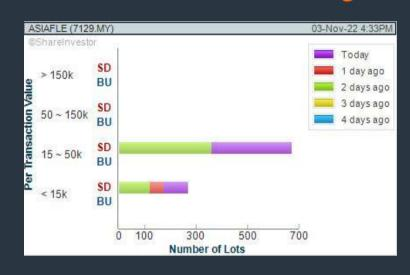
> click Save Template > Create New Template type (Non-Shariah Hot Stocks) > click Create

- click Save Template as > select Non-Shariah Hot Stocks > click Save
- Sort By: Select (Vol) Select (Desc)
- Mouse over stock name > Charts > click C² Charts tab or Volume Distribution

Analysis

ASIA FILE CORPORATION BERHAD (7129)





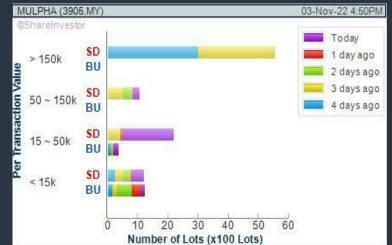
YOONG ONN CORPORATION BERHAD (5159) C² Chart



Today SD 1 day ago > 150k BU 2 days ago 3 days ago SD 50~150k 4 days ago BU SD 15~50k BU SD < 15k BU 200 400 0

MULPHA INTERNATIONAL BERHAD (3905)





Analysis

03-Nov-22 4:39PM

Analysis

Disclaimer: The information on this page is provided as a service to readers. It does not constitute financial advice and/or any investment recommendations. Past performance is not indicative of future

600 1000 800 Number of Lots



Invest |11


SHARE INVESTOR WEBPR

Smiley Grid

Are you struggling to analyse financial information? Do you find financial data overwhelming?

Worry not, introducing our NEW feature, Smiley Grid

Smiley Grid makes the Factsheet fast and easy to understand. It is a shortcut where key financial data have now been interpreted for you, and presented in easy-to-understand, colour coded icons.



With just a glance, you can easily identify strong or weak areas of a particular counter.

We do the analysis so you can make faster decisions.

Financial Analysis



Sign up for our 9 Days Free Trial and give it a try

9-Days FREE TRIAL WORTH

UP TRENDING STOCKS

Invest |13

Technical Analysis

Price & Volume Distribution Charts (Over 5 trading days as at Yesterday)

DEFINITION: Stocks with Technical Analysis showing Bullish Momentum and Price Uptrend

CHART GUIDE: Volume Distribution Chart is a statistical interpretation of the current sentiment on each stock in graphical format. The highest bar categorized as >150k is likely to be traded by institutions or super dealers, while the lowest bar categorized as <15k usually represents retail investors. "Buy Up" refers to more buyers snatching up the lots queued at selling price. "Sell Down" refers to sellers selling their shares to the buying queue.



ary conflict

ShareInvestor WebPro > Screener > Market Screener (FA & TA) > select BURSA > add criteria A. Criteria > click Add Criteria

 Fundamental Analysis Conditions tab >select (i) Revenue Technical Analysis Conditions tab select (ii) Moving Average **Below Close** Technical Analysis Conditions tab select (iii) Average Volume Prices & Other Conditions tab > select (iv) Last Done Price Technical Analysis Conditions tab select (v) Moving Average Below Close

Technical Analysis Conditions tab select (v) Moving Average **Bullish Crossover**

- B. Conditions 1. Revenue - select (more than) type (1) for the past select (1) financial year(s)
- 2. Moving Average Below Close select (MA) type (20) below close price for type (1) days 3. Average Volume - type (5) days average volume type (10000) lots
- 4. Last Done Price select (more than) type (0.3) 5. Moving Average Below Close - select (MA) type (10) below close price for type (1) days

6. Moving Average Bullish Crossover - select (MA) type (5) crossed above select (MA) type (10)

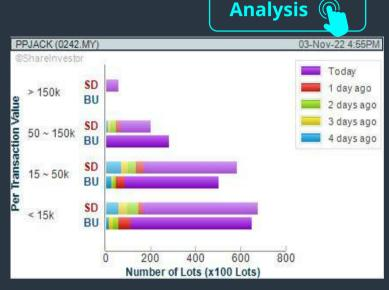
> click Save Template > Create New Template type (Non-Shariah Up-Trending Stocks) > click Create Click Save Template As > select Non-Shariah Up Trending Stocks > click Save

- > click Screen Now (may take a few minutes) Sort By: Select (Vol) Select (Desc)
- Mouse over stock name > Charts > click C² Charts tab or Volume Distribution

PAPPAJACK BERHAD (0242)



111



Disclaimer: The information on this page is provided as a service to readers. It does not constitute financial advice and/or any investment recommendations. Past performance is not indicative of future



GUIDE

bulthaup takes care of the details so that you can enjoy a harmonious environment.





XTRA

XTRA FURNITURE SDN BHD The Gardens Mall, Mid Valley City 2nd flr unit 236 + 237 E: kitchen@xtrafurniture.com, xtrafurniture.com/bulthaup fb.com/bulthaupmalaysia

bulthaup

VALUE STOCKS

Price & Total Shareholder Return (as at Yesterday)

DEFINITION: Share price of a company trading at a lower price as compared to its fundamentals (FA) such as financial performance and dividend, allowing it to be attractive to value investors.

CHART GUIDE: Total Shareholder Return (TSR) combines share price appreciation and dividend distributions paid to show the total return to the shareholder expressed as a percentage.



ShareInvestor WebPro > Screener > Market Screener (FA & TA) > select BURSA > add criteria A. Criteria

> click Add Criteria
Fundamental Analysis Conditions tab (i) Price Earnings Ratio
Fundamental Analysis Conditions tab >select (ii) CAGR of Net Earn-

 Fundamental Analysis Conditions tab >select (iii) Net Debt To Equity
 Fundamental Analysis Conditions tab >select (iv) Return On Equity (ROE)

B. Conditions

- 1. Price Earnings Ratio select (less than) type (15) times now 2. CAGR of Net Earnings select (more than) type (10) % for the
- past type (3) financial year(s)
- 3. Net Debt To Equity select (less than) type (1) for the past
- select (1) financial year(s) 4. Return On Equity (ROE) – select (more than) type (10) % for the past select (1) financial year(s)

3A (0012.MY

 > click Save Template > Create New Template type (Value Stock) > click Create
 > click Save Template as > select Value Companies >

- click Save > click Screen Now (may take a few minutes)
- > Mouse over stock name > Factsheet > looking for

Total Shareholder Return > Mouse over stock name > Charts > click C2 Charts tab

Analysis

THREE-A RESOURCES BERHAD (0012) C² Chart



AGESON BERHAD (7145)

C² Chart



ANCOM NYLEX BERHAD (4758)

C² Chart



	2				w
Period		Dividend Capital Received Appreciation		Total Shareholder Return	
	5 Days	64	ii.		12
Short Term Return	10 Days	14	+0.010		+1.13 %
	20 Days	Sel.	+0.005		+0.56 %
	3 Monthe	(#)	+0.030		+3.47 %
Medium Term Return	6 Months		-0.070	-	-7.25 %
Retain	1 Year	0.030	-0.137	-	-10.37 %
	2 Years	0.052	+0.081		+16.34 %
Lon <mark>g</mark> Term Return	3 Years	0.072	+0.106	be and a second	+22.56 %
	5 Years	0.110	-0.197	-	-7.97 %
Annualised	Annualised	~			1 65 %

Analysis

Period		Dividend Received	Capital Appreciation	Total Shareholder I	Total Shareholder Return	
	5 Days	6-1	-0.020		-7.69 %	
Short Term Return	10 Days	34 1	-0.025		-9.43 %	
	20 Days		-0.095	-	-28.36	
	3 Months	140	-0.220	_	-47.83	
Medium Term Return	6 Months		-0.007	1	-2.83 %	
Return	1 Year		-0.849	No.	-77.96	
	2 Years		-1.576		-86.78	
Long Term Return	3 Years	2	-1.285		-84.26	
	5 Years	4	-2.229	<u>k</u>	-90.28	
Annualised Return	Annualised		2	-	-37.26	



Period		Dividend Capital Received Appreciation		Total Shareholder Return	
	5 Days	9	-0.025		-2.60 %
Short Term Return	10 Days	.*	-0.040	1	-4.10 %
2	20 Days	18	-0.015		-1.58 %
	3 Months	8	-0.095	L.	-9.22 %
Medium Term Return	6 Months	8	-0.202		-17.77 %
Netal II	1 Year	12	+0.005		+0,54 %
	2 Years	12	+0.676		+261.00
Long Term Return	3 Years		+0.779		+499.36
	5 Years	*	+0.747		+397.34
Annualised Return	Annualised		4		+37.83 5

Disclaimer: The information on this page is provided as a service to readers. It does not constitute financial advice and/or any investment recommendations. Past performance is not indicative of future results. We assume no liability for damages resulting from or arising out of the use of such information. It would be best if you did your own research to make your personal investment decisions wisely or consult a licenced investment advisor.

Fundamental Analysis

Invest |15

Stock Scanning

Technical Analysis

 (TA) Market Scanner
 Fundamental Analysis
 (FA) Market Scanner

Monitoring

→Portfolio
 →Stock Alerts
 →Price Spread
 Calculator

Market Data

Invest |16

FRIDAY NOV 04, 2022

BURSASTATION

→Equities
→Derivatives

Professional

Charts

 →Intraday Charts
 →Interactive Charts
 →Historical Charts
 →Volume Distribution Charts Be The Intelligent Investor

Scan.

Chart.

Analyse.

Fundamentals

→Factsheets
 →Financials
 →Insider Trades





Price Movements

- →Streaming Prices
- →Time & Sales
- →Trade Summary Matrix
- →Quote Movements
- →5 Levels Market Depth
- Historical Price Download

Brought to you as a collaborative effort by ShareInvestor and Bursa Malaysia, **BursaStation Professional** is designed with you, the user, in mind, as a user-friendly yet full of powerful features that will appeal to investors/traders who need instant access to fundamental, technical, and trading data, anytime, anywhere. **BursaStation Professional** is a state-of-the-art Stock Market Tracker with Charting Software that places in your hands the power to make better investment decisions.

CLICK HERE TO START YOUR 14-DAYS FREE TRIAL

GROWTH STOCKS

Price & Total Shareholder Return (as at Yesterday)

DEFINITION: Company revenue is growing and making good quality of earnings with positive Free Cash Flow.

CHART GUIDE: Total Shareholder Return (TSR) combines share price appreciation and distributions paid to show the total return to the shareholder expressed as a percentage.



ShareInvestor WebPro > Screener > Market Screener (FA & TA) > select BURSA > add criteria A.Criteria

- 1.Fundamental Analysis Conditions tab >select (i) Free Cash Flow, (ii) Revenue Growth, (iii) Gross Profit (Earnings) Margin, (iv) Quality of Earnings, (v) Total Shareholder Returns,
- > click Add Criteria 2. Fundamental Analysis Conditions tab >select (vi) Total Shareholder Returns > click Add Criteria
- **B.Conditions (Criteria Filters)**
- 1.Free Cash Flow select (more than) type (1) for the past select (1) financial year(s) 2.Revenue Growth - select (more than) type (1) for the past select (1)
- financial year(s) 3.Gross Profit (Earnings) Margin - select (more than) type (30) % for
- the past select (1) financial year(s) 4. Quality of Earnings - select (more than) type (1) for the past select
- (1) financial year(s) 5.Total Shareholder Return – select (more than) type (5) % for the past select (3) financial year(s)
- 6. Total Shareholder Return - select (more than) type (5) % for the
- past select (5) financial year(s)

> click Save Template > Create New Template type (Growth Companies) > click Create

> click Save Template as > select Growth Companies > click Save

Invest |17

Fundamental Analysis

> click Screen Now (may take a few minutes) > Sort By: Select (Revenue Growth) Select (Desc) > Mouse over stock name > Factsheet > looking for **Total Shareholder Return**



DAGANG NEXCHANGE BERHAD (4456)



DNEX (4456.MY) Period Dividend. Capital Total Shareholder Return Received Appreciatio 5 Days +0.010 +1.33 % 10 Days +0.035 +4.83 % 20 Davs -0.025 -3.18 % 3 Months -0.050 -6.17 % 6 Months -0.270 -26.21 % -2.42 % 1 Vear 0.006 -0 025 +0.570 +303.16 % 2 Years 0.008 Long Term 0.006 +0.485 +178.55% 3 Years Retur 5 Years 0.011 +0.290 +64.04 % Annualised +10.41 % Retur

HIBISCUS PETROLEUM BERHAD (5199)



INNOPRISE PLANTATIONS BERHAD (6262)





INNO (6262.MY) Total Shareholder Return Dividend Capital 5 Days +0.050 +3.29 % hort Term 10 Days +0.050 +3.29 % +0.170 +12.14 % 20 Days 3 Months 0.070 +0.180 +17.99 % 6 Months 0.130 -0.550 -19.81 % 1 Year 0.250 +0.310 +44.44 % +90.85 % 2 Vears 0.390 +0.543 Long Tern 3 Years 0.435 +0.930 +213.28 % Return 5 Years 0.475 +0.436 +80.34 % +12.52 % Annualised



Analysis

Analysis

DIVIDEND STOCKS

Price & Total Shareholder Return (as at Yesterday)

DEFINITION: Company is paying out dividend with low or moderate leverage.

CHART GUIDE: Total Shareholder Return (TSR) combines share price appreciation and distributions paid to show the total return to the shareholder expressed as a percentage.



ShareInvestor WebPro > Screener > Market Screener (FA & TA) > select BURSA > add criteria A. Criteria > click Add Criteria

- Fundamental Analysis Conditions tab >select (i) Dividend Yield Fundamental Analysis Conditions tab >select (ii) Dividend Payout
- (Historical) Fundamental Analysis Conditions tab >select (iii) Total Debt To
- Fundamental Analysis Conditions tab >select (iv) Total Share-
- holder Returns Fundamental Analysis Conditions tab >select (v) Total Share-
- holder Returns Fundamental Analysis Conditions tab / >select (vi) CAGR of
- Dividend Per Share

UNITED PLANTATIONS BERHAD (2089)



ORIENTAL HOLDINGS BERHAD (4006)

C² Chart



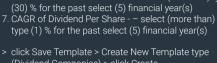
MATRIX CONCEPTS HOLDINGS BERHAD (5236) C² Chart



• Fundamental Analysis Conditions tab >select (vii) CAGR of Dividend Per Share

B. Conditions (Criteria Filters)

- 1. Dividend Yield select (more than) type (1) % for the past select (1) 2. Dividend Payout (Historical) - select (between) type (0.5) to type (1)
- times for the past select (1) financial year(s) 3. Total Debt to Equity - select (less than) type (1) for the past select (1) financial year(s)
- 4. Total Shareholder Return - select (more than) type (5) % for the
- past select (3) financial year(s) 5. Total Shareholder Return - - select (more than) type (5) % for the past select (5) financial year(s)



- (Dividend Companies) > click Create > click Save Template as > select Dividend Companies >
- click Screen Now (may take a few minutes)
- > Sort By: Select (Dividend Yield) Select (Desc) > Mouse over stock name > Factsheet > looking for Total Shareholder Return



Period		Dividend Capital Received Appreciation		Total Shareholder Return	
	5 Deys	2	+0.020	1	+0.14 9
Short Term Return	10 Days	a.	+0.060	Ť.	+0.43 %
	20 Days		-0.100		-0.70 3
	3 Months		-0.320	1	-2.21 9
Medium Term Roturn	6 Montha	-	-1.540		-9.81 9
	1 Year	1.150	+0.250	-	+10.06
	2 Years	2.000	+0.598	-	+19.16
Long Term Return	3 Years	3.350	+2.707		+52.89
	5 Years	6.250	+2.518		+75.31
Annualised Return	Annualised	12	2	-	+11.88



Analysis

Period		Dividend Received	Capital Appreciation	Total Shareholder Return	
	5 Deys	0.200	-0.190		+0.15 %
Short Term Return	10 Days	0.200	+0.090		+4.40 %
	20 Days	0.200	+0.170		+5.68 %
	3 Nonths	0.200	+0.010		+3.15 %
Medium Term Return	6 Months	0.300	-0.420		-1.69 %
Return	1 Year	0.600	+1.430		+38.57 %
	2 Years	0.800	+1.668		+49.24 %
Long Term Return	3 Years	0.980	+0.366		+21.32 %
	5 Years	1.840	+0.650		+41.29 %
Annualised Return	Annualised	121	12		+7,16 %

Period		Dividend Received	Capital Appreciation	Total Shareholder R	eturn
	5 Days	4	4		-
Short Term 10 Days	10 Days		-0.040		-2.70 %
	20 Days	*	+0.030	1	+2.13 3
	3 Nonths	0.030	-0.053	1	-1.54 %
Medium Term Return	6 Nonths	0.068	-0.093	L	-1.63 %
Return	1 Year	0.135	S.		+9.38 5
	2 Years	0.275	+0.373		+60.73
Long Term Return	3 Yoors	0.360	+0.173		+43.65
	5 Years	0.640	-0.045		+40.07
Annualised Return	Annualised	-			+6.97 %





Fundamental Analysis



BROKERS' CALL

FRIDAY NOV 04, 2022 Invest | 19

Week: 21 October - 27 October 2022

More Brokers' Call

ΑΡΕΧ	See More	Call	Target Price	Release Date
Frontken Corporation Berhad (0128)		HOLD	RM2.76	02 Nov 2022
Tasco Berhad (5140)		HOLD	RM0.91	28 Oct 2022
AMINVESTMENT BANK	See More	Call	Target Price	Release Date
CIMB Group Holdings Berhad (1023)		BUY	RM6.70	01 Nov 2022
Lee Swee Kiat Group Berhad (8079)		BUY	RM0.90	31 Oct 2022
Pavilion Real Estate Investment Trust (5	212)	BUY	RM1.59	28 Oct 2022
Sunway Construction Berhad (6777)		HOLD	RM1.69	02 Nov 2022
BIMB SECURITIES SDN BHD	See More	Call	Target Price	Release Date
Datasonic Group Berhad (5216)		BUY	RM0.62	02 Nov 2022
Kossan Rubber Industries Berhad (7153)	SELL	RM0.95	03 Nov 2022
KENANGA	See More	Call	Target Price	Release Date
CIMB Group Holdings Berhad (1023)		OUTPERFORM	RM6.35	01 Nov 2022
Kelington Group Berhad (0151)		OUTPERFORM	RM1.75	03 Nov 2022
Sunway Construction Group Berhad (52	63)	MARKET PERFORM	RM1.60	02 Nov 2022
MALACCA SECURITIES SDN		Call	Target Price	Release Date
	See More			
Econpile Holdings Berhad (5253)		HOLD	RM0.15	01 Nov 2022
MIDF	See More	Call	Target Price	Release Date
CIMB Group Holdings Berhad (1023)		BUY	RM6.16	01 Nov 2022
Tasco Berhad (5140)		BUY	RM1.75	28 Oct 2022
Pavilion Real Estate Investment Trust (5	212)	BUY	RM1.56	28 Oct 2022
UOB KAYHIAN	See More	Call	Target Price	Release Date
CIMB Group Holdings Berhad (1023)		BUY	RM6.50	01 Nov 2022
Jaks Resources Berhad (4723)		BUY	RM0.34	31 Oct 2022

Disclaimer: Inve\$t does not accept any liability whatsoever for any direct, indirect or consequential losses (including loss of profit) or damages that may arise from the use of information or opinions in this publication. The information and opinions in Inve\$t are not to be considered as an offer to sell or buy any of the securities discussed. Opinions expressed are subject to change without notice. The Brokers may, from time to time, have interests or positions in the securities mentioned. For the full report on each item listed on this page, please visit https://www.shareinvestor.com/my/brokers_call.

LONG COMPANIES

FRIDAY NOV 04, 2022



DEFINITION: Top 8 stocks with Technical Analysis plus Pattern Matching by 60 pre-defined indicators by the

ShareInvestor WebPro > Screener > Predefined TA Screens > select market BURSA > Most Long Signals > click Scan Results or mouse over each company

HENGYUAN REFINING COMPANY BERHAD (4324.MY) M

system showing a higher probability of bullish sentiment on the share price.

HENGYUAN

Price updated at 03 Nov 2022 16:59

Last: 4.650	Change: -0.130		Volume: 24,273			
Last: 4.030	Change (%): -2.72		Range: 4.600 - 4.880			
TA Scanner Results based on historical data up to 03 Nov 2022						

Condition	Signal	Explanation
Bollinger Band: Bullish Long Term Volatility Breakout and Trending	Long	 Close price above upper bollinger band(33,1). Volume above average volume(50). Average volume(50) is above 300,000.
Bollinger Band: Bullish Short Term Volatility Breakout and Trending	Long	 Close price above upper bollinger band(33,1). Volume above average volume(10). Average volume(10) is above 300,000.
Bollinger Band: High Above Upper Bollinger Band	Neutral	 High above upper bollinger band(20,2). Average volume(5) is above 100,000.
CCI: Bearish CCI Overbought And Reversing	Short	"1. CCI(26) above 100 and CCI(26) 1 day ago increasing for the last 3 days. 2. CCI(26) below CCI(26) 1 day ago"
DM: Bullish Directional Movement	Long	-DI(14) crossed below +DI(14)
Donchian Channels: High Above Upper Donchian Channels	Long	High crossed above the upper Donchian Channel(14,4)
Price: Consecutive Days Gains	Long	 Close price has been increasing over the last 5 days. Average volume(5) above 100,000.
RSI: Short Term RSI 50 Bullish Crossover	Long	 RSI(20) crossed above 50 within the last 1 day and RSI(20) 1 day ago below 50 for the last 5 days. Volume above average volume(125). Average volume(5) is above 100,000.
Volume: 10 Days large value Buy Up trade	Long	 1. 150K value Buy Up greater than Sell Down by 20% for 10 days. 2. 50K-100K value Buy Up greater than Sell Down by 20% for 10 days. 3. Average volume(10) is above 1000000
Volume: Volume Spike	Long	 Volume is more than 500% above average volume(10). Volume above 200000. Close price above 0.10

HUA YANG BERHAD (5062.MY) MĨ

HUAYANG

Price updated at 03 Nov 2022 16:59

Price updated at 03 Nov 2022 16:59				
Last: 0.175	Change: -	0.005		Volume: 249,660
Last: U. 175	Change (%	s): -2.78	3	Range: 0.160 - 0.190
TA Scanner Resul	Its based or	n historica	l data up	to 03 Nov 2022
Conditio	n	Signal		Explanation
Bollinger Band: Bullish Lower Bollinger Band Support		Long	 Low 1 day ago below lower bollinger band(20,2). Close above close 1 day ago. Average volume(5) is above 100,000. 	
Chaikin Volatility: Increasing Chaikin Volatility		Neutral	Chaikin Volatility(10,10) has been increasing for 5 days	
DM: Bullish Directional Movement		Long	-DI(14) crossed below +DI(14)	
MA: Bullish Price Crossover		Long	the last 1 2. Previo	price crossed above MA(40) within I day. us day close price is below the for the last 5 days
RSI: Short Term RSI 50 Bullish Crossover		Long	 RSI(20) crossed above 50 within the lat 1 day and RSI(20) 1 day ago below 50 for the last 5 days. Volume above average volume(125). Average volume(5) is above 100,000. 	
Volume: Volume Spike		Long	 Volume is more than 500% above average volume(10). Volume above 200000. Close price above 0.10 	
Williams %R: Bearisl %R	h Williams	Short		ns %R(26) between 0 and -20. ge volume(5) is above 100,000.



INDUSTRONICS BERHAD (9393.MY) MĨ

ITRONIC

Price up	odated at	03 Nov	2022	16:44

	Change: -			Volume: 3,531	
Last: U.U8U	Last: 0.080 Change (%): -		Range: 0.075 - 0.0		
TA Scanner Resu	lts based on	historical	data up	to 03 Nov 2022	
Conditio	on	Signal		Explanation	
Bollinger Band: Bullish Long Term Volatility Breakout and Trending		Long	 Close price above upper bollinger band(33,1). Volume above average volume(50). Average volume(50) is above 300,000. 		
Bollinger Band: Bullish Short Term Volatility Breakout and Trending		Long	 Close price above upper bollinger band(33,1). Volume above average volume(10). Average volume(10) is above 300,000. 		
Bollinger Band: High Above Upper Bollinger Band		Neutral	 High above upper bollinger band(20,2). Average volume(5) is above 100,000. 		
Candlestick: Bullish Engulfing		Long	Bullish: Engulfing		
DM: Bullish Directional L Movement		Long	-DI(14) crossed below +DI(14)		
MACD: Bullish MACD Crossover		Long	the MA	D(12,26) diff line crossed above CD(12,26) signal line. D Histogram(12,26) is above 0.	

BIOALPHA HOLDINGS BERHAD (0179.MY) YŤ

BIOHLDG						
Price updated at 03 Nov 2022 16:55						
Last: 0.115	Change: +0.005			Volume: 39,626		
Last: U.IIS	Change	(%): +4.5	55	Range: 0.105 - 0.115		
TA Scanner Resul	lts based	on historio	cal data	up to 03 Nov 2022		
Condition		Signal		Explanation		
Bollinger Band: Bullish Long Term Volatility Breakout and Trending		Long	band(33 2. Volur	e price above upper bollinger 3,1). ne above average volume(50). age volume(50) is above 300,000.		
Bollinger Band: Bullish Short Term Volatility Breakout and Trending		Long	 Close price above upper bollinger band(33,1). Volume above average volume(10). Average volume(10) is above 300,000. 			
Bollinger Band: High Above Upper Bollinger Band		Neutral	 High above upper bollinger band(20,2). Average volume(5) is above 100,000. 			
DM: Bullish Directional Movement		Long	-DI(14) crossed below +DI(14)			
Donchian Channels: High Above Upper Donchian Channels		Long	High crossed above the upper Donchian Channel(14,4)			
MA: Short Term Bullish Moving Average Crossover		Long	MA(10) 1 day.	crossed above MA(15) within the last		
Parabolic SAR: Bearish Parabolic SAR Reversal		Neutral	1 day ag	polic SAR 1 day ago above close price go for the last 5 days. polic SAR below close price		
RSI: Short Term RSI 50 Bullish Crossover		Long	 RSI(20) crossed above 50 within the last 1 day and RSI(20) 1 day ago below 50 for the last 5 days. Volume above average volume(125). Average volume(5) is above 100,000. 			
Volume: Volume Spi	ke	Long	volume 2. Volur	ne is more than 500% above average (10). ne above 200000. e price above 0.10		

Disclaimer: The information on this page is provided as a service to readers. It does not constitute financial advice and/or any investment recommendations. Past performance is not indicative of future results. We assume no liability for damages resulting from or arising out of the use of such information. It would be best if you did your own research to make your personal investment decisions wisely or consult a licenced investment advisor.

LONG COMPANIES



MANAGEPAY SYSTEMS BERHAD (0156.MY) M

MPAY

Price updated at 03 Nov 2022 16:53

Change: -Volume: **3,504** Last: 0.100 Change (%): -Range: 0.095 - 0.100

TA Scanner Results based on historical data up to 03 Nov 2022

Condition	Signal	Explanation
Bollinger Band: High Above Upper Bollinger Band	Neutral	 High above upper bollinger band(20,2). Average volume(5) is above 100,000.
Bollinger Band: Low Below Lower Bollinger Band	Neutral	 Low below lower bollinger band(20,2). Average volume(5) is above 100,000.
Candlestick: Bullish Engulfing	Long	Bullish: Engulfing
DM: Bullish Directional Movement	Long	-DI(14) crossed below +DI(14)
Donchian Channels: High Above Upper Donchian Channels	Long	High crossed above the upper Donchian Channel(14,4)
MACD: Bullish MACD Crossover	Long	 MACD(12,26) diff line crossed above the MACD(12,26) signal line. MACD Histogram(12,26) is above 0.
Parabolic SAR: Bearish Parabolic SAR Reversal	Neutral	 Parabolic SAR 1 day ago above close price 1 day ago for the last 5 days. Parabolic SAR below close price
Price: New 52 Week Low	Short	1. Stock reach a new 52 week low. 2. Average volume(30) is above 50000.
RSI: Short Term RSI 50 Bullish Crossover	Long	 RSI(20) crossed above 50 within the last day and RSI(20) 1 day ago below 50 for the last 5 days. Volume above average volume(125). Average volume(5) is above 100,000.

XL HOLDINGS BERHAD ΥΎ (7121.MY)

XL

Price updated at 03 Nov 2022 16:45

0715	Change: +0.010	Volume: 43,877
Last: 0.715	Change (%): +1.42	Range: 0.705 - 0.715

Change (%): **+1.4**Z TA Scanner Results based on historical data up to 03 Nov 2022

Condition	Signal	Explanation
Accumulation Distribution: Bullish Accumulation Distribution	Long	Accumulation distribution increasing for the last 7 days
Bollinger Band: Bullish Long Term Volatility Breakout and Trending	Long	 Close price above upper bollinger band(33,1). Volume above average volume(50). Average volume(50) is above 300,000.
Bollinger Band: Bullish Short Term Volatility Breakout and Trending	Long	 Close price above upper bollinger band(33,1). Volume above average volume(10). Average volume(10) is above 300,000.
Bollinger Band: High Above Upper Bollinger Band	Neutral	 High above upper bollinger band(20,2). Average volume(5) is above 100,000.
CCI: Bearish CCI Overbought And Reversing	Short	 CCI(26) above 100 and CCI(26) 1 day ago increasing for the last 3 days. CCI(26) below CCI(26) 1 day ago
Volume: 10 Days large value Buy Up trade	Long	 1. 150K value Buy Up greater than Sell Down by 20% for 10 days. 2. 50K-100K value Buy Up greater than Sell Down by 20% for 10 days. 3. Average volume(10) is above 1000000
Volume: 5 Days large value Buy Up trade	Long	 1. 150K value Buy Up greater than Sell Down by 20% for 5 days. 2. 50K-100K value Buy Up greater than Sell Down by 20% for 5 days. 3. Average volume(10) is above 1000000
Williams %R: Bearish Williams %R	Short	1. Williams %R(26) between 0 and -20. 2. Average volume(5) is above 100,000

Disclaimer: The information on this page is provided as a service to readers. It does not constitute financial advice and/or any investment recommendations. Past performance is not indicative of future results. We assume no liability for damages resulting from or arising out of the use of such information. It would be best if you did your own research to make your personal investment decisions wisely or consult a licenced investment advisor.

LKL INTERNATIONAL BERHAD (0182.MY) MĨ

LKL

Price updated at 03 Nov 2022 16:59

Last: 0.455	Change:	+0.035	5	Volume: 243,396		
Last: 0.433	Change	e (%): +8.33		Range: 0.385 - 0.565		
TA Scanner Resu	TA Scanner Results based on historical data up to 03 Nov 2022					
Condition		Signal		Explanation		

Condition	Signal	Explanation			
Bollinger Band: Bullish Long Term Volatility Breakout and Trending	Long	 Close price above upper bollinger band(33,1). Volume above average volume(50). Average volume(50) is above 300,000. 			
Bollinger Band: Bullish Short Term Volatility Breakout and Trending	Long	 Close price above upper bollinger band(33,1). Volume above average volume(10). Average volume(10) is above 300,000. 			
Bollinger Band: High Above Upper Bollinger Band	Neutral	 High above upper bollinger band(20,2). Average volume(5) is above 100,000. 			
CCI: Bearish CCI Overbought And Reversing	Short	 CCI(26) above 100 and CCI(26) 1 day ago increasing for the last 3 days. CCI(26) below CCI(26) 1 day ago 			
Donchian Channels: High Above Upper Donchian Channels	Long	High crossed above the upper Donchian Channel(14,4)			
RSI: Short Term RSI 50 Bullish Crossover	Long	 RSI(20) crossed above 50 within the last 1 day and RSI(20) 1 day ago below 50 for the last 5 days. Volume above average volume(125). Average volume(5) is above 100,000. 			
Volume: Volume Spike	Long	 Volume is more than 500% above average volume(10). Volume above 200000. Close price above 0.10 			

SWIFT HAULAGE BERHAD (5303.MY) MĨ

Williams %R: Bearish

Williams %R

Change:	-0.020		Volume: 41,511				
Change	(%): -3.	88	Range: 0.490 - 0.515				
lts based	on historio	cal data	up to 03 Nov 2022				
I	Signal		Explanation				
ish Long kout and	Long	band(33 2. Volur	e price above upper bollinger 3,1). ne above average volume(50). nge volume(50) is above 300,000.				
Bollinger Band: Bullish Short Term Volatility Breakout and Trending			 Close price above upper bollinger band(33,1). Volume above average volume(10). Average volume(10) is above 300,000. 				
Bollinger Band: High Above Upper Bollinger Band			above upper bollinger band(20,2). Ige volume(5) is above 100,000.				
CCI: Bearish CCI Overbought And Reversing			 26) above 100 and CCI(26) 1 day ago ing for the last 3 days. 26) below CCI(26) 1 day ago 				
nal	Long	-DI(14)	DI(14) crossed below +DI(14)				
Donchian Channels: High Above Upper Donchian Channels			ossed above the upper Donchian I(14,4)				
50	Long	day and last 5 d 2. Volur	0) crossed above 50 within the last 1 RSI(20) 1 day ago below 50 for the ays. ne above average volume(125). Ige volume(5) is above 100,000.				
	Change Its based ish Long kout and ish Short kout and n Above d erbought nal : High ian	Change (%): -3.8 Its based on historia Signal ish Long Long ish Short Long ish Short Long ish Short Long n Above Neutral d Short in Above Neutral crbought Short inal Long : High Long	ish Long kout andLong Long1. Close band(3: 2. Volur 3. Averaish Short kout andLong1. Close band(3: 2. Volur 3. Averaish Short kout andLong1. Close band(3: 2. Volur 3. Averan Above dNeutral1. High 2. Averan Above dNeutral1. High 2. AveraerboughtShort1. CCl(2 increasi 2. CCl(2nalLong-Dl(14) Channe50Long1. RSl(2 day and last 5 day				

Short

1. Williams %R(26) between 0 and -20.

2. Average volume(5) is above 100,000.

GROWING OPPORTUNITIES IN M-REITS

The Malaysian Real Estate Investment Trust (M-REIT) market has seen a growth of more than 20 fold since its inception in 2005 with just three listed REITs. Today, with 19 listed REITS, it boasts a market capitalisation of RM38 billion.

D ato' Philip Ho, Chairman, Malaysian REIT Managers Association (MRMA) when officiating the 3rd Annual Malaysian REIT Forum, organised by MRMA entitled 'M-REITs and the Road Ahead,' advocated the potential of M-REITs as an independent investment scheme and a reliable investment option for retail investors and foreign institutions.



He pointed out that the industry saw a landmark development with the launch of Bursa Malaysia's REIT index in 2017, which helped spur growth through increased visibility of M-REITs in the capital market.

According to Ho, MRMA is currently in discussions with authorities to allow the industry to liberalise the 10% withholding tax on REIT income distribution to all local individual unit holders.

"It's not an easy exercise, and we still have a long journey ahead before we can see any results, but the association is prepared to be persistent on this matter," he stressed.

Ho, who is also the Chief Executive Officer of Pavilion REIT Management Sdn Bhd, said MRMA is steadfast in championing issues that will help elevate the competitiveness of M-REITs within the region.



FRIDAY NOV 04, 2022 **Invest** 23

Following the recent unit price adjustments in reaction to the increasing interest rates and world events, Ho pointed out the scenario presented an opportunity for investors looking to diversify their portfolio at the current level as the REIT distribution used are attractive.

He added that the climate change challenges faced both globally and locally, as well as the pandemic have increased awareness regarding sustainability actions, which were highlighted in the forum's panel discussion. MRMA's forum brings together more than 30 speakers and panellists across a spectrum of business and professions to tackle the current issues faced by the M-REIT industry locally and internationally.

THE GROWTH AND POTENTIAL OF REITS IN MALAYSIA



Azhar Mohd. Zabidi, Director, Organisation & Listings, Bursa Malaysia Berhad

Since the Real Estate **Investment Trust (REIT)** first penetrated the domestic market as an asset class option for investors, its growth has been phenomenal paving the way for companies to truly unlock the value of their real estate, while offering the ordinary people an opportunity to own a piece of prime real estate like Pavilion, Sunway Pyramid and KLCC.

FRIDAY NOV 04, 2022 Invest | 25

A alaysian REITs (M-REITs) cover a very diverse portfolio of real estate - logistic centres, warehouses, healthcare, hospitality and education among many others. In addition to portfolio diversity, M-REITs also bring geographical diversity and focus, providing investors ample choice in terms of what kind of REITs they are most familiar with and where to invest their money.

As investor sophistication rises, greater exploration of REIT potential is required. A key untapped potential is the many government buildings and public properties in Putrajaya generating steady income that would attract investor interest.

Azhar Mohd. Zabidi, Director, Organisation & Listings, Bursa Malaysia Berhad cited the example of US where state department buildings including libraries and public properties have been placed in REITs and floated to investors.

"In terms of what can be done to retain, sustain and to continue to grow this asset class in the years to come, this is something that I am sure is



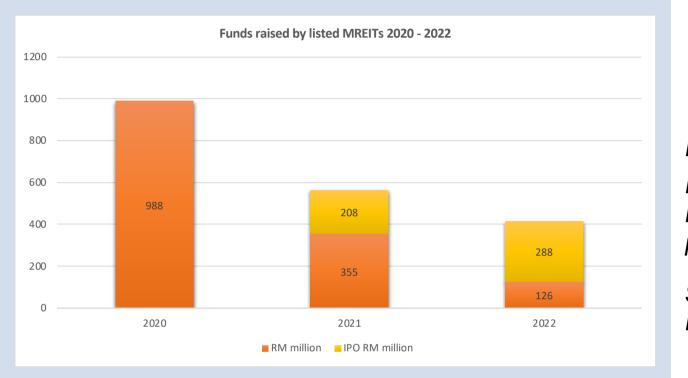
workable," he said, referring to the possibility of forming REITs of government buildings in Putrajaya.

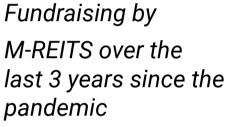
During his sharing session at the 3rd Annual Malaysian REIT Forum on Bursa Malaysia's role in promoting the M-REIT industry, Azhar revealed that the persistent interest in REITs is evident as the market continues to witness REITs come to list for instance IGB Commercial REIT last year and AME REIT more recently.

FRIDAY NOV 04, 2022 **Inveșt** | 26

"I continuously meet with potential REIT candidates wanting to learn what Bursa Malaysia has to offer in this space," he disclosed.

Azhar noted that in 2020, listed REITs in aggregate raised close to RM1 billion from the secondary market in placements and follow on offerings. In 2021, just the initial public offering (IPO) of IGB Commercial REIT raised RM208 million from the primary market while RM355 million was raised by the other listed REITs, via the secondary market.





Source: Bursa Malaysia

"Year-to-date, recently listed AME REIT alone raised RM288 million from its IPO, while the other REITs on the bourse brought in RM126 million from the secondary markets. The year is not over though," Azhar reminded.

Azhar also called upon REITs to adapt sustainability measures to improve bottomline, while adhering to environmental requirements. He pointed out that despite the encouraging pipeline of REIT IPO candidates, investors' needs and wants are pertinent.

"It is not just the distributable income or yield but the expectation that they are able to realise capital appreciation from time to time," he stressed.

He pointed out that over the past 18 years, despite the headwinds and changes in the market conditions, the level of support and demand demonstrated by both the retail and institutional investor community for this asset class remains strong.

BANK NEGARA HIKES OPR BY 25BPS TO 2.75%

he Monetary Policy Committee (MPC) of Bank Negara Malaysia decided to increase the Overnight Policy Rate (OPR) by 25 basis points to 2.75 percent. The ceiling and floor rates of the corridor of the OPR are correspondingly increased to 3.00 percent and 2.50 percent, respectively. For the Malaysian economy, latest indicators show that economic activity strengthened further in the third quarter, driven primarily by robust domestic demand. Going forward, despite the challenging global environment, domestic demand will remain the key driver of growth.

Household spending will continue to be underpinned by improvements in labour market conditions and income prospects. Tourist arrivals have increased following the reopening of international borders and will further lift tourism-related sectors. Investment activity and prospects will be supported by the realisation of multi-year projects. Nevertheless, external demand is expected to moderate following softening global

growth. Despite bouts of heightened volatility in the global financial and foreign exchange markets, these developments are not expected to derail Malaysia's growth. Domestic liquidity remains sufficient, with continued orderly functioning of the financial and foreign exchange markets. Financial institutions also continue to operate with strong capital and liquidity buffers. These will ensure financial intermediation remains supportive of the economy. Downside risks to the domestic economy continue to stem from a weaker-than-expected global growth, higher risk aversion in global financial markets amid more aggressive monetary policy tightening in major economies, further escalation of geopolitical conflicts, and worsening supply chain disruptions.

FRIDAY NOV 04, 2022 **Invest** | 28

In line with earlier assessments, headline inflation is likely to have peaked in 3Q 2022 and is expected to moderate thereafter, albeit remaining elevated. Underlying inflation, as measured by core inflation, is projected to average closer to the upper end of the 2.0% - 3.0% forecast range in 2022, having averaged 2.7% year-to-date, given some demand-driven price pressures amid the high-cost environment.

Moving into 2023, headline and core inflation are expected to remain elevated amid both demand and cost pressures, as well as any changes to domestic policy measures. The extent of upward pressures to inflation will remain partly contained by existing price controls, subsidies, and the remaining spare capacity in the economy. The balance of risk to the inflation outlook in 2023 is tilted to the upside and continues to be subject to domestic policy measures on subsidies, as well as global commodity price developments arising mainly from the ongoing military conflict in Ukraine and prolonged supply-related disruptions.

Against the backdrop of continued positive growth prospects for the Malaysian economy, the MPC decided to further adjust the degree of monetary accommodation. The adjustment would also pre-emptively manage the risk of excessive demand on price pressures consistent with the recalibration of monetary policy settings that balances the risks to domestic inflation and sustainable growth. At the current OPR level, the stance of monetary policy remains accommodative and

supportive of economic growth. The MPC is not on any pre-set course, which means that monetary policy decisions will continue to depend on evolving conditions and their implications on the overall outlook to domestic inflation and growth. Any adjustments to the monetary policy settings going forward would continue to be done in a measured and gradual manner, ensuring that monetary policy remains accommodative to support sustainable economic growth in an environment of price stability.

FRIDAY NOV 04, 2022 **Inveșt** | 29

The MPC also noted that the global economy continues to be weighed down by rising cost pressures, tighter global financial conditions, and strict containment measures in China. These factors more than offset the support from positive labour market conditions, and the full reopening of most economies and international borders. Inflationary pressures were more persistent than expected due to strong demand, tight labour markets, and elevated commodity prices, despite improvements in global supply chain conditions.

Consequently, many central banks are expected to continue raising interest rates to manage inflationary pressures. In particular, continued aggressive adjustments in US interest rates and expectations of a higher terminal rate in the US, have contributed to a persistently strong US dollar environment. This has resulted in higher volatility in financial markets, affecting other major and emerging market currencies, including the ringgit. Going forward, the global growth outlook will continue to face headwinds from tighter financial conditions amid elevated inflation in major economies and the domestic challenges in China. The growth outlook remains subject to downside risks, including escalation of geopolitical tensions, worsening of domestic headwinds in China and potential energy rationing in Europe.

The meeting also approved the schedule of MPC meetings for 2023. In accordance with the Central Bank of Malaysia Act 2009, the MPC will convene six times during the year. The Monetary Policy Statement will be released at 3 p.m. on the final day of each MPC meeting.



Schedule of Monetary Policy Committee Meetings for 2023

MPC Meeting No	Dates
1st	18 and 19 January 2023 (Wednesday and Thursday)
2nd	8 and 9 March 2023 (Wednesday and Thursday)
3rd	2 and 3 May 2023 (Tuesday and Wednesday)
4th	5 and 6 July 2023 (Wednesday and Thursday)
5th	6 and 7 September 2023 (Wednesday and Thursday)
6th	1 and 2 November 2023 (Wednesday and Thursday)

MALAYSIAN ECONOMY HOLDING UP BUT HEADWINDS PERSIST: TAN SRI AZMAN HASHIM

Chief executives, industry experts and business leaders discussed major trends impacting the Malaysian economy as well as issues of common concern such as inflation and labour shortages at the 2022 Perdana Leadership Foundation CEO forum.

According to Perdana Leadership Foundation board of trustee chairman Tan Sri Azman Hashim, Malaysia's economic fundamentals have held up throughout the Covid-19 pandemic thanks to central bank oversight, public sector assistance and efforts of the private sector, but headwinds from external and internal sources continue to plague the country. It is thus timely to have this forum where business leaders and industry experts are gathered to discuss economic trends, and the environment, as well as identify sectors that are growing in importance such as technology and logistics. The business community plays a huge role in strengthening, fortifying, and reviving the Malaysian economy, and this forum is a platform to surface the concerns of business leaders to policymakers.

The Russia-Ukraine war is ongoing with no end in sight, so the food and fuel shortages experienced in Europe will continue for the foreseeable time. This means inflation – which is already at unprecedented levels in many countries - will not abate, and the cost-of-living crisis will continue for many people around the world. China is still pursuing its zero-Covid policy and parts of the country may be subjected to lockdowns. For many companies, including Malaysian ones, this signals potential manufacturing and supply disruptions.

Malaysia is also dealing with the effects of climate change, with floods, typhoons, hurricanes and droughts becoming more unpredictable and severe globally. It is not surprising that the World Bank and the International Monetary Fund are forecasting weak global economic growth of less than 3% in 2023, with the ominous note that the worst is yet to come, and for many people it will feel like a recession. While Malaysia's growth is forecast to be better than the world average, at 4.5%, it will be lower than in pre-pandemic years, mostly due to lower demand for our exports.

FRIDAY NOV 04, 2022 **Invest** | 31

BURSA MALAYSIA ANNOUNCES RM177.6 MILLION PROFIT AFTER TAX AND ZAKAT FOR THE NINE MONTHS ENDED 30 SEPTEMBER 2022

Bursa Malaysia Berhad recorded a Profit After Tax and Zakat of RM177.6 million for the nine-month financial period ended 30 September 2022, a 38.8% decrease from RM290.3 million reported in the previous corresponding period ended 30 September 2021. The decrease in PAT is due to lower operating revenue by 24.6% to RM445.2 million from RM590.0 million in 9M2021, primarily caused by a decline in securities trading revenue. Meanwhile, total operating expenses saw a 0.7% marginal increase to RM214.7 million in 9M2022, compared to RM213.2 million in 9M2021.

According to Chief Executive Officer of Bursa Malaysia Datuk Muhamad Umar Swift, global volatility and the higher interest rate environment continue to challenge our securities market business but improvements in the performance of the derivatives market as well as market data businesses have helped contribute to our profit numbers during this financial period. The Exchange will continue to ensure that it innovates and remains agile to generate increased volumes thus contributing to higher revenue streams in all segments of the business in this investment climate.

For the period under review, the Securities Market registered a trading revenue of RM203.0 million, a decrease by 43.6% compared to RM359.9 million in 9M2021. This is due to lower Average Daily Trading

FRIDAY NOV 04, 2022 **Invest** | 32

Value for Securities Market's On-Market Trades and Direct Business Trades in 9M2022 of RM2.2 billion against RM4.0 billion in 9M2021. Trading velocity in 9M2022 was lower by 24 percentage points to 30% compared to 54% in 9M2021. On new listings, funds raised through Initial Public Offerings in 9M2022 totalled RM2.8 billion, higher than the RM2.3 billion raised in 9M2021.

Total derivatives trading revenue increased by 11.5% to RM73.4 million in 9M2022 from RM65.8 million in 9M2021, contributed by higher collateral management income as well as higher number of Crude Palm Oil Futures and FTSE Bursa Malaysia KLCI Futures. Average Daily Contacts in 9M2022 rose 2.2% with 78,540 contracts, compared to 76,836 contracts in 9M2021.

As for the Islamic Markets, higher trading activity in Bursa Suq Al-Sila' resulted in an increase of trading revenue by 17.3% to RM11.8 million in 9M2022, from RM10.1 million in 9M2021. Meanwhile, the market data business closed 9M2022 with a total revenue of RM45.8 million, a 15.9% increase compared to RM39.5 million in 9M2021, driven by higher number of subscribers.

Based on Bank Negara Malaysia's report that the Malaysian economy grew by 8.9% in 2Q2022, factors such as improving labour conditions, reopening of international borders, recovery in tourism-related sectors, and increase in investment activities will continue to support this growth trajectory. Trading volume is facing strong global headwinds, but the Exchange continues to actively engage with existing and potential market participants to highlight the market's value and appeal. To enhance the attractiveness of existing listed companies, the Exchange has launched initiatives such as the Public Listed Companies Transformation Programme, the Bursa Research Incentive Scheme, Investor Relations & Public Relations Incentive Programme and the Bursa Digital Research. To entice domestic and foreign derivatives participants, other initiatives include further extension of the after-hours (T+1) derivatives night trading session.

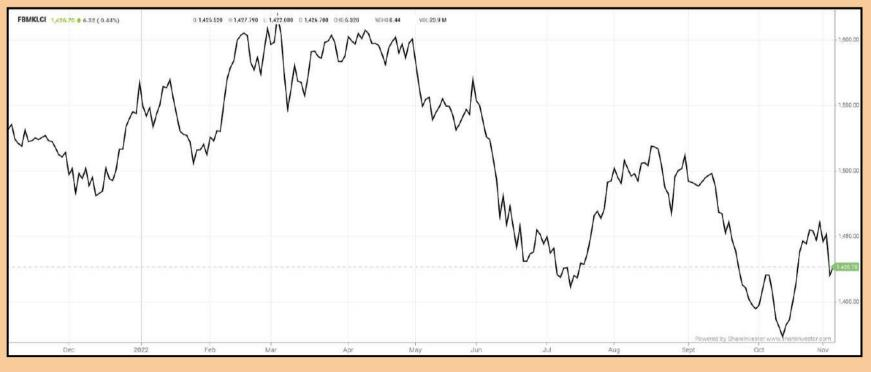
Ensuring a robust Islamic Capital Market remains one of the Exchange's main agendas, which is in line with its Sustainable and Responsible Investment and Environmental Social Governance agenda. The

Exchange continues to develop new Shariah-compliant products, such as the upcoming Shariah-compliant Voluntary Carbon Market and the Bursa Gold Dinar. The financial results for the period ending 9M2022 are available on Bursa Malaysia's website at <u>www.bursamalaysia.com</u>.

Note From Publisher: In this issue of Inve\$t, we are happy to introduce for *life*, a regular lifestyle section that will present to you opportunities to enjoy the good life. And by good life we mean products, services, places and people who give priority to the environment and sustainability. Also from this issue onwards we bring to you a regular column called **INDULGE** in which we selectively showcase new products or services launched in the marketplace as a means for you to consider buying just to pamper yourself. Afterall, when you have generated profits from your investments, it's a good time to treat yourself for your success. Enjoy. Oh and do share this issue of Inve\$t with your loved ones.

EYE ON THE MARKETS

This week, on Friday (4Nov), the Ringgit opened at 4.7445 against the USD from 4.7285 on Monday (31Oct). Meanwhile, the Ringgit was 3.3378 to the Sing Dollar on Friday (4Nov). On Monday (31Oct), the FBM KLCI opened at 1450.94. As at Friday (4Nov) 10:00am, the FBM KLCI is down 24.22 points for the week at 1426.72. Over in US, the overnight Dow Jones Industrial Average closed down 46.51 points (-0.46%) to 32,001.25 whilst the NASDAQ shed 181.86 points (-1.73%) to 10,342.94.



KLCI 1 Year Chart

REGIONAL MARKETS



Over 5 trading days

|--|

Price > Stock Prices
 Select Market: NASDAQ / NYSE / IDX / SET / HKEX / SGX (One bourse at a time)
 select Stocks Tab

ShareInvestor WebPro (www.shareinvestor.com/my)

 select Ranking Top Gainers or Top Losers (Over 5 Trading Days)
 Mouse over Column Layout > select Edit Customs > select Name ast Done Price > select 5 Days

Change >	select 5	2 Weeks High >	 select 52 Week 	s Low > Mou	se Over Column	Lavout >	select Custom	
entange -	00.0000	- ricence ringin		2011 11100		Layour	001001 00010111	

NASDAQ (USD)										
	Top Gainers					Top Losers				
Name	Last Done	Change Over 5 Days	52 Weeks High	52 Weeks Low	Name	Last Done	Change Over 5 Days	52 Weeks High	52 Weeks Low	
ABIOMED INC	373.630	+115.570	381.990	219.845	INTUIT INC	364.990	-57.010	716.860	339.360	
HUADI INTERNATIONAL GRP CO LTD	105.720	+81.780	68.000	8.950	AMERCO	531.250	-53.000	769.900	447.920	
UNITED THERAPEUTICS CORP	265.420	+39.610	245.480	158.380	ASML HOLDING NV EUR0.09 NY REGISTRY	439.920	-49.260	881.120	363.150	
MERCADOLIBRE INC	870.880	+34.060	1,711.020	600.685	SHS 2012					
EQUINIX INC	585.350	+30.420	853.420	494.890	ZEBRA TECHNOLOGIES	227.320	-47.970	615.000	237.280	
					BOOKING HOLDINGS INC (BKNG.NQ)	1,825.730	-45.990	2,715.660	1,616.850	

				NYSI	E (USD)						
	Top Gain	ners				Top Losers					
Name	Last Done	Change Over 5 Days	52 Weeks High	52 Weeks Low	Name	Last Done	Change Over 5 Days	52 Weeks High	52 Weeks Low		
TEXAS PACIFIC LAND CORPORATION	2,395.240	+166.230	2,373.230	946.290	BERKSHIRE HATHAWAY INC	428,800.000	-23,100.000	544,389.260	393,012.250		
GRAINGER W W INC	594.400	+56.730	601.975	440.480	ROGERS CORP	108.890	-127.740	274.510	124.500		
MARKEL CORP	1,220.740	+55.090	1,519.245	1,064.090	CHIPOTLE MEXICAN GRILL	1,391.870	-113.130	1,895.990	1,196.280		
KINSALE CAPITAL GROUP INC	319.200	+47.190	325.270	180.050	NVR INC	4,063.630	-95.890	5,982.445	3,576.010		
WATSCO INC	284.970	+46.720	314.000	232.590	CABLE ONE INC	802.350	-73.650	1,869.420	730.440		

	IDX (Rupiah)										
	Top Gain	ers				Top Losers					
Name	Last Done	Change Over 5 Days	52 Weeks High	52 Weeks Low	Name	Last Done	Change Over 5 Days	52 Weeks High	52 Weeks Low		
BAYAN RESOURCES TBK	72,900.000	+2125.000	85,000.000	25,025.000	GUDANG GARAM TBK	23,275.000	-2,200.000	34,350.000	22,075.000		
INDOCEMENT TUNGGAL PRAKARSA	10,100.000	+900.000	12,950.000	8,975.000	UNITED TRACTORS	31,000.000	-1,750.000	36,200.000	21,250.000		
SONA TOPAS TOURISM	4,490.000	+860.000	6,075.000	3,250.000	INDORAMA SYNTHETICS	5,900.000	-1,350.000	13,625.000	3,990.000		
MAHA PROPERTI INDONESIA TBK	1,755.000	+855.000	1,755.000	595.000	INDO TAMBANGRAYA MEGAH TBK	43,600.000	-1,200.000	45,650.000	19,025.000		
SINAR MAS AGRO RESOURCES TECH- NOLOGY	5,375.000	+785.000	5,500.000	4,040.000	MITRABARA ADIPERDANA TBK	7,600.000	-1,125.000	11,050.000	3,490.000		

SET (Thai Baht)									
	Top Gainers					Top Losers			
Name	Last Done	Change Over 5 Days	52 Weeks High	52 Weeks Low	Name	Last Done	Change Over 5 Days	52 Weeks High	52 Weeks Low
OHTL	498.000	+72.000	610.000	316.000	FORTH	46.500	-6.500	64.000	18.300
INSURE	309.000	+71.000	700.000	22.000	JTS	46.500	-5.250	594.000	44.000
DELTA	620.000	+62.000	708.000	287.000	KWC	248.000	-5.000	320.000	233.000
SCC	337.000	+14.000	402.000	307.000	AEONTS	161.000	-4.000	209.000	152.000
STANLY	185.000	+13.000	198.500	164.500	ВН	224.000	-4.000	238.000	132.500

				HKE	X (HKD)				
	Top Gainers					Top Losers			
Name	Last Done	Change Over 5 Days	52 Weeks High	52 Weeks Low	Name	Last Done	Change Over 5 Days	52 Weeks High	52 Weeks Low
YUM CHINA HOLDINGS INC	373.200	+44.200	452.600	281.000	ORIENT OVERSEAS INT	114.200	-10.900	284.800	112.000
CANSINO BIOLOGICS INC	92.000	+23.400	208.000	40.050	NOAH HOLDINGS PRIVATE WEALTH AND	204.200	-9.200	307.800	212.800
TRIP COM GROUP LTD	199.300	+13.100	249.200	123.300	AS				
BEIGENE LTD	110.800	+11.600	239.600	73.800	ENN ENERGY HOLDINGS LTD	81.750	-8.750	159.000	75.000
MEITUAN	141.500	+9.700	297.600	103.500	NIO INC	73.400	-7.750	199.200	71.950
						29.550	-7.200	47.450	27.200

				SG	X (S	GD)					
·	Top Gainers					Top Losers					
Name	Last Done	Change Over 5 Days	52 Weeks High	52 Weeks Low		Name	Last Done	Change Over 5 Days	52 Weeks High	52 Weeks Low	
JMH USD	48.400	+2.680	62.100	42.600		NIO INC. USD OV	9.600	-0.680	25.350	9.300	
UOB	28.020	+2.000	33.330	25.470		UOI	6.330	-0.260	7.170	6.290	
DBS	34.200	+1.390	37.490	29.450		CORTINA	3.750	-0.250	4.827	3.413	
JARDINE C&C	30.950	+0.800	36.850	20.120		PLATOCAPITAL	0.805	-0.140	1.400	0.690	
KEPPEL CORP	7.030	+0.380	7.540	5.040		FRASERS CPT TR	1.960	-0.120	2.500	1.930	

Disclaimer: The information on this page is provided as a service to readers. It does not constitute financial advice and/or any investment recommendations. Past performance is not indicative of future results. We assume no liability for damages resulting from or arising out of the use of such information. It would be best if you did your own research to make your personal investment decisions wisely or consult a licenced investment advisor.

MULPHA INTERNATIONAL TAKEOVER OFFER: ACCEPT OR DO NOTHING?



Devanesan Evanson

Chief Executive Officer, Minority Shareholders Watch Group ast month, Mulpha International Bhd announced that it had received an unconditional voluntary takeover offer from several joint offerors (the controlling shareholder, the Lee family) to acquire all the remaining shares not already held by them for RM2.30 per share in cash. The joint offerors are Lee Ming Tee, Lee Seng Hui, Lee Seng Huang, Klang Enterprise Sdn Bhd, Sagittarius Management Sdn Bhd, Mount Glory Investments Limited, Magic Unicorn Limited, Mountbatten Corporation and Nautical Investments Limited. They collectively own 155.65 million shares in Mulpha, representing 50.02% of the total issued shares of 311.18 million.

FROM THE OBSERVER

The offer, which is not conditional upon any minimum level of acceptance, is scheduled to close on 4 November (Closing Date), unless extended by the joint offerors. Mulpha mainly invests in real estate, hospitality and education sectors, with investments in Malaysia, Australia, the UK and New Zealand.

FRIDAY NOV 04, 2022 Invest | 36

QUESTIONS TO PONDER

When it comes to a takeover offer, minority shareholders must ask a few pertinent questions before deciding whether to accept the offer. Some of these questions are:

- What is the rationale for the offer?
- Is the offer price fair and reasonable?
- What are the options available and their implications to minority shareholders?
- Do the joint offerors intend to maintain the company's listing status?

According to the <u>Offer Document</u> dated 14 October, the rationale for the offer is to consolidate the joint offerors' shareholding in Mulpha. This will allow them to benefit from any future share price appreciation from the additional shares acquired, as they believe in the company's long-term value. At the same time, the offer allows shareholders to realise their investment in cash in the thinly traded stock.

While the offer price of RM2.30 per share is at a 9.5% premium to its last transacted price of RM2.10 on 22 September (prior to the date of takeover notice), it is nevertheless at a massive 79% discount to the Company's audited net assets value (NAV) of RM11.07 per share as at 31 Dec 2021. Moreover, some of its top 10 properties have not been revalued for years. Mulpha's major assets are mainly in Australia, besides Leisure Farm in Iskandar Malaysia. There is no doubt that the offer price for Mulpha is at a significant discount to its NAV. However, minority shareholders should bear in mind that most, if not all, property companies trade at a discount to their NAV. This is because it takes time – sometimes more than a decade – to realise the value of their properties.

OPTIONS FOR MINORITY SHAREHOLDERS

Minority shareholders can choose not to accept this offer if they think the offer price of RM2.30 per share is not fair and/or not reasonable. And if they do not want to accept the offer, they do not have to do anything. The offer is just an opportunity for shareholders who want to exit and realise their investment immediately. Considering the low trading liquidity of Mulpha shares, the offer provides an opportunity for its shareholders – especially those with sizeable blocks of shares – to realise their investment at a slight premium of 9.52% to its last transacted price of RM2.10 on 22 September, or at a premium ranging from 5.02% to 10.05% over the 5-day, 1-month, 3month and 6-month volume weighted average market price (VWAMP) of Mulpha shares for the respective period up to 22 September.

Regardless of the acceptance level, the joint offerors intend to maintain the listing status of Mulpha. Therefore, minority shareholders will still be able to realise their investments in the company's shares on the open market after the Closing Date. Of course, what the share price will be is uncertain. For shareholders who decide to hold on to the shares, their future returns will largely depend on overall market sentiment, the financial performance of the underlying business, future cashflows and dividends, and a whole host of other related factors.

As Warren Buffett said, "In the end, what counts in investing is what you pay for a business – through the purchase of a small piece of it in the stock market – and what that business earns in the succeeding decade or two."

NOT FAIR AND NOT REASONABLE

Meanwhile, the independent adviser for the takeover offer, MainStreet Advisers Sdn Bhd (Mainstreet), has recommended that shareholders reject the takeover offer as it is "not fair and not reasonable". Mainstreet said the offer price is not fair as it is a significant discount of 86.64% to the estimated fair value of RM17.22 per Mulpha share (computed based on revalued net asset value (RNAV) method).

It is not reasonable because the joint offerors intend to maintain the listing status of Mulpha on the Main Market of Bursa Malaysia. As such, shareholders can still trade Mulpha shares even after the Closing Date. The joint offerors also do not intend to invoke the provisions of subsection 222(1) of the Capital Markets and Services Act 2007 (CMSA) to compulsory acquire any remaining offer shares for which valid acceptances have not been received before the Closing Date even if the conditions stipulated in subsection 222(1) of the CMSA are fulfilled. As such, the independent professional advisors, Mainstreet recommends that shareholders reject the offer.

This article appeared in the The Observer, a weekly newsletter published by The Minority Shareholders Watch Group (MSWG) and reproduced here with their permission. Do follow MSWG's Twitter account at @MSWGMalaysia and share your thought on their tweets from time to time.



(i)) Tutorial

Prices

Stock Market Data At Your Fingertips

Powerful browser-based market analytics platform. Access from anywhere









hen we are young, saving for retirement might not seem urgent. It feels like something that we can focus on later, especially since there are other more pressing and immediate financial commitments. However, we want to emphasise the hard truth: Retirement Is No Joke!

WHY SHOULD YOU SAVE FOR RETIREMENT?

We Malaysians are expected to live until we reach 75 years old. However, we retire at 60 years old. That means, we can expect to live at least 15 more years without receiving regular salaries.

Some of us may be fortunate enough to receive monthly pensions or be able to rely on our EPF savings. Nonetheless, research has shown that merely having pensions or EPF savings may not be enough.

INVESTOR EDUCATION

Some of us may have children who are working and earning salaries. Although they can provide for us, do we really want to burden them, especially if they have children of their own to care for?

FRIDAY NOV 04, 2022 **Invest** 40

GROWING YOUR RETIREMENT SAVINGS

We don't just want to save our money. We want it to grow. The way to do that is by investing our savings. A viable option is to invest in Unit Trust Schemes (UTS) or Private Retirement Schemes (PRS).

Investing in UTS and PRS is one of the simplest forms of investing. It doesn't require large amounts of money, time, or expertise.

All you need to do is approach a UTS/PRS Consultant or Distributor. They will assist you to invest your savings into a UTS/PRS fund that is suitable for you. That fund's investment will then be managed by a licensed professional fund manager.

SAVING FOR RETIREMENT

A Long-Term Activity

Remember that life is a marathon, not a sprint. If your retirement is still some time away, it will give you a lot more time to prepare for it. This means that your retirement fund can grow substantially simply



by you putting aside some money consistently and invest them over a long period of time.

INVESTOR EDUCATION

To maximise your savings, the key is to start early. Just like in a marathon, every now and then, you should keep track of your progress and 'refresh' yourself. As your salary increases, revisit your periodic contributions, and adjust accordingly.

After retirement, most of us will not have a fixed salary anymore. However, expenses remain. As such, your target savings should be one which can sustain your desired future lifestyle.

How much should you save?

You can refer to a retirement calculator. All you have to do is key in the requested details. Then, the retirement calculator will calculate for you the amount of savings you will need as well as the projected savings you will have based on your current savings amount.

From there, you can calculate the shortfall and determine how much you should be saving on a regular basis.

CONSISTENCY IS KEY

Remember to pay yourself first! Most of the time, once people receive their salary, they will save whatever remains after paying their bills, taxes, loans, groceries, and other expenses. However, this practice can lead to inconsistent savings. It is best that you allocate a fixed amount for your retirement savings first, before spending on your other commitments.

Likewise, do NOT take 'savings holidays' or defer your savings contributions. You must be consistent!

It would be ideal if you can consider signing up for a regular savings plan when investing in a



INVESTOR EDUCATION

UTS/PRS. This plan will, on a regular basis, automatically deduct money from your bank account and channel them towards investing in UTS/ PRS. Hence, you can ensure that you will be consistent in your savings.

NAME A NOMINEE

Essentially, a nominee is the person who will inherit your savings/ investments in the event something happens to you. Hence, it is essential that you elect a nominee.



Even if you don't name a nominee, your nextof-kin can still receive your monies. However, the process is a lot more difficult and expensive because he/she will need to prove his/her entitlement. By naming a nominee, the process is a lot easier and more cost effective.

FRIDAY NOV 04, 2022 **Invest** | 42

If you have not yet named a nominee, you can contact your authorised UTS/PRS Consultant and he/she will help you with the process.

THE FINAL WORD

Retirement is no joke! We want to enjoy our retirement comfortably and without any financial worries. As such, we must start saving for retirement early and doing so in a safe and disciplined way.

INSIDER ACTIVITY

ON: Insider Activity shows the trades made by substantial shareholders or directors of the company. Purchases by the directors and company share buyback may indicate the share price is undervalued and brings confidence to the price trend of the share price.



ShareInvestor WebPro > Fundamental > Insider Trades > click Search tab > Select Bursa > click Stock name > scroll up and leave at <Select Counter> Type Date Range for Announcement Date > click Search

Invest |43

Notice Period is 23 Octob	oer – 29 Octo	ober 2022				Noti
Effective Change Date	Stock	Buyer/ Seller Name [Classification]	Bought / (Sold) ['000]	No. of S After T ['00	Effe	
	Name		Total	Total	% Held	
20 Oct 2022 - 21 Oct 2022	3A	MR TEO KWEE HOCK [SSH]	-113	40,643	8.311	25 00
21 Oct 2022 - 21 Oct 2022	ABMB	EMPLOYEES PROVIDENT FUND BOARD [SSH]	-102	161,797	10.451	26 00
20 Oct 2022 - 20 Oct 2022	ABMB	EMPLOYEES PROVIDENT FUND BOARD [SSH]		161,899	10.458	25 00
19 Oct 2022 - 19 Oct 2022	ABMB	EMPLOYEES PROVIDENT FUND BOARD [SSH]	687	162,106	10.471	
20 Oct 2022 - 20 Oct 2022	AEON	EMPLOYEES PROVIDENT FUND BOARD [SSH]	66	148,917	10.607	25 00
19 Oct 2022 - 19 Oct 2022	AEON	EMPLOYEES PROVIDENT FUND BOARD [SSH]	1,000	148,851	10.602	21 00
25 Oct 2022 - 25 Oct 2022	AIRPORT	EMPLOYEES PROVIDENT FUND BOARD [SSH]	50	260,408	15.695	27 00
25 Oct 2022 - 25 Oct 2022	AMBANK	EMPLOYEES PROVIDENT FUND BOARD [SSH]	-2,194	361,386	10.912	21 00
21 Oct 2022 - 21 Oct 2022	AMBANK	EMPLOYEES PROVIDENT FUND BOARD [SSH]	-2,025	363,580	10.979	21 00
20 Oct 2022 - 20 Oct 2022	AMBANK	EMPLOYEES PROVIDENT FUND BOARD [SSH]	-781	365,604	11.04	20 00
19 Oct 2022 - 19 Oct 2022	AMBANK	EMPLOYEES PROVIDENT FUND BOARD [SSH]	-511	366,386	11.063	20 00
25 Oct 2022 - 26 Oct 2022	ANCOMNY	DATO' SIEW KA WEI [DIR/CEO]	13	196,334	22.284	19 Oc
						21 00
25 Oct 2022 - 26 Oct 2022	ANCOMNY	DATO' SIEW KA WEI [SSH]	13	196,334	22.284	25 00
21 Oct 2022 - 21 Oct 2022	ANCOMNY	MR LEE CHEUN WEI [DIR/CEO]	20	59,950	6.804	25 Oc
21 Oct 2022 - 21 Oct 2022	ANCOMNY	MR LEE CHEUN WEI [SSH]	20	59,950	6.804	21 00
21 Oct 2022 - 21 Oct 2022	ANCOMNY	DATO' SIEW KA WEI [DIR/CEO]	2,000	32,361	23.338	26 Oc
19 Oct 2022 - 21 Oct 2022	ANCOMNY	DATO' SIEW KA WEI [SSH]	13	196,321	22.283	26 00
19 Oct 2022 - 21 Oct 2022	ANCOMNY	DATO' SIEW KA WEI [DIR/CEO]	13	196,321	22.283	21 00
20 Oct 2022 - 20 Oct 2022	AXIATA	AMANAHRAYA TRUSTEES BERHAD-AMANAH SAHAM BUMIPUTERA [SSH]	-15,000	15,000	11.77	21 00
20 Oct 2022 - 20 Oct 2022	AXREIT	EMPLOYEES PROVIDENT FUND BOARD [SSH]	-162	262,244	15.98	26 Oc
19 Oct 2022 - 19 Oct 2022	AXREIT	EMPLOYEES PROVIDENT FUND BOARD [SSH]	-862	262,406	15.99	27 00
25 Oct 2022 - 25 Oct 2022	BAHVEST	MAB VENTURES SDN BHD [SSH]	326	66,526	5.366	26 00
25 Oct 2022 - 25 Oct 2022	BAHVEST	MOHD AMIR BIN MASRY [SSH]	326	66,526	5.366	21 00
26 Oct 2022 - 26 Oct 2022	BAUTO	PRUDENTIAL PLC [SSH]	-729	60,236	5.186	21 00
25 Oct 2022 - 25 Oct 2022	BAUTO	EMPLOYEES PROVIDENT FUND BOARD [SSH]	-1,500	195,986	16.872	21 00
25 Oct 2022 - 25 Oct 2022	BAUTO	DATO' AMER HAMZAH BIN AHMAD [SSH]	50	173,317	14.921	21 00
25 Oct 2022 - 25 Oct 2022	BAUTO	DATO AMER HAWZAH BIN AHIMAD [SSH] DATO' SRI YEOH CHOON SAN [SSH]	50	172,404	14.921	21 00
						18 00
25 Oct 2022 - 25 Oct 2022	BAUTO	DATO' SRI YEOH CHOON SAN [DIR/CEO]	50	172,404	14.842	21 00
25 Oct 2022 - 25 Oct 2022	BAUTO	DATO' LEE KOK CHUAN [DIR/CEO]	50 50	172,399	14.842	
25 Oct 2022 - 25 Oct 2022	BAUTO			172,399	14.842	20 00
25 Oct 2022 - 25 Oct 2022	BAUTO	DYNAMIC MILESTONE SDN BHD [SSH] 5		168,873	14.538	19 00
25 Oct 2022 - 25 Oct 2022	BAUTO	PRUDENTIAL PLC [SSH] -		60,965	5.248	25 00
25 Oct 2022 - 25 Oct 2022	BAUTO	KUMPULAN WANG PERSARAAN (DIPERBADANKAN) [SSH] 3		60,531	5.211	19 Oc
21 Oct 2022 - 21 Oct 2022	BAUTO	PRUDENTIAL PLC [SSH] -		61,094	5.26	25 00
20 Oct 2022 - 20 Oct 2022	BAUTO	EMPLOYEES PROVIDENT FUND BOARD [SSH]	-1,794	197,486	17.001	21 00
20 Oct 2022 - 20 Oct 2022	BAUTO	PRUDENTIAL PLC [SSH]	-513	61,459	5.291	25 Oc
26 Oct 2022 - 26 Oct 2022	BETA	ENCIK MOHD SHAHRIMAN BIN MOHD SIDEK [DIR/CEO]	-160	760	0.169	20 00
26 Oct 2022 - 26 Oct 2022	BETA	MADAM YAP SUAN SEE [DIR/CEO]	-200	400	0.089	19 00
25 Oct 2022 - 25 Oct 2022	BIMB	EMPLOYEES PROVIDENT FUND BOARD [SSH]	364	305,193	14.16	25 00
21 Oct 2022 - 21 Oct 2022	BIMB	EMPLOYEES PROVIDENT FUND BOARD [SSH]	552	304,829	14.143	25 00
20 Oct 2022 - 20 Oct 2022	BIMB	EMPLOYEES PROVIDENT FUND BOARD [SSH]	500	304,277	14.118	27 00
19 Oct 2022 - 19 Oct 2022	BIMB	EMPLOYEES PROVIDENT FUND BOARD [SSH]	500	303,777	14.095	
25 Oct 2022 - 25 Oct 2022	BORNOIL	DATUK JOSEPH LEE YOK MIN @ AMBROSE [DIR/CEO]	4,100	1,547,217	16.427	27 00
21 Oct 2022 - 21 Oct 2022	CAREPLS	MR YEW NIENG CHOON [SSH]	-500	34,095	5.954	27 00
21 Oct 2022 - 21 Oct 2022	CAREPLS	MR YEW NIENG CHOON [DIR/CEO]	-500	34,095	5.954	25 00
21 Oct 2022 - 21 Oct 2022	CAREPLS	MADAM CHAN PEK HARN @ CHAN WAI HAR [SSH]	-500	34,095	5.954	25 00
05 Aug 2022 - 05 Aug 2022	CHGP	DATIN LEE TEOH KEE [SSH]	10	36,746	7.786	20 00
28 Oct 2022 - 28 Oct 2022	CHINHIN	DATUK SERI CHIAU BENG TEIK JP [DIR/CEO]	2,475	953,214	53.872	20 00
28 Oct 2022 - 28 Oct 2022	CHINHIN	DATUK SERI CHIAU BENG TEIK JP [SSH]	2,475	953,214	53.872	25 00
27 Oct 2022 - 27 Oct 2022	CHINHIN	DATUK SERI CHIAU BENG TEIK JP [DIR/CEO]	638	950,738	53.732	25 00
27 Oct 2022 - 27 Oct 2022	CHINHIN	DATUK SERI CHIAU BENG TEIK JP [SSH]	638	950,738	53.732	25 00
26 Oct 2022 - 26 Oct 2022	CHINHIN	DATUK SERI CHIAU BENG TEIK JP [DIR/CEO]	2,000	950,101	53.696	25 Oc
26 Oct 2022 - 26 Oct 2022	CHINHIN	DATUK SERI CHIAU BENG TEIK JP [SSH]	2,000	950,101	53.696	25 Oc
26 Oct 2022 - 26 Oct 2022	CIMB	KUMPULAN WANG PERSARAAN (DIPERBADANKAN) [SSH]	-4,185	691,510	6.6	25 00
21 Oct 2022 - 21 Oct 2022	СІМВ	EMPLOYEES PROVIDENT FUND BOARD [SSH]	-4,876	1,479,568	14.13	25 Oc
25 Oct 2022 - 25 Oct 2022	CIMB	KUMPULAN WANG PERSARAAN (DIPERBADANKAN) [SSH]	-4,870	695,695	6.64	27 00
25 Oct 2022 - 25 Oct 2022 21 Oct 2022 - 21 Oct 2022	СІМВ	KUMPULAN WANG PERSARAAN (DIPERBADANKAN) [SSH]	-2,545	698,240	6.67	19 Oc
						25 00
20 Oct 2022 - 20 Oct 2022	CIMB	EMPLOYEES PROVIDENT FUND BOARD [SSH]	5,993	1,484,444	14.17	25 Oc
19 Oct 2022 - 19 Oct 2022	CIMB	EMPLOYEES PROVIDENT FUND BOARD [SSH]	3,081	1,478,451	14.12	21 00
26 Oct 2022 - 26 Oct 2022	CNOUHUA	MR CHIN KUAN HAOK @ CHEN KOH FOOK [SSH]	81	82,135	12.296	20 00
25 Oct 2022 - 25 Oct 2022	CVIEW	MR LAW KIT TAT [DIR/CEO]	1,710	26,929	26.93	19 Oc
26 Oct 2022 - 26 Oct 2022	CYL	TAN SRI ABU TALIB BIN OTHMAN [DIR/CEO]	-450	12,337	12.337	27 Oc
26 Oct 2022 - 26 Oct 2022	CYL	TAN SRI ABU TALIB BIN OTHMAN [SSH]	-450	12,337	12.337	27 00
25 Oct 2022 - 25 Oct 2022	CYL	TAN SRI ABU TALIB BIN OTHMAN [DIR/CEO]	-100	12,787	12.787	21 00

Notice Period is 23 October – 29 October 2022										
Effective Change Date	Stock Name	Buyer/ Seller Name [Classification]	Bought / (Sold) ['000]	No. of Shares After Trade ['000]						
			Total	Total	% Held					
25 Oct 2022 - 25 Oct 2022	CYL	TAN SRI ABU TALIB BIN OTHMAN [SSH]	-100	12,787	12.787					
26 Oct 2022 - 26 Oct 2022	CYPARK	MR CHUNG CHEE YANG [SSH]	1,150	64,500	10.954					
25 Oct 2022 - 25 Oct 2022	CYPARK	DATUK MEGAT ABDUL MUNIR BIN MEGAT ABDULLAH RAFAIE [DIR/CEO]	50	956	0.162					
25 Oct 2022 - 25 Oct 2022	CYPARK	MR CHUNG CHEE YANG [SSH]	200	63,350	10.759					
21 Oct 2022 - 21 Oct 2022	CYPARK	MR CHUNG CHEE YANG [SSH]	1,150	63,150	10.725					
27 Oct 2022 - 27 Oct 2022 21 Oct 2022 - 21 Oct 2022	DIALOG	KUMPULAN WANG PERSARAAN (DIPERBADANKAN) [SSH]	268 908	522,189 410,431	9.26 43.102					
21 Oct 2022 - 21 Oct 2022	DPHARMA	YAYASAN PELABURAN BUMIPUTRA [SSH]	908	410,431	43.102					
20 Oct 2022 - 20 Oct 2022	DPHARMA	YAYASAN PELABURAN BUMIPUTRA [SSH]	1,367	409,523	43.006					
20 Oct 2022 - 20 Oct 2022	DPHARMA	PERMODALAN NASIONAL BERHAD [SSH]	1,367	409,523	43.006					
19 Oct 2022 - 19 Oct 2022	DPHARMA	EMPLOYEES PROVIDENT FUND BOARD [SSH]	521	93,566	9.826					
21 Oct 2022 - 21 Oct 2022	DSONIC	URUSHARTA JAMAAH SDN. BHD. [SSH]	676	261,361	9.169					
25 Oct 2022 - 25 Oct 2022	DSONIC	ENCIK SAFIAN BIN MOHD YUNUS [DIR/CEO]	-300	432,381	15.166					
25 Oct 2022 - 25 Oct 2022	DSONIC	ENCIK SAFIAN BIN MOHD YUNUS [SSH]	-300	432,381	15.166					
21 Oct 2022 - 21 Oct 2022	DSONIC	MR CHEW BEN BEN [SSH]	-78	196,276	6.884					
26 Oct 2022 - 27 Oct 2022	ECOFIRS	MR TAN YOU TIONG [SSH]	900	168,294	14.393					
26 Oct 2022 - 27 Oct 2022	ECOFIRS	MADAM YEOH SIOK CHOO [SSH]	900	85,294	7.295					
21 Oct 2022 - 21 Oct 2022	ECOFIRS	DATO' TIONG KWING HEE [DIR/CEO]	-300	83,812	7.167					
21 Oct 2022 - 21 Oct 2022 26 Oct 2022 - 26 Oct 2022	ECOFIRS	DATO' TIONG KWING HEE [SSH] MISS ANG CHYE KIAN [DIR/CEO]	-300 -100	83,812 100	7.167 0.029					
27 Oct 2022 - 27 Oct 2022	EKOVEST	TAN SRI DATUK SERI LIM KENG CHENG [DIR/CEO]	185	109,056	4.045					
26 Oct 2022 - 26 Oct 2022	EKOVEST	TAN SRI DATUK SERI LIM KENG CHENG [DIR/GEO]	645	108,872	4.039					
21 Oct 2022 - 21 Oct 2022	ENGTEX	DATIN YAP SENG KUAN [DIR/CEO]	960	127,136	29.246					
21 Oct 2022 - 21 Oct 2022	ENGTEX	DATO' NG HOOK [SSH]	960	127,136	29.245					
21 Oct 2022 - 21 Oct 2022	ENGTEX	DATIN YAP SENG KUAN [SSH]	960	127,136	29.246					
21 Oct 2022 - 21 Oct 2022	ENGTEX	DATO' NG HOOK [DIR/CEO]	960	127,136	29.245					
21 Oct 2022 - 21 Oct 2022	ENGTEX	NKG RESOURCES SDN. BHD. [SSH]	960	23,793	5.473					
18 Oct 2022 - 18 Oct 2022	FAST	ENCIK MOHD FAIZUL BIN NASIR [SSH]	11,800	11,800	8.044					
21 Oct 2022 - 21 Oct 2022	FFB	EMPLOYEES PROVIDENT FUND BOARD [SSH]	-302	115,835	6.235					
20 Oct 2022 - 20 Oct 2022	FFB	EMPLOYEES PROVIDENT FUND BOARD [SSH]	-14	116,137	6.251					
19 Oct 2022 - 19 Oct 2022	FFB	EMPLOYEES PROVIDENT FUND BOARD [SSH]	135	116,150	6.252					
25 Oct 2022 - 26 Oct 2022 19 Oct 2022 - 20 Oct 2022	FLBHD	MR WONG YOKE NYEN [DIR/CEO]	-30	1,015	0.959					
19 Oct 2022 - 20 Oct 2022 25 Oct 2022 - 25 Oct 2022	FLBHD	MR WONG YOKE NYEN [DIR/CEO] EMPLOYEES PROVIDENT FUND BOARD (EPF BOARD) [SSH]	-26 3,000	1,045 380,428	0.987					
21 Oct 2022 - 21 Oct 2022	GAMUDA	EMPLOYEES PROVIDENT FUND BOARD (EPF BOARD) [SSH]	1,349	377,428	14.57					
25 Oct 2022 - 25 Oct 2022	GAMUDA	KUMPULAN WANG PERSARAAN (DIPERBADANKAN) [KWAP]	-2,000	168,062	6.49					
20.0ct 2022 - 20.0ct 2022	GAMUDA	[SSH] EMPLOYEES PROVIDENT FUND BOARD (EPF BOARD) [SSH]	3,000	276.090	14.51					
20 Oct 2022 - 20 Oct 2022 19 Oct 2022 - 19 Oct 2022	GAMUDA	EMPLOYEES PROVIDENT FUND BOARD (EPF BOARD) [SSH]	3,000	376,080 373,080	14.51					
25 Oct 2022 - 25 Oct 2022	GCAP	MR LEE POH HIN [SSH]	1,100	35,314	11.011					
25 Oct 2022 - 25 Oct 2022	GCAP	MR LEE YEE LONG [SSH]	1,100	33,431	10.424					
27 Oct 2022 - 27 Oct 2022	GCB	MR HIA CHENG [SSH]	2,500	61,652	5.414					
27 Oct 2022 - 27 Oct 2022	GCB	MR HIA CHENG [DIR/CEO]	2,500	61,652	5.414					
27 Oct 2022 - 27 Oct 2022	GCB	MR TAY HOE LIAN [DIR/CEO]	2,500	30,800	2.704					
25 Oct 2022 - 25 Oct 2022	GHLSYS	MR LOH WEE HIAN [DIR/CEO]	77	115,426	10.112					
25 Oct 2022 - 25 Oct 2022	GHLSYS	MR LOH WEE HIAN [SSH]	77	115,426	10.112					
20 Oct 2022 - 21 Oct 2022	GHLSYS	MR LOH WEE HIAN [DIR/CEO]	1,600	115,349	10.105					
20 Oct 2022 - 21 Oct 2022	GHLSYS	MR LOH WEE HIAN [SSH]	1,600	115,349	10.105					
25 Oct 2022 - 25 Oct 2022	GPACKET	DATO SRI LIM KOK HAN [SSH]	358,183	358,183	18.334					
25 Oct 2022 - 25 Oct 2022 25 Oct 2022 - 25 Oct 2022	GREENYB	MR THAM FOO KEONG [SSH] MR THAM FOO KEONG [DIR/CEO]	26,668 26,668	326,007 326,007	60.116 60.116					
25 Oct 2022 - 25 Oct 2022	GREENYB	MR THAM FOO REONG [DIR/CEO]	79,310	244,709	45.125					
25 Oct 2022 - 25 Oct 2022	GREENYB	MR THAM FAU SIN [SSH]	79,310	244,709	45.07					
25 Oct 2022 - 25 Oct 2022	GREENYB	MR CHEW KEE FOO [SSH]	30,771	32,591	6.01					
25 Oct 2022 - 25 Oct 2022	GREENYB	MR THAM KIN-ON [SSH]	26,668	27,168	5.01					
27 Oct 2022 - 28 Oct 2022	GTRONIC	MR NG KWENG CHONG [DIR/CEO]	8	39,678	5.92					
19 Oct 2022 - 19 Oct 2022	HEKTAR	HEKTAR BLACK SDN BHD [SSH]	-1,390	142,402	29.217					
25 Oct 2022 - 25 Oct 2022	HEXCARE	REVONGEN CORPORATION SDN BHD [SSH]	176,624	176,624	16.157					
25 Oct 2022 - 25 Oct 2022	HLBANK	EMPLOYEES PROVIDENT FUND BOARD [SSH]	-4	202,511	9.705					
21 Oct 2022 - 21 Oct 2022	HLBANK	EMPLOYEES PROVIDENT FUND BOARD [SSH]	1,000	202,515	9.705					
20 Oct 2022 - 20 Oct 2022	HLBANK	EMPLOYEES PROVIDENT FUND BOARD [SSH]	1,500	201,515	9.658					
19 Oct 2022 - 19 Oct 2022	HLBANK	EMPLOYEES PROVIDENT FUND BOARD [SSH]	1,263	200,015	9.586					
27 Oct 2022 - 28 Oct 2022	HLT	MR WONG KOK WAH [DIR/CEO]	-6,878	17,769	18.578					
27 Oct 2022 - 28 Oct 2022 21 Oct 2022 - 26 Oct 2022	HLT	MADAM CHAN YOKE CHUN [DIR/CEO] MR YAU MING TECK [DIR/CEO]	-6,878 7,091	17,769 7,091	18.578 7.238					
21 001 2022 - 20 001 2022	nu -	MIN TAU MINU TEUN [DIR/GEU]	7,091	7,091	1.238					







PURNELL ASIA TEL.: +65.9817.3378

NO PROPERTY

Contrada.

WWW.PURNELLWATCHES.COM

INSIDER ACTIVITY

FRIDAY NOV 04, 2022 Invest | 44

Notice Ferrou is 25 Octob	oer – 29 Octo	ober 2022				Notice Period is 23 Octol	ber – 29 Oct	ober 2022			
Effective Change Date Stock Name			Bought / (Sold)	No. of S After 1			Star!		Bought / (Sold)	No. of S After	
		Buyer/ Seller Name [Classification]	['000]	['00	0] %	Effective Change Date	Stock Name	Buyer/ Seller Name [Classification]	['000]	['0	00] %
			Total	Total	Held				Total	Total	Held
21 Oct 2022 - 26 Oct 2022	HLT	MR YAU MING TECK [DIR/CEO]	-9,128	2,200 750	0.299	25 Oct 2022 - 25 Oct 2022	NCT NCT	DATO' SRI YAP NGAN CHOY [SSH]	-15,000	587,259	55.155 55.155
20 Oct 2022 - 20 Oct 2022 21 Oct 2022 - 21 Oct 2022	HTPADU	MISS CHUI MEE CHUEN [DIR/CEO] DATO' SRI MOHD HILMEY BIN MOHD TAIB [DIR/CEO]	750 50	18,034	17.816	25 Oct 2022 - 25 Oct 2022 25 Oct 2022 - 25 Oct 2022	NCT	DATO' SRI YAP NGAN CHOY [DIR/CEO] DATO' YAP FOOK CHOY [SSH]	-15,000	587,259 585,340	54.975
21 Oct 2022 - 21 Oct 2022	HTPADU	DATO' SRI MOHD HILMEY BIN MOHD TAIB [SSH]	50	18,034	17.816	25 Oct 2022 - 25 Oct 2022	NCT	DATO' YAP FOOK CHOY [DIR/CEO]	-15,000	585,340	54.975
21 Oct 2022 - 21 Oct 2022	HTPADU	PADUJADE CORPORATION SDN BHD [SSH]	50	14,167	13.996	25 Oct 2022 - 25 Oct 2022	NCT	YBG YAP CONSOLIDATED SDN. BHD. [SSH]	-15,000	580,553	54.525
25 Oct 2022 - 25 Oct 2022	інн	EMPLOYEES PROVIDENT FUND BOARD [SSH]	2,525	877,056	9.96	25 Oct 2022 - 25 Oct 2022	NESTLE	EMPLOYEES PROVIDENT FUND BOARD [SSH]	-33	20,964	8.94
21 Oct 2022 - 21 Oct 2022	інн	EMPLOYEES PROVIDENT FUND BOARD [SSH]	-4,464	874,531	9.931	21 Oct 2022 - 21 Oct 2022	NESTLE	EMPLOYEES PROVIDENT FUND BOARD [SSH]	9	20,996	8.954
20 Oct 2022 - 20 Oct 2022	ІНН	EMPLOYEES PROVIDENT FUND BOARD [SSH]	3,977	878,995	9.982	20 Oct 2022 - 20 Oct 2022	NESTLE	EMPLOYEES PROVIDENT FUND BOARD [SSH]	-88	20,988	8.95
19 Oct 2022 - 19 Oct 2022	IHH	EMPLOYEES PROVIDENT FUND BOARD [SSH]	6,952 29	875,018	9.937	19 Oct 2022 - 19 Oct 2022	NESTLE	EMPLOYEES PROVIDENT FUND BOARD [SSH]	8	21,076	8.988
21 Oct 2022 - 21 Oct 2022 19 Oct 2022 - 19 Oct 2022	IJM IJM	URUSHARTA JAMAAH SDN BHD [SSH] URUSHARTA JAMAAH SDN BHD [SSH]	41	216,964 216,936	6.165 6.164	25 Oct 2022 - 27 Oct 2022 26 Oct 2022 - 26 Oct 2022	NGGB	DATO' GAN KONG HIOK [SSH] ENCIK SOFIYAN BIN YAHYA [DIR/CEO]	30 500	153,830 16,368	19.627 3.12
25 Oct 2022 - 25 Oct 2022	INARI	EMPLOYEES PROVIDENT FUND BOARD [SSH]	1,176	381,335	10.216	21 Oct 2022 - 21 Oct 2022	OCNCASH	MR TAN SIEW CHIN [SSH]	18	138,332	53.042
21 Oct 2022 - 21 Oct 2022	INARI	EMPLOYEES PROVIDENT FUND BOARD [SSH]	823	380,160	10.184	21 Oct 2022 - 21 Oct 2022	OCNCASH	MISS CHEN LEE CHEW [SSH]	18	138,332	53.042
20 Oct 2022 - 20 Oct 2022	INARI	EMPLOYEES PROVIDENT FUND BOARD [SSH]	993	379,337	10.162	21 Oct 2022 - 21 Oct 2022	OCNCASH	MR TAN SIEW CHIN [DIR/CEO]	18	138,332	53.042
19 Oct 2022 - 19 Oct 2022	INARI	EMPLOYEES PROVIDENT FUND BOARD [SSH]	2,742	378,344	10.136	27 Oct 2022 - 27 Oct 2022	ОКА	MR GAN BOON KOO @ GAN BOON KIU [DIR/CEO]	-10	170	0.069
25 Oct 2022 - 25 Oct 2022	INNATURE	PRUDENTIAL PLC [SSH]	-211	40,022	5.67	25 Oct 2022 - 25 Oct 2022	OKA	MR GAN BOON KOO @ GAN BOON KIU [DIR/CEO]	-10	180	0.073
25 Oct 2022 - 25 Oct 2022	IOICORP	EMPLOYEES PROVIDENT FUND BOARD [SSH]	-428 -2,496	637,847 638,275	10.275 10.282	25 Oct 2022 - 25 Oct 2022	OPCOM	DATO' ONG CHOO MENG [SSH]	1,000 -31	70,788 55,442	25.364 8.937
21 Oct 2022 - 21 Oct 2022 20 Oct 2022 - 20 Oct 2022	IOICORP	EMPLOYEES PROVIDENT FUND BOARD [SSH]	-2,496	640,772	10.282	21 Oct 2022 - 21 Oct 2022 25 Oct 2022 - 25 Oct 2022	OVH	EMPLOYEE PROVIDENT FUND BOARD [SSH] ENCIK NOR AZZAM BIN ABDUL JALIL [DIR/CEO]	-50	55,442	0.012
19 Oct 2022 - 19 Oct 2022	IOICORP	EMPLOYEES PROVIDENT FUND BOARD [SSH]	-135	642,472	10.349	25 Oct 2022 - 25 Oct 2022	PBBANK	EMPLOYEES PROVIDENT FUND BOARD [SSH]	-5,230	2,888,773	14.88
25 Oct 2022 - 25 Oct 2022	ITRONIC	DATUK CHU BOON TIONG [DIR/CEO]	86	13,407	3.064	21 Oct 2022 - 21 Oct 2022	PBBANK	EMPLOYEES PROVIDENT FUND BOARD [SSH]	16,112	2,894,003	14.91
21 Oct 2022 - 21 Oct 2022	JAG	DATO' NG AIK KEE [SSH]	2,500	154,741	26.023	20 Oct 2022 - 20 Oct 2022	PBBANK	EMPLOYEES PROVIDENT FUND BOARD [SSH]	8,680	2,877,891	14.83
21 Oct 2022 - 21 Oct 2022	КАВ	MR KINGTON TONG KUM LOONG [SSH]	1,500	247,143	13.67	19 Oct 2022 - 19 Oct 2022	PBBANK	EMPLOYEES PROVIDENT FUND BOARD [SSH]	6,629	2,869,211	14.78
26 Oct 2022 - 26 Oct 2022	KFIMA	PUAN ROZANA ZETI BINTI BASIR [SSH]	12	170,879	60.546	25 Oct 2022 - 25 Oct 2022	PCHEM	EMPLOYEES PROVIDENT FUND BOARD ("EPF BOARD") [SSH]	3,000	678,088	8.476
26 Oct 2022 - 26 Oct 2022	KFIMA	PUAN ROZANA ZETI BINTI BASIR [DIR/CEO]	12	170,879	60.546	21 Oct 2022 - 21 Oct 2022	PCHEM	EMPLOYEES PROVIDENT FUND BOARD ("EPF BOARD") [SSH]	4,852	675,088	8.439
26 Oct 2022 - 26 Oct 2022 26 Oct 2022 - 26 Oct 2022	KFIMA KFIMA	DATIN ROZILAWATI BINTI HAJI BASIR [DIR/CEO] DR ROSHAYATI BINTI BASIR [SSH]	12 12	170,879	60.545 60.546	20 Oct 2022 - 20 Oct 2022 19 Oct 2022 - 19 Oct 2022	PCHEM PCHEM	EMPLOYEES PROVIDENT FUND BOARD ("EPF BOARD") [SSH] EMPLOYEES PROVIDENT FUND BOARD ("EPF BOARD") [SSH]	5,209 6,000	670,236 665,028	8.378 8.313
26 Oct 2022 - 26 Oct 2022 26 Oct 2022 - 26 Oct 2022	KFIMA	BHR ENTERPRISE SDN BHD [SSH]	12	170,879	53.227	21 Oct 2022 - 19 Oct 2022	PELIKAN	MR LOO HOOI KEAT [DIR/CEO]	100	107,073	17.751
21 Oct 2022 - 25 Oct 2022	KFIMA	DATIN ROZILAWATI BINTI HAJI BASIR [DIR/CEO]	8	170,867	60.541	21 Oct 2022 - 21 Oct 2022 21 Oct 2022 - 21 Oct 2022	PELIKAN	MR LOO HOOI KEAT [DIRCEO] MR LOO HOOI KEAT [SSH]	100	106,934	17.728
21 Oct 2022 - 25 Oct 2022	KFIMA	PUAN ROZANA ZETI BINTI BASIR [SSH]	8	170,867	60.541	21 Oct 2022 - 21 Oct 2022	PETDAG	EMPLOYEES PROVIDENT FUND BOARD ("EPF BOARD") [SSH]	108	117,304	11.808
21 Oct 2022 - 25 Oct 2022	KFIMA	DR ROSHAYATI BINTI BASIR [SSH]	8	170,867	60.542	20 Oct 2022 - 20 Oct 2022	PETDAG	EMPLOYEES PROVIDENT FUND BOARD ("EPF BOARD") [SSH]	42	117,196	11.797
21 Oct 2022 - 25 Oct 2022	KFIMA	PUAN ROZANA ZETI BINTI BASIR [DIR/CEO]	8	170,867	60.541	19 Oct 2022 - 19 Oct 2022	PETDAG	EMPLOYEES PROVIDENT FUND BOARD ("EPF BOARD") [SSH]	37	117,154	11.793
21 Oct 2022 - 25 Oct 2022	KFIMA	BHR ENTERPRISE SDN BHD [SSH]	8	150,213	53.223	25 Oct 2022 - 25 Oct 2022	PETGAS	EMPLOYEES PROVIDENT FUND BOARD [SSH]	-42	287,465	14.528
25 Oct 2022 - 25 Oct 2022 25 Oct 2022 - 25 Oct 2022	KIPREIT	DATO ONG CHOO MENG [SSH] HEXTAR RUBBER SDN BHD [SSH]	2,400 2,400	125,833 120,857	21.734 20.875	21 Oct 2022 - 21 Oct 2022 20 Oct 2022 - 20 Oct 2022	PETGAS PETGAS	EMPLOYEES PROVIDENT FUND BOARD [SSH] EMPLOYEES PROVIDENT FUND BOARD [SSH]	39 836	287,507 287,468	14.53 14.528
25 Oct 2022 - 25 Oct 2022	KIPREIT	MISS ONG TZU CHUEN [SSH]	2,400	120,857	20.875	19 Oct 2022 - 19 Oct 2022	PETGAS	EMPLOYEES PROVIDENT FUND BOARD [SSH]	1,465	286,632	14.528
25 Oct 2022 - 25 Oct 2022	KIPREIT	MISS ONG TZU CHUEN [DIR/CEO]	2,400	120,857	20.875	21 Oct 2022 - 21 Oct 2022	PMBTECH	MR KOON POH WENG [DIR/CEO]	1,600	128,639	10.435
19 Oct 2022 - 19 Oct 2022	KLCC	EMPLOYEES PROVIDENT FUND BOARD [SSH]	1	182,692	10.12	21 Oct 2022 - 21 Oct 2022	PMBTECH	MADAM CHAN POH CHOO [SSH]	1,600	128,639	10.435
19 Oct 2022 - 19 Oct 2022	KLCC	EMPLOYEES PROVIDENT FUND BOARD [SSH]	1	182,692	10.12	21 Oct 2022 - 21 Oct 2022	PMBTECH	MR KOON POH WENG [SSH]	1,600	128,639	10.435
25 Oct 2022 - 25 Oct 2022	KLK	EMPLOYEES PROVIDENT FUND BOARD [SSH]	-0.8	112,391	10.424	21 Oct 2022 - 21 Oct 2022	PMETAL	MR KOON POH WENG [DIR/CEO]	-1,300	480,297	5.829
21 Oct 2022 - 21 Oct 2022	KLK	EMPLOYEES PROVIDENT FUND BOARD [SSH]	105	112,392	10.424	21 Oct 2022 - 21 Oct 2022	PMETAL	MR KOON POH WENG [SSH]	-1,300	480,297	5.829
20 Oct 2022 - 20 Oct 2022	KLK	EMPLOYEES PROVIDENT FUND BOARD [SSH]	-79	112,287	10.415	25 Oct 2022 - 25 Oct 2022	PPB	EMPLOYEES PROVIDENT FUND BOARD [SSH]	-458	146,381	10.29
19 Oct 2022 - 19 Oct 2022	KLK	EMPLOYEES PROVIDENT FUND BOARD [SSH]	653	112,366	10.422	21 Oct 2022 - 21 Oct 2022	PPB	EMPLOYEES PROVIDENT FUND BOARD [SSH]	-208	146,839	10.322
26 Oct 2022 - 26 Oct 2022 25 Oct 2022 - 25 Oct 2022	KOSSAN KSSC	MR LIM KUANG WANG [SSH] DR LIM PANG KIAM [SSH]	-150 304	1,242,818	48.707 9.034	20 Oct 2022 - 20 Oct 2022 19 Oct 2022 - 19 Oct 2022	PPB PPB	EMPLOYEES PROVIDENT FUND BOARD [SSH] EMPLOYEES PROVIDENT FUND BOARD [SSH]	-312 -76	147,047 147,359	10.336
27 Oct 2022 - 27 Oct 2022	кум	DATO LIM KHENG YEW [SSH]	500	50,600	33.335	27 Oct 2022 - 27 Oct 2022	PWROOT	KUMPULAN WANG PERSARAAN (DIPERBADANKAN) [SSH]	184	27,996	6.714
27 Oct 2022 - 27 Oct 2022	КҮМ	MR LIM TZE THEAN [SSH]	500	22,450	14.79	21 Oct 2022 - 21 Oct 2022	QL	EMPLOYEES PROVIDENT FUND BOARD [SSH]	-500	126,267	5.188
27 Oct 2022 - 27 Oct 2022	КҮМ	MR LIM TZE THEAN [DIR/CEO]	500	22,450	14.781	20 Oct 2022 - 20 Oct 2022	QL	EMPLOYEES PROVIDENT FUND BOARD [SSH]	-1,000	126,767	5.209
27 Oct 2022 - 27 Oct 2022	КҮМ	WEST RIVER CAPITAL SDN BHD [SSH]	500	11,300	7.444	27 Oct 2022 - 27 Oct 2022	RANHILL	TAN SRI HAMDAN MOHAMAD [DIR/CEO]	44,000	404,984	31.427
26 Oct 2022 - 26 Oct 2022	КҮМ	DATIN MILLIE LEE SIEW KIM [SSH]	350	12,000	7.904	27 Oct 2022 - 27 Oct 2022	RANHILL	TAN SRI HAMDAN MOHAMAD [SSH]	44,000	404,984	31.427
19 Oct 2022 - 19 Oct 2022 28 Oct 2022 - 28 Oct 2022	LITRAK	EMPLOYEES PROVIDENT FUND BOARD [SSH]	-58 2,200	33,260	6.152 3.147	27 Oct 2022 - 27 Oct 2022 25 Oct 2022 - 25 Oct 2022	RHBBANK	KUMPULAN WANG PERSARAAN (DIPERBADANKAN) [SSH]	-239 -945	228,137	5.416 41.333
25 Oct 2022 - 25 Oct 2022	MAGNA	MISS TAN CHIN YEN [DIR/CEO] TAN SRI LIM SIEW CHOON [SSH]	2,200	12,632 229,183	43.394	26 Oct 2022 - 26 Oct 2022	RHBBANK	EMPLOYEES PROVIDENT FUND BOARD [SSH] KUMPULAN WANG PERSARAAN (DIPERBADANKAN) [SSH]	-593	1,740,959 228,376	5.422
25 Oct 2022 - 25 Oct 2022	MALTON	TAN SRI LIM SIEW CHOON [DIR/CEO]	200	229,183	43.394	21 Oct 2022 - 21 Oct 2022	RHBBANK	EMPLOYEES PROVIDENT FUND BOARD [SSH]	316	1,741,904	41.355
19 Oct 2022 - 19 Oct 2022	MALTON	TAN SRI LIM SIEW CHOON [DIR/CEO]	120	228,983	43.357	25 Oct 2022 - 25 Oct 2022	RHBBANK	KUMPULAN WANG PERSARAAN (DIPERBADANKAN) [SSH]	769	228,969	5.436
19 Oct 2022 - 19 Oct 2022	MALTON	TAN SRI LIM SIEW CHOON [SSH]	120	228,983	43.357	20 Oct 2022 - 20 Oct 2022	RHBBANK	EMPLOYEES PROVIDENT FUND BOARD [SSH]	3,309	1,741,588	41.347
25 Oct 2022 - 25 Oct 2022	MATRIX	EMPLOYEES PROVIDENT FUND BOARD [SSH]	-40	102,238	8.17	21 Oct 2022 - 21 Oct 2022	RHBBANK	KUMPULAN WANG PERSARAAN (DIPERBADANKAN) [SSH]	-58	228,200	5.417
26 Oct 2022 - 26 Oct 2022	MAYBANK	AMANAHRAYA TRUSTEES BERHAD - AMANAH SAHAM BUMIPUTERA [SSH]	-928	3,932,255	32.622	19 Oct 2022 - 19 Oct 2022	RHBBANK	EMPLOYEES PROVIDENT FUND BOARD [SSH]	4,763	1,738,279	41.269
25 Oct 2022 - 25 Oct 2022	MAYBANK	EMPLOYEES PROVIDENT FUND BOARD [SSH]	-6,000	1,554,651	12.897	25 Oct 2022 - 25 Oct 2022 20 Oct 2022 - 21 Oct 2022	RSAWIT	MR WONG ING SENG [DIR/CEO] MR WONG ING SENG [DIR/CEO]	-10 75	65 75	0.003
25 Oct 2022 - 25 Oct 2022	MAYBANK	AMANAHRAYA TRUSTEES BERHAD - AMANAH SAHAM BUMIPUTERA [SSH]	-1,066	3,933,184	32.629	26 Oct 2022 - 26 Oct 2022	SAPIND	MR KOH KOK HOOI [SSH]	3	5,560	7.639
21 Oct 2022 - 21 Oct 2022	MAYBANK	EMPLOYEES PROVIDENT FUND BOARD [SSH]	-493	1,560,651	12.947	25 Oct 2022 - 25 Oct 2022	SCIB	ENCIK NOOR AZRI BIN DATO' SRI NOOR AZERAI [DIR/CEO]	100	5,500	0.944
20 Oct 2022 - 20 Oct 2022	MAYBANK	EMPLOYEES PROVIDENT FUND BOARD [SSH]	3,025	1,561,144	12.951	19 Oct 2022 - 19 Oct 2022	SCIENTX	TAN SRI DATO' MOHD SHERIFF BIN MOHD KASSIM [DIR/CEO]	-10	919	0.059
19 Oct 2022 - 19 Oct 2022	MAYBANK	EMPLOYEES PROVIDENT FUND BOARD [SSH]	-1,093	1,551,916	12.875	20 Oct 2022 - 20 Oct 2022	SCNWOLF	CHOOI YOEY SUN [SSH]	-5,000	14,000	7.127
26 Oct 2022 - 26 Oct 2022	MBRIGHT	DATO' LEE WAI MUN DIMP. J.P. [SSH]	375	995,079	51.099	26 Oct 2022 - 26 Oct 2022	SEG	PINNACLE HERITAGE SOLUTIONS SDN BHD [SSH]	-26,000	797,860	65.121
26 Oct 2022 - 26 Oct 2022	MBRIGHT	DATO' LEE WAI MUN DIMP. J.P. [DIR/CEO]	375	995,079	51.099	26 Oct 2022 - 26 Oct 2022	SEG	DATO' SRI NICHOLAS RUPERT HEYLETT BLOY [DIR/CEO]	-26,000	797,860	65.12
26 Oct 2022 - 26 Oct 2022		LEADING VENTURES SDN. BHD. [SSH] DATO' SERI MOHD KHAIRI BIN DATO' MAT JAHYA [DIR/CEO]	375	995,079	51.099	26 Oct 2022 - 26 Oct 2022 26 Oct 2022 - 26 Oct 2022	SEG SEG	NAVIS CAPITAL PARTNERS LIMITED [SSH] DATO' SRI NICHOLAS RUPERT HEYLETT BLOY [SSH]	-26,000	797,860	65.12 65.12
28 Oct 2022 - 28 Oct 2022 25 Oct 2022 - 25 Oct 2022	MICROLN	DATO' SERI MOHD KHAIRI BIN DATO' MAT JAHYA [DIR/CEO] TAN SRI MAZLAN BIN LAZIM [DIR/CEO]	-4,074 300	14,000	1.31 0.159	26 Oct 2022 - 26 Oct 2022 26 Oct 2022 - 26 Oct 2022	SEG	TAN SRI HII CHII KOK @ HII CHEE KOK [DIR/CEO]	-26,000	797,860	65.12
26 Oct 2022 - 26 Oct 2022	MISC	AMANAHRAYA TRUSTEES BERHAD - AMANAH SAHAM	-1,652	231,183	5.18	26 Oct 2022 - 26 Oct 2022	SEG	NAVIS ASIA FUND VI G.P. LTD [SSH]	-26,000	797,860	65.12
		BUMIPUTERA [SSH]				26 Oct 2022 - 26 Oct 2022	SEG	HAL HOLDING N.V. [SSH]	-26,000	797,860	65.12
25 Oct 2022 - 25 Oct 2022	MISC	EMPLOYEES PROVIDENT FUND BOARD [SSH]	-994	569,713	12.76	26 Oct 2022 - 26 Oct 2022	SEG	HAL TRUST [SSH]	-26,000	797,860	65.12
25 Oct 2022 - 25 Oct 2022	MISC	AMANAHRAYA TRUSTEES BERHAD - AMANAH SAHAM BUMIPUTERA [SSH]	-525	232,835	5.22	26 Oct 2022 - 26 Oct 2022	SEG	SMARTUNI 1 LTD [SSH]	-26,000	797,860	65.12
20 Oct 2022 - 20 Oct 2022	MISC	EMPLOYEES PROVIDENT FUND BOARD [SSH]	69	570,707	12.79	26 Oct 2022 - 26 Oct 2022	SEG	RODNEY CHADWICK MUSE [SSH]	-26,000	797,860	65.12
21 Oct 2022 - 21 Oct 2022	MISC	KUMPULAN WANG PERSARAAN (DIPERBADANKAN) (KWAP) [SSH]	-400	240,217	5.38	26 Oct 2022 - 26 Oct 2022 26 Oct 2022 - 26 Oct 2022	SEG SEG	TAN SRI HII CHII KOK @ HII CHEE KOK [SSH] NAVIS GP INVESTMENT HOLDCO LTD [SSH]	-26,000	797,860 797,860	65.121 65.12
19 Oct 2022 - 19 Oct 2022	MISC	EMPLOYEES PROVIDENT FUND BOARD [SSH]	264	570,638	12.78	26 Oct 2022 - 26 Oct 2022 26 Oct 2022 - 26 Oct 2022	SEG	RICHARD ELLETSON FOYSTON [SSH]	-26,000	797,860	65.12
11 Oct 2022 - 11 Oct 2022	MTRONIC	BUMI RESOURCES HUB (M) SDN BHD [SSH]	31,350	98,858	6.457	26 Oct 2022 - 26 Oct 2022	SEG	HAL INVESTMENTS (ASIA) LTD [SSH]	-26,000	797,860	65.12
12 Aug 2022 - 17 Aug 2022	MTRONIC	BUMI RESOURCES HUB (M) SDN BHD [SSH]	26,420	125,278	8.182	21 Oct 2022 - 21 Oct 2022	SERBADK	DATUK HAJI ABDUL KADIER BIN SAHIB [DIR/CEO]	-100,000	69,029	7.835
19 Jul 2022 - 02 Aug 2022	MTRONIC	BUMI RESOURCES HUB (M) SDN BHD [SSH]	21,909	106,242	6.939	20 Oct 2022 - 20 Oct 2022	SERBADK	DATO' DR IR TS MOHD ABDUL KARIM BIN ABDULLAH [SSH]	-50,000	538,600	14.519
26 Oct 2022 - 26 Oct 2022	MULPHA	MR LEE SENG HUANG [SSH]	3,300	158,950	51.08	20 Oct 2022 - 20 Oct 2022	SERBADK	DATO' DR IR TS MOHD ABDUL KARIM BIN ABDULLAH [DIR/ CEO]	-50,000	538,600	14.519
26 Oct 2022 - 26 Oct 2022 26 Oct 2022 - 26 Oct 2022	MULPHA MULPHA	MR LEE SENG HUANG [DIR/CEO] MR LEE MING TEE [SSH]	3,300 3,300	158,950 146,950	51.08 47.22	21 Oct 2022 - 21 Oct 2022	SERNKOU	MR LOW PENG SIAN @ CHUA PENG SIAN [DIR/CEO]	22,500	58,470	29.769
26 Oct 2022 - 26 Oct 2022 26 Oct 2022 - 26 Oct 2022	MULPHA	MR LEE MING TEE [SSH] MOUNT GLORY INVESTMENTS LIMITED [SSH]	3,300	146,950	47.22	25 Oct 2022 - 26 Oct 2022	SIME	AMANAHRAYA TRUSTEES BERHAD - AMANAH SAHAM	-5,340	2,698,347	39.624
26 Oct 2022 - 26 Oct 2022	MULPHA	MAGIC UNICORN LIMITED [SSH]	3,300	53,320	17.13	21 Oct 2022 - 21 Oct 2022	SIME	BUMIPUTERA [SSH]	-1.409	2 702 600	20 700
25 Oct 2022 - 25 Oct 2022	MYEG	EMPLOYEES PROVIDENT FUND BOARD [SSH]	-1,000	460,962	6.197	21 Oct 2022 - 21 Oct 2022	SIME	AMANAHRAYA TRUSTEES BERHAD - AMANAH SAHAM BUMIPUTERA [SSH]	-1,498	2,703,688	39.702
26 Oct 2022 - 26 Oct 2022	MYEG	ASIA INTERNET HOLDINGS SDN. BHD. [SSH]	-5,400	1,337,466	17.982	20 Oct 2022 - 20 Oct 2022	SIME	EMPLOYEES PROVIDENT FUND BOARD [SSH]	3,000	681,204	10.003
25 Oct 2022 - 25 Oct 2022	MYEG	ASIA INTERNET HOLDINGS SDN. BHD. [SSH]	-6,000	1,342,866	18.054						

Disclaimer: The Information in Insider Activity is extracted from <u>www.shareinvestor.com/fundamental/insider_trades</u>. The information on this page is provided as a service to readers. It does not constitute financial advice and/or any investment recommendations. We assume no liability for damages resulting from or arising out of the use of such information. Whilst every effort is made to ensure accuracy, the information presented is not the official record of shareholder filings. Readers are advised to read the original filings on the Bursa Malaysia website at www.bursamalaysia.com

INSIDER ACTIVITY

Invest |45

Notice Period is 23 October – 29 October 2022					Notice Period is 23 October – 29 October 2022						
Effective Change Date Stock Name				No. of S After ['00	Trade 00]	Effective Change Date	Stock Name	Buyer/ Seller Name [Classification]	Bought / (Sold) ['000]	After Trade ['000]	
			Total	Total	% Held				Total	Total	% Held
20 Oct 2022 - 20 Oct 2022	SIME	AMANAHRAYA TRUSTEES BERHAD - AMANAH SAHAM	-4,814	2,705,186	39.724	27 Oct 2022 - 27 Oct 2022	TSH	TAN AIK PEN [SSH]	500	315,799	22.881
10.0-+ 2022 10.0-+ 2022	OINT	BUMIPUTERA [SSH]	0.070	670.004	0.050	27 Oct 2022 - 27 Oct 2022	TSH	TAN AIK PEN [DIR/CEO]	500	315,799	22.881
19 Oct 2022 - 19 Oct 2022	SIME	EMPLOYEES PROVIDENT FUND BOARD [SSH]	2,370	678,204	9.959	26 Oct 2022 - 26 Oct 2022	TSH	TAN AIK PEN [SSH]	500	315,299	22.845
19 Oct 2022 - 19 Oct 2022	SIMEPLT	EMPLOYEES PROVIDENT FUND BOARD [SSH]	469	938,055	13.564	26 Oct 2022 - 26 Oct 2022	TSH	TAN AIK PEN [DIR/CEO]	500	315,299	22.845
20 Oct 2022 - 20 Oct 2022	SIMEPLT	KUMPULAN WANG PERSARAAN (DIPERBADANKAN) [SSH]	-81	458,060	6.624	21 Oct 2022 - 21 Oct 2022	TSH	TAN AIK PEN [SSH]	500	314,799	22.809
27 Oct 2022 - 27 Oct 2022	SIMEPROP	KUMPULAN WANG PERSARAAN (DIPERBADANKAN) [SSH]	-725	433,736	6.378	21 Oct 2022 - 25 Oct 2022	TUNEPRO	MISS AIREEN OMAR [DIR/CEO]	250	250	0.033
27 Oct 2022 - 27 Oct 2022	SKPRES	KUMPULAN WANG PERSARAAN (DIPERBADANKAN) [SSH]	-317	132,252	8.465	25 Oct 2022 - 26 Oct 2022	TWL	DATIN SEK CHIAN NEE [DIR/CEO]	9,710	1,104,647	29.286
25 Oct 2022 - 25 Oct 2022	SKPRES	EMPLOYEES PROVIDENT FUND BOARD [SSH]	48	83,617	5.352	25 Oct 2022 - 26 Oct 2022	TWL	DATO' TAN WEI LIAN [SSH]	9,710	1,104,647	29.286
20 Oct 2022 - 20 Oct 2022	SKPRES	EMPLOYEES PROVIDENT FUND BOARD [SSH]	581	83,569	5.349	25 Oct 2022 - 26 Oct 2022	TWL	MISS TAN LEE CHIN [DIR/CEO]	9,710	1,104,647	29.286
19 Oct 2022 - 19 Oct 2022	SKPRES	EMPLOYEES PROVIDENT FUND BOARD [SSH]	142	82,988	5.312	25 Oct 2022 - 26 Oct 2022	TWL	MISS TAN LEE CHIN [SSH]	9,710	1,104,647	29.286
21 Oct 2022 - 21 Oct 2022	SPSETIA	EMPLOYEES PROVIDENT FUND BOARD [SSH]	-3,998	218,989	5.373	25 Oct 2022 - 26 Oct 2022	TWL	DATIN SEK CHIAN NEE [SSH]	9,710	1,104,647	29.286
20 Oct 2022 - 20 Oct 2022	SPSETIA	EMPLOYEES PROVIDENT FUND BOARD [SSH]	-2,002	222,987	5.471	25 Oct 2022 - 26 Oct 2022	TWL	TWL CAPITAL BERHAD [SSH]	9,710	1,104,647	29.286
21 Oct 2022 - 21 Oct 2022	SPTOTO	JUARA SEJATI SDN BHD [SSH]	569,821	574,863	42.566	25 Oct 2022 - 26 Oct 2022	TWL	DATO' TAN WEI LIAN [DIR/CEO]	9,710	1,104,647	29.286
21 Oct 2022 - 21 Oct 2022	SPTOTO	BERJAYA LAND BERHAD [SSH]	326,956	550,331	40.75	25 Oct 2022 - 26 Oct 2022	UCHITEC	PRUDENTIAL PLC [SSH]	-410	22,986	5.06
21 Oct 2022 - 21 Oct 2022	STELLA	DATUK LAU BENG WEI [SSH]	23,113	23,113	34.497	25 Oct 2022 - 25 Oct 2022	UCHITEC	MR HUANG YEN-CHANG ALSO KNOWN AS STANLEY HUANG	-40	342	0.075
21 Oct 2022 - 21 Oct 2022	STELLA	DATUK LAU BENG SIN [SSH]	19,660	19,660	29.343			[DIR/CEO]			
21 Oct 2022 - 21 Oct 2022	STELLA	MOHD SUFIAN BIN ABD MURAD [SSH]	-3,000	14,957	22.324	21 Oct 2022 - 21 Oct 2022	UCHITEC	MR LIM TIAN HOW [DIR/CEO]	-100	154	0.034
21 Oct 2022 - 21 Oct 2022	STELLA	CERDIK CEMPAKA SDN BHD [SSH]	-3,000	14,957	22.324	26 Oct 2022 - 26 Oct 2022	UMCCA	DATO' SRI TEE LIP SIN [DIR/CEO]	15	49,455	23.576
21 Oct 2022 - 21 Oct 2022	STELLA	DATO' SERI LEE TIAN HOCK [SSH]	-4,000	14,957	22.324	26 Oct 2022 - 26 Oct 2022	UMCCA	MR TEE CHENG HUA [DIR/CEO]	15	43,662	20.815
21 Oct 2022 - 21 Oct 2022	STELLA	ABDUL JALIL BIN MOHD ABD GHANI [SSH]	-3,000	14,957	22.324	25 Oct 2022 - 25 Oct 2022	UMCCA	DATO' SRI TEE LIP SIN [DIR/CEO]	15	49,440	23.569
21 Oct 2022 - 21 Oct 2022	STELLA	DATO' SERI LEE TIAN HOCK [DIR/CEO]	-4,000	14,957	22.324	25 Oct 2022 - 25 Oct 2022	UMCCA	MR TEE CHENG HUA [DIR/CEO]	15	43,648	20.808
21 Oct 2022 - 21 Oct 2022	STELLA	VARIA ENGINEERING & SERVICES SDN BHD [SSH]	8,113	8,113	12.109	20 Oct 2022 - 21 Oct 2022	UMCCA	MR HAN KEE JUAN [DIR/CEO]	31	225	0.107
21 Oct 2022 - 21 Oct 2022	SUNCON	EMPLOYEES PROVIDENT FUND BOARD [SSH]	44	119,617	9.277	27 Oct 2022 - 27 Oct 2022	UMW	KUMPULAN WANG PERSARAAN (DIPERBADANKAN) (KWAP)	-50	103,204	8.834
21 Oct 2022 - 21 Oct 2022	SWIFT	MR LOO HOOI KEAT [DIR/CEO]	50	342,213	38.668			[SSH]			
21 Oct 2022 - 21 Oct 2022	SWIFT	MR LOO HOOI KEAT [SSH]	50	342,213	38.668	25 Oct 2022 - 25 Oct 2022	UMW	EMPLOYEES PROVIDENT FUND BOARD [SSH]	-500	143,117	12.25
25 Oct 2022 - 25 Oct 2022	TAFI	DATO' SRI WONG SZE CHIEN [DIR/CEO]	248	200,632	52.878	26 Oct 2022 - 26 Oct 2022	UMW	KUMPULAN WANG PERSARAAN (DIPERBADANKAN) (KWAP) [SSH]	-23	103,254	8.838
25 Oct 2022 - 25 Oct 2022	TAFI	DATO' SRI WONG SZE CHIEN [SSH]	248	200,632	52.878	20 Oct 2022 - 20 Oct 2022	UMW	EMPLOYEES PROVIDENT FUND BOARD [SSH]	-314	143,616	12.293
20 Oct 2022 - 20 Oct 2022	TAKAFUL	EMPLOYEES PROVIDENT FUND BOARD [SSH]	50	103,644	12.378	19 Oct 2022 - 19 Oct 2022	UMW	EMPLOYEES PROVIDENT FUND BOARD [SSH]	-686	144,047	12.33
19 Oct 2022 - 19 Oct 2022	TAKAFUL	EMPLOYEES PROVIDENT FUND BOARD [SSH]	152	103,594	12.372	25 Oct 2022 - 25 Oct 2022	UTDPLT	EMPLOYEES PROVIDENT FUND BOARD [SSH]	-19	33,338	8.038
21 Oct 2022 - 21 Oct 2022	TALIWRK	LEMBAGA TABUNG HAJI [SSH]	-27	155,273	7.703	21 Oct 2022 - 21 Oct 2022	UTDPLT	EMPLOYEES PROVIDENT FUND BOARD [SSH]	-114	33,357	8.042
27 Oct 2022 - 27 Oct 2022	TANCO	DATO' SRI ANDREW TAN JUN SUAN [DIR/CEO]	32,000	976,559	55.279	20 Oct 2022 - 20 Oct 2022	UTDPLT	EMPLOYEES PROVIDENT FUND BOARD [SSH]	-771	33,697	8.124
27 Oct 2022 - 27 Oct 2022	TANCO	DATO' SRI ANDREW TAN JUN SUAN [SSH]	32,000	976,559	55.279	19 Oct 2022 - 19 Oct 2022	UTDPLT	EMPLOYEES PROVIDENT FUND BOARD [SSH]	-165	34,468	8.31
27 Oct 2022 - 28 Oct 2022	TANCO	DATO' SRI ANDREW TAN JUN SUAN [DIR/CEO]	-81,500	342,280	38.75		UWC		-150	75,873	6.889
25 Oct 2022 - 25 Oct 2022	TFP	DATUK CHU BOON TIONG [DIR/CEO]	1,135	9,453	1.617	21 Oct 2022 - 21 Oct 2022 26 Oct 2022 - 26 Oct 2022	WPRTS	EMPLOYEES PROVIDENT FUND BOARD [SSH]	21	235,989	6.921
27 Oct 2022 - 27 Oct 2022	TIMECOM	KUMPULAN WANG PERSARAAN (DIPERBADANKAN) ("KWAP")	276	104,117	5.669			KUMPULAN WANG PERSARAAN (DIPERBADANKAN) [SSH]			
		[SSH]				20 Oct 2022 - 20 Oct 2022	WPRTS	EMPLOYEES PROVIDENT FUND BOARD [SSH]	146	294,443	8.635
25 Oct 2022 - 25 Oct 2022	TIMECOM	EMPLOYEES PROVIDENT FUND BOARD [SSH]	-2,423	129,533	7.053	27 Oct 2022 - 27 Oct 2022	YINSON	KUMPULAN WANG PERSARAAN (DIPERBADANKAN) [SSH]	-365	213,342	7.357
26 Oct 2022 - 26 Oct 2022	TIMECOM	KUMPULAN WANG PERSARAAN (DIPERBADANKAN) ("KWAP") [SSH]	46	103,841	5.654	25 Oct 2022 - 25 Oct 2022 26 Oct 2022 - 26 Oct 2022	YINSON YINSON	EMPLOYEES PROVIDENT FUND BOARD [SSH] KUMPULAN WANG PERSARAAN (DIPERBADANKAN) [SSH]	-44	485,769 213,707	16.751 7.37
21 Oct 2022 - 21 Oct 2022	TIMECOM	EMPLOYEES PROVIDENT FUND BOARD [SSH]	-639	131,956	7.185	21 Oct 2022 - 21 Oct 2022	YINSON	EMPLOYEES PROVIDENT FUND BOARD [SSH]	175	485,813	16.752
25 Oct 2022 - 25 Oct 2022	TIMECOM	KUMPULAN WANG PERSARAAN (DIPERBADANKAN) ("KWAP")	46	103,795	5.652	25 Oct 2022 - 25 Oct 2022	YINSON	KUMPULAN WANG PERSARAAN (DIPERBADANKAN) [SSH]	-56	214,107	7.383
		[SSH]				20 Oct 2022 - 20 Oct 2022	YINSON	EMPLOYEES PROVIDENT FUND BOARD [SSH]	42	485,638	16.746
20 Oct 2022 - 20 Oct 2022	TIMECOM	EMPLOYEES PROVIDENT FUND BOARD [SSH]	-1,991	132,594	7.22	19 Oct 2022 - 19 Oct 2022	YINSON	EMPLOYEES PROVIDENT FUND BOARD [SSH]	500	485,595	16.744
19 Oct 2022 - 19 Oct 2022	TIMECOM	EMPLOYEES PROVIDENT FUND BOARD [SSH]	-845	134,585	7.328	25 Oct 2022 - 25 Oct 2022	YTL	EMPLOYEES PROVIDENT FUND BOARD [SSH]	-500	636,775	5.808
25 Oct 2022 - 25 Oct 2022	ТМ	EMPLOYEE PROVIDENT FUND BOARD (EPF BOARD) [SSH]	-6,000	625,897	16.38	20 Oct 2022 - 20 Oct 2022	YTL	EMPLOYEES PROVIDENT FUND BOARD [SSH]	-2,000	637,127	5.811
21 Oct 2022 - 21 Oct 2022	ТМ	EMPLOYEE PROVIDENT FUND BOARD (EPF BOARD) [SSH]	-1,695	621,937	16.277	20 Oct 2022 - 21 Oct 2022	YTLPOWR	DATO' YEOH SOO KENG [DIR/CEO]	1,500	21,697	0.267
25 Oct 2022 - 25 Oct 2022	ТМ	KUMPULAN WANG PERSARAAN (DIPERBADANKAN) [SSH]	1,000	395,396	10.348	20 Oct 2022 - 20 Oct 2022	ZECON	ENCIK SAZALI BIN MD SALLEH [DIR/CEO]	30	12,731	8.636
20 Oct 2022 - 20 Oct 2022	ТМ	EMPLOYEE PROVIDENT FUND BOARD (EPF BOARD) [SSH]	-2,808	623,632	16.465			· · · · · · · · · · · · · · · · · · ·			
19 Oct 2022 - 19 Oct 2022	тм	EMPLOYEE PROVIDENT FUND BOARD (EPF BOARD) [SSH]	-2,662	626,440	16.539						
28 Oct 2022 - 28 Oct 2022	TSH	TAN AIK PEN [DIR/CEO]	500	316,299	22.917						

HOLD

Disclaimer: The Information in Insider Activity is extracted from www.shareinvestor.com/fundamental/insider_trades. The information on this page is provided as a service to readers. It does not constitute financial advice and/or any investment recommendations. We assume no liability for damages resulting from or arising out of the use of such information. Whilst every effort is made to ensure accuracy, the information presented is not the official record of shareholder filings. Readers are advised to read the original

BUY



Weekly Buy/Sell/Hold calls from leading Malaysian Brokerages.

Go To Brokers' Call

SELL



AXIATA GROUP BERHAD

Axiata Group Berhad **(AXIATA)** is pleased to announce that Celcom Networks Sdn Bhd, its wholly owned subsidiary held through Celcom

Axiata Berhad, has entered into an Access Agreement with Digital Nasional Berhad to allow Celcom wholesale access to DNB's 5G network. Celcom will access DNB's 5G network under the Agreement for a period of 10 years. As one of the leading telecom service providers in the country, Celcom strives to serve their customers with the latest technology, and the Agreement will enable Celcom to provide 5G services to its customers.



DIGI.COM BERHAD

The Board of Directors of Digi.Com Berhad **(DIGI)** wishes to announce that Digi Telecommunications Sdn Bhd, a wholly owned subsidiary of Digi.Com

Berhad, has on 30 October 2022 executed an Access Agreement with Digital Nasional Berhad for access to the 5G Single Wholesale Network. This agreement will enable Digi Telecommunications Sdn Bhd to enrich its current portfolio of services with the gradual deployment of 5G retail services for consumer and enterprise customers. Digi Telecommunications Sdn Bhd is subscribing to Digital Nasional Berhad's National 5G Wholesale Network Product for a period of 10 years and having the option to purchase future 5G wholesale services to be rolled out by Digital Nasional Berhad, to develop innovative 5G enterprise and value-added services to serve customer needs. The 5G Single Wholesale Network policy and signing of the Access Agreement may lead to a gradual shift in Digi's operating model away from the traditional network ownership model towards a radio network leasing model, as 5G traffic grows.

FRIDAY NOV 04, 2022 Inveșt | 47



HUA YANG BERHAD

On behalf of the Board of Hua Yang Berhad (HUAYANG), UOBKH wishes



to announce that 88,000,000 Rights Shares and 88,000,000 Warrants issued pursuant to the Rights Issue with Warrants were listed and quoted on the Main Market of Bursa Securities with effect from 9.00 a.m. on Monday, 31 October 2022, marking the completion of the Rights Issue with Warrants. Pursuant to the Rights Issue with Warrants, the collective shareholdings of HHSB and the PACs in Hua Yang Berhad have increased from 114,698,098 HYB Shares representing 32.58% of the issued share capital of HYB as at the Entitlement Date to 154,239,182 HYB Shares representing 35.05% of the enlarged issued share capital of HYB as at 31 October 2022. Further, as at 31 October 2022, the collective warrant holdings of HHSB and the PACs in HYB comprise 39,541,084 Warrants representing 44.93% of the total number of Warrants in HYB.



MAXIS BERHAD

The Board of Directors of Maxis Berhad (MAXIS) wishes to announce that pursuant to section 223 of the Companies Act

2016 and para 10.07 of the Bursa Main Market Listing Requirements, Maxis will be seeking shareholders' approval in respect of the proposed entry into the 5G Access Agreement with Digital Nasional Berhad. The Board has assessed the governance requirements and in reliance on professional advice, believes it is mandatory for Maxis to seek shareholders' approval given the nature of the Access Agreement and

the substantial undertaking involved. Maxis is committed to playing an active and leading role in bringing 5G to the nation in line with the Government's digital ambitions through Digital Nasional Berhad's network. The Company looks forward to bringing the best of 5G services and converged solutions to all its customers and is focused on launching 5G as part of its suite of offerings in the near future, subject to shareholders' approval. Maxis intends to complete the approvals process by January 2023, and commercially launch 5G related products and services soon after.

FRIDAY NOV 04, 2022 **Invest** | 48

TTODIIOL MOBILIA HOLDINGS BERHAD

On behalf of the Board of Mobilia Holdings Berhad (MOBILIA), HLIB wishes to announce that the listing of and quotation for the entire issued share capital and Warrants of Mobilia have been transferred from ACE Market to Main Market of Bursa Securities with effect from 9:00 a.m. on Thursday, 3 November 2022, marking the completion of the Transfer Listing.

OPTIMAX New Vision New Life® OPTIMAX HOLDINGS BERHAD

On behalf of the Board of Directors of Optimax Holdings Berhad (**OPTIMAX**), Affin Hwang IB wishes to announce that the listing of and quotation for the entire issued share capital and outstanding warrants 2021/2026 of Optimax have been transferred from the ACE Market to the Main Market of Bursa Securities with effect from 9:00 a.m. on Thursday, 3 November 2022, marking the completion of the Transfer.

TM

TELEKOM MALAYSIA BERHAD

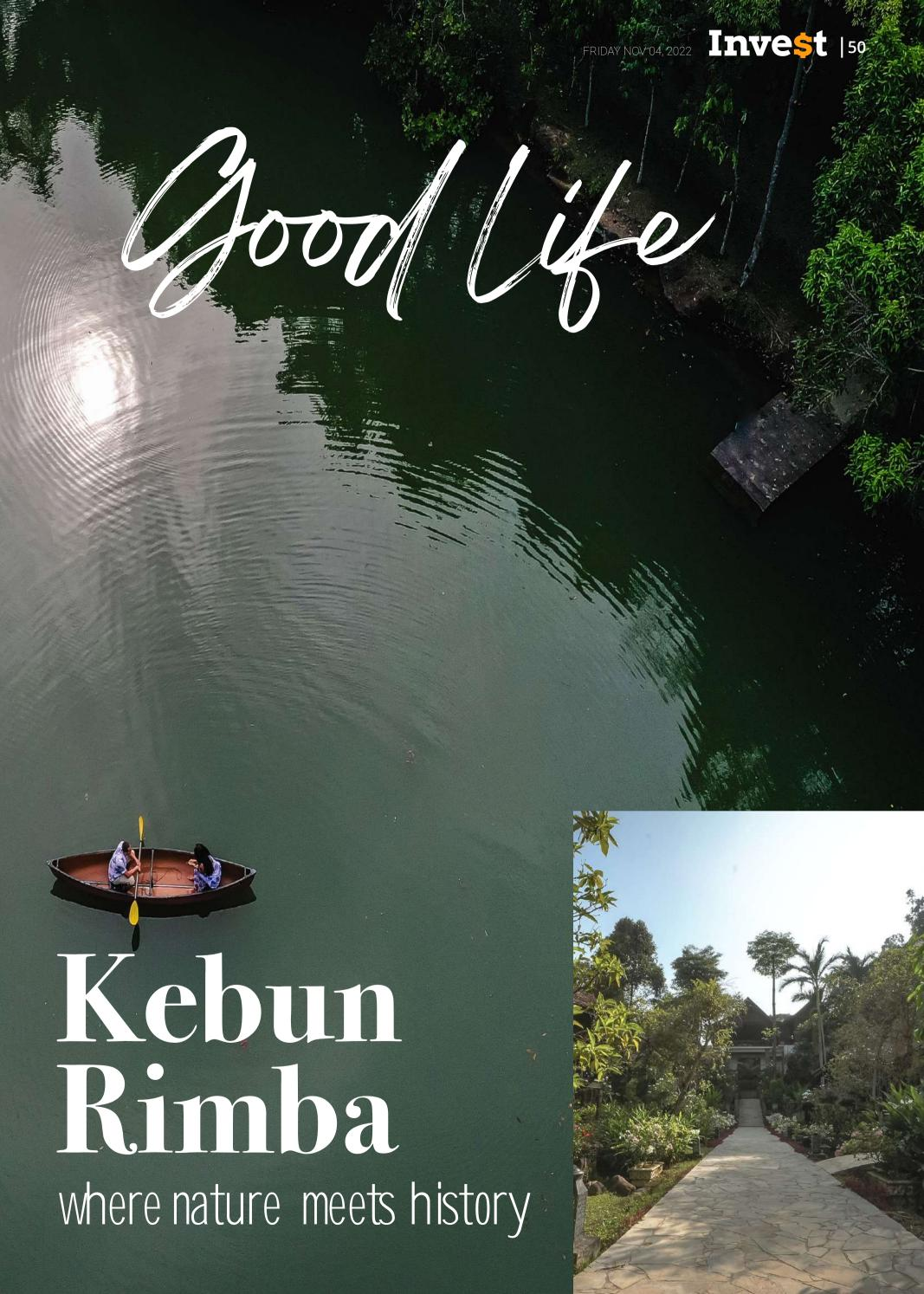
Telekom Malaysia Berhad **(TM)** wishes to announce that it has, on 30 October 2022, executed the Access Agreement with Digital Nasional Berhad to

subscribe to Digital Nasional Berhad's regulated 5G services including, but not limited to the National 5G Wholesale Network Product. Under the Access Agreement, Digital Network Berhad will provide the National 5G Wholesale Network Product which is a base product on the DNB 5G Access Network. TM must subscribe to the National 5G Wholesale Network Product in order to gain access to other 5G services offered by DNB. The Access Agreement covers all negotiated and agreed terms and conditions for the Services, which, amongst others, sets out the commercial terms, technical requirements, service design, service levels, the target capacity and associated charges.

The signing of the Access Agreement demonstrates TM's commitment to long-term value creation for its stakeholders by leveraging on 5G technology to deliver best-in-class connectivity, solutions and customer experience. 5G will accelerate TM's aim in offering Fixed-Mobile Convergence and advanced digital solutions to meet the dynamic and growing needs of communities, enterprises, industry and nation. With approximately 2.9 million fixed broadband subscribers as of the first half of 2022, the provisioning of 5G services will enhance TM's position as the preferred partner in accelerating the adoption of Fixed-Mobile Convergence via 5G and fixed broadband solutions. Through TM's comprehensive network infrastructure, innovative products and services, the upskilling and acquisition of technology talents, TM is well-placed to support the nation's digital economy aspirations. In addition to enabling the 5G ecosystem as a partner to DNB for faster infrastructure roll-out, TM will also serve as a key Fixed-Mobile Convergence provider towards realising Malaysia's Digital Economy aspirations.

Upcoming PO										
NAME OF COMPANY		PERIOD		LISTING	DATE OF					
	OPENING CLOSING		(Per Ordinary Share)	SOUGHT	LISTING					
LEFORM BERHAD	26 Oct 2022	11 Nov 2022	RM0.23	ACE MARKET	22 Nov 2022					
INFOMINA BERHAD	1 Nov 2022	11 Nov 2022	RM0.40	ACE MARKET	25 Nov 2022					


The information in the Investor Relations page is extracted from individual companies' announcements in www.bursamalaysia.com. The information on this page is provided as a service to readers. We assume no liability for damages resulting from or arising out of the use of such information. Whilst every effort is made to ensure accuracy, the information presented has been simplified for your reading pleasure. Readers are advised to read the original and complete filings on the Bursa Malaysia website at https://www.bursamalaysia.com/market_information/announcements/company_announcement



FRIDAY NOV 04, 2022 **Inveșt** | 51

Secure a secure a secure and the sec

Another ubiquitous nature-inspired getaway, you may think, but Kebun Rimba is far from it. With only 50-acres developed for human consumption, this private, exclusive estate can only accommodate about 30 guests. Its five villas, situated along the contours of the area's natural topography, are a combination of culture, tradition, spirituality, history, nature, art and hospitality. To fully encapsulate the majesty of Kebun Rimba, you have to be there. And then you will learn what Dutch artist Rembrandt meant when he said 'Choose only one master – nature."



While nature may be its overarching theme, Kebun Rimba is history incarnate. The curators quite literally relocated two old Malay homes - roof, structure and stilts, restoring it to its intended glory, to again bask in the laughter of happy dwellers. The 150-year old Rumah Penghulu, once the





FRIDAY NOV 04, 2022 **Invest** [52]

home of a village headman in Kedah was painstakingly relocated, piece by piece and re-assembled to celebrate its vernacular architecture and the heritage of its traditional carvings. Spending a night in the villa that sleeps 4 to 6 people is like a walk back in time, right down to the semi open-air bathroom, meant to preserve the traditional feel of the late 1800s.

The other original, re-assembled structure on the estate is Rumah Nordin, the home of Nordin Ahmad, a famed Malaysian actor of the 1950s era. Reminiscent

of the traditional Malay homes of that time, this house has an open floorplan that can sleep 2 to 4 people.

These two villas, and Rumah Kedah, also a traditional Malay kampong house, are collectively known as Old Malaya. A quaint set-up that will take you back to the pre-independence kampong days, minus the Makciks in sarong.

FRIDAY NOV 04, 2022 Invest | 53


To Shaheera Shahab, who runs the establishment with her husband Zhenia Pestin, Kebun Rimba is quite literally her home.

"This was our weekend home. Growing up, we used to come here and ride horses and spend our weekends just running around and jumping in the river. We moved from one sort of cowshed to a little house that my dad built, to the house you see today that he envisaged," she reminisced.

THIS IS THE PLACE THAT MUSTAFFA BUILT

Shaheera was referring to the Grand Villa, the first and largest accommodation on the estate, with six rooms and a private pool. She explained that Kebun Rimba was built slowly over time. It took 30 years of conscientious reforestation to fell the rubber trees in the area and replant the native trees.

"My father bought the land bit by bit as his finances permitted, but the primary jungle had been cleared for rubber cultivation. He had the foresight then to reforest the area, to rebuild the natural habitat," she said.





Shaheera's father, Kebun Rimba's founder is Dato' Syed Mustaffa Shahabudin, who is also the driving force behind the conversion of the old dilapidated buildings along Jalan Raja Chulan into the hugely popular, heritageinspired restaurants, Old Malaya.


"Kebun Rimba was not always meant to be a resort, but we have this gem that we have enjoyed over the years, so why not share it with the public," she explained.

Shaheera also pointed out that it was a was a good business decision to let the place run itself, without the family having to upkeep the estate out of their own pockets.

"But it was bittersweet when the first guests arrived. This was our place, now there are times we don't even have a place to stay when we go there. It's nice to see

the public enjoying it, but it's still bittersweet...you know?" Shaheera confided, eyes glazed over with memories.

Kebun Rimba is also located on the access trail to the river and waterfall. Nevertheless, Shaheera said they do not restrict the local hiking guides from using the trail and have even paid them to take their guests up the mountains.



The founder's daughter emphasises that Kebun Rimba is built like a home, not 'purposefully built as a resort' so every area is sectioned off and gives you privacy and exclusivity.

"Lets say you are renting out the pool villa, you will have private and exclusive access to those three rooms by the pool," she elaborated, adding that the other villas, Rumah Nordin, Rumah Penghulu, Rumah Kedah and the Pines were rented out as individual units.

"Every spot in Kebun Rimba suits different people. You can have a touch of nostalgia in a really old house with history, or pool villas, which are more luxurious and more modern. We've got a little bit of different nooks and crannies in different places for everyone, where they can enjoy and immerse themselves in nature. We've got plenty of areas to walk on – we have the orchard, the nursery," she revealed excitedly.

FRIDAY NOV 04, 2022 Inveșt | 57

Prices for a stay at Kebun Rimba average RM400 to RM700 per room, while a villa, such as Rumah Penghulu, which houses approximately four guests can be rented for RM1,200 per night and houses 4 – 6 guests.

TANARIMBA: LEAVE THE ROAD, TAKE THE TRAILS

For those seeking the congenial company of nature, Shaheera Shahab tells Inve\$t of the chance to purchase a plot of land in Janda Baik to build their own home in the wilderness.



Tanarimba was founded by Dato' Syed Mustaffa Shahabudin, Shaheera's father and his partner, Ngan Ching Woo, as an eco-living project. Since it started, about 600 acres have been taken up by private owners and developed into homes and a sprinkling of commercial development such as a couple of restaurants, and an art gallery.

"In total we oversee 5,899 acres of forest reserve, with a total development area of 1,400 acres," Shaheera explained adding that Tanarimba's core business is selling land.



The fathers recently passed over the reins to Shaheera and Ngan's daughter, Lisa Ngan.

This eco-living concept promotes co-existence with nature, with minimal modern amenities. There are no shops, but there are roads with

streetlights, waste management and sanitation services, all independently run by Tanarimba management for a small fee.

According to Shaheera, the natural elements of the jungle are retained to encourage the presence of the jungle's inhabitants. So you may see animals walking around, ranging from various types of monkeys, hornbills, deer and many types of birds.

"If you plant the right plants, it attracts a particular animal. My dad knows which plant has its purpose and so everything is carefully curated here. It's the circle of life, the birds droppings attract other animals that come to eat it and so on. It is a whole ecosystem," she explained.


She pointed out that the aspiration in this development is to avoid anything that is destructive, for example boulders are not blasted but removed.

"We avoid developing at one go, but we do it in phases. We have sold only 600 acres and the remaining 800 acres will only be released in stages," explained Shaheera.

This allows better control over construction activities, and facilitates infrastructure construction to be prepared based on requirements.

"We don't start out development from top to bottom, this disrupts the ecosystem. We build from bottom up, and we follow

There are different nooks and crannies in Kebun Rimba for everyone, where they immerse themselves in nature.






FRIDAY NOV 04, 2022

the terrain and try not to fell too many trees. If we do fell any, we try to use them in our development," said Shaheera.

In sharing her vision for the enclave, the plucky entrepreneur reveals that she is seeking investors to embark on an eco-inspired development either via a joint venture or outright investment to create a wellness centre, a sports and recreation centre or a clubhouse of sorts offering tennis and gym facilities for instance.



To preserve the ecosystem, Mustaffa avoids developing at one go, but does it in phases, building from bottom up and following the terrain

<image>

It was bittersweet when the first guests arrived. This was our place, now there are times we don't even have a place to stay when we go there - Shaheera

"I also envisage small agri-ventures, like microfarms and perhaps a grocery store," she elaborated.

How to get there:

KEBUN RIMBA

Lorong Cheringin 1 Kampung Cheringin, Kampung Janda Baik, 28750 Bentong, Pahang Phone: 012-365 2121 Website: <u>https://kebunrimba.com/</u>

FRIDAY NOV 04, 2022 **Inveșt** | 59

INDULGE

B reitling's all-purpose watch for your every pursuit, at home both on the red carpet and at the beach. Introduced in 1984, the Chronomat celebrated Breitling's centenary in style and marked the return of the mechanical chronograph. Nearly forty years later, the Chronomat still represents purpose, action and style. For more info and prices, visit <u>https://www.breitling.com/my-en/watches</u>



For Him

Breitling's supercharged watch for every pursuit. Inspired by the original 1980s timepiece that Breitling created for the hotshot Frecce Tricolori aerobatic squadron, the Super Chronomat is the boldest in the Chronomat watch family. It comes in several color and metal variations (stainless steel, 18k red gold and platinum) and features ceramic inserts on the bezel, chronograph pushers and crown. Select from either the iconic metal Rouleaux bracelet or a rubber Rouleaux-inspired strap, matched with a folding clasp. The Super Chronomat B01 44 is powered by the Breitling Manufacture Calibre 01, a COSC-certified chronometer.

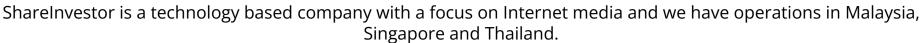
BREITLING

8

for Her

The Super Chronomat Automatic 38 is designed to make a statement, whether paired with a power suit or a t-shirt and jeans. You can tell a Super from the rest of the Chronomat family by the ceramic rider tabs and crown, and the rubber rouleaux bracelet only available with this supercharged line. Aside from its enhanced presence, the Automatic 38 also has a radiant side. Oversized lab-grown diamonds make the rounds of its 18k red gold or stainless-steel bezel. Its dial colors add just the right amount of eye candy. Pair a favorite shade with a choice of bracelet or strap.

CAREER WITH US



We are the market leader in providing a combination of market data, analysis and news on various platforms to traders and investors.

Our websites include <u>www.shareinvestor.com</u> and <u>www.bursastation.com</u>. More information about our products and services can be found at <u>www.shareinvestorholdings.com</u>

We're looking for Drupal Developers who will be in charge of front-end development and backend/module development. This role requires expertise in PHP, HTML, CSS, JS, and an eye for design aesthetics. The candidates should be familiar and have a passion working with content management systems.

Interested candidates are encouraged to apply with full resume, present and expected salary and a recent photograph. Please send these to <u>hr.my@shareinvestor.com</u> for processing. ShareInvestor regrets that only shortlisted candidates shall be notified.

Drupal Developers (2 vacancies)

Job Responsibilities:

- Active participation in all UI / UX decisions
- Contribute actively to the continuous development and maintenance of development projects
- Enhance Drupal development quality
- Provide solutions to issues and suggestions for improvements.
- Designing and implementing new features to the system
- Ensuring optimal performance

Required Skills:

- At least 3 years of Drupal Theming and Front-End Development experience
- Proficient in PHP, HTML5/XHTML, CSS, Javascript, jQuery, AJAX, XML, Json
- Good Diploma/Degree in Computer Science/Computer Engineering.
- Experience working with Drupal's main modules, such as CTools, Views, Rules, Webform, and so on
- Ability to create custom Drupal modules
- Strong troubleshooting skills to fix bugs

Benefits:

- Career & growth opportunities
- Interesting projects
- Medical Insurance
- Incentives

Ruby on Rails Developer (1 vacancy)

Job Responsibilities:

- Develop quality web-based software modules on schedule with a focus on Ruby and Ruby on Rails applications.
- Explore and utilize the latest web-based technologies.
- Document design specifications, logic concepts and module description.
- Maintain and enhance existing web-based applications.

Required Skills:

- Experience in web-based programming/scripting is essential. Candidate must be able to explain clearly technical aspects of his/her past experiences and projects.
- Passion for programming and desire to learn new languages like Go.
- Good Diploma/Degree in Computer Science/Computer Engineering.
- Able to work well in a team and be able to follow documentation and coding standards.
- Knowledge in any of the following would be an added advantage
 - Ruby and Ruby on Rails Framework
 - Javascript and jQuery library
 - Go
 - Perl

CAREER WITH US

FRIDAY NOV 04, 2022 Invest | 62

Application Developer (C++/STL) (1 vacancy)

Job Responsibilities

- Deliver quality software modules on schedule.
- Document design specifications, conceptions, module description.
- Maintain and enhance existing applications.

Required Skills:

- Passion for programming and desire to learn.
- Good Diploma/Degree in Computer Science/Computer Engineering.
- Skills in C++ is essential.
- Experience with Visual Studio, networking stack and Golang would be an advantage.
- Proactive, resourceful and self-motivated with strong analytical skills.
- Good interpersonal, written and communication skills.
- Able to work with little supervision.

Graphic Designer (1 vacancy)

Vacancy Filled

Job Responsibilities

- Conceptualise and create visual artwork for inhouse publications, promotional posters, web banners, social media posts, infographics, and other marketing collaterals
- Understand creative directions and objectives
- Experienced in desktop publishing
- Meticulous with housekeeping and good organisational skills to manage design assets

Required Skills

- Diploma / Degree in Advertising/Visual Communications, Graphic Design or equivalent
- Minimum 2 years of Designer experience
- Highly proficient with Adobe CC apps (Adobe InDesign, Illustrator, Photoshop, etc) and Microsoft Office software
- Proven experience in graphic design with a strong portfolio
- Video production and web design experience will be an advantage

Marketing Executive (1 vacancy)



Job Responsibilities

- Assist MarCom Manager in all marketing undertakings
- Coordinating with all relevant parties to ensure timely delivery of projects
- Manage social media assets and digital marketing campaigns
- · Execution of online & on-ground events

Required Skills

- Graduate with Degree/Diploma in any Marketing disciplines.
- Minimum 1 year experience
- Excellent command of English and BM, both written and spoken.
- Familiar with digital platforms. (Google, Facebook, YouTube, LinkedIn, Instagram, WhatsApp and Telegram).

Interested candidates are encouraged to apply with full resume, present and expected salary and a recent photograph. Please send these to <u>hr.my@shareinvestor.com</u> for processing. ShareInvestor regrets that only shortlisted candidates shall be notified.