A Weekly e-Publication by SHAREINVESTOR.com



- 03 LEADERBOARD
- 05 SHARIAH HOT STOCKS
- 07 COMPANY SPOTLIGHT
- 09 SHARIAH MOMENTUM UP STOCKS
- 11 NON SHARIAH HOT STOCKS
- 13 UP TRENDING STOCKS

- 15 GROWTH STOCKS
- 16 DIVIDEND STOCKS
- 17 BROKERS' CALL
- 18 LONG COMPANIES
- 20 MARKET SENTIMENTS
- 23 REGIONAL MARKETS

- 24 BEHIND THE ACTION
- 29 FROM THE OBSERVER
- 32 INSIDER ACTIVITY
- 36 INVESTOR RELATIONS
- 39 CAREERS AT SHAREINVESTOR



Invest with Knowledge

#### **CORPORATE**

Managing Director (Malaysia) & Publisher **Edward Stanislaus** 

edward@shareinvestor.com

#### **SALES & MARKETING**

Director

Elizabeth Tan

elizabeth.tan@shareinvestor.com

#### Online IR

Manager Letticia Wong

letticia.wong@shareinvestor.com

#### **Advertising & Sponsorship Sales**

Manager

Sharon Lee

sharon.lee@shareinvestor.com

#### MARKET DATA ANALYTICS

(marketdata.my@shareinvestor.com)

**Account Manager** 

Heidee Ahmad heidee.ahmad@shareinvestor.com

Coordinator Watie Nordin

watie.nordin@shareinvestor.com

#### **MARKET DATA ANALYTICS** & EDITORIAL

Market Data & Media Coordinator Silas Emmanuel Joseph

silas.joseph@shareinvestor.com

#### **MARKET DATA ANALYTICS** & EDITORIAL

Market Data Analyst

Nickson Aw

nickson.aw@shareinvestor.com

#### **MARKETING COMMUNICATIONS**

Marcomm Manager

Danny Ng

#### **CREATIVE & DESIGN**

Manager Andric See Asst. Manager Ivy Yap Web Developer Nurul Atiqah Aiman Jasmin

Izwan Rusli

#### **IT APPS**

**Project Manager Amir Yusoff** Sr. Software Engineer Mohd. Qasem Software Engineer Lian Kok Keong

#### **FINANCE, ADMIN & HR**

Manager | Shireen Goh Sn. Accounts Executive | Jessie Ho Accounts Assistant | Ng Jin Yng

#### SHAREINVESTOR HOLDINGS

Chairman Patrick Daniel **Group CEO** Christopher Lee **Group COO** Lim Dau Hee **Group CFO** | Teo Siew May



GIVE A MAN A FISH AND YOU FEED HIM FOR A DAY; TEACH A MAN TO FISH AND YOU FEED HIM FOR A LIFETIME

ShareInvestor Malaysia Sdn. Bhd. (200001023956) (526564-M) (Formerly known as SI Portal.com Sdn. Bhd.) Unit No. DF2-07-03A. Level 7,

Persoft Tower, 6B Persiaran Tropicana, 47410 Petaling Jaya, Selangor Darul Ehsan.

Hotline : 603 7803 1791 : 011 6343 8939 Mobile : 603 7803 1792

Website: www.ShareInvestor.com.my

www.ShareInvestorHoldings.com

www.Facebook.com/ShareInvestorMalaysia



# SHAREINVESTOR WEBPR



C<sup>2</sup> Chart is WebPro's new feature-packed technical analysis tool for the modern stock investor





### Over 100 Indicators

Select your preferred indicators to best suit your technical strategies



### **Drawing Tools**

Multiple drawing tools to easily identify chart patterns



### **Events Indicators**

Key events can be pinned onto your charts for a better overview



### Compare Tool

Conveniently compare multiple stock prices at the same time



### Historical Data

Extract price data from over 30 years



### **Over 10 Chart Styles**

Various charts to suit your preferred style



### No App Needed

Access your charts from any computer or mobile



### Easy Zoom

Intuitive zooming function on charts



# www.shareinvestor.com - market data at your fingertips



# ShareInvestor WebPro (www.shareinvestor.com/my) Prices > Stock Prices > Bursa > click Stocks tab

- 1. mouse over Ranking > select Top Active > all Shariah stocks are denoted with an [S] > mouse over Column Layout > select Edit Customs > select Name > select Volume > select Last Done Price > Mouse Over Column Layout > select Custom
- 2. mouse over Ranking > select Top Turnover > all Shariah stocks are denoted with an [S] > mouse over Column Layout > select Edit Customs > select Name > select Last Done Price > select Value > Mouse Over Column Layout > select Custom
- 3. mouse over Ranking > select Top Gainers (Over 5 Trading Days) > mouse over Column Layout > select Edit Customs > select Name > select Last Done Price > select 5 Days Change > select 5 Days % Change > Mouse Over Column Layout > select Custom
- 4. mouse over Ranking > select Top Losers (Over 5 Trading
- 5. mouse over Ranking > select Top % Gainers (Over 5 Trading Days)
- 6. mouse over Ranking > select Top % Losers (Over 5 Trading

#### Shariah Top Actives (as at Yesterday)

Name	Price (RM)	Volume
SAPNRG [S]	0.060	2,967,618
MNC [S]	0.015	869,533
TOPGLOV [S]	1.260	724,421
WIDAD [S]	0.360	428,067
YONGTAI [S]	0.095	406,582
SERBADK [S]	0.105	348,828
G3 [S]	0.045	343,708
VC [S]	0.190	291,738
DNEX [S]	0.995	268,757
JETSON [S]	0.250	263,928

#### **Shariah Top Turnover** (as at Yesterday

Name	Price (RM)	Value (RM)	
rume	Trioc (ruii)	, ,	
PCHEM [S]	9.990	93,529,898	
TOPGLOV [S]	1.260	93,049,248	
INARI [S]	2.840	53,138,242	
PMETAL [S]	5.460	37,193,495	
WPRTS [S]	3.670	34,658,826	
HIBISCS [S]	1.280	31,851,872	
DNEX [S]	0.995	26,702,733	
HENGYUAN [S]	6.300	26,160,220	
KLK [S]	25.960	24,375,738	
MRDIY [S]	3.210	21,750,980	

### **Top Gainers** (over 5 Trading days as at Yesterday)

Name	Price (RM)	Change (RM)
PECCA	2.930	+2.202
PETDAG	22.500	+1.380
MPI	32.400	+1.300
HLFG	19.920	+0.660
TEXCHEM	3.880	+0.440
PETRONM	6.800	+0.420
PETGAS	16.900	+0.420
CHINWEL	1.850	+0.400
PADINI	3.450	+0.400
PIE	3.160	+0.390

**Top % Gainers** (over 5 Trading days as at Yesterday)

Name	Price (RM)	Change (%)
PECCA	2.930	+302.47
РНВ	0.010	+100.00
YONGTAI	0.095	+58.33
SRIDGE	0.160	+45.45
JETSON	0.250	+35.14
DGB	0.020	+33.33
GIIB	0.100	+33.33
CENSOF	0.310	+31.91
CHINWEL	1.850	+27.59
EDUSPEC	0.025	+25.00

#### **Top Losers** (over 5 Trading days as at Yesterday)

Name	Price (RM)	Change (RM)
AJI	12.500	-1.200
NESTLE	133.300	-1.100
PPB	16.400	-0.860
F&N	20.000	-0.700
BAT	12.200	-0.460
SOP	5.430	-0.460
DLADY	33.100	-0.400
GENP	7.370	-0.380
PANAMY	27.660	-0.380
CHINHIN	3.480	-0.340

Top % Losers (over 5 Trading days as at Yesterday)

Name	Price (RM)	Change (%)				
G3	0.045	-35.71				
ANZO	0.010	-33.33				
FINTEC	0.010	-33.33				
VERTICE	0.130	-33.33				
DOLMITE	0.025	-28.57				
DIGISTA	0.100	-25.93				
MNC	0.015	-25.00				
SAPNRG	0.060	-20.00				
MCLEAN	0.205	-19.61				
TOYOVEN	0.545	-19.26				

Disclaimer: The information on this page is provided as a service to readers. It does not constitute financial advice and/or any investment recommendations. Past performance is not indicative of future







StromWatch Asia

Tele: +65.9817.3378 Email: ll.stromasia@gmail.com





### Price & Volume Distribution Charts (as at Yesterday)

**Technical Analysis** 

DEFINITION: Shariah compliant stocks with Technical Analysis showing 5-days & 10-days Moving Average Price below Yesterday's Close over past 3 days and with Volume Spike.

CHART GUIDE: Volume Distribution Chart is a statistical interpretation of the current sentiment on each stock in graphical format. The highest bar categorized as >150k is likely to be traded by institutions or super dealers, while the lowest bar categorized as <15k usually represents retail investors. "Buy Up" refers to more buyers snatching up the lots queued at selling price. "Sell Down" refers to sellers selling their shares to the buying queue





ShareInvestor WebPro > Screener > Market Screener (FA &

#### TA)>select BURSA>add criteria

- Technical Analysis Conditions tab select (i) Moving Average Below Close (ii) Volume Spike
- Fundamental Analysis Conditions tab >select (iii) Revenue
   Prices & Other Conditions tab > select (iv) Is Shariah Compliant
- Technical Analysis Conditions tab select (v) Moving Average
- Technical Analysis Conditions tab select (vii) Moving Average

#### B. Conditions (Criteria Filters)

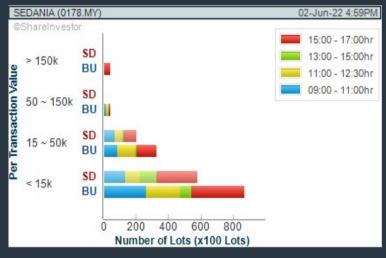
- 1. Moving Average Below Close select (MA) type (5) below close price for type (3) days
- 2. Volume Spike Volume type (1) greater than type (5) days average
- 3. Revenue ("000) select (more than) type (1) for the past select (1) financial year(s)
- 4. Is Shariah Compliant select Yes
- 5. Moving Average Below Close select (MA) type (10) below close price for type (3) days
- Last Done Price select (more than) type (0.3)
- 7. Moving Average Below Close select (EMA) type (5) below close price for type (3) days
- > click Save Template > Create New Template type (Shariah Hot Stocks) > click Create
- > click Save Template as > select Shariah Hot Stocks >
- > click Screen Now (may take a few minutes)
- > Sort By: Select (Vol) Select (Desc)
- > Mouse over stock name > Charts > click C2 Charts or Volume Distribution

### **SEDANIA INNOVATOR BERHAD (0178)**

#### C<sup>2</sup> Chart



# Analysis

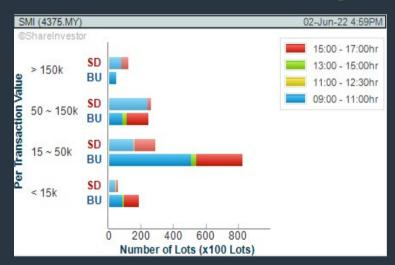


### **SOUTH MALAYSIA INDUSTRIES BERHAD (4375)**

#### C<sup>2</sup> Chart





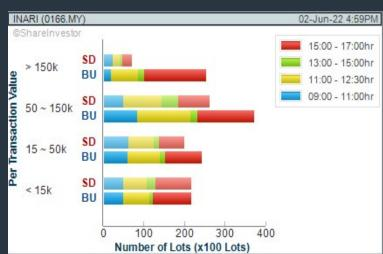


# **INARI AMERTRON BERHAD (0166)**

#### C<sup>2</sup> Chart







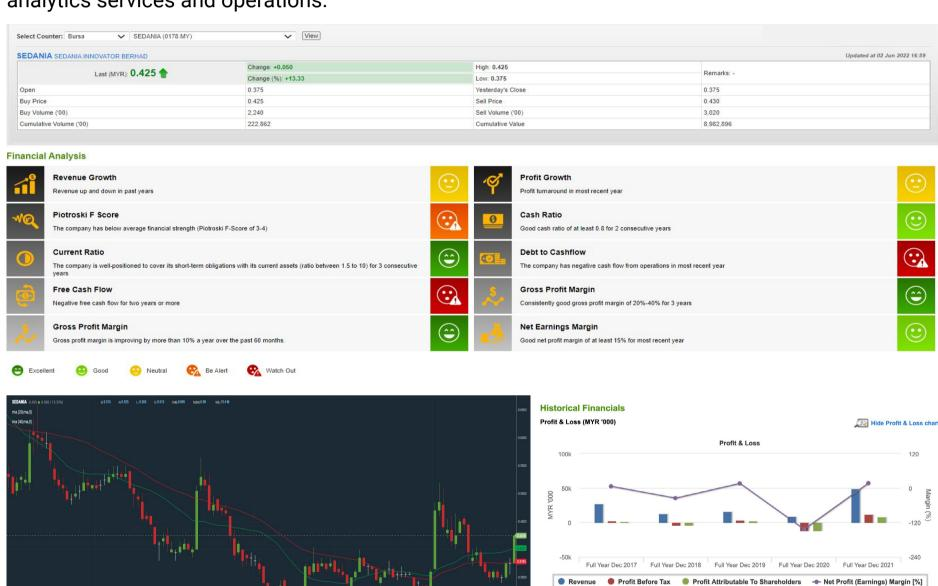
Disclaimer: The information on this page is provided as a service to readers. It does not constitute financial advice and/or any investment recommendations. Past performance is not indicative of future



#### **COMPANY BACKGROUND**

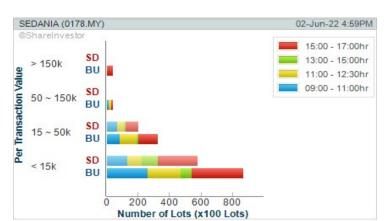
Sedania Innovator Berhad is engaged in the development of technology portfolio and in the provision of airtime sharing services. Its other segments include Health Technology, Financial Technology, Green technology and Sharing platform. It is also involved in the provision of Green Technology and Internet of Things (IoT) solutions for environmentally friendly products and services. Its Sharing platform provides the technology on Airtime sharing for telecommunications providers. Its other segment comprises provision of big data analytics services and operations.





#### **Key Statistics with Total Shareholder Returns**





WebPro 9-Days Free Trial Registration (worth RM9) Sign Up Now

Disclaimer: The information on this page is provided as a service to readers. It does not constitute financial advice and/or any investment recommendations. Past performance is not indicative of future results. We assume no liability for damages resulting from or arising out of the use of such information. It would be best if you did your own research to make your personal investment decisions wisely or consult a licenced investment advisor.





# **ShareInvestor** App is now available on iOS

Gain access to free data while on the move. Keep abreast with all company's movement and price trend, and more!

Prices of companies across 7 markets

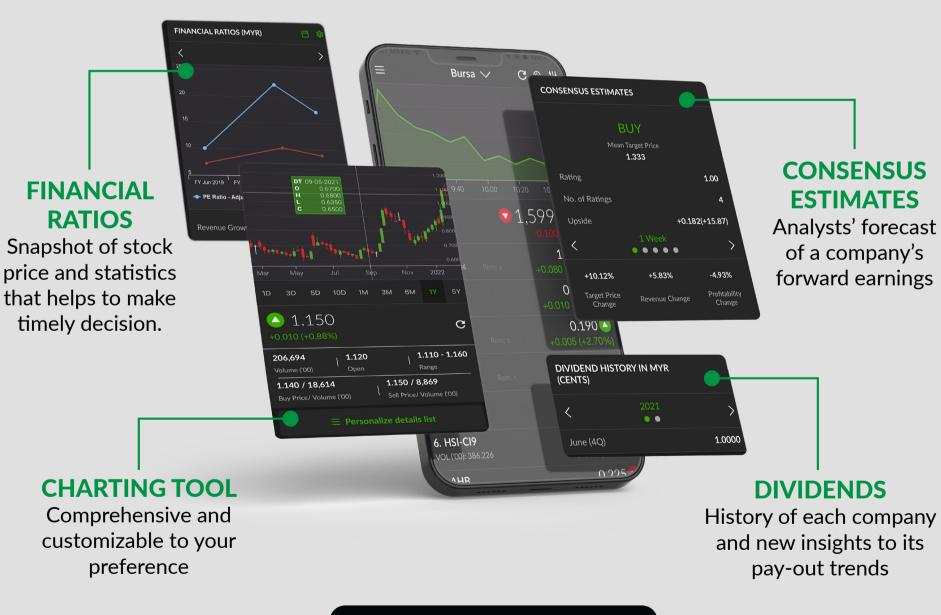
Company's **key** statistics and financial health

Latest company news and market movements

Recorded time and sales of every counter daily

**Events** Compilation of corporate actions

# ShareInvestor Station and ShareInvestor WebPro members rejoice! Log in and access even more features:







## Price & Volume Distribution Charts (as at Yesterday)

**Technical Analysis** 

**DEFINITION:** Shariah compliant stocks with Technical Analysis showing Bullish Momentum and Price Uptrend. The share price closed at the highest price yesterday. The typical price was higher than the previous day's typical price.

CHART GUIDE: Volume Distribution Chart is a statistical interpretation of the current sentiment on each stock in graphical format. The highest bar categorized as >150k is likely to be traded by institutions or super dealers, while the lowest bar categorized as <15k usually represents retail investors. "Buy Up" refers to more buyers snatching up the lots queued at selling price. "Sell Down" refers to sellers selling their shares to the buying queue.

SHAREINVESTOR **WEBPR** step-by-step GUIDE

ShareInvestor WebPro > Screener > Market Screener (FA & TA)>select BURSA>add criteria

#### A. Criteria

- · Fundamental Analysis Conditions tab >select (i) Revenue
- Technical Analysis Conditions tab select (ii) Average Volume
- Prices & Other Conditions tab > select (iii) Last Done Price Prices & Other Conditions tab > select (iv) Is Shariah Compliant
- Technical Analysis Conditions tab select (v) RSI Overbought · Technical Analysis Conditions tab select (vi) Moving Average
- · Technical Analysis Conditions tab select (vii) CCI Overbought
- **B. Conditions (Criteria Filters)**
- 1. Revenue ("000) select (more than) type (1) for the past select (1) financial year(s)
- 2. Average Volume type (1) days average volume greater than type
- 3. Last Done Price select (more than) type (0.3)
- 4. Is Shariah Compliant select Yes
- 5. RSI Overbought select RSI 1 above 99 for 1 days
- 6. Moving Average Below Close select (MA) type (10) below close
- 7. CCI Overbought select CCI (2) above (0) for (1) days
- > click Save Template > Create New Template type
- (Shariah Momentum Up Stocks) > click Create click Save Template as > select Shariah Momentum Up Stocks > click Save
- > click Screen Now (may take a few minutes) Sort By: Select (Vol) Select (Desc)

Mouse over stock name > Charts > click C2 Charts tab

or Volume Distribution

# Analysis

# **SEDANIA INNOVATOR BERHAD (0178)**

#### C<sup>2</sup> Chart

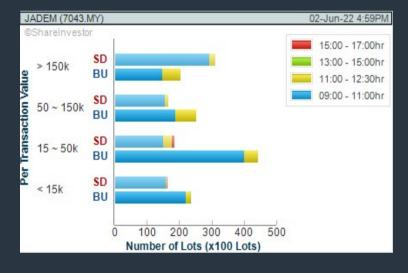




### **JADE MARVEL GROUP BERHAD (7043)** C<sup>2</sup> Chart



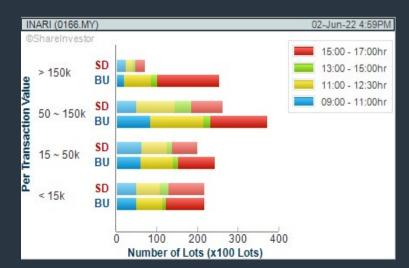




### **INARI AMERTRON BERHAD (0166)** C<sup>2</sup> Chart







Disclaimer: The information on this page is provided as a service to readers. It does not constitute financial advice and/or any investment recommendations. Past performance is not indicative of future



# **Smiley Grid**

# Are you struggling to analyse financial information? Do you find financial data overwhelming?

### Worry not, introducing our NEW feature, Smiley Grid

Smiley Grid makes the Factsheet fast and easy to understand.

It is a shortcut where key financial data have now been interpreted for you, and presented in easy-to-understand, colour coded icons.











With just a glance, you can easily identify strong or weak areas of a particular counter.

We do the analysis so you can make faster decisions.



Sign up for our 9 Days Free Trial and give it a try

9-Days FREE TRIAL WORTH (RM 9)



## Price & Volume Distribution Charts (as at Yesterday)

**Technical Analysis** 

**DEFINITION:** Stocks with Technical Analysis showing 5-days & 10-days Moving Average Price below Close over past 1 days and with Volume Spike

CHART GUIDE: Volume Distribution Chart is a statistical interpretation of the current sentiment on each stock in graphical format. The highest bar categorized as >150k is likely to be traded by institutions or super dealers, while the lowest bar categorized as <15k usually represents retail investors. "Buy Up" refers to more buyers snatching up the lots queued at selling price. "Sell Down" refers to sellers selling their shares to the buying queue.



ShareInvestor WebPro > Screener > Market Screener (FA & TA) >

- > click Add Criteria
- Technical Analysis Conditions tab select (i) Moving Average Below Close (ii) Volume Spike
- · Fundamental Ánalysis Conditions tab >select (iii) Revenue · Prices & Other Conditions tab > select (iv) Is Shariah Compliant
- Technical Analysis Conditions tab select (v) Moving Average
- · Prices & Other Conditions tab > select (vi) Last Done Price
- · Technical Analysis Conditions tab select (vii) Moving Average

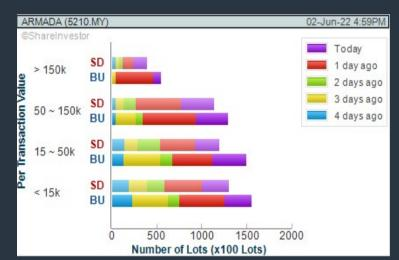
#### **B. Conditions (Criteria Filters)**

- . Moving Average Below Close select (MA) type (5) below close price for type (3) days
- 2. Volume Spike Volume type (1) greater than type (5) days average
- 3. Revenue ("000) select (more than) type (1) for the past select (1) financial year(s)
- 4. Is Shariah Compliant select NO
- 5. Moving Average Below Close select (MA) type (10) below close
- 6. Last Done Price select (more than) type (0.3)
  7. Moving Average Below Close select (EMA) type (5) below close
- > click Save Template > Create New Template type (Non-Shariah Hot Stocks) > click Create
- click Save Template as > select Non-Shariah Hot Stocks > click Save
- Sort By: Select (Vol.) Select (Desc.)
- Mouse over stock name > Charts > click C2 Charts tab or Volume Distribution

# Analysis

### **BUMI ARMADA BERHAD (5210)** C<sup>2</sup> Chart



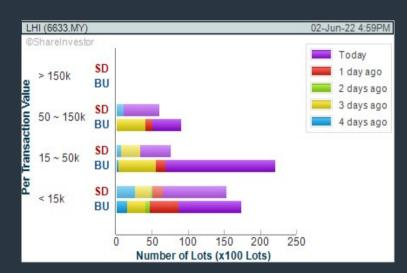


# **LEONG HUP INTERNATIONAL BERHAD (6633)**







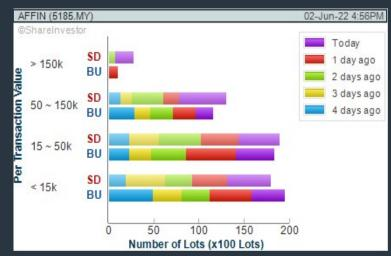


# **AFFIN BANK BERHAD (5185)**

#### C<sup>2</sup> Chart







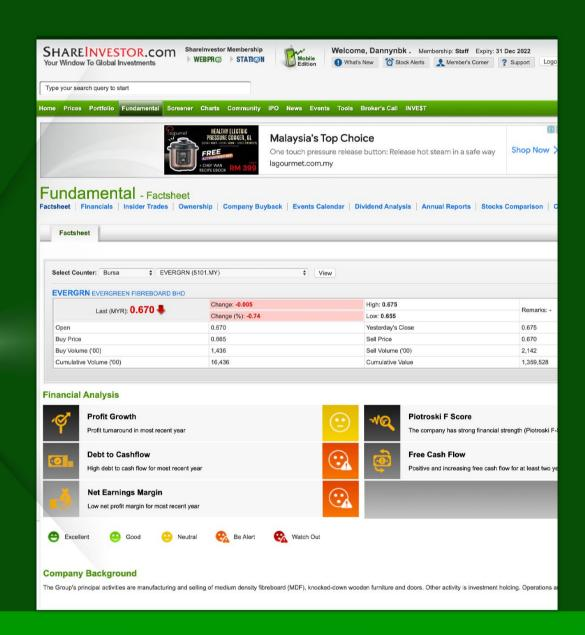
Disclaimer: The information on this page is provided as a service to readers. It does not constitute financial advice and/or any investment recommendations. Past performance is not indicative of future

# **COMPANY ANALYSIS AT YOUR FINGERTIPS**

Click the Analysis buttons to access the Factsheets of any company featured on the Hot Stocks, Momentum-Up, Up-Trending, Growth and Dividend Stocks pages.

# Invest with knowledge





Company Background Candlestick Chart

**Current Price** 

**Key Statistics** 

Peer Comparison Total Shareholder Returns

Price Movements IPO performance

Financial Reports Historical Price Data

**Latest News** 

More



Analysis @





### Price & Volume Distribution Charts (Over 5 trading days as at Yesterday)

**Technical Analysis** 

**DEFINITION:** Stocks with Technical Analysis showing Bullish Momentum and Price Uptrend

CHART GUIDE: Volume Distribution Chart is a statistical interpretation of the current sentiment on each stock in graphical format. The highest bar categorized as >150k is likely to be traded by institutions or super dealers, while the lowest bar categorized as <15k usually represents retail investors. "Buy Up" refers to more buyers snatching up the lots queued at selling price. "Sell Down" refers to sellers selling their shares to the buying queue.

**SHAREINVESTOR WEBPR** step-by-step

ShareInvestor WebPro > Screener > Market Screener (FA & TA) > select BURSA > add criteria

- > click Add Criteria
- Fundamental Analysis Conditions tab >select (i) Revenue
- Technical Analysis Conditions tab select (ii) Moving Average
- Technical Analysis Conditions tab select (iii) Average Volume Prices & Other Conditions tab > select (iv) Last Done Price
- Technical Analysis Conditions tab select (v) Moving Average
- Technical Analysis Conditions tab select (v) Moving Average **Bullish Crossover**

#### **B.** Conditions

- 1. Revenue select (more than) type (1) for the past select (1) financial
- 2. Moving Average Below Close select (MA) type (20) below close price for type (1) days
- 3. Average Volume type (5) days average volume type (10000) lots
- 4. Last Done Price select (more than) type (0.3)
- 5. Moving Average Below Close select (MA) type (10) below close
- 6. Moving Average Bullish Crossover select (MA) type (5) crossed above select (MA) type (10)
- > click Save Template > Create New Template type (Non-Shariah Up-Trending Stocks) > click Create Click Save Template As > select Non-Shariah Up Trending Stocks > click Save
- > click Screen Now (may take a few minutes)

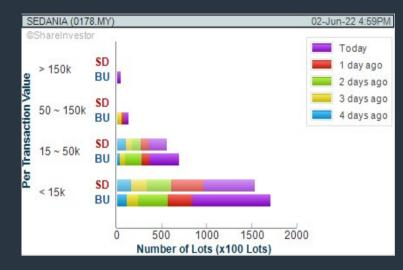
Sort By: Select (Vol) Select (Desc) Mouse over stock name > Charts > click C2 Charts tab

### **SEDANIA INNOVATOR BERHAD (0178)**

#### C<sup>2</sup> Chart



# **Analysis**



### **GENTING BERHAD (3182)**

#### C<sup>2</sup> Chart



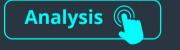


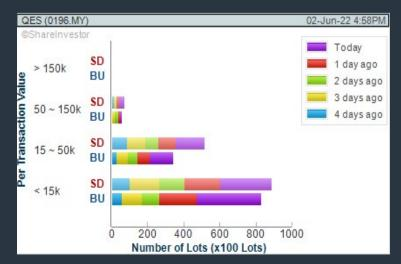


### **QES GROUP BERHAD (0196)**

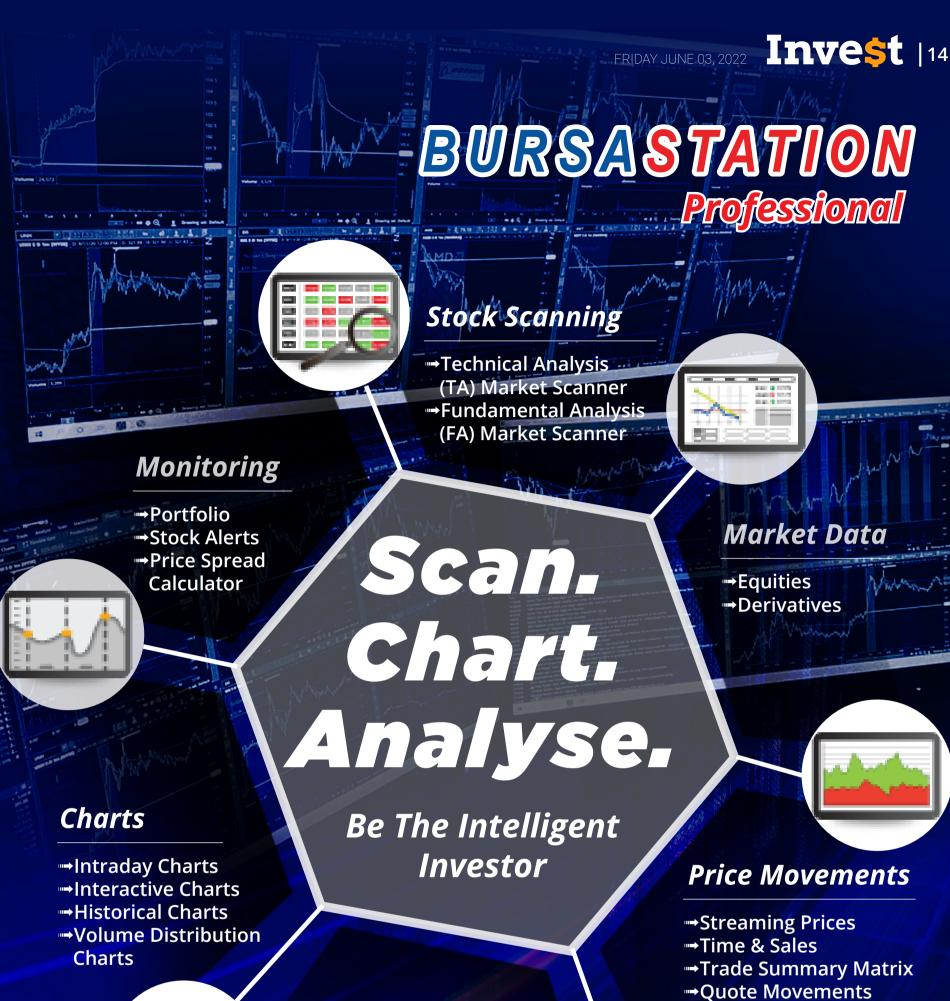
#### C<sup>2</sup> Chart







Disclaimer: The information on this page is provided as a service to readers. It does not constitute financial advice and/or any investment recommendations. Past performance is not indicative of future





# **Fundamentals**

- **→** Factsheets
- **→** Financials
- **→**Insider Trades



- →5 Levels Market Depth
- → Historical Price Download

Brought to you as a collaborative effort by ShareInvestor and Bursa Malaysia, BursaStation Professional is designed with you, the user, in mind, as a user-friendly yet full of powerful features that will appeal to investors/traders who need instant access to fundamental, technical, and trading data, anytime, anywhere. **BursaStation Professional** is a state-of-the-art Stock Market Tracker with Charting Software that places in your hands the power to make better investment decisions.

CLICK HERE TO START YOUR 14-DAYS FREE TRIAL



### Price & Total Shareholder Return (as at Yesterday)

**Fundamental Analysis** 

**DEFINITION:** Company revenue is growing and making good quality of earnings with positive Free Cash Flow.

CHART GUIDE: Total Shareholder Return (TSR) combines share price appreciation and distributions paid to show the total return to the shareholder expressed as a percentage.





ShareInvestor WebPro > Screener > Market Screener (FA & TA) > select BURSA > add criteria

#### A. Criteria

- 1.Fundamental Analysis Conditions tab >select (i) Free Cash Flow, (ii) Revenue Growth, (iii) Gross Profit (Earnings) Margin, (iv) Quality of Earnings, (v) Total Shareholder Returns
- > click Add Criteria
- 2. Fundamental Analysis Conditions tab > select (vi) Total Shareholder Returns
- > click Add Criteria

#### **B.Conditions (Criteria Filters)**

- 1. Free Cash Flow select (more than) type (1) for the past select (1) financial year(s)
- 2. Revenue Growth select (more than) type (1) for the past select (1) financial year(s)
- 3. Gross Profit (Earnings) Margin select (more than) type (30) % for the past select (1) financial year(s)
- 4. Quality of Earnings select (more than) type (1) for the past select
- (1) financial year(s) 5.Total Shareholder Return – select (more than) type (5) % for the
- past select (3) financial year(s) 6. Total Shareholder Return - - select (more than) type (5) % for the past select (5) financial year(s)
- > click Save Template > Create New Template type (Growth Companies) > click Create
- > click Save Template as > select Growth Companies > click Save
- > click Screen Now (may take a few minutes)
- > Sort By: Select (Revenue Growth) Select (Desc)
- > Mouse over stock name > Factsheet > looking for Total Shareholder Return

# **MENANG CORPORATION (M) BERHAD (1694)**



# **Analysis**

Period		Dividend Capital Received Appreciation		Total Shareholder Return		
	5 Days		+0.035		+6.54 %	
Short Term Return	10 Days	100	+0.030	0	+5.56 %	
	20 Days	100	-0.015	ı	-2.56 %	
	3 Months	12	-0.060		-9.52 %	
Medium Term Return	6 Months	120	-0.004		-0.70 %	
return il	1 Year	12	+0.150	_	+35.71	
	2 Years	100	+0.332		+139.50	
Long Term Return	3 Years	(27)	+0.267		+88.12	
	5 Years	25	+0.072	•	+14.46	
Annualised Return	Annualised	12	21		+2.74 %	

# **PETRONAS CHEMICALS GROUP BERHAD (5183)**





Period		Dividend Capital Received Appreciation		Total Shareholder Return		
	5 Days	(87)	+0.060	1	+0.60	
Short Term Return	10 Days	25	+0.010	l I	+0.10	
	20 Days	100	-0.230	II.	-2.25	
	3 Months	0.230	+0.220		+4.61	
Medium Term Return	6 Months	0.330	+1.591		+22.87	
Ketain	1 Year	0.560	+2.016		+32.30	
	2 Years	0.680	+3.538		+65.38	
Long Term Return	3 Years	0.860	+1.808		+32.61	
	5 Years	1.450	+2.876		+60.81	
Annualised Return	Annualised	12	2	_	+9.97	

# **TA ANN HOLDINGS BERHAD (5012)**





AANN (501:	2.MY)				
Period	Period		Capital Appreciation	Total Shareholder Return	
	5 Days	(15)	-0.210	1	-3.99 %
Short Term Return	10 Days	351	-0.410	•	-7.51 %
	20 Days		-1.100	•	-17.89 %
	3 Months	0.050	-0.310		-4.85 %
Medium Term Return	6 Months	0.250	+1.690		+57.74 %
Keturii	1 Year	0.350	+2.180		+88.15 9
	2 Years	0.500	+2.570		+123.79
Long Term Return	3 Years	0.550	+2.650	i .	+133.33 9
	5 Years	0.700	+1.580		+65.71 %
Annualised Return	Annualised	121	2		+10.63 %

Disclaimer: The information on this page is provided as a service to readers. It does not constitute financial advice and/or any investment recommendations. Past performance is not indicative of future



## Price & Total Shareholder Return (as at Yesterday)

**Fundamental Analysis** 

**DEFINITION:** Company is paying out dividend with low or moderate leverage.

CHART GUIDE: Total Shareholder Return (TSR) combines share price appreciation and distributions paid to show the total return to the shareholder expressed as a percentage.





ShareInvestor WebPro > Screener > Market Screener (FA & TA) > select BURSA > add criteria

#### A. Criteria

- > click Add Criteria
- Fundamental Analysis Conditions tab >select (i) Dividend Yield Fundamental Analysis Conditions tab >select (ii) Dividend Payout
- (Historical) Fundamental Analysis Conditions tab >select (iii) Total Debt To
- Equity
- Fundamental Analysis Conditions tab >select (iv) Total Shareholder Returns
- Fundamental Analysis Conditions tab >select (v) Total Share holder Returns
- Fundamental Analysis Conditions tab / >select (vi) CAGR of Dividend Per Share
- Fundamental Analysis Conditions tab >select (vii) CAGR of Dividend Per Share

#### **B. Conditions (Criteria Filters)**

- 1. Dividend Yield select (more than) type (1) % for the past select (1)
- 2. Dividend Payout (Historical) select (between) type (0.5) to type (1) times for the past select (1) financial year(s)
- 3. Total Debt to Equity select (less than) type (1) for the past select
- 4. Total Shareholder Return - select (more than) type (5) % for the past select (3) financial year(s)
- 5. Total Shareholder Return - select (more than) type (5) % for the past select (5) financial year(s)
- (30) % for the past select (5) financial year(s)
  7. CAGR of Dividend Per Share – select (more than) type (1) % for the past select (5) financial year(s)
- > click Save Template > Create New Template type (Dividend Companies) > click Create
- > click Save Template as > select Dividend Companies >
- > click Screen Now (may take a few minutes)
- > Sort By: Select (Dividend Yield) Select (Desc)
- > Mouse over stock name > Factsheet > looking for
- Total Shareholder Return

**Analysis** 

### **UNITED PLANTATIONS BERHAD (2089)**

#### C<sup>2</sup> Chart



#### UTDPLT (2089.MY) Capital Total Shareholder Return 5 Days 10 Days +0.42 % 20 Days -1.200 -7.64 % 3 Months 0.850 -0.517 +2.22 % 6 Months 0.850 +0.827 +12.27 % 1 Year 1.150 +0.669 +13.15 % 2 Years 2.000 +1.584 +27.75%

3 Years

5 Years

3.350

6.250

+2.314

+2.461

### **UCHI TECHNOLOGIES BERHAD (7100)**

#### C<sup>2</sup> Chart



# **Analysis**

+46.48 %

+72.36 %

+11.50 %

Period		Dividend Capital Received Appreciation		Total Shareholder Return		
	5 Days		+0.090	1	+2.98 %	
Short Term Return	10 Days		+0.110	1	+3.67 %	
	20 Days	141	+0.070	1	+2.30 %	
	3 Months	-	+0.030	ı	+0.97 %	
Medium Term Return	6 Months	0.090	+0.010	1	+3.23 %	
Return	1 Year	0.185	2		+5.95 %	
	2 Years	0.345	+0.510		+32.88	
Long Term Return	3 Years	0.490	+0.320		+29.03 9	
	5 Years	0.890	+1.463		+142.87	
Annualised Return	Annualised	121	2		+19.42	

### **HAP SENG PLANTATIONS HOLDINGS (5138)**

#### C<sup>2</sup> Chart





HSPLANT (5138.MY)					
Period		Dividend Capital Received Appreciation		Total Shareholder Return	
	5 Days		-0.200	•	-6.90 %
Short Term Return	10 Days	(0)	-0.280	•	-9.40 %
	20 Days	(+)	-0.570	_	-17.43
	3 Months	0.155	-0.290		-4.52 9
Medium Term Return	6 Months	0.155	+0.770		+47.93
Return	1 Year	0.170	+0.800		+51.05
	2 Years	0.240	+1.130	į.	+87.26
Long Term Return	3 Years	0.265	+1.200	ŧ	+97.67
	5 Years	0.350	+0.110		+17.76
Annualised Return	Annualised	12	121		+3.32 9

Disclaimer: The information on this page is provided as a service to readers. It does not constitute financial advice and/or any investment recommendations. Past performance is not indicative of future

# **BROKERS' CALL**

Week: 27 May - 2 Jun 2022





APEX	See More	Call	Target Price	Release Date
AME Elite Consortium Berhad (5293)		HOLD	RM1.63	27 May 2022
Padini Holdings Berhad (7052)		BUY	RM 3.50	30 May 2022
AMINVESTMENT BANK	See More	Call	Target Price	Release Date
MISC Berhad (3816)		HOLD	RM8.21	27 May 2022
Tenaga Nasional Bhd (5347)		BUY	RM12.00	31 May 2022
PPB Group Berhad (4065)		HOLD	RM17.60	1 Jun 2022
BIMB SECURITIES SDN BH	D See More	Call	Target Price	Release Date
Kumpulan Perangsang Selangor Berha	ad (5843)	BUY	RM1.60	30 May 2022
CGS CIMB	See More	Call	Target Price	Release Date
Genetec Technology Berhad (0104)		ADD	RM4.50	30 May 2022
KENANGA	See More	Call	Target Price	Release Date
Malayan Banking Berhad (1155)		OUTPERFORM	RM11.05	27 May 2022
Malaysian Pacific Industries Berhad (3	3867)	OUTPERFORM	RM38.10	30 May 2022
QL Resources Berhad (7084)		MARKET PERFORM	RM5.45	31 May 2022
Uzma Berhad (7250)		OUTPERFORM	RM0.54	1 Jun 2022
MALACCA SECURITIES SDI	N BHD See More	Call	Target Price	Release Date
AME Elite Consortium Berhad (5293)		HOLD	RM1.65	27 May 2022
Protasco Berhad (5070)		HOLD	RM0.21	30 May 2022
OSK Holdings Berhad (5053)		BUY	RM1.41	31 May 2022
MIDF	See More	Call	Target Price	Release Date
IHH Healthcare Berhad (5225)		BUY	RM7.96	27 May 2022
Petronas Chemicals Group Berhad (51	83)	BUY	RM11.93	30 May 2022
UOA Development Bhd (5200)		NEUTRAL	RM1.62	31 May 2022
Bank Islam Malaysia Berhad (5258)		BUY	RM3.49	1 Jun 2022
YTL Power International Bhd (6742)		BUY	RM0.92	2 Jun 2022
UOB KAYHIAN	See More	Call	Target Price	Release Date
Genting Malaysia Berhad (4715)		BUY	RM4.00	27 May 2022
British American Tobacco (Malaysia) I	Berhad (4162)	BUY	RM16.05	30 May 2022
Press Metal Aluminium Holdings Berh				
Press Metal Aluminium Holdings Bern	ad (8869)	BUY	RM7.50	31 May 2022

FRIDAY JUNE 03, 2022

Inve\$t | 18

**DEFINITION**: Top 10 stocks with Technical Analysis plus Pattern Matching by 60 pre-defined indicators by the system showing a higher probability of bullish sentiment on the share price.



ShareInvestor WebPro > Screener > Predefined TA Screens > select market BURSA > Most Long Signals > click Scan Results or mouse over each company



## IFCA MSC BERHAD (0023.MY)

#### **IFCAMSC**

Price updated at 02 Jun 2022 16:59

Last: <b>0.350</b>	Change: <b>+0.040</b>	Volume: <b>154,393</b>
Last: <b>0.330</b>	Change (%): +12.90	Range: <b>0.305 - 0.355</b>

TA Scanner Results based on historical data up to 02 Jun 2022

Condition	Signal	Explanation
Bollinger Band: Bullish Long Term Volatility Breakout and Trending	Long	<ol> <li>Close price above upper bollinger band(33,1).</li> <li>Volume above average volume(50).</li> <li>Average volume(50) is above 300,000.</li> </ol>
Bollinger Band: Bullish Lower Bollinger Band Support	Long	<ol> <li>Low 1 day ago below lower bollinger band(20,2).</li> <li>Close above close 1 day ago.</li> <li>Average volume(5) is above 100,000.</li> </ol>
Bollinger Band: Bullish Short Term Volatility Breakout and Trending	Long	<ol> <li>Close price above upper bollinger band(33,1).</li> <li>Volume above average volume(10).</li> <li>Average volume(10) is above 300,000.</li> </ol>
Bollinger Band: High Above Upper Bollinger Band	Neutral	<ol> <li>High above upper bollinger band(20,2).</li> <li>Average volume(5) is above 100,000.</li> </ol>
DM: Bullish Directional Movement	Long	-DI(14) crossed below +DI(14)
Donchian Channels: High Above Upper Donchian Channels	Long	High crossed above the upper Donchian Channel(14,4)
MACD: Bullish MACD Crossover	Long	1. MACD(12,26) diff line crossed above the MACD(12,26) signal line. 2. MACD Histogram(12,26) is above 0.
Parabolic SAR: Bearish Parabolic SAR Reversal	Neutral	Parabolic SAR 1 day ago above close price 1 day ago for the last 5 days.     Parabolic SAR below close price
Volume: Volume Spike	Long	<ol> <li>Volume is more than 500% above average volume(10).</li> <li>Volume above 200000.</li> <li>Close price above 0.10</li> </ol>



# ECM LIBRA GROUP BERHAD (2143.MY)

#### **ECM**

Price updated at 02 Jun 2022 16:58

	Change: -	Volume: <b>37,938</b>	
	Last: <b>0.220</b>	Change (%): -	Range: <b>0.220 - 0.225</b>

TA Scanner Results based on historical data up to 02 Jun 2022

Condition	Signal	Explanation
Bollinger Band: High Above Upper Bollinger Band	Neutral	1. High above upper bollinger band(20,2). 2. Average volume(5) is above 100,000.
DM: Bullish Directional Movement	Long	-DI(14) crossed below +DI(14)
Donchian Channels: High Above Upper Donchian Channels	Long	High crossed above the upper Donchian Channel(14,4)
MA: Bullish Price Crossover	Long	Close price crossed above MA(40) within the last 1 day.     Previous day close price is below the MA(10) for the last 5 days
MA: Long Term Bullish Moving Average Crossover	Long	MA(50) crossed above MA(200) within the last 1 day.
MACD: Bullish MACD Crossover	Long	1. MACD(12,26) diff line crossed above the MACD(12,26) signal line. 2. MACD Histogram(12,26) is above 0.
RSI: Short Term RSI 50 Bullish Crossover	Long	1. RSI(20) crossed above 50 within the last 1 day and RSI(20) 1 day ago below 50 for the last 5 days. 2. Volume above average volume(125). 3. Average volume(5) is above 100,000.
Volume: Volume Spike	Long	1. Volume is more than 500% above average volume(10). 2. Volume above 200000. 3. Close price above 0.10

#### Disclaimer:

The information on this page is provided as a service to readers. It does not constitute financial advice and/or any investment recommendations. Past performance is not indicative of future results. We assume no liability for damages resulting from or arising out of the use of such information. It would be best if you did your own research to make your personal investment decisions wisely or consult a licenced investment advisor.



#### **CSCENIC**

Price updated at 02 Jun 2022 16:51

Last: <b>0.700</b>	Change: <b>-0.005</b>	Volume: <b>31,487</b>
Last: U. / UU	Change (%): -0.71	Range: <b>0.700 - 0.710</b>

TA Scanner Results based on historical data up to 02 Jun 2022

Condition	Signal	Explanation
Bollinger Band: Bullish Long Term Volatility Breakout and Trending	Long	<ol> <li>Close price above upper bollinger band(33,1).</li> <li>Volume above average volume(50).</li> <li>Average volume(50) is above 300,000.</li> </ol>
Bollinger Band: Bullish Short Term Volatility Breakout and Trending	Long	<ol> <li>Close price above upper bollinger band(33,1).</li> <li>Volume above average volume(10).</li> <li>Average volume(10) is above 300,000.</li> </ol>
Volume: 10 Days large value Buy Up trade	Long	1. 150K value Buy Up greater than Sell Down by 20% for 10 days. 2. 50K-100K value Buy Up greater than Sell Down by 20% for 10 days. 3. Average volume(10) is above 1000000
Volume: 5 Days large value Buy Up trade	Long	1. 150K value Buy Up greater than Sell Down by 20% for 5 days. 2. 50K-100K value Buy Up greater than Sell Down by 20% for 5 days. 3. Average volume(10) is above 1000000



# BOUSTEAD HOLDINGS BERHAD (2771.MY)

#### **BSTEAD**

Price updated at 02 Jun 2022 16:57

Last: <b>0.795</b>	Change: -0.005	Volume: <b>82,022</b>
Last: <b>0.793</b>	Change (%): -0.63	Range: <b>0.770 - 0.810</b>

TA Scanner Results based on historical data up to 02 Jun 2022

Condition	Signal	Explanation
Bollinger Band: Bullish Long Term Volatility Breakout and Trending	Long	1. Close price above upper bollinger band(33,1). 2. Volume above average volume(50). 3. Average volume(50) is above 300,000.
Bollinger Band: Bullish Short Term Volatility Breakout and Trending	Long	<ol> <li>Close price above upper bollinger band(33,1).</li> <li>Volume above average volume(10).</li> <li>Average volume(10) is above 300,000.</li> </ol>
DM: Bullish Directional Movement	Long	-DI(14) crossed below +DI(14)
Donchian Channels: High Above Upper Donchian Channels	Long	High crossed above the upper Donchian Channel(14,4)
MACD: Bullish MACD Crossover	Long	1. MACD(12,26) diff line crossed above the MACD(12,26) signal line. 2. MACD Histogram(12,26) is above 0.
Williams %R: Bearish Williams %R	Short	1. Williams %R(26) between 0 and -20. 2. Average volume(5) is above 100,000."

# M.

### WESTPORTS HOLDINGS BERHAD (5246.MY)

#### **WPRTS**

Price updated at 02 Jun 2022 16:57

Last: <b>3.670</b>	Change: <b>+0.090</b>	Volume: <b>95,387</b>
Last: <b>3.0/U</b>	Change (%): <b>+2.51</b>	Range: <b>3.590 - 3.670</b>

TA Scanner Results based on historical data up to 02 Jun 2022

·		
Condition	Signal	Explanation
Bollinger Band: Bullish Lower Bollinger Band Support	Long	Low 1 day ago below lower bollinger band(20,2).     Close above close 1 day ago.     Average volume(5) is above 100,000.
Candlestick: Bullish Harami	Long	Bullish: Harami
Volume: 10 Days large value Buy Up trade	Long	1. 150K value Buy Up greater than Sell Down by 20% for 10 days. 2. 50K-100K value Buy Up greater than Sell Down by 20% for 10 days. 3. Average volume(10) is above 1000000
Volume: Consecutive Days Of Increasing Average Volume	Long	Average Volume(20) has been increasing over the last 2 weeks.     Average volume(20) is above 100000
Williams %R: Bullish Williams %R	Long	1. Williams %R(26) between -80 and -100. 2. Average volume(5) is above 100,000.





### GENTING MALAYSIA BERHAD (4715.MY)

#### **GENM**

Price updated at 02 Jun 2022 16:59

	Change: -	Volume: <b>127,199</b>
Last: <b>3.040</b>	Change (%): -	Range: <b>3.000 - 3.040</b>

TA Scanner Results based on historical data up to 02 Jun 2022

Condition	Signal	Explanation
Bollinger Band: Bullish Long Term Volatility Breakout and Trending	Long	<ol> <li>Close price above upper bollinger band(33,1).</li> <li>Volume above average volume(50).</li> <li>Average volume(50) is above 300,000.</li> </ol>
Bollinger Band: Bullish Short Term Volatility Breakout and Trending	Long	<ol> <li>Close price above upper bollinger band(33,1).</li> <li>Volume above average volume(10).</li> <li>Average volume(10) is above 300,000.</li> </ol>
DM: Bullish Directional Movement	Long	-DI(14) crossed below +DI(14)
Volume: 10 Days large value Buy Up trade	Long	1. 150K value Buy Up greater than Sell Down by 20% for 10 days. 2. 50K-100K value Buy Up greater than Sell Down by 20% for 10 days. 3. Average volume(10) is above 1000000
Volume: 5 Days large value Buy Up trade	Long	1. 150K value Buy Up greater than Sell Down by 20% for 5 days. 2. 50K-100K value Buy Up greater than Sell Down by 20% for 5 days. 3. Average volume(10) is above 1000000



# AMMB HOLDINGS BERHAD (1015.MY)

#### **AMBANK**

Price updated at 02 Jun 2022 16:57

2 760	Change: <b>+0.040</b>	Volume: <b>66,567</b>	
Last: <b>3.760</b>	Change (%): +1.08	Range: <b>3.700 - 3.790</b>	

TA Scanner Results based on historical data up to 02 Jun 2022

Condition	Signal	Explanation
Bollinger Band: Bullish Long Term Volatility Breakout and Trending	Long	1. Close price above upper bollinger band(33,1). 2. Volume above average volume(50). 3. Average volume(50) is above 300,000.
Bollinger Band: Bullish Short Term Volatility Breakout and Trending	Long	1. Close price above upper bollinger band(33,1). 2. Volume above average volume(10). 3. Average volume(10) is above 300,000.
Donchian Channels: High Above Upper Donchian Channels	Long	High crossed above the upper Donchian Channel(14,4)
Volume: 10 Days large value Buy Up trade	Long	1. 150K value Buy Up greater than Sell Down by 20% for 10 days. 2. 50K-100K value Buy Up greater than Sell Down by 20% for 10 days. 3. Average volume(10) is above 1000000
Volume: 5 Days large value Buy Up trade  Long		1. 150K value Buy Up greater than Sell Down by 20% for 5 days. 2. 50K-100K value Buy Up greater than Sell Down by 20% for 5 days. 3. Average volume(10) is above 1000000
Williams %R: Bearish Williams %R	Short	1. Williams %R(26) between 0 and -20. 2. Average volume(5) is above 100,000.



# PEKAT GROUP BERHAD (0233.MY)

#### PEKAT

Price updated at 02 Jun 2022 16:56

Last: <b>0.495</b>	Change: <b>+0.025</b>	Volume: <b>7,362</b>
Last: <b>0.493</b>	Change (%): <b>+5.32</b>	Range: <b>0.470 - 0.495</b>

TA Scanner Results based on historical data up to 02 Jun 2022

Condition	Signal	Explanation		
Bollinger Band: Low Below Lower Bollinger Band	Neutral	Low below lower bollinger band(20,2).     Average volume(5) is above 100,000.		
CCI: Bullish CCI Oversold And Reversing	Long	1. CCI(26) below -100 and CCI(26) 1 day ago decreasing for the last 3 days. 2. CCI(26) above CCI(26) 1 day ago		
Price: Consecutive Days Loss	Short	Close price has been decreasing over the last 5 days.     Average volume(5) is above 100,000.		



# YGL CONVERGENCE BERHAD (0086.MY)

#### **YGL**

Price updated at 02 Jun 2022 16:59

0 160	Change: <b>+0.005</b>	Volume: <b>12,011</b>
Last: <b>0.160</b>	Change (%): <b>+3.23</b>	Range: <b>0.145 - 0.160</b>

TA Scanner Results based on historical data up to 02 Jun 2022

Condition	Signal	Explanation
Bollinger Band: Bullish Lower Bollinger Band Support	Long	<ol> <li>Low 1 day ago below lower bollinger band(20,2).</li> <li>Close above close 1 day ago.</li> <li>Average volume(5) is above 100,000.</li> </ol>
Bollinger Band: High Above Upper Bollinger Band	Neutral	<ol> <li>High above upper bollinger band(20,2).</li> <li>Average volume(5) is above 100,000.</li> </ol>
Donchian Channels: High Above Upper Donchian Channels	Long	High crossed above the upper Donchian Channel(14,4)
MA: Bullish Price Crossover	Long	Close price crossed above MA(40) within the last 1 day.     Previous day close price is below the MA(10) for the last 5 days
MACD: Bullish MACD Crossover	Long	1. MACD(12,26) diff line crossed above the MACD(12,26) signal line. 2. MACD Histogram(12,26) is above 0.
Parabolic SAR: Bearish Parabolic SAR Reversal	Neutral	Parabolic SAR 1 day ago above close price 1 day ago for the last 5 days.     Parabolic SAR below close price
RSI: Short Term RSI 50 Bullish Crossover	Long	1. RSI(20) crossed above 50 within the last 1 day and RSI(20) 1 day ago below 50 for the last 5 days. 2. Volume above average volume(125). 3. Average volume(5) is above 100,000.
Volume: Volume Spike	Long	Nolume is more than 500% above average volume(10).     Volume above 200000.     Close price above 0.10



### GEORGE KENT (M) BERHAD (3204.MY)

#### **GKENT**

Price updated at 02 Jun 2022 16:50

Last: <b>0.595</b>	Change: <b>+0.005</b>	Volume: <b>3,752</b>
Last: <b>0.393</b>	Change (%): +0.85	Range: <b>0.580 - 0.600</b>

TA Scanner Results based on historical data up to 02 Jun 2022

Condition	Signal	Explanation
Condition	Signal	Explanation
DM: Bullish Directional Movement	Long	-DI(14) crossed below +DI(14)
MA: Bullish Price Crossover	Long	Close price crossed above MA(40) within the last 1 day.     Previous day close price is below the MA(10) for the last 5 days
MACD: Bullish MACD Crossover	Long	MACD(12,26) diff line crossed above the MACD(12,26) signal line.     MACD Histogram(12,26) is above 0.
Parabolic SAR: Bearish Parabolic SAR Reversal	Neutral	Parabolic SAR 1 day ago above close price 1 day ago for the last 5 days.     Parabolic SAR below close price
RSI: Short Term RSI 50 Bullish Crossover	Long	1. RSI(20) crossed above 50 within the last 1 day and RSI(20) 1 day ago below 50 for the last 5 days. 2. Volume above average volume(125). 3. Average volume(5) is above 100,000.
Stochastic: Fast Stochastic Buy Signal	Long	1. Fast Stochastic(15,5) %K crossed above 20. 2. Fast Stochastic(15,5) %K 1 day ago was below 20 for the last 5 days. 3. Average volume(30) is above 50000

Disclaimer:

The information on this page is provided as a service to readers. It does not constitute financial advice and/or any investment recommendations. Past performance is not indicative of future results. We assume no liability for damages resulting from or arising out of the use of such information. It would be best if you did your own research to make your personal investment decisions wisely or consult a licenced investment advisor.

Condition	Signal	Explanation
RSI: RSI Oversold	Long	RSI(20) is below 20.     RSI(20) is decreasing for the last 3 days.     Stock has more than 75 days of historical data.
Volume: 10 Days large value Buy Up trade	Long	1. 150K value Buy Up greater than Sell Down by 20% for 10 days. 2. 50K-100K value Buy Up greater than Sell Down by 20% for 10 days. 3. Average volume(10) is above 1000000
Volume: Consecutive Days Of Decreasing Average Volume	Short	Average Volume(20) has been decreasing over the last 2 week.     Average volume(20) is above 50000
Williams %R: Bullish Williams %R	Long	1. Williams %R(26) between -80 and -100. 2. Average volume(5) is above 100,000.

# NO CHANGES TO FBM KLCI CONSTITUENTS AFTER SEMI-ANNUAL REVIEW

ccording to FTSE Russell and Bursa Malaysia Bhd, there are no changes to the constituents of the FTSE Bursa Malaysia KLCI, following the semi-annual review of the FTSE Bursa Malaysia Index Series. The index series is reviewed semi-annually in accordance with the index ground rules. The FTSE Bursa Malaysia KLCI reserve list, comprising the five highest-ranking non-constituents of the index by market capitalisation, will be Westports Holdings Bhd, QL Resources Bhd, AMMB Holdings Bhd, Malaysia Airports Holdings Bhd and Gamuda Bhd. The reserve list will be used if one or more constituents are deleted from the FTSE Bursa Malaysia KLCI in accordance with the index ground rules during the period up to the next semi-annual review.

> MSWG Webinar on **Cyber Security:** What Directors Need to Know







Meanwhile, eight new constituents would be added to the FTSE Bursa Malaysia Mid 70 Index, namely Aeon Co (M) Bhd, Boustead Plantations Bhd, Chin Hin Group Bhd, Farm Fresh Bhd, Hengyuan Refining Company Bhd, Hextar Global Bhd, Hibiscus Petroleum Bhd and Ta Ann Holdings Bhd. As a result, Allianz Malaysia Bhd, ATA IMS Bhd, Cahya Mata Sarawak Bhd, GDEX Bhd, Hong Leong Industries Bhd, Magnum Bhd, Sapura Energy Bhd and YTL Hospitality REIT will be deleted from the FTSE Bursa Malaysia Mid 70 Index. For the FTSE Bursa Malaysia Hijrah Shariah Index, two new constituents will be added - FGV Holdings Bhd and Sunway Bhd - while Inari Amertron Bhd and Press Metal Aluminium Holdings Bhd would be deleted from the index. All constituent changes take effect at the start of business on June 20. The next review will take place in December 2022.

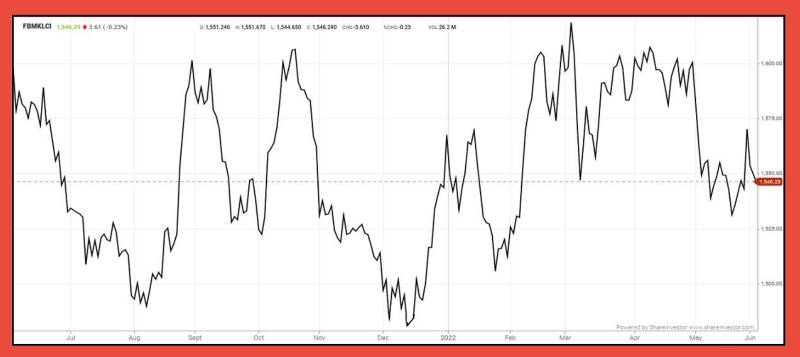
# **AMINVEST LAUNCHES NEW CHINA SECTORS INDEX FUND**

According to AmInvestment Bank chief executive officer Tracy Chen Wee Keng, AmInvest has introduced its New China Sectors Index Fund that will enable investors to ride on the potential growth of the flourishing consumer and consumer-related sectors in China. The fund, launched in view of China's rising local purchasing power, will feed into the Industrial and Commercial Bank of China (ICBC) and CSOP Asset Management Limited (CSOP) S&P New China Sectors exchange traded fund (ETF) (target fund), which tracks the performance of S&P New China Sectors (A-shares Capped) Index. The fund is timely, as it is positioned to capture the potential new growth sectors of China whose economy has been transitioning from an investment-led to consumption-led growth model. While China's traditional sectors such as energy, materials and industrials have shown signs of a slowdown in growth, new sectors such as consumer, communications, healthcare and technology are driven by the continued growth of consumer demand. Meanwhile, according to AmFunds Management Bhd chief executive Goh Wee Peng, demographics and consumer trends will continue to shape China's consumer landscape for the next decade of growth. AmInvest is excited to again partner with CSOP, which is

one of the largest and most active ETF issuers in Hong Kong. China's annual growth rate of disposable income per capita, driven primarily by the rise of the middle class, has exceeded 8%. Singles' Day, the world's biggest online shopping event in November last year, garnered an outstanding total spending of 965.1 billion yuan (about RM629.4 billion) despite the slowdown in China. The shifting patterns of consumer spending in China's ageing society have also supported demand-driven sectors such as insurance, medical care and fitness. The fund's base currency is the Hong Kong dollar. It is being offered for subscription to sophisticated investors in Hong Kong dollar and ringgit and in ringgithedged classes at an initial offer price of HK\$1 and RM1 per unit respectively, during the initial offer period which ends on June 20, 2022.

# **EYE ON THE MARKETS**

This week, on Friday (3June), the Ringgit opened at 4.3815 against the USD from 4.3755 on Monday (30May). Meanwhile, the Ringgit was 3.1982 to the Sing Dollar on Friday (3June). On Monday (30May), the FBM KLCI opened at 1546.35. As at Friday (3June) 10:00am, the FBM KLCI is down 0.05 points for the week at 1546.30. Over in US, the overnight Dow Jones Industrial Average closed up 435.05 points (+1.33%) to 33,248.28 whilst the NASDAQ added 322.44 points (+2.69%) to 12,316.90.



**KLCI 1 Year Chart** 

# Invest |23

# **Over 5 trading days**



- ShareInvestor WebPro (www.shareinvestor.com/my)
- Price > Stock Prices
   Select Market: NASDAQ / NYSE / IDX / SET / HKEX / SGX (One bourse at a time)
   select Stocks Tab

4. select Ranking Top Gainers or Top Losers (Over 5 Trading Days)
5. Mouse over Column Layout > select Edit Customs > select Name > select Last Done Price > select 5 Days Change > select 52 Weeks High > select 52 Weeks Low > Mouse Over Column Layout > select Custom

#### NASDAQ (USD)

Top Gainers						
Name	Last Done Over 5 Days		52 Weeks High	52 Weeks Low		
AMAZON COM INC	2,510.220	+207.290	3,773.078	2,025.200		
BOOKING HOLDINGS INC	2,372.360	+150.850	2,715.660	1,796.450		
ALPHABET INC (GOOGL.NQ)	2,352.450	+106.120	3,030.932	2,037.694		
ALPHABET INC (GOOG.NQ)	2,354.920	+98.940	3,042.000	2,044.160		
TESLA INC	775.000	+67.270	1,243.490	571.220		

Top Losers						
Name	Last Done	Change Over 5 Days	52 Weeks High	52 Weeks Low		
REGENERON PHARMACEUTICALS INC	630.700	-52.740	747.421	497.930		
CASI PHARMACEUTICALS INC	3.710	-33.290	17.750	0.395		
MIRATI THERAPEUTICS INC	40.260	-18.200	195.990	32.960		
INSULET CORPORATION	213.890	-15.170	324.810	181.000		
BIO-TECHNE CORP	374.010	-12.550	543.850	335.020		

### NYSE (USD)

Top Gainers						
Name	Last Done	Change Over 5 Days	52 Weeks High	52 Weeks Low		
NVR INC	4,462.760	+112.740	5,982.445	3,998.000		
TEXAS PACIFIC LAND CORPORATION	1,632.670	+105.720	1,647.030	946.290		
METTLER-TOLEDO INTERNATIONAL INC	1,326.320	+67.850	1,714.750	1,168.310		
SERVICENOW INC	504.800	+49.930	707.600	406.470		
BIO RAD LABORATORIES INC	553.220	+48.220	818.600	504.500		

TOP LUSEIS						
Name	Last Done	Change Over 5 Days	52 Weeks High	52 Weeks Low		
BERKSHIRE HATHAWAY INC	472,710.000	-5,959.510	544,389.260	407,773.230		
ANTHEM INC	496.930	-23.620	533.680	355.433		
ALBEMARLE CORP	251.290	-19.630	291.480	157.820		
MCKESSON CORPORATION	318.580	-17.840	339.940	184.430		
CHEMED CORP	485.110	-15.140	539.870	403.000		

#### IDX (Rupiah)

rop duniers							
Name	Last Done	Change Over 5 Days	52 Weeks High	52 Weeks Low			
INDOINTERNET TBK.	21,475.000	+2075.000	47,000.000	11,350.000			
INDO TAMBANGRAYA MEGAH TBK.	34,675.000	+1475.000	35,000.000	13,525.000			
UNITED TRACTORS TBK.	31,625.000	+1450.000	32,500.000	18,525.000			
BAYAN RESOURCES TBK.	54,175.000	+1375.000	60,000.000	13,350.000			
BANK JAGO TBK.	8,950.000	+1275.000	19,500.000	6,600.000			

Top Losers							
Name	Last Done	Change Over 5 Days	52 Weeks High	52 Weeks Low			
SOLUSI TUNAS PRATAMA TBK.	42,000.000	-4,750.000	70,975.000	6,750.000			
DIAN SWASTATIKA SENTOSA TBK	33,925.000	-1,825.000	56,400.000	9,100.000			
LIPPO GENERAL INSURANCE TBK.	9,275.000	-925.000	10,800.000	3,450.000			
METROPOLITAN KENTJANA TBK.	22,000.000	-650.000	25,500.000	21,600.000			
FKS MULTI AGRO TBK.	6,925.000	-575.000	16,850.000	3,490.000			

#### **SET (Thai Baht)**

Top Gainers						
Name	Last Done	Change Over 5 Days	52 Weeks High	52 Weeks Low		
TOPP	170.000	+9.000	220.000	157.000		
СРН	19.000	+8.100	29.500	3.100		
DELTA	336.000	+8.000	790.000	313.000		
GYT	181.000	+6.500	252.000	173.000		
PTTEP	166.500	+6.500	169.500	100.500		

I op Losers						
Name	Last Done	Change Over 5 Days	52 Weeks High	52 Weeks Low		
JTS	259.000	-71.000	594.000	16.300		
INSURE	180.000	-25.000	287.000	22.000		
FE	176.000	-11.500	246.000	158.500		
DITTO	61.000	-10.750	94.000	15.500		
KWC	250.000	-9.000	283.000	233.000		

#### HKEX (HKD)

Top Gainers						
Name	Last Done	Change Over 5 Days	52 Weeks High	52 Weeks Low		
YUM CHINA HOLDINGS INC	359.600	+37.600	544.000	281.000		
BILIBILI INC	182.000	+33.400	1,052.000	125.000		
NIO INC	141.200	+25.300	196.000	100.800		
TENCENT HOLDINGS LIMITED	359.000	+24.800	610.822	297.000		
JD.COM INC	221.400	+24.000	365.000	160.100		

Top Losers							
Name	Last Done	Change Over 5 Days	52 Weeks High	52 Weeks Low			
CHINA LUMENA NEW MATERIALS CORP	1.250	-23.870	25.120	1.250			
SHANGHAI JUNSHI BIOSCIENCES CO LTD	41.400	-8.000	81.100	36.500			
CLOUD VILLAGE INC	73.950	-7.150	205.800	54.100			
ANHUI CONCH CEMENT	34.450	-5.500	50.200	34.050			
GANFENG LITHIUM CO LTD	95.500	-5.300	185.000	78.650			

#### SGX (SGD)

Top Gainers						
Name	Last Done	Change Over 5 Days	52 Weeks High	52 Weeks Low		
JMH USD	57.030	+1.530	65.510	49.980		
VENTURE	17.840	+0.650	19.700	16.240		
CORTINA	4.660	+0.360	3.522	1.569		
HONGKONGLAND USD	4.920	+0.300	5.800	4.130		
NANOFILM	2.660	+0.290	6.670	2.320		

	Top Losers			
Name	Last Done	Change Over 5 Days	52 Weeks High	52 Weeks Low
SATS	4.140	-0.420	4.700	3.760
AZEUS	7.800	-0.220	10.060	1.830
UOB	28.900	-0.210	33.330	25.280
SINGTEL	2.590	-0.140	2.880	2.210
YAMADA GREEN RES	0.196	-0.134	0.330	0.180

**Disclaimer:** The information on this page is provided as a service to readers. It does not constitute financial advice and/or any investment recommendations. Past performance is not indicative of future results. We assume no liability for damages resulting from or arising out of the use of such information. It would be best if you did your own research to make your personal investment decisions wisely or consult a licenced investment advisor.

# BROAD STAGNATION



Pankaj C Kumar

Pankaj is a former **CIO** and Head of Research, presently focused on economic, market and corporate analyses. The views expressed here are entirely the writer's own.

conomic headwinds remain for major economies despite some recent positive momentum. The Federal Reserve Beige Book released this week showed the US economy has downshifted in recent weeks on the back of rising interest rates and inflation pressure. Jamie Dimon, the JPMorgan Chase & Co-Chief Executive Officer warned of a "hurricane" as the US economy is seen to be struggling against fiscally induced growth, quantitative tightening, and Russia's invasion of Ukraine.

Meanwhile, Shanghai announced that it will end its two-month lockdown with effect from June 1, paving the way for economic activities to return to normalcy. The Chinese government too stepped up to boost the local economy by ordering stateowned banks to provide some US\$120bil line of credit for infrastructure-related projects.

# **ECONOMY**

Out of the US, the headline and core Personal Consumption Expenditure (PCE) Index for April moderated to 6.3% and 4.9% on a y-o-y basis from

# BEHIND THE ACTION



the preceding month's pace of 6.6% and 5.2%. On a month-on-month basis, headline PCE slowed down to register a growth of 0.2% against the preceding month's pace of 0.9%. In other news, the final University of Michigan's Consumer Sentiment Index fell to 58.4 in May against the initial reading of 59.1. Similarly, the Conference Board's Consumer Confidence Index fell to 106.4 from 108.6 in April, but much higher than the market's forecast of a 103.9 print.

Meanwhile, the Institute for Supply Management (ISM) Manufacturing Purchasing Managers' Index (PMI) increased to 56.1 in May from 55.4 in the preceding month and beat market expectations of a drop to 54.5. In other PMI indicators for May, the S&P Global ASEAN Manufacturing PMI dropped to 52.3 from 52.8 in April while the S&P Global Eurozone Manufacturing PMI fell to 54.6 from 55.5 in April. However, the JPMorgan Global Manufacturing PMI improved marginally to 52.4 from the preceding month's print of 52.3.

The Bank of Canada wasted no time in raising rates yet again with a 50bps hike to 1.5% and warned that it may act more aggressively if needed to tame rising inflation. Out of Europe, inflation readings hit fresh record highs as the May Consumer Price Index (CPI) for the 19-nation Eurozone surged to 8.1% y-o-y from 7.4% in the preceding month and well ahead of the market's forecast of a 7.7% increase. Germany too saw record-high inflation as headline CPI surged 8.7% y-o-y, beating market estimates of an 8.1% rise.

Data from China continues to show weakness as China's official manufacturing and non-manufacturing PMI for May came in at 49.6 and 47.8, which was higher than the 47.4 and 41.9 seen in the preceding month respectively but both the key barometers are still below the 50-point mark.

Locally, Malaysia's Producer Price Index (PPI)-Local Production for April rose by 11% y-o-y against the preceding month's increase of 11.6% y-o-y. Two key sectors continue to see pricing pressure as the Mining sector saw an 18.4% y-o-y jump in April, while the Agriculture, Forestry, and Fishing sectors saw an increase of 18.0% y-o-y. In other news, Malaysia's banking sector saw loan growth expanding by 5.0% y-o-y

# **BEHIND THE ACTION**



in April against the 4.6% pace seen in the preceding month. Business loan growth expanded by 5.7% y-o-y while households saw a 4.9% y-o-y growth in April. Meanwhile, the S&P Global Malaysia Manufacturing Purchasing Managers' Index for May fell to 50.1 from 51.6, which showed broad stagnation in manufacturing operating conditions, leading to a potential slowdown in domestic economic activity.

There was also an update on the Malaysian plantation sector this week as the Malaysian Palm Oil Council raised its production outlook for Malaysia to 18.6mil from 18.1mil and envisaged that crude palm oil price will remain above RM6,000 a tonne this year.

# **CORPORATE**

Malaysia's oil giant, Petronas reported a net profit of RM23.44bil for the 1Q 2022 as revenue surged almost 50% y-o-y to RM78.75bil. Teanga Nasional too was in the news this week as it inked a US\$3bil or RM13.1bil deal to secure coal supplies from Indonesia over the next three years. Sapura Energy entered into a Memorandum of Agreement (MoA) with Safeen Feeder Company - Sole Proprietorship LLC, a company in the Abu Dhabi Ports Group of Companies, for the disposal of its pipe-laying and crane vessel known as Sapura 3000 for a total cash consideration of USD71.5m or RM312.8m. In a related development, the auditor for Sapura Energy, Ernst & Young PLT, has expressed its unqualified opinion with material uncertainty related to the company's ability to continue as a going concern. In addition, Sapura Energy is now an affected listed issuer under PN17 as the prescribed criteria under Paragraph 2.1(e) of PN17 has been triggered, due to the company's shareholders' equity of RM85mil as at January 31, 2022, being less than 50% of its share capital of RM10,872mil.

In other news, Comintel Corporation won two sub-contracts related to the construction and completion of reinforced concrete framework, and architectural and infrastructure works for two development projects worth RM275.4m. Meanwhile, AirAsia X made headlines with its reported 3Q net profit of RM33.6bil as it wrote-back provisions that were previously made under its debt restructuring exercise.

Rubberex entered into a conditional share sale agreement with Law Eng Lim and Revongen Corporation to acquire 100% equity interest in Reszon Diagnostics International for RM180.0mil, a test kit manufacturer. The purchase consideration will be satisfied via RM54.0mil in cash and the balance RM126.0 million via the issuance of 177.7mil new Rubberex shares at RM0.7091 per share. The purchase consideration is also subjected to a profit guarantee of RM50mil each for the financial years 2022 and 2023.

YTL Power was also in the news as it completed the purchase of Tuaspring Pte Ltd, the beneficial owner of a 396MW combined cycle power plant in Singapore, at a reduced price of S\$270mil against the original purchase price of S\$331.45mil.

# **EQUITY**

Markets were firmer across the globe as buying interest accelerated from the recent selling pressure on the back of some signs that inflation may have just peaked in the US as PCE data tops estimates while the pace of growth in the data on a month to month basis has slowed down. Markets that rose gained between 0.5% to as much as 4.9% on the Nasdaq Composite Index. Over on Bursa Malaysia, stocks closed mixed to higher as the KLCI added 8.75 pts or 0.6% to 1,549.90 pts.

For the week ended June 1, foreigners stepped-up their buying momentum aggressively especially over the past three market days resulting in a net inflow of RM668.1mil for the week. Both the local institutions and retailers were net sellers in the market with an outflow of RM552.0mil and RM116.1mil respectively. With a net inflow of RM77.3mil for May, net foreign buying interest for the first five months of 2022 is now at RM7.37bil, while local institutions' net selling interest last month of RM583.2mil has increased the net outflow year-to-date to RM8.55bil. Retailers' net inflow of RM505.9mil in May brought the yearto-date net buying to RM1.18bil.

# **EYE ON WEEK AHEAD**

Later today, the US will be releasing the May labour market indicators with the market expecting slower growth in Non-Farm Payrolls at 325,000 against 428,000 last month. The unemployment rate is expected to improve to 3.5% from 3.6% last month, while Average Hourly Earnings is expected to grow 5.2% y-o-y from the 5.5% pace seen in April. The ISM Services PMI is also due later today with consensus looking at 56.4 from April's print of 57.1.

Next week, on Tuesday, June 7, the Reserve Bank of Australia meets to decide on the benchmark Cash Rate, which was last raised by 25bps to 0.35%. On Thursday, June 9, the focus will again be on China as the world's second-largest economy reports the key external trade figures for May. On the same day, the European Central Bank is also due to meet and will decide on its key benchmark rate, especially with the recent heightened inflationary pressure across the Eurozone.

Locally, on Wednesday, June 8, Bank Negara will be releasing Malaysia's international reserves position as at end of May 2022 while on Thursday, June 9, the Department of Statistics will be releasing the labour market report and the performance of Wholesale & Retail Trade for April.

Pankaj is a former CIO and Head of Research, presently focused on economic, market and corporate analyses. The views expressed here are entirely the writer's own.



# ROLE OF ALTERNATE DIRECTORS -ANALTERNATE **VIEW**



Devanesan Evanson

**Chief Executive** Officer, Minority **Shareholders Watch** Group

he Companies Act 2016 (CA 2016) defines "directors" as any person occupying the position of director of a corporation by whatever name called and includes a person in accordance with whose directors or instructions the majority of directors of a corporation are accustomed to act and an alternate or substitute director. This means alternate directors are acknowledged and allowed under the CA 2016. But their presence may be a relic of the past. With the prevalence of virtual meetings (including board meetings), surely the need for an alternate director is redundant. The principal director can attend board meetings virtually by audio or video conferencing. What is telling is that the director who has an alternate director has given the game away by signaling that he may not have enough time to attend board meetings regularly - and hence the need for an alternative.

# **FOOD FOR THOUGHT**

Boards should not allow for the appointment of alternate directors as the distinct personalities of the principal and alternate director could cause numerous issues. Firstly, they may have different opinions on some issues. They may not have completeness of knowledge as they split their attendance between themselves - they will not have the complete thread of discussions at board meetings. Besides, alternate directors may not have the benefit of understanding context (including the history of previous discussions), nor would they take ownership of past decisions. The principal director would be aware of the key agenda of those meetings he attended but the alternate director would not, and vice versa.

Then there is the issue of ascribing liability when things go wrong, whether both should be sanctioned or should sanction be apportioned. Then again, the principal director can blame the alternate director, claiming that the alternate did not brief him adequately and vice versa. The permutation and combination of issues and problems almost seem limitless.

The definition of "director" under the CA 2016 includes alternate or substitute director. An alternate director is subject to the same directors' liabilities under the CA 2016 when carrying out his/her functions as an alternate. Also, the effectiveness of the board is in doubt as the alternate director may not have the same level of commitment given his role as an alternate. Chances are he may end up attending fewer meetings compared to the principal director. Shareholders must ask the Board about the rationale behind the appointment of alternate directors. Why was it necessary for the appointment of the alternate director? Would the Board's effectiveness be compromised during their tenure? Will the appointment of alternate directors be prolonged? And lastly, considerations on the skill of the alternate director and other relevant issues.

From a good corporate governance point of view, while the practice is allowed, MSWG tends to take a precautionary view on the appointments of alternate directors. We urge shareholders to question companies about their appointments. Anyone who consents to act as an alternate director should also understand the implication of doing so. He is

subject to the same statutory and fiduciary duties as a director when carrying out his/her functions as an alternate. After all, the alternate is still a director and owes the duties required of a director and will be subject to the sanctions that may be imposed on a director.

An alternate director is entrusted with the powers, rights, duties, and responsibilities only when he is acting in place of the director for whom he is an alternate. At other times, when he is not acting as an alternate, he may not have such powers and rights. This creates interesting scenarios. After a board meeting, could both the director and alternate ask for information from management? The alternate will phrase the request by a preamble that pursuant to the last board meeting that he attended, he needs information from management. Also, it is interesting to note that there are no specific provisions in the CA 2016 on the appointment of an alternate director. No alternate director may be appointed unless the authority to appoint is provided in the company's constitution. No shareholders' approval is required for the appointment of an alternate director. As such, the alternate director is not shareholders' choice but the choice of the principal director who in turn is approved by the board. Directors are required to seek re-election if they retire at the upcoming AGM. But this is not the case with alternate directors. The alternate director avoids the vote of the shareholders he claims to represent. The alternate remains the choice of the principal director duly endorsed by the board - never the shareholders' choice.

Boards should do away with the practice of appointing alternate directors. If a director cannot commit the time to be a director, then he should retire - not appoint an alternate. Ultimately, the boards play a powerful role in dissuading the appointment of alternate directors. And if the appointment of alternate directors is enshrined in the constitution, it is time for the shareholders to pass the special resolution to remove such a clause. Ideally, the board should get this done hand in hand with the shareholders. Presently, there is inconclusive case law as to how much liability will be imposed on the alternate director. Maybe, the alternate director should think twice also before accepting an alternatedirector position.



**DEFINITION:** Insider Activity shows the trades made by substantial shareholders or directors of the company. Purchases by the directors and company share buyback may indicate the share price is undervalued and brings confidence to the price trend of the share price.



ShareInvestor WebPro > Fundamental > Insider Trades > click Search tab > Select Bursa > click Stock name > scroll up and leave at <Select Counter> Type Date Range for Announcement Date > click Search

Notice Period is 22 May 2022 - 28 May 2022					
Effective Change Date	Stock Name	Buyer/ Seller Name [Classification]	Bought / (Sold) ['000]	No. of S After T ['00	rade 0]
	Hame		Total	Total	% Held
25 May 2022 - 26 May 2022	ЗА	MR TEO KWEE HOCK [SSH]	247	48,706	9.935
23 May 2022 - 23 May 2022	3A	MR TEO KWEE HOCK [SSH]	-906	48,459	9.885
19 May 2022 - 19 May 2022	3A	MR TEO KWEE HOCK [SSH]	200	49,365	10.07
24 May 2022 - 24 May 2022	ABMB	EMPLOYEES PROVIDENT FUND BOARD [SSH]	-176	176,378	11.393
23 May 2022 - 23 May 2022	ABMB	EMPLOYEES PROVIDENT FUND BOARD [SSH]	-125	176,554	11.405
20 May 2022 - 20 May 2022	ABMB	EMPLOYEES PROVIDENT FUND BOARD [SSH]	-102	176,679	11.413
19 May 2022 - 19 May 2022	ABMB	EMPLOYEES PROVIDENT FUND BOARD [SSH]	-299	176,781	11.419
18 May 2022 - 18 May 2022	ABMB	EMPLOYEES PROVIDENT FUND BOARD [SSH]	480	177,080	11.438
24 May 2022 - 24 May 2022	AEON	EMPLOYEES PROVIDENT FUND BOARD [SSH]	500	142,883	10.177
23 May 2022 - 23 May 2022	AEON	EMPLOYEES PROVIDENT FUND BOARD [SSH]	-535	142,383	10.141
20 May 2022 - 20 May 2022	AEON	EMPLOYEES PROVIDENT FUND BOARD [SSH]	-1,000	142,918	10.179
19 May 2022 - 19 May 2022	AEON	EMPLOYEES PROVIDENT FUND BOARD [SSH]	-551	143,918	10.251
18 May 2022 - 18 May 2022	AEON	EMPLOYEES PROVIDENT FUND BOARD [SSH]	-296 282	144,469 251,113	10.29 15.135
18 May 2022 - 18 May 2022 24 May 2022 - 24 May 2022	ANCOMNY	EMPLOYEES PROVIDENT FUND BOARD [SSH]  DATO' SIEW KA WEI [DIR/CEO]	2	14,097	26.608
20 May 2022 - 24 May 2022	ANCOMNY	DATO SIEW KA WEI [SIH]	49	60,720	21.176
20 May 2022 - 24 May 2022	ANCOMNY	DATO' SIEW KA WEI [DIR/CEO]	49	60,720	21.176
24 May 2022 - 24 May 2022	AXIATA	EMPLOYEES PROVIDENT FUND BOARD [SSH]	-500	1,554,845	16.943
23 May 2022 - 23 May 2022	AXIATA	EMPLOYEES PROVIDENT FUND BOARD [SSH]	-347	1,555,345	16.949
20 May 2022 - 20 May 2022	AXIATA	EMPLOYEES PROVIDENT FUND BOARD [SSH]	-742	1,555,691	16.952
18 May 2022 - 18 May 2022	AXIATA	EMPLOYEES PROVIDENT FUND BOARD [SSH]	-696	1,556,433	16.961
20 May 2022 - 20 May 2022	AXREIT	EMPLOYEES PROVIDENT FUND BOARD [SSH]	-5	265,696	16.255
19 May 2022 - 19 May 2022	AXREIT	EMPLOYEES PROVIDENT FUND BOARD [SSH]	-500	265,701	16.256
25 May 2022 - 25 May 2022	BAUTO	ABERDEEN ASSET MANAGEMENT PLC [SSH]	16	70,782	6.09
25 May 2022 - 25 May 2022	BAUTO	ABRDN PLC (FORMERLY KNOWN AS STANDARD LIFE ABER-	16	70,782	6.09
25 May 2022 - 25 May 2022	BAUTO	DEEN PLC) [SSH]  ABRDN MALAYSIA SDN BHD (FORMERLY KNOWN AS ABER- DEEN STANDARD INVESTMENTS (MALAYSIA) SDN BHD) [SSH]	16	69,218	5.956
25 May 2022 - 25 May 2022	BAUTO	KUMPULAN WANG PERSARAAN (DIPERBADANKAN) [SSH]	16	63,454	5.459
24 May 2022 - 24 May 2022	BAUTO	ABRDN PLC (FORMERLY KNOWN AS STANDARD LIFE ABER- DEEN PLC) [SSH]	201	70,766	6.089
24 May 2022 - 24 May 2022	BAUTO	ABERDEEN ASSET MANAGEMENT PLC [SSH]	201	70,766	6.089
24 May 2022 - 24 May 2022	BAUTO	ABRDN MALAYSIA SDN BHD (FORMERLY KNOWN AS ABER- DEEN STANDARD INVESTMENTS (MALAYSIA) SDN BHD) [SSH]	201	69,202	5.954
24 May 2022 - 24 May 2022	BAUTO	KUMPULAN WANG PERSARAAN (DIPERBADANKAN) [SSH]	1	63,438	5.458
23 May 2022 - 23 May 2022	BAUTO	DATO' AMER HAMZAH BIN AHMAD [SSH]	50	171,567	14.762
23 May 2022 - 23 May 2022	BAUTO	DATO' SRI YEOH CHOON SAN [SSH]	50	170,654	14.684
23 May 2022 - 23 May 2022	BAUTO	DATO' SRI YEOH CHOON SAN [DIR/CEO]	50	170,654	14.684
23 May 2022 - 23 May 2022	BAUTO	DATO' LEE KOK CHUAN [SSH]	50	170,444	14.666
23 May 2022 - 23 May 2022	BAUTO	DATO' LEE KOK CHUAN [DIR/CEO]	50	170,444	14.666
23 May 2022 - 23 May 2022	BAUTO	DYNAMIC MILESTONE SDN BHD [SSH]	50	167,123	14.38
23 May 2022 - 23 May 2022 23 May 2022 - 23 May 2022	BAUTO	ABERDEEN ASSET MANAGEMENT PLC [SSH]  ABRDN PLC (FORMERLY KNOWN AS STANDARD LIFE ABERDEEN PLC) [SSH]	69	70,565 70,565	6.072
23 May 2022 - 23 May 2022	BAUTO	DEEN PLC) [SSH]  ABRDN MALAYSIA SDN BHD (FORMERLY KNOWN AS ABER- DEEN STANDARD INVESTMENTS (MALAYSIA) SDN BHD) [SSH]	69	69,001	5.937
23 May 2022 - 23 May 2022	BAUTO	KUMPULAN WANG PERSARAAN (DIPERBADANKAN) [SSH]	40	63,437	5.459
20 May 2022 - 20 May 2022	BAUTO	DATO' AMER HAMZAH BIN AHMAD [SSH]	20	171,517	14.758
20 May 2022 - 20 May 2022	BAUTO	DATO' SRI YEOH CHOON SAN [DIR/CEO]	20	170,604	14.679
20 May 2022 - 20 May 2022	BAUTO	DATO' SRI YEOH CHOON SAN [SSH]	20	170,604	14.679
20 May 2022 - 20 May 2022	BAUTO	DATO' LEE KOK CHUAN [DIR/CEO]	20	170,394	14.662
20 May 2022 - 20 May 2022	BAUTO	DATO' LEE KOK CHUAN [SSH]	20	170,394	14.662
20 May 2022 - 20 May 2022	BAUTO	DYNAMIC MILESTONE SDN BHD [SSH]	20	167,073	14.376
19 May 2022 - 19 May 2022	BAUTO	ABRDN PLC (FORMERLY KNOWN AS STANDARD LIFE ABER- DEEN PLC) [SSH]	76	70,496	6.066
19 May 2022 - 19 May 2022	BAUTO	ABERDEEN ASSET MANAGEMENT PLC [SSH]	76	70,496	6.066
19 May 2022 - 19 May 2022	BAUTO	ABRDN MALAYSIA SDN BHD (FORMERLY KNOWN AS ABER- DEEN STANDARD INVESTMENTS (MALAYSIA) SDN BHD) [SSH]	76	68,931	5.931
19 May 2022 - 19 May 2022	BAUTO	PRUDENTIAL PLC [SSH]	165	60,425	5.199
19 May 2022 - 20 May 2022	BESHOM	MADAM TAN KENG SONG [SSH]	68	78,894	26.289
19 May 2022 - 20 May 2022	BESHOM	MR TAN KENG KANG [SSH]	68	78,131	26.035
19 May 2022 - 20 May 2022	BESHOM	MADAM PHAN VAN DENH [SSH]	68	78,131	26.035
19 May 2022 - 20 May 2022	BESHOM	MR TAN KENG KANG [DIR/CEO]	68	78,131	26.035
19 May 2022 - 20 May 2022	BESHOM	AKINTAN SDN BHD [SSH]	68	25,044	8.345
20 May 2022 - 20 May 2022	ВІМВ	EMPLOYEES PROVIDENT FUND BOARD [SSH]	-65	283,166	13.138
19 May 2022 - 19 May 2022	вімв	EMPLOYEES PROVIDENT FUND BOARD [SSH]	-560	283,230	13.141
18 May 2022 - 18 May 2022	вімв	EMPLOYEES PROVIDENT FUND BOARD [SSH]	-40	283,790	13.167
23 May 2022 - 23 May 2022	BJCORP	TAN SRI DATO' SERI VINCENT TAN CHEE YIOUN [DIR/CEO]	-45,000	2,112,554	38.12
23 May 2022 - 23 May 2022	BJCORP	TAN SRI DATO' SERI VINCENT TAN CHEE YIOUN [SSH]	-45,000	2,084,799	37.619
18 May 2022 - 18 May 2022	BURSA	EMPLOYEES PROVIDENT FUND BOARD [SSH]	11	77,078	9.524
26 May 2022 - 26 May 2022	СННВ	TAN SRI LEE KIM TIONG @ LEE KIM YEW [SSH]	140	184,415	62.547
26 May 2022 - 26 May 2022	СННВ	TAN SRI LEE KIM TIONG @ LEE KIM YEW [DIR/CEO]	140	184,415	62.547
24 May 2022 - 24 May 2022	СННВ	TAN SRI LEE KIM TIONG @ LEE KIM YEW [DIR/CEO]	4,600	184,275	62.5
24 May 2022 - 24 May 2022	СННВ	TAN SRI LEE KIM TIONG @ LEE KIM YEW [SSH]	4,600	184,275	62.5

Notice Period is 22 May 2	otice Period is 22 May 2022 - 28 May 2022						
Effective Change Date	Stock Name	Buyer/ Seller Name [Classification]	Bought / (Sold) ['000]	No. of S After T ['00	rade		
			Total	Total	Held		
24 May 2022 - 24 May 2022	СННВ	TAN SRI LEE KIM TIONG @ LEE KIM YEW [DIR/CEO]	-4,600	179,675	60.94		
24 May 2022 - 24 May 2022	СННВ	TAN SRI LEE KIM TIONG @ LEE KIM YEW [SSH]	-4,600	179,675	60.94		
14 Mar 2022 - 14 Mar 2022	CHINTEK	GHO ENG LIONG [DIR/CEO]	777	1,575	1.72		
24 May 2022 - 24 May 2022	CIMB	EMPLOYEES PROVIDENT FUND BOARD [SSH]	3,000	1,712,332	16.35		
23 May 2022 - 23 May 2022	CIMB	EMPLOYEES PROVIDENT FUND BOARD [SSH]	1,834	1,709,332	16.32		
20 May 2022 - 20 May 2022	CIMB	EMPLOYEES PROVIDENT FUND BOARD [SSH]	3,000	1,707,498	16.3		
23 May 2022 - 23 May 2022	CIMB	KUMPULAN WANG PERSARAAN (DIPERBADANKAN) [SSH]	24	701,551	6.7		
19 May 2022 - 19 May 2022	CIMB	EMPLOYEES PROVIDENT FUND BOARD [SSH]	3,000	1,704,498	16.27		
18 May 2022 - 18 May 2022	CIMB	EMPLOYEES PROVIDENT FUND BOARD [SSH]	3,000	1,701,498	16.24		
19 May 2022 - 20 May 2022	CMSB	LEMBAGA TABUNG HAJI [SSH]	-400	80,180	7.463		
24 May 2022 - 24 May 2022	CNERGEN	MR LYE YHIN CHOY [DIR/CEO]	35,000	221,710	44.52		
24 May 2022 - 24 May 2022	CNERGEN	MR LYE YHIN CHOY [SSH]	35,000	221,710	44.52		
24 May 2022 - 24 May 2022	CNERGEN	MR KONG CHIA LIANG [DIR/CEO]	15,000	116,340	23.361		
24 May 2022 - 24 May 2022	CNERGEN	MR KONG CHIA LIANG [SSH]	15,000	116,340	23.361		
24 May 2022 - 24 May 2022	CTOS	EMPLOYEES PROVIDENT FUND BOARD [SSH]	-899	141,478	6.125		
23 May 2022 - 23 May 2022	CTOS	EMPLOYEES PROVIDENT FUND BOARD [SSH]	-647	142,377	6.164		
20 May 2022 - 20 May 2022	CTOS	EMPLOYEES PROVIDENT FUND BOARD [SSH]	-296	143,024	6.192		
18 May 2022 - 18 May 2022	CTOS	EMPLOYEES PROVIDENT FUND BOARD [SSH]	-906	143,320	6.204		
26 May 2022 - 27 May 2022	CUSCAPI	MR WONG THEAN SOON [SSH]	16,750	89,808	9.505		
25 May 2022 - 25 May 2022	CYPARK	DATO' DAUD BIN AHMAD [DIR/CEO]	-16,252	40,754	6.921		
25 May 2022 - 25 May 2022	CYPARK	DATO' DAUD BIN AHMAD [SSH]	-16,252	40,754	6.921		
25 May 2022 - 25 May 2022	CYPARK	ENCIK MEGAT ABDUL MUNIR BIN MEGAT ABDULLAH RAFAIE [DIR/CEO]	100	556	0.094		
24 May 2022 - 25 May 2022	CYPARK	TAN SRI RAZALI BIN ISMAIL [SSH]	-2,480	32,562	5.53		
24 May 2022 - 24 May 2022	CYPARK	EMPLOYEES PROVIDENT FUND BOARD [SSH]	-5,000	30,067	5.106		
24 May 2022 - 26 May 2022	CYPARK	TAN SRI RAZALI BIN ISMAIL [DIR/CEO]	-7,256	27,785	4.719		
20 May 2022 - 20 May 2022	DAYANG	URUSHARTA JAMAAH SDN. BHD. [SSH]	-174	92,765	8.012		
26 May 2022 - 26 May 2022	DBHD	JOHOR CORPORATION [SSH]	13	272,380	83.353		
26 May 2022 - 26 May 2022	DBHD	JLAND GROUP SDN. BHD (FORMERLY KNOWN AS ABSOLUTE AMBIENT SDN. BHD.) [SSH]	13	228,415	69.899		
25 May 2022 - 25 May 2022	DBHD	JOHOR CORPORATION [SSH]	0.8	272,366	83.349		
25 May 2022 - 25 May 2022	DBHD	JLAND GROUP SDN. BHD (FORMERLY KNOWN AS ABSOLUTE AMBIENT SDN. BHD.) [SSH]	0.8	228,402	69.895		
23 May 2022 - 23 May 2022	DBHD	JOHOR CORPORATION [SSH]	56	272,365	83.349		
23 May 2022 - 23 May 2022	DBHD	JLAND GROUP SDN. BHD (FORMERLY KNOWN AS ABSOLUTE	56	228,401	69.895		
25 Way 2022 - 25 Way 2022	DBIID	AMBIENT SDN. BHD.) [SSH]	30	220,401	09.093		
20 May 2022 - 20 May 2022	DBHD	JOHOR CORPORATION [SSH]	9	272,310	83.331		
20 May 2022 - 20 May 2022	DBHD	JLAND GROUP SDN. BHD (FORMERLY KNOWN AS ABSOLUTE	9	228,345	69.878		
		AMBIENT SDN. BHD.) [SSH]					
26 May 2022 - 26 May 2022	DESTINI	PITAHAYA (M) SDN BHD [SSH]	110,000	110,000	6.612		
26 May 2022 - 26 May 2022	DESTINI	CIRUELA SDN BHD [SSH]	110,000	110,000	6.612		
26 May 2022 - 26 May 2022	DESTINI	MR LIM BENG GUAN [SSH]	110,000	110,000	6.612		
24 May 2022 - 24 May 2022	DIALOG	EMPLOYEES PROVIDENT FUND BOARD [SSH]	500	786,844	13.94		
23 May 2022 - 23 May 2022	DIALOG	EMPLOYEES PROVIDENT FUND BOARD [SSH]	1,000	786,344	13.94		
24 May 2022 - 24 May 2022	DIGI	EMPLOYEE PROVIDENT FUND BOARD [SSH]	-942	1,167,560	15.017		
23 May 2022 - 23 May 2022	DIGI	EMPLOYEE PROVIDENT FUND BOARD [SSH]	-31	1,168,502	15.029		
20 May 2022 - 20 May 2022	DIGI	EMPLOYEE PROVIDENT FUND BOARD [SSH]	-939	1,168,532	15.029		
18 May 2022 - 18 May 2022	DIGI	EMPLOYEE PROVIDENT FUND BOARD [SSH]	-1,000	1,169,471	15.041		
24 May 2022 - 24 May 2022	DSONIC	URUSHARTA JAMAAH SDN. BHD. [SSH]	2,873	265,316	9.263		
20 May 2022 - 20 May 2022	DSONIC	URUSHARTA JAMAAH SDN. BHD. [SSH]	-28	262,443	9.162		
19 May 2022 - 19 May 2022	DSONIC	URUSHARTA JAMAAH SDN. BHD. [SSH]	987	262,470	9.163		
24 May 2022 - 24 May 2022	ECONBHD	EMPLOYEES PROVIDENT FUND BOARD [SSH]	-1,117	134,005	9.454		
26 May 2022 - 26 May 2022	EITA	MR FU WING HOONG [DIR/CEO]	50	51,884	19.955		
26 May 2022 - 26 May 2022	EITA	MR FU WING HOONG [SSH]	50	51,884	19.955		
26 May 2022 - 26 May 2022	EITA	MADAM LEE PEK SEE [SSH]	50	51,842	19.939		
26 May 2022 - 26 May 2022	EITA	MR LIM JOO SWEE [SSH]	30	40,417	15.545		
26 May 2022 - 26 May 2022	EITA	MR LIM JOO SWEE [DIR/CEO]	30	40,417	15.545		
26 May 2022 - 26 May 2022	EITA	MADAM GOH KIN BEE [SSH]	30	40,310	15.504		
26 May 2022 - 26 May 2022	ENGTEX	DATIN YAP SENG KUAN [SSH]	152	121,793	27.984		
26 May 2022 - 26 May 2022	ENGTEX	DATIN YAP SENG KUAN [DIR/CEO]	152	121,793	27.984		
26 May 2022 - 26 May 2022	ENGTEX	DATO' NG HOOK [SSH]	152	121,793	27.984		
26 May 2022 - 26 May 2022	ENGTEX	DATO' NG HOOK [DIR/CEO]	152	121,793	27.984		
25 May 2022 - 25 May 2022	ENGTEX	DATO' NG HOOK [SSH]	152	121,641	27.949		
25 May 2022 - 25 May 2022	ENGTEX	DATIN YAP SENG KUAN [DIR/CEO]	152	121,641	27.949		
25 May 2022 - 25 May 2022	ENGTEX	DATIN YAP SENG KUAN [SSH]	152	121,641	27.949		
25 May 2022 - 25 May 2022	ENGTEX	DATO' NG HOOK [DIR/CEO]	152	121,641	27.949		
23 May 2022 - 23 May 2022	ENGTEX	DATIN YAP SENG KUAN [SSH]	150	121,489	27.914		
23 May 2022 - 23 May 2022	ENGTEX	DATIN YAP SENG KUAN [DIR/CEO]	150	121,489	27.914		
23 May 2022 - 23 May 2022	ENGTEX	DATO' NG HOOK [SSH]	150	121,489	27.914		
23 May 2022 - 23 May 2022	ENGTEX	DATO' NG HOOK [DIR/CEO]	150	121,489	27.914		
20 May 2022 - 20 May 2022	ENGTEX	DATIO NG HOOK [SSH]	200	121,339	27.879		
20 May 2022 - 20 May 2022	ENGTEX	DATIN YAP SENG KUAN [DIR/CEO]	200	121,339	27.88 27.879		
20 May 2022 - 20 May 2022	ENGTEX	DATO' NG HOOK [DIR/CEO]		121,339			

**Disclaimer:** The Information in Insider Activity is extracted from <a href="https://www.shareinvestor.com/fundamental/insider\_trades">www.shareinvestor.com/fundamental/insider\_trades</a>. The information on this page is provided as a service to readers. It does not constitute financial advice and/or any investment recommendations. We assume no liability for damages resulting from or arising out of the use of such information. Whilst every effort is made to ensure accuracy, the information presented is not the official record of shareholder fillings. Readers are advised to read the original

# PURNELL

ESCAPEII FORGED CARBON



PURNELL

Notice Period is 22 May 2	022 - 28 Ma	y 2022			
Effective Change Date	Stock Name	Buyer/ Seller Name [Classification]	Bought / (Sold) ['000]	No. of Shares After Trade ['000]	
			Total	Total	Held
20 May 2022 - 20 May 2022 24 May 2022 - 24 May 2022	ENGTEX FAVCO	DATIN YAP SENG KUAN [SSH] ENCIK MAZLAN BIN ABDUL HAMID [DIR/CEO]	-32	121,339 2,894	27.88 1.239
23 May 2022 - 23 May 2022 19 May 2022 - 19 May 2022	FAVCO FAVCO	ENCIK MAZLAN BIN ABDUL HAMID [DIR/CEO]  ENCIK MAZLAN BIN ABDUL HAMID [DIR/CEO]	-194 -96	2,926	1.253
23 May 2022 - 23 May 2022	FBBHD	MR NG KIAN BOON [DIR/CEO]	1,084	189,131	87.56
23 May 2022 - 23 May 2022 23 May 2022 - 23 May 2022	FBBHD	MR NG KIAN BOON [SSH]  ENCIK MOHD TARMIM BIN SIDEK [DIR/CEO]	1,084 -1,084	189,131 2,916	87.56 1.35
25 May 2022 - 26 May 2022	FIAMMA	MR NGO WEE BIN [SSH]	-5,500	74,888	14.761
18 May 2022 - 18 May 2022	FIAMMA	DIVINE INVENTIONS SDN. BHD. [SSH]	150,000	150,000	29.59
18 May 2022 - 18 May 2022	FIAMMA	MR CHIAU HAW CHOON [SSH]	150,000	150,000	29.59
18 May 2022 - 18 May 2022 18 May 2022 - 18 May 2022	FIAMMA	DATUK SERI CHIAU BENG TEIK JP [SSH]  DATIN SERI WONG MEE LENG [SSH]	150,000	150,000	29.59
18 May 2022 - 18 May 2022	FIAMMA	PP CHIN HIN REALTY SDN. BHD. [SSH]	150,000	150,000	29.59
18 May 2022 - 18 May 2022	FIAMMA	CHIN HIN GROUP BERHAD [SSH]	120,000	120,000	23.672
24 May 2022 - 24 May 2022 24 May 2022 - 26 May 2022	FIHB	MR VOON SZE LIN [SSH]  DATO' ONG CHOON HENG [DIR/CEO]	1,500	11,743 186,619	8.367 34.539
24 May 2022 - 26 May 2022	FPGROUP	DATO ONG CHOON HENG [DIA/CEO]	179	186,619	34.539
26 May 2022 - 26 May 2022	FPI	LEOW ING SENG [DIR/CEO]	40	300	0.117
25 May 2022 - 25 May 2022 26 May 2022 - 26 May 2022	G3 GAMUDA	GREEN PACKET BERHAD [SSH]  KUMPULAN WANG PERSARAAN (DIPERBADANKAN) [KWAP]	-150,000 -226	155,250 204,645	6.286 8.01
25 May 2022 - 25 May 2022	GAMUDA	[SSH]  KUMPULAN WANG PERSARAAN (DIPERBADANKAN) [KWAP]	-314	204,871	8.02
17 May 2022 - 17 May 2022	GASMSIA	[SSH]  EMPLOYEES PROVIDENT FUND BOARD [SSH]	50	64,297	5.007
24 May 2022 - 24 May 2022	GBGAQRS	EMPLOYEES PROVIDENT FUND BOARD [SSH]	-564	33,602	6.191
23 May 2022 - 23 May 2022	GBGAQRS	EMPLOYEES PROVIDENT FUND BOARD [SSH]	-186	34,166	6.295
20 May 2022 - 20 May 2022 19 May 2022 - 19 May 2022	GBGAQRS GBGAQRS	EMPLOYEES PROVIDENT FUND BOARD [SSH]  EMPLOYEES PROVIDENT FUND BOARD [SSH]	-479 -486	34,352	6.329 6.417
19 May 2022 - 19 May 2022 26 May 2022 - 26 May 2022	GCAP	EMPLOYEES PROVIDENT FUND BOARD [SSH]  DATUK YAP YEE PING [DIR/CEO]	-486 200	34,831 13,135	4.1
19 May 2022 - 19 May 2022	GCAP	MR LEE POH HIN [SSH]	440	30,931	9.644
19 May 2022 - 19 May 2022	GCAP	MR LEE YEE LONG [SSH]	316	30,043	9.367
23 May 2022 - 23 May 2022	GENP	EMPLOYEES PROVIDENT FUND BOARD [SSH]	-0.2	111,929	12.475
20 May 2022 - 20 May 2022 19 May 2022 - 19 May 2022	GENP GENP	EMPLOYEES PROVIDENT FUND BOARD [SSH] EMPLOYEES PROVIDENT FUND BOARD [SSH]	-18 -22	111,929 111,946	12.475 12.477
26 May 2022 - 27 May 2022	GTRONIC	MR NG KWENG CHONG [DIR/CEO]	8	39,446	5.89
23 May 2022 - 25 May 2022	GTRONIC	MR NG KWENG CHONG [DIR/CEO]	12	39,438	5.89
26 May 2022 - 26 May 2022	HANDAL	DATO' MOHSIN ABDUL HALIM [SSH]	-1,000	12,693	5.5
26 May 2022 - 26 May 2022 26 May 2022 - 26 May 2022	HANDAL	ENCIK MALLEK RIZAL BIN MOHSIN [SSH]  ENCIK MALLEK RIZAL BIN MOHSIN [DIR/CEO]	-1,000 -1,000	12,693 12,693	5.5
25 Apr 2022 - 25 Apr 2022	HARN-	MR LOW KOK YONG [SSH]	-13,000	5,180	14.21
25 Apr 2022 - 25 Apr 2022	HARN- LEN-WB	MR LOW KOK YONG [DIR/CEO]	-13,000	5,180	14.21
25 Apr 2022 - 25 Apr 2022	HARN- LEN-WB	PUAN SRI DATIN CHAN PUI LEORN [SSH]	-13,000	4,964	13.62
25 Apr 2022 - 25 Apr 2022	HARN- LEN-WB	PUAN SRI DATIN CHAN PUI LEORN [DIR/CEO]	-13,000	4,964	13.62
25 Apr 2022 - 25 Apr 2022	HARN- LEN-WB	MR LOW KOK YAOW [DIR/CEO]	-13,000	4,964	13.62
25 Apr 2022 - 25 Apr 2022	HARN- LEN-WB	MR LOW KOK YAOW [SSH]	-13,000	4,964	13.62
25 Apr 2022 - 25 Apr 2022	HARN- LEN-WB	MR LOW QUEK KIONG [SSH]	-13,000	3,356	9.2
25 Apr 2022 - 25 Apr 2022	HARN- LEN-WB	MR LOW QUEK KIONG [DIR/CEO]	-13,000	3,356	9.2
25 Apr 2022 - 25 Apr 2022 25 Apr 2022 - 25 Apr 2022	HARN- LEN-WB	MR LOW KWEK LEE [SSH]  MR LOW KUEK KONG [SSH]	-13,000 -13,000	1,834	5.03
25 Apr 2022 - 25 Apr 2022	LEN-WB	MR LOW KUECK SHIN [SSH]	-13,000	1,834	5.03
25 Apr 2022 - 25 Apr 2022	LEN-WB HARN-	TAN SRI DATO' LOW NAM HUI (DECEASED) [SSH]	-13,000	1,834	5.03
25 Apr 2022 - 25 Apr 2022	HARN- LEN-WB	MR LOW KUEK KONG [DIR/CEO]	-13,000	1,834	5.03
25 Apr 2022 - 25 Apr 2022	HARN- LEN-WB	MR LOW KUECK SHIN [DIR/CEO]	-13,000	1,834	5.03
25 Apr 2022 - 25 Apr 2022	HARN- LEN-WB	MR LOW KWEK LEE [DIR/CEO]	-13,000	1,834	5.03
24 May 2022 - 24 May 2022	HARTA	EMPLOYEES PROVIDENT FUND BOARD [SSH]	-125	271,306	7.915
23 May 2022 - 23 May 2022 20 May 2022 - 20 May 2022	HARTA HARTA	EMPLOYEES PROVIDENT FUND BOARD [SSH] EMPLOYEES PROVIDENT FUND BOARD [SSH]	-575 -252	271,432 272,006	7.919 7.936
19 May 2022 - 19 May 2022	HARTA	EMPLOYEES PROVIDENT FUND BOARD [SSH]	-1,099	272,258	7.943
18 May 2022 - 18 May 2022 19 May 2022 - 20 May 2022	HARTA HEIM	EMPLOYEES PROVIDENT FUND BOARD [SSH]  KAYNE ANDERSON RUDNICK INVESTMENT MANAGEMENT	-378 -67	273,357 15,725	7.975 5.205
24 May 2022 - 24 May 2022	HEXTAR	LLC. [SSH] DATO' ONG CHOO MENG [SSH]	-20,648	856,707	65.818
24 May 2022 - 24 May 2022 24 May 2022 - 24 May 2022	HEXTAR	DATO ONG CHOO MENG [SSH]  DATO' ONG CHOO MENG [DIR/CEO]	-20,648	856,707	65.818
24 May 2022 - 24 May 2022	HEXTAR	HEXTAR HOLDINGS SDN. BHD. [SSH]	-20,648	741,653	56.979
24 May 2022 - 24 May 2022	HEXTAR	DATO' ONG SOON HO [DIR/CEO]	-20,648	741,653	56.979
24 May 2022 - 24 May 2022 24 May 2022 - 24 May 2022	HEXTAR HLBANK	DATO' ONG SOON HO [SSH]  EMPLOYEES PROVIDENT FUND BOARD [SSH]	-20,648 -543	741,653 205,537	56.979 9.85
23 May 2022 - 24 May 2022 23 May 2022 - 23 May 2022	HLBANK	EMPLOYEES PROVIDENT FUND BOARD [SSH]	422	206,080	9.85
20 May 2022 - 20 May 2022	HLBANK	EMPLOYEES PROVIDENT FUND BOARD [SSH]	-552	205,659	9.856
19 May 2022 - 19 May 2022	HLBANK	EMPLOYEES PROVIDENT FUND BOARD [SSH]	-617	206,211	9.883 9.912
18 May 2022 - 18 May 2022 20 May 2022 - 24 May 2022	HLBANK HSL	EMPLOYEES PROVIDENT FUND BOARD [SSH]  DATO YU CHEE HOE [DIR/CEO]	-1,152 146	206,827 503,816	9.912 91.683
20 May 2022 - 24 May 2022	HSL	DATO YU CHEE HOE [SSH]	146	503,816	91.683
20 May 2022 - 24 May 2022	HSL	MADAM TANG SING NGIIK [SSH]	146	481,977	87.709
20 May 2022 - 24 May 2022 20 May 2022 - 20 May 2022	HSL HSPLANT	HOCK SENG LEE ENTERPRISE SDN BHD [SSH]  GEK POH (HOLDINGS) SDN BHD [SSH]	146 -820	474,346 558,748	86.32 69.871
20 May 2022 - 20 May 2022	HSPLANT	TAN SRI DATUK SERI PANGLIMA LAU CHO KUN @ LAU YU CHAK [SSH]	-820	558,748	69.871
20 May 2022 - 20 May 2022	HSPLANT HSPLANT	HAP SENG CONSOLIDATED BERHAD [SSH]  TAN SRI DATUK SERI PANGLIMA LAU CHO KUN @ LAU YU	-820 -840	558,748 559,568	69.871
18 May 2022 - 18 May 2022		CHAK [SSH]	-840	559,568	69.974
18 May 2022 - 18 May 2022 17 May 2022 - 17 May 2022	HSPLANT HSPLANT	GEK POH (HOLDINGS) SDN BHD [SSH] GEK POH (HOLDINGS) SDN BHD [SSH]	-840 -1,132	559,568 560,408	69.974 70.079
17 May 2022 - 17 May 2022 17 May 2022 - 17 May 2022	HSPLANT	TAN SRI DATUK SERI PANGLIMA LAU CHO KUN @ LAU YU	-1,132	560,408	70.079
26 May 2022 - 26 May 2022	HUBLINE	CHAK [SSH]  DATO RICHARD WEE LIANG HUAT @ RICHARD WEE LIANG CHIAT [SSH]	-16,400	1,077,273	25.112
26 May 2022 - 26 May 2022	HUBLINE	DATO RICHARD WEE LIANG HUAT @ RICHARD WEE LIANG CHIAT [DIR/CEO]	-16,400	1,077,273	25.112
26 May 2022 - 26 May 2022	HUBLINE	BNDM INCORPORATED HOLDINGS SDN. BHD. [SSH]	-16,400	1,077,201	25.11
Disclaimer: The Information	in Insider Ad	tivity is extracted from <u>www.shareinvestor.com/fundam</u>	ental/inside	r trades Th	e informa

Notice Period is 22 May 2	2022 - 28 Ma	y 2022			
Effective Change Date	Stock Name	Buyer/ Seller Name [Classification]	Bought / (Sold) ['000]	No. of Shares After Trade ['000]	
2414-112022 2414-112022	ICPPEIT	EMPLOYEES DROVIDENT FIND DOADS (FEB DOADS) [SQUI]	Total	Total	Held
24 May 2022 - 24 May 2022 23 May 2022 - 23 May 2022	IGBREIT	EMPLOYEES PROVIDENT FUND BOARD ("EPF BOARD") [SSH] EMPLOYEES PROVIDENT FUND BOARD ("EPF BOARD") [SSH]	210	408,364 408,539	11.409 11.414
24 May 2022 - 24 May 2022	IHH	EMPLOYEES PROVIDENT FUND BOARD [SSH]	134	851,273	9.671
23 May 2022 - 23 May 2022 20 May 2022 - 20 May 2022	IHH	EMPLOYEES PROVIDENT FUND BOARD [SSH] EMPLOYEES PROVIDENT FUND BOARD [SSH]	-1,915 -916	851,139 853,053	9.669
19 May 2022 - 19 May 2022	IHH	EMPLOYEES PROVIDENT FUND BOARD [SSH]	-32	853,969	9.701
18 May 2022 - 18 May 2022 24 May 2022 - 24 May 2022	IHH	EMPLOYEES PROVIDENT FUND BOARD [SSH] URUSHARTA JAMAAH SDN BHD [SSH]	-207 0.5	854,001 213,730	9.702 6.054
23 May 2022 - 23 May 2022	IJM	URUSHARTA JAMAAH SDN BHD [SSH]	6	213,730	6.054
26 May 2022 - 26 May 2022	IMPIANA	DATO' SERI ISMAIL @ FAROUK BIN ABDULLAH [SSH]	-200	644,971	44.655
26 May 2022 - 26 May 2022 26 May 2022 - 26 May 2022	IMPIANA	DATO' SERI ISMAIL @ FAROUK BIN ABDULLAH [DIR/CEO] IMPIANA SDN BHD [SSH]	-200 -200	644,971 351,227	44.655 24.317
23 May 2022 - 23 May 2022	IMPIANA	DATO' SERI ISMAIL @ FAROUK BIN ABDULLAH [SSH]	-200	645,171	44.669
23 May 2022 - 23 May 2022 23 May 2022 - 23 May 2022	IMPIANA	DATO' SERI ISMAIL @ FAROUK BIN ABDULLAH [DIR/CEO] IMPIANA SDN BHD [SSH]	-200 -200	645,171 351,427	44.669 24.331
26 May 2022 - 26 May 2022	INARI	KUMPULAN WANG PERSARAAN (DIPERBADANKAN) [SSH]	1,116	339,142	9.149
25 May 2022 - 25 May 2022 24 May 2022 - 24 May 2022	INARI	KUMPULAN WANG PERSARAAN (DIPERBADANKAN) [SSH]  EMPLOYEES PROVIDENT FUND BOARD [SSH]	-3,000	338,025 677,721	9.119
23 May 2022 - 23 May 2022	IOICORP	EMPLOYEES PROVIDENT FUND BOARD [SSH]	-325	680,721	10.956
20 May 2022 - 20 May 2022 19 May 2022 - 19 May 2022	IOICORP	EMPLOYEES PROVIDENT FUND BOARD [SSH]  EMPLOYEES PROVIDENT FUND BOARD [SSH]	-2,000 -233	681,046 683,046	10.962 10.994
18 May 2022 - 18 May 2022	IOICORP	EMPLOYEES PROVIDENT FUND BOARD [SSH]	-759	683,279	10.994
23 May 2022 - 23 May 2022	IOIPG	EMPLOYEES PROVIDENT FUND BOARD [SSH]	-29	444,551	8.074
20 May 2022 - 20 May 2022 24 May 2022 - 24 May 2022	JADEM	EMPLOYEES PROVIDENT FUND BOARD [SSH]  DATO SRI CHONG WEI CHUAN [SSH]	-200 400	444,580 24,970	8.074 7.754
24 May 2022 - 24 May 2022	JADEM	X INFINITY HOLDING SDN BHD [SSH]	400	24,120	7.49
24 May 2022 - 24 May 2022 19 May 2022 - 19 May 2022	JADEM JADEM	X INFINITY GROUP BERHAD [SSH] GLOBAL LEGACY PARTNERS SDN. BHD. [SSH]	400 -1,800	24,120 48,200	7.49 14.968
19 May 2022 - 19 May 2022 19 May 2022 - 19 May 2022	JADEM	COBAL LEGACY PARTNERS SDN. BHD. [SSH] LEGACY TRUST COMPANY LIMITED [SSH]	-1,800	48,200	14.968
19 May 2022 - 19 May 2022	JADEM	DATO SRI CHONG WEI CHUAN [SSH]	-2,000	24,570	7.63
19 May 2022 - 19 May 2022 19 May 2022 - 19 May 2022	JADEM	X INFINITY GROUP BERHAD [SSH] X INFINITY HOLDING SDN BHD [SSH]	-2,000 -2,000	23,720	7.366 7.366
19 May 2022 - 19 May 2022	JAG	DATO' NG AIK KEE [SSH]	2,000	140,241	22.375
19 May 2022 - 19 May 2022 24 May 2022 - 25 May 2022	JIANKUN KAWAN	MR ANG KIAN YOU [SSH] MR GAN THIAM CHAI [SSH]	-786 137	10,791 102,381	5.049 28.547
24 May 2022 - 25 May 2022	KAWAN	MR GAN THIAM CHAI [DIR/CEO]	137	102,381	28.547
23 May 2022 - 23 May 2022	KAWAN	MR GAN THIAM CHAI [SSH]	7	102,244	28.509
23 May 2022 - 23 May 2022 24 May 2022 - 24 May 2022	KAWAN	MR GAN THIAM CHAI [DIR/CEO]  EMPLOYEES PROVIDENT FUND BOARD [SSH]	7 -1	102,244	28.509 10.016
20 May 2022 - 20 May 2022	KLK	EMPLOYEES PROVIDENT FUND BOARD [SSH]	-832	107,994	10.017
18 May 2022 - 18 May 2022 11 Feb 2022 - 11 Feb 2022	KLK	EMPLOYEES PROVIDENT FUND BOARD [SSH]  DATO TUNKU YAACOB KHYRA [SSH]	520 -750	108,826 346,002	10.094 9.411
11 Feb 2022 - 11 Feb 2022	KNM	DATO' TUNKU YAACOB KHYRA [DIR/CEO]	-750	346,002	9.411
23 May 2022 - 24 May 2022	KOSSAN	EMPLOYEES PROVIDENT FUND BOARD [SSH]	-712	208,469	8.17
19 May 2022 - 20 May 2022 18 May 2022 - 18 May 2022	KOSSAN	EMPLOYEES PROVIDENT FUND BOARD [SSH] EMPLOYEES PROVIDENT FUND BOARD [SSH]	-5,863 -3,247	209,181	8.198 8.428
25 May 2022 - 25 May 2022	LAMBO	UBS GROUP AG [SSH]	0.2	102,656	6.664
25 May 2022 - 25 May 2022 25 May 2022 - 25 May 2022	LAMBO LAMBO	UBS AG [SSH] UBS AG LONDON [SSH]	0.2	102,656 102,656	6.664 6.664
24 May 2022 - 24 May 2022	LAMBO	UBS AG [SSH]	0.9	102,656	6.664
24 May 2022 - 24 May 2022	LAMBO LAMBO	UBS GROUP AG [SSH]	0.9	102,656	6.664 6.664
24 May 2022 - 24 May 2022 23 May 2022 - 23 May 2022	LAMBO	UBS AG LONDON [SSH] UBS GROUP AG [SSH]	0.6	102,656	6.664
23 May 2022 - 23 May 2022	LAMBO	UBS AG LONDON [SSH]	0.6	102,655	6.664
23 May 2022 - 23 May 2022 27 May 2022 - 27 May 2022	LAYHONG	UBS AG [SSH] DATO' YAP HOONG CHAI [DIR/CEO]	0.6 115	102,655 299,206	6.664 40.416
26 May 2022 - 26 May 2022	LAYHONG	DATO' YAP HOONG CHAI [DIR/CEO]	151	299,091	40.4
25 May 2022 - 25 May 2022 25 May 2022 - 26 May 2022	LAYHONG MAGNI	DATO' YAP HOONG CHAI [DIR/CEO]  MR TAN POAY SENG [DIR/CEO]	194	298,940 105,425	40.38
23 May 2022 - 23 May 2022	MAGNI	MR TAN POAY SENG [DIR/CEO]	42	105,231	24.28
20 May 2022 - 20 May 2022	MAGNI MALAKOF	MR TAN POAY SENG [DIR/CEO]	301	105,189	24.27 10.2
24 May 2022 - 24 May 2022 23 May 2022 - 23 May 2022	MALAKOF	URUSHARTA JAMAAH SDN. BHD. [SSH] EMPLOYEES PROVIDENT FUND BOARD [SSH]	-1,500 -383	498,500 519,827	10.2
20 May 2022 - 20 May 2022	MALAKOF	EMPLOYEES PROVIDENT FUND BOARD [SSH]	-584	520,210	10.644
19 May 2022 - 19 May 2022 18 May 2022 - 18 May 2022	MALAKOF	EMPLOYEES PROVIDENT FUND BOARD [SSH] EMPLOYEES PROVIDENT FUND BOARD [SSH]	-2,000 -886	520,794 522,794	10.656 10.697
24 May 2022 - 24 May 2022	MATRIX	EMPLOYEES PROVIDENT FUND BOARD [SSH]	-150	73,865	8.854
23 May 2022 - 23 May 2022 20 May 2022 - 20 May 2022	MATRIX MATRIX	EMPLOYEES PROVIDENT FUND BOARD [SSH]  EMPLOYEES PROVIDENT FUND BOARD [SSH]	-171 -10	74,015 74,186	8.872 8.893
19 May 2022 - 19 May 2022	MATRIX	EMPLOYEES PROVIDENT FUND BOARD [35H]  EMPLOYEES PROVIDENT FUND BOARD [SSH]	-274	74,186	8.894
18 May 2022 - 18 May 2022	MATRIX	EMPLOYEES PROVIDENT FUND BOARD (SSH)	-600	74,470	8.927
24 May 2022 - 24 May 2022 23 May 2022 - 23 May 2022	MAXIS	EMPLOYEES PROVIDENT FUND BOARD ('EPF BOARD') [SSH] EMPLOYEES PROVIDENT FUND BOARD ('EPF BOARD') [SSH]	-1,000 -113	944,137 945,137	12.064 12.077
20 May 2022 - 20 May 2022	MAXIS	EMPLOYEES PROVIDENT FUND BOARD ('EPF BOARD') [SSH]	-808	945,250	12.078
18 May 2022 - 18 May 2022 25 May 2022 - 25 May 2022	MAXIS MAYBANK	EMPLOYEES PROVIDENT FUND BOARD ('EPF BOARD') [SSH]  AMANAHRAYA TRUSTEES BERHAD - AMANAH SAHAM	-1,000 -1,527	946,059 3,982,584	12.088 33.271
		BUMIPUTERA [SSH]			
25 May 2022 - 25 May 2022 25 May 2022 - 25 May 2022	MAYBANK MAYBANK	YAYASAN PELABURAN BUMIPUTRA ("YPB") [SSH] PERMODALAN NASIONAL BERHAD [SSH]	-721 -721	847,663 847,663	7.082
24 May 2022 - 24 May 2022	MAYBANK	EMPLOYEES PROVIDENT FUND BOARD [SSH]	1,000	1,648,424	13.771
24 May 2022 - 24 May 2022	MAYBANK	AMANAHRAYA TRUSTEES BERHAD - AMANAH SAHAM BUMIPUTERA [SSH]	-1,125	3,984,111	33.284
24 May 2022 - 24 May 2022	MAYBANK	PERMODALAN NASIONAL BERHAD [SSH]	-884	848,384	7.088
24 May 2022 - 24 May 2022 23 May 2022 - 23 May 2022	MAYBANK MAYBANK	YAYASAN PELABURAN BUMIPUTRA ("YPB") [SSH] EMPLOYEES PROVIDENT FUND BOARD [SSH]	-884 -720	1,647,424	7.088 13.763
23 May 2022 - 23 May 2022	MAYBANK	AMANAHRAYA TRUSTEES BERHAD - AMANAH SAHAM BUMIPUTERA [SSH]	-148	3,985,236	33.294
23 May 2022 - 23 May 2022	MAYBANK	PERMODALAN NASIONAL BERHAD [SSH]	-18	849,268	7.095
23 May 2022 - 23 May 2022	MAYBANK	YAYASAN PELABURAN BUMIPUTRA ("YPB") [SSH] EMPLOYEES PROVIDENT FUND BOARD [SSH]	-18 452	849,268	7.095
20 May 2022 - 20 May 2022 20 May 2022 - 20 May 2022	MAYBANK MAYBANK	AMANAHRAYA TRUSTEES BERHAD - AMANAH SAHAM	-1,590	1,648,144 3,985,384	13.769 33.295
19 May 2022 - 19 May 2022	MAYBANK	BUMIPUTERA [SSH]  EMPLOYEES PROVIDENT FUND BOARD [SSH]	1,538	1,647,692	13.765
19 May 2022 - 19 May 2022	MAYBANK	AMANAHRAYA TRUSTEES BERHAD - AMANAH SAHAM BUMIPUTERA [SSH]	-2,910	3,986,974	33.308
18 May 2022 - 18 May 2022 19 May 2022 - 19 May 2022	MAYBANK MBMR	EMPLOYEES PROVIDENT FUND BOARD [SSH] EMPLOYEES PROVIDENT FUND BOARD [SSH]	-3,156 -12	1,646,155 37,039	13.752 9.476
18 May 2022 - 18 May 2022	MBMR	EMPLOYEES PROVIDENT FUND BOARD [SSH]	19	37,051	9.479

Nation Posited in 22 Mars (	2022 2014	2022				Nation Bouled in 22 Mars	2022 2014	2022			
Notice Period is 22 May 2	2022 - 28 Ma	ny 2022	Bought	No. of S	hares	Notice Period is 22 May 2	2022 - 28 Ma	ay 2022	Bought	No. of S	hares
	Stock		/ (Sold)	After T	rade		Stock		/ (Sold)	After T	rade
Effective Change Date	Stock Name	Buyer/ Seller Name [Classification]	[000]	['00	_	Effective Change Date	Stock Name	Buyer/ Seller Name [Classification]	[000]	['00	
			Total	Total	% Held				Total	Total	% Held
23 May 2022 - 24 May 2022	MCEHLDG	MR WOO CHIEW LOONG [SSH]	13	5,052	8.996	23 May 2022 - 23 May 2022	PPB	EMPLOYEES PROVIDENT FUND BOARD [SSH]	-24	159,983	11.246
20 May 2022 - 20 May 2022	MESB	DATUK WONG SAK KUAN [DIR/CEO]	555	37,508	33.598	20 May 2022 - 20 May 2022	PPB	EMPLOYEES PROVIDENT FUND BOARD [SSH]	-128	160,007	11.248
20 May 2022 - 20 May 2022	MESB	DATUK WONG SAK KUAN [SSH]	555	37,508	33.598	19 May 2022 - 19 May 2022	PPB	EMPLOYEES PROVIDENT FUND BOARD [SSH]	-128	160,136	11.257
23 May 2022 - 23 May 2022	MI	EMPLOYEES PROVIDENT FUND BOARD [SSH]  EMPLOYEES PROVIDENT FUND BOARD [SSH]	-114	44,830	5.01	18 May 2022 - 18 May 2022	PPB	EMPLOYEES PROVIDENT FUND BOARD [SSH]	-69	160,264	11.266
20 May 2022 - 20 May 2022 25 May 2022 - 25 May 2022	MISC	AMANAHRAYA TRUSTEES BERHAD - AMANAH SAHAM	-78 -744	44,944 233,488	5.02 5.23	24 May 2022 - 24 May 2022 24 May 2022 - 24 May 2022	PTRANS PTRANS	DATIN SRI LIM SOW KENG [SSH]  DATO' SRI CHEONG KONG FITT [SSH]	1,616	202,799	29.046 29.046
		BUMIPUTERA [SSH]				24 May 2022 - 24 May 2022	PTRANS	DATO' SRI CHEONG KONG FITT [DIR/CEO]	1,616	202,799	29.046
24 May 2022 - 24 May 2022	MISC	EMPLOYEES PROVIDENT FUND BOARD [SSH]	1,319	556,519	12.47	27 May 2022 - 27 May 2022	PWROOT	MR LOW JUN LEE [SSH]	-4,000	44,830	10.932
25 May 2022 - 25 May 2022	MISC	KUMPULAN WANG PERSARAAN (DIPERBADANKAN) (KWAP) [SSH]	-90	234,097	5.24	27 May 2022 - 27 May 2022	PWROOT	MR LOW JUN LEE [DIR/CEO]	-4,000	44,830	10.932
24 May 2022 - 24 May 2022	MISC	AMANAHRAYA TRUSTEES BERHAD - AMANAH SAHAM BUMIPUTERA [SSH]	-1,951	234,231	5.25	25 May 2022 - 25 May 2022	PWROOT	KUMPULAN WANG PERSARAAN (DIPERBADANKAN) [SSH]	23	28,451	6.908
23 May 2022 - 23 May 2022	MISC	EMPLOYEES PROVIDENT FUND BOARD [SSH]	-277	555,200	12.44	24 May 2022 - 24 May 2022 23 May 2022 - 23 May 2022	PWROOT PWROOT	KUMPULAN WANG PERSARAAN (DIPERBADANKAN) [SSH]  KUMPULAN WANG PERSARAAN (DIPERBADANKAN) [SSH]	110	28,428	6.9
24 May 2022 - 24 May 2022	MISC	KUMPULAN WANG PERSARAAN (DIPERBADANKAN) (KWAP)	731	234,187	5.24	20 May 2022 - 20 May 2022	PWROOT	KUMPULAN WANG PERSARAAN (DIPERBADANKAN) [SSH]	229	28,284	6.865
22 May 2022 22 May 2022	MICO	[SSH]  AMANAHRAYA TRUSTEES BERHAD - AMANAH SAHAM	-555	226 102	5.29	23 May 2022 - 23 May 2022	QL	EMPLOYEES PROVIDENT FUND BOARD [SSH]	62	167,094	6.866
23 May 2022 - 23 May 2022	MISC	BUMIPUTERA [SSH]	-555	236,183	5.29	19 May 2022 - 19 May 2022	QL	EMPLOYEES PROVIDENT FUND BOARD [SSH]	136	167,030	6.863
20 May 2022 - 20 May 2022	MISC	EMPLOYEES PROVIDENT FUND BOARD [SSH]	-555	555,477	12.44	18 May 2022 - 18 May 2022	QL	EMPLOYEES PROVIDENT FUND BOARD [SSH]	102	166,894	6.858
23 May 2022 - 23 May 2022	MISC	KUMPULAN WANG PERSARAAN (DIPERBADANKAN) (KWAP) [SSH]	-158	233,456	5.23	23 May 2022 - 23 May 2022 23 May 2022 - 23 May 2022	RESINTC	MR TEH LENG KANG [SSH]	30	9,448	6.436 6.436
20 May 2022 - 20 May 2022	MISC	AMANAHRAYA TRUSTEES BERHAD - AMANAH SAHAM	-2,128	236,738	5.3	23 May 2022 - 23 May 2022 23 May 2022 - 23 May 2022	RESINTC RESINTC	MISS WEI HWEI HONG [DIR/CEO]  MR TEH LENG KANG [DIR/CEO]	30	9,448	6.436
19 May 2022 - 19 May 2022	MISC	BUMIPUTERA [SSH]  EMPLOYEES PROVIDENT FUND BOARD [SSH]	-660	556,032	12.46	23 May 2022 - 23 May 2022	RESINTC	MISS WEI HWEI HONG [SSH]	30	9,448	6.436
20 May 2022 - 20 May 2022	MISC	KUMPULAN WANG PERSARAAN (DIPERBADANKAN) (KWAP)	1,000	233,615	5.23	23 May 2022 - 23 May 2022	RGTBHD	MADAM HOR LIM CHEE [SSH]	10,125	359,650	38.095
		[SSH]				23 May 2022 - 23 May 2022	RGTBHD	MR TAN SONG CHAI [SSH]	10,125	320,125	33.908
19 May 2022 - 19 May 2022	MISC	AMANAHRAYA TRUSTEES BERHAD - AMANAH SAHAM BUMIPUTERA [SSH]	-316	238,866	5.35	23 May 2022 - 23 May 2022	RGTBHD	MR NG CHOON KEAT [SSH]	10,125	320,125	33.906
18 May 2022 - 18 May 2022	MISC	EMPLOYEES PROVIDENT FUND BOARD [SSH]	-580	556,691	12.47	23 May 2022 - 23 May 2022 24 May 2022 - 24 May 2022	RGTBHD RHBBANK	MR NG CHOON KEAT [DIR/CEO]  EMPLOYEES PROVIDENT FUND BOARD [SSH]	10,125 400	320,125 1,737,836	33.906 41.947
23 May 2022 - 23 May 2022	MNHLDG	MISS KHO ZHEN QI [DIR/CEO]	180	680	0.166	23 May 2022 - 23 May 2022	RHBBANK	EMPLOYEES PROVIDENT FUND BOARD [SSH]	-544	1,737,836	41.947
25 May 2022 - 26 May 2022	MRDIY	HYPTIS LIMITED [SSH]	-23,782	627,481	9.985	20 May 2022 - 20 May 2022	RHBBANK	EMPLOYEES PROVIDENT FUND BOARD [SSH]	-3,000	1,737,981	41.951
25 May 2022 - 26 May 2022	MRDIY	CREADOR III L.P. [SSH]	-23,782	627,481	9.985 9.985	19 May 2022 - 19 May 2022	RHBBANK	EMPLOYEES PROVIDENT FUND BOARD [SSH]	340	1,740,981	42.023
25 May 2022 - 26 May 2022 24 May 2022 - 24 May 2022	MRDIY	CREADOR II LLC [SSH]  MADAM TAN GAIK HOON [SSH]	-23,782 118	627,481 400,414	6.372	18 May 2022 - 18 May 2022	RHBBANK	EMPLOYEES PROVIDENT FUND BOARD [SSH]	867	1,740,641	42.015
24 May 2022 - 24 May 2022	MTOUCHE	MORGAN STANLEY [SSH]	0.001	61,800	6.669	24 May 2022 - 24 May 2022	SAB	LEMBAGA TABUNG HAJI [SSH]	-25	15,731	11.488
24 May 2022 - 24 May 2022	MTOUCHE	MITSUBISHI UFJ FINANCIAL GROUP INC [SSH]	0.001	61,800	6.669	25 May 2022 - 25 May 2022	SAPIND SEM	MR KOH KOK HOOI [SSH]	1 210	4,580	6.293
23 May 2022 - 23 May 2022	MTOUCHE	MORGAN STANLEY [SSH]	-0.001	61,800	6.669	19 May 2022 - 20 May 2022 24 May 2022 - 24 May 2022	SERBADK	TAN SRI DATO' SERI VINCENT TAN CHEE YIOUN [SSH]  DATO' DR IR TS MOHD ABDUL KARIM BIN ABDULLAH [SSH]	1,318 -13,450	505,019 755,574	44.838 20.368
23 May 2022 - 23 May 2022	MTOUCHE	MITSUBISHI UFJ FINANCIAL GROUP INC [SSH]	-0.001	61,800	6.669	24 May 2022 - 24 May 2022	SERBADK	DATO' DR IR TS MOHD ABDUL KARIM BIN ABDULLAH [DIR/CEO]	-13,450	755,574	20.368
20 May 2022 - 20 May 2022	MTOUCHE	MITSUBISHI UFJ FINANCIAL GROUP INC [SSH]	0.001	61,800	6.669	23 May 2022 - 23 May 2022	SERBADK	DATO' DR IR TS MOHD ABDUL KARIM BIN ABDULLAH [SSH]	-3,541	769,024	20.731
20 May 2022 - 20 May 2022 26 May 2022 - 26 May 2022	MTOUCHE MYEG	MORGAN STANLEY [SSH]  KUMPULAN WANG PERSARAAN (DIPERBADANKAN) [SSH]	0.001 640	61,800 525,735	7.118	23 May 2022 - 23 May 2022	SERBADK	DATO' DR IR TS MOHD ABDUL KARIM BIN ABDULLAH [DIR/CEO]	-3,541	769,024	20.731
24 May 2022 - 24 May 2022	MYEG	EMPLOYEES PROVIDENT FUND BOARD [SSH]	2,000	400,673	5.425	23 May 2022 - 24 May 2022	SIME	EMPLOYEES PROVIDENT FUND BOARD [SSH]	1,250	603,139	8.857
23 May 2022 - 23 May 2022	MYEG	EMPLOYEES PROVIDENT FUND BOARD [SSH]	2,000	398,673	5.398	19 May 2022 - 19 May 2022	SIME	EMPLOYEES PROVIDENT FUND BOARD [SSH]	247	601,889	8.838
25 May 2022 - 25 May 2022	MYEG	ASIA INTERNET HOLDINGS SDN. BHD. [SSH]	22,500	1,434,974	19.43	18 May 2022 - 18 May 2022 20 May 2022 - 20 May 2022	SIME	EMPLOYEES PROVIDENT FUND BOARD [SSH]  EMPLOYEES PROVIDENT FUND BOARD [SSH]	-659 -141	601,641 934,247	8.835 13.51
20 May 2022 - 20 May 2022	MYEG	EMPLOYEES PROVIDENT FUND BOARD [SSH]	1,728	396,673	5.371	23 May 2022 - 23 May 2022	SIMEPLT	KUMPULAN WANG PERSARAAN (DIPERBADANKAN) [SSH]	-200	448,771	6.49
19 May 2022 - 19 May 2022	MYEG	EMPLOYEES PROVIDENT FUND BOARD [SSH]	2,000	394,945	5.348	19 May 2022 - 19 May 2022	SIMEPLT	EMPLOYEES PROVIDENT FUND BOARD [SSH]	-2,108	934,388	13.512
24 May 2022 - 24 May 2022	NESTLE	EMPLOYEES PROVIDENT FUND BOARD [SSH]  EMPLOYEES PROVIDENT FUND BOARD [SSH]	-3 -20	22,007	9.385 9.386	19 May 2022 - 19 May 2022	SIMEPLT	AMANAHRAYA TRUSTEES BERHAD - AMANAH SAHAM	-800	3,159,457	45.685
23 May 2022 - 23 May 2022 20 May 2022 - 20 May 2022	NESTLE NESTLE	EMPLOYEES PROVIDENT FUND BOARD [SSH]  EMPLOYEES PROVIDENT FUND BOARD [SSH]	-35	22,010	9.394	18 May 2022 - 18 May 2022	SIMEPLT	BUMIPUTERA [SSH]  EMPLOYEES PROVIDENT FUND BOARD [SSH]	-606	936,495	13.542
19 May 2022 - 19 May 2022	NESTLE	EMPLOYEES PROVIDENT FUND BOARD [SSH]	-38	22,065	9.409	17 May 2022 - 17 May 2022	SIMEPLT	EMPLOYEES PROVIDENT FUND BOARD [SSH]	-4,228	937,101	13.551
18 May 2022 - 18 May 2022	NESTLE	EMPLOYEES PROVIDENT FUND BOARD [SSH]	-42	22,103	9.426	25 May 2022 - 25 May 2022	SIMEPROP	KUMPULAN WANG PERSARAAN (DIPERBADANKAN) [SSH]	1,000	435,943	6.41
25 May 2022 - 26 May 2022	NIHSIN	NG SHWU CHING [DIR/CEO]	239	1,021	0.192	23 May 2022 - 23 May 2022	SLVEST	MR LIM CHIN SIU [SSH]	-11,700	192,317	28.809
14 Mar 2022 - 14 Mar 2022	NSOP	MR GHO ENG LIONG [DIR/CEO]	-401	801	1.14	23 May 2022 - 23 May 2022	SLVEST	MR LIM CHIN SIU [DIR/CEO]	-11,700	192,317	28.809
18 May 2022 - 19 May 2022 18 May 2022 - 19 May 2022	NYLEX	DATO' SIEW KA WEI [DIR/CEO]  DATO' SIEW KA WEI [SSH]	-205 -205	79,283 79,283	44.099 44.099	23 May 2022 - 23 May 2022 23 May 2022 - 23 May 2022	SLVEST	MR TAN CHYLBOON [SSH]	-11,700 -11,700	189,502	28.387
23 May 2022 - 23 May 2022	OCB	MR CHOY CHENG CHOONG [SSH]	32	7,950	7.73	23 May 2022 - 23 May 2022 23 May 2022 - 23 May 2022	SLVEST	MR TAN CHYI BOON [DIR/CEO]  ATLANTIC BLUE HOLDINGS SDN. BHD. [SSH]	-20,000	189,502 152,652	22.867
20 May 2022 - 20 May 2022	оск	EMPLOYEES PROVIDENT FUND BOARD [SSH]	-0.4	79,212	7.512	23 May 2022 - 23 May 2022	SLVEST	MR CHONG CHUN SHIONG [DIR/CEO]	2,000	9,595	1.437
23 May 2022 - 23 May 2022	OCNCASH	MR TAN SIEW CHIN [DIR/CEO]	2	137,981	52.907	25 May 2022 - 25 May 2022	SNC	DATO GOH SOO WEE [DIR/CEO]	13,720	60,179	25.97
23 May 2022 - 23 May 2022	OCNCASH	MISS CHEN LEE CHEW [SSH]	2	137,981	52.907	25 May 2022 - 25 May 2022	SNC	DATO GOH SOO WEE [SSH]	13,720	60,179	25.97
23 May 2022 - 23 May 2022 19 May 2022 - 19 May 2022	OCNCASH	MR TAN SIEW CHIN [SSH] MR TAN SIEW CHIN [SSH]	20	137,981	52.907 52.907	25 May 2022 - 25 May 2022	SNC	MR TEH KOK LIANG [DIR/CEO]	13,720	58,889	25.413
26 May 2022 - 26 May 2022	PADINI	YONG PANG CHAUN [SSH]	3	300,778	45.717	25 May 2022 - 25 May 2022 25 May 2022 - 25 May 2022	SNC	MR TEH KOK LIANG [SSH] MAYAPADA CAPITAL SDN BHD [SSH]	13,720 13,720	58,889 58,889	25.413 25.413
26 May 2022 - 26 May 2022	PADINI	CHONG CHIN LIN [SSH]	3	300,778	45.717	25 May 2022 - 25 May 2022	SNC	DATO' SRI (DR) SOW CHIN CHUAN [DIR/CEO]	-19,000	12,343	5.327
26 May 2022 - 26 May 2022	PADINI	YONG PANG CHAUN [DIR/CEO]	3	300,778	45.717	25 May 2022 - 25 May 2022	SNC	EDMUND SOW YONG MING [SSH]	-19,000	12,343	5.327
26 May 2022 - 26 May 2022	PADINI	CHONG CHIN LIN [DIR/CEO]	3	300,778	45.717	25 May 2022 - 25 May 2022	SNC	EDWARD SOW YUEN SENG [SSH]	-19,000	12,343	5.327
26 May 2022 - 26 May 2022	PADINI	MR BENJAMIN YONG TZE JET [DIR/CEO]	3	103	0.016	25 May 2022 - 25 May 2022	SNC	EUGENE SOW CHUAN SHENG [SSH]	-19,000	12,343	5.327
25 May 2022 - 25 May 2022 25 May 2022 - 25 May 2022	PADINI PADINI	CHONG CHIN LIN [DIR/CEO]  YONG PANG CHAUN [DIR/CEO]	12	300,775 300,775	45.716 45.717	25 May 2022 - 25 May 2022	SNC	ERIC SOW YONG SHING [SSH]	-19,000 -19,000	12,343	5.327 5.327
25 May 2022 - 25 May 2022	PADINI	YONG PANG CHAUN [SSH]	12	300,775	45.717	25 May 2022 - 25 May 2022 25 May 2022 - 25 May 2022	SNC	MISS EMILY SOW MEI CHET [DIR/CEO]  MISS EMILY SOW MEI CHET [SSH]	-19,000	12,343	5.327
25 May 2022 - 25 May 2022	PADINI	CHONG CHIN LIN [SSH]	12	300,775	45.716	25 May 2022 - 25 May 2022	SNC	DATIN' SRI CHU KIM GUEK [SSH]	-19,000	12,343	5.327
25 May 2022 - 25 May 2022	PADINI	MR BENJAMIN YONG TZE JET [DIR/CEO]	12	100	0.015	25 May 2022 - 25 May 2022	SNC	DATO' SRI (DR) SOW CHIN CHUAN [SSH]	-19,000	12,343	5.327
23 May 2022 - 23 May 2022	PADINI	EMPLOYEES PROVIDENT FUND BOARD [SSH]	-461	36,844	5.6	26 May 2022 - 26 May 2022	SNTORIA	DATO GAN KIM LEONG [SSH]	-560	219,627	39.382
23 May 2022 - 23 May 2022 20 May 2022 - 20 May 2022	PADINI PADINI	KUMPULAN WANG PERSARAAN (DIPERBADANKAN) [SSH]	-457 -500	47,529	7.224 7.293	26 May 2022 - 26 May 2022	SNTORIA	DATO GAN KIM LEONG [DIR/CEO]	-560	219,627	39.382
19 May 2022 - 19 May 2022	PANAMY	KUMPULAN WANG PERSARAAN (DIPERBADANKAN) [SSH]  EMPLOYEES PROVIDENT FUND BOARD [SSH]	-500	47,986 8,092	13.321	23 May 2022 - 23 May 2022 23 May 2022 - 23 May 2022	SNTORIA SNTORIA	DATO GAN KIM LEONG [DIR/CEO]  DATO GAN KIM LEONG [SSH]	-9,740 -9,740	220,187 220,187	39.483 39.483
18 May 2022 - 18 May 2022	PANAMY	EMPLOYEES PROVIDENT FUND BOARD [SSH]	-10	8,093	13.323	23 May 2022 - 23 May 2022	SNTORIA	DATO CHAN KONG SAN [SSH]	-9,740	219,560	39.37
20 May 2022 - 20 May 2022	PAVREIT	EMPLOYEES PROVIDENT FUND BOARD [SSH]	-80	305,610	10.011	23 May 2022 - 23 May 2022	SNTORIA	DATO CHAN KONG SAN [DIR/CEO]	-9,740	219,560	39.37
19 May 2022 - 19 May 2022	PAVREIT	EMPLOYEES PROVIDENT FUND BOARD [SSH]	-558	305,690	10.013	23 May 2022 - 23 May 2022	SNTORIA	SENTORIA CAPITAL SDN. BHD. [SSH]	-9,740	219,560	39.37
24 May 2022 - 24 May 2022	PBBANK	EMPLOYEES PROVIDENT FUND BOARD [SSH]	3,000	2,949,118	15.19	23 May 2022 - 23 May 2022	STAR	AMANAHRAYA TRUSTEES BERHAD - AMANAH SAHAM BUMIPUTERA [SSH]	-426	55,000	7.589
23 May 2022 - 23 May 2022	PBBANK PBBANK	EMPLOYEES PROVIDENT FUND BOARD [SSH]	2,685 3,300	2,946,118 2,943,434	15.18 15.16	19 May 2022 - 24 May 2022	STRAITS	ANG TUN YOUNG [SSH]	415	68,854	7.805
20 May 2022 - 20 May 2022 19 May 2022 - 19 May 2022	PBBANK	EMPLOYEES PROVIDENT FUND BOARD [SSH]  EMPLOYEES PROVIDENT FUND BOARD [SSH]	2,400	2,943,434	15.16	24 May 2022 - 24 May 2022	SUNREIT	EMPLOYEES PROVIDENT FUND BOARD [SSH]	-1,801	525,298	15.34
18 May 2022 - 18 May 2022	PBBANK	EMPLOYEES PROVIDENT FUND BOARD [SSH]	2,287	2,937,734	15.13	23 May 2022 - 23 May 2022	SUNREIT	EMPLOYEES PROVIDENT FUND BOARD [SSH]	-1,300	527,100	15.39
24 May 2022 - 24 May 2022	PCHEM	EMPLOYEES PROVIDENT FUND BOARD ("EPF BOARD") [SSH]	3,836	593,899	7.424	20 May 2022 - 20 May 2022	SUNREIT	EMPLOYEES PROVIDENT FUND BOARD [SSH]	401	528,400	15.43
23 May 2022 - 23 May 2022	PCHEM	EMPLOYEES PROVIDENT FUND BOARD ("EPF BOARD") [SSH]	558	590,062	7.376	19 May 2022 - 19 May 2022 18 May 2022 - 18 May 2022	SUNREIT	EMPLOYEES PROVIDENT FUND BOARD [SSH]  EMPLOYEES PROVIDENT FUND BOARD [SSH]	-550 -742	527,998 528,548	15.42 15.43
20 May 2022 - 20 May 2022	PCHEM	EMPLOYEES PROVIDENT FUND BOARD ("EPF BOARD") [SSH]	-718	589,504	7.369	24 May 2022 - 24 May 2022	SUNWAY	EMPLOYEES PROVIDENT FUND BOARD [SSH]  EMPLOYEES PROVIDENT FUND BOARD [SSH]	207	413,383	8.46
19 May 2022 - 19 May 2022 18 May 2022 - 18 May 2022	PCHEM PCHEM	EMPLOYEES PROVIDENT FUND BOARD ("EPF BOARD") [SSH]  EMPLOYEES PROVIDENT FUND BOARD ("EPF BOARD") [SSH]	-2,632 -1,146	590,223 592,855	7.378 7.411	23 May 2022 - 23 May 2022	SUNWAY	EMPLOYEES PROVIDENT FUND BOARD [SSH]	58	413,171	8.45
25 May 2022 - 25 May 2022	PELIKAN	MR LOO HOOI KEAT [DIR/CEO]	200	101,407	16.811	19 May 2022 - 19 May 2022	SUNWAY	EMPLOYEES PROVIDENT FUND BOARD [SSH]	90	413,110	8.45
25 May 2022 - 25 May 2022	PELIKAN	MR LOO HOOI KEAT [SSH]	200	101,268	16.788	18 May 2022 - 18 May 2022	SUNWAY	EMPLOYEES PROVIDENT FUND BOARD [SSH]	1,000	413,020	8.45
24 May 2022 - 24 May 2022	PENTA	EMPLOYEES PROVIDENT FUND BOARD [SSH]	400	52,987	7.449	25 May 2022 - 25 May 2022	SWIFT	MR LOO HOO! KEAT [DIR/CEO]	50	340,904	38.312
20 May 2022 - 20 May 2022	PERDANA	DATUK LING SUK KIONG [SSH]	-2,000	1,412,390	63.711	25 May 2022 - 25 May 2022 24 May 2022 - 24 May 2022	SWIFT	MR LOO HOOI KEAT [SSH]  EMPLOYEES PROVIDENT FUND BOARD [SSH]	50 42	340,904	38.312 10.72
20 May 2022 - 20 May 2022	PERDANA	MR JOE LING SIEW LOUNG @ LIN SHOU LONG [SSH]	-2,000	1,412,390	63.711	24 May 2022 - 24 May 2022 23 May 2022 - 23 May 2022	TAKAFUL	EMPLOYEES PROVIDENT FUND BOARD [SSH]  EMPLOYEES PROVIDENT FUND BOARD [SSH]	250	89,759 89,717	10.72
20 May 2022 - 20 May 2022 24 May 2022 - 24 May 2022	PETGAS	DATIN WONG SIEW HONG [SSH]  EMPLOYEES PROVIDENT FUND BOARD [SSH]	-2,000 300	1,412,390 275,347	63.71 13.915	20 May 2022 - 20 May 2022	TAKAFUL	EMPLOYEES PROVIDENT FUND BOARD [SSH]	133	89,467	10.685
24 May 2022 - 24 May 2022 23 May 2022 - 23 May 2022	PETGAS	EMPLOYEES PROVIDENT FUND BOARD [SSH]  EMPLOYEES PROVIDENT FUND BOARD [SSH]	300	275,047	13.915	19 May 2022 - 19 May 2022	TAKAFUL	EMPLOYEES PROVIDENT FUND BOARD [SSH]	80	89,334	10.669
20 May 2022 - 20 May 2022	PETGAS	EMPLOYEES PROVIDENT FUND BOARD [SSH]	273	274,747	13.885	18 May 2022 - 18 May 2022	TAKAFUL	EMPLOYEES PROVIDENT FUND BOARD [SSH]	80	89,254	10.66
19 May 2022 - 19 May 2022	PETGAS	EMPLOYEES PROVIDENT FUND BOARD [SSH]	-300	274,474	13.871	24 May 2022 - 24 May 2022	TALIWRK	LEMBAGA TABUNG HAJI [SSH]	-892	158,039	7.839
18 May 2022 - 18 May 2022	PETGAS	EMPLOYEES PROVIDENT FUND BOARD [SSH]	-300	274,774	13.886	20 May 2022 - 20 May 2022 24 May 2022 - 24 May 2022	TALIWRK	LEMBAGA TABUNG HAJI [SSH]  MR TEH KIAK SENG [DIR/CEO]	-20 1,861	158,931 206,108	7.884 47.1
24 May 2022 - 24 May 2022	PPB	EMPLOYEES PROVIDENT FUND BOARD [SSH]	-313	159,670	11.224	27 IVIdy 2022 - 24 IVIdy 2022	INMINI	III. ETTINAL SELIG [DIIV GEO]	1,001	200,100	77.1



Notice Period is 22 May 2	2022 - 28 Ma	ny 2022			
Effective Change Date	Stock Name	Buyer/ Seller Name [Classification]	Bought / (Sold) ['000]	No. of Shares After Trade ['000]	
			Total	Total	% Held
20 May 2022 - 20 May 2022	TENAGA	EMPLOYEES PROVIDENT FUND BOARD [SSH]	-200	918,619	16.04
19 May 2022 - 19 May 2022	TENAGA	EMPLOYEES PROVIDENT FUND BOARD [SSH]	-117	919,319	16.05
23 May 2022 - 23 May 2022	TIMECOM	EMPLOYEES PROVIDENT FUND BOARD [SSH]	-183	200,035	10.957
18 May 2022 - 18 May 2022	TIMECOM	EMPLOYEES PROVIDENT FUND BOARD [SSH]	-159	200,218	10.967
26 May 2022 - 26 May 2022	ТМ	KUMPULAN WANG PERSARAAN (DIPERBADANKAN) [SSH]	101	396,703	10.513
26 May 2022 - 26 May 2022	TOPGLOV	TAN SRI DR LIM WEE CHAI [DIR/CEO]	1,000	2,876,535	35.925
26 May 2022 - 26 May 2022	TOPGLOV	PUAN SRI TONG SIEW BEE [SSH]	1,000	2,876,535	35.925
26 May 2022 - 26 May 2022	TOPGLOV	TAN SRI DR LIM WEE CHAI [SSH]	1,000	2,876,535	35.925
26 May 2022 - 26 May 2022	TOPGLOV	MR LIM HOOI SIN [DIR/CEO]	1,000	2,876,335	35.922
26 May 2022 - 26 May 2022	TOPGLOV	MR LIM HOOI SIN [SSH]	1,000	2,876,335	35.922
26 May 2022 - 26 May 2022	TOPGLOV	MR LIM JIN FENG [SSH]	1,000	2,776,473	34.674
20 May 2022 - 20 May 2022	TOPGLOV	EMPLOYEES PROVIDENT FUND BOARD [SSH]	-11,669	402,186	5.023
19 May 2022 - 19 May 2022	TOPGLOV	EMPLOYEES PROVIDENT FUND BOARD [SSH]	-5,000	413,855	5.169
18 May 2022 - 18 May 2022	TOPGLOV	EMPLOYEES PROVIDENT FUND BOARD [SSH]	-12,096	418,855	5.231
20 May 2022 - 20 May 2022	TOYOVEN	MR SONG KOK CHEONG [SSH]	-555	5,921	5.031
27 May 2022 - 27 May 2022	TSH	TAN AIK PEN [DIR/CEO]	500	265,149	19.211
26 May 2022 - 26 May 2022	TSH	TAN AIK PEN [SSH]	500	264,649	19.175
26 May 2022 - 26 May 2022	TSH	TAN AIK PEN [DIR/CEO]	500	264,649	19.175
25 May 2022 - 25 May 2022	TSH	TAN AIK PEN [SSH]	500	264,149	19.139
25 May 2022 - 25 May 2022	TSH	TAN AIK PEN [DIR/CEO]	500	264,149	19.139
26 May 2022 - 26 May 2022	TWL	MISS TAN LEE CHIN [DIR/CEO]	2,543	657,014	18.507
26 May 2022 - 26 May 2022	TWL	DATIN SEK CHIAN NEE [SSH]	2,543	657,014	18.507
26 May 2022 - 26 May 2022	TWL	MISS TAN LEE CHIN [SSH]	2,543	657,014	18.507
26 May 2022 - 26 May 2022	TWL	DATO' TAN WEI LIAN [SSH]	2,543	657,014	18.506
26 May 2022 - 26 May 2022	TWL	DATIN SEK CHIAN NEE [DIR/CEO]	2,543	657,014	18.507
26 May 2022 - 26 May 2022	TWL	DATO' TAN WEI LIAN [DIR/CEO]	2,543	657,014	18.506
23 May 2022 - 23 May 2022	TWL	DATIN SEK CHIAN NEE [DIR/CEO]	5,755	654,471	18.435
23 May 2022 - 23 May 2022	TWL	MISS TAN LEE CHIN [DIR/CEO]	5,755	654,471	18.435
23 May 2022 - 23 May 2022	TWL	DATO' TAN WEI LIAN [SSH]	5,755	654,471	18.435
23 May 2022 - 23 May 2022	TWL	DATIN SEK CHIAN NEE [SSH]	5,755	654,471	18.435
23 May 2022 - 23 May 2022	TWL	MISS TAN LEE CHIN [SSH]	5,755	654,471	18.435
23 May 2022 - 23 May 2022	TWL	DATO' TAN WEI LIAN [DIR/CEO]	5,755	654,471	18.435
20 May 2022 - 20 May 2022	TWL	DATO' TAN WEI LIAN [SSH]	2,080	648,716	18.273
20 May 2022 - 20 May 2022	TWL	MISS TAN LEE CHIN [SSH]	2,080	648,716	18.273
20 May 2022 - 20 May 2022	TWL	DATO' TAN WEI LIAN [DIR/CEO]	2,080	648,716	18.273

Notice Period is 22 May 2	2022 - 28 Ma	y 2022			
Effective Change Date Stock Name		Buyer/ Seller Name [Classification]		No. of Shares After Trade ['000]	
	Nume		Total	Total	% Held
20 May 2022 - 20 May 2022	TWL	MISS TAN LEE CHIN [DIR/CEO]	2,080	648,716	18.273
20 May 2022 - 20 May 2022	TWL	DATIN SEK CHIAN NEE [DIR/CEO]	2,080	648,716	18.273
20 May 2022 - 20 May 2022	TWL	DATIN SEK CHIAN NEE [SSH]	2,080	648,716	18.273
20 May 2022 - 20 May 2022	ULICORP	MR YEO SENG CHONG [SSH]	450	13,225	6.072
20 May 2022 - 20 May 2022	ULICORP	MADAM LIM MEE HWA [SSH]	450	13,225	6.072
20 May 2022 - 20 May 2022	ULICORP	YEOMAN CAPITAL MANAGEMENT PTE LTD [SSH]	450	11,200	5.142
24 May 2022 - 26 May 2022	UMCCA	DATO' SRI TEE LIP SIN [DIR/CEO]	61	48,489	23.116
24 May 2022 - 26 May 2022	UMCCA	MR TEE CHENG HUA [DIR/CEO]	61	42,726	20.369
20 May 2022 - 23 May 2022	UMCCA	DATO' SRI TEE LIP SIN [DIR/CEO]	69	48,428	23.087
20 May 2022 - 23 May 2022	UMCCA	MR TEE CHENG HUA [DIR/CEO]	69	42,666	20.34
24 May 2022 - 24 May 2022	UTDPLT	EMPLOYEES PROVIDENT FUND BOARD [SSH]	27	36,591	8.822
19 May 2022 - 19 May 2022	UTDPLT	EMPLOYEES PROVIDENT FUND BOARD [SSH]	171	36,864	8.887
18 May 2022 - 18 May 2022	UWC	EMPLOYEES PROVIDENT FUND BOARD [SSH]	-490	75,500	6.855
26 May 2022 - 26 May 2022	WIDAD	TAN SRI MUHAMMAD IKMAL OPAT BIN ABDULLAH [SSH]	1,415	1,443,598	52.447
26 May 2022 - 26 May 2022	WIDAD	WIDAD BUSINESS GROUP SDN. BHD. [SSH]	1,485	1,266,852	46.025
25 May 2022 - 25 May 2022	WIDAD	TAN SRI MUHAMMAD IKMAL OPAT BIN ABDULLAH [SSH]	8,930	1,442,183	52.395
25 May 2022 - 25 May 2022	WIDAD	WIDAD BUSINESS GROUP SDN. BHD. [SSH]	7,930	1,265,367	45.971
24 May 2022 - 24 May 2022	WIDAD	TAN SRI MUHAMMAD IKMAL OPAT BIN ABDULLAH [SSH]	-6,500	1,433,253	52.071
24 May 2022 - 24 May 2022	WIDAD	WIDAD BUSINESS GROUP SDN. BHD. [SSH]	-2,900	1,257,437	45.683
23 May 2022 - 23 May 2022	WIDAD	TAN SRI MUHAMMAD IKMAL OPAT BIN ABDULLAH [SSH]	-4,330	1,439,753	52.307
23 May 2022 - 23 May 2022	WIDAD	WIDAD BUSINESS GROUP SDN. BHD. [SSH]	-7,000	1,260,337	45.789
20 May 2022 - 20 May 2022	WIDAD	TAN SRI MUHAMMAD IKMAL OPAT BIN ABDULLAH [SSH]	4,500	1,444,083	52.464
20 May 2022 - 20 May 2022	WIDAD	WIDAD BUSINESS GROUP SDN. BHD. [SSH]	1,500	1,267,337	46.043
26 May 2022 - 26 May 2022	WPRTS	KUMPULAN WANG PERSARAAN (DIPERBADANKAN) [SSH]	1,348	218,162	6.398
24 May 2022 - 24 May 2022	WPRTS	EMPLOYEES PROVIDENT FUND BOARD [SSH]	351	239,861	7.034
23 May 2022 - 23 May 2022	WPRTS	EMPLOYEES PROVIDENT FUND BOARD [SSH]	500	239,510	7.024
20 May 2022 - 20 May 2022	WPRTS	EMPLOYEES PROVIDENT FUND BOARD [SSH]	299	239,010	7.009
23 May 2022 - 23 May 2022	WPRTS	KUMPULAN WANG PERSARAAN (DIPERBADANKAN) [SSH]	1,000	216,814	6.359
19 May 2022 - 19 May 2022	WPRTS	EMPLOYEES PROVIDENT FUND BOARD [SSH]	110	238,711	7
20 May 2022 - 20 May 2022	WPRTS	KUMPULAN WANG PERSARAAN (DIPERBADANKAN) [SSH]	1,000	215,814	6.329
18 May 2022 - 18 May 2022	WPRTS	EMPLOYEES PROVIDENT FUND BOARD [SSH]	500	238,601	6.997
25 May 2022 - 25 May 2022	YB	GUNUNG RESOURCES SDN BHD [SSH]	-8,800	24,450	8.42
25 May 2022 - 25 May 2022	YINSON	KUMPULAN WANG PERSARAAN (DIPERBADANKAN) [SSH]	-934	193,125	9.142
20 May 2022 - 20 May 2022	YINSON	KUMPULAN WANG PERSARAAN (DIPERBADANKAN) [SSH]	-98	194,060	9.181

Disclaimer: The Information in Insider Activity is extracted from <a href="https://www.shareinvestor.com/fundamental/insider\_trades">www.shareinvestor.com/fundamental/insider\_trades</a>. The information on this page is provided as a service to readers. It does not constitute financial advice and/or any investment recommendations. We assume no liability for damages resulting from or arising out of the use of such information. Whilst every effort is made to ensure accuracy, the information presented is not the official record of shareholder fillings. Readers are advised to read the original fillings on the Bursa Malaysia website at www.bursamalaysia.com</a>



Learn how to identify Hot Stocks using Technical Analysis (TA) and Fundamental Analysis (FA)

SIGN UP
FOR Inve\$t Now
IT'S FREE!!!

**Click here** 

Scan me



Via email, every Friday.

Get market moving news and analyses. Regular columns include **Behind The Action** and **From The Observer** 

Leaderboard · Shariah Hot Stocks · Shariah Momentum Up Stocks · Non Shariah Hot Stocks · Up Trending Stocks · Growth Stocks · Dividend Stocks · Long Companies · Insider Activity · Investor Relations · Regional Markets





# **AWANBIRU TECHNOLOGY BERHAD**

AwanBiru Technology Berhad (AWANTEC) today reported its Q3FY2022 for the financial year ended 30 June 2022 sustains profitability from better performance of talent segment and pivot to cloud space. The Group is profitable for a second consecutive quarter reflecting the continued positive responses from clients towards its cloud offerings as well as improvements on its Talent segment. The growth in the Talent segment was mainly boosted by the Selangor Kerjaya Program. The Company remains confident that since their pivot to the cloud, their year-on-year revenue and core operating profits will continue to show improvements as business is picking up momentum in both Software & Services and Talent segments.

AwanBiru Technology Berhad (AWANTEC) wishes to announce that its wholly-owned subsidiary, Awantec Systems Sdn. Bhd. (formerly known as Prestariang Systems Sdn. Bhd.) had on 2 June 2022 entered into a Memorandum of Understanding with Halal Development Corporation Berhad. The proposed collaboration is to provide Online Learning Platform that offers Halal Courses, job placement platform for Halal Talent, and Google base solution packages exclusive for Halal Integrated Platform members. Joint marketing efforts to cross promote Halal Integrated Platform and the Google Cloud Small Medium Enterprise solutions via all marketing channels to both local and global markets.



# **AXIATA GROUP BERHAD**

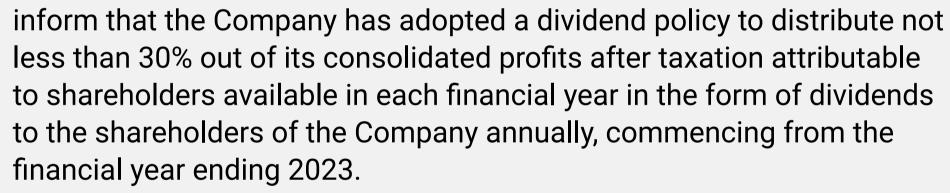
Axiata Group Berhad (AXIATA) is pleased to announce that conditions precedent for First Closing have been fulfilled following which transfer of 1,500 sites of Transferred Assets

was completed on 1 June 2022.



# **BONIA CORPORATION BERHAD**

The Board of Directors of Bonia Corporation Berhad (BONIA) wishes to





# **BOUSTEAD HOLDINGS** Boustead Holdings Berhad BERHAD

Boustead Holdings Berhad (BSTEAD) wishes to announce that on 31 May 2022, Boustead Naval Shipyard Sdn Bhd, a subsidiary of Boustead Holdings Berhad and Ministry of Defence Malaysia have entered into a supplementary contract to remobilise the Project of Contract for the supply of six second generation patrol vessels with Littoral Combat Ship capability for the Royal Malaysian Navy amongst others, to resume payment to creditors, vendors and financial institutions. Apart from the activities to be undertaken by Boustead Naval Shipyard Sdn Bhd towards remobilising the Project, there are no significant differences between the substance of the Contract and the Supplementary Contract.



# **HSS ENGINEERS BERHAD**

HSS Engineers Berhad (HSSEB) wishes to announce that on 31 May 2022, HSS Integrated Sdn

Bhd ("HSSI"), an associate of HSS Engineers Berhad, had accepted the Letter of Award for the following Services from Malaysia Airports Sdn Bhd.

(a) Independent Checking Consultant for the Design & Build packages of the proposed build and lease of a MRO facility at Subang Aerotech Park; and



(b) Independent Checking Consultant for the Design & Build packages of the proposed development of MRO hangars and industrial buildings.



# STEEL HAWK BERHAD

The Board of Directors of Steel Hawk Berhad (SKHAWK) is pleased to announce that Steel Hawk Engineering Sdn Bhd, a wholly-owned subsidiary of Steel Hawk Berhad, had on 30 May 2022 accepted the Letter of Award awarded by PBH Engineering Sdn Bhd in relation to the

provision of details engineering design, procurement, construction, installation and commissioning (cold) of storage and handling facilities for Propylene Oxide and Ethylene Oxide operations in Kerteh, Terengganu.

7th June 2022	YEW LEE PACIFIC GROUP BERHAD (ACE MARKET)
8th June 2022	LGMS BERHAD (ACE MARKET)
14th June 2022	UNITRADE INDUSTRIES BERHAD
	(ACE MARKET)

The information in the Investor Relations page is extracted from individual companies' announcements in www.bursamalaysia.com. The information on this page is provided as a service to readers. We assume no Disclaimer: liability for damages resulting from or arising out of the use of such information. Whilst every effort is made to ensure accuracy, the information presented has been simplified for your reading pleasure. Readers are advised to read the original and complete filings on the Bursa Malaysia website at https://www.bursamalaysia.com/market\_information/announcements/company\_announcement

# **CAREER WITH US**



ShareInvestor is a technology based company with a focus on Internet media and we have operations in Malaysia, Singapore and Thailand.

We are the market leader in providing a combination of market data, analysis and news on various platforms to traders and investors.

Our websites include <u>www.shareinvestor.com</u> and <u>www.bursastation.com</u>. More information about our products and services can be found at <u>www.shareinvestorholdings.com</u>

We're looking for Drupal Developers who will be in charge of front-end development and back-end/module development. This role requires expertise in PHP, HTML, CSS, JS, and an eye for design aesthetics. The candidates should be familiar and have a passion working with content management systems.

Interested candidates are encouraged to apply with full resume, present and expected salary and a recent photograph.

Please send these to <a href="https://www.nr.my@shareinvestor.com">hr.my@shareinvestor.com</a> for processing. ShareInvestor regrets that only shortlisted candidates shall be notified.

# Drupal Developers (2 vacancies)

#### Job Responsibilities:

- Active participation in all UI / UX decisions
- Contribute actively to the continuous development and maintenance of development projects
- Enhance Drupal development quality
- Provide solutions to issues and suggestions for improvements.
- Designing and implementing new features to the system
- · Ensuring optimal performance

#### Required Skills:

- At least 3 years of Drupal Theming and Front-End Development experience
- Proficient in PHP, HTML5/XHTML, CSS, Javascript, jQuery, AJAX, XML, Ison
- Good Diploma/Degree in Computer Science/Computer Engineering.
- Experience working with Drupal's main modules, such as CTools, Views, Rules, Webform, and so on
- Ability to create custom Drupal modules
- Strong troubleshooting skills to fix bugs

#### **Benefits:**

- Career & growth opportunities
- Interesting projects
- Medical Insurance
- Incentives





ShareInvestor is a technology based company with a focus on Internet media and we have operations in Malaysia, Singapore and Thailand.

We are the market leader in providing a combination of market data, analysis and news on various platforms to traders and investors.

Our websites include <u>www.shareinvestor.com</u> and <u>www.bursastation.com</u>. More information about our products and services can be found at <a href="https://www.shareinvestorholdings.com">www.shareinvestorholdings.com</a>

We are looking for Developers to join our team, in a challenging, yet fun and fulfilling environment. The successful applicants will leverage on the latest Internet technologies to help create financial applications and platforms for investors, listed companies and financial institutions. Fresh graduates are welcome to apply.

Interested candidates are encouraged to apply with full resume, present and expected salary and a recent photograph.

Please send these to <a href="https://nr.my@shareinvestor.com">hr.my@shareinvestor.com</a> for processing. ShareInvestor regrets that only shortlisted candidates shall be notified.

Ruby on Rails Developer (1 vacancy)

#### **Responsibilities:**

- Develop quality web-based software modules on schedule with a focus on Ruby and Ruby on Rails applications.
- Explore and utilize the latest web-based technologies.
- Document design specifications, logic concepts and module description.
- Maintain and enhance existing web-based applications.

#### **Requirements:**

- Experience in web-based programming/scripting is essential. Candidate must be able to explain clearly technical aspects of his/her past experiences and projects.
- Passion for programming and desire to learn new languages like Go.
- Good Diploma/Degree in Computer Science/Computer Engineering.
- · Able to work well in a team and be able to follow documentation and coding standards.
- Knowledge in any of the following would be an added advantage
  - Ruby and Ruby on Rails Framework
  - Javascript and jQuery library
  - Go
  - Perl

# Application Developer (C++/STL) (1 vacancy)

#### **Responsibilities:**

- Deliver quality software modules on schedule.
- Document design specifications, conceptions, module description.
- Maintain and enhance existing applications.

#### **Requirements:**

- Passion for programming and desire to learn.
- Good Diploma/Degree in Computer Science/Computer Engineering.
- Skills in C++ is essential.
- Experience with Visual Studio, networking stack and Golang would be an advantage.
- Proactive, resourceful and self-motivated with strong analytical skills.
- Good interpersonal, written and communication skills.
- Able to work with little supervision.