





<section-header>

- 04 LEADERBOARD
- 06 SHARIAH HOT STOCKS
- **07 COMPANY SPOTLIGHT**
- 08 SHARIAH MOMENTUM UP STOCKS
- 10 NON SHARIAH HOT STOCKS
- 12 UP TRENDING STOCKS

- 14 VALUE STOCKS
- 15 **GROWTH STOCKS**
- 16 DIVIDEND STOCKS
- 17 BROKERS' CALL
- **18 LONG COMPANIES**
- 20 MARKET SENTIMENTS

- **24 REGIONAL MARKETS**
- 25 FROM THE OBSERVER
- 28 INSIDER ACTIVITY
- **31 INVESTOR RELATIONS**
- 34 CAREERS AT SHAREINVESTOR



elizabeth.tan@shareinvestor.com

letticia.wong@shareinvestor.com

MARKETING COMMUNICATIONS

Director

Manager

Dannv Ng

Farah Azwani

Elizabeth Tan

Letticia Wong

Marcomm Manager

INVESTOR PLATFORMS General Manager Darren Chong darren.chong@shareinvestor.com

MARKET DATA SERVICES

(marketdata.my@shareinvestor.com) Account Manager Heidee Ahmad heidee.ahmad@shareinvestor.com

Admin Watie Nordin watie.nordin@shareinvestor.com

Community Growth Tan Yong Sheng yongsheng.tan@shareinvestor.com

PROCESS AUTOMATION & DATA

ANALYTICS Data Analyst Nickson Aw

Market Data & Media Coordinator Silas Emmanuel Joseph

ADS & EVENTS SPONSORSHIP SALES

Manager Sharon Lee sharon.lee@shareinvestor.com

Senior Marketing Executive Daniel Wong daniel.wong@shareinvestor.com

CORPORATE

Managing Director (Malaysia) & Publisher **Edward Stanislaus** edward@shareinvestor.com

danny.ng@shareinvestor.com **Marcomm Executive** farah.azwani@shareinvestor.com

CREATIVE & DESIGN

Manager Asst. Manager Sr. Graphic Designer Web Developers

IT APPS

Project Manager Sr. Software Engineers

Systems Team Lead Sr. Systems Admin Software Engineers

Technical Architect

FINANCE, ADMIN & HR

Manager Sr. Accounts Executive **Accounts Assistant**

Andric See lvy Yap Anthony Lau Nurul Atigah Aiman Jasmin Izwan Rusli Amir Yusoff Mohd. Qasem

Harris Mulyadi Mark Leona Lucky Phan Law Kee Chai | Lau Teck Wei Lian Kok Keong Gary Ooi | Katrina Delrosario

> Shireen Goh Jessie Ho Ng Jin Yng

SHAREINVESTOR HOLDINGS BOA

Э
3



GIVE A MAN A FISH AND YOU FEED HIM FOR A DAY; TEACH A MAN TO FISH AND YOU FEED HIM FOR A LIFETIME

ShareInvestor Malaysia Sdn. Bhd.

(200001023956) (526564-M) Unit No. DF2-07-03A. Level 7, Persoft Tower, 6B Persiaran Tropicana, 47410 Petaling Jaya, Selangor Darul Ehsan.

Hotline : 603 7803 1791 Mobile : 011 6343 8939 Website : www.ShareInvestor.com.my www.ShareInvestorHoldings.com www.Facebook.com/ShareInvestorMalaysia

ADVERTISEMENT ENQUIRY

bulthaup takes care of the details so that you can enjoy a harmonious environment.



XTRA XTRA FURNITURE SDN BHD The Gardens Mall, Mid Valley City xtrafurniture.com/bulthaup fb.com/bulthaupmalaysia













LEADERBOARD

www.shareinvestor.com - market data at your fingertips



ShareInvestor WebPro (www.shareinvestor.com/my) Prices > Stock Prices > Bursa > click Stocks tab

- mouse over Ranking > select Top Active > all Shariah stocks are denoted with an [S] > mouse over Column Layout > select Edit Customs > select Name > select Volume > select Last Done Price > Mouse Over Column Layout > select Custom
- mouse over Ranking > select Top Turnover > all Shariah stocks are denoted with an [S] > mouse over Column Layout > select Edit Customs > select Name > select Last Done Price > select Value > Mouse Over Column Layout > select Custom

Shariah Top Actives (as at Yesterday)

Name	Price (RM)	Volume
TOPGLOV [S]	0.835	1,849,564.000
SAPNRG [S]	0.045	1,700,179.000
ZENTECH [S]	0.020	1,561,745.000
CAREPLS [S]	0.270	845,968.000
HARTA [S]	1.780	719,661.000
SMRT [S]	0.565	620,096.000
MTRONIC [S]	0.020	569,083.000
MYEG [S]	0.755	538,946.000
CAPITALA [S]	0.775	538,303.000
VELESTO [S]	0.210	469,388.000

Top Gainers (over 5 Trading days as at Yesterday)

Name	Price (RM)	Change (RM)
ELKDESA	1.630	+0.517
PANAMY	23.000	+0.360
AAX	1.410	+0.270
HARTA	1.780	+0.200
BAT	10.740	+0.180
YNHPROP	4.840	+0.170
HARISON	8.200	+0.150
KOSSAN	1.240	+0.120
SMRT	0.565	+0.120
TOPGLOV	0.835	+0.120

Top Losers (over 5 Trading days as at Yesterday)

Name	Price (RM)	Change (RM)
F&N	25.200	-1.080
HEXTECH	24.180	-1.020
MPI	28.300	-0.820
NESTLE	134.000	-0.800
HEIM	28.460	-0.780
AMWAY	5.040	-0.660
HAPSENG	5.160	-0.640
HLBANK	19.900	-0.620
HLFG	18.000	-0.560
PPB	16.460	-0.520

- mouse over Ranking > select Top Gainers (Over 5 Trading Days) > mouse over Column Layout > select Edit Customs
 select Name > select Last Done Price > select 5 Days Change > select 5 Days % Change > Mouse Over Column Layout > select Custom
- 4. mouse over Ranking > select Top Losers (Over 5 Trading Days)
- 5. mouse over Ranking > select Top % Gainers (Over 5 Trading Days)
- 6. mouse over Ranking > select Top % Losers (Over 5 Trading Days)

Name	Price (RM)	Value (RM)
TOPGLOV [S]	0.835	146,131,128
HARTA [S]	1.780	122,980,896
CAPITALA [S]	0.775	41,980,638
PMETAL [S]	4.750	41,848,906
MYEG [S]	0.755	40,845,023
PCHEM [S]	6.990	35,947,577
SMRT [S]	0.565	33,586,616
KLK [S]	20.660	31,467,026
AAX [S]	1.410	30,210,336
KOSSAN [S]	1.240	29,673,692

Shariah Top Turnover (as at Yesterday)

Top % Gainers (over 5 Trading days as at Yesterday)

Name	Price (RM)	Change (%)
ELKDESA	1.630	+46.45
TALAMT	0.020	+33.33
SMRT	0.565	+26.97
XDL	0.025	+25.00
AAX	1.410	+23.68
GCE	0.400	+23.08
KOMARK	0.060	+20.00
TOPGLOV	0.835	+16.78
ENRA	0.685	+14.17
PARAMON	0.910	+13.89

Top % Losers	(over 5 Trading d	lays as at Yesterday)
--------------	-------------------	-----------------------

Name	Price (RM)	Change (%)			
BSLCORP	0.040	-69.23			
EATECH	0.135	-57.14			
SANICHI	0.015	-40.00			
CFM	0.990	-33.11			
ASDION	0.045	-30.77			
NYLEX	0.410	-25.45			
AEM	0.015	-25.00			
FOCUS	0.015	-25.00			
GOCEAN	0.015	-25.00			
IQZAN	0.030	-25.00			

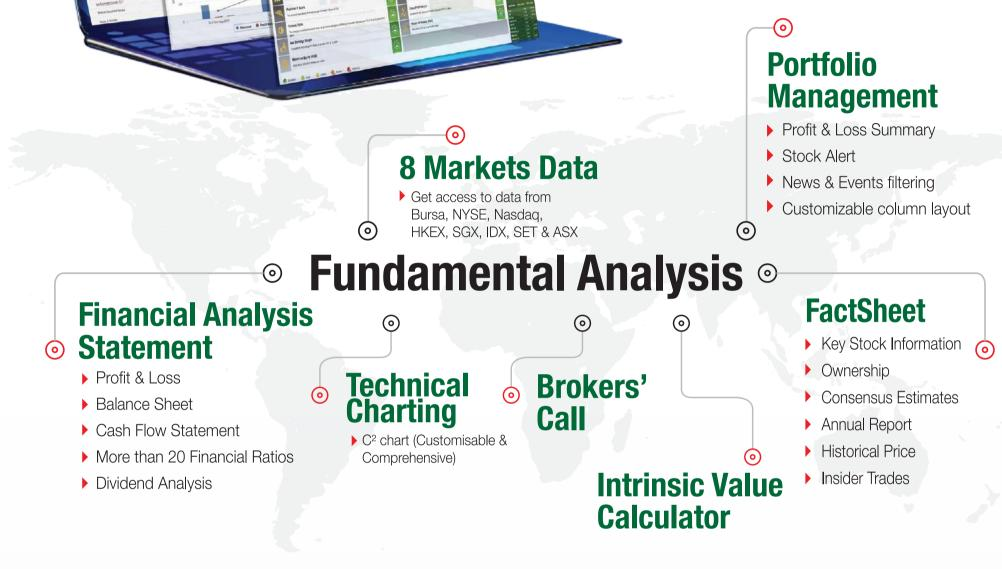
Disclaimer: The information on this page is provided as a service to readers. It does not constitute financial advice and/or any investment recommendations. Past performance is not indicative of future results. We assume no liability for damages resulting from or arising out of the use of such information. It would be best if you did your own research to make your personal investment decisions wisely or consult a licenced investment advisor.

FRIDAY MAR 17 2023 **Inveșt** | 5

SHAREINVESTOR WEBPR

STOCK MARKET DATA AT YOUR FINGERTIPS

Powerful browser-based market analytics platform. Access from anywhere



Introducing Smiley Grid

Financial Analysis Revenue Growth Decreasing revenue in last 3 years Profit Growth ncreasing profit in latest year (with last 2 profitable year Piotroski F Score bebt to Cashflow The company has above average financial strength (Piotroski F-Score of 6-7) High debt to cash flow for most recent ve ٢ **Gross Profit Margin** \odot Free Cash Flow Consistently good gross profit margin of 20%-40% for 3 years icons Negative free cash flow for two years or more Net Earnings Margin Net profit margin is decreasing by 5% a year over the past 60 months. ۲ Ô Net Earnings Margin High net profit margin of at least 20% for most recent year C Excellent

 Smiley Grid makes the Factsheet fast and easy to understand.

 It is a shortcut where key financial data have now been interpreted for you, and presented in easy-to-understand, colour coded icons



Click here to start your 9 days FREE trial (Valued at RM10)



SHARIAH HOT STOCKS

Price & Volume Distribution Charts (as at Yesterday)

DEFINITION: Shariah compliant stocks with Technical Analysis showing 5-days & 10-days Moving Average Price below Yesterday's Close over past 3 days and with Volume Spike.

CHART GUIDE: Volume Distribution Chart is a statistical interpretation of the current sentiment on each stock in graphical format. The highest bar categorized as >150k is likely to be traded by institutions or super dealers, while the lowest bar categorized as <15k usually represents retail investors. "Buy Up" refers to more buyers snatching up the lots queued at selling price. "Sell Down" refers to sellers selling their shares to the buying queue

B. Conditions (Criteria Filters)

4. Is Shariah Compliant - select Yes

for type (3) days

financial year(s)

price for type (3) days

price for type (3) days

1. Moving Average Below Close - select (MA) type (5) below close price

2. Volume Spike - Volume type (1) greater than type (5) days average

3. Revenue ("000) - select (more than) type (1) for the past select (1)

5. Moving Average Below Close - select (MA) type (10) below close

7. Moving Average Below Close - select (EMA) type (5) below close

Last Done Price - select (more than) type (0.3)



A. Criteria > click Add Criteria

• Technical Analysis Conditions tab select (i) Moving Average

TA)>select BURSA>add criteria

Below Close (ii) Volume Spike

ShareInvestor WebPro > Screener > Market Screener (FA &

- Fundamental Analysis Conditions tab >select (iii) Revenue
 Prices & Other Conditions tab > select (iv) Is Shariah Compliant Technical Analysis Conditions tab select (v) Moving Average
- Below Close
- Technical Analysis Conditions tab select (vii) Moving Average
- Below Close

HARTALEGA HOLDINGS BERHAD (5168) C² Chart

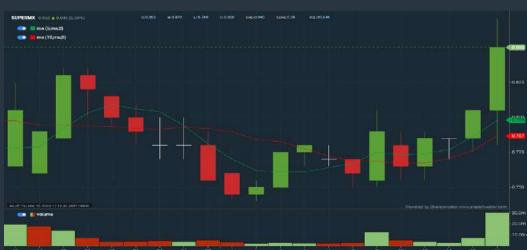


SD > 150k BU **Fransaction Value** SD 50~150k BU SD 15~50k BU Per SD < 15k BU 1000 1500 2000 2500 0 500

SMRT HOLDINGS BERHAD (0117) C² Chart



SUPERMAX CORPORATION BERHAD (7106) C² Chart



SUPERMX (7106.MY) 16-Mar-23 4:59PM ShareInvestor Today SD 📕 1 day ago > 150k BU Per Transaction Value 2 days ago 3 days ago SD 50~150k 4 days ago BU SD 15~50k BU SD < 15k BU 500 1000 1500 0 Number of Lots (x100 Lots)

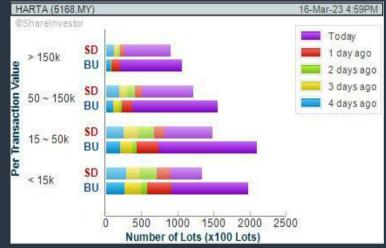


> click Save Template > Create New Template type (Shariah Hot Stocks) > click Create

Inve_{\$}t

- > click Save Template as > select Shariah Hot Stocks >
- > Sort By: Select (Vol) Select (Desc) > Mouse over stock name > Charts > click C² Charts or Volume Distribution

Analysis





Analysis



Disclaimer: The information on this page is provided as a service to readers. It does not constitute financial advice and/or any investment recommendations. Past performance is not indicative of future

Technical Analysis

TUTORIAL VIDEO

6

COMPANY SPOTLIGHT

COMPANY BACKGROUND

Hartalega Holdings Berhad is engaged in manufacturing and supply of latex, nitrile and specialty gloves. The company owns proprietary manufacturing technology and the fastest production lines in the industry. It supplies gloves to the Industrial, Healthcare and Laboratory industry. The company's products are exported to North America, Europe, Asia, Australia and South America.



FRIDAY MAR 17 2023

Inve_{\$}t

|7

ARTA HARTALEGA HOLDINGS BHD				Updated at 16	Mar 2023 16:
1 790 🔺	Change: +0.210	High: 1.800		Remarks: s	
Last (MYR): 1.780 👚	Change (%): +13.38	Low: 1.540		Nerris Ka. a	
Open	1.550	Yesterday's Close	e	1.570	
Buy Price	1.770	Sell Price		1.780	
Buy Volume (100)	1,006	Sell Volume ('00)	6	5,823	
Cumulative Volume ('00)	719,661	Cumulative Value	•	122,980,896	
ancial Analysis					
Revenue Growth	G		Profit Growth		6
Increasing revenue in last 3 consecu- years	utive years and min growth is 15% in last 2		ncreasing profit in last 2 consecu	tive years (with last 3 profitable years)	G
Piotroski F Score		o (6) -	Dividend Payout		6
The company has above average fir	nancial strength (Piotroski F-Score of 6-7)		Dividend is increasing over the pr	ast 60 months.	C
Current Ratio	G		Free Cash Flow		6
The company is well-positioned to c assets (ratio between 1.5 to 10) for 3	over its short-term obligations with its ourient		Positive and increasing free cash	flow for at least three years	C
Gross Profit Margin			Gross Profit Margin		6
Consistently high gross profit margin	n of at least 40% for 2 years			by 5% a year over the past 60 months.	G
Net Earnings Margin	C		Return on Assets (ROA)		6
Consistently high net profit margin o months margin is below 20%	f at least 20% for 2 years but trailing 12		ROA above 20% for 2 consecutiv	e years	C
Return on Equity (ROE)	0	3			
ROE above 20% for 2 consecutive y	17302 E C				

Historical Financials



Neutral

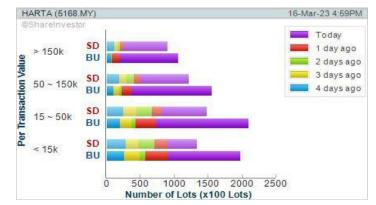
Profit & Loss (MYR '000) Hide Profit & Loss char Profit & Loss Full Year Mar 2020 Full Year Mar 2021 Full Year Mar 2022 Trailing 12M Dec 2022 Profit Attributable To Shareholders --- Net Profit (Earnings) Margin [%] Profit Before Tax WebPro 9-Days Free Trial Registration (worth RM9)

Sign Up Now

Key Statistics with Total Shareholder Returns

Total Shareholder Return

Period		Dividend Received	Capital Appreciation	Total Shar	eholder Return
	5 Daye	8 2	+0.300		+20.27 %
Short Term Return	10 Days	#2	+0.330		+22.76 %
	20 Days	-	+0.260		+17.11 9
Medium Term Return	3 Months	23	+0.210		+13.38 %
	6 Months	-	+0.140		+8.54 %
	1 Year	0.070	-2.790		-69.62 %
2	2 Years	0.945	-7.870		-71.76 %
Long Term Return	3 Years	1.121	-4.370		-52.83 %
	5 Years	1.281	-3.970	and the second se	-46.77 %
Annualised Return	Annualised	-:		1000	-11.85 %



Disclaimer: The information on this page is provided as a service to readers. It does not constitute financial advice and/or any investment recommendations. Past performance is not indicative of future results. We assume no liability for damages resulting from or arising out of the use of such information. It would be best if you did your own research to make your personal investment decisions wisely or consult a licenced investment advisor.

SHARIAH MOMENTUM UP STOCKS

Price & Volume Distribution Charts (as at Yesterday)

DEFINITION: Shariah compliant stocks with Technical Analysis showing Bullish Momentum and Price Uptrend. The share price closed at the highest price yesterday. The typical price was higher than the previous day's typical price.

CHART GUIDE: Volume Distribution Chart is a statistical interpretation of the current sentiment on each stock in graphical format. The highest bar categorized as >150k is likely to be traded by institutions or super dealers, while the lowest bar categorized as <15k usually represents retail investors. "Buy Up" refers to more buyers snatching up the lots queued at selling price. "Sell Down" refers to sellers selling their shares to the buying queue.



ShareInvestor WebPro > Screener > Market Screener (FA & TA)>select BURSA>add criteria A. Criteria

- > click Add Criteria Fundamental Analysis Conditions tab >select (i) Revenue Technical Analysis Conditions tab select (ii) Average Volume
- Prices & Other Conditions tab > select (iii) Last Done Price Prices & Other Conditions tab > select (iv) Is Shariah Compliant
- Technical Analysis Conditions tab select (v) RSI Overbought Technical Analysis Conditions tab select (vi) Moving Average
- Below Close
- Technical Analysis Conditions tab select (vii) CCI Overbought

B. Conditions (Criteria Filters)

- 1. Revenue ("000) select (more than) type (1) for the past select (1) financial year(s) 2. Average Volume - type (1) days average volume greater than type
- (10000) lots
- 3. Last Done Price select (more than) type (0.3)
- 4. Is Shariah Compliant select Yes 5. RSI Overbought select RSI 1 above 99 for 1 days
- 6. Moving Average Below Close select (MA) type (10) below close price for type (1) days
- 7. CCI Overbought select CCI (2) above (0) for (1) days
- > click Save Template > Create New Template type (Shariah Momentum Up Stocks) > click Create
- click Save Template as > select Shariah Momentum

Invest

Technical Analysis

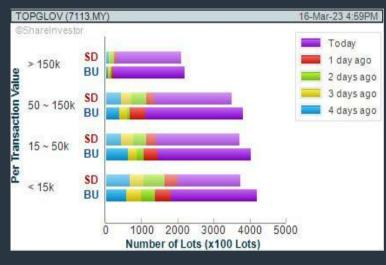
8

- Up Stocks > click Save click Screen Now (may take a few minutes)
- Sort By: Select (Vol) Select (Desc)
- or Volume Distribution

Analysis

TOP GLOVE CORPORATION BERHAD (7113) C² Chart





HARTALEGA HOLDINGS BERHAD (5168) C² Chart

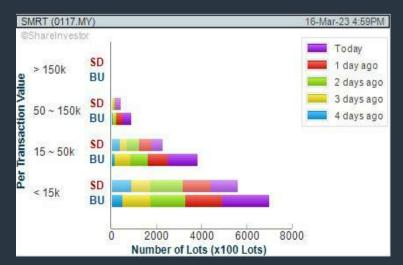




HARTA (5168.MY)

SMRT HOLDINGS BERHAD (0117) C² Chart





Disclaimer: The information on this page is provided as a service to readers. It does not constitute financial advice and/or any investment recommendations. Past performance is not indicative of future

Analysis

Analysis

16-Mar-23 4:59PM

Today

FRIDAY MAR 17 2023 Invest 9

CONTRACTOR OF CONTRACT

MAKE BETTER TRADING STRATEGIES with SHAREINVESTOR STATION

8 Markets Data

 Get access to data from Bursa, NYSE, Nasdaq, HKEX, SGX, IDX, SET & ASX

 \odot

 \odot

Intraday Data

- Market Depth
- Trade Summary Matrix & Chart

 \odot

- Times & Sales
- Intraday Market Ticker

Market Screener

- ▶ 96 criteria ranging from FA,
- TA, Consensus Estimate
- Real-time Data

Dynamic Chart

- Candlestick Pattern Recognition
- 111 Indicators

ña

▶ 39 Drawing Tools

 \odot

 \odot

▶ Performance Comparison Chart

Power Frame

 Combining few Dynamic Charts together with intraday information in one frame

 \odot

Technical Analysis

 \odot

Fundamental Analysis

Financial Analysis Statement

- Profit & Loss
- Balance Sheet
- Cash Flow Statement
- More than 20 Financial Ratios
- Dividend Analysis

Start your 18 days FREE trial now (Valued at RM82)



FactSheet

- Key Stock Information
- Ownership
- Consensus Estimates
- Annual Report
- Historical Price
- Insider Trades

NON SHARIAH HOT STOCK

Price & Volume Distribution Charts (as at Yesterday)

DEFINITION: Stocks with Technical Analysis showing 5-days & 10-days Moving Average Price below Close over past 1 days and with Volume Spike

CHART GUIDE: Volume Distribution Chart is a statistical interpretation of the current sentiment on each stock in graphical format. The highest bar categorized as >150k is likely to be traded by institutions or super dealers, while the lowest bar categorized as <15k usually represents retail investors. "Buy Up" refers to more buyers snatching up the lots queued at selling price. "Sell Down" refers to sellers selling their shares to the buying queue.



select BURSA > add criteria A. Criteria

> click Add Criteria

 Technical Analysis Conditions tab select (i) Moving Average Below Close (ii) Volume Spike • Fundamental Ánalysis Conditions tab >select (iii) Revenue · Prices & Other Conditions tab > select (iv) Is Shariah Compliant Technical Analysis Conditions tab select (v) Moving Average **Below Close**

ShareInvestor WebPro > Screener > Market Screener (FA & TA) >

- Prices & Other Conditions tab > select (vi) Last Done Price
- Technical Analysis Conditions tab select (vii) Moving Average Below Close

B. Conditions (Criteria Filters)

- . Moving Average Below Close select (MA) type (5) below close price for type (3) days 2. Volume Spike - Volume type (1) greater than type (5) days average
- 3. Revenue ("000) select (more than) type (1) for the past select (1) financial year(s)
- 4. Is Shariah Compliant select NO 5. Moving Average Below Close - select (MA) type (10) below close
- 6. Last Done Price select (more than) type (0.3)
 7. Moving Average Below Close select (EMA) type (5) below close
- price for type (1) days

> click Save Template > Create New Template type (Non-Shariah Hot Stocks) > click Create

Invest |10

Technical Analysis

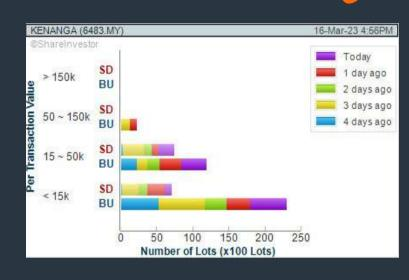
- click Save Template as > select Non-Shariah Hot Stocks > click Save
- Sort By: Select (Vol) Select (Desc)
- Mouse over stock name > Charts > click C² Charts tab or Volume Distribution

Analysis

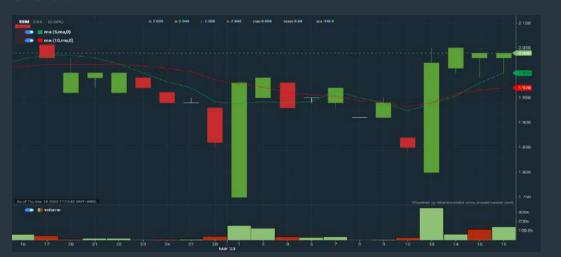
Analysis

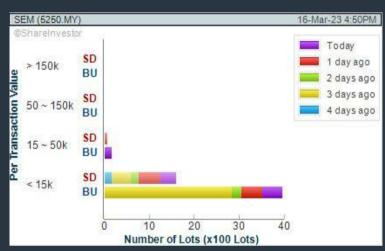
KENANGA INVESTMENT BANK BERHAD (6483)





7-ELEVEN MALAYSIA HOLDINGS BERHAD (5250) C² Chart





Disclaimer: The information on this page is provided as a service to readers. It does not constitute financial advice and/or any investment recommendations. Past performance is not indicative of future



Live deliciously.

From the first toast to the final bite, savor every moment with Sub-Zero, the refrigeration specialist, and Wolf, the cooking specialist. Entertain more often with thoughtfully designed, innovative appliances crafted to last for decades of beautiful, memorable meals.

XTRA

.....



Invest 🔟

FRIDAY MAR 17 2023

Refrigeration. Cooking.

Exclusively available at XTRA FURNITURE SDN BHD, The Gardens Mall, Mid Valley City, 2nd Floor Unit, S236 & 237 (isetanside) kitchen@xtrafurniture.com | xtrafurniture.com | 🕐 XTRAfurniture | 📴 xtrafurnituremsia

UP TRENDING STOCKS

FRIDAY MAR 17, 2023

Invest |12

Technical Analysis

Price & Volume Distribution Charts (Over 5 trading days as at Yesterday)

DEFINITION: Stocks with Technical Analysis showing Bullish Momentum and Price Uptrend

CHART GUIDE: Volume Distribution Chart is a statistical interpretation of the current sentiment on each stock in graphical format. The highest bar categorized as >150k is likely to be traded by institutions or super dealers, while the lowest bar categorized as <15k usually represents retail investors. "Buy Up" refers to more buyers snatching up the lots queued at selling price. "Sell Down" refers to sellers selling their shares to the buying queue.



ShareInvestor WebPro > Screener > Market Screener (FA & TA) > select BURSA > add criteria A. Criteria > click Add Criteria

 Fundamental Analysis Conditions tab >select (i) Revenue
 Technical Analysis Conditions tab select (ii) Moving Average Below Close
 Technical Analysis Conditions tab select (iii) Average Volume
 Prices & Other Conditions tab > select (iv) Last Done Price
 Technical Analysis Conditions tab select (v) Moving Average Below Close

Technical Analysis Conditions tab select (v) Moving Average
Bullish Crossover

- B. Conditions
 1. Revenue select (more than) type (1) for the past select (1) financial year(s)
- Moving Average Below Close select (MA) type (20) below close price for type (1) days
 Average Volume - type (5) days average volume type (10000) lots
- Last Done Price select (more than) type (0.3)
 Moving Average Below Close select (MA) type (10) below close price for type (1) days

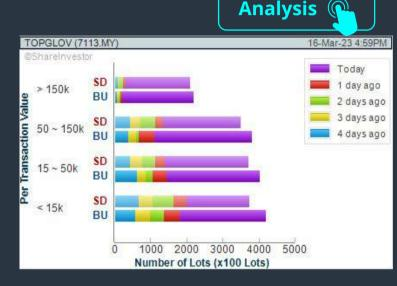
 Moving Average Bullish Crossover - select (MA) type (5) crossed above select (MA) type (10) > click Save Template > Create New Template type (Non-Shariah Up-Trending Stocks) > click Create Click Save Template As > select Non-Shariah Up Trending Stocks > click Save

> click Screen Now (may take a few minutes) Sort By: Select (Vol) Select (Desc)

Mouse over stock name > Charts > click C² Charts tab or Volume Distribution

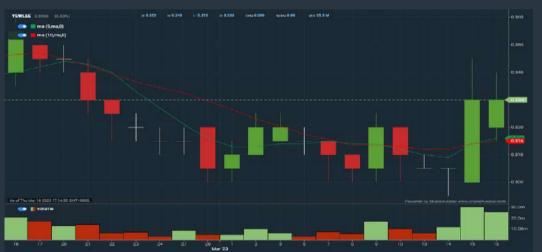
TOP GLOVE CORPORATION BERHAD (7113)

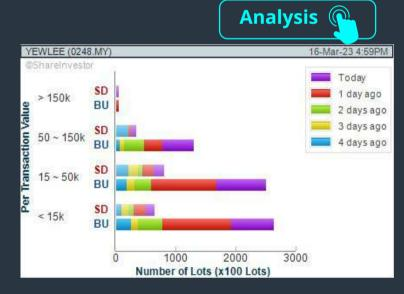




YEW LEE PACIFIC GROUP BERHAD (0248)

C² Chart





Disclaimer: The information on this page is provided as a service to readers. It does not constitute financial advice and/or any investment recommendations. Past performance is not indicative of future results. We assume no liability for damages resulting from or arising out of the use of such information. It would be best if you did your own research to make your personal investment decisions wisely or consult a licenced investment advisor.



Learn how to identify Hot Stocks using Technical Analysis (TA) and Fundamental Analysis (FA)





Stock Scanning

Technical Analysis

 (TA) Market Scanner
 Fundamental Analysis
 (FA) Market Scanner

Monitoring

→Portfolio
 →Stock Alerts
 →Price Spread
 Calculator

Market Data

Invest |13

FRIDAY MAR 17, 2023

BURSASTATION

→Equities
→Derivatives

Professional

Charts

 →Intraday Charts
 →Interactive Charts
 →Historical Charts
 →Volume Distribution Charts Be The Intelligent Investor

Analyse.

Scan.

Chart.

Fundamentals

→Factsheets
 →Financials
 →Insider Trades





Price Movements

- →Streaming Prices
- →Time & Sales
- →Trade Summary Matrix
- →Quote Movements
- →5 Levels Market Depth
- Historical Price Download

Brought to you as a collaborative effort by ShareInvestor and Bursa Malaysia, **BursaStation Professional** is designed with you, the user, in mind, as a user-friendly yet full of powerful features that will appeal to investors/traders who need instant access to fundamental, technical, and trading data, anytime, anywhere. **BursaStation Professional** is a state-of-the-art Stock Market Tracker with Charting Software that places in your hands the power to make better investment decisions.

CLICK HERE TO START YOUR 14-DAYS FREE TRIAL

VALUE STOCKS

Price & Total Shareholder Return (as at Yesterday)

DEFINITION: Share price of a company trading at a lower price as compared to its fundamentals (FA) such as financial performance and dividend, allowing it to be attractive to value investors.

CHART GUIDE: Total Shareholder Return (TSR) combines share price appreciation and dividend distributions paid to show the total return to the shareholder expressed as a percentage.



ShareInvestor WebPro > Screener > Market Screener (FA & TA) > select BURSA > add criteria A. Criteria

> click Add Criteria
Fundamental Analysis Conditions tab (i) Price Earnings Ratio
Fundamental Analysis Conditions tab >select (ii) CAGR of Net Earn-

ings • Fundamental Analysis Conditions tab >select (iii) Net Debt To Equity • Fundamental Analysis Conditions tab >select (iv) Return On Equity

B. Conditions

- 1. Price Earnings Ratio select (less than) type (15) times now 2. CAGR of Net Earnings select (more than) type (10) % for the
- past type (3) financial year(s)
- 3. Net Debt To Equity select (less than) type (1) for the past
- select (1) financial year(s) 4. Return On Equity (ROE) – select (more than) type (10) % for the
- past select (1) financial year(s)

SUNMOW (03050.MY)

5Days

10 Days

20 Days

3 Months

6 Months

1 Year

Annualised

Period

Short Term Return

Medium Term Return

Annualised Return

 > click Save Template > Create New Template type (Value Stock) > click Create
 > click Save Template as > select Value Companies >

Fundamental Analysis

- click Save > click Screen Now (may take a few minutes)
- Sort by: Select (PE Ratio) Select (Ascending)
- > Mouse over stock name > Factsheet > looking for Total Shareholder Return

Mouse over stock name > Charts > click C2 Charts tab





LION POSIM BERHAD (8486)

C² Chart



TECK GUAN PERDANA BERHAD (7439)

C² Chart





Period		Dividend Capital Received Appreciation		Total Shareholder Return	Total Shareholder Return	
	5 Days		+0.005	Ĭ (+1.15 %	
Short Term Return	10 Days		-0.960	-	-12.00 %	
	20 Days		-0.955	-	-11.11 5	
Medium Term Return	3 Months		-0.945		-9.28 %	
	6 Months	а.	18		-	
	1 Year	8	-0.060	-	-12.00 %	
Long Term Return	2 Years	84	-0.220		-33.33 9	
	3 Years	8	+0.195		+79.59.5	
	5 Years		-0.175		.28.46 %	
Annualised Return	Annualised	8	32	1	-6.43 %	

Capital

Appreciation

-0.300

-0.285

Dividenci Received

....



Period		Dividend Received	Capital Appreciation	Total Shareholder Return	
	5 Days		-0.130		-6.99 1
Short Term Return	10 Days		4.000		-4.421
	20 Days	*	-0.110		-5.98 1
Medium Term Return	3 Monthe	20	+0.340	_	+24.46
	6 Months	æ	+9.550		+47.88
	1 Year	0.030	+0.270		+20.55
Long Term Return	2 Years	0.030	+0.430		+35.38
	3 Years	0.030	+0.805		+90.27
	5 Years	0.030	+0.550		+49.15
Annualised Return	Annualised				+8.32

Disclaimer: The information on this page is provided as a service to readers. It does not constitute financial advice and/or any investment recommendations. Past performance is not indicative of future results. We assume no liability for damages resulting from or arising out of the use of such information. It would be best if you did your own research to make your personal investment decisions wisely or consult a licenced investment advisor.



Total Shareholder Return

.

31.58%

-30.48 %

30.48 %

GROWTH STOCKS

Price & Total Shareholder Return (as at Yesterday)

DEFINITION: Company revenue is growing and making good quality of earnings with positive Free Cash Flow.

CHART GUIDE: Total Shareholder Return (TSR) combines share price appreciation and distributions paid to show the total return to the shareholder expressed as a percentage.



ShareInvestor WebPro > Screener > Market Screener (FA & TA) > select BURSA > add criteria A.Criteria

- Fundamental Analysis Conditions tab >select (i) Free Cash Flow,
 (ii) Revenue Growth, (iii) Gross Profit (Earnings) Margin, (iv)
 Quality of Earnings, (v) Total Shareholder Returns,
- > click Add Criteria
 2.Fundamental Analysis Conditions tab >select (vi) Total Shareholder Returns
 > click Add Criteria

B. Conditions (Criteria Filters)

- 1.Free Cash Flow select (more than) type (1) for the past select (1) financial year(s)
- Revenue Growth select (more than) type (1) for the past select (1) financial year(s)
 Gross Profit (Earnings) Margin select (more than) type (30) % for
- Gross Profit (Earnings) Margin select (more than) type (30) % for the past select (1) financial year(s)
 Quality of Earnings - select (more than) type (1) for the past select
- (1) financial year(s) 5.Total Shareholder Return - – select (more than) type (5) % for the
- past select (3) financial year(s) 6.Total Shareholder Return - – select (more than) type (5) % for the

CSCENIC (7202.MY)

Dividend

Period

past select (5) financial year(s)

 > click Save Template > Create New Template type (Growth Companies) > click Create

- > click Save Template as > select Growth Companies > click Save
- > click Screen Now (may take a few minutes)
 > Sort By: Select (Revenue Growth) Select (Desc)
 > Mouse over stock name > Factsheet > looking for Total Shareholder Return



HIBISCUS PETROLEUM BERHAD (5199)



CLASSIC SCENIC BERHAD (7202)

C² Chart



DAYANG ENTERPRISE HOLDINGS BERHAD (5141) C² Chart



Period		Dividend Received	Capital Appreciation	Total Shareholder Return	
Short Term Return	5 Days		-0.120	1.0	-11.11%
	10 Days	82	-0.120	1.	-11.11 %
	20 Days	8	-0.140	1.	-12.73 %
Medium Term Return	3 Months	0.010	-0.130		-11.01 %
	6 Months	0.010	-0.050	1.0	-3.96 %
	1 Year	0.020	-0.140		-10.91 %
Long Term Return	2 Years	0.030	+0.290		+47.76 %
	3 Years	0.035	+0.685		+261.82
	5 Years	0.035	+0.120		+18.45 %
Annualised Return	Annualised		100	I.	+3.44 %

Capital Total Shareholder Return percelation

Analysis

Analysis

	5 Days	84	-0.005		-0.50 %
Short Term Retarn Medium Term Return	10 Days	12	-0.005		-0.50 %
	20 Days	12	-0.085		-7.87%
	3 Months	82	-0215		.47.77%
	6 Months	82	-0.245		-19.76 %
	1 Year	84	+0.320		+47.41 %
	2 Years	84	+0.210	-	+28.75 %
Long Term Return	3 Years	0.050	+0.660		+211.94 9
	5 Years	0.190	+0.215		+51.92 %
Annualised Return	Annualised	0.e		1	+8.72 %

Period		Dividend Received	Capital Appreciation	Total Shareholder Return	
	5 Days		-0.100		-7.14 9
Short Term Return	10 Days	2	-0.119		-7.83 9
	20 Days	(4)	-0.180		-12.16
Medium Term Return	3 Months	44	-0.040		-2.99 9
	6 Months	4	+0.180		+16.07
	1 Year	4	+0.470	-	+56.63
	2 Years		-0.230	-	-15.03
Long Term Return	3 Vears		+0.485		+59,51
	5 Years	1	+0.515	2	+65.61
Annualised Return	Annualised				+10.62

Disclaimer: The information on this page is provided as a service to readers. It does not constitute financial advice and/or any investment recommendations. Past performance is not indicative of future results. We assume no liability for damages resulting from or arising out of the use of such information. It would be best if you did your own research to make your personal investment decisions

,



Fundamental Analysis

DIVIDEND STOCKS

Price & Total Shareholder Return (as at Yesterday)

DEFINITION: Company is paying out dividend with low or moderate leverage.

CHART GUIDE: Total Shareholder Return (TSR) combines share price appreciation and distributions paid to show the total return to the shareholder expressed as a percentage.

Per Share

B. Conditions (Criteria Filters)

past select (3) financial year(s)

past select (5) financial year(s)

(1) financial year(s)

• Fundamental Analysis Conditions tab >select (vii) CAGR of Dividend

1. Dividend Yield - select (more than) type (1) % for the past select (1)

2. Dividend Payout (Historical) - select (between) type (0.5) to type (1)

3. Total Debt to Equity - select (less than) type (1) for the past select

4. Total Shareholder Return - - select (more than) type (5) % for the

5. Total Shareholder Return - - select (more than) type (5) % for the

times for the past select (1) financial year(s)





ShareInvestor WebPro > Screener > Market Screener (FA & TA) > select BURSA > add criteria A. Criteria > click Add Criteria

- Fundamental Analysis Conditions tab >select (i) Dividend Yield Fundamental Analysis Conditions tab >select (ii) Dividend Payout
- (Historical) Fundamental Analysis Conditions tab >select (iii) Total Debt To
- Equity Fundamental Analysis Conditions tab >select (iv) Total Share-
- holder Returns
- Fundamental Analysis Conditions tab >select (v) Total Shareholder Returns
- Fundamental Analysis Conditions tab / >select (vi) CAGR of Dividend Per Share
- **UNITED PLANTATIONS BERHAD (2089)**



JAYCORP BERHAD (7152)

C² Chart



UCHI TECHNOLOGIES BERHAD (7100)

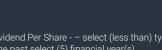
C² Chart



Period		Dividend Received	Capital Appreciation	Total Shareholder Return	
Short Term Return	5 Days	12	-0.500	1241	-3,04 9
	10 Days	82	-0 580	1.0	-3.51 %
	20 Days	8	+0.180		+0.63 *
	3 Months	81	+0.960		+6.40 *
Medium Term Return	6 Months	0.400	+1.000		+9.95
	1 Year	1.250	+1.141		+16.13
Long Term Return	2 Years	2 200	+2.427		+34.19
	3 Years	3.450	+4.693	8	+72.27
	5 Years	6 350	+3.902		+85.02
Annualised Return	Annualised		12571		+13.10



Period		Dividend Received	Capital Appreciation	Total Shareholder Return	
Shart Term Return	5 Days	2	-0.060	1	-1.62 %
	10 Days	2	-0.040	1	-1.22 %
	20 Days	2	-0.020	l	-0.61 %
Nedium Term Return	3 Months	0.120	-0 130	1	-0.30 %
	6 Months	0.120	-0.010	1.1	+3.38 %
	1 Year	0.230	+0.310		+18.43
Long Term Return	2 Years	0.415	-0.020		+12.12
	3 Years	0.575	+1.210		+94.64
	5 Years	0.870	+0.712		+62.58
Annualised Return	Annualised	3	2		+10.21



Invest |16

Fundamental Analysis

- 6. CAGR of Dividend Per Share - select (less than) type (30) % for the past select (5) financial year(s) 7. CAGR of Dividend Per Share - – select (more than) type (1) % for the past select (5) financial year(s)
- > click Save Template > Create New Template type (Dividend Companies) > click Create > click Save Template as > select Dividend Companies >
 - > click Screen Now (may take a few minutes)
 - > Sort By: Select (Dividend Yield) Select (Desc)
 - > Mouse over stock name > Factsheet > looking for Total Shareholder Return



Analysis	P

Analysis

 (\bigcirc)

Disclaimer: The information on this page is provided as a service to readers. It does not constitute financial advice and/or any investment recommendations. Past performance is not indicative of future



BROKERS' CALL

FRIDAY MAR 17, 2023 Invest | 17

More Brokers' Call

AMINVESTMENT BANK See More	Call	Target Price	Release Date
Bermaz Auto Berhad (5248)	BUY	RM2.63	14 Mar 2023
Dialog Group Berhad (7277)	BUY	RM3.31	10 Mar 2023
Duopharma Biotech Berhad (7148)	BUY	RM2.06	13 Mar 2023
CGS CIMB See More	Call	Target Price	Release Date
Bermaz Auto Berhad (5248)	ADD	RM3.30	14 Mar 2023
Duopharma Biotech Berhad (7148)	HOLD	RM1.59	13 Mar 2023
MSM Malaysia Holdings Berhad (5202)	REDUCE	RM0.575	14 Mar 2023
KENANGA See More	Call	Target Price	Release Date
Oppstar Berhad (0275)	OUTPERFORM	RM1.30	15 Mar 2023
Scientex Berhad (4731)	UNDERFORM	RM2.99	16 Mar 2023
MALACCA SECURITIES SDN BHD	Call	Target Price	Release Date
See More			
OSK Holdings Berhad (5053)	BUY	RM1.41	10 Mar 2023
Supercomnet Technologies Berhad (0001)	BUY	RM1.74	13 Mar 2023
MIDF See More	Call	Target Price	Release Date
Bermaz Auto Berhad (5248)	BUY	RM3.20	14 Mar 2023
Fraser & Neave Holdings Berhad (3689)	BUY	RM33.50	15 Mar 2023
QL Resources Berhad (7084)	BUY	RM6.800	10 Mar 2023
Spritzer Berhad (7103)	BUY	RM2.80	13 Mar 2023
UOB KAYHIAN See More	Call	Target Price	Release Date
Classic Scenic Berhad (7202)	BUY	RM1.29	15 Mar 2023
Elsoft Research Berhad (0090)	BUY	RM0.74	14 Mar 2023
Oppstar Berhad (0275)	BUY	RM2.28	15 Mar 2023
Vinvest Capital Holdings Berhad (0069)	BUY	RM0.33	15 Mar 2023

Disclaimer: Inve\$t does not accept any liability whatsoever for any direct, indirect or consequential losses (including loss of profit) or damages that may arise from the use of information or opinions in this publication. The information and opinions in Inve\$t are not to be considered as an offer to sell or buy any of the securities discussed. Opinions expressed are subject to change without notice. The Brokers may, from time to time, have interests or positions in the securities mentioned. For the full report on each item listed on this page, please visit https://www.shareinvestor.com/my/brokers_call.

LONG COMPANIES

DEFINITION: Top 10 stocks with Technical Analysis plus Pattern Matching by 60 pre-defined indicators by the system showing a higher probability of bullish sentiment on the share price.



ShareInvestor WebPro > Screener > Predefined TA Screens > select market BURSA > Most Long Signals > click Scan Results or mouse over each company

Inve

18

YEW LEE PACIFIC GROUP BERHAD (0248.MY)

YEWLEE

Price updated at 16 Mar 2023 16:59

	Change: -	Volume: 259,318
Last: 0.330	Change (%): -	Range: 0.315 - 0.340

TA Scanner Results based on historical data up to 16 Mar 2023

Condition	Signal	Explanation
DM: Bullish Directional Movement	Long	-DI(14) crossed below +DI(14)
MA: Short Term Bullish Moving Average Crossover	Long	MA(10) crossed above MA(15) within the last 1 day.
MACD: Bullish MACD Crossover	Long	 MACD(12,26) diff line crossed above the MACD(12,26) signal line. MACD Histogram(12,26) is above 0.
RSI: Short Term RSI 50 Bullish Crossover	Long	 RSI(20) crossed above 50 within the last 1 day and RSI(20) 1 day ago below 50 for the last 5 days. Volume above average volume(125). Average volume(5) is above 100,000.
Volume: 10 Days large value Buy Up trade	Long	 1. 150K value Buy Up greater than Sell Down by 20% for 10 days. 2. 50K-100K value Buy Up greater than Sell Down by 20% for 10 days. 3. Average volume(10) is above 1000000
Volume: 5 Days large value Buy Up trade	Long	 1. 150K value Buy Up greater than Sell Down by 20% for 5 days. 2. 50K-100K value Buy Up greater than Sell Down by 20% for 5 days. 3. Average volume(10) is above 1000000

CATCHA DIGITAL BERHAD (0173.MY)

CATCHA

Price updated at 09 Mar 2023 16:58

Last: 0.280	Change: -0.035	Volume: 188,662	
Last: U.20U	Change (%): -11.11	Range: 0.295 - 0.305	

TA Scanner Results based on historical data up to 16 Mar 2023

Condition	Signal	Explanation
Bollinger Band: Low Below Lower Bollinger Band	Neutral	 Low below lower bollinger band(14,2). Average volume(5) is above 100,000.
CCI: Bullish CCI Oversold And Reversing	Long	 CCI(26) below -100 and CCI(26) 1 day ago decreasing for the last 3 days. CCI(26) above CCI(26) 1 day ago
MACD: Bearish MACD Crossover	Short	 MACD(12,26) diff line crossed below the MACD(12,26) signal line. MACD Histogram(12,26) is below 0.
Price: New 52 Week Low	Short	 Stock reach a new 52 week low. Average volume(30) is above 50000.
Volume: 10 Days large value Buy Up trade	Long	 1. 150K value Buy Up greater than Sell Down by 20% for 10 days. 2. 50K-100K value Buy Up greater than Sell Down by 20% for 10 days. 3. Average volume(10) is above 1000000
Volume: 5 Days large value Buy Up trade	Long	 1. 150K value Buy Up greater than Sell Down by 20% for 5 days. 2. 50K-100K value Buy Up greater than Sell Down by 20% for 5 days. 3. Average volume(10) is above 1000000
Williams %R: Bullish Williams %R	Long	1. Williams %R(26) between -80 and -100. 2. Average volume(5) is above 100,000.

WESTPORTS HOLDINGS BERHAD (5246.MY)

WPRTS

Price updated at 16 Mar 2023 16:57

	Change: -0.130	Volume: 2,710
ll ast 3.550	Change (%): -3.53	Range: 3.530 - 3.660
TA Cooppor Deputto boood on historical data up to 16 Mar 2022		

TA Scanner Results based on historical data up to 16 Mar 2023

COMPUTER FORMS (M) BERHAD (8044.MY)

FRIDAY MAR 17 2023

CFM

Price updated at 16 Mar 2023 16:59					
Last: 0.990	Change: -	0.280		Volume: 97,689	
Last: 0.990	Change (%): -22.0)5	Range: 0.980 - 1.350	
TA Scanner Resul	ts based or	n historica	l data	a up to 16 Mar 2023	
Conditio	n	Signal		Explanation	
Bollinger Band: Bullish Lower Bollinger Band Support		Long	ban 2. C	ow 1 day ago below lower bollinger d(20,2). lose above close 1 day ago. verage volume(5) is above 100,000.	
Candlestick: Bullis	h Harami	Long	Bull	ish: Harami	
Volume: 10 Days large value Buy Up trade		Long	Dow 2.5 Sell 3.A	50K value Buy Up greater than Sell /n by 20% for 10 days. 0K-100K value Buy Up greater than Down by 20% for 10 days. verage volume(10) is above 0000	
Volume: 5 Days lan Buy Up trade	ge value	Long	Dow 2.5 Sell 3.A	50K value Buy Up greater than Sell /n by 20% for 5 days. 0K-100K value Buy Up greater than Down by 20% for 5 days. verage volume(10) is above 0000	
Williams %R: Bullis %R	sh Williams	Long	-100	(illiams %R(26) between -80 and). verage volume(5) is above 100,000.	

SUNWAY BERHAD -IRREDEEMABLE CONVERTIBLE PREFERENCE SHARES 2020/2025 (5211PA.MY)

SUNWAY-PA

Price updated at 16 Mar 2023 16:51

1 500	Change: -	Volume: 3,306
Last: 1.500	Change (%): -	Range: 1.490 - 1.500

TA Scanner Results based on historical data up to 16 Mar 2023			
Condition	Signal	Explanation	
Bollinger Band: Bullish Lower Bollinger Band Support	Long	"1. Low 1 day ago below lower bollinger band(20,2).2. Close above close 1 day ago.3. Average volume(5) is above 100,000."	
Bollinger Band: Low Below Lower Bollinger Band	Neutral	"1. Low below lower bollinger band(14,2). 2. Average volume(5) is above 100,000."	
Candlestick: Bullish Harami	Long	Bullish: Harami	
MACD: Oversold	Long	"1. MACD Histogram(12,26,9) reached a new 6 month low. 2. MACD Histogram(12,26,9) has been below 0 for the last 3 weeks."	
Williams %R: Bullish Williams %R	Long	"1. Williams %R(26) between -80 and -100. 2. Average volume(5) is above 100,000."	

Disclaimer: The information on this page is provided as a service to readers. It does not constitute financial advice and/or any investment recommendations. Past performance is not indicative of future results. We assume no liability for damages resulting from or arising out of the use of such information. It would be best if you did your own research to make your personal investment decisions wisely or consult a licenced investment advisor.

Condition	Signal	Explanation
Bollinger Band: Bullish Lower Bollinger Band Support	Long	 Low 1 day ago below lower bollinger band(20,2). Close above close 1 day ago. Average volume(5) is above 100,000.
Candlestick: Bullish Engulfing	Long	Bullish: Engulfing
DM: Bullish Directional Movement	Long	-DI(14) crossed below +DI(14)
MACD: Bullish MACD Crossover	Long	 MACD(12,26) diff line crossed above the MACD(12,26) signal line. MACD Histogram(12,26) is above 0.



KENANGA INVESTMENT BANK BERHAD (6483.MY)

KENANGA

Price updated at 16 Mar 2023 16:56

Last: 0.970	Change: -0.010	Volume: 12,140
Last: 0.970	Change (%): -1.02	Range: 0.965 - 0.980

TA Scanner Results based on historical data up to 16 Mar 2023

Condition	Signal	Explanation
Bollinger Band: Bullish Long Term Volatility Breakout and Trending	Long	 Close price above upper bollinger band(33,1). Volume above average volume(50). Average volume(50) is above 300,000.
Bollinger Band: Bullish Short Term Volatility Breakout and Trending	Long	 Close price above upper bollinger band(33,1). Volume above average volume(10). Average volume(10) is above 300,000.
Bollinger Band: High Above Upper Bollinger Band	Neutral	 High above upper bollinger band(14,2). Average volume(5) is above 100,000.
Donchian Channels: High Above Upper Donchian Channels	Long	High crossed above the upper Donchian Channel(14,4)
MACD: Bullish MACD Crossover	Long	 MACD(12,26) diff line crossed above the MACD(12,26) signal line. MACD Histogram(12,26) is above 0.
Volume: Consecutive Days Of Increasing Average Volume	Long	 Average Volume(20) has been increasing over the last 2 weeks. Average volume(20) is above 100000

AXIATA GROUP BERHAD (6888.MY)

ΑΧΙΑΤΑ

Price updated at 16 Mar 2023 16:59

Last: 2.920	Change: -0.070	Volume: 24,468	
Last: 2.920	Change (%): -2.34	Range: 2.890 - 3.000	
TA Scappor Posults based on historical data up to 16 Mar 2023			

TA Scanner Results based on historical data up to 16 Mar 2023

Condition	Signal	Explanation
Bollinger Band: Bullish Lower Bollinger Band Support	Long	 Low 1 day ago below lower bollinger band(20,2). Close above close 1 day ago. Average volume(5) is above 100,000.
Bollinger Band: Low Below Lower Bollinger Band	Neutral	 Low below lower bollinger band(14,2). Average volume(5) is above 100,000.
Candlestick: Bullish Harami	Long	Bullish: Harami
Volume: 10 Days large value Buy Up trade	Long	 1. 150K value Buy Up greater than Sell Down by 20% for 10 days. 2. 50K-100K value Buy Up greater than Sell Down by 20% for 10 days. 3. Average volume(10) is above 1000000
Volume: 5 Days large value Buy Up trade	Long	 1. 150K value Buy Up greater than Sell Down by 20% for 5 days. 2. 50K-100K value Buy Up greater than Sell Down by 20% for 5 days. 3. Average volume(10) is above 1000000

DAYANG ENTERPRISE HOLDINGS BERHAD (5141.MY)

DAYANG

1	Change: -0.060	Volume: 74,567
Last: 1.300	Change (%): -4.41	Range: 1.290 - 1.340
TA Scanner Results based on historical data up to 16 Mar 2023		

Condition	Signal	Explanation
Bollinger Band: Bullish Lower Bollinger Band Support	Long	 Low 1 day ago below lower bollinger band(20,2). Close above close 1 day ago. Average volume(5) is above 100,000.
Candlestick: Bullish Engulfing	Long	Bullish: Engulfing
Volume: 10 Days large value Buy Up trade	Long	 1. 150K value Buy Up greater than Sell Down by 20% for 10 days. 2. 50K-100K value Buy Up greater than Sell Down by 20% for 10 days. 3. Average volume(10) is above 1000000

ARTRONIQ BERHAD (0038.MY)

ARTRONIQ

|--|

0 660	Change:	-0.07	0	Volume: 222,738				
Last: 0.660	Change	(%): -9 .	.59	Range: 0.660 - 0.725				
TA Scanner Resu	lts based	on histor	ical data	up to 16 Mar 2023				
Condition	า	Signal		Explanation				
Bollinger Band: Bu								

Long Term Volatility Breakout and Trending	Long	band(33,1).2. Volume above average volume(50).3. Average volume(50) is above 300,000.
Bollinger Band: Bullish Short Term Volatility Breakout and Trending	Long	 Close price above upper bollinger band(33,1). Volume above average volume(10). Average volume(10) is above 300,000.
Bollinger Band: High Above Upper Bollinger Band	Neutral	 High above upper bollinger band(14,2). Average volume(5) is above 100,000.
DM: Bullish Directional Movement	Long	-DI(14) crossed below +DI(14)
Donchian Channels: High Above Upper Donchian Channels	Long	High crossed above the upper Donchian Channel(14,4)
Volume: 10 Days large value Sell Down trade	Short	 1. 150K value Sell Down greater than Buy Up by 20% for 10 days. 2. 50K-100K value Sell Down greater than Buy Up by 20% for 10 days. 3. Average volume(10) is above 1000000
Volume: 5 Days large value Sell Down trade	Short	 1. 150K value Sell Down greater than Buy Up by 20% for 5 days. 2. 50K-100K value Sell Down greater than Buy Up by 20% for 5 days. 3. Average volume(10) is above 1000000

KEJURUTERAAN ASASTERA BERHAD (0193.MY)

KAB

Price updated at 16 Mar 2023 16:54

	Change: -	Volume: 76,012		
Last: 0.300	Change (%): -	Range: 1.370 - 1.410		
TA Scanner Resul	Its based on historical data	a up to 09 Mar 2023		

Condition	Signal	Explanation				
Bollinger Band: Bullish Lower Bollinger Band Support	Long	 Low 1 day ago below lower bollinger band(20,2). Close above close 1 day ago. Average volume(5) is above 100,000. 				
Candlestick: Bullish Harami	Long	Bullish: Harami				
MA: Medium Term Bearish Moving Average Crossover	Short	MA(25) crossed below MA(50) within the last 1 day.				
Volume: 10 Days large value Buy Up trade	Long	 1. 150K value Buy Up greater than Sell Down by 20% for 10 days. 2. 50K-100K value Buy Up greater than Sell Down by 20% for 10 days. 3. Average volume(10) is above 1000000 				
Volume: 5 Days large value Buy Up trade	Long	 1. 150K value Buy Up greater than Sell Down by 20% for 5 days. 2. 50K-100K value Buy Up greater than Sell Down by 20% for 5 days. 3. Average volume(10) is above 1000000 				
Volume: Consecutive Days Of Increasing Average Volume	Long	 Average Volume(20) has been increasing over the last 2 weeks. Average volume(20) is above 100000 				

Disclaimer: The information on this page is provided as a service to readers. It does not constitute financial advice and/or any investment recommendations. Past performance is not indicative of future results. We assume no liability for damages resulting from or arising out of the use of such information. It would be best if you did your own research to make your personal investment decisions wisely or consult a licenced investment advisor.

Volume: 5 Days large value	Long	1. 150K value Buy Up greater than Sell
Buy Up trade		Down by 20% for 5 days.
		2. 50K-100K value Buy Up greater than Sell
		Down by 20% for 5 days.
		3. Average volume(10) is above 1000000

BURSA MALAYSIA CAUTIONS INVESTORS AGAINST INVESTMENT SCAMS

Bursa Malaysia Berhad continues to urge the public to be wary and alert of investment scams. The Exchange has noted an increase in reports of investment scams, with scammers using various social media channels, including popular chat applications such as WhatsApp, Telegram and iMessage, to lure unsuspecting members of the public to participate in dubious investment schemes. Bursa Malaysia advises members of the public to be vigilant when approached by parties misrepresenting themselves as the Exchange, its employees or endorsed third party agents.

According to a report issued by the Ministry of Communications & Digital, Malaysians lost almost RM600 million in 2022, up from RM511 million in 2021, due to online scams and other cybercrimes. The most recent scam noted is on WhatsApp, where recipients are prompted to follow up on their trading accounts, or join a WhatsApp group, by calling a name and mobile number provided in the WhatsApp message. Bursa Malaysia categorically denies issuing this communication.

As with previous occasions, these scammers misuse the Bursa Malaysia name and logo, as well as misrepresenting themselves

MARKET SENTIMENTS

as employees of the Exchange. Other recent scams include using names and photographs of Bursa Malaysia's top management to entice members of the public to invest in unauthorised investment schemes. Bursa Malaysia would also like to remind members of the public to only invest with licensed investment professionals. Whenever in doubt, please visit Bursa Academy at <u>https://bursaacademy. bursamarketplace.com/en/investor-alert</u> for a list of licensed intermediaries and representatives.

FRIDAY MAR 17 2023 Invest | 21

The **#StayAlert** initiative is part of Bursa Malaysia's ongoing public service to educate members of the public against investment scams, which includes the on-going Sens-Ability financial management programme. In relation to this, the Exchange has released a series of online posts about different types of scams misrepresenting Bursa Malaysia, which include social media scams, Telegram groups, as well as the use of forged letterheads and logos. Members of the public may view these awareness postings on the Bursa Academy website. To gain the right investment knowledge and tools in order to make informed decisions and identify fraudulent activities, members of the public are invited to visit Bursa Malaysia's website <u>www.bursamalaysia.com</u> and the following official microsites and social media channels:

- Bursa Marketplace <u>https://www.bursamarketplace.com/</u>
 featuring several major investment tools for new investors to learn the basics of investing
- Bursa Academy <u>https://bursaacademy.bursamarketplace.com/en/</u> <u>home</u> – a one-stop e-learning platform that covers three markets namely equities, derivatives and Islamic capital markets
- Bursa Malaysia Facebook <u>https://www.facebook.com/</u> <u>BursaMalaysia</u>
- Bursa Malaysia Instagram –<u>https://www.instagram.com/</u> <u>bursamalaysia</u>
- Bursa Malaysia LinkedIn <u>https://www.linkedin.com/company/</u> <u>bursamalaysia</u>
- Bursa Malaysia Telegram <u>https://t.me/bursamalaysiaofficial</u>
- Bursa Malaysia Twitter https://twitter.com/BursaMalaysia
- Bursa Malaysia YouTube <u>https://www.youtube.com/BursaMalaysia</u>

MARKET SENTIMENTS

Should members of the public receive unsolicited or suspicious communications relating to, or claiming to be agents of Bursa Malaysia, please email <u>bursa2u@bursamalaysia.com</u> or call 03 – 2732 0067 to authenticate the content of any such communication. Remember, when in doubt, always verify and report.

MALAYSIAN CAPITAL MARKET REMAINS ROBUST AMIDST UNCERTAIN GLOBAL MARKETS - SC

According to Securities Commission Malaysia (SC) Corporate Finance and Investments executive director Datuk Zain Azhari Mazlan, the Malaysian capital market remained robust and orderly amidst weaker global financial markets and uncertain geopolitical conflicts. The SC is confident it would continue to play a significant role in financing economic growth and mobilising savings for productive investments. In his keynote address at the 2023 Morningstar Fund Awards Malaysia, he said global financial markets registered weaker performance last year with the continued tightening of global financial conditions. Further intensification of geopolitical conflicts significantly increased overall uncertainties in 2022, and this, along with other factors, will shape the outlook of the global market going forward.

The resilience of Malaysia's economy was evidenced by full-year gross domestic product (GDP) growth of 8.7 per cent, which was underpinned by favourable domestic demand momentum, steady expansion in the external sector, and continued improvement in labour market conditions. As the capital market evolves, with technological innovation and increasingly complex products, investors tend to benefit from better access, choice, and information in relation to investments. Concurrently, this also presents increased risks and new challenges, especially for investors who are less adept and at greater risk of exploitation. The SC is cognisant of responding to these changes in upholding its mandate for investor protection. As such, the SC's regulatory approach, moving forward, will place greater emphasis on the identification and assessment of vulnerable investors.

On the global outlook for 2023, this year is expected to be challenging

MARKET SENTIMENTS

and subject to various uncertainties, from the pace of the monetary policy normalisation to geopolitical fragmentation. Domestically, the economy is expected to grow moderately, around 4.5 per cent, based on projections by the Ministry of Finance. The SC remained committed to progressive policymaking, aiming to be adaptive to changes and use novel means to achieve intended outcomes.

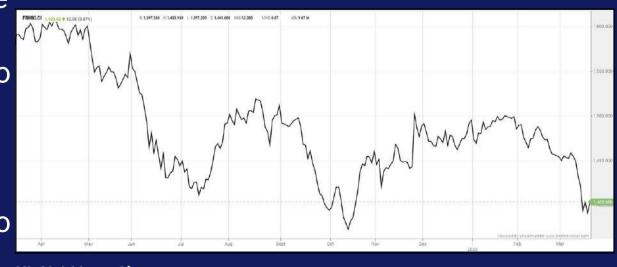
The SC, together with private retirement schemes (PRS) providers, will be exploring how behavioural interventions can be leveraged to encourage greater retirement savings amongst Malaysians. This involves designing interventions to nudge Malaysians into making better decisions for retirement. An example is to automating regular PRS contributions and introducing spare-change saving features.

The SC would continue to emphasise strategic engagement with all key stakeholders for more inclusive development of the capital market by developing an industry-wide survey to all fund management firms to seek perspectives on challenges and opportunities to catalyse the next phase of growth for the Malaysian fund management industry.

EYE ON THE MARKETS

This week, on Thursday (16Mar), the Ringgit closed at 4.5015 against the USD from 4.5155 on Monday (13Mar). Meanwhile, the Ringgit was 3.3420 to the Sing Dollar on Thursday (16Mar). On Monday (13Mar), the FBM KLCI opened at 1419.42. As at Friday (17Mar) 10:00am, the FBM KLCI is down 16.73 points for the week at 1402.69. Over in US, the overnight Dow Jones

Industrial Average closed up 371.98 points (+1.17%) to 32,246.55 whilst the NASDAQ gained 283.23 points (+2.48%) to 11,717.28.



KLCI 1 Year Chart

REGIONAL MARKETS



52 Weeks

Low

393,012.250

1,240.690

230.540

1,064.090

17.530

Over 5 trading days

\$	SHAREINVESTOR WEBPR step-by-step GUIDE

1. Price > Stock Prices 2. Select Market: NASDAQ / NYSE / IDX / SET / HKEX / SGX (One bourse at a time)

3. select Stocks Tab

ShareInvestor WebPro (www.shareinvestor.com/my)

 select Ranking Top Gainers or Top Losers (Over 5 Trading Days)
 Mouse over Column Layout > select Edit Customs > select Name > select Last Done Price > select 5 Days Change > select 52 Weeks High > select 52 Weeks Low > Mouse Over Column Layout > select Custom

Losers

Change Over 5

Days -5,112.000

-89.700

-56.530

-47.820

-61.740

52 Weeks

High

544,389.260

2,739.000

481.990

1,519.245

174.210

NASDAQ (USD)											
	Top Gainers					Top Losers					
Name	Last Done	Change Over 5 Days	52 Weeks High	52 Weeks Low	Name	Last Done	Change Over 5 Days	52 Weeks High	52 Weeks Low		
MARKETAXESS HLDGS INC	388.350	+35.000	389.570	217.440	FIRST CITIZENS BANCSHARES INC NRTH	547.460	-95.210	885.380	564.345		
MICROSTRATEGY	241.080	+30.260	522.803	132.560	BOOKING HOLDINGS INC	2,439.910	-40.580	2,630.000	1,616.850		
ASML HOLDING NV EUR0.09 NY REGISTRY	630.560	+29.350	714.620	363.150	LPL FINL HLDGS INC	202.640	-39.850	271.560	158.800		
SHS 2012					SOLAREDGE TECHNOLOGIES INC	285.570	-27.960	375.900	190.150		
INSULET CORPORATION	312.360	+29.240	320.000	181.000	STEEL DYNAMICS INC	106.270	-21.920	136.460	62.440		
SEAGEN INC	200.480	+26.840	202.860	105.430				· · · · · · · · · · · · · · · · · · ·			

				NYSE	(USD)			
	Top Gair	ners			Top Los			
Name	Last Done	Change Over 5 Days	52 Weeks High	52 Weeks Low	Name	Last Done		
NVR INC	5,478.120	+170.000	5,500.000	3,576.010	BERKSHIRE HATHAWAY INC	455,350.000		
CHIPOTLE MEXICAN GRILL	1,625.140	+74.430	1,754.560	1,196.280	TEXAS PACIFIC LAND CORPORATION	1,659.360		
HUBSPOT INC	399.120	+6.190	527.060	245.030	UNITED RENTALS INC	397.160		
WEST PHARMACEUTICAL SERVICES	336.410	+21.100	424.000	206.190	MARKEL CORP	1,237.890		
					FIRST REPUBLIC BANK SAN	34.270		
COOPER COS INC	345.290	+20.510	429.885	244.215	FRANCISCO	54.270		

IDX (Rupiah)												
	Top Gain	ers				Top Losers						
Name	Last Done	Change Over 5 Days	52 Weeks High	52 Weeks Low	Name	Last Done	Change Over 5 Days	52 Weeks High	52 Weeks Low			
BAYAN RESOURCES TBK	19,100.000	+425.000	24,800.000	3,890.000	DIAN SWASTATIKA SENTOSA TBK	34,800.000	-2,700.000	46,000.000	27,500.000			
HILLCON TBK	2,020.000	+380.000	2,180.000	1,270.000	INDOCEMENT TUNGGAL PRAKARSA	9,750.000	-1,725.000	11,850.000	8,975.000			
FKS MULTI AGRO TBK	6,775.000	+375.000	8,000.000	5,900.000	NFC INDONESIA TBK	5,300.000	-1,725.000	13,375.000	4,460.000			
METROPOLITAN KENTJ	26,500.000	+300.000	46,200.000	16,950.000	M CASH INTEGRASI TBK	5,600.000	-1,300.000	14,450.000	5,450.000			
CISARUA MOUNTAIN DAIRY TBK	4,620.000	+250.000	5,350.000	3,320.000	INDO TAMBANGRAYA MEGAH TBK	37,200.000	-1,150.000	45,650.000	25,600.000			

• •

SET (Thai Baht)										
	Top Gainers						Top Losers			
Name	Last Done	Change Over 5 Days	52 Weeks High	52 Weeks Low		Name	Last Done	Change Over 5 Days	52 Weeks High	52 Weeks Low
OISHI	57.250	+11.000	57.750	42.500		DELTA	972.000	-22.000	1,016.000	287.000
SPI	68.500	+4.250	80.000	61.250		KYE	294.000	-16.000	372.000	293.000
NEW	100.000	+3.000	123.000	46.000		PTTEP	136.000	-13.000	195.000	134.500
SSC	35.000	+2.500	42.000	27.500		SCC	318.000	-13.000	388.000	307.000
KJL	15.300	+2.365	19.900	6.882		AEONTS	186.500	-12.000	209.000	152.000

	HKEX (HKD)											
	Top Gainers						Top Losers					
Name	Last Done	Change Over 5 Days	52 Weeks High	52 Weeks Low		Name	Last Done	Change Over 5 Days	52 Weeks High	52 Weeks Low		
YUM CHINA HOLDINGS INC	472.000	+19.800	500.000	290.000	90.000	JD.COM INC	155.000	-24.300	286.000	138.900		
AIM VACCINE CO LTD	41.500	+11.450	100.000	14.940		BYD COMPANY LIMITED	200.000	-19.000	333.000	161.700		
ZTO EXPRESS (CAYMAN) INC	204.400	+9.900	235.800	123.000		PRUDENTIAL	101.000	-16.500	136.500	68.750		
LEPU SCIENTECH MEDICAL TECHNOLOGY	35.000	+8.050	43.000	26.100	26.100	STAR CM HOLDINGS LIMITED	85.050	-15.950	117.100	32.550		
<u>S</u>	1(1.000	7 000	051.000			KANZHUN LTD	67.500	-14.500	98.950	67.000		
BILIBILI INC	161.900	+7.900	251.000	66.100								
	SCX (SCD)											

SGX (SGD)											
	Top Gainers			Top Losers							
Name	Last Done	Change Over 5 Days	52 Weeks High	52 Weeks Low		Name	Last Done Change Over 5 Days		52 Weeks High	52 Weeks Low	
SEMBCORP IND	4.050	+0.250	4.070	2.580		JMH USD	47.600	-2.310	59.870	42.600	
DIGILIFE TECH	2.060	+0.170	2.110	1.100		JARDINE C&C	27.940	-1.310	36.850	23.080	
WILMAR INTL	4.080	+0.150	4.890	3.460		UOB	28.000	-1.310	32.620	25.910	
AEM SGD	2.950	+0.090	4.970	2.700		NIO Inc. USD OV	8.200	-0.990	25.350	8.180	
CAPLAND ASCENDAS REIT	2.790	+0.090	3.030	2.450		DBS	32.550	-0.940	36.400	29.450	

Disclaimer: The information on this page is provided as a service to readers. It does not constitute financial advice and/or any investment recommendations. Past performance is not indicative of future results. We assume no liability for damages resulting from or arising out of the use of such information. It would be best if you did your own research to make your personal investment decisions wisely or consult a licenced investment advisor.

FROM THE OBSERVER

FRIDAY MAR 17 2023 Invest | 25

CAPITAL GAIN TAX - A BITTER PILL TO SWALLOW?



Devanesan Evanson

Chief Executive Officer, Minority Shareholders Watch Group he re-tabling of Budget 2023 recently has seen Prime Minister and Finance Minister Datuk Seri Anwar Ibrahim announcing the proposal to introduce capital gains tax (CGT) on the disposal of non-listed shares from 2024 onwards. The introduction of CGT could be a sign that the government may introduce more taxes on capital items in the future. For now, retail shareholders can breathe a sigh of relief as there is no CGT on the disposal of publicly listed shares. Again, there is a possibility of CGT being imposed on transactions of publicly listed shares in the foreseeable future.

FOR THE SUPPORTERS

Taxing capital gains on the disposal of publicly listed shares generates revenue for governments which can be used to support public services and infrastructure. The idea is to tax those who have made profits from share investments. CGT

FROM THE OBSERVER

FRIDAY MAR 17 2023 Inveșt | 26

has become a means to redistribute wealth to those in need via public services.

CGT on the profits made from the sale of stocks is common in the United States. The tax rate on capital gains depends on various factors, such as the length of time the stocks were held and the level of taxable income. Generally, the US CGT rate for long-term stocks investment is lower than for short-term stock investments (held for one year or less). That gives investors a financial incentive to hold investments for at least a year, after which the tax on the profit will be lower.

Day traders and others taking advantage of the ease and speed of trading online will have their profits from buying and selling shares held less than a year not just being taxed - but being taxed at a higher rate than shares that are held long-term. Another way of seeing this is that CGT on disposal of publicly listed shares may encourage long-term investments by making short-term trading less attractive.

Closer to home, gains on shares listed on the Indonesian stock exchange are subject to a tax of 0.1% of the transaction value.

FOR THE NON-SUPPORTERS

Conversely, most investors, especially retail investors, fear CGT as it reduces their investment returns. Retail investors tend to transact in small amounts to make short and long-term profits. They often rely on share investments to make a quick buck, pocket money or build their passive income for retirement.

Imposing CGT on publicly listed shares transactions may discourage trading activities, impacting the vibrancy and attractiveness of Bursa Malaysia. The saying goes, 'high risk, high return'. However, for retail shareholders, taxing capital gains from the sale of shares is tantamount to taking the same higher risks, but for lower returns. This will likely discourage investing as the returns will be lower than before.

FROM THE OBSERVER

Share investment will become less attractive, which may negatively impact the Malaysian stock exchange, especially when Singapore and Hong Kong stock markets' do not impose CGT on publicly listed shares dealings. We may lose our retail investors to neighbouring stock exchanges.

CONCLUSION

CGT is a contentious subject with its myriad pros and cons. We are often caught in this love-hate relationship when it comes to CGT. Any move to tax capital gains on publicly listed shares dealings would dampen the attractiveness of the Malaysian stock exchange. The introduction of such a tax, if ever in the future, should be carefully thought through, especially the benefits and drawbacks of it. We would not want to be caught in a situation of short-term gain, longterm pain!

Elaine Choo Manager, Corporate Monitoring

This article appeared in the The Observer, a weekly newsletter published by The Minority Shareholders Watch Group (MSWG) and reproduced here with their permission. Do follow MSWG's Twitter account at @MSWGMalaysia and share your thought on their tweets from time to time.



INSIDER ACTIVIT

Insider Activity shows the trades made by substantial shareholders or directors of the company. Purchases by the directors and company share buyback may indicate the share price is undervalued and brings confidence to the price trend of the share price.



ShareInvestor WebPro > Fundamental > Insider Trades > click Search tab > Select Bursa > click Stock name > scroll up and leave at <Select Counter> Type Date Range for Announcement Date > click Search

Invest |28

Bought

/ (Sold)

['000] Total

599

599

No. of Shares

After Trade ['000]

% Held

5.319

5.393

NACE UNI

PURNELL

Total

122,858

124.577

								Click Search
Notice Period is 5 March	h – 11 March	1 2023				Notice Period is 5 March	n – 11 March	2023
Effective Change Date	Stock Name	Buyer/ Seller Name [Classification]	Bought / (Sold) ['000]	No. of Shares After Trade ['000]		Effective Change Date	Stock Name	Buyer/ Seller Name [Classification]
			Total	Total	% Held			
08 MAR 2023 - 08 MAR 2023	втм	MADAM YONG EMMY [DIR/CEO]	-16,389	375,719	29.901	07 MAR 2023 - 07 MAR 2023	CTOS	ABRDN MALAYSIA SDN BHD [SSH]
08 MAR 2023 - 08 MAR 2023	втм	MADAM YONG EMMY [SSH]	-16,389	375,719	29.901	07 MAR 2023 - 07 MAR 2023	CTOS	ABRDN PLC [SSH]
08 MAR 2023 - 08 MAR 2023	BTM	MR YONG HIN SIONG [DIR/CEO]	-10,926	375,719	29.901	06 MAR 2023 - 06 MAR 2023	CTOS	ABRDN HOLDINGS LIMITED (FORMERLY KNOWN
08 MAR 2023 - 08 MAR 2023	CAREPLS	MADAM YEW MEI SZE [SSH]	-7,166	30,204	5.275			DEEN ASSET MANAGEMENT PLC) [SSH]
08 MAR 2023 - 08 MAR 2023	CAREPLS	MADAM YEW YEE PENG [DIR/CEO]	-7,166	30,704	5.362	06 MAR 2023 - 06 MAR 2023	CTOS	ABRDN MALAYSIA SDN BHD [SSH]
08 MAR 2023 - 08 MAR 2023	CAREPLS	MADAM YEW YEE PENG [SSH]	-7,166	30,704	5.362	06 MAR 2023 - 06 MAR 2023	CTOS	ABRDN PLC [SSH]
08 MAR 2023 - 08 MAR 2023	CAREPLS	MR YEW TZE LEONG [SSH]	-7,166	30,204	5.275	03 MAR 2023 - 03 MAR 2023	CTOS	ABRDN HOLDINGS LIMITED (FORMERLY KNOWN DEEN ASSET MANAGEMENT PLC) [SSH]
08 MAR 2023 - 08 MAR 2023	CAREPLS	THINKING CAP SDN. BHD. [SSH]	-7,166	30,204	5.275	03 MAR 2023 - 03 MAR 2023	CTOS	ABRDN MALAYSIA SDN BHD [SSH]
07 MAR 2023 - 07 MAR 2023	CAREPLS	MADAM YEW MEI SZE [SSH]	-4,601	37,369	6.526	03 MAR 2023 - 03 MAR 2023	CTOS	ABRDN PLC [SSH]
07 MAR 2023 - 07 MAR 2023	CAREPLS	MADAM YEW YEE PENG [DIR/CEO]	-4,601	37,869	6.613	02 MAR 2023 - 02 MAR 2023	CTOS	ABRDN HOLDINGS LIMITED (FORMERLY KNOWN
07 MAR 2023 - 07 MAR 2023	CAREPLS	MADAM YEW YEE PENG [SSH]	-4,601	37,869	6.613			DEEN ASSET MANAGEMENT PLC) [SSH]
07 MAR 2023 - 07 MAR 2023	CAREPLS	MR YEW TZE LEONG [SSH]	-4,601	37,369	6.526	02 MAR 2023 - 02 MAR 2023	CTOS	ABRDN MALAYSIA SDN BHD [SSH]
07 MAR 2023 - 07 MAR 2023	CAREPLS	THINKING CAP SDN. BHD. [SSH]	-4,601	37,369	6.526	02 MAR 2023 - 02 MAR 2023	CTOS	ABRDN PLC [SSH]
03 MAR 2023 - 06 MAR 2023	CAREPLS	MADAM YEW MEI SZE [SSH]	-7,454	41,970	7.329	07 MAR 2023 - 07 MAR 2023	CYL	MR CHEN YAT LEE [DIR/CEO]
03 MAR 2023 - 06 MAR 2023	CAREPLS	MADAM YEW YEE PENG [DIR/CEO]	-7,454	42,470	7.416	07 MAR 2023 - 07 MAR 2023	CYL	MR CHEN YAT LEE [SSH]
03 MAR 2023 - 06 MAR 2023	CAREPLS	MADAM YEW YEE PENG [SSH]	-7,454	42,470	7.416	06 MAR 2023 - 06 MAR 2023 06 MAR 2023 - 06 MAR 2023	CYL	MR CHEN YAT LEE [DIR/CEO]
03 MAR 2023 - 06 MAR 2023	CAREPLS	MR YEW TZE LEONG [SSH]	-7,454	41,970	7.329		CYL	MR CHEN YAT LEE [SSH] MR CHEN YAT LEE [DIR/CEO]
03 MAR 2023 - 06 MAR 2023	CAREPLS	THINKING CAP SDN. BHD. [SSH]	-7,454	41,970	7.329	03 MAR 2023 - 03 MAR 2023 03 MAR 2023 - 03 MAR 2023	CYL	MR CHEN YAT LEE [SSH]
07 MAR 2023 - 07 MAR 2023	CARIMIN	CIPTA PANTAS SDN. BHD. [SSH]	2,000	40,787	17.44	05 MAR 2023 - 05 MAR 2023	DIALOG	EMPLOYEES PROVIDENT FUND BOARD [SSH]
07 MAR 2023 - 07 MAR 2023	CARIMIN	ENCIK MOKHTAR BIN HASHIM [DIR/CEO]	-2,000	55,752	23.838	03 MAR 2023 - 03 MAR 2023	DIALOG	EMPLOYEES PROVIDENT FUND BOARD [SSH]
07 MAR 2023 - 07 MAR 2023	CARIMIN	ENCIK MOKHTAR BIN HASHIM [SSH]	-2,000	55,752	23.838	06 MAR 2023 - 06 MAR 2023	DIALOG	KUMPULAN WANG PERSARAAN (DIPERBADANK
07 MAR 2023 - 07 MAR 2023	CARIMIN	MR WONG KONG FOO [DIR/CEO] MR WONG KONG FOO [SSH]	2,000	45,337	19.385	02 MAR 2023 - 02 MAR 2023	DIALOG	EMPLOYEES PROVIDENT FUND BOARD [SSH]
07 MAR 2023 - 07 MAR 2023 07 MAR 2023 - 07 MAR 2023	CARIMIN	CATCHA INVESTMENTS LTD [SSH]	2,000 21,600	45,337 21,600	19.385 12.368	03 MAR 2023 - 03 MAR 2023	DIALOG	KUMPULAN WANG PERSARAAN (DIPERBADANK
07 MAR 2023 - 07 MAR 2023	САТСНА	ICREATIVE ASIA SDN BHD [SSH]	18,400	18,400	10.536	01 MAR 2023 - 01 MAR 2023	DIALOG	EMPLOYEES PROVIDENT FUND BOARD [SSH]
02 MAR 2023 - 02 MAR 2023	CBIP	DATUK LIM CHAI BENG [DIR/CEO]	106	194,413	40.676	02 MAR 2023 - 02 MAR 2023	DPHARMA	EMPLOYEES PROVIDENT FUND BOARD [SSH]
02 MAR 2023 - 02 MAR 2023	CBIP	DATUK LIM CHAI BENG [SSH]	106	194,413	40.676	01 MAR 2023 - 01 MAR 2023	DPHARMA	EMPLOYEES PROVIDENT FUND BOARD [SSH]
02 MAR 2023 - 02 MAR 2023	CBIP	ZEE CAPITAL SDN BHD [SSH]	106	30,695	6.422	03 MAR 2023 - 03 MAR 2023	DSS	MR BEH SENG LEE [DIR/CEO]
09 MAR 2023 - 09 MAR 2023	ССК	MR KUEH CHUNG PENG [DIR/CEO]	200	16,128	2.596	03 MAR 2023 - 03 MAR 2023	DSS	MR BEH SENG LEE [SSH]
07 MAR 2023 - 07 MAR 2023	CDB	EMPLOYEES PROVIDENT FUND BOARD [SSH]	425	1,172,576	9.995	09 MAR 2023 - 09 MAR 2023	EFRAME-WA	MR LIM CHIN HORNG [DIR/CEO]
02 MAR 2023 - 02 MAR 2023	CDB	EMPLOYEES PROVIDENT FUND BOARD [SSH]	122	1,172,151	9.991	07 MAR 2023 - 07 MAR 2023	EFRAME-WA	MADAM LIM SAW NEE [DIR/CEO]
01 MAR 2023 - 01 MAR 2023	CDB	EMPLOYEES PROVIDENT FUND BOARD [SSH]	391	1,172,030	9.99	07 MAR 2023 - 07 MAR 2023	EFRAME-WA	MR LIM CHIN HORNG [DIR/CEO]
08 MAR 2023 - 08 MAR 2023	CEB	DATUK MOHD RABIN BIN BASIR [DIR/CEO]	420	420	0.046	08 MAR 2023 - 08 MAR 2023	EG	DATO' KANG PANG KIANG [SSH]
08 MAR 2023 - 08 MAR 2023	CEB	MISS LIM CHUE WAN [DIR/CEO]	600	600	0.065	08 MAR 2023 - 08 MAR 2023	EG	DATO' KANG PANG KIANG [DIR/CEO]
08 MAR 2023 - 08 MAR 2023	CEB	MISS TAN SIK HUI [DIR/CEO]	400	400	0.043	08 MAR 2023 - 08 MAR 2023	EG	DATO' KANG PANG KIANG [SSH]
08 MAR 2023 - 08 MAR 2023	CEB	MISS TEE KIM CHIN [DIR/CEO]	-75,500	374,500	40.574	03 MAR 2023 - 03 MAR 2023	ELKDESA	TEOH SENG KAR [DIR/CEO]
08 MAR 2023 - 08 MAR 2023	CEB	MISS TEE KIM CHIN [SSH]	-75,500	374,500	40.574	08 MAR 2023 - 09 MAR 2023	EMETALL	DATIN TAN PAK SAY [SSH]
08 MAR 2023 - 08 MAR 2023	CEB	MISS TEE KIM YOK [DIR/CEO]	-11,200	127,550	13.819	08 MAR 2023 - 09 MAR 2023	EMETALL	DATO' GOH CHENG HUAT [DIR/CEO]
08 MAR 2023 - 08 MAR 2023	CEB	MISS TEE KIM YOK [SSH]	-11,200	127,550	13.819	08 MAR 2023 - 09 MAR 2023	EMETALL	DATO' GOH CHENG HUAT [SSH]
08 MAR 2023 - 08 MAR 2023	CEB	MR CHEN KOK SENG [DIR/CEO]	400	400	0.043	08 MAR 2023 - 08 MAR 2023	ENGKAH	MR CHUA IT CHIT [DIR/CEO]
08 MAR 2023 - 08 MAR 2023	CEB	MR KOH BENG SAN [DIR/CEO]	400	400	0.043	06 MAR 2023 - 06 MAR 2023	ENGTEX-WB	MR NG CHOOI GUAN [DIR/CEO]
08 MAR 2023 - 08 MAR 2023	CEB	MR YAU YIN WEE [DIR/CEO]	400	400	0.043	03 MAR 2023 - 03 MAR 2023	EPMB	ENCIK HAMIDON BIN ABDULLAH [DIR/CEO]
07 MAR 2023 - 08 MAR 2023	CHGP	DATIN LEE TEOH KEE [SSH]	-302	36,374	7.314	03 MAR 2023 - 03 MAR 2023	EPMB	ENCIK HAMIDON BIN ABDULLAH [SSH]
07 MAR 2023 - 07 MAR 2023	СННВ	MR CHUA HEE BOON [DIR/CEO]	100	151	0.051	03 MAR 2023 - 03 MAR 2023	EPMB	MUTUAL CONCEPT SDN. BHD. [SSH]
07 MAR 2023 - 09 MAR 2023	CHINHIN	DATUK SERI CHIAU BENG TEIK JP [DIR/CEO]	4,037	1,018,978	57.588	07 MAR 2023 - 07 MAR 2023	F&N	EMPLOYEES PROVIDENT FUND BOARD [SSH]
07 MAR 2023 - 09 MAR 2023	CHINHIN	DATUK SERI CHIAU BENG TEIK JP [SSH]	4,037	1,018,978	57.588	06 MAR 2023 - 06 MAR 2023	F&N	EMPLOYEES PROVIDENT FUND BOARD [SSH]
07 MAR 2023 - 07 MAR 2023	CHINHIN	DIVINE INVENTIONS SDN BHD [SSH]	900	658,965	37.242	02 MAR 2023 - 02 MAR 2023	F&N	EMPLOYEES PROVIDENT FUND BOARD [SSH]
07 MAR 2023 - 07 MAR 2023	CHINHIN	MR CHIAU HAW CHOON [DIR/CEO]	900	760,153	42.961	08 MAR 2023 - 08 MAR 2023	FAJAR	DATUK SERI LAU KUAN KAM [DIR/CEO]
07 MAR 2023 - 07 MAR 2023	CHINHIN	MR CHIAU HAW CHOON [SSH]	900	760,153	42.961	07 MAR 2023 - 07 MAR 2023	FAJAR	DATUK SERI LAU KUAN KAM [DIR/CEO]
07 MAR 2023 - 07 MAR 2023	CHINHIN	PP CHIN HIN REALTY SDN BHD [SSH]	900	658,965	37.242	07 MAR 2023 - 07 MAR 2023	FFB FFB	EMPLOYEES PROVIDENT FUND BOARD [SSH]
02 MAR 2023 - 06 MAR 2023	CHINHIN	DATUK SERI CHIAU BENG TEIK JP [DIR/CEO]	5,626	1,014,941	57.36	06 MAR 2023 - 06 MAR 2023		EMPLOYEES PROVIDENT FUND BOARD [SSH]
02 MAR 2023 - 06 MAR 2023	CHINHIN	DATUK SERI CHIAU BENG TEIK JP [SSH]	5,626	1,014,941	57.36	03 MAR 2023 - 03 MAR 2023	FFB FFB	EMPLOYEES PROVIDENT FUND BOARD [SSH] EMPLOYEES PROVIDENT FUND BOARD [SSH]
02 MAR 2023 - 06 MAR 2023	CHINHIN	DIVINE INVENTIONS SDN BHD [SSH]	3,590	658,065	37.191	02 MAR 2023 - 02 MAR 2023 01 MAR 2023 - 01 MAR 2023	FFB	EMPLOYEES PROVIDENT FUND BOARD [SSH]
02 MAR 2023 - 06 MAR 2023	CHINHIN	MR CHIAU HAW CHOON [DIR/CEO]	3,590	759,253	42.91	06 MAR 2023 - 06 MAR 2023	FLBHD	MR WONG YOKE NYEN [DIR/CEO]
02 MAR 2023 - 06 MAR 2023	CHINHIN	MR CHIAU HAW CHOON [SSH]	3,590	759,253	42.91	09 MAR 2023 - 09 MAR 2023	GAMUDA	KUMPULAN WANG PERSARAAN (DIPERBADANK
02 MAR 2023 - 06 MAR 2023	CHINHIN	PP CHIN HIN REALTY SDN BHD [SSH]	3,590	658,065	37.191	05 MAR 2020 05 MAR 2020	OANODA	[SSH]
07 MAR 2023 - 07 MAR 2023	CIMB	EMPLOYEES PROVIDENT FUND BOARD [SSH]	-2,561	1,413,280	13.25	06 MAR 2023 - 06 MAR 2023	GAMUDA	EMPLOYEES PROVIDENT FUND BOARD (EPF BOA
06 MAR 2023 - 06 MAR 2023	CIMB	EMPLOYEES PROVIDENT FUND BOARD [SSH]	3,500	1,415,841	13.28	07 MAR 2023 - 07 MAR 2023	GAMUDA	KUMPULAN WANG PERSARAAN (DIPERBADANK
03 MAR 2023 - 03 MAR 2023 02 MAR 2023 - 02 MAR 2023	CIMB	KUMPULAN WANG PERSARAAN (DIPERBADANKAN) [SSH] EMPLOYEES PROVIDENT FUND BOARD [SSH]	1,320 3,996	712,379	6.68 13.24	02 MAD 2022 - 02 MAD 2022	CAMUDA	[SSH]
02 MAR 2023 - 02 MAR 2023 01 MAR 2023 - 01 MAR 2023	CIMB	EMPLOYEES PROVIDENT FUND BOARD [SSH]	-872	1,412,341	13.24	03 MAR 2023 - 03 MAR 2023	GAMUDA GAMUDA	EMPLOYEES PROVIDENT FUND BOARD (EPF BOA
01 MAR 2023 - 01 MAR 2023 06 MAR 2023 - 06 MAR 2023	CIMB	DATO' MOHAN A/L C SINNATHAMBY [DIR/CEO]	-872	1,408,346	0.445	06 MAR 2023 - 06 MAR 2023	GAMUDA	KUMPULAN WANG PERSARAAN (DIPERBADANK [SSH]
03 MAR 2023 - 03 MAR 2023	CORAZA	MR NG FOOK SAN [DIR/CEO]	-50	1,336	0.311	03 MAR 2023 - 03 MAR 2023	GAMUDA	KUMPULAN WANG PERSARAAN (DIPERBADANK
08 MAR 2023 - 09 MAR 2023	CRG	DATO' SRI CHIANG FONG YEE [DIR/CEO]	206	281,159	34.898			[SSH]
08 MAR 2023 - 09 MAR 2023	CRG	DATO' SRI CHIANG FONG YEE [SSH]	206	256,989	31.898	02 MAR 2023 - 02 MAR 2023	GAMUDA	KUMPULAN WANG PERSARAAN (DIPERBADANK [SSH]
03 MAR 2023 - 03 MAR 2023	CRG	DATO' SRI CHIANG FONG YEE [DIR/CEO]	3	280,953	34.873	07 MAR 2023 - 07 MAR 2023	GDEX	GDEX BERHAD [SSH]
03 MAR 2023 - 03 MAR 2023	CRG	DATO' SRI CHIANG FONG YEE [SSH]	3	256,784	31.873	08 MAR 2023 - 08 MAR 2023	GLOMAC	SHAPADU CAPITAL SDN. BHD. [SSH]
08 MAR 2023 - 08 MAR 2023	CTOS	ABRDN HOLDINGS LIMITED (FORMERLY KNOWN AS ABER-	418	124,995	5.411	06 MAR 2023 - 07 MAR 2023	GLOMAC	SHAPADU CAPITAL SDN. BHD. [SSH]
		DEEN ASSET MANAGEMENT PLC) [SSH]				06 MAR 2023 - 06 MAR 2023	HEXTAR	MADAM LEE CHOOI KENG [DIR/CEO]

418

418

599

123,276

124,995

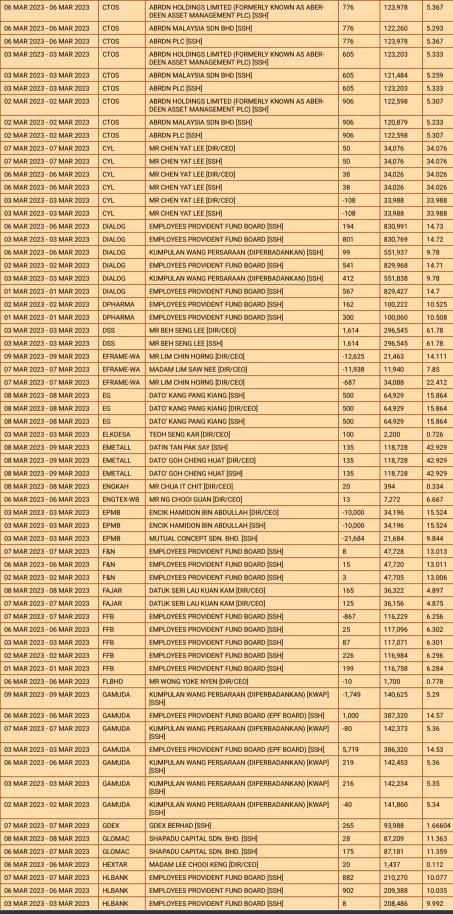
124,577

5.337

5.411

5.393

Disclaimer: The Information in Insider Activity is extracted from <u>www.shareinvestor.com/fundamental/insider_trades</u>. The information on this page is provided as a service to readers. It does not constitute financial advice and/or any investment recommendations. We assume no liability for damages resulting from or arising out of the use of such information. Whilst every effort is made to ensure accuracy, the information presented is not the official record of shareholder filings. Readers are advised to read the original filings on the Bursa Malaysia website at www.bursamalaysia.com



PURNELL

08 MAR 2023 - 08 MAR 2023

08 MAR 2023 - 08 MAR 2023

07 MAR 2023 - 07 MAR 2023

PURNELL ASIA

TEL.: +65.9817.3378

CTOS

стоз

стоз

EMAIL: SALES.SG@PURNELLWATCHES.COM

ABRDN MALAYSIA SDN BHD [SSH]

ABRDN HOLDINGS LIMITED (FORMERLY KNOWN AS ABER DEEN ASSET MANAGEMENT PLC) [SSH]

ABRDN PLC [SSH]

O PURNELL_OFFICIAL

WWW.PURNELLWATCHES.COM

ESCAPEII

FORGED CARBON

PLA

INSIDER ACTIVITY

FRIDAY MAR 17, 2023 Invest | 29

NumNu	Notice Period is 5 March	i – 11 March	1 2023				Notice Period is 5 Marcl	h – 11 March	1 2023	1		
	Effective Change Date		Buyer/ Seller Name [Classification]	/ (Sold) ['000]	After Tra	de ['000]	Effective Change Date		Buyer/ Seller Name [Classification]	/ (Sold) ['000]	After Tra	
	02 MAR 2023 - 02 MAR 2023	HLBANK	EMPLOYEES PROVIDENT FUND BOARD [SSH]				07 MAR 2023 - 07 MAR 2023	MISC	EMPLOYEES PROVIDENT FUND BOARD [SSH]			13.192
												12.201
	03 MAR 2023 - 03 MAR 2023	НМ	MR TAN LEH KEONG [SSH]	111,310	111,310	9.091	02 MAR 2023 - 02 MAR 2023	MUDAJYA	MR LEE ENG LEONG [DIR/CEO]	70	1,570	0.084
												17.746
			•••••	111,310	111,310	9.091						30.19
				0 52023								30.19 17.714
					437,951	48.616						30.154
	03 MAR 2023 - 03 MAR 2023	IGBREIT		-27				MYEG	MR WONG THEAN SOON [SSH]			30.154
	02 MAR 2023 - 02 MAR 2023	IGBREIT	EMPLOYEES PROVIDENT FUND BOARD ("EPF BOARD") [SSH]	-168	408,206	11.369	08 MAR 2023 - 08 MAR 2023	MYEG	MR WONG THEAN SOON [DIR/CEO]	2,000	2,233,572	30.096
	07 MAR 2023 - 07 MAR 2023											30.096
											-	30.07
												30.07 7.593
Name </td <td></td> <td>17.684</td>												17.684
	09 MAR 2023 - 09 MAR 2023	IJM	KUMPULAN WANG PERSARAAN (DIPERBADANKAN) [SSH]	-1,200	296,080	8.428	06 MAR 2023 - 06 MAR 2023	MYEG	MR WONG THEAN SOON [DIR/CEO]	2,000	2,229,572	30.041
Base startBase st	07 MAR 2023 - 07 MAR 2023	IJM	URUSHARTA JAMAAH SDN BHD [SSH]	-800	209,688	5.969	06 MAR 2023 - 06 MAR 2023	MYEG	MR WONG THEAN SOON [SSH]	2,000	2,229,572	30.041
Participante Participante Participante Participante Participante<											-	7.576
Name<			••••									54.029
Band matrixBand matrixB									· · · · · · · · · · · · · · · · · · ·			54.029 53.622
Name </td <td></td> <td>53.622</td>												53.622
Non-star<	01 MAR 2023 - 01 MAR 2023											53.959
Name </td <td>09 MAR 2023 - 09 MAR 2023</td> <td>IMASPRO</td> <td>MR YU KUAN CHON [SSH]</td> <td>14</td> <td>12,546</td> <td>15.683</td> <td>03 MAR 2023 - 03 MAR 2023</td> <td>NCT</td> <td>DATO' SRI YAP NGAN CHOY [SSH]</td> <td>70,000</td> <td>680,078</td> <td>53.959</td>	09 MAR 2023 - 09 MAR 2023	IMASPRO	MR YU KUAN CHON [SSH]	14	12,546	15.683	03 MAR 2023 - 03 MAR 2023	NCT	DATO' SRI YAP NGAN CHOY [SSH]	70,000	680,078	53.959
Normal <td>02 MAR 2023 - 03 MAR 2023</td> <td>IMASPRO</td> <td>MR YU KUAN CHON [SSH]</td> <td>85</td> <td>12,532</td> <td>15.665</td> <td>03 MAR 2023 - 03 MAR 2023</td> <td>NCT</td> <td>DATO' YAP FOOK CHOY [DIR/CEO]</td> <td>70,000</td> <td>678,158</td> <td>53.807</td>	02 MAR 2023 - 03 MAR 2023	IMASPRO	MR YU KUAN CHON [SSH]	85	12,532	15.665	03 MAR 2023 - 03 MAR 2023	NCT	DATO' YAP FOOK CHOY [DIR/CEO]	70,000	678,158	53.807
												53.807
Name	06 MAR 2023 - 06 MAR 2023											53.427 8.986
Part Part Part Part Part Part Part Part	05 MAR 2023 - 06 MAR 2023 03 MAR 2023 - 03 MAR 2023											8.986
										-		8.984
	01 MAR 2023 - 01 MAR 2023	IOICORP		3,000	677,508	10.915	02 MAR 2023 - 02 MAR 2023	NESTLE	EMPLOYEES PROVIDENT FUND BOARD [SSH]	4	21,070	8.985
Part of the standMath of the stand<	01 MAR 2023 - 01 MAR 2023											8.983
Part of the stand	07 MAR 2023 - 07 MAR 2023											8.922
Number <th< td=""><td></td><td></td><td></td><td></td><td></td><td></td><td></td><td></td><td></td><td></td><td></td><td>10.569 10.569</td></th<>												10.569 10.569
	09 MAR 2023 - 02 MAR 2023											12.54
NameNomeName </td <td>09 MAR 2023 - 09 MAR 2023</td> <td></td> <td>12.54</td>	09 MAR 2023 - 09 MAR 2023											12.54
Name Nome	03 MAR 2023 - 03 MAR 2023	JSB	MR ABDULLAH FAROFF BIN HUSAIN [SSH]	1,000	19,804	5.188	07 MAR 2023 - 08 MAR 2023	NGGB	DATO' LIM THIAM HUAT [DIR/CEO]	-2,805	111,132	13.966
Number Normal Normal Number Number Number<	07 MAR 2023 - 09 MAR 2023	KAB	MR KINGTON TONG KUM LOONG [SSH]	18,652	331,695	18.35	07 MAR 2023 - 08 MAR 2023	NGGB	DATO' LIM THIAM HUAT [SSH]	-2,805	111,132	13.966
ImageNomeNomeNomeNetwork <th< td=""><td></td><td></td><td></td><td></td><td></td><td></td><td></td><td></td><td></td><td></td><td></td><td>12.745</td></th<>												12.745
Partner <												12.745 6.974
Barbar Samp Samp Samp Samp <th< td=""><td></td><td></td><td></td><td></td><td></td><td></td><td></td><td></td><td></td><td></td><td></td><td>5.433</td></th<>												5.433
PMADE No. No. No. </td <td></td> <td>6.822</td>												6.822
PUMPORMEN No Nomemory (Nomemory (Nome Nome (Nome Nome Nome Nome Nome Nome Nome Nome	07 MAR 2023 - 09 MAR 2023	ККВ	DATO SRI KHO KAK BENG [SSH]	27	117,416	40.667	03 MAR 2023 - 03 MAR 2023	PADINI	KUMPULAN WANG PERSARAAN (DIPERBADANKAN) [SSH]	334	44,831	6.814
visite visite visite visite<									EMPLOYEES PROVIDENT FUND BOARD [SSH]			5.458
Description No. No. No. No. <th< td=""><td></td><td></td><td></td><td></td><td></td><td></td><td></td><td></td><td></td><td></td><td>-</td><td>12.907</td></th<>											-	12.907
PM PM PM PM PM PM PM PM PM PM PM PM PM PM PM PM PM P											-	12.908 12.946
PMADD PMADD <t< td=""><td></td><td></td><td></td><td></td><td></td><td></td><td></td><td></td><td></td><td>-</td><td>-</td><td>0.166</td></t<>										-	-	0.166
2000 2000 20000 20000 20000 20000 20000 20000 20000 20000 20000 20000 20000 20000 20000 20000 20000 20000 20000 20000 20000 20000 20000 200000 200000 200000 <td></td> <td>14.92</td>												14.92
чели чели чели чели ч	02 MAR 2023 - 02 MAR 2023	ККВ	MR KHO POK TONG [DIR/CEO]	10	113,176	39.198	01 MAR 2023 - 01 MAR 2023	PBBANK	EMPLOYEES PROVIDENT FUND BOARD [SSH]	761	2,891,281	14.9
Image state	02 MAR 2023 - 02 MAR 2023	ККВ		10	113,176	39.198	07 MAR 2023 - 07 MAR 2023	PCHEM	EMPLOYEES PROVIDENT FUND BOARD ("EPF BOARD") [SSH]	3,000	839,446	10.493
Burker												10.456
Image Image <t< td=""><td></td><td></td><td></td><td></td><td></td><td></td><td></td><td></td><td></td><td></td><td></td><td>10.418</td></t<>												10.418
under standard with additional additintereddddddddddddddddddddddddddddddddddd	00 MAR 2023 - 00 MAR 2023	KUSSAN	DEEN ASSET MANAGEMENT PLC) [SSH]	380	133,002	5.514						10.300
Index constraintNomeNomeNomeNomeNomeNomeNomeNomeNomeNomeNomeNomeNomeNomeNomeNo <td>08 MAR 2023 - 08 MAR 2023</td> <td></td> <td>18.427</td>	08 MAR 2023 - 08 MAR 2023											18.427
Bud Add 20 of Add 20 and a stand add 20 and a stand add 20 and add 20 and add 20 and add 20 and							10 MAR 2023 - 10 MAR 2023	PELIKAN	MR LOO HOOI KEAT [SSH]	185	111,014	18.404
Index 200 mArea marked 200 mArea 												7.35
Index 2000 Mode Mode Match Manus Mander Mode Mode Match Mach Manus Mander Mode Mode Match Mach Mach Manus Manus Manus Manus Manus Mark Mode Match Mach Mach Manus Manus Manus Manus Manus Mode Match Mach Manus Manus Manus Manus Mode Match Mach Mach Manus Manus Manus Mode Match Mach Mach Manus Manus Mode Match Mach Manus Manus Mode Mach Mach Manus Manus Mode Match Mach Manus Manus Mode Match Mach Manus Manus Mode Match Mach Manus Mode Match Mach Manus Mode Match Mach Manus Mode Match Mach Mach Manus Mode Match Mach Mach Manus Mode Match Mach Mach Mach Mach Mach Mach Mach Ma												7.339
Mathematical	08 MAR 2023 - 08 MAR 2023	KOSSAN		2,750		48.971						7.282
max max </td <td>08 MAR 2023 - 08 MAR 2023</td> <td>KOSSAN</td> <td>TAN SRI DATO' LIM KUANG SIA [DIR/CEO]</td> <td>2,750</td> <td>1,257,420</td> <td>49.279</td> <td></td> <td></td> <td></td> <td></td> <td></td> <td>14.377</td>	08 MAR 2023 - 08 MAR 2023	KOSSAN	TAN SRI DATO' LIM KUANG SIA [DIR/CEO]	2,750	1,257,420	49.279						14.377
Image: Section of the sectin of the section of the section of th	08 MAR 2023 - 08 MAR 2023											14.385
ymax ymax <th< td=""><td>07 MAR 2023 - 07 MAR 2023</td><td>KUSSAN</td><td></td><td>991</td><td>135,016</td><td>5.291</td><td></td><td></td><td></td><td></td><td></td><td>14.403</td></th<>	07 MAR 2023 - 07 MAR 2023	KUSSAN		991	135,016	5.291						14.403
Number Number<	07 MAR 2023 - 07 MAR 2023	KOSSAN		991	132,611	5.197						53.289
Name Depter Asset MarkAnderser Fried (Self) CAM Data Data Depter Asset MarkAnderser Fried (Self) Com Data State Add 200	07 MAR 2023 - 07 MAR 2023											53.217
9 0 448 2023 0 55M 4880 M 44 2013 4880 M 44 2013 <td>06 MAR 2023 - 06 MAR 2023</td> <td>KOSSAN</td> <td></td> <td>2,242</td> <td>134,025</td> <td>5.253</td> <td></td> <td></td> <td></td> <td></td> <td></td> <td>47.78 47.708</td>	06 MAR 2023 - 06 MAR 2023	KOSSAN		2,242	134,025	5.253						47.78 47.708
is 4 MA 2023 0.55M M	06 MAR 2023 - 06 MAR 2023	KOSSAN		2,242	131,620	5.158						46.37
Mark Control Dist Mark Contro Dist Mark Control <th< td=""><td>06 MAR 2023 - 06 MAR 2023</td><td>KOSSAN</td><td>ABRDN PLC [SSH]</td><td>2,242</td><td>134,025</td><td>5.253</td><td></td><td>PICORP</td><td>ZAIYADAL SDN BHD (FORMERLY KNOWN AS ZAIYADAL</td><td></td><td></td><td>46.37</td></th<>	06 MAR 2023 - 06 MAR 2023	KOSSAN	ABRDN PLC [SSH]	2,242	134,025	5.253		PICORP	ZAIYADAL SDN BHD (FORMERLY KNOWN AS ZAIYADAL			46.37
33 JAA 2022 01 MAR 2022 KOSAN ABRDN MALYSIA SDN BHD [SBri] 1.47 128 JAR 50.7 Bit OCT 2022-04 OCT 2022 PICORP ZALDA ZALDAN (L) FOUNDATION [SBri] 90.944 <th< td=""><td>03 MAR 2023 - 03 MAR 2023</td><td>KOSSAN</td><td></td><td>1,487</td><td>131,783</td><td>5.165</td><td>06 MAR 2022 - 06 MAD 2022</td><td>PICOPP</td><td></td><td>-6.050</td><td>303.804</td><td>46.37</td></th<>	03 MAR 2023 - 03 MAR 2023	KOSSAN		1,487	131,783	5.165	06 MAR 2022 - 06 MAD 2022	PICOPP		-6.050	303.804	46.37
Bit MAR 2022 KOSSAN ABBIDN PLC (SSH] 1.487 13.783 5.165 04 CCT 2022 PLORP ZXSB PLDINKS SUM BPD (SSH) 00,944	03 MAR 2023 - 03 MAR 2023	KOSSAN	,	1,487	129,378	5.07						46.37
Image: space of the space o	03 MAR 2023 - 03 MAR 2023											47.293
22 MAR 2023 - 02 MAR 2023 KOSAN ABRON MALAYSIA SON BHD [SSH] 127,892	02 MAR 2023 - 02 MAR 2023	KOSSAN		836	130,297	5.106			MR LEE WENG CHONG [DIR/CEO]		800	0.122
22 MAR 2023 - 02 MAR 2023 KOSAN ABRON PLC [SSH] Bab 13.027 5.106 06 MAR 2023 - 00 MAR 2023 PPB EMPLOYEES PROVIDENT FUND BOARD [SSH] 36 14.262 1 10 MAR 2023 - 00 MAR 2023 LBS BIN A GROUP BERHAD (SSH] 30 22.687 1.4572 0 MAR 2023 - 00 MAR 2023 PPB EMPLOYEES PROVIDENT FUND BOARD [SSH] 31 1.4527 0 MAR 2023 - 00 MAR 2023 PPB EMPLOYEES PROVIDENT FUND BOARD [SSH] 31 1.4528 1 1.4567 0 MAR 2023 - 00 MAR 2023 PPB EMPLOYEES PROVIDENT FUND BOARD [SSH] 31 1.4528 1 1.4567 0 MAR 2023 - 00 MAR 2023 PPB EMPLOYEES PROVIDENT FUND BOARD [SSH] 32.659 1 1.4567 0 MAR 2023 - 00 MAR 2023 PPIACK MR LIM BOON HUA [DIR/CEO] 8.328 32.659 1 32.659 1 32.669 1 3.431 1 3.431 1 3.431 1 3.4433 1 3.4433 1 3.4433 1 3.4433 1 3.4433 1 3.4433 1 <td< td=""><td>02 MAR 2023 - 02 MAR 2023</td><td>KOSSAN</td><td>,</td><td>127.892</td><td>127.892</td><td>5.012</td><td></td><td></td><td></td><td></td><td></td><td>10.319</td></td<>	02 MAR 2023 - 02 MAR 2023	KOSSAN	,	127.892	127.892	5.012						10.319
Diama 2023 - 10 MAR 2023 LBS LBS BINA GROUP BERHAD [SSH] 30 2,2,67 1,457 30 data 2023 - 07 MAR 2023 PPB EMPLOYEES PROVIDENT FUND BOARD [SSH] 38 142,57 142,57 17 MAR 2023 - 07 MAR 2023 LBS 'LSS BINA GROUP BERHAD -												10.284
17 MAR 202 - 07 MAR 202 16s 1ss Na AGROUP BERHAD 1c4									· · ·			10.281
(sh) 2,357 1.427 (c) (c	07 MAR 2023 - 07 MAR 2023									-		10.254
Name Name <th< td=""><td>[SSH]"</td><td></td><td></td><td></td><td></td><td></td><td></td><td></td><td></td><td></td><td></td><td>52.792</td></th<>	[SSH]"											52.792
MAR 2023 MAGN MR TAN POAY SENG [DIR/CE0] B3 112.98 26.07 MAR 2023 MAYBANK MANANHARAYA TRUSTEES BERHAD - AMANAH SAHAM -1.800 3.817.300 3.668 07 MAR 2023 PPLACK MAIL MBOON HUA [SSH] 215 344.331 5 MAR 2023 - 05 MAR 2023 MAYBANK AMANAHRAYA TRUSTEES BERHAD - AMANAH SAHAM -1.500 3.6168 07 MAR 2023 - 07 MAR 2023 PPLACK MR LIM BOON HUA [SSH] 215 344.331 5 06 MAR 2023 MAYBANK AMANAHRAYA TRUSTEES BERHAD - AMANAH SAHAM -1.500 3.6168 07 MAR 2023 - 07 MAR 2023 PPLACK MR LIM BOON HUA [SSH] 215 344.331 5 06 MAR 2023 - 06 MAR 2023 MAYBANK AMANAHRAYA TRUSTEES BERHAD - AMANAH SAHAM -1.500 3.817.00 3.668 07 MAR 2023 - 06 MAR 2023 PPLACK MR LIM BOON HUA [JR/CE0] 285 344.116 5 06 MAR 2023 - 06 MAR 2023 MAYBANK KMANAHRAYA TRUSTEES BERHAD - AMANAH SAHAM -94.900 3.800.00 1.672.70 3.877 5.017 06 MAR 2023 - 06 MAR 2023 PPLACK MR LIM BOON HUA [JR/CE0] 600 <td< td=""><td></td><td></td><td></td><td></td><td></td><td></td><td>09 MAR 2023 - 09 MAR 2023</td><td>PPJACK</td><td></td><td>8,328</td><td>352,659</td><td>52.793</td></td<>							09 MAR 2023 - 09 MAR 2023	PPJACK		8,328	352,659	52.793
bit AR 2023 MAYBANK AMANAHARAYA TRUSTEES BERHAD - AMANAH SAHAM 1.800 3.817.30 3.668 07 MAR 2023 - 07 MAR 2023 PPJACK MAUBANE KK 01 LAN [SSH] 215 344.31 2 77 MAR 2023 - 07 MAR 2023 MAYBANK AMANAHARAYA TRUSTEES BERHAD - AMANAH SAHAM -1,500 3.817.30 3.668 07 MAR 2023 - 07 MAR 2023 PPJACK MLIM BOON HUA [SSH] 215 344.31 2 76 MAR 2023 - 06 MAR 2023 MAYBANK AMANAHARAYA TRUSTEES BERHAD - AMANAH SAHAM -1,500 3.819,00 1.668 07 MAR 2023 - 07 MAR 2023 PPJACK MLIM BOON HUA [SSH] 25 344.310 2 76 MAR 2023 - 06 MAR 2023 MAYBANK AMANAHARAYA TRUSTEES BERHAD - AMANAH SAHAM -1,500 3.820,600 3.1697 06 MAR 2023 - 06 MAR 2023 PPJACK MR LIM BOON HUA [SSH] 25 344.310 2 76 MAR 2023 - 06 MAR 2023 MAYBANK KIMPULAN WANP FERSARAN (DIFERBADANKAN) (YKWP) 3.820,600 3.1697 06 MAR 2023 - 06 MAR 2023 PPJACK MR LIM BOON HUA [DIR/CEO] 0.00 3.4380 2 70 MAR 2023 - 02 MAR 2023 MAYBANK AMANAHARAYA TRUSTEES BERHAD - AMAN												52.793
$ \begin{array}{ c c c c c c c c c c c c c c c c c c c$	03 MAR 2023 - 03 MAR 2023 08 MAR 2023 - 08 MAR 2023		AMANAHRAYA TRUSTEES BERHAD - AMANAH SAHAM									51.546
0^{-1} MR 2023 0 MR 2023 Markan mathematical matrix instruction of a matrix instruc			BUMIPUTERA [SSH]									51.546
be deal 2000 1,672,720 13.877 06 MAR 2023 06 MAR 2023 MAYBANK MANALE MOON HUA [DIR/CEO] 260 44116 2 0.6 MAR 2023 0.6 MAR 2023 MAYBANK AMANAHRAYA TRUSTEES BERHAD - AMANAH SAHAM 94,900 3.820600 31.695 06 MAR 2023 0.6 MAR 2023 PPJACK MR LIM BOON HUA [DIR/CEO] 285 34116 5 0.6 MAR 2023 - 06 MAR 2023 MAYBANK AMANAHRAYA TRUSTEES BERHAD - AMANAH SAHAM 23.41 604,75 5.017 06 MAR 2023 - 06 MAR 2023 PPJACK MR LIM BOON HUA [DIR/CEO] 600 3438.00 5 0.3 MAR 2023 - 02 MAR 2023 MAYBANK AMANAHRAYA TRUSTEES BERHAD - AMANAH SAHAM 1,183 3915.500 32.483 03 MAR 2023 - 03 MAR 2023 PPJACK MR LIM BOON HUA [DIR/CEO] 600 3438.00 5 0.2 MAR 2023 - 02 MAR 2023 MAYBANK AMANAHRAYA TRUSTEES BERHAD - AMANAH SAHAM -1,183 3915.500 32.483 03 MAR 2023 - 03 MAR 2023 PPJACK MR LIM BOON HUA [DIR/CEO] 600 3438.00 5 0.2 MAR 2023 - 02 MAR 2023 MBKR EMPLOYEERA [SH] -300 36.391 9.31	07 MAR 2023 - 07 MAR 2023	MAYBANK		-1,500	3,819,100	31.683						51.546 51.513
De data 2023 · 0.6 MAR 2023 MAYBANK BUMIPUTERA (SSH) AMANAHRAYA TRUSTEES BERHAD · AMANAH SAHAM BUMIPUTERA (SSH) · 0.4 9.00 3.80.600 31.695 O 6 MAR 2023 · 0.6 MAR 2023 PPJACK MR LIM BOON HUA (SSH) 0.86 3.411.6 0.34.116 0.34.83.01 0.34.116	06 MAR 2023 - 06 MAR 2023	MAYBANK		30,000	1,672,720	13.877						51.513
$ \begin{array}{ c c c c c c c c c c c c c c c c c c c$		MAYBANK	AMANAHRAYA TRUSTEES BERHAD - AMANAH SAHAM									51.514
Image: ship Image: shi	06 MAR 2022 OC MAR 2022	MAYDANIC		22.241	604775	5.017						51.47
No. Build	00 WAR 2023 - 00 WAR 2023	MATDANK		23,241	004,775	0.017			· · · ·			51.47
Add Name	03 MAR 2023 - 03 MAR 2023	MAYBANK		-1,183	3,915,500	32.483						51.47
BUMIPUTERA [SSH] Solo		MAYBANK		-2.563	3,916,684	32,492						12.036
12 MAR 2023 - 02 MAR 2023 MBMR EMPLOYEES PROVIDENT FUND BOARD [SSH] -300 36,391 9,31 17 MAR 2023 - 07 MAR 2023 MERCURY ALUNAN ASTAKA SDN BHD [SSH] 1,000 3918 6.094 07 MAR 2023 - 07 MAR 2023 PWROOT KUMPULAN WANG PERSARAAN (DIPERBADANKAN) [SSH] 15 28,325 6 16 MAR 2023 - 02 MAR 2023 MFCB DATO' KOH HONG SUN [DIR/CEO] 5 973 0.103 08 MAR 2023 - 08 MAR 2023 RCECAP AMCORP GROUP BERHAD [SSH] 14 394,291 5 11 MAR 2023 - 02 MAR 2023 MFCB DATO' KOH HONG SUN [DIR/CEO] 25 968 0.102 08 MAR 2023 - 08 MAR 2023 RCECAP CEMPAKA EMPAYAR SDN BHD [SSH] 14 394,291 5 08 MAR 2023 - 02 MAR 2023 NEGB DATO' KOH HONG SUN [DIR/CEO] 25 968 0.102 08 MAR 2023 - 08 MAR 2023 RCECAP CEMPAKA EMPAYAR SDN BHD [SSH] 14 394,291 14 08 MAR 2023 - 02 MAR 2023 NEGE OFFCAP CEMPAKA EMPAYAR SDN BHD [SSH] 14 394,291 14 394,291 14 394,291 14 394,291	02 MAR 2023 - 02 MAR 2022	ALC: NO PAINT			0,010,004	52.472						12.036 6.661
07/MAR 2023 07/MAR 2023 MERCURY ALUNAN ASTAKA SDN BHD [SSH] 1,000 3,918 6.094 08/MAR 2023-08 MAR 2023 RCECAP AMCORP GROUP BERHAD [SSH] 14 394,291 5 10/MAR 2023-02 MAR 2023 MFCB DATO' KOH HONG SUN [DIR/CEO] 5 973 0.103 08/MAR 2023-08 MAR 2023 RCECAP AMCORP GROUP BERHAD [SSH] 14 394,291 5 11/MAR 2023-02 MAR 2023 MFCB DATO' KOH HONG SUN [DIR/CEO] 25 968 0.102 08/MAR 2023-08 MAR 2023 RCECAP CEMPAKA EMPAYAR SDN BHD [SSH] 14 394,291 5 0.8 MAR 2023-08 MAR 2023 RCECAP CEMPAKA EMPAYAR SDN BHD [SSH] 14 394,291 5	02 MAR 2023 - 02 MAR 2023					0.21	0.9 MAR 2023 - 0.9 MAR 2023	1 111001	NOW OLAN MANO FENDANAN (DIFERDADAWKAN) [SSH]	00	20,201	0.001
16 MAR 2023 - 00 MAR 2023 MFCB DATO' KOH HONG SUN [DIR/CEO] 5 973 0.103 11 MAR 2023 - 02 MAR 2023 MFCB DATO' KOH HONG SUN [DIR/CEO] 25 968 0.102 08 MAR 2023 - 08 MAR 2023 RCECAP CEMPAKA EMPAYAR SDN BHD [SSH] 14 394,291 5 10 MAR 2023 - 02 MAR 2023 MFCB DATO' KOH HONG SUN [DIR/CEO] 25 968 0.102 08 MAR 2023 - 08 MAR 2023 RCECAP CEMPAKA EMPAYAR SDN BHD [SSH] 14 394,291 5 10 MAR 2023 - 02 MAR 2023 DE MAR 2023 - 08 MAR 2023 DE MAR 2023 - 08 MAR 2023 DE CAP CLEAR GOAL SDN BHD [SSH] 14 394,291 5	02 MAR 2023 - 02 MAR 2023						07 MAR 2023 - 07 MAR 2023	PWROOT	KUMPULAN WANG PERSARAAN (DIPERBADANKAN) [SSH]	-15	28.325	6,679
08 MAR 2023 - 08 MAR 2023 - 08 MAR 2023 - 02 CLEAR COAL SON RHD [SSH] 14 304 201	02 MAR 2023 - 02 MAR 2023 07 MAR 2023 - 07 MAR 2023	MERCURY	ALUNAN ASTAKA SDN BHD [SSH]	1,000	3,918	6.094						6.679 53.802
12 MAR 2023 - 02 MAR 2023 - 02 MAR 2023 MICROLN RHB TRUSTEES BERHAD [SSH] -9,170 74,558 6.952 00 MAR 2023 - 00 MAR	02 MAR 2023 - 02 MAR 2023 07 MAR 2023 - 07 MAR 2023 06 MAR 2023 - 06 MAR 2023	MERCURY MFCB	ALUNAN ASTAKA SDN BHD [SSH] DATO' KOH HONG SUN [DIR/CEO]	1,000 5	3,918 973	6.094 0.103	08 MAR 2023 - 08 MAR 2023	RCECAP	AMCORP GROUP BERHAD [SSH]	14	394,291	

Disclaimer: The Information in Insider Activity is extracted from <u>www.shareinvestor.com/fundamental/insider_trades</u>. The information on this page is provided as a service to readers. It does not constitute financial advice and/or any investment recommendations. We assume no liability for damages resulting from or arising out of the use of such information. Whilst every effort is made to ensure accuracy, the information presented is not the official record of shareholder filings. Readers are advised to read the original filings on the Bursa Malaysia website at www.bursamalaysia.com

INSIDER ACTIVITY

Invest |30

Notice Period is 5 March	n – 11 March	2023				
			Bought	No. of S	hares	
Effective Change Date	Stock Name	Buyer/ Seller Name [Classification]	/ (Sold) ['000]	After Trade ['000]		
			Total	Total	% Held	
08 MAR 2023 - 08 MAR 2023	RCECAP	TAN SRI AZMAN HASHIM [SSH]	14	429,687	58.633	
06 MAR 2023 - 06 MAR 2023 06 MAR 2023 - 06 MAR 2023	RCECAP RCECAP	AMCORP GROUP BERHAD [SSH] CEMPAKA EMPAYAR SDN BHD [SSH]	22 22	394,277 394,277	53.8 53.8	
06 MAR 2023 - 06 MAR 2023	RCECAP	CLEAR GOAL SDN BHD [SSH]	22	394,277	53.8	
06 MAR 2023 - 06 MAR 2023	RCECAP	TAN SRI AZMAN HASHIM [SSH]	22	429,673	58.631	
02 MAR 2023 - 02 MAR 2023	RCECAP	AMCORP GROUP BERHAD [SSH]	45	394,255	53.797	
02 MAR 2023 - 02 MAR 2023	RCECAP	CEMPAKA EMPAYAR SDN BHD [SSH]	45	394,255	53.797	
02 MAR 2023 - 02 MAR 2023	RCECAP	CLEAR GOAL SDN BHD [SSH]	45	394,255	53.797	
02 MAR 2023 - 02 MAR 2023 08 MAR 2023 - 09 MAR 2023	RCECAP	TAN SRI AZMAN HASHIM [SSH] MISS WEI HWEI HONG [DIR/CEO]	45 100	429651 13851	58.628 7.125	
08 MAR 2023 - 09 MAR 2023	RESINTC	MISS WEI HWEI HONG [SSH]	100	13851	7.125	
08 MAR 2023 - 09 MAR 2023	RESINTC	MR TEH LENG KANG [DIR/CEO]	100	13851	7.125	
08 MAR 2023 - 09 MAR 2023	RESINTC	MR TEH LENG KANG [SSH]	100	13851	7.125	
03 MAR 2023 - 03 MAR 2023	RGTBHD	DR OOI HUN PIN [DIR/CEO]	300	800	0.078	
02 MAR 2023 - 03 MAR 2023	RGTBHD	MR SEE SENG HONG [SSH]	1,899	59454	5.784	
02 MAR 2023 - 03 MAR 2023 20 FEB 2023 - 03 MAR 2023	RGTBHD RGTBHD	MR SEE TECK WAH [SSH] MR SEE HAN LIONG [SSH]	3,494 5,465	120945 120945	11.765 11.765	
06 MAR 2023 - 06 MAR 2023	RHBBANK	EMPLOYEES PROVIDENT FUND BOARD [SSH]	-655	1722582	40.556	
03 MAR 2023 - 03 MAR 2023	RHBBANK	EMPLOYEES PROVIDENT FUND BOARD [SSH]	155	1723237	40.572	
02 MAR 2023 - 02 MAR 2023	RHBBANK	EMPLOYEES PROVIDENT FUND BOARD [SSH]	-674	1723082	40.568	
01 MAR 2023 - 01 MAR 2023	RHBBANK	EMPLOYEES PROVIDENT FUND BOARD [SSH]	1,218	1723756	40.584	
07 MAR 2023 - 08 MAR 2023	SERNKOU	MR LOO ENG HUA [DIR/CEO]	-30	850	0.082	
02 MAR 2023 - 03 MAR 2023 07 MAR 2023 - 07 MAR 2023	SERNKOU	MR LOO ENG HUA [DIR/CEO]	-20 260	880	0.085	
07 MAR 2023 - 07 MAR 2023 06 MAR 2023 - 06 MAR 2023	SIME	KUMPULAN WANG PERSARAAN (DIPERBADANKAN) [SSH] AMANAHRAYA TRUSTEES BERHAD - AMANAH SAHAM	-432	534707 2640444	7.845 38.741	
2010 2020 00 MAR 2020		BUMIPUTERA [SSH]				
03 MAR 2023 - 03 MAR 2023	SIME	EMPLOYEES PROVIDENT FUND BOARD [SSH]	3,080	857104	12.576	
02 MAR 2023 - 02 MAR 2023	SIME	EMPLOYEES PROVIDENT FUND BOARD [SSH]	1,920	854025	12.531	
03 MAR 2023 - 03 MAR 2023 02 MAR 2023 - 02 MAR 2023	SIME	KUMPULAN WANG PERSARAAN (DIPERBADANKAN) [SSH] KUMPULAN WANG PERSARAAN (DIPERBADANKAN) [SSH]	26 17	534447 534422	7.841 7.841	
02 MAR 2023 - 02 MAR 2023 28 FEB 2023 - 01 MAR 2023	SIME	KUMPULAN WANG PERSARAAN (DIPERBADANKAN) [SSH] EMPLOYEES PROVIDENT FUND BOARD [SSH]	4,852	534422 852105	7.841	
03 MAR 2023 - 03 MAR 2023	SIMEPLT	EMPLOYEES PROVIDENT FUND BOARD [SSH]	180	989857	14.313	
02 MAR 2023 - 02 MAR 2023	SIMEPLT	EMPLOYEES PROVIDENT FUND BOARD [SSH]	507	989677	14.311	
01 MAR 2023 - 01 MAR 2023	SIMEPLT	EMPLOYEES PROVIDENT FUND BOARD [SSH]	315	989170	14.303	
02 MAR 2023 - 02 MAR 2023	SIMEPROP	EMPLOYEES PROVIDENT FUND BOARD [SSH]	-1,480	616267	9.062	
01 MAR 2023 - 01 MAR 2023	SIMEPROP	EMPLOYEES PROVIDENT FUND BOARD [SSH]	-1,627	617747	9.083	
09 MAR 2023 - 09 MAR 2023	SKPRES	KUMPULAN WANG PERSARAAN (DIPERBADANKAN) [SSH]	2	130058	8.324	
06 MAR 2023 - 06 MAR 2023 03 MAR 2023 - 03 MAR 2023	SKPRES SKPRES	EMPLOYEES PROVIDENT FUND BOARD [SSH] EMPLOYEES PROVIDENT FUND BOARD [SSH]	41 684	102278 102237	6.546 6.544	
02 MAR 2023 - 02 MAR 2023	SKPRES	EMPLOYEES PROVIDENT FUND BOARD [SSH]	-29	102237	6.5	
01 MAR 2023 - 01 MAR 2023	SKPRES	EMPLOYEES PROVIDENT FUND BOARD [SSH]	-279	101583	6.502	
03 MAR 2023 - 03 MAR 2023	SLVEST	MR LIM CHIN SIU [DIR/CEO]	1,000	203317	30.457	
03 MAR 2023 - 03 MAR 2023	SLVEST	MR LIM CHIN SIU [SSH]	1,000	203317	30.457	
03 MAR 2023 - 03 MAR 2023	SLVEST	MR TAN CHYI BOON [DIR/CEO]	1,000	200502	30.037	
03 MAR 2023 - 03 MAR 2023	SLVEST	MR TAN CHYI BOON [SSH]	1,000	200502	30.037	
08 MAR 2023 - 09 MAR 2023	SPRITZER	DATO' LIM A HENG @ LIM KOK CHEONG DPMP JSM JP [SSH]	21	107345	50.432	
08 MAR 2023 - 09 MAR 2023 07 MAR 2023 - 09 MAR 2023	SPRITZER SPRITZER	DATO' LIM A HENG @ LIM KOK CHEONG [DIR/CEO] DATIN CHUA SHOK TIM @ CHUA SIOK HOON [SSH]	21 31	107345 107345	50.432 50.432	
07 MAR 2023 - 07 MAR 2023	SPRITZER	DATO' LIM A HENG @ LIM KOK CHEONG DPMP JSM JP [SSH]	11	107325	50.422	
07 MAR 2023 - 07 MAR 2023	SPRITZER	DATO' LIM A HENG @ LIM KOK CHEONG [DIR/CEO]	11	107325	50.422	
07 MAR 2023 - 07 MAR 2023	SPRITZER	LANGIT MAKMUR SDN. BHD. [SSH]	11	66966	31.461	
07 MAR 2023 - 07 MAR 2023	SPRITZER	UNIKAMPAR CREDIT AND LEASING SDN. BHD. [SSH]	11	89777	42.178	
07 MAR 2023 - 07 MAR 2023	SPRITZER	UNIYELEE SDN. BHD. [SSH]	11	89777	42.178	
07 MAR 2023 - 07 MAR 2023	SPRITZER	YEE LEE CORPORATION BHD. [SSH]	11	66966	31.461	
07 MAR 2023 - 07 MAR 2023 07 MAR 2023 - 07 MAR 2023	SPRITZER SPRITZER	YEE LEE ORGANIZATION BHD. [SSH] YELETA HOLDINGS SDN. BHD. [SSH]	11 11	89777 89777	42.178 42.178	
07 MAR 2023 - 07 MAR 2023	SPRITZER	YOUNG WEI HOLDINGS SDN. BHD. [SSH]	11	89777	42.178	
03 MAR 2023 - 06 MAR 2023	SPRITZER	DATIN CHUA SHOK TIM @ CHUA SIOK HOON [SSH]	42	107314	50.417	
03 MAR 2023 - 06 MAR 2023	SPRITZER	DATO' LIM A HENG @ LIM KOK CHEONG DPMP JSM JP [SSH]	42	107314	50.417	
03 MAR 2023 - 06 MAR 2023	SPRITZER	DATO' LIM A HENG @ LIM KOK CHEONG [DIR/CEO]	42	107314	50.417	
03 MAR 2023 - 06 MAR 2023	SPRITZER	LANGIT MAKMUR SDN. BHD. [SSH]	42	66955	31.456	
03 MAR 2023 - 06 MAR 2023 03 MAR 2023 - 06 MAR 2023	SPRITZER SPRITZER	UNIKAMPAR CREDIT AND LEASING SDN. BHD. [SSH] UNIYELEE SDN. BHD. [SSH]	42 42	89766 89766	42.173 42.173	
03 MAR 2023 - 06 MAR 2023	SPRITZER	YEE LEE CORPORATION BHD. [SSH]	42	66955	31.456	
03 MAR 2023 - 06 MAR 2023	SPRITZER	YEE LEE ORGANIZATION BHD. [SSH]	42	89766	42.173	
03 MAR 2023 - 06 MAR 2023	SPRITZER	YELETA HOLDINGS SDN. BHD. [SSH]	42	89766	42.173	
03 MAR 2023 - 06 MAR 2023	SPRITZER	YOUNG WEI HOLDINGS SDN. BHD. [SSH]	42	89766	42.173	
03 MAR 2023 - 03 MAR 2023	SPSETIA	EMPLOYEES PROVIDENT FUND BOARD [SSH]	-1,000	230850	5.664	
02 MAR 2023 - 02 MAR 2023	SPSETIA	EMPLOYEES PROVIDENT FUND BOARD [SSH]	-359	231850	5.689	
01 MAR 2023 - 01 MAR 2023 06 MAR 2023 - 07 MAR 2023	SPSETIA STAR	EMPLOYEES PROVIDENT FUND BOARD [SSH] MALAYSIAN CHINESE ASSOCIATION [SSH]	-1,040 446	232209 325904	5.698 44.967	
06 MAR 2023 - 07 MAR 2023	STAR	AMANAHRAYA TRUSTEES BERHAD - AMANAH SAHAM	-1,000	44000	6.071	
		BUMIPUTERA [SSH]				
02 MAR 2023 - 03 MAR 2023	STAR	MALAYSIAN CHINESE ASSOCIATION [SSH]	819	325459	44.905	
07 MAR 2023 - 07 MAR 2023	SUNCON SUNCON	EMPLOYEES PROVIDENT FUND BOARD [SSH]	133 12	123557 123424	9.583 9.573	
06 MAR 2023 - 06 MAR 2023 01 MAR 2023 - 01 MAR 2023	SUNCON	EMPLOYEES PROVIDENT FUND BOARD [SSH] EMPLOYEES PROVIDENT FUND BOARD [SSH]	30	123424	9.573	
07 MAR 2023 - 07 MAR 2023	SUNWAY	EMPLOYEES PROVIDENT FUND BOARD [SSH]	-481	413696	8.46	
01 MAR 2023 - 01 MAR 2023	SUNWAY	EMPLOYEES PROVIDENT FUND BOARD [SSH]	789	414177	8.47	
03 MAR 2023 - 03 MAR 2023	SYMLIFE	TAN SRI DATO' SERI TAN KING TAI @ TAN KHOON HAI [DIR/	-3,000	2137	0.298	
08 MAR 2023 - 08 MAR 2023	T7GLOB-	CEO] TAN SAM ENG [DIR/CEO]	3,020	3130	2.115	
	AL-WC		5,520	0.00	2.110	
06 MAR 2023 - 06 MAR 2023	TAANN	TING LINA @ DING LINA [DIR/CEO]	20	645	0.146	
		DATO' SRI ANDREW LIM ENG GUAN [DIR/CEO]	322	208172	54.864	
02 MAR 2023 - 02 MAR 2023	TAFI	· · ·	202			
02 MAR 2023 - 02 MAR 2023 02 MAR 2023 - 02 MAR 2023	TAFI	DATO' SRI ANDREW LIM ENG GUAN [SSH]	322 200	208172	54.864 54.505	
02 MAR 2023 - 02 MAR 2023 02 MAR 2023 - 02 MAR 2023 02 MAR 2023 - 02 MAR 2023		· · ·	322 200 200	206807 206807	54.864 54.505 54.505	
02 MAR 2023 - 02 MAR 2023 02 MAR 2023 - 02 MAR 2023 02 MAR 2023 - 02 MAR 2023 02 MAR 2023 - 02 MAR 2023	TAFI TAFI	DATO' SRI ANDREW LIM ENG GUAN [SSH] DATO' SRI WONG SZE CHIEN [DIR/CEO]	200	206807	54.505	
02 MAR 2023 - 02 MAR 2023 02 MAR 2023 - 02 MAR 2023 02 MAR 2023 - 02 MAR 2023 02 MAR 2023 - 02 MAR 2023 08 MAR 2023 - 08 MAR 2023	TAFI TAFI TAFI	DATO' SRI ANDREW LIM ENG GUAN [SSH] DATO' SRI WONG SZE CHIEN [DIR/CEO] DATO' SRI WONG SZE CHIEN [SSH]	200 200	206807 206807	54.505 54.505	
02 MAR 2023 - 02 MAR 2023 02 MAR 2023 - 02 MAR 2023 02 MAR 2023 - 02 MAR 2023 02 MAR 2023 - 02 MAR 2023 08 MAR 2023 - 08 MAR 2023 08 MAR 2023 - 08 MAR 2023	TAFI TAFI TAFI TASHIN TASHIN TAWIN	DATO' SRI ANDREW LIM ENG GUAN [SSH] DATO' SRI WONG SZE CHIEN [DIR/CEO] DATO' SRI WONG SZE CHIEN [SSH] MR LIM CHOON TEIK [DIR/CEO]	200 200 500	206807 206807 113616	54.505 54.505 32.556	
02 MAR 2023 - 02 MAR 2023 02 MAR 2023 - 02 MAR 2023 02 MAR 2023 - 02 MAR 2023 02 MAR 2023 - 02 MAR 2023 08 MAR 2023 - 08 MAR 2023 08 MAR 2023 - 08 MAR 2023 08 MAR 2023 - 08 MAR 2023 09 MAR 2023 - 09 MAR 2023	TAFI TAFI TAFI TASHIN TASHIN TAWIN TCHONG	DATO' SRI ANDREW LIM ENG GUAN [SSH] DATO' SRI WONG SZE CHIEN [DIR/CEO] DATO' SRI WONG SZE CHIEN [SSH] MR LIM CHOON TEIK [DIR/CEO] MR LIM CHOON TEIK [SSH] MR TAN POO CHUAN [DIR/CEO] DATO' (DR) KHOR SWEE WAH @ KOH BEE LENG [DIR/CEO]	200 200 500 500 4,400 10	206807 206807 113616 113616 143061 322960	54.505 54.505 32.556 32.556 4.178 49.528	
02 MAR 2023 - 02 MAR 2023 02 MAR 2023 - 02 MAR 2023 02 MAR 2023 - 02 MAR 2023 02 MAR 2023 - 02 MAR 2023 08 MAR 2023 - 08 MAR 2023 08 MAR 2023 - 08 MAR 2023 09 MAR 2023 - 09 MAR 2023 09 MAR 2023 - 09 MAR 2023	TAFI TAFI TAFI TASHIN TASHIN TASHIN TAWIN TCHONG TCHONG	DATO' SRI ANDREW LIM ENG GUAN [SSH] DATO' SRI WONG SZE CHIEN [DIR/CEO] DATO' SRI WONG SZE CHIEN [SSH] MR LIM CHOON TEIK [DIR/CEO] MR LIM CHOON TEIK [SSH] MR TAN POO CHUAN [DIR/CEO] DATO' (DR) KHOR SWEE WAH @ KOH BEE LENG [DIR/CEO] DATO' TAN HENG CHEW [DIR/CEO]	200 200 500 4,400 10 10	206807 206807 113616 113616 143061 322960 322960	54.505 54.505 32.556 32.556 4.178 49.528 49.527	
02 MAR 2023 - 02 MAR 2023 02 MAR 2023 - 02 MAR 2023 02 MAR 2023 - 02 MAR 2023 03 MAR 2023 - 02 MAR 2023 08 MAR 2023 - 08 MAR 2023 08 MAR 2023 - 08 MAR 2023 09 MAR 2023 - 09 MAR 2023	TAFI TAFI TAFI TASHIN TASHIN TAWIN TCHONG TCHONG TCHONG	DATO' SRI ANDREW LIM ENG GUAN [SSH] DATO' SRI WONG SZE CHIEN [DIR/CEO] DATO' SRI WONG SZE CHIEN [SSH] MR LIM CHOON TEIK [DIR/CEO] MR LIM CHOON TEIK [SSH] MR TAN POO CHUAN [DIR/CEO] DATO' (DR) KHOR SWEE WAH @ KOH BEE LENG [DIR/CEO] DATO' TAN HENG CHEW [DIR/CEO] DATO' TAN HENG CHEW [SSH]	200 200 500 500 4,400 10 10 10	206807 206807 113616 113616 143061 322960 322960 307378	54.505 54.505 32.556 32.556 4.178 49.528 49.527 47.138	
02 MAR 2023 - 02 MAR 2023 02 MAR 2023 - 02 MAR 2023 02 MAR 2023 - 02 MAR 2023 03 MAR 2023 - 02 MAR 2023 08 MAR 2023 - 08 MAR 2023 08 MAR 2023 - 08 MAR 2023 09 MAR 2023 - 09 MAR 2023 09 MAR 2023 - 02 MAR 2023	TAFI TAFI TAFI TASHIN TASHIN TAWIN TCHONG TCHONG TCHONG	DATO' SRI ANDREW LIM ENG GUAN [SSH] DATO' SRI WONG SZE CHIEN [DIR/CEO] DATO' SRI WONG SZE CHIEN [SSH] MR LIM CHOON TEIK [DIR/CEO] MR LIM CHOON TEIK [SSH] MR TAN POO CHUAN [DIR/CEO] DATO' (DR) KHOR SWEE WAH @ KOH BEE LENG [DIR/CEO] DATO' TAN HENG CHEW [DIR/CEO] DATO' TAN HENG CHEW [SSH] DATO' (DR) KHOR SWEE WAH @ KOH BEE LENG [DIR/CEO]	200 200 500 4,400 10 10 10 10 1	206807 206807 113616 113616 143061 322960 322960 307378 322950	54.505 54.505 32.556 32.556 4.178 49.528 49.527 47.138 49.524	
02 MAR 2023 - 02 MAR 2023 02 MAR 2023 - 02 MAR 2023 02 MAR 2023 - 02 MAR 2023 03 MAR 2023 - 02 MAR 2023 08 MAR 2023 - 08 MAR 2023 08 MAR 2023 - 08 MAR 2023 09 MAR 2023 - 09 MAR 2023 09 MAR 2023 - 09 MAR 2023 09 MAR 2023 - 09 MAR 2023 02 MAR 2023 - 02 MAR	TAFI TAFI TAFI TASHIN TASHIN TASHIN TAWIN TCHONG TCHONG TCHONG TCHONG	DATO' SRI ANDREW LIM ENG GUAN [SSH] DATO' SRI WONG SZE CHIEN [DIR/CEO] DATO' SRI WONG SZE CHIEN [SSH] MR LIM CHOON TEIK [DIR/CEO] MR LIM CHOON TEIK [DIR/CEO] MR TAN POO CHUAN [DIR/CEO] DATO' (DR) KHOR SWEE WAH @ KOH BEE LENG [DIR/CEO] DATO' TAN HENG CHEW [DIR/CEO] DATO' (DR) KHOR SWEE WAH @ KOH BEE LENG [DIR/CEO] DATO' TAN HENG CHEW [SSH]	200 200 500 500 4,400 10 10 10	206807 206807 113616 113616 143061 322960 322960 307378 322950 322950	54.505 54.505 32.556 32.556 4.178 49.528 49.527 47.138 49.524 49.523	
02 MAR 2023 - 02 MAR 2023 02 MAR 2023 - 02 MAR 2023 02 MAR 2023 - 02 MAR 2023 03 MAR 2023 - 02 MAR 2023 08 MAR 2023 - 08 MAR 2023 08 MAR 2023 - 08 MAR 2023 09 MAR 2023 - 09 MAR 2023 09 MAR 2023 - 02 MAR 2023	TAFI TAFI TAFI TASHIN TASHIN TAWIN TCHONG TCHONG TCHONG	DATO' SRI ANDREW LIM ENG GUAN [SSH] DATO' SRI WONG SZE CHIEN [DIR/CEO] DATO' SRI WONG SZE CHIEN [SSH] MR LIM CHOON TEIK [DIR/CEO] MR LIM CHOON TEIK [SSH] MR TAN POO CHUAN [DIR/CEO] DATO' (DR) KHOR SWEE WAH @ KOH BEE LENG [DIR/CEO] DATO' TAN HENG CHEW [DIR/CEO] DATO' TAN HENG CHEW [SSH] DATO' (DR) KHOR SWEE WAH @ KOH BEE LENG [DIR/CEO]	200 200 500 4,400 10 10 10 1 1 1 1	206807 206807 113616 113616 143061 322960 322960 307378 322950	54.505 54.505 32.556 32.556 4.178 49.528 49.527 47.138 49.524	
02 MAR 2023 - 02 MAR 2023 02 MAR 2023 - 02 MAR 2023 02 MAR 2023 - 02 MAR 2023 03 MAR 2023 - 02 MAR 2023 08 MAR 2023 - 08 MAR 2023 08 MAR 2023 - 08 MAR 2023 09 MAR 2023 - 09 MAR 2023 09 MAR 2023 - 09 MAR 2023 00 MAR 2023 - 02 MAR 2023 02 MAR 2023 - 02 MAR	TAFI TAFI TAFI TASHIN TASHIN TAWIN TCHONG TCHONG TCHONG TCHONG TCHONG	DATO' SRI ANDREW LIM ENG GUAN [SSH] DATO' SRI WONG SZE CHIEN [DIR/CEO] DATO' SRI WONG SZE CHIEN [SSH] MR LIM CHOON TEIK [DIR/CEO] MR LIM CHOON TEIK [DIR/CEO] MR TAN POO CHUAN [DIR/CEO] DATO' (DR) KHOR SWEE WAH @ KOH BEE LENG [DIR/CEO] DATO' TAN HENG CHEW [SSH] DATO' (DR) KHOR SWEE WAH @ KOH BEE LENG [DIR/CEO] DATO' TAN HENG CHEW [SSH] DATO' TAN HENG CHEW [SSH]	200 200 500 4,400 10 10 10 1 1 1 1	206807 206807 113616 113616 143061 322960 322960 307378 322950 322950 307368	54.505 54.505 32.556 4.178 49.528 49.527 47.138 49.524 49.523 49.523	
02 MAR 2023 - 02 MAR 2023 02 MAR 2023 - 02 MAR 2023 02 MAR 2023 - 02 MAR 2023 03 MAR 2023 - 02 MAR 2023 04 MAR 2023 - 08 MAR 2023 05 MAR 2023 - 08 MAR 2023 09 MAR 2023 - 09 MAR 2023 09 MAR 2023 - 09 MAR 2023 02 MAR 2023 - 02 MAR 2023 03 MAR 2023 - 03 MAR 2023	TAFI TAFI TAFI TASHIN TASHIN TASHIN TAWIN TCHONG TCHONG TCHONG TCHONG TCHONG TCHONG TCHONG TCHONG	DATO' SRI ANDREW LIM ENG GUAN [SSH] DATO' SRI WONG SZE CHIEN [DIR/CEO] DATO' SRI WONG SZE CHIEN [SSH] MR LIM CHOON TEIK [DIR/CEO] MR LIM CHOON TEIK [SSH] MR TAN POO CHUAN [DIR/CEO] DATO' (DR) KHOR SWEE WAH @ KOH BEE LENG [DIR/CEO] DATO' TAN HENG CHEW [DIR/CEO] DATO' TAN HENG CHEW [SSH] DATO' TAN HENG CHEW [DIR/CEO] DATO' TAN HENG CHEW [SSH] DATO' TAN HENG CHEW [SSH]	200 200 500 4,400 10 10 10 1 1 1 1 1 1 1 1 151	206807 206807 113616 143061 322960 322960 307378 322950 322950 307368 925886	54.505 54.505 32.556 4.178 49.528 49.527 47.138 49.524 49.523 47.135 16.09	
02 MAR 2023 - 02 MAR 2023 02 MAR 2023 - 02 MAR 2023 02 MAR 2023 - 02 MAR 2023 03 MAR 2023 - 02 MAR 2023 04 MAR 2023 - 08 MAR 2023 05 MAR 2023 - 08 MAR 2023 09 MAR 2023 - 09 MAR 2023 09 MAR 2023 - 09 MAR 2023 02 MAR 2023 - 02 MAR 2023 02 MAR 2023 - 02 MAR 2023 02 MAR 2023 - 02 MAR 2023 03 MAR 2023 - 03 MAR 2023 03 MAR 2023 - 07 MAR 2023 07 MAR 2023 - 07 MAR	TAFI TAFI TAFI TASHIN TASHIN TASHIN TAWIN TCHONG TCHONG TCHONG TCHONG TCHONG TCHONG TCHONG TENAGA TENAGA TENAGA	DATO' SRI ANDREW LIM ENG GUAN [SSH] DATO' SRI WONG SZE CHIEN [DIR/CEO] DATO' SRI WONG SZE CHIEN [SSH] MR LIM CHOON TEIK [DIR/CEO] MR LIM CHOON TEIK [SSH] MR TAN POO CHUAN [DIR/CEO] DATO' (DR) KHOR SWEE WAH @ KOH BEE LENG [DIR/CEO] DATO' TAN HENG CHEW [DIR/CEO] DATO' TAN HENG CHEW [SSH] EMPLOYEES PROVIDENT FUND BOARD [SSH] KUMPULAN WANG PERSARAAN (DIPERBADANKAN) [SSH] CAN CYCLE SDN. BHD. [SSH]	200 200 500 4,400 10 10 10 1 1 1 1 1 151 1,000 -5,000	206807 206807 113616 113616 143061 322960 322960 307378 322950 307368 925886 424735 101008 107849	54.505 54.505 32.556 4.178 49.528 49.527 47.138 49.524 49.523 49.524 49.523 49.523 49.523 49.523 39.524 7.38 39.427 42.097	
02 MAR 2023 - 02 MAR 2023 02 MAR 2023 - 02 MAR 2023 02 MAR 2023 - 02 MAR 2023 03 MAR 2023 - 02 MAR 2023 04 MAR 2023 - 08 MAR 2023 05 MAR 2023 - 08 MAR 2023 09 MAR 2023 - 09 MAR 2023 09 MAR 2023 - 09 MAR 2023 09 MAR 2023 - 00 MAR 2023 02 MAR 2023 - 02 MAR 2023 02 MAR 2023 - 02 MAR 2023 03 MAR 2023 - 03 MAR 2023 03 MAR 2023 - 03 MAR 2023 03 MAR 2023 - 07 MAR 2023 07 MAR 2023 - 07 MAR	TAFI TAFI TAFI TASHIN TASHIN TAWIN TCHONG TCHONG TCHONG TCHONG TCHONG TENAGA TENAGA TENAGA TEXCYCL	DATO' SRI ANDREW LIM ENG GUAN [SSH] DATO' SRI WONG SZE CHIEN [DIR/CEO] DATO' SRI WONG SZE CHIEN [SSH] MR LIM CHOON TEIK [DIR/CEO] MR LIM CHOON TEIK [SSH] MR TAN POO CHUAN [DIR/CEO] DATO' (DR) KHOR SWEE WAH @ KOH BEE LENG [DIR/CEO] DATO' (DR) KHOR SWEE WAH @ KOH BEE LENG [DIR/CEO] DATO' TAN HENG CHEW [DIR/CEO] DATO' TAN HENG CHEW [SSH] DATO' (DR) KHOR SWEE WAH @ KOH BEE LENG [DIR/CEO] DATO' TAN HENG CHEW [DIR/CEO] DATO' TAN HENG CHEW [DIR/CEO] DATO' TAN HENG CHEW [SSH] EMPLOYEES PROVIDENT FUND BOARD [SSH] KUMPULAN WANG PERSARAAN (DIPERBADANKAN) [SSH] CAN CYCLE SDN. BHD. [SSH] HO SIEW CHEONG [DIR/CEO] HO SIEW CHEONG [SSH]	200 200 500 4,400 10 10 10 1 1 1 1 1 1 151 1,000 -5,000 -5,000	206807 206807 113616 113616 322960 322960 307378 322950 3322950 307368 925886 424735 101008 107849	54.505 54.505 32.556 4.178 49.528 49.527 47.138 49.524 49.523 16.09 7.38 39.427 42.097	
02 MAR 2023 - 02 MAR 2023 02 MAR 2023 - 02 MAR 2023 02 MAR 2023 - 02 MAR 2023 03 MAR 2023 - 02 MAR 2023 04 MAR 2023 - 08 MAR 2023 05 MAR 2023 - 08 MAR 2023 09 MAR 2023 - 09 MAR 2023 09 MAR 2023 - 09 MAR 2023 02 MAR 2023 - 02 MAR 2023 02 MAR 2023 - 02 MAR 2023 02 MAR 2023 - 02 MAR 2023 03 MAR 2023 - 03 MAR 2023 03 MAR 2023 - 07 MAR 2023 07 MAR 2023 - 07 MAR	TAFI TAFI TAFI TASHIN TASHIN TASHIN TAWIN TCHONG TCHONG TCHONG TCHONG TCHONG TCHONG TCHONG TENAGA TENAGA TENAGA	DATO' SRI ANDREW LIM ENG GUAN [SSH] DATO' SRI WONG SZE CHIEN [DIR/CEO] DATO' SRI WONG SZE CHIEN [SSH] MR LIM CHOON TEIK [DIR/CEO] MR LIM CHOON TEIK [SSH] MR TAN POO CHUAN [DIR/CEO] DATO' (DR) KHOR SWEE WAH @ KOH BEE LENG [DIR/CEO] DATO' TAN HENG CHEW [DIR/CEO] DATO' TAN HENG CHEW [SSH] EMPLOYEES PROVIDENT FUND BOARD [SSH] KUMPULAN WANG PERSARAAN (DIPERBADANKAN) [SSH] CAN CYCLE SDN. BHD. [SSH]	200 200 500 4,400 10 10 10 1 1 1 1 1 151 1,000 -5,000	206807 206807 113616 113616 143061 322960 322960 307378 322950 307368 925886 424735 101008 107849	54.505 54.505 32.556 4.178 49.528 49.527 47.138 49.524 49.523 49.524 49.523 49.523 49.523 49.523 39.524 7.38 39.427 42.097	

Notice Period is 5 March	n – 11 March	2023				
			Bought	No. of 9	Shares	
Effective Change Date	Stock Name	Buyer/ Seller Name [Classification]	/ (Sold) ['000]	No. of Shares After Trade ['000]		
	Name		Total	Total	% Held	
07 MAR 2023 - 07 MAR 2023	TEXCYCL	HO SIEW WENG [SSH]	-5,000	105392	41.138	
07 MAR 2023 - 07 MAR 2023 07 MAR 2023 - 07 MAR 2023	TEXCYCL	PERIASAMY A/L SINAKALAI [DIR/CEO] PERIASAMY A/L SINAKALAI [SSH]	-5,000 -5,000	114078 114078	44.529 44.529	
08 MAR 2023 - 08 MAR 2023	TGUAN	DATO' ANG POON KHIM [DIR/CEO]	10	3986	1.02	
09 MAR 2023 - 09 MAR 2023	TIMECOM	KUMPULAN WANG PERSARAAN (DIPERBADANKAN) ("KWAP")	-1,603	101610	5.527	
07 MAR 2023 - 07 MAR 2023	TIMECOM	[SSH] EMPLOYEES PROVIDENT FUND BOARD [SSH]	-537	94692	5.15	
08 MAR 2023 - 08 MAR 2023	TIMECOM	KUMPULAN WANG PERSARAAN (DIPERBADANKAN) ("KWAP")	-316	103212	5.614	
06 MAR 2023 - 06 MAR 2023	TIMECOM	[SSH] EMPLOYEES PROVIDENT FUND BOARD [SSH]	-372	95229	5.18	
07 MAR 2023 - 07 MAR 2023	TIMECOM	KUMPULAN WANG PERSARAAN (DIPERBADANKAN) ("KWAP")	7	103528	5.631	
03 MAR 2023 - 03 MAR 2023	TIMECOM	[SSH] EMPLOYEES PROVIDENT FUND BOARD [SSH]	-1,221	95601	5.2	
06 MAR 2023 - 06 MAR 2023	TIMECOM	KUMPULAN WANG PERSARAAN (DIPERBADANKAN) ("KWAP")	-222	103522	5.631	
02 MAR 2023 - 02 MAR 2023	TIMECOM	[SSH] EMPLOYEES PROVIDENT FUND BOARD [SSH]	1,182	96822	5.266	
03 MAR 2023 - 03 MAR 2023	TIMECOM	KUMPULAN WANG PERSARAAN (DIPERBADANKAN) ("KWAP")	-508	103744	5.643	
01 MAR 2023 - 01 MAR 2023	TIMECOM	[SSH] EMPLOYEES PROVIDENT FUND BOARD [SSH]	-184	95640	5.202	
07 MAR 2023 - 07 MAR 2023	тм	EMPLOYEE PROVIDENT FUND BOARD (EPF BOARD) [SSH]	1,488	641210	16.777	
02 MAR 2023 - 02 MAR 2023 01 MAR 2023 - 01 MAR 2023	TM TM	EMPLOYEE PROVIDENT FUND BOARD (EPF BOARD) [SSH] EMPLOYEE PROVIDENT FUND BOARD (EPF BOARD) [SSH]	436 490	639423 638948	16.73 16.718	
02 MAR 2023 - 03 MAR 2023	TOY-	MR LIM GUAN LEE [DIR/CEO]	-365	300	0.561	
06 MAR 2023 - 08 MAR 2023	OVEN-WB TRIMODE		100	34237	20.625	
06 MAR 2023 - 08 MAR 2023	TRIMODE	DATIN SAM CHOI LAI [DIR/CEO] DATIN SAM CHOI LAI [SSH]	100	34237	20.625	
06 MAR 2023 - 08 MAR 2023	TRIMODE	DATO' HEW HAN SENG [DIR/CEO]	100	117588	70.837	
06 MAR 2023 - 08 MAR 2023	TRIMODE	DATO' HEW HAN SENG [SSH]	100	117588	70.837	
07 MAR 2023 - 08 MAR 2023 07 MAR 2023 - 08 MAR 2023	TWL	DATIN SEK CHIAN NEE [DIR/CEO] DATIN SEK CHIAN NEE [SSH]	-11,485 -11,485	1181325 1181325	29.657 29.657	
07 MAR 2023 - 08 MAR 2023	TWL	DATO' TAN WEI LIAN [SSH]	-11,485	1181325	29.657	
07 MAR 2023 - 08 MAR 2023	TWL	MISS TAN LEE CHIN [DIR/CEO]	-11,485	1181325	29.657	
07 MAR 2023 - 08 MAR 2023 07 MAR 2023 - 08 MAR 2023	TWL	MISS TAN LEE CHIN [SSH] TAN WEI LIAN [DIR/CEO]	-11,485 -11,485	1181325 1181325	29.657 29.657	
07 MAR 2023 - 08 MAR 2023 07 MAR 2023 - 08 MAR 2023	TWL	TWL CAPITAL BERHAD [SSH]	-11,485	1181325	29.657	
02 MAR 2023 - 03 MAR 2023	TWL	DATIN SEK CHIAN NEE [DIR/CEO]	12,250	1192810	29.945	
02 MAR 2023 - 03 MAR 2023 02 MAR 2023 - 03 MAR 2023	TWL TWL	DATIN SEK CHIAN NEE [SSH] DATO' TAN WEI LIAN [DIR/CEO]	12,250 12,250	1192810 1192810	29.945 29.945	
02 MAR 2023 - 03 MAR 2023 02 MAR 2023 - 03 MAR 2023	TWL	DATO' TAN WEI LIAN [DIR/CEO] DATO' TAN WEI LIAN [SSH]	12,250	1192810	29.945	
02 MAR 2023 - 03 MAR 2023	TWL	MISS TAN LEE CHIN [DIR/CEO]	12,250	1192810	29.946	
02 MAR 2023 - 03 MAR 2023	TWL	MISS TAN LEE CHIN [SSH]	12,250	1192810	29.946	
02 MAR 2023 - 03 MAR 2023 07 MAR 2023 - 07 MAR 2023	TWL	TWL CAPITAL BERHAD [SSH] URUSHARTA JAMAAH SDN BHD [SSH]	12,250 248	1192810 319500	29.946 6.316	
08 MAR 2023 - 08 MAR 2023	UMC	MR LIM TAW SEONG [DIR/CEO]	-500	212229	56.76	
08 MAR 2023 - 08 MAR 2023	UMC	MR LIM TAW SEONG [SSH]	-500	212229	56.76	
07 MAR 2023 - 07 MAR 2023 06 MAR 2023 - 06 MAR 2023	UMW	EMPLOYEES PROVIDENT FUND BOARD [SSH] EMPLOYEES PROVIDENT FUND BOARD [SSH]	-958 -553	116265 117199	9.952 10.032	
03 MAR 2023 - 03 MAR 2023	UMW	EMPLOYEES PROVIDENT FUND BOARD [SSH]	-16	117737	10.078	
02 MAR 2023 - 02 MAR 2023	UMW	EMPLOYEES PROVIDENT FUND BOARD [SSH]	-30	117752	10.079	
01 MAR 2023 - 01 MAR 2023 07 MAR 2023 - 07 MAR 2023	UMW	EMPLOYEES PROVIDENT FUND BOARD [SSH] EMPLOYEES PROVIDENT FUND BOARD [SSH]	-409 -39	117782 36910	10.082 8.899	
07 MAR 2023 - 07 MAR 2023	VELESTO	AMANAHRAYA TRUSTEES BERHAD - AMANAH SAHAM	-90,000	2726918	33.192	
07 MAR 2023 - 07 MAR 2023	VELESTO	BUMIPUTERA [SSH] AMANAHRAYA TRUSTEES BERHAD - AMANAH SAHAM	90,000	418000	5.088	
07 MAR 2023 - 07 MAR 2023	VELESIO	MALAYSIA [SSH]	90,000	418000	3.000	
08 MAR 2023 - 09 MAR 2023 08 MAR 2023 - 09 MAR 2023	VERSATL VERSATL	MR LIM AH CHAI [SSH] MR LIM AH CHUAN [SSH]	136 136	103993 103993	37.127 37.127	
08 MAR 2023 - 09 MAR 2023	VERSATL	MR LIM CHOURT [35H]	136	103993	37.127	
08 MAR 2023 - 09 MAR 2023	VERSATL	NSK TRADING SDN BHD [SSH]	136	103993	37.127	
06 MAR 2023 - 07 MAR 2023	VERSATL	MR LIM AH CHAI [SSH]	134	103856	37.078	
06 MAR 2023 - 07 MAR 2023 06 MAR 2023 - 07 MAR 2023	VERSATL VERSATL	MR LIM AH CHUAN [SSH] MR LIM CHOU BU [SSH]	134 134	103856 103856	37.078 37.078	
06 MAR 2023 - 07 MAR 2023	VERSATL	NSK TRADING SDN BHD [SSH]	134	103856	37.078	
03 MAR 2023 - 03 MAR 2023	VOLCANO	MISS WONG WAN CHIN [DIR/CEO]	-150	300	0.182	
01 MAR 2023 - 01 MAR 2023 02 MAR 2023 - 03 MAR 2023	VS VSTECS	EMPLOYEES PROVIDENT FUND BOARD [SSH] VSTECS HOLDINGS (SINGAPORE) LIMITED [SSH]	3,000 30	250455 154459	6.51 43.32	
02 MAR 2023 - 03 MAR 2023	VSTECS	VSTECS HOLDINGS LIMITED [SSH]	30	154459	43.32	
07 MAR 2023 - 09 MAR 2023	WAJA	DATO' IR NEO SAY YEOW [DIR/CEO]	1,000	5642	0.573	
02 MAR 2023 - 02 MAR 2023 09 MAR 2023 - 09 MAR 2023	WAJA WANGZNG	DATO' IR NEO SAY YEOW [DIR/CEO] MR HUI CHING CHI [DIR/CEO]	500 200	4642 97147	0.471 61.27	
09 MAR 2023 - 09 MAR 2023 09 MAR 2023 - 09 MAR 2023	WANGZNG	MR HUI CHING CHI [SIN/CEO]	200	97147	61.27	
08 MAR 2023 - 08 MAR 2023	WANGZNG	MR HUI CHING CHI [DIR/CEO]	200	96947	61.14	
08 MAR 2023 - 08 MAR 2023 07 MAR 2023 - 07 MAR 2023	WANGZNG WANGZNG	MR HUI CHING CHI [SSH] MR HUI CHING CHI [DIR/CEO]	200 100	96947 96747	61.14 61.01	
07 MAR 2023 - 07 MAR 2023 07 MAR 2023 - 07 MAR 2023	WANGZNG	MR HUI CHING CHI [DIK/CEO] MR HUI CHING CHI [SSH]	100	96747	61.01	
02 MAR 2023 - 03 MAR 2023	WANGZNG	MR HUI CHING CHI [DIR/CEO]	595	96647	60.94	
02 MAR 2023 - 03 MAR 2023 07 MAR 2023 - 07 MAR 2023	WANGZNG WARISAN	MR HUI CHING CHI [SSH] DATO' TAN HENG CHEW [DIR/CEO]	595 0.1	96647 35603	60.94 54.69	
07 MAR 2023 - 07 MAR 2023 08 MAR 2023 - 09 MAR 2023	WIDAD	TAN SRI MUHAMMAD IKMAL OPAT BIN ABDULLAH [SSH]	-3,767	1412481	49.919	
06 MAR 2023 - 07 MAR 2023	WIDAD	TAN SRI MUHAMMAD IKMAL OPAT BIN ABDULLAH [SSH]	-4,030	1416248	50.06	
03 MAR 2023 - 03 MAR 2023	WIDAD	TAN SRI MUHAMMAD IKMAL OPAT BIN ABDULLAH [SSH]	530	1420278	50.203	
02 MAR 2023 - 02 MAR 2023 02 MAR 2023 - 02 MAR 2023	WOODLAN WOODLAN	DATO' SERI MUN WENG SUM [DIR/CEO] DATO? SERI MUN WENG SUM [SSH]	7	7056 7056	17.638 17.638	
01 MAR 2023 - 01 MAR 2023	WPRTS	EMPLOYEES PROVIDENT FUND BOARD [SSH]	132	311998	9.149	
08 MAR 2023 - 08 MAR 2023	WTHORSE	MR LIAO SHEN YAO [DIR/CEO]	120	11527	5.227	
08 MAR 2023 - 08 MAR 2023 06 MAR 2023 - 06 MAR 2023	WTHORSE WTHORSE	MR LIAO SHEN YAO [SSH] MR CHENG SOON MONG [DIR/CEO]	120 442	11527 6071	5.227 2.753	
06 MAR 2023 - 06 MAR 2023	WTHORSE	MR LIAO HUNG-CHANG [DIR/CEO]	733	12926	5.861	
06 MAR 2023 - 06 MAR 2023	WTHORSE	MR LIAO HUNG-CHANG [SSH]	733	12926	5.861	
06 MAR 2023 - 06 MAR 2023 06 MAR 2023 - 06 MAR 2023	WTHORSE	MR LIAO SHEN HUA [DIR/CEO] MR LIAO SHEN HUA [SSH]	300 300	12238 12238	5.549 5.549	
09 MAR 2023 - 09 MAR 2023	YINSON	KUMPULAN WANG PERSARAAN (DIPERBADANKAN) [SSH]	-205	12238	6.699	
07 MAR 2023 - 07 MAR 2023	YINSON	EMPLOYEES PROVIDENT FUND BOARD [SSH]	-348	498154	17.141	
06 MAR 2023 - 06 MAR 2023	YINSON	EMPLOYEES PROVIDENT FUND BOARD [SSH]	-460	498502	17.152	
07 MAR 2023 - 07 MAR 2023 03 MAR 2023 - 03 MAR 2023	YINSON YINSON	KUMPULAN WANG PERSARAAN (DIPERBADANKAN) [SSH] EMPLOYEES PROVIDENT FUND BOARD [SSH]	-811 -550	194911 498961	6.707 17.168	
06 MAR 2023 - 06 MAR 2023	YINSON	KUMPULAN WANG PERSARAAN (DIPERBADANKAN) [SSH]	-150	195722	6.735	
02 MAR 2023 - 02 MAR 2023	YINSON	EMPLOYEES PROVIDENT FUND BOARD [SSH]	-307	499511	17.187	
03 MAR 2023 - 03 MAR 2023 01 MAR 2023 - 01 MAR 2023	YINSON YINSON	KUMPULAN WANG PERSARAAN (DIPERBADANKAN) [SSH] EMPLOYEES PROVIDENT FUND BOARD [SSH]	-242 -298	195872 499818	6.74 17.198	
01 MAR 2023 - 01 MAR 2023 06 MAR 2023 - 06 MAR 2023	YINSON YTL	EMPLOYEES PROVIDENT FUND BOARD [SSH] EMPLOYEES PROVIDENT FUND BOARD [SSH]	-298 -1,578	499818 566848	17.198 5.17	
03 MAR 2023 - 03 MAR 2023	YTL	EMPLOYEES PROVIDENT FUND BOARD [SSH]	-7,399	568426	5.184	
02 MAR 2023 - 02 MAR 2023	YTL	EMPLOYEES PROVIDENT FUND BOARD [SSH]	-16,000	575825	5.252	
01 MAR 2023 - 01 MAR 2023 06 MAR 2023 - 06 MAR 2023	YTL YTLPOWR	EMPLOYEES PROVIDENT FUND BOARD [SSH] EMPLOYEES PROVIDENT FUND BOARD [SSH]	-10,302 1,000	591825 450836	5.398 5.564	
00 MIAN 2020 - 00 MIAN 2023					0.004	
01 MAR 2023 - 01 MAR 2023	YTLPOWR	EMPLOYEES PROVIDENT FUND BOARD [SSH]	1,441	449836	5.552	

FRIDAY MAR 17 2023 Invest | 31



On behalf of the Board of **Bintai Kinden Corporation Berhad (BINTAI)**, M&A Securities wishes to announce that the Company has fixed the issue price of the first tranche of the Placement Shares at RM0.0715 each.

The aforementioned issue price of RM0.0715 per Placement Share represents a discount of approximately RM0.0074 or 9.38% from the five (5)-day weighted average market price of the Company from 9 March 2023 to 15 March 2023 of approximately RM0.0789 per Share.



On behalf of the Board of **Capitaland Malaysia Trust (CLMT)**, CIMB wishes to announce that the Proposed Placement has been completed following the listing and quotation

of 464,997,500 Placement Units on the Main Market of Bursa Securities today. The issuance of the Placement Units raised gross proceeds of approximately RM227.85 million based on the issue price of RM0.49 each. With the listing of the Placement Units, the total enlarged number of issued CLMT units is 2,671,932,995.





On behalf of the Board of Directors of **Ecomate Holdings Berhad (ECOMATE)**, M&A Securities Sdn Bhd wishes to announce that the application for the proposed transfer of the listing of the quotation for the entire issued share capital of the

company from the Ace Market to the Main Market of Bursa Malaysia Securities Berhad has been submitted to the Securities Commission Malaysia on 13 March 2023.



The Board of Directors of **KPJ** Healthcare Berhad (KPJ)

is pleased to announce that it has today, via Point Zone (M) Sdn Bhd, issued its inaugural Sustainability Sukuk Wakalah of RM555.0 million in nominal value pursuant to the Sukuk Wakalah Programme and in accordance with KPJ's Sustainability Sukuk Framework dated January 2022.

The Sukuk Wakalah Programme's rating of AA-IS(CG) (stable) has been affirmed by MARC Ratings Berhad in November 2022. The Sustainability Sukuk



Framework has been assigned a rating of Gold by MARC Ratings, as the independent external reviewer, in October 2022. The Sustainability Sukuk Framework and the assessment report by MARC Ratings are published on KPJ's corporate website at www.kpjhealth.com.my.

FRIDAY MAR 17 2023 Invest | 33



The Board of Directors of **Steel Hawk Berhad (SKHAWK)** is

pleased to announce that Steel Hawk Engineering Sdn Bhd, a wholly-owned subsidiary of Steel Hawk Berhad, had on 27 February 2023 secured

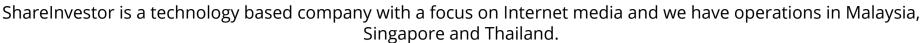


two contracts from PETRONAS Carigali Sdn Bhd. Subsequently, the Company had on 14 March 2023 obtained written consent from PETRONAS Carigali Sdn Bhd to release the announcement to Bursa Malaysia Securities Berhad pertaining to the Contracts awarded to Steel Hawk Engineering Sdn Bhd.

Provision of Pig Trap System maintenance for Petronas Carigali Sdn Bhd for Sarawak Asset, and provision of Pig Trap System maintenance for Petronas Carigali Sdn Bhd for Peninsular Malaysia Asset.

Disclaimer: The information in the Investor Relations page is extracted from individual companies' announcements in www.bursamalaysia.com. The information on this page is provided as a service to readers. We assume no liability for damages resulting from or arising out of the use of such information. Whilst every effort is made to ensure accuracy, the information presented has been simplified for your reading pleasure. Readers are advised to read the original and complete filings on the Bursa Malaysia website at <a href="https://www.bursamalaysia.com/market_information/announcements/company_announcements/comp

CAREER WITH US



We are the market leader in providing a combination of market data, analysis and news on various platforms to traders and investors.

Our websites include <u>www.shareinvestor.com</u> and <u>www.bursastation.com</u>. More information about our products and services can be found at <u>www.shareinvestorholdings.com</u>

We're looking for Drupal Developers who will be in charge of front-end development and backend/module development. This role requires expertise in PHP, HTML, CSS, JS, and an eye for design aesthetics. The candidates should be familiar and have a passion working with content management systems.

Interested candidates are encouraged to apply with full resume, present and expected salary and a recent photograph. Please send these to <u>hr.my@shareinvestor.com</u> for processing. ShareInvestor regrets that only shortlisted candidates shall be notified.

Drupal Developers (2 vacancies)

Job Responsibilities:

- Active participation in all UI / UX decisions
- Contribute actively to the continuous development and maintenance of development projects
- Enhance Drupal development quality
- Provide solutions to issues and suggestions for improvements.
- Designing and implementing new features to the system
- Ensuring optimal performance

Required Skills:

- At least 3 years of Drupal Theming and Front-End Development experience
- Proficient in PHP, HTML5/XHTML, CSS, Javascript, jQuery, AJAX, XML, Json
- Good Diploma/Degree in Computer Science/Computer Engineering.
- Experience working with Drupal's main modules, such as CTools, Views, Rules, Webform, and so on
- Ability to create custom Drupal modules
- Strong troubleshooting skills to fix bugs

Benefits:

- Career & growth opportunities
- Interesting projects
- Medical Insurance
- Incentives

Ruby on Rails Developer (1 vacancy)

Job Responsibilities:

- Develop quality web-based software modules on schedule with a focus on Ruby and Ruby on Rails applications.
- Explore and utilize the latest web-based technologies.
- Document design specifications, logic concepts and module description.
- Maintain and enhance existing web-based applications.

Required Skills:

- Experience in web-based programming/scripting is essential. Candidate must be able to explain clearly technical aspects of his/her past experiences and projects.
- Passion for programming and desire to learn new languages like Go.
- Good Diploma/Degree in Computer Science/Computer Engineering.
- Able to work well in a team and be able to follow documentation and coding standards.
- Knowledge in any of the following would be an added advantage
 - Ruby and Ruby on Rails Framework
 - Javascript and jQuery library
 - Go
 - Perl

CAREER WITH US

Application Developer (C++/STL) (1vacancy)

Job Responsibilities

- Deliver quality software modules on schedule.
- Document design specifications, conceptions, module description.
- Maintain and enhance existing applications.

Required Skills:

- Passion for programming and desire to learn.
- Good Diploma/Degree in Computer Science/Computer Engineering.
- Skills in C++ is essential.
- Experience with Visual Studio, networking stack and Golang would be an advantage.
- Proactive, resourceful and self-motivated with strong analytical skills.
- Good interpersonal, written and communication skills.
- Able to work with little supervision.

Junior Market Data Support Specialist

As a Junior Market Data Support Specialist, you will be involved in reviewing, analysing and collecting accurate and timely financial information on listed companies for our market data information services.

Job Responsibilities

- Collect, compute and analyse relevant financial data of listed companies, organise and present them on the company portal, in timely manner, for the consumption by our subscribers and our corporate clients
- Capture corporate events / actions and translate them to adjustments of impacted financial data
- Research, evaluate, propose new solutions or recommendations for adhoc project requirements that are related to the financial data or the financial fundamentals of listed companies
- Provide support to users' queries related to financial information displayed on our platforms
- Perform any other duties assigned from time to time, including rare occasions of working during weekends

Required Skills

- Minimum academic qualification: Diploma in any finance-related discipline
- Knowledge of basic accounting and financial terms is required
- Flair for data precision / accuracy / quality / thoroughness plus strict adherence to structured data process and timeline is a must
- Proficient in Microsoft Excel
- Team player with pleasant personality
- Proficient in English, oral and written.

Fresh graduates are welcome to apply.

Interested candidates are encouraged to apply with full resume, present and expected salary and a recent photograph. Please send these to <u>hr.my@shareinvestor.com</u> for processing. ShareInvestor regrets that only shortlisted candidates shall be notified.