A Weekly e-Publication by SHAREINVESTOR.com



03 MALAYSIA'S ECONOMIC RECOVERY ON TRACK BUT RISKS ABOUND – SERC

- 09 LEADERBOARD
 - 11 BEHIND THE ACTION
- 16 FROM THE OBSERVER
- 21 SHARIAH HOT STOCKS
- 22 COMPANY SPOTLIGHT
- 24 SHARIAH MOMENTUM UP STOCKS
- 26 NON SHARIAH HOT STOCKS
- 27 CAREERS AT SHAREINVESTOR

29 UP TRENDING STOCKS

- 30 GROWTH STOCKS
- 31 DIVIDEND STOCKS
- 32 LONG COMPANIES
- 34 BROKERS' CALL
- 35 INSIDER ACTIVITY
- **39** INVESTOR RELATIONS
- 43 REGIONAL MARKETS

Integrity

in our dealings

with others



Invest with Knowledge

MARKET DATA ANALYTICS

& EDITORIAL Market Data Analyst Nickson Aw nickson.aw@shareinvestor.com

MARKETING COMMUNICATIONS

Marcomm Manager Danny Ng

CREATIVE & DESIGN

Manager	
Asst. Manager	
Web Developer	

lvy Yap Nurul Atigah Aiman Jasmin Izwa n Rusli **Umairah Ishak**

Amir Yusoff

| Shireen Goh

| Ng Jin Yng

| Patrick Daniel

Lim Dau Hee

| Teo Siew May

Christopher Lee

Mohd. Qasem

Lian Kok Keong

Andric See

IT APPS

Project Manager Sr. Software Engineer Software Engineer

FINANCE, ADMIN & HR

Manager Sn. Accounts Executive | Jessie Ho Accounts Assistant

SHAREINVESTOR HOLDINGS

Chairman Group CEO Group COO Group CFO

Relentless FOCUS on SUCCESS through Customer our **People** Satisfaction GIVE A MAN A FISH AND YOU FEED HIM FOR A DAY; TEACH A MAN TO FISH AND YOU FEED HIM FOR A LIFETIME ShareInvestor Malaysia Sdn. Bhd. (200001023956) (526564-M) (Formerly known as SI Portal.com Sdn. Bhd.) Unit No. DF2-07-03A. Level 7, Persoft Tower, 6B Persiaran Tropicana, 47410 Petaling Jaya, Selangor Darul Ehsan. Hotline : 603 7803 1791 : 011 6343 8939 Mobile : 603 7803 1792 Fax Website : www.ShareInvestor.com.my www.ShareInvestorHoldings.com www.Facebook.com/ShareInvestorMalaysia ADVERTISEMENT ENQUIRY

Decisions through

Collective Leadership

weekly e-Publication by SHAREINVESTOR.con BROKERS' CALL

ntroduces its first

Learn how to identify Hot Stocks using Technical Analysis (TA) and Fundamental Analysis (FA)

> SIGN UP FOR Invest Now it's free! **Click here**

Scan me



Via email, every Friday.

Get market moving news and analyses. Regular columns include Behind The Action and From The Observer

Leaderboard · Shariah Hot Stocks · Shariah Momentum Up Stocks · Non Shariah Hot Stocks • Up Trending Stocks • Growth Stocks • Dividend Stocks Long Companies
 Insider Activity
 Investor Relations
 Regional Markets

Sign Up for Invest

Invest

S MANRO

ARIAH GEMS 10

Sign Up Visite Inter invest

CORPORATE

Managing Director (Malaysia) & Publisher **Edward Stanislaus** edward@shareinvestor.com

SALES & MARKETING

Director Elizabeth Tan elizabeth.tan@shareinvestor.com

Online IR Manager Letticia Wong letticia.wong@shareinvestor.com

Advertising & Sponsorship Sales Manager

Sharon Lee sharon.lee@shareinvestor.com

MARKET DATA ANALYTICS

(marketdata.my@shareinvestor.com) Account Manager Foo Yong Jui yongjui.foo@shareinvestor.com Account Manager Heidee Ahmad heidee.ahmad@shareinvestor.com Coordinator Watie Nordin

MARKET DATA ANALYTICS & EDITORIAL

Market Data & Media Coordinator Silas Emmanuel Joseph silas.joseph@shareinvestor.com

81

3

MALAYSIA'S ECONOMIC RECOVERY ON TRACK BUT RISKS ABOUND – SERC

ccording to Socio Economic Research Centre Malaysia (SERC) executive director Lee Heng Guie, Malaysia's economic recovery remains on track with a 5.2% growth forecast, but it could be dampened by prolonged supply chain disruption, persistent high inflation, and sharp slowdown in China with global stagflation pressures now a serious risk. The supply chain disruption is worsened by Russia's invasion of Ukraine, which has induced massive negative supply and price shocks. Persistent high inflation and high oil price shock represent a double blow to the world economy that could impact growth momentum. The sharp slowdown in China and the lockdown in its major cities could have further impact on the regional supply chain and hence on Malaysia. He was speaking during SERC's first-quarter 2022 (Q1'22) economy tracker briefing. The country's economic recovery rides on the back of a stronger revival in domestic demand and a rebound in the services and the construction sectors. Services such as tourism, retail, transport, and aviation will see faster growth (6.1%) on border reopening and pent-up demand amid increased operating costs and other risks including climate change, stagflation and geopolitical tension. The construction sector is estimated to see 6.5% growth due to ongoing large infrastructure projects and small-scale projects. Private consumption is estimated to see a 6.5% growth due to Employee Provident Fund withdrawals as well as a recovery in income and employment, but inflation and living cost concerns will dampen consumer sentiment. The labour market is gradually recovering with the unemployment rate in February 2022 at 4.2% compared with 5.3% in May 2020. Private investment (5.0% growth) continues to remain in cautious mode while public investment is forecast to see 9.4% growth. Exports are estimated to grow moderately

(4.4%) on continued external demand from key trade partners, strong global demand for electrical and electronic products and improvement in commodity production. However, external demand will slow if the global economy tanks, with higher freight and container rate and logistic costs, supply chain disruptions, as well as workers' shortage and higher cost of doing business. Imports are estimated to expand at a 4.9% rate on the continued expansion of manufactured exports and improved domestic demand. Although trade with Russia is only at 0.4% (Ukraine at 0.1%) of Malaysia's total trade, the war has caused prices of wheat, corn and chemical fertiliser to rise, which means costlier feed, fertiliser, pesticides and other raw materials. But the European Union may purchase more palm oil as a result of shortages in rapeseed and sunflower oil supply from Ukraine. Besides, Malaysia benefits from higher crude oil-related revenue, although it would be offset by bloated fuel subsidies and other subsidies. The financial market can expect volatility due to the war and the situation in the commodity market. There will be a flight to quality as investors lighten their portfolios. To reform the economy beyond the pandemic, the country must be prepared to withstand any future shocks, whether financial, economic, or non-economic. Now there's a reserve coming from oil and from commodity prices, the surplus of which should be saved for future shocks. The ringgit is also expected to remain weak for the rest of the year.

FRIDAY APRIL 15, 2022 Invest 4

BANKS EXPECTED TO SEE HIGHER EARNINGS THIS YEAR – MOODY'S

According to Moody's Investors Service, the pre-tax profitability of banks is expected to see an improvement this year on bigger net interest margins (NIMs) and lower loan-loss provisions. This is supported by an anticipated increase in interest rates in the later part of the year and quicker loan growth, which will then lend support to an increase in NIMs. Banks may continue to take precaution against potential credit losses from loans that are under the repayment assistance programme. This would see loan-loss provision declining but remaining higher than pre-pandemic levels. It expects impaired loans to increase in 2022, but only moderately because the economic recovery and continued aid from the government will support

borrowers' repayment capacity. Regulatory measures such as the targeted repayment assistance programme for vulnerable borrowers affected by the pandemic helped banks maintain stable asset quality. The asset-weighted average of the six largest Malaysian banks' impaired loan ratios decreased modestly to 1.8% as of Sept 30, 2021 from 2% a year earlier, although about 28% of total loans at the banks were under the repayment assistance scheme, some of which can become impaired. Meanwhile, an earlier announced one-off prosperity tax will see some impact to sector-wide net profitability of the banks, but its impact will be partially offset by the strong pre-tax earnings growth. It expects banks' capital ratios to be broadly stable at high levels in 2022 because internal capital generation will keep pace with increases in capital consumption due to faster loan growth. Prudent dividend policies and dividend reinvestment plans will help banks preserve capital to fund an acceleration of credit growth. The industry's common equity tier 1 ratio was at a strong level and stood at 14.6% at the end of last year. The research house is also expecting industrywide loan growth to strengthen to 6%-7% in 2022 from 4.5% last year, supported by recovering credit demand from the retail and corporate segments. Loan growth will be supported by the country's real gross domestic product (GDP) growth, which would accelerate to around 6% in 2022 from 3.1% in 2021. It would be driven by increases in domestic consumption amid an improving labour market and export growth. The government has set its expansionary budget to RM332bil for this year from the previous year, and this will further support economic recovery. On another matter, the debt servicing capacity of corporates and households will remain strong and support banks' asset quality.

FRIDAY APRIL 15, 2022 Invest 15

FOREIGN INFLOWS POSITIVE - MIDF

According to MIDF Research data, the foreign inflow to Bursa Malaysia continued last week, with net buying of RM312.4mil. The positive trend was in line with Asean markets, which has continued to see net inflows albeit at a slower pace. Cumulatively for the week, Indonesia, Malaysia and Thailand registered a total net inflow of US\$421.3mil (RM1.7bil), which was slightly more than half the net inflow recorded in the previous week. On the Malaysian market, foreign investors

have been net buyers for 12 of the first 14 weeks of 2022, recording a net purchase of RM6.97bil of local equity so far this year. The most favoured sectors by foreign investors last week continued to be financial services, industrial product and services, and plantation. These saw net inflows of RM329.9mil, RM57.3mil and RM45.1mil respectively. Meanwhile, local institutions remained net sellers on Bursa Malaysia with RM303.19mil in net equities sold over the past week. Retailers also adopted a net selling position with RM9.21mil net of equities sold over the last five trading sessions. Year-to-date, local institutions are net sellers to the tune of RM7.38bil while local retailers are net buyers with a RM410mil surplus in equities. In terms of market participation, foreign investors saw a 10.39% decline in average daily traded value over the past week while local institutions and retailers saw an increase of 13.5% and 13.66% respectively.

FRIDAY APRIL 15, 2022 Invest

6

MALAYSIA RECORDS HIGHEST IPO PROCEEDS AMONG ASEAN MEMBERS IN Q1 2022 - EY

According to Ernst & Young (EY), Malaysia led other Asean countries in initial public offering (IPO) proceeds during the first quarter (Q1) of 2022 as exchanges in the bloc recorded a year-on-year (y-o-y) decline of 57 per cent in total proceeds for the period. Asean's exchanges saw a higher number of IPOs – 29 IPOs in Q1 2022 versus 22 a year earlier – but proceeds fell to US\$1 billion (RM4.23 billion) from US\$2.4 billion previously. During this quarter, the Indonesia Stock Exchange (IDX) was most active by deal numbers (12 IPOs raising US\$219 million), while Malaysia's exchanges led by proceeds (US\$362 million via five IPOs). ET attributed the marked decline in Asean's IPO proceeds to the lack of a mega IPO being posted in Q1 2022, compared to one mega IPO a year ago.

According to Max Loh, Ernst & Young LLP's Singapore and Brunei managing partner and EY Asean IPO leader, geopolitical tensions, the ongoing Covid-19 situation, supply chain woes, tightening of monetary policy and escalating costs were a few factors weighing down economic and IPO activity in Asean. The IPO market remains receptive to quality high-growth companies, but volatility, uncertainty and valuation expectations will need to be tempered before a resurgence in IPO activity can happen. Meanwhile, the global IPO market also witnessed a

FRIDAY APRIL 15, 2022 Invest |7

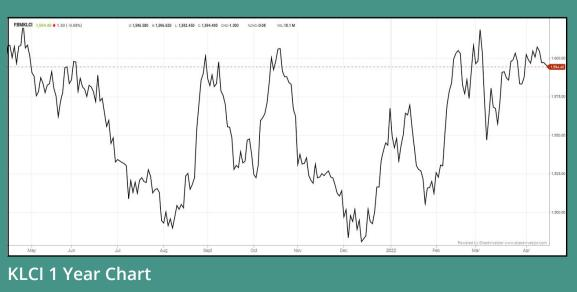
weaker performance in Q1 2022, with 321 deals raising US\$54.4 billion in proceeds — a decrease of 37 per cent and 51 per cent y-o-y, respectively. In contrast, the Asia-Pacific region surpassed its Q1 2021 IPO proceeds performance — when it raised the highest Q1 proceeds in 21 years — by recording 188 IPOs raising US\$42.7 billion (19 per cent higher proceeds) in the quarter under review. The region accounted for 78 per cent of global IPO proceeds due to the listing of four mega IPOs.

According to EY global IPO leader Paul Go, a decrease in IPO activity was not unexpected when compared with Q1 2021 as the latter was the most active quarter in the last 21 years. However, the market shock from geopolitical tensions and other economic concerns in the second half of the quarter created volatility and impacted the capital markets. The global IPO market would remain volatile in Q2 2022 amid many uncertainties, with a backlog of IPO candidates, and pipelines would continue to build up. With the prevailing headwinds arising from geopolitical tensions and conflicts, inflation and interest rate hikes, it will be imperative for IPO-bound companies to take a fresh look at how these challenges will affect their markets, customers and suppliers to their business.

EYE ON THE MARKETS

This week, on Friday (15Apr), the Ringgit opened at 4.2335 against the USD from 4.2280 on Monday (11Apr). Meanwhile, the Ringgit was 3.1195 to the Sing Dollar on Friday (15Apr). On Monday (11Apr), the FBM KLCI opened at 1607.95. As at Friday (15Apr) 10:00am, the FBM KLCI is down 13.27 points for the

week at 1594.68. Over in US, the overnight Dow Jones Industrial Average closed down 113.36 points (-0.33%) to 34,451.23 whilst the NASDAQ shed 292.51 points (-2.14%) to 13,351.08.









Purnell Asia Tel.:+65.9817.3378 Email:sales.sg@purnellwatches.com © Purnell_Official www.purnellwatches.com

PURNELL



LEADERBOARD

9

www.shareinvestor.com - market data at your fingertips



ShareInvestor WebPro (www.shareinvestor.com/my) Prices > Stock Prices > Bursa > click Stocks tab

- mouse over Ranking > select Top Active > all Shariah stocks are denoted with an [S] > mouse over Column Layout > select Edit Customs > select Name > select Volume > select Last Done Price > Mouse Over Column Layout > select Custom
- mouse over Ranking > select Top Turnover > all Shariah stocks are denoted with an [S] > mouse over Column Layout > select Edit Customs > select Name > select Last Done Price > select Value > Mouse Over Column Layout > select Custom

Shariah Top Actives (as at Yesterday)

Name	Price (RM)	Volume
KGROUP [S]	0.010	3,339,661
PERMAJU [S]	0.085	2,937,526
MNC [S]	0.035	643,381
SAPNRG [S]	0.040	591,768
TWL [S]	0.085	533,960
EKOVEST [S]	0.485	479,047
SCIB [S]	0.250	451,652
VIZIONE [S]	0.105	424,128
VC [S]	0.185	415,692
G3 [S]	0.085	374,586

Top Gainers (over 5 Trading days as at Yesterday)

Name	Price (RM)	Change (RM)
DLADY	34.380	+1.780
F&N	22.660	+1.380
HEIM	23.900	+0.900
AEONCR	15.600	+0.600
TAANN	5.960	+0.520
PMETAL	6.600	+0.480
SOP	6.150	+0.480
UTDPLT	16.180	+0.480
ARTRONIQ	1.130	+0.430
RAPID	11.380	+0.400

Top Losers (over 5 Trading days as at Yesterday)

Name	Price (RM)	Change (RM)
MPI	33.200	-2.300
TOCEAN	2.590	-0.640
NESTLE	133.500	-0.600
PETDAG	21.380	-0.520
D&O	4.000	-0.510
VITROX	7.500	-0.500
GREATEC	3.930	-0.460
CARLSBG	21.780	-0.420
BKAWAN	26.660	-0.340
DUFU	2.580	-0.320

- mouse over Ranking > select Top Gainers (Over 5 Trading Days) > mouse over Column Layout > select Edit Customs
 select Name > select Last Done Price > select 5 Days Change > select 5 Days % Change > Mouse Over Column Layout > select Custom
- 4. mouse over Ranking > select Top Losers (Over 5 Trading Days)
- 5. mouse over Ranking > select Top % Gainers (Over 5 Trading Days)
- 6. mouse over Ranking > select Top % Losers (Over 5 Trading Days)

Name	Price (RM)	Value (RM)
PCHEM [S]	10.260	201,778,756
PMETAL [S]	6.600	59,524,649
SIMEPLT [S]	5.300	46,084,131
INARI [S]	2.910	40,757,169
DNEX [S]	1.050	29,642,582
TOPGLOV [S]	1.780	28,699,970
MISC [S]	7.690	28,403,798
PERMAJU [S]	0.085	27,486,759
EKOVEST [S]	0.485	22,733,733
KLK [S]	27.060	20,037,626

Shariah Top Turnover (as at Yesterday)

Top % Gainers (over 5 Trading days as at Yesterday)

Name	Price (RM)	Change (%)
DAYA	0.320	+6300.00
MNC	0.035	+75.00
ARTRONIQ	1.130	+61.43
COMPUGT	0.015	+50.00
VIZIONE	0.105	+50.00
VC	0.185	+42.31
EDUSPEC	0.025	+25.00
PERMAJU	0.085	+21.43
MATANG	0.115	+21.05
ALAM	0.030	+20.00

Top % Losers	over 5 Trading days as at Y	(esterday)

Name	Price (RM)	Change (%)
BRAHIMS	0.010	-91.30
SCOMI	0.005	-80.00
KGROUP	0.010	-33.33
РНВ	0.010	-33.33
SCOMIES	0.035	-30.00
MPCORP	0.075	-28.57
ANCOMLB	0.165	-25.00
BOXPAK	1.050	-22.22
JERASIA	0.035	-22.22
GOCEAN	0.020	-20.00

Disclaimer: The information on this page is provided as a service to readers. It does not constitute financial advice and/or any investment recommendations. Past performance is not indicative of future results. We assume no liability for damages resulting from or arising out of the use of such information. It would be best if you did your own research to make your personal investment decisions wisely or consult a licenced investment advisor.

Italian Masterpieces

Coupé De Luxe bed designed by GamFratesi Grant ottoman designed by Tristan Auer

poltronafrau.com

1



Invest |10

FRIDAY APRIL 1



The Gardens Mall, Mid Valley City, Lot S-236 & 237 2nd flr Linkaran Syed Putra, Kuala Lumpur T. +603 2282 9088 | living@xtrafurniture.com | xtrafurniture.com I XTRAfurniture | I xtrafurnituremsia



RISK-OFF AS BOND YIELDS GOES PARABOLIC



Pankaj C Kumar

Pankaj is a former CIO and Head of Research, presently focused on economic, market and corporate analyses. The views expressed here are entirely the writer's own. The most anticipated economic data this week showed no sign of slowing down as the US headline Consumer Price Index (CPI) hit 8.5% in March while core inflation surged to 6.5%. While headline inflation print came in at a higher rate than expected, the core rate was a tad below the forecast of 6.6%. The bond market, turned ugly over the past few days as investors kept repricing risk with the 10-year US bond yields surging to multi-year highs of 2.78% and the highest since January 2019. However, rates eased by late Thursday to 2.67%.

For Malaysia, the global fixed income market selloff was also felt in Malaysia as foreigners not only turned sellers but the net fixed income outflows surged to RM4bil in March 2022, the highest in two years. In other news, the Human Resources Ministry may allow certain sectors, especially the informal sector, to be exempted from the RM1,500 minimum wage, which comes into effect on May 1, 2022.

ECONOMY

The World Bank estimates that the Ukrainian economy will be devastated by the Russian invasion as it predicts the country's GDP to shrink as much as 45.1% this year. For Russia, the World Bank estimates the war on Ukraine will cause the

FRIDAY APRIL 15, 2022 **Invest** | 12

world's 11th largest economy to contract by 11.2% in 2022. In other US economic news, Retail Sales for March increased at a slower than expected pace of 0.5% compared with the preceding month, against the market's forecast of a 0.6% rise.

Out of China, the March inflation data was mixed as the headline CPI increase of 1.5% y-o-y was much quicker than anticipated and higher than the preceding two months' print of 0.9% increase, while the Producer Price Index (PPI) eased to 8.3% y-o-y from 8.8% in February, but well ahead of the market forecast of an 8.1% jump. Meanwhile, external trade data came in weaker than expected as exports registered a growth of 14.7% while imports fell by 0.1% y-o-y against a forecast of 20.5% and 17.3% y-o-y increase predicted by economists.

Meanwhile, the Philippines' external trade data for February showed growth momentum is easing as both exports and imports expanded at a slower pace of 15.0% y-o-y and 20.1% y-o-y respectively while the Reserve Bank of New Zealand and Bank of Canada raised their respective benchmark rate by 50bps each to 1.5% and 1% respectively to fend off inflationary pressure. The hike for both the central banks was the steepest in 22 years. Meanwhile, Singapore announced that it is taking steps to strengthen the Singapore Dollar as the Monetary Authority of Singapore uses the exchange rate to fend off the rising inflation threat. Singapore is not only raising the slope of appreciation of the Dollar but re-centering its policy band higher. In other rate decisions, although the European Central Bank left the key rates unchanged, it assured the market that it is ready to end its bond purchase program in the 3Q.

Out of the UK, the March headline inflation hit a three-decade high as CPI increased by 7% y-o-y. The reading was well ahead of the market forecast of a 6.7% jump and from the preceding month's print of 6.2%.

Locally, as expected, the Department of Statistics (DOSM) February 2022 labour market report showed an improvement in the unemployment rate to 4.1% from 4.2% in the preceding month. The number of unemployed persons improved by 8,600 to 671,800 from January's total of 680,400, while total employment increased by 44,800 to 15.73mil from the preceding month's total of 15.69mil persons. In other news, the Industrial Production Index (IPI) improved by 3.9% y-o-y

driven by a 5.2% y-o-y increase in the Manufacturing Index while the Electricity Index rose by 3.9% y-o-y, as the Mining Index eased by 0.4% y-o-y. Speaking of the manufacturing sector, the DOSM statistics for February Manufacturing Sales were impressive as growth of 11.2% y-o-y was achieved with total sales value reaching RM131.6bil. The two main drivers of growth were the Food, Beverage & Tobacco sub-sector, which saw an increase of 16.4% y-o-y growth, while the Petroleum, Chemical, Rubber, and Plastics sub-sector expanded by 12.6% y-o-y.

FRIDAY APRIL 15, 2022 Invest | 13

Meanwhile, Malaysia's Wholesale and Retail Trade data for February improved significantly as total sales value jumped 8.5% y-o-y to RM117.2bil. The increase was led by a 12.5% y-o-y jump in Motor Vehicle sales while the Wholesale Trade and Retail Trade data too were significantly higher, rising by 6.2% y-o-y and 10.2% y-o-y to RM55.9bil and RM48.8bil respectively. In other news, Malaysian palm oil stocks fell by 3% m-o-m to 1.473mil metric tonnes (MT) as production leapfrogged 24.1% m-o-m to 1.411mil MT while exports surged 14.1% m-o-m to 1.265mil MT. Nevertheless, the March output was lower by 0.9% y-o-y while the stock level was higher by 2% y-o-y.

CORPORATE

Axis Real Investment Trust (REIT) agreed to acquire a logistic warehouse with a total built-up area of 1.55mil sq. ft. for RM390mil. Meanwhile, the Serba Dinamik saga saw some light with the Securities Commission (SC) issuing a compound notice of four key personnel of the company with a maximum fine of RM3mil each for submitting a false statement with regards to the company's revenue of RM6.01bil for the financial year ended December 31, 2020. In other news, the auditor for Parkson Holdings, Grant Thornton PLT, has reported a material uncertainty that may cast significant doubt on the company's ability to continue as a going concern. Grant Thornton also flagged similar concerns on Sealink International for the company's financial statement ended December 31, 2021 while the auditor for FSBM Holdings, Moore Stephens Associates PLT, has expressed a disclaimer of opinion on the company's financial statements for the year ended December 31, 2021. In other news, Telekom Malaysia has inked a RM2bil 10-year fibre leasing services agreement with Digital Nasional Bhd (DNB), which will enable the latter to provide 5G services to their customers.

FRIDAY APRIL 15, 2022 **Inveșt** | 14

EQUITY

For the week in review, equity markets closed on a mixed note as selling pressure on the back of rising risk aversion was met with light bargain hunting activities. Markets that closed on a positive note saw gains of between 0.1% to as much as 1.5% on the Jakarta Stock Exchange Composite Index, while markets that retreated during the past week witnessed losses of between 0.3% to 2.1% on Singapore's Straits Times Index. Stocks on Bursa Malaysia closed the week relatively flat with mild selling pressure. The KLCI fell by 5.09 pts or 0.3% to close at 1,595.70 pts.

For the week ended April 14, foreign net buying interest dwindled to just RM41.4mil while retail market participants emerged as the largest group of net buyers with an inflow of RM165mil. Local institutions maintained their net selling pressure with an outflow of RM206.4mil.

EYE ON WEEK AHEAD

Locally, on Monday, April 18, the Department of Statistics will be releasing the March 2022 external trade data. On the same day, China will be releasing its 1Q GDP data, with the market expecting a growth rate of 5.3% y-o-y. China will also be releasing the March Fixed Asset Investment, Retail Sales, and Industrial Production data points. The next day, the US will see the release of data from the US housing market with data on Building Permits and Housing Starts for March. The market's attention will again switch to China on Wednesday, April 20, as the People's Bank of China (PBoC) may move the needle on the 1-year Loan Prime Rate, which was last moved down by 10bps in January 2022 to 3.7%. On the same date, data on the US Existing Home Sales too are due, with the market looking at a softer reading due to a hike in mortgage rates. The US Federal Reserve will also be releasing the Beige Book next Wednesday as the market may get a better feel of the current US economic condition.

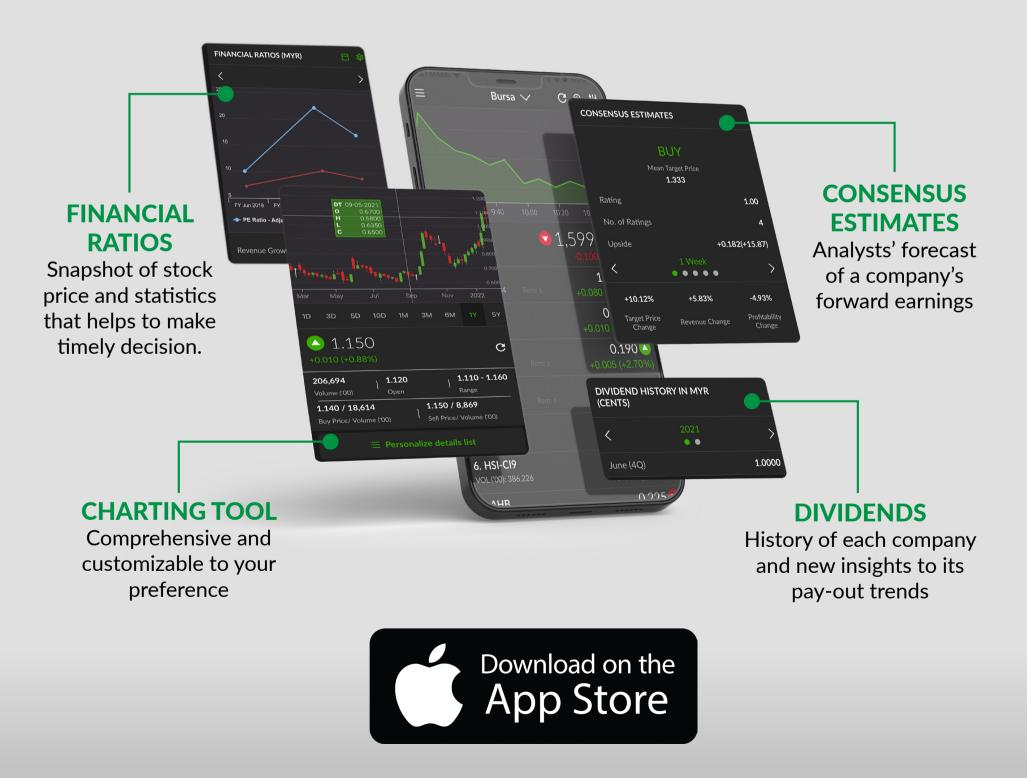


ShareInvestor App is now available on **iOS**

Gain access to free data while on the move. Keep abreast with all company's movement and price trend, and more!

Prices of companies across 7 markets	Company's key statistics and financial health	Latest company news and market movements	Recorded time and sales of every counter daily	Events Compilation of corporate actions
--	---	--	---	---

ShareInvestor Station and ShareInvestor WebPro members rejoice! Log in and access even more features:



MSWG-UKM RESEARCH: ROOM FOR IMPROVEMENT BECKONS FOR AGM CONDUCT BY PLCS



Devanesan Evanson

Chief Executive Officer, Minority Shareholders Watch Group

n effective two-way communication between public listed companies (PLCs) and their shareholders is essential to create a transparent environment for businesses to thrive. In fact, the board of PLCs should ensure effective, transparent, and regular communication with its stakeholders. Such communication or interaction channel allows stakeholders to communicate their views, feedback or complaints appropriately. Principle C of the Malaysian Code on Corporate Governance (MCCG) 2021 highlights that a company should have an ongoing engagement and communication with stakeholders to facilitate mutual understanding of objectives and expectations. Such engagement allows stakeholders to be aware of the company's business, its policies on governance, the environment, and its social responsibility.

For minority shareholders, the annual general meeting (AGM) is one of the best platforms for them to raise their concerns or to channel the grouses that they have in relation to PLCs that they have invested in. Concerned stakeholders

FROM THE OBSERVER

should therefore prepare themselves by getting to know issues related to the company's appointment or re-appointment of directors and remuneration policy. In addition, they should also peruse the annual report, the adoption of corporate governance best practices and sustainability/ESG best practices, the external audit report, risk management and internal audit issues, and anti-corruption policies and practices. Moreover, stakeholders, especially minority shareholders, can play their role to query the board during AGMs if they are dissatisfied with the company's governance and performance, or rather, the non-performance. On their part, board members of PLCs and the respective board sub-committees cannot simply ignore issues raised by shareholders, especially minority shareholders.

FRIDAY APRIL 15, 2022 Invest | 17

MCCG 2021 further highlights that the board must ensure that shareholders are able to participate in all sessions and engage with them throughout the meeting. Companies may provide better facilities such as new technology for virtual communication, multimedia presentation, and better cyber-hygiene at general meetings. The actual practice, however, is far from perfect as evident from the findings of our recent study entitled Report on 2020 Annual General Meeting of Public Listed Companies. This research was jointly undertaken by MSWG and the Universiti Kebangsaan Malaysia's Centre for Governance Resilience and Accountability Studies.

Some concerns on the current AGM practices relating to three areas were highlighted in this report, namely:

QUESTIONS AND ANSWERS (Q&A)

The MSWG-UKM study highlighted the importance of allowing both the (i) calling for questions from shareholders prior to the AGM; and (ii) allowing of sufficient time to take questions during the AGM.

In this regard, it is inevitable that the presentation made by the management and questions posed by shareholders, and the answers provided during the meeting, could trigger additional questions from shareholders. Secondly, companies can consider using virtual platforms available in the market such as Zoom, Webex or Microsoft Teams with a

FROM THE OBSERVER

chat function as an engagement platform.

Companies should respond to the Q&A – either posted by the shareholders or MSWG before or during the AGMs. Better PLCs can choose to adopt the practice of uploading Q&A transcripts of all submitted questions and their responses onto their respective corporate websites following the conclusion of their AGMs (not later than 30 days after the AGM). This initiative to respond indicates that the board values shareholders' questions and comments on the company's performance. In fact, companies should provide enough time for shareholders to submit questions to ensure active participation by shareholders. It is acknowledged that some companies group the questions received from shareholders if they are alike in nature. However, the grouping method may lead to the overlooking of some questions. Therefore, if a company is considering the grouping approach, it should be made clear in advance with reasons for this approach - which normally is to save time and avoid repetitive questions.

BOARD ATTENDANCE

Principle A of the MCCG 2021 indicates that the board is collectively responsible for the long-term success of a company and the delivery of sustainable value to its stakeholders. It boils down to the Chairman of the board who is responsible for instilling good corporate governance practices, leadership and effectiveness in meeting the company's goals and objectives. Given that the board's engagement with the shareholders is important, the Chairman must ensure that all board members are present at the AGM so that all questions raised by the shareholders can be answered during the AGM itself as some of the other directors may be in a better position to address the shareholders queries.

ROLE OF CHAIRMAN AT AGM

The Chairman should play an exemplary role on all occasions during the AGM. Thus, it is important for the Chairman to chair the AGM as required by the Companies Act 2016 and take responsibility for

FROM THE OBSERVER

all strategic matters presented and discussed in the meeting. The Chairman should also be seen as a person of high integrity. Therefore, he/she should not be allowed to propose his/her own re-election or reappointment or even propose any resolutions in which he/she has an interest in.

FRIDAY APRIL 15, 2022 **Invest** | 19

OF PHYSICAL, VIRTUAL, HYBRID AGMS

Following the advent of the COVID-19 pandemic outbreak in 2020, the MSWG-UKM findings reveals that out of 280 PLCs assessed, 67.5% (n=189) had fully virtual meetings whereas 32.5% (n=91) had physical meetings. These physical meetings were held in Penang, Klang Valley, Johor, Perak, Melaka, Negeri Sembilan and Sarawak. Fully virtual meetings are general meetings that are conducted online without a physical venue. The only venue involved in the conduct of a fully virtual general meeting is the broadcast venue where only the essential individuals are physically present. The essential individuals would include the chairperson of the general meeting, board members, the CEO, the chief financial officer, the company secretary, the auditor, the scrutineer, and those providing audio and visual support for the meeting. All shareholders in a fully virtual general meeting participate in the meeting remotely.

It is also worthwhile noting that the advocated best practice in the MCCG is a hybrid general meeting. This is conducted at a physical meeting venue with shareholders physically present while at the same time it is also broadcast virtually for the benefit of shareholders who prefer to attend and vote at the meeting remotely.

Click here for more findings (especially statistics) from the **Report on 2020 Annual General Meeting of Public Listed Companies**. To re-cap, this publication is a follow up to our 2015 study entitled Report of AGM Practices by Malaysian Companies. These publications are intended to facilitate the conduct of better AGMs by Bursa Malaysia-listed companies.

This article appeared in the The Observer, a weekly newsletter published by The Minority Shareholders Watch Group (MSWG) and reproduced here with their permission.

Do follow MSWG's Twitter account at @MSWGMalaysia and share your thought on their tweets from time to time.


SHARE INVESTOR WEBPR

Smiley Grid

Are you struggling to analyse financial information? Do you find financial data overwhelming?

Worry not, introducing our NEW feature, Smiley Grid

Smiley Grid makes the Factsheet fast and easy to understand. It is a shortcut where key financial data have now been interpreted for you, and presented in easy-to-understand, colour coded icons.



With just a glance, you can easily identify strong or weak areas of a particular counter.

We do the analysis so you can make faster decisions.

Financial	Analysis			
	Revenue Growth Decreasing revenue in last 3 years		Ý	Profit Growth Increasing profit in latest year (with last 2 profitable years)
-MOQ	Piotroski F Score The company has above average financial strength (Piotroski F-Score of 6-7)	\odot	0	Debt to Cashflow High debt to cash flow for most recent year
	Free Cash Flow Negative free cash flow for two years or more		×	Gross Profit Margin Consistently good gross profit margin of 20%-40% for 3 years
	Net Earnings Margin High net profit margin of at least 20% for most recent year	٢	ġ	Net Earnings Margin Net profit margin is decreasing by 5% a year over the past 60 months.

Sign up for our 9 Days Free Trial and give it a try

9-Days FREE TRIAL WORTH (RM 9)

SHARIAH HOT STOCKS

Price & Volume Distribution Charts (as at Yesterday)

DEFINITION: Shariah compliant stocks with Technical Analysis showing 5-days & 10-days Moving Average Price below Yesterday's Close over past 3 days and with Volume Spike.

CHART GUIDE: Volume Distribution Chart is a statistical interpretation of the current sentiment on each stock in graphical format. The highest bar categorized as >150k is likely to be traded by institutions or super dealers, while the lowest bar categorized as <15k usually represents retail investors. "Buy Up" refers to more buyers snatching up the lots queued at selling price. "Sell Down" refers to sellers selling their shares to the buying queue



A. Criteria > click Add Criteria

Below Close

Below Close

TA)>select BURSA>add criteria

• Technical Analysis Conditions tab select (i) Moving Average Below Close (ii) Volume Spike

ShareInvestor WebPro > Screener > Market Screener (FA &

Fundamental Analysis Conditions tab >select (iii) Revenue
Prices & Other Conditions tab > select (iv) Is Shariah Compliant Technical Analysis Conditions tab select (v) Moving Average

Technical Analysis Conditions tab select (vii) Moving Average

- - price for type (3) days
 - Last Done Price select (more than) type (0.3)
 - price for type (3) days
- B. Conditions (Criteria Filters)
- 1. Moving Average Below Close select (MA) type (5) below close price
- for type (3) days 2. Volume Spike - Volume type (1) greater than type (5) days average 3. Revenue ("000) - select (more than) type (1) for the past select (1)
- financial year(s)
- 4. Is Shariah Compliant select Yes 5. Moving Average Below Close - select (MA) type (10) below close
 - - 7. Moving Average Below Close select (EMA) type (5) below close
- (Shariah Hot Stocks) > click Create > click Save Template as > select Shariah Hot Stocks >
- > Sort By: Select (Vol) Select (Desc)
- Volume Distribution

PETRONAS CHEMICALS GROUP BERHAD (5183)





SOUTH MALAYSIA INDUSTRIES BERHAD (4375)

C² Chart





PRESS METAL ALUMINIUM HOLDINGS BERHAD (8869)





Disclaimer: The information on this page is provided as a service to readers. It does not constitute financial advice and/or any investment recommendations. Past performance is not indicative of future

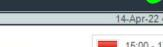
> click Save Template > Create New Template type

TUTORIAL VIDEO

- > Mouse over stock name > Charts > click C² Charts or



Technical Analysis



Analysis

Analysis

Analysis

COMPANY SPOTLIGHT

FRIDAY APRIL 15, 2022 **Inveșt** | 22

COMPANY BACKGROUND

Ekovest Berhad engages in investment holding, civil engineering and building works. The Company's segments include construction operations, property development, toll operations, plantation, food and beverages and property investment.



Select Counter: Bursa V EKOVEST (8877.MY)	View					
EKOVEST EKOVEST BHD						Updated at 14 Apr 2022 16:59
Last (MYR): 0.485 👚	Change: +0.035		High: 0.490	6	Remarks: s 👔	
	Change (%): +7.78		Low: 0.450			
Open	0.450		Yesterday's C		0.450	
Buy Price	0.485		Sell Price		0.490	
Buy Volume ('00)	250		Sell Volume (*		22,208	
Cumulative Volume ('00)	479,047		Cumulative Va	alue 2	22,733,733	
Financial Analysis						
Revenue Growth Revenue up and down in past years		:	Ý	Profit Growth Decreasing profit for last 2 consecutive years (with last 3 profitable	years)	:
More Piotroski F Score The company has above average financial strength (Piotr	oski F-Score of 6-7)	\odot	٩	Dividend Payout No dividend paid in most recent year but dividends paid in prior year	ars	
Debt to Assets High debt to assets for most recent year				Debt to Cashflow High debt to cash flow for most recent year		
Bebt to Equity High debt to equity for most recent year		:	*	Gross Profit Margin Consistently good gross profit margin of 20%-40% for 3 years		٢
Net Earnings Margin Low net profit margin for 3 years						



Watch Out

Be Alert

Key Statistics with Total Shareholder Returns

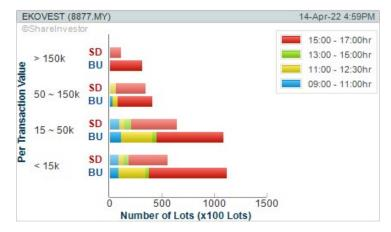
C Excellent

Good Good

Period		Dividend Received	Capital Appreciation	Total Shareholder Return		
	5 Days		+0.035	-	+7.78 %	
Sho <mark>rt Term Return</mark>	10 Days		+0.055		+12.79 %	
	20 Days	2	+0.055		+12.79 %	
Medium Term Return 6 Months 1 Year	3 Months	÷	+0.050		+11.49 %	
	6 Months	÷	+0.070		+16.87 %	
	1 Year	·	+0.005		+1.04 %	
	2 Years	0.005	+0.015		+4.26 %	
ong Term Return	3 Years	0.015	-0.065		-9.09 %	
	5 Years	0.045	-0.845		-60.15 %	
Annualised Return	Annualised				-16.81 %	



Volume Distribution Chart



Disclaimer: The information on this page is provided as a service to readers. It does not constitute financial advice and/or any investment recommendations. Past performance is not indicative of future results. We assume no liability for damages resulting from or arising out of the use of such information. It would be best if you did your own research to make your personal investment decisions wisely or consult a licenced investment advisor.

FRIDAY APRIL 15, 2022 Invest | 23

COMPANY ANALYSIS AT YOUR FINGERTIPS

Click the Analysis buttons to access the Factsheets of any company featured on the Hot Stocks, Momentum-Up, Up-Trending, Growth and Dividend Stocks pages.

Invest with knowledge



SHARIAH MOMENTUM UP STOCKS

Invest |24

Price & Volume Distribution Charts (as at Yesterday)

Technical Analysis

DEFINITION: Shariah compliant stocks with Technical Analysis showing Bullish Momentum and Price Uptrend. The share price closed at the highest price yesterday. The typical price was higher than the previous day's typical price.

CHART GUIDE: Volume Distribution Chart is a statistical interpretation of the current sentiment on each stock in graphical format. The highest bar categorized as >150k is likely to be traded by institutions or super dealers, while the lowest bar categorized as <15k usually represents retail investors. "Buy Up" refers to more buyers snatching up the lots queued at selling price. "Sell Down" refers to sellers selling their shares to the buying queue.



ShareInvestor WebPro > Screener > Market Screener (FA & TA)>select BURSA>add criteria A. Criteria

- > click Add Criteria • Fundamental Analysis Conditions tab >select (i) Revenue • Technical Analysis Conditions tab select (ii) Average Volume Prices & Other Conditions tab > select (iii) Last Done Price.
- Prices & Other Conditions tab > select (iv) Is Shariah Compliant Technical Analysis Conditions tab select (v) RSI Overbought
- Technical Analysis Conditions tab select (vi) Moving Average **Below Close**
- Technical Analysis Conditions tab select (vii) CCI Overbought

B. Conditions (Criteria Filters)

- 1. Revenue ("000) select (more than) type (1) for the past select (1) financial year(s) 2. Average Volume - type (1) days average volume greater than type
- 3. Last Done Price select (more than) type (0.3) 4. Is Shariah Compliant - select Yes
- 5. RSI Overbought select RSI 1 above 99 for 1 days
- 6. Moving Average Below Close select (MA) type (10) below close price for type (1) days
- 7. CCI Overbought select CCI (2) above (0) for (1) days
- > click Save Template > Create New Template type
- (Shariah Momentum Up Stocks) > click Create click Save Template as > select Shariah Momentum
- Up Stocks > click Save click Screen Now (may take a few minutes)
- Sort By: Select (Vol) Select (Desc) Mouse over stock name > Charts > click C² Charts tab
- or Volume Distribution

Analysis

Analysis

Analysis

EKOVEST BERHAD (8877)



WIDAD GROUP BERHAD (0162) C² Chart



<u>، مەمەر يەر ئالىلىلىلىدىنى بەر بىلىكىنى بىلىكىنى بىلىلىكىنىكىنىكىنىكىنىكىنىكىنىكىنىكىنىكى بەر بىلىكىنىچ</u>





KPOWER BERHAD (7130) C² Chart





400

600

200

Number of Lots (x100 Lots)

0

Disclaimer: The information on this page is provided as a service to readers. It does not constitute financial advice and/or any investment recommendations. Past performance is not indicative of future

Per Transaction

Stock Scanning

→Technical Analysis
 (TA) Market Scanner
 →Fundamental Analysis
 (FA) Market Scanner

Monitoring

→Portfolio
 →Stock Alerts
 →Price Spread
 Calculator

Market Data

Invest |25

FRIDAY APRIL 15, 2022

BURSASTATION

➡Equities➡Derivatives

Professional

Charts

- →Intraday Charts
 →Interactive Charts
- Historical Charts
- Volume Distribution Charts

Be The Intelligent Investor

Analyse.

Scan.

Chart.

Fundamentals

→Factsheets
 →Financials
 →Insider Trades



- →Streaming Prices
- →Time & Sales
- →Trade Summary Matrix
- →Quote Movements
- →5 Levels Market Depth
- Historical Price Download

Brought to you as a collaborative effort by ShareInvestor and Bursa Malaysia, **BursaStation Professional** is designed with you, the user, in mind, as a user-friendly yet full of powerful features that will appeal to investors/traders who need instant access to fundamental, technical, and trading data, anytime, anywhere. **BursaStation Professional** is a state-of-the-art Stock Market Tracker with Charting Software that places in your hands the power to make better investment decisions.

CLICK HERE TO START YOUR 14-DAYS FREE TRIAL

NON SHARIAH HOT STOCK

FRIDAY APRIL 15, 2022

Price & Volume Distribution Charts (as at Yesterday)

DEFINITION: Stocks with Technical Analysis showing 5-days & 10-days Moving Average Price below Close over past 1 days and with Volume Spike

CHART GUIDE: Volume Distribution Chart is a statistical interpretation of the current sentiment on each stock in graphical format. The highest bar categorized as >150k is likely to be traded by institutions or super dealers, while the lowest bar categorized as <15k usually represents retail investors. "Buy Up" refers to more buyers snatching up the lots queued at selling price. "Sell Down" refers to sellers selling their shares to the buying queue.



select BURSA > add criteria A. Criteria

- click Add Criteria
 Technical Analysis Conditions tab select (i) Moving Average
- Below Close (ii) Volume Spike Fundamental Analysis Conditions tab >select (iii) Revenue

ShareInvestor WebPro > Screener > Market Screener (FA & TA) >

- Prices & Other Conditions tab > select (iv) Is Shariah Compliant
 Technical Analysis Conditions tab select (v) Moving Average
- Below Close
- Prices & Other Conditions tab > select (vi) Last Done Price
 Technical Analysis Conditions tab select (vii) Moving Average
- Iechnical Analysis Conditions tab select (VII) Moving Average
 Below Close

B. Conditions (Criteria Filters)

- Moving Average Below Close select (MA) type (5) below close price for type (3) days
 Volume Spike - Volume type (1) greater than type (5) days average
- 3. Revenue ("000) select (more than) type (1) for the past select (1) financial year(s)
- 4. Is Shariah Compliant select NO
 5. Moving Average Below Close select (MA) type (10) below close
- price for type (1) days
- 6. Last Done Price select (more than) type (0.3)
 7. Moving Average Below Close select (EMA) type (5) below close price for type (1) days

 > click Save Template > Create New Template type (Non-Shariah Hot Stocks) > click Create

- click Save Template as > select Non-Shariah Hot
- Stocks > click Save > click Screen Now (may take a few minutes) Sort By: Select (Vol) Select (Desc)
- Mouse over stock name > Charts > click C² Charts tab or Volume Distribution

Analysis

Analysis

Analysis

14-Apr-22 4:53PM

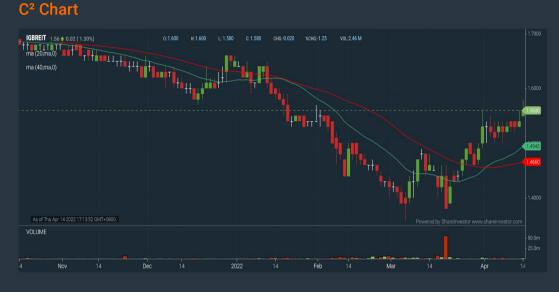
Today

1 day ago

2 days ago 3 days ago

4 days ago

IGB REAL ESTATE INV TRUST (5227)



HONG LEONG BANK BERHAD (5819) C² Chart





BRITISH AMERICAN TOBACCO (M) (4162) C² Chart





BAT (4162.MY)

> 150k

50~150k

15~50k

< 15k

Transaction Value

Per.

SD

BU

SD

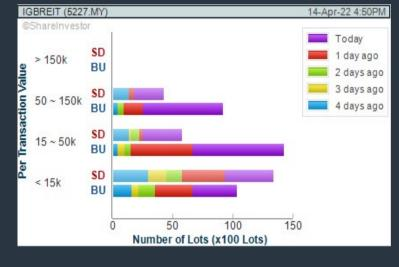
BU

SD

BU

SD

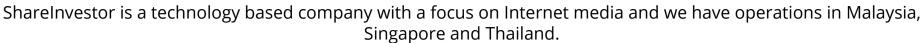
BU



Technical Analysis

Invest |26

CAREER WITH US



We are the market leader in providing a combination of market data, analysis and news on various platforms to traders and investors.

Our websites include <u>www.shareinvestor.com</u> and <u>www.bursastation.com</u>. More information about our products and services can be found at <u>www.shareinvestorholdings.com</u>

We're looking for Drupal Developers who will be in charge of front-end development and back-end/module development. This role requires expertise in PHP, HTML, CSS, JS, and an eye for design aesthetics. The candidates should be familiar and have a passion working with content management systems.

Interested candidates are encouraged to apply with full resume, present and expected salary and a recent photograph.

Please send these to <u>hr.my@shareinvestor.com</u> for processing. ShareInvestor regrets that only shortlisted candidates shall be notified.

Drupal Developers (2 vacancies)

Job Responsibilities:

- Active participation in all UI / UX decisions
- Contribute actively to the continuous development and maintenance of development projects
- Enhance Drupal development quality
- Provide solutions to issues and suggestions for improvements.
- Designing and implementing new features to the system
- Ensuring optimal performance

Required Skills:

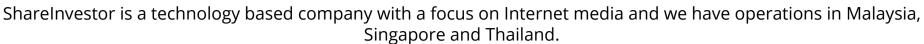
- At least 3 years of Drupal Theming and Front-End Development experience
- Proficient in PHP, HTML5/XHTML, CSS, Javascript, jQuery, AJAX, XML, Json
- Good Diploma/Degree in Computer Science/Computer Engineering.
- Experience working with Drupal's main modules, such as CTools, Views, Rules, Webform, and so on
- Ability to create custom Drupal modules
- Strong troubleshooting skills to fix bugs

Benefits:

- Career & growth opportunities
- Interesting projects
- Medical Insurance
- Incentives



CAREER WITH US



We are the market leader in providing a combination of market data, analysis and news on various platforms to traders and investors.

Our websites include <u>www.shareinvestor.com</u> and <u>www.bursastation.com</u>. More information about our products and services can be found at <u>www.shareinvestorholdings.com</u>

We are looking for Developers to join our team, in a challenging, yet fun and fulfilling environment. The successful applicants will leverage on the latest Internet technologies to help create financial applications and platforms for investors, listed companies and financial institutions. Fresh graduates are welcome to apply.

Interested candidates are encouraged to apply with full resume, present and expected salary and a recent photograph.

Please send these to <u>hr.my@shareinvestor.com</u> for processing. ShareInvestor regrets that only shortlisted candidates shall be notified.

Ruby on Rails Developer (1 vacancy)

Responsibilities:

- Develop quality web-based software modules on schedule with a focus on Ruby and Ruby on Rails applications.
- Explore and utilize the latest web-based technologies.
- Document design specifications, logic concepts and module description.
- Maintain and enhance existing web-based applications.

Requirements:

- Experience in web-based programming/scripting is essential. Candidate must be able to explain clearly technical aspects of his/her past experiences and projects.
- Passion for programming and desire to learn new languages like Go.
- Good Diploma/Degree in Computer Science/Computer Engineering.
- Able to work well in a team and be able to follow documentation and coding standards.
- Knowledge in any of the following would be an added advantage
- Ruby and Ruby on Rails Framework
- Javascript and jQuery library
- Go
- Perl

Responsibilities:

- Deliver quality software modules on schedule.
- Document design specifications, conceptions, module description.
- Maintain and enhance existing applications.

Requirements:

- Passion for programming and desire to learn.
- Good Diploma/Degree in Computer Science/Computer Engineering.
- Skills in C++ is essential.
- Experience with Visual Studio, networking stack and Golang would be an advantage.
- Proactive, resourceful and self-motivated with strong analytical skills.
- Good interpersonal, written and communication skills.
- Able to work with little supervision.

Application Developer (C++/STL) (1 vacancy)

UP TRENDING STOCKS

FRIDAY APRIL 15, 202



Technical Analysis

Price & Volume Distribution Charts (Over 5 trading days as at Yesterday)

DEFINITION: Stocks with Technical Analysis showing Bullish Momentum and Price Uptrend

CHART GUIDE: Volume Distribution Chart is a statistical interpretation of the current sentiment on each stock in graphical format. The highest bar categorized as >150k is likely to be traded by institutions or super dealers, while the lowest bar categorized as <15k usually represents retail investors. "Buy Up" refers to more buyers snatching up the lots queued at selling price. "Sell Down" refers to sellers selling their shares to the buying queue.



ShareInvestor WebPro > Screener > Market Screener (FA & TA) > select BURSA > add criteria A. Criteria > click Add Criteria

- Fundamental Analysis Conditions tab >select (i) Revenue
 Technical Analysis Conditions tab select (ii) Moving Average Below Close
 Technical Analysis Conditions tab select (iii) Average Volume
- Prices & Other Conditions tab > select (iv) Last Done Price
 Technical Analysis Conditions tab select (v) Moving Average Below Close
- Technical Analysis Conditions tab select (v) Moving Average Bullish Crossover
- B. Conditions
 1. Revenue select (more than) type (1) for the past select (1) financial year(s)
 2. Moving Average Below Close select (MA) type (20) below close
- price for type (1) days 3. Average Volume - type (5) days average volume type (10000) lots
- 4. Last Done Price select (more than) type (0.3) 5. Moving Average Below Close - select (MA) type (10) below close
- 6. Moving Average Bullish Crossover select (MA) type (5) crossed above select (MA) type (10)

Per


> click Save Template > Create New Template type (Non-Shariah Up-Trending Stocks) > click Create Click Save Template As > select Non-Shariah Up Trending Stocks > click Save

- > click Screen Now (may take a few minutes) Sort By: Select (Vol) Select (Desc)
- Mouse over stock name > Charts > click C² Charts tab or Volume Distribution

Analysis

Analysis

Analysis

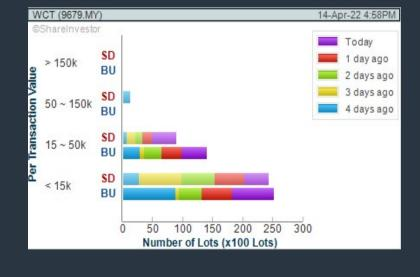




WCT HOLDINGS BERHAD (9679)

C² Chart





AJIYA BERHAD (7609)

C² Chart



Disclaimer: The information on this page is provided as a service to readers. It does not constitute financial advice and/or any investment recommendations. Past performance is not indicative of future results. We assume no liability for damages resulting from or arising out of the use of such information. It would be best if you did your own research to make your personal investment decisions

 HEVEA (5095.MY)
 14-Apr-22 4:59PM

 ©ShareInvestor
 Today

 > 150k
 BU

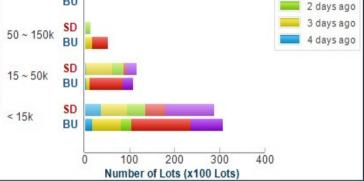
 50 ~ 150k
 SD

 BU
 3 days ago

 15 ~ 50k
 SD

 BU
 SD

 15 ~ 50k
 BU



GROWTH STOCKS

Price & Total Shareholder Return (as at Yesterday)

DEFINITION: Company revenue is growing and making good quality of earnings with positive Free Cash Flow.

CHART GUIDE: Total Shareholder Return (TSR) combines share price appreciation and distributions paid to show the total return to the shareholder expressed as a percentage.



SHAREINVESTOR WEBPR step-by-step GUIDE

ShareInvestor WebPro > Screener > Market Screener (FA & TA) > select BURSA > add criteria A.Criteria

- (ii) Revenue Growth, (iii) Gross Profit (Earnings) Margin, (iv) Quality of Earnings, (v) Total Shareholder Returns > click Add Criteria 2. Fundamental Analysis Conditions tab >select (vi) Total Share-
- holder Returns > click Add Criteria

B.Conditions (Criteria Filters)

- 1.Free Cash Flow select (more than) type (1) for the past select (1) financial year(s)
- 2. Revenue Growth select (more than) type (1) for the past select (1) financial year(s) 3. Gross Profit (Earnings) Margin - select (more than) type (30) % for
- the past select (1) financial year(s) 4. Quality of Earnings - select (more than) type (1) for the past select
- (1) financial year(s) 5.Total Shareholder Return – select (more than) type (5) % for the past select (3) financial year(s)

KOSSAN (7153.MY)

Period

Period

Short Term Return

Term Return

Long Term

Return

3 Years

5 Years

Annualised

Dividend

6. Total Shareholder Return - - select (more than) type (5) % for the past select (5) financial year(s)



Invest |30

Fundamental Analysis

- > click Save Template > Create New Template type (Growth Companies) > click Create > click Save Template as > select Growth Companies >
- click Save > click Screen Now (may take a few minutes) > Sort By: Select (Revenue Growth) Select (Desc)
- > Mouse over stock name > Factsheet > looking for Total Shareholder Return

Analysis

Analysis

Analysis

+68.12 %

+27.19 %

+4.93 %

Total Shareholder Return

ES CERAMICS TECHNOLOGY BERHAD (0100)



Period		Dividend Received	Capital Appreciation	Total Shareholder I	Return
	5 Days		-0.005		-1.49 %
Short Term Return	10 Days		-0.015	I.	-4.35 %
	20 Days		+0.025	10	+8.20 %
Medium Term Return	3 Months		-0.065		-16.46 %
	6 Months		-0.075		-18.52 %
Return	1 Year	0.040	-0.490		-54.88 %
	2 Years	0.050	+0.200		+192.31 9
Long Term Return	3 Years	0.056	+0.257	8	+428.77 %
	5 Years	0.068	+0.097	-	+70.82 %
Annualised Return	Annualised		14		+11.30 %

KOSSAN RUBBER INDUSTRIES BERHAD (7153)



MENANG CORPORATION (M) BERHAD (1694)





MENANG (1694.MY) Dividend Capital Total Shareholder Return 5 Days -0.040 -6.45 % 10 Days -0.020 1 -3.33 % 20 Days -0.050 -7.94 % 3 Months +0.065 +12.62 % -0.51 % 6 Months -0.003 +21.85 % 1 Year +0.104 +138.68 % 2 Years +0.337

+0.235

+0.124

Disclaimer: The information on this page is provided as a service to readers. It does not constitute financial advice and/or any investment recommendations. Past performance is not indicative of future

DIVIDEND STOCKS

Price & Total Shareholder Return (as at Yesterday)

DEFINITION: Company is paying out dividend with low or moderate leverage.

CHART GUIDE: Total Shareholder Return (TSR) combines share price appreciation and distributions paid to show the total return to the shareholder expressed as a percentage.



ShareInvestor WebPro > Screener > Market Screener (FA & TA) > select BURSA > add criteria A. Criteria > click Add Criteria

- Fundamental Analysis Conditions tab >select (i) Dividend Yield Fundamental Analysis Conditions tab >select (ii) Dividend Payout
- (Historical) Fundamental Analysis Conditions tab >select (iii) Total Debt To
- Equity Fundamental Analysis Conditions tab >select (iv) Total Share-
- holder Returns
- Fundamental Analysis Conditions tab >select (v) Total Shareholder Returns
- Fundamental Analysis Conditions tab / >select (vi) CAGR of Dividend Per Share
- Fundamental Analysis Conditions tab >select (vii) CAGR of Dividend Per Share

B. Conditions (Criteria Filters)

- 1. Dividend Yield select (more than) type (1) % for the past select (1) 2. Dividend Payout (Historical) - select (between) type (0.5) to type (1)
- times for the past select (1) financial year(s) 3. Total Debt to Equity - select (less than) type (1) for the past select (1) financial year(s)
- 4. Total Shareholder Return - select (more than) type (5) % for the
- past select (3) financial year(s) 5. Total Shareholder Return - - select (more than) type (5) % for the past select (5) financial year(s)

- 6. CAGR of Dividend Per Share - select (less than) type (30) % for the past select (5) financial year(s) 7. CAGR of Dividend Per Share - – select (more than) type (1) % for the past select (5) financial year(s)
- > click Save Template > Create New Template type (Dividend Companies) > click Create
- > click Save Template as > select Dividend Companies >
- > click Screen Now (may take a few minutes) > Sort By: Select (Dividend Yield) Select (Desc)
- > Mouse over stock name > Factsheet > looking for Total Shareholder Return



UCHI TECHNOLOGIES BERHAD (7100)



UNITED PLANTATIONS BERHAD (2089) C² Chart



Period		Dividend Received	Capital Appreciation	Total Shareholder Ret	ILU
	5 Days	100	+0.020	1	+0.65
Short Term Return	10 Days	10.00	+0.080	21	+2.67
	20 Days	1940	+0.150		+5.12
	3 Months	100	+0.020		+0.65
Medium Term Return	6 Months	0.090	-0.050		+1.28
Retarn	1 Year	0.185	-0.060		+3.98
	2 Years	0.345	+0.810		+50.88
Lon <mark>g Term</mark> Return	3 Years	0.490	+0.280	-	+27,50
	5 Years	0.890	+1.477		+147.66
Annualised Return	Annualised	12	2	-	+19.89



BURSA MALAYSIA BERHAD (1818)

C² Chart



Period		Dividend Received	Capital Appreciation	Total Shareholder Re	turn
	5 Days	-	-0.150		-2.10 %
Short Term Return	10 Days		-0.010		-0.14 %
	20 Days		+0.120		+1.75 9
Medium Term Return	3 Months	0.170	+0.590		+11.88
	6 Months	0.170	-0.780	-	-7.85 %
no tur n	1 Year	0.410	-1.710		-14.94 9
Long Term Return	2 Years	0.580	+1.290	1	+32.81
	3 Years	0.788	+0.190		+14.38
	5 Years	1.659	+0.797		+39.66
Annualised Return	Annualised	12	12	-	+6.91 %

Disclaimer: The information on this page is provided as a service to readers. It does not constitute financial advice and/or any investment recommendations. Past performance is not indicative of future

TUTORIAL VIDEO



Analysis

Analysis

Invest |31 **Fundamental Analysis**

LONG COMPANIES

DEFINITION: Top 10 stocks with Technical Analysis plus Pattern Matching by 60 pre-defined indicators by the system showing a higher probability of bullish sentiment on the share price.

ShareInvestor WebPro > Screener > Predefined TA Screens > select market BURSA > Most Long Signals > click Scan Results or mouse over each company

MALAYAN FLOUR MILLS BERHAD (3662.MY)

MFLOUR

Price updated at 14 Apr 2022 16:58

Last: 0.660	Change:	-0.005	5	Volume: 49,941
Last: 0.000	Change	(%): -0. 7	75	Range: 0.655 - 0.675
TA Scanner Resu	lts based	on historio	cal data up	to 14 Apr 2022
Condition	I	Signal		Explanation
Bollinger Band: Bullish Long Term Volatility Breakout and Trending		Long	band(33,1). 2. Volume a	ce above upper bollinger above average volume(50). volume(50) is above 300,000.
Bollinger Band: Bullish Short Term Volatility Breakout and Trending		Long	band(33,1). 2. Volume a	ce above upper bollinger above average volume(10). volume(10) is above 300,000.
	Bollinger Band: High Above Upper Bollinger Band			ve upper bollinger band(20,2). volume(5) is above 100,000.
Candlestick: Bullish	Candlestick: Bullish Engulfing		Bullish: Eng	ulfing
Donchian Channels: High Above Upper Donchian Channels		Long	High crosse Channel(14	ed above the upper Donchian ,4)
Williams %R: Bearis Williams %R	h	Short		%R(26) between 0 and -20. volume(5) is above 100,000.

ENRA GROUP BERHAD (8613.MY)

ENRA

Price updated at 14 Apr 2022 16:58

0.000	Change: -	Volume: -
Last: 0.900	Change (%): -	Range: 0.900 - 0.900

TA Scanner Results based on historical data up to 14 Apr 2022

Condition	Signal	Explanation
	orginal	Explanation
Candlestick: Bullish Kicking	Long	Bullish: Kicking
DM: Bullish Directional Movement	Long	-DI(14) crossed below +DI(14)
MA: Bullish Price Crossover	Long	 Close price crossed above MA(40) within the last 1 day. Previous day close price is below the MA(10) for the last 5 days
MACD: Bullish MACD Crossover	Long	 MACD(12,26) diff line crossed above the MACD(12,26) signal line. MACD Histogram(12,26) is above 0.
Parabolic SAR: Bearish Parabolic SAR Reversal	Neutral	 Parabolic SAR 1 day ago above close price 1 day ago for the last 5 days. Parabolic SAR below close price

CREST BUILDER HOLDINGS BERHAD (8591.MY)

CRESBLD

Price updated at 14 Apr 2022 16:50

Last: 0.535	Change: -0.025			Volume: 266
Last: 0.333	Change ((%): -4 .	46	Range: 0.530 - 0.540
TA Scanner Resul	lts based	on histor	ical data up	to 14 Apr 2022
Condition		Signal		Explanation
DM: Bullish Directional Movement		Long	-DI(14) cros	ssed below +DI(14)
Donchian Channels: High Above Upper Donchian Channels		Long	High crosse Channel(14	ed above the upper Donchian ,4)
MA: Short Term Bullish Moving Average Crossover		Long	MA(10) cro 1 day.	ssed above MA(15) within the last



FRIDAY APRIL 15, 2022

╘

CHINHIN

Price updated at 14 Apr 2022 16:52				
2 250	Change: -			Volume: 8,625
Last: 3.250	Change	ange (%): -		Range: 3.230 - 3.300
TA Scanner Resu	lts based	on historio	cal data up	to 14 Apr 2022
Condition	I	Signal		Explanation
Price: Consecutive Days Gains		Long	last 5 days	ice has been increasing over the volume(5) above 100,000.
Price: New 52 Weel	Price: New 52 Week High			ach a new 52 week high. volume(30) is above 50000.
Volume: 10 Days large value Buy Up trade		Long	by 20% for 2. 50K-100 Down by 20	ue Buy Up greater than Sell Down 10 days. K value Buy Up greater than Sell 0% for 10 days. volume(10) is above 1000000
Volume: 5 Days larg Buy Up trade	Volume: 5 Days large value Buy Up trade		by 20% for 2. 50K-100 Down by 20	ue Buy Up greater than Sell Down 5 days. K value Buy Up greater than Sell 0% for 5 days. volume(10) is above 1000000

SWIFT HAULAGE BERHAD (5303.MY)

SWIFT

Price updated at 14 Apr 2022 16:58

Last: 0.775	Change: -0.025	Volume: 73,669
Last: 0.775	Change (%): -3.13	Range: 0.775 - 0.815

TA Scanner Results based on historical data up to 14 Apr 2022

Condition	Signal	Explanation
Bollinger Band: Bullish Long Term Volatility Breakout and Trending	Long	 Close price above upper bollinger band(33,1). Volume above average volume(50). Average volume(50) is above 300,000.
Bollinger Band: Bullish Short Term Volatility Breakout and Trending	Long	 Close price above upper bollinger band(33,1). Volume above average volume(10). Average volume(10) is above 300,000.
Bollinger Band: High Above Upper Bollinger Band	Neutral	 High above upper bollinger band(20,2). Average volume(5) is above 100,000.
Candlestick: Bullish Engulfing	Long	Bullish: Engulfing
Chaikin Volatility: Increasing Chaikin Volatility	Neutral	Chaikin Volatility(10,10) has been increasing for 5 days
Donchian Channels: High Above Upper Donchian Channels	Long	High crossed above the upper Donchian Channel(14,4)
Williams %R: Bearish Williams %R	Short	1. Williams %R(26) between 0 and -20. 2. Average volume(5) is above 100,000.

Disclaimer: The information on this page is provided as a service to readers. It does not constitute financial advice and/or any investment recommendations. Past performance is not indicative of future results. We assume no liability for damages resulting from or arising out of the use of such information. It would be best if you did your own research to make your personal investment decisions wisely or consult a licenced investment advisor.





CHIN HIN GROUP PROPERTY BERHAD (7187.MY)

CHGP

Price updated at 14 Apr 2022 16:59

Last: 0.920	Change:	-0.010)	Volume: 19,500		
Last: 0.920	Change	(%): -1.	08	Range: 0.920 - 0.940		
TA Scanner Results based on historical data up to 14 Apr 2022						
Condition		Signal	Explanation			
Bollinger Band: Bullish Long		Long	1. Close price above upper bollinger			

Term Volatility Breakout and Trending	Long	 band(33,1). Volume above average volume(50). Average volume(50) is above 300,000.
Bollinger Band: Bullish Short Term Volatility Breakout and Trending	Long	 Close price above upper bollinger band(33,1). Volume above average volume(10). Average volume(10) is above 300,000.
Bollinger Band: High Above Upper Bollinger Band	Neutral	 High above upper bollinger band(20,2). Average volume(5) is above 100,000.
Donchian Channels: High Above Upper Donchian Channels	Long	High crossed above the upper Donchian Channel(14,4)
Volume: Volume Spike	Long	 Volume is more than 500% above average volume(10). Volume above 200000. Close price above 0.10
Williams %R: Bearish Williams %R	Short	1. Williams %R(26) between 0 and -20. 2. Average volume(5) is above 100,000.

FIAMMA HOLDINGS BERHAD (6939.MY)

FIAMMA

Price updated at 14 Apr 2022 16:58

1 010	Change: -	Volume: 38,679				
Last: 1.010	Change (%): -	Range: 0.990 - 1.050				
T1 O						

TA Scanner Results based on historical data up to 14 Apr 2022

Condition	Signal	Explanation
Donchian Channels: High Above Upper Donchian Channels	Long	High crossed above the upper Donchian Channel(14,4)
Price: New 52 Week High	Long	 Stock reach a new 52 week high. Average volume(30) is above 50000.
Volume: 10 Days large value Buy Up trade	Long	 1. 150K value Buy Up greater than Sell Down by 20% for 10 days. 2. 50K-100K value Buy Up greater than Sell Down by 20% for 10 days. 3. Average volume(10) is above 1000000
Volume: 5 Days large value Buy Up trade	Long	 1. 150K value Buy Up greater than Sell Down by 20% for 5 days. 2. 50K-100K value Buy Up greater than Sell Down by 20% for 5 days. 3. Average volume(10) is above 1000000
Williams %R: Bearish Williams %R	Short	1. Williams %R(26) between 0 and -20. 2. Average volume(5) is above 100,000.

AJIYA BERHAD (7609.MY)

AJIYA

 Change: -0.020
 Volume: 19,853

 Last: 1.180
 Change (%): -1.67
 Range: 1.180 - 1.230

 TA Scanner Results based on historical data up to 14 Apr 2022
 Apr 2022

Condition	Signal	Explanation					
Candlestick: Indecision Doji	Neutral	Indecision: Doji					
Donchian Channels: High Above Upper Donchian Channels	Long	High crossed above the upper Donchian Channel(14,4)					
MA: Medium Term Bullish Moving Average Crossover	Long	MA(25) crossed above MA(50) within the last 1 day.					

DAYANG ENTERPRISE HOLDINGS BERHAD (5141.MY)

DAYANG

Price updated at	14 Apr 20	22 16:56					
0.015	Change:	-0.005		Volume: 30,359			
Last: 0.915	Change	(%): -0.	54	Range: 0.905 - 0.920			
TA Scanner Resu				to 14 Apr 2022			
Condition	1	Signal		Explanation			
Bollinger Band: Bull Term Volatility Brea Trending		Long	 Close price above upper bollinger band(33,1). Volume above average volume(10). Average volume(10) is above 300,000 				
DM: Bullish Directio Movement	DM: Bullish Directional Movement			ssed below +DI(14)			
Volume: 10 Days lan Buy Up trade	Volume: 10 Days large value Buy Up trade			lue Buy Up greater than Sell Down 10 days. K value Buy Up greater than Sell 0% for 10 days. volume(10) is above 1000000			
Volume: 5 Days larg Buy Up trade	je value	Long	by 20% for 2. 50K-100 Down by 20	lue Buy Up greater than Sell Down 5 days. K value Buy Up greater than Sell 0% for 5 days. volume(10) is above 1000000			

AVILLION BERHAD (8885.MY)

AVI

Price updated at 14 Apr 2022 16:52

	Change	; -		Volume: 28,034				
Last: 0.095	Change	(%): -		Range: 0.090 - 0.100				
TA Scanner Resu	ts based	on historio	cal data up	to 14 Apr 2022				
Condition		Signal		Explanation				
Bollinger Band: Bulli Bollinger Band Supp		Long	 Low 1 day ago below lower bollinger band(20,2). Close above close 1 day ago. Average volume(5) is above 100,000. 					
Bollinger Band: High Upper Bollinger Ban	Neutral	 High above upper bollinger band(20,2). Average volume(5) is above 100,000. 						
DM: Bullish Direction Movement	nal	Long	-DI(14) crossed below +DI(14)					
MACD: Bullish MAC Crossover	Long	 MACD(12,26) diff line crossed above t MACD(12,26) signal line. MACD Histogram(12,26) is above 0. 						
RSI: Short Term RSI Crossover	50 Bullish	Long	 RSI(20) crossed above 50 within the lat 1 day and RSI(20) 1 day ago below 50 for the last 5 days. 2. Volume above average volume(125). Average volume(5) is above 100,000. 					

Disclaimer: The information on this page is provided as a service to readers. It does not constitute financial advice and/or any investment recommendations. Past performance is not indicative of future results. We assume no liability for damages resulting from or arising out of the use of such information. It would be best if you did your own research to make your personal investment decisions wisely or consult a licenced investment advisor.

Condition	Signal	Explanation					
Volume: 10 Days large value Buy Up trade	Long	 1. 150K value Buy Up greater than Sell Down by 20% for 10 days. 2. 50K-100K value Buy Up greater than Sell Down by 20% for 10 days. 3. Average volume(10) is above 1000000 					
Volume: 5 Days large value Buy Up trade	Long	 1. 150K value Buy Up greater than Sell Down by 20% for 5 days. 2. 50K-100K value Buy Up greater than Sell Down by 20% for 5 days. 3. Average volume(10) is above 1000000 					

BROKERS' CALL

Week: 8 - 14 April 2022

FRIDAY APRIL 15, 2022 Invest | 34

More Brokers' Call

APEX See More	Call	Target Price	Release Date
Kronologi Asia Berhad (0176)	BUY	RM0.68	13 Apr 2022
CGS CIMB See More	Call	Target Price	Release Date
Axis Real Estate Investment Trust (5106)	BUY	RM2.34	12 Apr 2022
KENANGA See More	Call	Target Price	Release Date
SWIFT Haulage Berhad (5303)	OUTPERFORM	RM1.01	12 Apr 2022
RHB Bank Berhad (1066)	OUTPERFORM	RM6.95	14 Apr 2022
MALACCA SECURITIES SDN BHD	Call	Target Price	Release Date
See More		·	· ·
OSK Holdings Berhad (5053)	BUY	RM1.41	13 Apr 2022
MIDF See More	Call	Target Price	Release Date
Unisem (M) Berhad (5005)	BUY	RM4.33	08 Apr 2022
YTL Power International Bhd (6742)	BUY	RM0.96	11 Apr 2022
Axis Real Estate Investment Trust (5106)	BUY	RM2.08	12 Apr 2022
MY E.G. Services Berhad (0138)	BUY	RM1.21	13 Apr 2022
UOB KAYHIAN See More	Call	Target Price	Release Date
Country Heights Holdings Bhd (5738)	BUY	RM1.89	08 Apr 2022
Hexza Corporation Berhad (3298)	BUY	RM1.17	11 Apr 2022
IGB Real Estate Investment Trust (5227)	BUY	RM1.90	12 Apr 2022
UEM Edgenta Berhad (1368)	BUY	RM2.09	13 Apr 2022
British American Tobacco (Malaysia) Berhad (4162)	BUY	RM16.20	14 Apr 2022

Disclaimer: Inve\$t does not accept any liability whatsoever for any direct, indirect or consequential losses (including loss of profit) or damages that may arise from the use of information or opinions in this publication. The information and opinions in Inve\$t are not to be considered as an offer to sell or buy any of the securities discussed. Opinions expressed are subject to change without notice. The Brokers may, from time to time, have interests or positions in the securities mentioned. For the full report on each item listed on this page, please visit https://www.shareinvestor.com/my/brokers_call.

ON: Insider Activity shows the trades made by substantial shareholders or directors of the company. Purchases by the directors and company share buyback may indicate the share price is undervalued and brings confidence to the price trend of the share price.



ShareInvestor WebPro > Fundamental > Insider Trades > click Search tab > Select Bursa > click Stock name > scroll up and leave at <Select Counter> Type Date Range for Announcement Date > click Search

Invest |35

Notice Period is 03 April 2	2022 - 09 Ap	oril 2022				Notice Period is 03 April 2022 - 09 April 2022						
Effective Change Date	Stock	Buyer/ Seller Name [Classification]	Bought / (Sold) ['000]	No. of S After T ['00	rade	Effective Change Date	Stock	Buyer/ Seller Name [Classification]	Bought / (Sold) ['000]	No. of S After 1 ['00	Trade	
	Name		Total	Total	- % Held		Name	buyer seller Name [classification]	Total	Total	% Held	
01 Apr 2022 - 04 Apr 2022	3A	MR TEO KWEE HOCK [SSH]	35	47,293	9.647	30 Mar 2022 - 01 Apr 2022	BOILERM	CBG (L) FOUNDATION [SSH]	649	268,447	52.02	
05 Apr 2022 - 05 Apr 2022	ABMB	EMPLOYEES PROVIDENT FUND BOARD [SSH]	-849	189,672	12.252	30 Mar 2022 - 01 Apr 2022	BOILERM	QL RESOURCES BERHAD [SSH]	649	268,447	52.02	
04 Apr 2022 - 04 Apr 2022	ABMB	EMPLOYEES PROVIDENT FUND BOARD [SSH]	-524	190,521	12.307	31 Mar 2022 - 31 Mar 2022	BURSA	EMPLOYEES PROVIDENT FUND BOARD [SSH]	34	74,313	9.182	
01 Apr 2022 - 01 Apr 2022	ABMB	EMPLOYEES PROVIDENT FUND BOARD [SSH]	-504	191,045	12.341	04 Apr 2022 - 04 Apr 2022	CAELY	DATO' WIRA NG CHUN HAU [SSH]	-13,128	66,977	26.017	
31 Mar 2022 - 31 Mar 2022	ABMB	EMPLOYEES PROVIDENT FUND BOARD [SSH]	-1,973	191,548	12.373	04 Apr 2022 - 04 Apr 2022	CAELY	DATO' WIRA NG CHUN HAU [DIR/CEO]	-13,128	66,977	26.017	
30 Mar 2022 - 30 Mar 2022	ABMB	EMPLOYEES PROVIDENT FUND BOARD [SSH]	-355	193,522	12.501	31 Mar 2022 - 31 Mar 2022	CAELY	DATO' WIRA NG CHUN HAU [DIR/CEO]	1,005	80,104	31.116	
05 Apr 2022 - 05 Apr 2022	AEON	EMPLOYEES PROVIDENT FUND BOARD [SSH]	-983	152,868	10.888	31 Mar 2022 - 31 Mar 2022	CAELY	DATO WIRA NG CHUN HAU [SIH]	1,005	80,104	31.116	
06 Apr 2022 - 06 Apr 2022	AEON	ENCIK SHAFIE BIN SHAMSUDDIN [DIR/CEO]	-211	1,000	0.071	31 Mar 2022 - 01 Apr 2022	CAELY	DATO' WIRA NG CHUN HAU [DIR/CEO]	2,330	8,019	6.23	
04 Apr 2022 - 04 Apr 2022	AEON	EMPLOYEES PROVIDENT FUND BOARD [SSH]	-978	153,852	10.958	08 Apr 2022 - 08 Apr 2022	CBIP	DATUK LIM CHAI BENG [DIR/CEO]	2,330	178,424	37.392	
05 Apr 2022 - 05 Apr 2022	AEONCR	ABERDEEN ASSET MANAGEMENT PLC [SSH]	-6	13,373	5.238		CBIP	DATUK LIM CHAI BENG [DIR/CEO]	200	178,424	37.392	
05 Apr 2022 - 05 Apr 2022	AEONCR	ABRDN PLC (FORMERLY KNOWN AS STANDARD LIFE ABER-	-6	13,373	5.238	08 Apr 2022 - 08 Apr 2022	CBIP		84	178,424	37.392	
00 Api 2022 - 00 Api 2022	ALONON	DEEN PLC) [SSH]	-0	10,070	0.200	01 Apr 2022 - 01 Apr 2022	CBIP	DATUK LIM CHAI BENG [DIR/CEO]	84	178,224	37.35	
04 Apr 2022 - 04 Apr 2022	AEONCR	ABRDN PLC (FORMERLY KNOWN AS STANDARD LIFE ABER-	-35	13,379	5.24	01 Apr 2022 - 01 Apr 2022		DATUK LIM CHAI BENG [SSH]	2			
		DEEN PLC) [SSH]				05 Apr 2022 - 05 Apr 2022	CCB	JARDINE CYCLE & CARRIAGE LIMITED [SSH]	-	90,143	89.477	
04 Apr 2022 - 04 Apr 2022	AEONCR	ABERDEEN ASSET MANAGEMENT PLC [SSH]	-35	13,379	5.24	05 Apr 2022 - 05 Apr 2022	CCB	JARDINE MATHESON HOLDINGS LIMITED [SSH]	2	90,143	89.477	
06 Apr 2022 - 07 Apr 2022	AIRPORT	KUMPULAN WANG PERSARAAN (DIPERBADANKAN) [SSH]	-756	91,579	5.52	05 Apr 2022 - 05 Apr 2022	CCB	JARDINE STRATEGIC LIMITED [SSH]	2	90,143	89.477	
05 Apr 2022 - 05 Apr 2022	AIRPORT	EMPLOYEES PROVIDENT FUND BOARD [SSH]	100	253,480	15.277	05 Apr 2022 - 05 Apr 2022	CCB	JARDINE STRATEGIC SINGAPORE PTE LTD [SSH]	2	90,143	89.477	
04 Apr 2022 - 04 Apr 2022	AIRPORT	KUMPULAN WANG PERSARAAN (DIPERBADANKAN) [SSH]	-74	92,336	5.565	05 Apr 2022 - 05 Apr 2022	CCB	JSH ASIAN HOLDINGS LIMITED [SSH]	2	90,143	89.477	
31 Mar 2022 - 31 Mar 2022	AIRPORT	EMPLOYEES PROVIDENT FUND BOARD [SSH]	55	253,380	15.271	05 Apr 2022 - 05 Apr 2022	CCB	JMH INVESTMENTS LIMITED [SSH]	2	90,143	89.477	
01 Apr 2022 - 01 Apr 2022	AIRPORT	KUMPULAN WANG PERSARAAN (DIPERBADANKAN) [SSH]	-11	92,410	5.57	05 Apr 2022 - 05 Apr 2022	CIMB	EMPLOYEES PROVIDENT FUND BOARD [SSH]	1,108	1,613,589	15.79	
04 Apr 2022 - 04 Apr 2022	ALLIANZ	EMPLOYEES PROVIDENT FUND BOARD [SSH]	7	11,857	6.663	04 Apr 2022 - 04 Apr 2022	CIMB	EMPLOYEES PROVIDENT FUND BOARD [SSH]	-612	1,612,481	15.78	
05 Apr 2022 - 05 Apr 2022	AMBANK	EMPLOYEES PROVIDENT FUND BOARD [SSH]	1,000	317,588	9.592	01 Apr 2022 - 01 Apr 2022	CIMB	EMPLOYEES PROVIDENT FUND BOARD [SSH]	-727	1,613,093	15.78	
05 Apr 2022 - 05 Apr 2022	ANCOMNY	DATO SIEW KA WEI [DIR/CEO]	4	13,978	25.304	31 Mar 2022 - 31 Mar 2022	CIMB	EMPLOYEES PROVIDENT FUND BOARD [SSH]	-3,000	1,613,819	15.79	
01 Apr 2022 - 01 Apr 2022	ANCOMNY	DATO' SIEW KA WEI [SSH]	46	59,924	20.868	30 Mar 2022 - 30 Mar 2022	CIMB	EMPLOYEES PROVIDENT FUND BOARD [SSH]	-604	1,616,819	15.82	
01 Apr 2022 - 01 Apr 2022	ANCOMNY	DATO SIEW KA WEI [DIR/CEO]	46	59,924	20.868	31 Mar 2022 - 31 Mar 2022	CMSB	LEMBAGA TABUNG HAJI [SSH]	-500	80,580	7.5	
01 Apr 2022 - 01 Apr 2022	ANCOMNY	MR LEE CHEUN WEI [DIR/CEO]	50	16,634	5.793	06 Apr 2022 - 06 Apr 2022	CRG	DATO' SRI CHIANG FONG YEE [DIR/CEO]	18	254,145	31.545	
01 Apr 2022 - 01 Apr 2022	ANCOMNY	MR LEE CHEUN WEI [SSH]	50	16,634	5.793	06 Apr 2022 - 06 Apr 2022	CRG	DATO' SRI CHIANG FONG YEE [SSH]	18	180,505	22.405	
01 Apr 2022 - 01 Apr 2022	ANCOMNY	MR LEE CHEUN WEI [DIR/CEO]	30	6,056	10.964	04 Apr 2022 - 04 Apr 2022	CTOS	EMPLOYEES PROVIDENT FUND BOARD [SSH]	-150	144,319	6.248	
05 Apr 2022 - 06 Apr 2022	APM	DATO TAN HENG CHEW [DIR/CEO]	15	104,288	53.346	31 Mar 2022 - 31 Mar 2022	CTOS	EMPLOYEES PROVIDENT FUND BOARD [SSH]	-79	144,469	6.254	
05 Apr 2022 - 06 Apr 2022	APM	DATO TAN HENG CHEW [SSH]	15	100,685	51.503	04 Apr 2022 - 05 Apr 2022	DANCO-WA	MR AIK CWO SHING [DIR/CEO]	-3,600	8,466	13.135	
05 Apr 2022 - 05 Apr 2022	ASTRO	EMPLOYEES PROVIDENT FUND BOARD ("EPF") [SSH]	4,000	352,505	6.76	04 Apr 2022 - 05 Apr 2022	DANCO-WA	MR AIK SWEE TONG [DIR/CEO]	-2,000	8,066	12.514	
04 Apr 2022 - 04 Apr 2022	ASTRO	EMPLOYEES PROVIDENT FUND BOARD ("EPF") [SSH]	3,000	351,932	6.749	01 Apr 2022 - 01 Apr 2022	DANCO-WA	MR AIK CWO SHING [DIR/CEO]	-200	12,066	18.72	
01 Apr 2022 - 01 Apr 2022	ASTRO	EMPLOYEES PROVIDENT FUND BOARD ("EPF") [SSH]	3,000	348,932	6.692	01 Apr 2022 - 01 Apr 2022	DANCO-WA	MR AIK SWEE TONG [DIR/CEO]	-200	10,066	15.617	
31 Mar 2022 - 31 Mar 2022	ASTRO	EMPLOYEES PROVIDENT FUND BOARD ("EPF") [SSH]	-2,185	345,932	6.634	04 Apr 2022 - 04 Apr 2022	DAYANG	URUSHARTA JAMAAH SDN. BHD. [SSH]	-390	94,343	8.149	
30 Mar 2022 - 30 Mar 2022	ASTRO	EMPLOYEES PROVIDENT FUND BOARD ("EPF") [SSH]	1,459	348,116	6.676	01 Apr 2022 - 01 Apr 2022	DAYANG	URUSHARTA JAMAAH SDN. BHD. [SSH]	964	94,733	8.182	
04 Apr 2022 - 04 Apr 2022	ATLAN	TAN SRI DATO' SERI VINCENT TAN CHEE YIOUN [SSH]	-2,000	60,300	23.773	04 Apr 2022 - 04 Apr 2022	DBHD	JOHOR CORPORATION [SSH]	600	270,887	82.896	
04 Apr 2022 - 04 Apr 2022	ATLAN	BERJAYA CORPORATION BERHAD [SSH]	-2,000	60,200	23.734	04 Apr 2022 - 04 Apr 2022	DBHD	JLAND GROUP SDN. BHD. (FORMERLY KNOWN AS ABSOLUTE	600	226,922	69.442	
31 Mar 2022 - 31 Mar 2022	AXIATA	EMPLOYEES PROVIDENT FUND BOARD [SSH]	-500	1,562,370	17.025			AMBIENT SDN. BHD.) [SSH]				
30 Mar 2022 - 30 Mar 2022	AXIATA	EMPLOYEES PROVIDENT FUND BOARD [SSH]	-303	1,562,870	17.031	01 Apr 2022 - 01 Apr 2022	DBHD	JOHOR CORPORATION [SSH]	2,400	270,287	82.712	
07 Apr 2022 - 07 Apr 2022	AXREIT	KUMPULAN WANG PERSARAAN (DIPERBADANKAN) [SSH]	204	178,651	10.93	01 Apr 2022 - 01 Apr 2022	DBHD	JLAND GROUP SDN. BHD. (FORMERLY KNOWN AS ABSOLUTE AMBIENT SDN. BHD.) [SSH]	2,400	226,322	69.259	
07 Apr 2022 - 07 Apr 2022	AXREIT	LEMBAGA TABUNG HAJI [SSH]	155	86,447	5.289	05 Apr 2022 - 05 Apr 2022	DIALOG	EMPLOYEES PROVIDENT FUND BOARD [SSH]	36	770,984	13.66	
06 Apr 2022 - 06 Apr 2022	AXREIT	LEMBAGA TABUNG HAJI [SSH]	88	86,292	5.279	04 Apr 2022 - 04 Apr 2022	DIALOG	EMPLOYEES PROVIDENT FUND BOARD [SSH]	375	770,948	13.66	
05 Apr 2022 - 05 Apr 2022	AXREIT	EMPLOYEES PROVIDENT FUND BOARD [SSH]	-500	270,241	16.533		DIALOG		457	770,573	13.66	
06 Apr 2022 - 06 Apr 2022	AXREIT	KUMPULAN WANG PERSARAAN (DIPERBADANKAN) [SSH]	115	178,447	10.917	31 Mar 2022 - 31 Mar 2022	DIALOG	EMPLOYEES PROVIDENT FUND BOARD [SSH] EMPLOYEES PROVIDENT FUND BOARD [SSH]	724		13.65	
04 Apr 2022 - 04 Apr 2022	AXREIT	EMPLOYEES PROVIDENT FUND BOARD [SSH]	-173	270,741	16.564	30 Mar 2022 - 30 Mar 2022				770,116		
	AXREIT		395	178,332	10.91	31 Mar 2022 - 31 Mar 2022	DIGI	EMPLOYEE PROVIDENT FUND BOARD [SSH]	-500	1,173,261	15.09	
05 Apr 2022 - 05 Apr 2022	AXREIT	KUMPULAN WANG PERSARAAN (DIPERBADANKAN) [SSH]				30 Mar 2022 - 30 Mar 2022	DIGI	EMPLOYEE PROVIDENT FUND BOARD [SSH]	-137	1,173,761	15.097	
05 Apr 2022 - 05 Apr 2022			302	86,204	5.274	04 Apr 2022 - 04 Apr 2022	DOLMITE	MR LEW CHOONG KEONG [DIR/CEO]	-500	401	0.068	
01 Apr 2022 - 01 Apr 2022	AXREIT	EMPLOYEES PROVIDENT FUND BOARD [SSH]	-200	270,914	16.574	06 Apr 2022 - 06 Apr 2022	DPHARMA	PERMODALAN NASIONAL BERHAD [SSH]	90	398,338	42.297	
31 Mar 2022 - 31 Mar 2022	AXREIT	EMPLOYEES PROVIDENT FUND BOARD [SSH]	-770	271,114	16.587	06 Apr 2022 - 06 Apr 2022	DPHARMA	YAYASAN PELABURAN BUMIPUTRA [SSH]	90	398,338	42.297	
30 Mar 2022 - 30 Mar 2022	AXREIT	EMPLOYEES PROVIDENT FUND BOARD [SSH]	-973	271,884	16.634	18 Mar 2022 - 18 Mar 2022	DPHARMA	PERMODALAN NASIONAL BERHAD [SSH]	-47,000	398,248	42.287	
04 Apr 2022 - 04 Apr 2022	AXTERIA	MR ONG LI TAK [DIR/CEO]	2,000	2,700	0.587	18 Mar 2022 - 18 Mar 2022	DPHARMA	YAYASAN PELABURAN BUMIPUTRA [SSH]	-47,000	398,248	42.287	
07 Apr 2022 - 07 Apr 2022	BAUTO	KUMPULAN WANG PERSARAAN (DIPERBADANKAN) [SSH]	276	62,226	5.354	04 Apr 2022 - 04 Apr 2022	DYNACIA	MMAG HOLDINGS BERHAD [SSH]	227,032	292,918	30.159	
06 Apr 2022 - 06 Apr 2022	BAUTO	PRUDENTIAL PLC [SSH]	66	59,561	5.125	04 Apr 2022 - 04 Apr 2022	DYNACIA	MISS CHAN SWEE YING [SSH]	227,032	292,918	30.159	
01 Apr 2022 - 01 Apr 2022	BAUTO	EMPLOYEES PROVIDENT FUND BOARD [SSH]	-2	212,612	18.294	31 Mar 2022 - 31 Mar 2022	ECONBHD	EMPLOYEES PROVIDENT FUND BOARD [SSH]	600	135,122	9.532	
01 Apr 2022 - 01 Apr 2022	BAUTO	PRUDENTIAL PLC [SSH]	78	59,495	5.119	30 Mar 2022 - 30 Mar 2022	ECONBHD	EMPLOYEES PROVIDENT FUND BOARD [SSH]	500	134,522	9.49	
08 Apr 2022 - 08 Apr 2022	BCB	TAN SRI DATO' TAN SENG LEONG [SSH]	962	246,519	61.688	05 Apr 2022 - 05 Apr 2022	EG	DATO' KANG PANG KIANG [DIR/CEO]	353	54,302	13.613	
08 Apr 2022 - 08 Apr 2022	BCB	TAN SRI DATO' TAN SENG LEONG [DIR/CEO]	962	246,519	61.688	05 Apr 2022 - 05 Apr 2022	EG	DATO' KANG PANG KIANG [SSH]	353	54,302	13.613	
08 Apr 2022 - 08 Apr 2022	BCB	EVERGREEN RATIO SDN BHD [SSH]	962	246,519	61.689	04 Apr 2022 - 04 Apr 2022	ENGKAH	MADAM NEOH LAY HWA [SSH]	50	54,880	46.46	
05 Apr 2022 - 05 Apr 2022	BDB	PERBADANAN KEMAJUAN NEGERI KEDAH ("PKNK") [SSH]	-1,000	184,444	60.701	04 Apr 2022 - 04 Apr 2022	ENGKAH	MR EWE ENG KAH [SSH]	50	54,880	46.46	
31 Mar 2022 - 31 Mar 2022	BDB	PERBADANAN KEMAJUAN NEGERI KEDAH ("PKNK") [SSH]	-3,000	185,444	61.031	04 Apr 2022 - 04 Apr 2022	ENGKAH	MR EWE ENG KAH [DIR/CEO]	50	54,880	46.46	
05 Apr 2022 - 05 Apr 2022	BIMB	EMPLOYEES PROVIDENT FUND BOARD [SSH]	-120	288,517	13.387	06 Apr 2022 - 06 Apr 2022	ENGTEX	DATO' NG HOOK [SSH]	200	119,345	27.422	
04 Apr 2022 - 04 Apr 2022	BIMB	EMPLOYEES PROVIDENT FUND BOARD [SSH]	-500	288,637	13.392	06 Apr 2022 - 06 Apr 2022	ENGTEX	DATIN YAP SENG KUAN [DIR/CEO]	200	119,345	27.422	
01 Apr 2022 - 01 Apr 2022	BIMB	EMPLOYEES PROVIDENT FUND BOARD [SSH]	-223	289,137	13.415	06 Apr 2022 - 06 Apr 2022	ENGTEX	DATO' NG HOOK [DIR/CEO]	200	119,345	27.422	
31 Mar 2022 - 31 Mar 2022	ВІМВ	EMPLOYEES PROVIDENT FUND BOARD [SSH]	-1,105	289,360	13.426	06 Apr 2022 - 06 Apr 2022	ENGTEX	DATIN YAP SENG KUAN [SSH]	200	119,345	27.422	
30 Mar 2022 - 30 Mar 2022	ВІМВ	EMPLOYEES PROVIDENT FUND BOARD [SSH]	-1,000	290,465	13.477	05 Apr 2022 - 05 Apr 2022	ENRA	MR LOH CHEN YOOK [DIR/CEO]	375	5,566	4.126	
04 Apr 2022 - 06 Apr 2022	BJFOOD	MR TAN THIAM CHAI [DIR/CEO]	-21	675	0.187	01 Apr 2022 - 01 Apr 2022	F&N	EMPLOYEES PROVIDENT FUND BOARD [SSH]	3	47,061	12.831	
30 Mar 2022 - 31 Mar 2022	BJFOOD	MR TAN THIAM CHAI [DIR/CEO]	-150	696	0.193	30 Mar 2022 - 30 Mar 2022	F&N	EMPLOYEES PROVIDENT FUND BOARD [SSH]	15	47,058	12.83	
30 Mar 2022 - 01 Apr 2022	BOILERM	DR CHIA SONG KUN [DIR/CEO]	649	268,847	52.1	05 Apr 2022 - 05 Apr 2022	FFB	EMPLOYEES PROVIDENT FUND BOARD [SSH]	1,632	101,907	5.485	
30 Mar 2022 - 01 Apr 2022	BOILERM	DR CHIA SONG KUN [SSH]	649	268,847	52.1	03 Apr 2022 - 03 Apr 2022 01 Apr 2022 - 01 Apr 2022	FFB	EMPLOYEES PROVIDENT FUND BOARD [SSH]	961	100,275	5.397	
30 Mar 2022 - 01 Apr 2022	BOILERM	QL GREEN RESOURCES SDN. BHD. [SSH]	649	268,447	52.02		FFB	MR LOI TUAN EE [DIR/CEO]				
			649 649			31 Mar 2022 - 31 Mar 2022	rrb		23,634	827,310	44.528	
30 Mar 2022 - 01 Apr 2022	BOILERM	CBG (L) PTE LTD [SSH]	049	268,447	52.02							

Disclaimer: The Information in Insider Activity is extracted from www.shareinvestor.com/fundamental/insider_trades. The information on this page is provided as a service to readers. It does not constitute financial advice and/or any investment recommendations. We assume no liability for damages resulting from or arising out of the use of such information. Whilst every effort is made to ensure accuracy, the information presented is not the official record of shareholder filings. Readers are advised to read the original filings on the Bursa Malaysia website at www.bursamalaysia.com







StromWatch Asia Tele :+65.9817.3378 Email : II.stromasia@gmail.com WWW.STROMWATCH.SWISS

Notice Period is 03 April 2022 - 09 April 2022

FRIDAY APRIL 15, 202

Notice Period is 03 April 2022 - 09 April 2022

Invest |36

No. of Shares

After Trade [′000] otal % Held

0.132

7.448

11.302

7.446

11.294

9.749

6.145

7.072

8.956

7.014

8.94

6.987

6.987

8.897

6.941

11.558

11.565

11.587

11.604

11.624

8.018

1.284 1.259

1.24

1.234 21.098

6.704

5.607

34.19 34.19

12.66

28.485

28.485

28.483

28.483

28.149

28.149 40.73

40.561

39.231

39.091

39.091

39.023

38.912

38.876 38.809

10.02

10.02

10.476

10.411

10.421

10.439

10.435

8.771

9.603

40.335

5.732

1.513

11.163

11.203

11.214

11.256

11.318

25.048

25.048

8.937

12.114

12.114

33.499

13.805

33.53

13.794

33.551 13.801

33.564

13.815

33.576 13.826

9.454

9.365

1.355

10.697

10.749

10.842

10.975 11.018

33.452

33.452

21.306

21.149

21.149

8.97

Total 4,704

266,288

404,099

266,221

403,818

858,154

216,989

332,468

262,102

331,868

259,908

331.268

258,920

258,909

329,684

257,209

718,089

718,543

719,926

720.926

722,204

441,506

4,133

4,053 3,993

3,973

4,600

614,721

614,721 227,599

102,155

102,155

102,151

102,151

100,951

100,951

117,600 117,112

113,271

112,868

112,868

112,671

112,349

112,245

112,053 180,899

180,899

112,947

112,249

112,355

112,550

112,505

223,800

53,440

298,606

30,559

14,700

545,555

547,502

548,025

550,109

553,109

18,785

18,785

74,552

948,049

948,068

3,979,192

1,639,821

3,982,870

1,638,510

3,985,377

1,639,309 3,986,870

1,641,001

3,988,370

1,642,308 36,955

36,608

118,650

119,230

120,257

121,732

122,217 316,223

316,223

201,410

199.925

199.925

2,555

132,241 5,500

Notice Period is 03 April 2022 - 09 April 20			Bought / (Sold)	d) After Trade		Notice Period is 03 April			Bought / (Sold) ('0001	
Effective Change Date	Stock Name	Buyer/ Seller Name [Classification]	['000] Total	['00 Total	%	Effective Change Date	Stock Name	Buyer/ Seller Name [Classification]	['000] Total	╞
01 Apr 2022 - 01 Apr 2022	FFB	EMPLOYEES PROVIDENT FUND BOARD [SSH]	961	100,275	Held 5.397	25 Mar 2022 - 25 Mar 2022	IGBREIT	ELIZABETH TAN HUI NING [DIR/CEO]	10	$\frac{1}{1}$
31 Mar 2022 - 31 Mar 2022	FFB	MR LOI TUAN EE [DIR/CEO]	23,634	827,310	44.528	04 Apr 2022 - 04 Apr 2022	IGBREIT	KUMPULAN WANG PERSARAAN (DIPERBADANKAN) [SSH]	67	ļ
31 Mar 2022 - 31 Mar 2022 31 Mar 2022 - 31 Mar 2022	FFB FFB	FARMCHOICE FOODS SDN. BHD. [SSH] EMPLOYEES PROVIDENT FUND BOARD [SSH]	23,634 2,242	256,298 99,314	13.795 5.345	31 Mar 2022 - 31 Mar 2022 01 Apr 2022 - 01 Apr 2022	IGBREIT	EMPLOYEES PROVIDENT FUND BOARD ("EPF BOARD") [SSH] KUMPULAN WANG PERSARAAN (DIPERBADANKAN) [SSH]	281 40	╀
30 Mar 2022 - 30 Mar 2022	FFB	EMPLOYEES PROVIDENT FUND BOARD [SSH]	834	97,071	5.225	30 Mar 2022 - 30 Mar 2022	IGBREIT	EMPLOYEES PROVIDENT FUND BOARD ("EPF BOARD") [SSH]	190	t
07 Apr 2022 - 07 Apr 2022	FM	MR ONG LOOI CHAI [DIR/CEO]	40	10,328	1.849	05 Apr 2022 - 05 Apr 2022	IHH	EMPLOYEES PROVIDENT FUND BOARD [SSH]	108	Į
07 Apr 2022 - 07 Apr 2022	GAMUDA	KUMPULAN WANG PERSARAAN (DIPERBADANKAN) [KWAP] [SSH]	-480	205,938	8.06	05 Apr 2022 - 05 Apr 2022 07 Apr 2022 - 07 Apr 2022	IJM INARI	URUSHARTA JAMAAH SDN BHD [SSH] KUMPULAN WANG PERSARAAN (DIPERBADANKAN) [SSH]	-800 600	┼
06 Apr 2022 - 06 Apr 2022	GAMUDA	KUMPULAN WANG PERSARAAN (DIPERBADANKAN) [KWAP] [SSH]	144	206,418	8.08	05 Apr 2022 - 05 Apr 2022	INARI	EMPLOYEES PROVIDENT FUND BOARD [SSH]	2,194	t
05 Apr 2022 - 05 Apr 2022	GAMUDA	KUMPULAN WANG PERSARAAN (DIPERBADANKAN) [KWAP] [SSH]	-372	206,274	8.08	06 Apr 2022 - 06 Apr 2022 04 Apr 2022 - 04 Apr 2022	INARI	KUMPULAN WANG PERSARAAN (DIPERBADANKAN) [SSH] EMPLOYEES PROVIDENT FUND BOARD [SSH]	600 988	ļ
01 Apr 2022 - 01 Apr 2022	GAMUDA	KUMPULAN WANG PERSARAAN (DIPERBADANKAN) [KWAP]	-477	206,646	8.09	05 Apr 2022 - 05 Apr 2022	INARI	KUMPULAN WANG PERSARAAN (DIPERBADANKAN) [SSH]	1,584	ł
31 Mar 2022 - 31 Mar 2022	GBGAQRS	[SSH] EMPLOYEES PROVIDENT FUND BOARD [SSH]	100	37,609	6.929	01 Apr 2022 - 01 Apr 2022	INARI	EMPLOYEES PROVIDENT FUND BOARD [SSH]	11	ļ
30 Mar 2022 - 30 Mar 2022	GBGAQRS	EMPLOYEES PROVIDENT FUND BOARD [SSH]	-841	37,509	6.911	31 Mar 2022 - 31 Mar 2022 01 Apr 2022 - 01 Apr 2022	INARI	EMPLOYEES PROVIDENT FUND BOARD [SSH] KUMPULAN WANG PERSARAAN (DIPERBADANKAN) [SSH]	1,700 100	╀
05 Apr 2022 - 05 Apr 2022 05 Apr 2022 - 05 Apr 2022	GDEX GDEX	MR TEONG TECK LEAN [DIR/CEO] MR TEONG TECK LEAN [SSH]	290 290	2,197,477 2,197,186	39.381 39.381	30 Mar 2022 - 30 Mar 2022	INARI	EMPLOYEES PROVIDENT FUND BOARD [SSH]	1,866	t
31 Mar 2022 - 31 Mar 2022	GDEX	MR TEONG TECK LEAN [SSH]	500	2,197,186	39.376	05 Apr 2022 - 05 Apr 2022	IOICORP	EMPLOYEES PROVIDENT FUND BOARD [SSH]	-453	ļ
31 Mar 2022 - 31 Mar 2022	GDEX	MR TEONG TECK LEAN [DIR/CEO]	500	2,197,186	39.376	04 Apr 2022 - 04 Apr 2022 01 Apr 2022 - 01 Apr 2022	IOICORP IOICORP	EMPLOYEES PROVIDENT FUND BOARD [SSH] EMPLOYEES PROVIDENT FUND BOARD [SSH]	-1,384	ł
30 Mar 2022 - 30 Mar 2022 06 Apr 2022 - 06 Apr 2022	GDEX GENM	MR TEONG TECK LEAN [DIR/CEO] MR LIM KEONG HUI [SSH]	500 35,376	2,196,686 2,835,891	39.367 50.058	31 Mar 2022 - 31 Mar 2022	IOICORP	EMPLOYEES PROVIDENT FUND BOARD [SSH]	-1,277	t
06 Apr 2022 - 06 Apr 2022	GENM	MR LIM KEONG HUI [DIR/CEO]	35,376	2,835,891	50.058	30 Mar 2022 - 30 Mar 2022	IOICORP	EMPLOYEES PROVIDENT FUND BOARD [SSH]	-181	ļ
06 Apr 2022 - 06 Apr 2022	GENM	KIEN HUAT INTERNATIONAL LIMITED [SSH]	35,376	2,832,364	49.995	31 Mar 2022 - 31 Mar 2022 07 Apr 2022 - 07 Apr 2022	IOIPG JADEM	EMPLOYEES PROVIDENT FUND BOARD [SSH] DATO KHOO YIK CHOU [DIR/CEO]	369 80	╀
06 Apr 2022 - 06 Apr 2022 07 Apr 2022 - 07 Apr 2022	GENM	PARKVIEW MANAGEMENT SDN BHD [SSH] KUMPULAN WANG PERSARAAN (DIPERBADANKAN) [SSH]	35,376 56	2,832,364 66,123	49.996 7.37	05 Apr 2022 - 05 Apr 2022	JADEM	DATO KHOO YIK CHOU [DIR/CEO]	60	t
05 Apr 2022 - 05 Apr 2022	GENP	EMPLOYEES PROVIDENT FUND BOARD [SSH]	201	113,107	12.607	04 Apr 2022 - 04 Apr 2022	JADEM	DATO KHOO YIK CHOU [DIR/CEO]	20	ļ
06 Apr 2022 - 06 Apr 2022	GENP	KUMPULAN WANG PERSARAAN (DIPERBADANKAN) [SSH]	27	66,067	7.364	01 Apr 2022 - 01 Apr 2022 05 Apr 2022 - 05 Apr 2022	JADEM JAG	DATO KHOO YIK CHOU [DIR/CEO] DATO' NG AIK KEE [SSH]	230 4,062	╀
01 Apr 2022 - 01 Apr 2022 31 Mar 2022 - 31 Mar 2022	GENP	EMPLOYEES PROVIDENT FUND BOARD [SSH] EMPLOYEES PROVIDENT FUND BOARD [SSH]	202 21	112,906 112,704	12.584 12.562	06 Apr 2022 - 06 Apr 2022	JERASIA	MR YEE JIA CHENG [SSH]	900	t
30 Mar 2022 - 30 Mar 2022	GENP	EMPLOYEES PROVIDENT FUND BOARD [SSH]	509	112,683	12.559	31 Mar 2022 - 31 Mar 2022	JERASIA	MR YEE JIA CHENG [SSH]	-2,600	ļ
06 Apr 2022 - 06 Apr 2022	GENTING	PARKVIEW MANAGEMENT SDN BHD [SSH]	68,120	1,724,056	44.774	01 Apr 2022 - 01 Apr 2022 01 Apr 2022 - 01 Apr 2022	KAB KAB	DATO' LAI KENG ONN [SSH] DATO' LAI KENG ONN [DIR/CEO]	-20,000	┼
06 Apr 2022 - 06 Apr 2022	GENTING GENTING	MR LIM KEONG HUI [DIR/CEO]	68,120	1,724,056 1,724,056	44.774 44.774	01 Apr 2022 - 01 Apr 2022	КАВ	MR KINGTON TONG KUM LOONG [SSH]	20,000	t
06 Apr 2022 - 06 Apr 2022 06 Apr 2022 - 06 Apr 2022	GENTING	MR LIM KEONG HUI [SSH] KIEN HUAT INTERNATIONAL LIMITED [SSH]	68,120 68,120	1,724,056	44.774	07 Apr 2022 - 07 Apr 2022	KAWAN	MR GAN THIAM CHAI [SSH]	5	ļ
06 Apr 2022 - 06 Apr 2022	GETS	MR TEONG LIAN AIK [SSH]	-10,000	30,156	10.618	07 Apr 2022 - 07 Apr 2022 04 Apr 2022 - 04 Apr 2022	KAWAN KAWAN	MR GAN THIAM CHAI [DIR/CEO] MR GAN THIAM CHAI [DIR/CEO]	5	╀
04 Apr 2022 - 04 Apr 2022	HANDAL	ENCIK MALLEK RIZAL BIN MOHSIN [DIR/CEO]	-100	13,693	5.93	04 Apr 2022 - 04 Apr 2022	KAWAN	MR GAN THIAM CHAI [SIN CLO]	1,200	t
04 Apr 2022 - 04 Apr 2022 04 Apr 2022 - 04 Apr 2022	HANDAL	DATO' MOHSIN ABDUL HALIM [SSH] ENCIK MALLEK RIZAL BIN MOHSIN [SSH]	-100 -100	13,693 13,693	5.93 5.93	01 Apr 2022 - 01 Apr 2022	KAWAN	MR GAN THIAM CHAI [SSH]	30	ļ
31 Mar 2022 - 31 Mar 2022	HARNLEN	MR LOW QUEK KIONG [SSH]	-1,920	122,743	60.5	01 Apr 2022 - 01 Apr 2022 31 Mar 2022 - 31 Mar 2022	KAWAN KKB	MR GAN THIAM CHAI [DIR/CEO] DATO SRI KHO KAK BENG [DIR/CEO]	30 20	╀
31 Mar 2022 - 31 Mar 2022	HARNLEN	MR LOW QUEK KIONG [DIR/CEO]	-1,920	122,743	60.5	31 Mar 2022 - 31 Mar 2022	ККВ	DATO SRI KHO KAK BENG [SSH]	20	t
31 Mar 2022 - 31 Mar 2022 31 Mar 2022 - 31 Mar 2022	HARNLEN	PUAN SRI DATIN CHAN PUI LEORN [SSH] PUAN SRI DATIN CHAN PUI LEORN [DIR/CEO]	-1,920 -1,920	121,383 121,383	59.83 59.83	31 Mar 2022 - 31 Mar 2022	ККВ	MADAM KHO POH LIN [DIR/CEO]	20	ļ
31 Mar 2022 - 31 Mar 2022	HARNLEN	MR LOW KOK YONG [SSH]	-1,920	121,371	59.82	31 Mar 2022 - 31 Mar 2022 31 Mar 2022 - 31 Mar 2022	ККВ ККВ	MR KHO POK TONG [DIR/CEO] MR KHO POK TONG [SSH]	20	╀
31 Mar 2022 - 31 Mar 2022	HARNLEN	MR LOW KOK YONG [DIR/CEO]	-1,920	121,371	59.82	31 Mar 2022 - 31 Mar 2022	ККВ	MADAM KHO POK TONG [35H]	20	t
31 Mar 2022 - 31 Mar 2022 31 Mar 2022 - 31 Mar 2022	HARNLEN	MR LOW KOK YAOW [SSH] MR LOW KOK YAOW [DIR/CEO]	-1,920 -1,920	120,988 120,988	59.63 59.63	31 Mar 2022 - 31 Mar 2022	ККВ	DATIN SRI LIEW MOI FAH [SSH]	20	ļ
31 Mar 2022 - 31 Mar 2022	HARNLEN	MR LOW KWEK LEE [DIR/CEO]	-1,920	116,618	57.48	31 Mar 2022 - 31 Mar 2022 31 Mar 2022 - 31 Mar 2022	ККВ ККВ	MADAM KHO POH JOO [SSH] KHO KAK BENG HOLDING COMPANY SDN. BHD. [SSH]	20 20	╀
31 Mar 2022 - 31 Mar 2022	HARNLEN	MR LOW KWEK LEE [SSH]	-1,920	116,543	57.45	04 Apr 2022 - 04 Apr 2022	KLCC	EMPLOYEES PROVIDENT FUND BOARD [SSH]	1	t
31 Mar 2022 - 31 Mar 2022 31 Mar 2022 - 31 Mar 2022	HARNLEN	MR LOW KUEK KONG [SSH] MR LOW KUEK KONG [DIR/CEO]	-1,920 -1,920	116,443 116,443	57.4 57.4	04 Apr 2022 - 04 Apr 2022	KLCC	EMPLOYEES PROVIDENT FUND BOARD [SSH]	1	ļ
31 Mar 2022 - 31 Mar 2022	HARNLEN	MR LOW KUECK SHIN [DIR/CEO]	-1,920	116,393	57.37	05 Apr 2022 - 05 Apr 2022	KLK KLK	EMPLOYEES PROVIDENT FUND BOARD [SSH] EMPLOYEES PROVIDENT FUND BOARD [SSH]	697 -106	ļ
31 Mar 2022 - 31 Mar 2022	HARNLEN	MR LOW KUECK SHIN [SSH]	-1,920	116,343	57.35	04 Apr 2022 - 04 Apr 2022 01 Apr 2022 - 01 Apr 2022	KLK	EMPLOYEES PROVIDENT FUND BOARD [SSH]	-195	t
31 Mar 2022 - 31 Mar 2022 31 Mar 2022 - 31 Mar 2022	HARNLEN	TAN SRI DATO' LOW NAM HUI (DECEASED) [SSH]	-1,920 -1,920	116,043 47,892	57.19 23.61	31 Mar 2022 - 31 Mar 2022	KLK	EMPLOYEES PROVIDENT FUND BOARD [SSH]	45	ļ
05 Apr 2022 - 05 Apr 2022	HARTA	EMPLOYEES PROVIDENT FUND BOARD [SSH]	-500	278,608	8.128	30 Mar 2022 - 30 Mar 2022 04 Apr 2022 - 04 Apr 2022	KLK KOSSAN	EMPLOYEES PROVIDENT FUND BOARD [SSH] EMPLOYEES PROVIDENT FUND BOARD [SSH]	-0.1 -258	╀
04 Apr 2022 - 04 Apr 2022	HARTA	EMPLOYEES PROVIDENT FUND BOARD [SSH]	-101	279,108	8.143	01 Apr 2022 - 01 Apr 2022	KUB	ANCHORSCAPE SDN BHD [SSH]	-250	t
31 Mar 2022 - 31 Mar 2022 30 Mar 2022 - 30 Mar 2022	HARTA	EMPLOYEES PROVIDENT FUND BOARD [SSH] EMPLOYEES PROVIDENT FUND BOARD [SSH]	810 2,265	279,210 278,400	8.146 8.122	04 Apr 2022 - 05 Apr 2022	LAYHONG	DATO' YAP HOONG CHAI [DIR/CEO]	26	ļ
06 Apr 2022 - 06 Apr 2022	HEXTAR	MADAM LEE CHOOI KENG [DIR/CEO]	-200	1,622	0.125	05 Apr 2022 - 05 Apr 2022 04 Apr 2022 - 04 Apr 2022	LITRAK	EMPLOYEES PROVIDENT FUND BOARD [SSH] MR LIM MING CHANG [DIR/CEO]	-123 13,000	╀
04 Apr 2022 - 04 Apr 2022	HEXTAR	DATO' ONG CHOO MENG [SSH]	4,741	903,846	69.44	05 Apr 2022 - 05 Apr 2022	MALAKOF	EMPLOYEES PROVIDENT FUND BOARD [SSH]	-1,946	t
04 Apr 2022 - 04 Apr 2022 04 Apr 2022 - 04 Apr 2022	HEXTAR	DATO' ONG CHOO MENG [DIR/CEO] MADAM LEE CHOOI KENG [DIR/CEO]	4,741 -100	903,846 1,822	69.44 0.14	04 Apr 2022 - 04 Apr 2022	MALAKOF	EMPLOYEES PROVIDENT FUND BOARD [SSH]	-523	ļ
01 Apr 2022 - 01 Apr 2022	HEXTAR	MADAM LEE CHOOI KENG [DIR/CEO]	-190	1,922	0.148	01 Apr 2022 - 01 Apr 2022 31 Mar 2022 - 31 Mar 2022	MALAKOF MALAKOF	EMPLOYEES PROVIDENT FUND BOARD [SSH] EMPLOYEES PROVIDENT FUND BOARD [SSH]	-2,084	╀
31 Mar 2022 - 01 Apr 2022	HEXTAR	DATO' ONG CHOO MENG [SSH]	7,873	899,104	69.076	30 Mar 2022 - 30 Mar 2022	MALAKOF	EMPLOYEES PROVIDENT FOND BOARD [SSH]	-3,000	t
31 Mar 2022 - 01 Apr 2022 31 Mar 2022 - 31 Mar 2022	HEXTAR	DATO' ONG CHOO MENG [DIR/CEO] HEXTAR HOLDINGS SDN. BHD. [SSH]	7,873	899,104 788,792	69.076 60.601	04 Apr 2022 - 04 Apr 2022	MALPAC	MR LIM HONG LIANG [SSH]	22	ļ
31 Mar 2022 - 31 Mar 2022	HEXTAR	DATO' ONG SOON HO [DIR/CEO]	-2,907	788,792	60.601	04 Apr 2022 - 04 Apr 2022 01 Apr 2022 - 01 Apr 2022	MALPAC	MR LIM HONG LIANG [DIR/CEO] EMPLOYEES PROVIDENT FUND BOARD [SSH]	-4	╀
31 Mar 2022 - 31 Mar 2022	HEXTAR	DATO' ONG SOON HO [SSH]	-2,907	788,792	60.601	31 Mar 2022 - 31 Mar 2022	MAXIS	EMPLOYEES PROVIDENT FUND BOARD ('EPF BOARD') [SSH]	-19	t
07 Apr 2022 - 07 Apr 2022 05 Apr 2022 - 05 Apr 2022	HIAPTEK	TAN SHAU MING [DIR/CEO] EMPLOYEES PROVIDENT FUND BOARD [SSH]	400 300	1,368 208,158	0.08 9.976	30 Mar 2022 - 30 Mar 2022	MAXIS	EMPLOYEES PROVIDENT FUND BOARD ('EPF BOARD') [SSH]	-69	ļ
04 Apr 2022 - 04 Apr 2022	HLBANK	EMPLOYEES PROVIDENT FUND BOARD [SSH]	252	207,858	9.961	06 Apr 2022 - 06 Apr 2022	MAYBANK	AMANAHRAYA TRUSTEES BERHAD - AMANAH SAHAM BUMIPUTERA [SSH]	-3,677	
01 Apr 2022 - 01 Apr 2022	HLBANK	EMPLOYEES PROVIDENT FUND BOARD [SSH]	-156	207,606	9.949	05 Apr 2022 - 05 Apr 2022	MAYBANK	EMPLOYEES PROVIDENT FUND BOARD [SSH]	1,311	ļ
31 Mar 2022 - 31 Mar 2022 30 Mar 2022 - 30 Mar 2022	HLBANK	EMPLOYEES PROVIDENT FUND BOARD [SSH] EMPLOYEES PROVIDENT FUND BOARD [SSH]	123 80	207,762 207,638	9.957 9.951	05 Apr 2022 - 05 Apr 2022	MAYBANK	AMANAHRAYA TRUSTEES BERHAD - AMANAH SAHAM BUMIPUTERA [SSH]	-2,508	
04 Apr 2022 - 04 Apr 2022	HONGSENG	DATO' SERI TEOH HAI HIN [DIR/CEO]	-7,500	344,516	13.488	04 Apr 2022 - 04 Apr 2022	MAYBANK	EMPLOYEES PROVIDENT FUND BOARD [SSH]	-799	Į
04 Apr 2022 - 04 Apr 2022	HONGSENG	DATO' SERI TEOH HAI HIN [SSH]	-7,500	344,516	13.488	04 Apr 2022 - 04 Apr 2022	MAYBANK	AMANAHRAYA TRUSTEES BERHAD - AMANAH SAHAM BUMIPUTERA [SSH]	-1,492	
05 Apr 2022 - 06 Apr 2022 05 Apr 2022 - 06 Apr 2022	HSL	DATO YU CHEE HOE [DIR/CEO] DATO YU CHEE HOE [SSH]	7,484 7,484	486,543 486,543	88.54 88.54	01 Apr 2022 - 01 Apr 2022	MAYBANK	EMPLOYEES PROVIDENT FUND BOARD [SSH]	-1,692	ļ
05 Apr 2022 - 06 Apr 2022	HSL	MADAM TANG SING NGIIK [SSH]	7,484	464,704	84.566	01 Apr 2022 - 01 Apr 2022	MAYBANK	AMANAHRAYA TRUSTEES BERHAD - AMANAH SAHAM BUMIPUTERA [SSH]	-1,500	
05 Apr 2022 - 06 Apr 2022	HSL	HOCK SENG LEE ENTERPRISE SDN BHD [SSH]	7,484	457,072	83.177	31 Mar 2022 - 31 Mar 2022	MAYBANK	EMPLOYEES PROVIDENT FUND BOARD [SSH]	-1,308	ļ
01 Apr 2022 - 04 Apr 2022 01 Apr 2022 - 04 Apr 2022	HSL	DATO YU CHEE HOE [SSH] DATO YU CHEE HOE [DIR/CEO]	3,277 3,277	479,059 479,059	87.178 87.178	31 Mar 2022 - 31 Mar 2022	MAYBANK	AMANAHRAYA TRUSTEES BERHAD - AMANAH SAHAM BUMIPUTERA [SSH]	-2,460	
01 Apr 2022 - 04 Apr 2022	HSL	MADAM TANG SING NGIIK [SSH]	3,277	457,220	83.204	30 Mar 2022 - 30 Mar 2022	MAYBANK	EMPLOYEES PROVIDENT FUND BOARD [SSH]	1,470	ļ
01 Apr 2022 - 04 Apr 2022	HSL	HOCK SENG LEE ENTERPRISE SDN BHD [SSH]	3,277	449,589	81.815	31 Mar 2022 - 31 Mar 2022 30 Mar 2022 - 30 Mar 2022	MBMR MBMR	EMPLOYEES PROVIDENT FUND BOARD [SSH] EMPLOYEES PROVIDENT FUND BOARD [SSH]	348 146	ł
04 Apr 2022 - 05 Apr 2022 04 Apr 2022 - 05 Apr 2022	IBHD-PA	TAN SRI LIM KIM HONG [DIR/CEO] TAN SRI LIM KIM HONG [SSH]	108 108	601,768 601,768	83.528 83.528	04 Apr 2022 - 04 Apr 2022	мсом	MR FOO SECK CHYN [DIR/CEO]	802	t
04 Apr 2022 - 05 Apr 2022 04 Apr 2022 - 05 Apr 2022	IBHD-PA	SUMUR VENTURES SDN BHD [SSH]	108	579,205	80.396	06 Apr 2022 - 06 Apr 2022	MEDIA	MORGAN STANLEY [SSH]	-1,160	ļ
04 Apr 2022 - 05 Apr 2022	IBHD-PA	SUMURWANG SDN BHD [SSH]	108	510,878	70.912	05 Apr 2022 - 05 Apr 2022 04 Apr 2022 - 04 Apr 2022	MEDIA MEDIA	MORGAN STANLEY [SSH] MORGAN STANLEY [SSH]	-2,053 -2,950	ł
07 Apr 2022 - 07 Apr 2022	ICAP	CITY OF LONDON INVESTMENT MANAGEMENT COMPANY LIMITED [SSH]	89	31,402	22.43	01 Apr 2022 - 01 Apr 2022	MEDIA	MORGAN STANLEY [SSH]	-2,950	t
07 Apr 2022 - 07 Apr 2022	IGBREIT	KUMPULAN WANG PERSARAAN (DIPERBADANKAN) [SSH]	41	267,008	7.468	31 Mar 2022 - 31 Mar 2022	MEDIA	MORGAN STANLEY [SSH]	-430	Į
05 Apr 2022 - 05 Apr 2022	IGBREIT	EMPLOYEES PROVIDENT FUND BOARD ("EPF BOARD") [SSH] KUMPULAN WANG PERSARAAN (DIPERBADANKAN) [SSH]	855 256	405,158 266,967	11.332 7.467	06 Apr 2022 - 07 Apr 2022 06 Apr 2022 - 07 Apr 2022	MFCB MFCB	MR GOH NAN KIOH [DIR/CEO]	35 35	+
06 Apr 2022 - 06 Apr 2022 04 Apr 2022 - 04 Apr 2022	IGBREIT	KUMPULAN WANG PERSARAAN (DIPERBADANKAN) [SSH] EMPLOYEES PROVIDENT FUND BOARD ("EPF BOARD") [SSH]	127	404,303	11.308	06 Apr 2022 - 07 Apr 2022 06 Apr 2022 - 07 Apr 2022	MFCB	MR GOH NAN KIOH [SSH] CAMASIA LIMITED [SSH]	35	t
05 Apr 2022 - 05 Apr 2022	IGBREIT	KUMPULAN WANG PERSARAAN (DIPERBADANKAN) [SSH]	424	266,712	7.46	06 Apr 2022 - 07 Apr 2022	MFCB	LAJU RIANG SDN BHD [SSH]	35	ţ
007072022 007072022				404,176	11.304	06 Apr 2022 - 07 Apr 2022	MFCB	RUBBER THREAD INDUSTRIES (M) SDN BERHAD [SSH]	35	1

Disclaimer: The Information in Insider Activity is extracted from <u>www.shareinvestor.com/fundamental/insider_trades</u>. The information on this page is provided as a service to readers. It does not constitute financial advice and/or any investment recommendations. We assume no liability for damages resulting from or arising out of the use of such information. Whilst every effort is made to ensure accuracy, the information presented is not the official record of shareholder filings. Readers are advised to read the original filings on the Bursa Malaysia website at www.bursamalaysia.com

Notice Period is 03 April 2022 - 09 April 2022

Notice Period is 03 April 2022 - 09 April 2022

Invest |37

06 Apr 2022 - 0 01 Apr 2022 - 0 01 Apr 2022 - 0	.nange Date	Stock Name		/ (Sold)	After T		Notice Period is 03 April 2022 - 09 April 2 Effective Change Date Stock Buy			/ (Sold)		Trade
01 Apr 2022 - 0 01 Apr 2022 - 0			Buyer/ Seller Name [Classification]	['000] Total	['00 Total	%	Effective Change Date	Name	Buyer/ Seller Name [Classification]	['000] Total	['00 Total	%
01 Apr 2022 - 0	07 Apr 2022	MFCB	CAM PROPERTY (MALAYSIA) SDN BHD [SSH]	35	199,925	Held 21.149	01 Apr 2022 - 01 Apr 2022	PMB-	DATO' KOON POH TAT [DIR/CEO]	-6,797	160	Held 0.235
		MFCB MFCB	MR GOH NAN KIOH [SSH] MR GOH NAN KIOH [DIR/CEO]	60 60	316,188 316,188	33.448 33.448	01 Apr 2022 - 01 Apr 2022	TECH-LA PMB-	MR KOON POH WENG [DIR/CEO]	-3,399	835	4.847
01 Apr 2022 - 0	05 Apr 2022		CAMASIA LIMITED [SSH]	60	201,375	21.302	01 Apr 2022 - 01 Apr 2022	TECH-WA PMB-	MR KOON POH MING [DIR/CEO]	-3,399	830	4.818
01 Apr 2022 - 0		MFCB MFCB	LAJU RIANG SDN BHD [SSH] CAM PROPERTY (MALAYSIA) SDN BHD [SSH]	60 60	199,890 199,890	21.145 21.145	01 Apr 2022 - 01 Apr 2022	TECH-WA PMB-	DATO' KOON POH TAT [DIR/CEO]	-3,399	80	0.463
01 Apr 2022 - 0		MFCB	RUBBER THREAD INDUSTRIES (M) SDN BERHAD [SSH]	60	199,890	21.145	04 Apr 2022 - 04 Apr 2022	TECH-WA POHUAT	TOH KIM CHONG [DIR/CEO]	100	8,686	3.278
05 Apr 2022 - 0 01 Apr 2022 - 0			PIXELVEST SDN BHD [SSH] PIXELVEST SDN BHD [SSH]	-200 -280	10,501 10,701	8.454 8.615	05 Apr 2022 - 05 Apr 2022	PPB	EMPLOYEES PROVIDENT FUND BOARD [SSH]	41	163,486	11.492
07 Apr 2022 - 0		MISC	KUMPULAN WANG PERSARAAN (DIPERBADANKAN) (KWAP)	-90	230,730	5.17	04 Apr 2022 - 04 Apr 2022 01 Apr 2022 - 01 Apr 2022	PPB PPB	EMPLOYEES PROVIDENT FUND BOARD [SSH] EMPLOYEES PROVIDENT FUND BOARD [SSH]	-38 8	163,445 163,483	11.489 11.492
05 Apr 2022 - 0	05 Apr 2022	MISC	[SSH] EMPLOYEES PROVIDENT FUND BOARD [SSH]	-2,148	552,041	12.37	31 Mar 2022 - 31 Mar 2022	РРВ	EMPLOYEES PROVIDENT FUND BOARD [SSH]	-15	163,474	11.491
06 Apr 2022 - 0	06 Apr 2022	MISC	KUMPULAN WANG PERSARAAN (DIPERBADANKAN) (KWAP) [SSH]	652	230,820	5.17	30 Mar 2022 - 30 Mar 2022 01 Apr 2022 - 01 Apr 2022	PPB PRESTAR	EMPLOYEES PROVIDENT FUND BOARD [SSH] ENCIK SHAMSUDIN @ SAMAD BIN KASSIM [DIR/CEO]	38 86	163,489 914	11.492 0.267
04 Apr 2022 - 0			EMPLOYEES PROVIDENT FUND BOARD [SSH]	320	554,188	12.42	04 Apr 2022 - 04 Apr 2022	PRLEXUS	YB VENTURES BERHAD [SSH]	1,889	48,903	18.3
05 Apr 2022 - 0	05 Apr 2022	MISC	KUMPULAN WANG PERSARAAN (DIPERBADANKAN) (KWAP) [SSH]	1,000	230,168	5.16	04 Apr 2022 - 04 Apr 2022 28 Jan 2022 - 01 Apr 2022	PRLEXUS PUC	YI-LAI MARKETING SDN BHD [SSH] ENCIK WAN HAZREEK PUTRA HUSSAIN YUSUF [DIR/CEO]	1,889 1,318	27,905 39,327	10.44 2.42
01 Apr 2022 - 0 04 Apr 2022 - 0		MISC MISC	EMPLOYEES PROVIDENT FUND BOARD [SSH] KUMPULAN WANG PERSARAAN (DIPERBADANKAN) (KWAP)	-942 507	553,868 229,168	12.41 5.13	22 Mar 2022 - 30 Mar 2022	PUC	ENCIK WAN HAZREEK PUTRA HUSSAIN TUSUF [DIR/CEO]	-31,263	38,009	2.338
31 Mar 2022 - 3			[SSH] EMPLOYEES PROVIDENT FUND BOARD [SSH]	34	554,810	12.43	06 Apr 2022 - 06 Apr 2022 06 Apr 2022 - 06 Apr 2022	QL QL	CHIA SEONG POW [DIR/CEO] CHIA SEONG POW [SSH]	3	297,359 297,359	12.218 12.218
01 Apr 2022 - 0		MISC	KUMPULAN WANG PERSARAAN (DIPERBADANKAN) (KWAP)	700	228,661	5.13	04 Apr 2022 - 04 Apr 2022	QL	EMPLOYEES PROVIDENT FUND BOARD [SSH]	-244	168,359	6.918
30 Mar 2022 - 3	- 30 Mar 2022	MISC	[SSH] EMPLOYEES PROVIDENT FUND BOARD [SSH]	827	554,776	12.43	01 Apr 2022 - 01 Apr 2022	QL	EMPLOYEES PROVIDENT FUND BOARD [SSH]	-334	168,603	6.928
01 Apr 2022 - 0		MRCB	LEMBAGA TABUNG HAJI [SSH]	-1,000	256,188	5.734	31 Mar 2022 - 31 Mar 2022 30 Mar 2022 - 30 Mar 2022	QL QL	EMPLOYEES PROVIDENT FUND BOARD [SSH] EMPLOYEES PROVIDENT FUND BOARD [SSH]	-111 -214	168,937 169,047	6.942 6.946
31 Mar 2022 - 3 04 Apr 2022 - 0		MRCB MRDIY	LEMBAGA TABUNG HAJI [SSH] MR TAN YU YEH [SSH]	-200 -10,000	257,188 3,192,486	5.757 50.809	30 Mar 2022 - 30 Mar 2022	REVENUE	CIMB COMMERCE TRUSTEE BERHAD [SSH]	-500	23,645	5.07
04 Apr 2022 - 0		MRDIY	MR TAN YU YEH [DIR/CEO]	-10,000	3,192,486	50.809	05 Apr 2022 - 05 Apr 2022 05 Apr 2022 - 05 Apr 2022	REXIT	MR KUAH HUN LIANG [SSH] MR KUAH HUN LIANG [DIR/CEO]	358 358	18,441 18,441	10.582 10.582
04 Apr 2022 - 0 04 Apr 2022 - 0			BEE FAMILY LIMITED [SSH] WEI FUTURE CAPITAL LTD. [SSH]	-10,000	3,191,896 3,191,896	50.8 50.8	04 Apr 2022 - 04 Apr 2022	RGTBHD	MADAM HOR LIM CHEE [SSH]	4,375	349,525	37.04
04 Apr 2022 - 0 04 Apr 2022 - 0		MRDIY	METFUTURE CAPITAL LTD. [SSH] MR TAN YU WEI [SSH]	-10,000 -10,000	3,191,896 3,191,896	50.8 50.8	06 Apr 2022 - 06 Apr 2022 07 Apr 2022 - 07 Apr 2022	RGTECH RHBBANK	MR TEVANAIGAM RANDY CHITTY [DIR/CEO] KUMPULAN WANG PERSARAAN (DIPERBADANKAN) [SSH]	40 -600	1,530 231,992	0.291
04 Apr 2022 - 0		MRDIY	YEH FAMILY (PTC) LTD. [SSH]	-10,000	3,191,896	50.8	07 Apr 2022 - 07 Apr 2022 05 Apr 2022 - 05 Apr 2022	RHBBANK	EMPLOYEES PROVIDENT FUND BOARD [SSH]	1,000	1,743,702	42.089
30 Mar 2022 - 0 05 Apr 2022 - 0		MSNIAGA MTOUCHE	SHAPADU CAPITAL SDN. BHD. [SSH] MORGAN STANLEY [SSH]	15 -0.001	16,054 61,800	26.578 6.669	06 Apr 2022 - 06 Apr 2022	RHBBANK	KUMPULAN WANG PERSARAAN (DIPERBADANKAN) [SSH]	100	232,592	5.614
05 Apr 2022 - 0			MITSUBISHI UFJ FINANCIAL GROUP INC [SSH]	-0.001	61,800	6.669	04 Apr 2022 - 04 Apr 2022 05 Apr 2022 - 05 Apr 2022	RHBBANK	EMPLOYEES PROVIDENT FUND BOARD [SSH] KUMPULAN WANG PERSARAAN (DIPERBADANKAN) [SSH]	-476 -550	1,742,702 232,492	42.065 5.611
01 Apr 2022 - 0		MTOUCHE MTOUCHE	MORGAN STANLEY [SSH] MITSUBISHI UFJ FINANCIAL GROUP INC [SSH]	0.001 0.001	61,800 61,800	6.669 6.669	01 Apr 2022 - 01 Apr 2022	RHBBANK	EMPLOYEES PROVIDENT FUND BOARD [SSH]	18	1,743,177	42.076
01 Apr 2022 - 0 31 Mar 2022 - 3		MTOUCHE	MORGAN STANLEY [SSH]	-0.001	61,800	6.669	04 Apr 2022 - 04 Apr 2022 31 Mar 2022 - 31 Mar 2022	RHBBANK RHBBANK	KUMPULAN WANG PERSARAAN (DIPERBADANKAN) [SSH]	-434 -1,500	233,042 1,743,159	5.625 42.076
31 Mar 2022 - 3		MTOUCHE	MITSUBISHI UFJ FINANCIAL GROUP INC [SSH]	-0.001	61,800	6.669	01 Apr 2022 - 01 Apr 2022	RHBBANK	EMPLOYEES PROVIDENT FUND BOARD [SSH] KUMPULAN WANG PERSARAAN (DIPERBADANKAN) [SSH]	-2,174	233,476	5.635
07 Apr 2022 - 0 06 Apr 2022 - 0		MYEG MYEG	KUMPULAN WANG PERSARAAN (DIPERBADANKAN) [SSH] KUMPULAN WANG PERSARAAN (DIPERBADANKAN) [SSH]	-3,792 1,643	518,982 522,774	7.027	30 Mar 2022 - 30 Mar 2022	RHBBANK	EMPLOYEES PROVIDENT FUND BOARD [SSH]	-498	1,744,659	42.112
05 Apr 2022 - 0		NESTLE	EMPLOYEES PROVIDENT FUND BOARD [SSH]	-0.2	21,942	9.357	05 Apr 2022 - 05 Apr 2022 05 Apr 2022 - 05 Apr 2022	RHONEMA	MR FOONG KAM WENG [DIR/CEO] MR FOONG KAM WENG [SSH]	280 280	84,046 84,046	37.992 37.992
04 Apr 2022 - 0			EMPLOYEES PROVIDENT FUND BOARD [SSH]	-5	21,945	9.358	05 Apr 2022 - 05 Apr 2022	RHONE-	MR FOONG KAM WENG [DIR/CEO]	280	8,620	10.766
01 Apr 2022 - 0 31 Mar 2022 - 3			EMPLOYEES PROVIDENT FUND BOARD [SSH] EMPLOYEES PROVIDENT FUND BOARD [SSH]	0.4 26	21,950 21,950	9.36 9.36	04 Apr 2022 - 04 Apr 2022	MA-WA SCBUILD	SINCERE REWARDS SDN. BHD. [SSH]	75,000	75,000	6.983
04 Apr 2022 - 0	05 Apr 2022	NYLEX	DATO' SIEW KA WEI [SSH]	-500	96,163	53.488	04 Apr 2022 - 05 Apr 2022	SCGM	DATO' SRI LEE HOCK GUAN [SSH]	-320	42,211	21.921
04 Apr 2022 - 0 31 Mar 2022 - 0			DATO' SIEW KA WEI [DIR/CEO] DATO' SIEW KA WEI [DIR/CEO]	-500 -420	96,163 96,663	53.488 53.766	09 Mar 2022 - 10 Mar 2022 05 Apr 2022 - 05 Apr 2022	SEM SIAB	ENCIK MUHAMMAD LUKMAN BIN MUSA @ HUSSAIN [DIR/CEO] DATO CHANG LIK SEAN [SSH]	-1 1,000	31 56,084	0.003
31 Mar 2022 - 0			DATO' SIEW KA WEI [SSH]	-420	96,663	53.766	07 Apr 2022 - 07 Apr 2022	SIME	KUMPULAN WANG PERSARAAN (DIPERBADANKAN) [SSH]	39	515,146	7.565
05 Apr 2022 - 0			EMPLOYEES PROVIDENT FUND BOARD [SSH]	430	78,211	7.417	05 Apr 2022 - 05 Apr 2022	SIME	EMPLOYEES PROVIDENT FUND BOARD [SSH]	-1,700	586,523	8.613
04 Apr 2022 - 0 31 Mar 2022 - 3			EMPLOYEES PROVIDENT FUND BOARD [SSH] EMPLOYEES PROVIDENT FUND BOARD [SSH]	-231 4	77,781 78,012	7.376 7.398	06 Apr 2022 - 06 Apr 2022 05 Apr 2022 - 05 Apr 2022	SIME	KUMPULAN WANG PERSARAAN (DIPERBADANKAN) [SSH] AMANAHRAYA TRUSTEES BERHAD - AMANAH SAHAM	-209 -2,000	515,107 2,751,000	7.564 40.397
30 Mar 2022 - 3			EMPLOYEES PROVIDENT FUND BOARD [SSH]	437	78,008	7.398	04 Apr 2022 - 04 Apr 2022	SIME	BUMIPUTERA [SSH] EMPLOYEES PROVIDENT FUND BOARD [SSH]	620	588,223	8.638
01 Apr 2022 - 0 01 Apr 2022 - 0		OVH OVH	MR KENNY RONALD NGALIN [DIR/CEO] MR KENNY RONALD NGALIN [SSH]	-490 -490	79,077 79,077	19.24 19.24	05 Apr 2022 - 05 Apr 2022	SIME	KUMPULAN WANG PERSARAAN (DIPERBADANKAN) [SSH]	2,142	515,316	7.567
05 Apr 2022 - 0		PADINI	EMPLOYEES PROVIDENT FUND BOARD [SSH]	-19	37,326	5.673	04 Apr 2022 - 04 Apr 2022	SIME	AMANAHRAYA TRUSTEES BERHAD - AMANAH SAHAM BUMIPUTERA [SSH]	-2,000	2,753,000	40.426
04 Apr 2022 - 0 01 Apr 2022 - 0		PADINI PADINI	EMPLOYEES PROVIDENT FUND BOARD [SSH] EMPLOYEES PROVIDENT FUND BOARD [SSH]	-7 -62	37,344 37,351	5.676 5.677	01 Apr 2022 - 01 Apr 2022	SIME	EMPLOYEES PROVIDENT FUND BOARD [SSH]	-1,014	587,603	8.628
04 Apr 2022 - 0		PADINI	KUMPULAN WANG PERSARAAN (DIPERBADANKAN) [SSH]	-02	50,343	7.652	01 Apr 2022 - 01 Apr 2022 31 Mar 2022 - 01 Apr 2022	SIME	KUMPULAN WANG PERSARAAN (DIPERBADANKAN) [SSH]	2,000	513,174 2,755,000	7.536 40.456
30 Mar 2022 - 3		PAVREIT	EMPLOYEES PROVIDENT FUND BOARD [SSH]	594	303,226	9.933			BUMIPUTERA [SSH]			
04 Apr 2022 - 0 01 Apr 2022 - 0		PBBANK PBBANK	EMPLOYEES PROVIDENT FUND BOARD [SSH] EMPLOYEES PROVIDENT FUND BOARD [SSH]	-5,714 -12,903	2,923,521 2,929,235	15.06 15.09	30 Mar 2022 - 31 Mar 2022 06 Apr 2022 - 06 Apr 2022	SIME	EMPLOYEES PROVIDENT FUND BOARD [SSH] KUMPULAN WANG PERSARAAN (DIPERBADANKAN) [SSH]	-2,734 -5	588,617 444,157	8.643 6.423
31 Mar 2022 - 3		PBBANK	EMPLOYEES PROVIDENT FUND BOARD [SSH]	-6,384	2,942,138	15.16	04 Apr 2022 - 04 Apr 2022	SIMEPLT	EMPLOYEES PROVIDENT FUND BOARD [SSH]	-1,468	988,742	14.293
30 Mar 2022 - 3 05 Apr 2022 - 0		PBBANK PCCS	EMPLOYEES PROVIDENT FUND BOARD [SSH] MR CHAN CHOW TEK [DIR/CEO]	5,744 880	2,948,522 10,476	15.19 4.896	05 Apr 2022 - 05 Apr 2022 01 Apr 2022 - 01 Apr 2022	SIMEPLT	KUMPULAN WANG PERSARAAN (DIPERBADANKAN) [SSH] EMPLOYEES PROVIDENT FUND BOARD [SSH]	55 -40	444,162 990,210	6.423 14.314
04 Apr 2022 - 0		PCCS	MR CHAN CHOO SING [DIR/CEO]	180	101,468	47.422	31 Mar 2022 - 31 Mar 2022	SIMEPLT	EMPLOYEES PROVIDENT FUND BOARD [SSH]	-143	990,250	14.315
04 Apr 2022 - 0		PCCS	MR CHAN CHOO SING [SSH]	180	101,468	47.422	01 Apr 2022 - 01 Apr 2022 30 Mar 2022 - 30 Mar 2022	SIMEPLT	KUMPULAN WANG PERSARAAN (DIPERBADANKAN) [SSH] EMPLOYEES PROVIDENT FUND BOARD [SSH]	-37 -75	444,106 990,392	6.422 14.317
04 Apr 2022 - 0 04 Apr 2022 - 0		PCCS PCCS	MADAM TAN KWEE KEE [SSH] MR CHAN WEE KIANG [DIR/CEO]	180 180	101,468 93,682	47.422 43.783	05 Apr 2022 - 05 Apr 2022	SIMEPLI	EMPLOYEES PROVIDENT FUND BOARD [SSH]	500	614,337	9.034
04 Apr 2022 - 0	04 Apr 2022	PCCS	MR CHAN WEE KIANG [SSH]	180	93,682	43.783	31 Mar 2022 - 31 Mar 2022	SKBSHUT	SIN KHENG LEE [DIR/CEO]	-2,000	27,751	45.048
04 Apr 2022 - 0 05 Apr 2022 - 0		PCCS PCHEM	CCS CAPITAL SDN. BHD. [SSH] EMPLOYEES PROVIDENT FUND BOARD ("EPF BOARD") [SSH]	180 -410	91,470 535,466	42.749 6.693	31 Mar 2022 - 31 Mar 2022 31 Mar 2022 - 31 Mar 2022	SKBSHUT SKBSHUT	CHOU LEE SIN [DIR/CEO] SIN CHING SAN [DIR/CEO]	-2,000 -2,000	27,751 24,286	42.048 36.798
04 Apr 2022 - 0			EMPLOYEES PROVIDENT FUND BOARD ("EPF BOARD") [SSH]	1,271	535,400	6.698	01 Apr 2022 - 01 Apr 2022	SKPRES	KUMPULAN WANG PERSARAAN (DIPERBADANKAN) [SSH]	103	141,999	9.089
01 Apr 2022 - 0		PCHEM	EMPLOYEES PROVIDENT FUND BOARD ("EPF BOARD") [SSH]	2,995	534,604	6.683	04 Apr 2022 - 05 Apr 2022 04 Apr 2022 - 05 Apr 2022	SMILE	DATO DR. WONG RUEN YUAN [DIR/CEO] DATO DR. WONG RUEN YUAN [SSH]	230 230	132,906 132,896	53.077 53.077
31 Mar 2022 - 3 30 Mar 2022 - 3		PCHEM PCHEM	EMPLOYEES PROVIDENT FUND BOARD ("EPF BOARD") [SSH] EMPLOYEES PROVIDENT FUND BOARD ("EPF BOARD") [SSH]	1,092 892	531,610 530,518	6.645 6.631	04 Apr 2022 - 05 Apr 2022 04 Apr 2022 - 05 Apr 2022	SMILE	DATIO DR. WONG KOEN TOAN [35H] DATIN WONG CHIEN YUE [SSH]	230	132,590	52.87
31 Mar 2022 - 3	- 31 Mar 2022	PELIKAN	MR LOO HOOI KEAT [DIR/CEO]	100	100,977	16.74	04 Apr 2022 - 05 Apr 2022	SMILE	DATIN WONG CHIEN YUE [DIR/CEO]	230	132,391	52.87
31 Mar 2022 - 3 05 Apr 2022 - 0		PELIKAN PETDAG	MR LOO HOOI KEAT [SSH] EMPLOYEES PROVIDENT FUND BOARD ("EPF BOARD") [SSH]	100 42	100,838 116,846	16.717 11.762	04 Apr 2022 - 05 Apr 2022 31 Mar 2022 - 31 Mar 2022	SMILE	SMILE-LINK RESOURCES (M) SDN BHD [SSH] DATO DR. WONG RUEN YUAN [DIR/CEO]	230 100	115,174 132,676	45.995 52.985
04 Apr 2022 - 0		PETDAG	EMPLOYEES PROVIDENT FUND BOARD ("EPF BOARD") [SSH]	30	116,803	11.757	31 Mar 2022 - 31 Mar 2022	SMILE	DATO DR. WONG RUEN YUAN [SSH]	100	132,676	52.985
31 Mar 2022 - 3		PETDAG PETGAS	EMPLOYEES PROVIDENT FUND BOARD ("EPF BOARD") [SSH] EMPLOYEES PROVIDENT FUND BOARD [SSH]	150 297	116,773 274,870	11.754 13.891	31 Mar 2022 - 31 Mar 2022 31 Mar 2022 - 31 Mar 2022	SMILE	DATIN WONG CHIEN YUE [DIR/CEO] DATIN WONG CHIEN YUE [SSH]	100 100	132,331 132,331	52.846 52.846
05 Apr 2022 - 0 04 Apr 2022 - 0		PETGAS	EMPLOYEES PROVIDENT FUND BOARD [SSH] EMPLOYEES PROVIDENT FUND BOARD [SSH]	297	274,870 274,573	13.891 13.876	31 Mar 2022 - 31 Mar 2022	SMILE	SMILE-LINK RESOURCES (M) SDN BHD [SSH]	50	114,944	45.904
01 Apr 2022 - 0		PETGAS	EMPLOYEES PROVIDENT FUND BOARD [SSH]	125	274,544	13.875	07 Apr 2022 - 07 Apr 2022	SPSETIA	KUMPULAN WANG PERSARAAN (DIPERBADANKAN) [SSH]	-760	399,938	9.831
31 Mar 2022 - 3 30 Mar 2022 - 3		PETGAS PETGAS	EMPLOYEES PROVIDENT FUND BOARD [SSH] EMPLOYEES PROVIDENT FUND BOARD [SSH]	250 187	274,419 274,168	13.868 13.856	05 Apr 2022 - 05 Apr 2022 01 Apr 2022 - 01 Apr 2022	SPSETIA SPSETIA	KUMPULAN WANG PERSARAAN (DIPERBADANKAN) [SSH] KUMPULAN WANG PERSARAAN (DIPERBADANKAN) [SSH]	-196 -171	400,698 400,894	9.85 9.855
01 Apr 2022 - 0		PMBTECH	MR KOON POH MING [DIR/CEO]	-11,956	49,747	21.253	05 Apr 2022 - 05 Apr 2022	SUNREIT	EMPLOYEES PROVIDENT FUND BOARD [SSH]	447	536,928	15.68
01 Apr 2022 - 0		PMBTECH	MADAM ONG SOO FAN [SSH]	-11,956	49,747	21.253	04 Apr 2022 - 04 Apr 2022	SUNREIT	KUMPULAN WANG PERSARAAN (DIPERBADANKAN) ("KWAP") [SSH]	-449	198,402	5.79
01 Apr 2000			MR KOON POH MING [SSH] MR KOON POH WENG [DIR/CEO]	-11,956 -11,956	49,747 25,408	21.253 10.855	01 Apr 2022 - 01 Apr 2022	SUNREIT	KUMPULAN WANG PERSARAAN (DIPERBADANKAN) ("KWAP") [SSH]	-674	198,851	5.81
01 Apr 2022 - 0 01 Apr 2022 - 0		РМВТЕСН	MADAM CHAN POH CHOO [SSH]	-11,956	25,408	10.855	05 Apr 2022 - 05 Apr 2022	SUNWAY	EMPLOYEES PROVIDENT FUND BOARD [SSH]	-648	412,898	8.45
01 Apr 2022 - 0 01 Apr 2022 - 0		PMBTECH	MR KOON POH WENG [SSH]	-11,956	25,408	10.855	04 Apr 2022 - 04 Apr 2022	SUNWAY	EMPLOYEES PROVIDENT FUND BOARD [SSH]	-5	413,546	8.46
01 Apr 2022 - 0 01 Apr 2022 - 0 01 Apr 2022 - 0	01 Apr 2022		DATO' KOON POH TAT [DIR/CEO]	-11.956	16.652	1,114	01 Apr 2022 - 01 Apr 2022		EMPLOYEES PROVIDENT FUND BOARD [SSU]	-166	413 505	8 / 6
01 Apr 2022 - 0 01 Apr 2022 - 0	01 Apr 2022 01 Apr 2022	PMBTECH	DATO' KOON POH TAT [DIR/CEO] DATO' KOON POH TAT [SSH]	-11,956 -11,956	16,652 16,652	7.114 7.114	01 Apr 2022 - 01 Apr 2022 31 Mar 2022 - 31 Mar 2022	SUNWAY	EMPLOYEES PROVIDENT FUND BOARD [SSH] EMPLOYEES PROVIDENT FUND BOARD [SSH]	-166 -1,968	413,505 413,671	8.46 8.46
01 Apr 2022 - 0 01 Apr 2022 - 0 01 Apr 2022 - 0 01 Apr 2022 - 0	01 Apr 2022 01 Apr 2022 01 Apr 2022 01 Apr 2022	PMBTECH										-

Disclaimer: The Information in Insider Activity is extracted from <u>www.shareinvestor.com/fundamental/insider_trades</u>. The information on this page is provided as a service to readers. It does not constitute financial advice and/or any investment recommendations. We assume no liability for damages resulting from or arising out of the use of such information. Whilst every effort is made to ensure accuracy, the information presented is not the official record of shareholder filings. Readers are advised to read the original filings on the Bursa Malaysia website at www.bursamalaysia.com

Notice Period is 03 April 2	-022 05 Ap		Notice Period is 03 April 2022 - 09 April 2022								
Effective Change Date	Stock Name	Buyer/ Seller Name [Classification]	Bought / (Sold) ['000]	No. of S After T ['00	rade	Effective Change Date	Stock Name	Buyer/ Seller Name [Classification]	Bought / (Sold) ['000]	No. of S After T ['00	Trade
			Total	Total	% Held				Total	Total	% Held
05 Apr 2022 - 05 Apr 2022	TAKAFUL	EMPLOYEES PROVIDENT FUND BOARD [SSH]	-148	84,013	10.054	01 Apr 2022 - 04 Apr 2022	UMCCA	MR TEE CHENG HUA [DIR/CEO]	25	41,846	19.949
04 Apr 2022 - 04 Apr 2022	TAKAFUL	EMPLOYEES PROVIDENT FUND BOARD [SSH]	-80	84,162	10.072	05 Apr 2022 - 05 Apr 2022	UMW	EMPLOYEES PROVIDENT FUND BOARD [SSH]	-262	146,082	12.504
01 Apr 2022 - 01 Apr 2022	TAKAFUL	EMPLOYEES PROVIDENT FUND BOARD [SSH]	-328	84,121 10.067		04 Apr 2022 - 04 Apr 2022	UMW	EMPLOYEES PROVIDENT FUND BOARD [SSH]	-182	146,344	12.526
31 Mar 2022 - 31 Mar 2022	TAKAFUL	EMPLOYEES PROVIDENT FUND BOARD [SSH]	-700	84,449	10.106	01 Apr 2022 - 01 Apr 2022	UMW	EMPLOYEES PROVIDENT FUND BOARD [SSH]	-504	146,526	12.542
30 Mar 2022 - 30 Mar 2022	TAKAFUL	EMPLOYEES PROVIDENT FUND BOARD [SSH]	-500	85,149	10.19	31 Mar 2022 - 31 Mar 2022	UMW	EMPLOYEES PROVIDENT FUND BOARD [SSH]	-500	147,008	12.583
05 Apr 2022 - 05 Apr 2022	TALIWRK	LEMBAGA TABUNG HAJI [SSH]	-159	159,351	7.905	30 Mar 2022 - 30 Mar 2022	UOAREIT	EMPLOYEES PROVIDENT FUND BOARD ("EPF BOARD") [SSH]	49	67,466	9.986
05 Apr 2022 - 05 Apr 2022	TCHONG	DATO' TAN HENG CHEW [SSH]	2	308,336	47.28	05 Apr 2022 - 05 Apr 2022	UTDPLT	EMPLOYEES PROVIDENT FUND BOARD [SSH]	-48	36,581	8.819
04 Apr 2022 - 06 Apr 2022	TCHONG	DATO' (DR) KHOR SWEE WAH @ KOH BEE LENG [DIR/CEO]	13	322,907	49.515	31 Mar 2022 - 31 Mar 2022	UTDPLT	EMPLOYEES PROVIDENT FUND BOARD [SSH]	-106	36,629	8.831
04 Apr 2022 - 06 Apr 2022	TCHONG	DATO' TAN HENG CHEW [DIR/CEO]	13	322,907	49.515	30 Mar 2022 - 30 Mar 2022	UTDPLT	EMPLOYEES PROVIDENT FUND BOARD [SSH]	-515	36,735	8.857
06 Apr 2022 - 06 Apr 2022	TENAGA	KUMPULAN WANG PERSARAAN (DIPERBADANKAN) [SSH]	-100	418,992	7.31	08 Apr 2022 - 08 Apr 2022	VS	DATUK BEH KIM LING [SSH]	580	573,291	15.018
01 Apr 2022 - 01 Apr 2022	TENAGA	EMPLOYEES PROVIDENT FUND BOARD [SSH]	56	917,903	16.03	08 Apr 2022 - 08 Apr 2022	VS	DATUK BEH KIM LING [DIR/CEO]	580	573,291	15.018
31 Mar 2022 - 31 Mar 2022	TENAGA	EMPLOYEES PROVIDENT FUND BOARD [SSH]	1,000	917,847	16.03	05 Apr 2022 - 05 Apr 2022	VS	KUMPULAN WANG PERSARAAAN [SSH]	-800	330,836	8.666
30 Mar 2022 - 30 Mar 2022	TENAGA	EMPLOYEES PROVIDENT FUND BOARD [SSH]	425	917,055	16.02	04 Apr 2022 - 04 Apr 2022	VS	KUMPULAN WANG PERSARAAAN [SSH]	-700	331,636	8.687
05 Apr 2022 - 05 Apr 2022	TEXCYCL	HO SIEW CHOONG [DIR/CEO]	20	121,056	47.246	01 Apr 2022 - 01 Apr 2022	VS	KUMPULAN WANG PERSARAAAN [SSH]	-700	332,336	8.705
05 Apr 2022 - 05 Apr 2022	TEXCYCL	HO SIEW CHOONG [SSH]	20	121,036	47.246	05 Apr 2022 - 05 Apr 2022	WARISAN	DATO' TAN HENG CHEW [DIR/CEO]	156	35,497	54.527
05 Apr 2022 - 05 Apr 2022	TIMECOM	EMPLOYEES PROVIDENT FUND BOARD [SSH]	-127	205,453	11.254	05 Apr 2022 - 05 Apr 2022	WARISAN	DATO' TAN HENG CHEW [SSH]	10	31,592	48.528
06 Apr 2022 - 06 Apr 2022	TIMECOM	KUMPULAN WANG PERSARAAN (DIPERBADANKAN) ("KWAP")	388	93,109	5.1	06 Apr 2022 - 06 Apr 2022	WIDAD	TAN SRI MUHAMMAD IKMAL OPAT BIN ABDULLAH [SSH]	13,220	1,445,803	52.526
		[SSH]				06 Apr 2022 - 06 Apr 2022	WIDAD	WIDAD BUSINESS GROUP SDN. BHD. [SSH]	9,120	1,265,257	45.968
04 Apr 2022 - 04 Apr 2022	TIMECOM	EMPLOYEES PROVIDENT FUND BOARD [SSH]	-215	205,580	11.261	04 Apr 2022 - 05 Apr 2022	WIDAD	TAN SRI MUHAMMAD IKMAL OPAT BIN ABDULLAH [SSH]	-14,552	1,432,583	52.046
31 Mar 2022 - 31 Mar 2022	TIMECOM	EMPLOYEES PROVIDENT FUND BOARD [SSH]	2	205,795	11.273	04 Apr 2022 - 04 Apr 2022	WIDAD	WIDAD BUSINESS GROUP SDN. BHD. [SSH]	-9,790	1,256,137	45.637
30 Mar 2022 - 30 Mar 2022	TIMECOM	EMPLOYEES PROVIDENT FUND BOARD [SSH]	-1	205,793	11.273	01 Apr 2022 - 01 Apr 2022	WIDAD	TAN SRI MUHAMMAD IKMAL OPAT BIN ABDULLAH [SSH]	-1,000	1,447,135	52.575
05 Apr 2022 - 05 Apr 2022	тм	EMPLOYEE PROVIDENT FUND BOARD (EPF BOARD) [SSH]	662	709,945	18.813	01 Apr 2022 - 01 Apr 2022	WIDAD	WIDAD BUSINESS GROUP SDN. BHD. [SSH]	-1,000	1,265,927	45.992
06 Apr 2022 - 06 Apr 2022	тм	KUMPULAN WANG PERSARAAN (DIPERBADANKAN) [SSH]	54	395,508	10.481	07 Apr 2022 - 07 Apr 2022	WPRTS	KUMPULAN WANG PERSARAAN (DIPERBADANKAN) [SSH]	-100	211,730	6.209
04 Apr 2022 - 04 Apr 2022	тм	EMPLOYEE PROVIDENT FUND BOARD (EPF BOARD) [SSH]	266	709,283	18.795	05 Apr 2022 - 05 Apr 2022	WPRTS	EMPLOYEES PROVIDENT FUND BOARD [SSH]	-20	252,741	7.412
05 Apr 2022 - 05 Apr 2022	тм	KUMPULAN WANG PERSARAAN (DIPERBADANKAN) [SSH]	52	395,454	10.479	04 Apr 2022 - 04 Apr 2022	WPRTS	EMPLOYEES PROVIDENT FUND BOARD [SSH]	-677	252,761	7.412
01 Apr 2022 - 01 Apr 2022	тм	EMPLOYEE PROVIDENT FUND BOARD (EPF BOARD) [SSH]	270	709,017	18.788	31 Mar 2022 - 31 Mar 2022	WPRTS	EMPLOYEES PROVIDENT FUND BOARD [SSH]	176	253,438	7.432
04 Apr 2022 - 04 Apr 2022	тм	KUMPULAN WANG PERSARAAN (DIPERBADANKAN) [SSH]	271	395,401	10.478	01 Apr 2022 - 01 Apr 2022	WPRTS	KUMPULAN WANG PERSARAAN (DIPERBADANKAN) [SSH]	-150	211,830	6.212
31 Mar 2022 - 31 Mar 2022	ТМ	EMPLOYEE PROVIDENT FUND BOARD (EPF BOARD) [SSH]	266	708,748	18.781	06 Apr 2022 - 06 Apr 2022	WTHORSE	MR LIAO SHEN HUA [SSH]	471	11,938	5.413
01 Apr 2022 - 01 Apr 2022	ТМ	KUMPULAN WANG PERSARAAN (DIPERBADANKAN) [SSH]	76	395,130	10.471	06 Apr 2022 - 06 Apr 2022	WTHORSE	MR LIAO SHEN HUA [DIR/CEO]	471	11,938	5.413
05 Apr 2022 - 05 Apr 2022	TOPGLOV	EMPLOYEES PROVIDENT FUND BOARD [SSH]	-50	488,049	6.095	05 Apr 2022 - 05 Apr 2022	хох	MR TAN SIK EEK [DIR/CEO]	-2,785	2,500	0.05
04 Apr 2022 - 04 Apr 2022	TOPGLOV	EMPLOYEES PROVIDENT FUND BOARD [SSH]	-945	488,099	6.096	04 Apr 2022 - 04 Apr 2022	хох	MR TAN SIK EEK [DIR/CEO]	-3,605	5,285	0.11
01 Apr 2022 - 01 Apr 2022	TOPGLOV	EMPLOYEES PROVIDENT FUND BOARD [SSH]	-5,718	489,044	6.108	31 Mar 2022 - 01 Apr 2022	хох	MR TAN SIK EEK [DIR/CEO]	-11,548	8,890	0.18
31 Mar 2022 - 31 Mar 2022	TOPGLOV	EMPLOYEES PROVIDENT FUND BOARD [SSH]	2,162	494,762	6.179	05 Apr 2022 - 05 Apr 2022	YINSON	EMPLOYEES PROVIDENT FUND BOARD [SSH]	-439	168,934	15.859
30 Mar 2022 - 30 Mar 2022	TOPGLOV	EMPLOYEES PROVIDENT FUND BOARD [SSH]	1,869	492,601	6.152	06 Apr 2022 - 06 Apr 2022	YINSON	KUMPULAN WANG PERSARAAN (DIPERBADANKAN) [SSH]	50	96,752	9.083
06 Apr 2022 - 06 Apr 2022	TOYOVEN	MR SONG KOK CHEONG [SSH]	-181	10,643	9.042	04 Apr 2022 - 04 Apr 2022	YINSON	EMPLOYEES PROVIDENT FUND BOARD [SSH]	-34	169,373	15.9
31 Mar 2022 - 31 Mar 2022	TOYOVEN	MR SONG KOK CHEONG [SSH]	-69	10,824	9.196	01 Apr 2022 - 01 Apr 2022	YINSON	EMPLOYEES PROVIDENT FUND BOARD [SSH]	-22	169,301	15.894
05 Apr 2022 - 05 Apr 2022	TRC	TAN SRI DATO' SRI SUFRI BIN HJ MHD ZIN [DIR/CEO]	2,000	174,327	36.99	31 Mar 2022 - 31 Mar 2022	YINSON	MR LIM HAN WENG [SSH]	400	245,486	23.067
05 Apr 2022 - 05 Apr 2022	TRC	DATO ABDUL AZIZ BIN MOHAMAD [DIR/CEO]	-4,698	133,755	28.38	31 Mar 2022 - 31 Mar 2022	YINSON	MR LIM HAN WENG [DIR/CEO]	400	245,486	23.067
05 Apr 2022 - 05 Apr 2022	TRC	DATO LEONG KAM HENG [SSH]	2,698	50,739	10.766	31 Mar 2022 - 31 Mar 2022	YINSON	MADAM BAH KIM LIAN [DIR/CEO]	867	222,381	20.896
05 Apr 2022 - 05 Apr 2022	TRC	TAN SRI DATO' SRI SUFRI BIN HJ MHD ZIN [SSH]	2,000	49,532	36.99	31 Mar 2022 - 31 Mar 2022	YINSON	MADAM BAH KIM LIAN [SSH]	867	222,381	20.896
05 Apr 2022 - 05 Apr 2022	TRIMODE	DATO' HEW HAN SENG [DIR/CEO]	30	117,198	70.602	31 Mar 2022 - 31 Mar 2022	YINSON	MR LIM CHERN YUAN [DIR/CEO]	400	941	0.088
05 Apr 2022 - 05 Apr 2022	TRIMODE	DATO' HEW HAN SENG [SSH]	30	117,198	70.602	05 Apr 2022 - 05 Apr 2022	YTL	EMPLOYEES PROVIDENT FUND BOARD [SSH]	-176	660,382	6.023
25 Mar 2022 - 25 Mar 2022	TSH	MR TAN AIK YONG [SSH]	16,000	69,950	5.068	04 Apr 2022 - 04 Apr 2022	YTL	EMPLOYEES PROVIDENT FUND BOARD [SSH]	-2,017	660,557	6.025
04 Apr 2022 - 05 Apr 2022	TWL	MR GOH CHING MUN [SSH]	-7,000	169,973	5.643	30 Mar 2022 - 30 Mar 2022	YTL	EMPLOYEES PROVIDENT FUND BOARD [SSH]	-7	662,574	6.043
31 Mar 2022 - 01 Apr 2022	TWL	MR GOH CHING MUN [SSH]	-12,899	176,973	6.305	55 Mar 2022 - 55 Mar 2022				0.02,074	0.040
01 Apr 2022 - 04 Apr 2022	UMCCA	DATO' SRI TEE LIP SIN [DIR/CEO]	25	47,608	22.696						

The Information in Insider Activity is extracted from www.shareinvestor.com/fundamental/insider_trades. The information on this page is provided as a service to readers. It does not constitute financial advice and/or any investment recommendations. We assume no liability for damages resulting from or arising out of the use of such information. Whilst every effort is made to ensure accuracy, the information presented is not the official record of shareholder filings. Readers are advised to read the original filings on the Bursa Malaysia website at www.bursamalaysia.com



HART

C² Chart is WebPro's new feature-packed technical analysis tool for the modern stock investor



Over 100 Indicators

Select your preferred indicators to best suit your technical strategies

Drawing Tools Multiple drawing tools to easily identify chart patterns



Events Indicators

Key events can be pinned onto your charts for a better overview

Compare Tool

Conveniently compare multiple stock prices at the same time



Enll

Historical Data

Extract price data from over 30 years

Over 10 Chart Styles

Various charts to suit your preferred style

No App Needed

Access your charts from any computer or mobile



Easy Zoom

Intuitive zooming function on charts





INVESTOR RELATIONS

FRIDAY APRIL 15, 2022 Invest | 39



ADVANCE SYNERGY BERHAD

The Board of Directors of Advance Synergy Berhad (ASB) is pleased to



announce that the Company is proposing a single tier dividend of 0.15 sen per ordinary share for the financial year ended 31 December 2021, subject to shareholders' approval at the forthcoming Annual General Meeting to be held by 30 June 2022. The dividend entitlement and payment dates will be announced later.

Aemulus AEMULUS HOLDINGS BERHAD

Further to the announcement dated 10 February 2022 in relation to the Memorandum of Understanding dated 10 February 2022 entered into between Aemulus Corporation Sdn. Bhd. [Company No. 200701039983 (798015-M)], a wholly-owned subsidiary of Aemulus Holdings Berhad **(AEMULUS)** with Tangren Microtelligence Technology (Jiashan) Co., Ltd. ("Tangren"), the Board of Directors of Aemulus wishes to announce that ACSB had on 11 April 2022, entered into a Capital Injection Agreement with Tangren and Tangming Shengshi Technology (Jiashan) Co., Ltd. to increase the registered capital of TMSS (a 40% owned company by ACSB) of Renminbi 25 Million (RMB 25,000,000) and upon the terms and conditions as stipulated in the Agreement.

INVESTOR RELATIONS

FRIDAY APRIL 15, 2022 **Inveșt** | 40



AIRASIA X BERHAD

Airasia X Berhad **(AAX)** (i) Proposed fundraising; and (ii) Proposed granting of



the subscription option for the special purpose vehicle to subscribe for such number of new AAX shares representing up to 15% of the enlarged total number of AAX shares (excluding treasury shares, if any) at any point of time during the subscription option period of 36 months commencing from the completion of the proposed rights issue.

Reference is made to the announcement dated 4 April 2022. On behalf of the Board, Mercury Securities wishes to announce the following additional information:- Information on Garynma Investments Pte Ltd. The SPV was incorporated in Singapore as a private company limited by shares under the Singapore Companies Act 1967 on 2 June 2021 under the name of Garynma Investments Pte Ltd. The SPV is principally involved in the business of investment holding. As at 6 April 2022, the SPV has an issued share capital of SGD100, comprising 100 ordinary shares. The sole shareholder of the SPV is Cosima Investments Pte Ltd, which is wholly owned by Dato' Lim Kian Onn.



AXIATA GROUP BERHAD

The Board of Directors of Axiata Group Berhad (AXIATA) wishes to inform that the Board Annual Report Committee ("BARC") of Axiata

has been renamed as the Board Sustainability Committee. The change of name is to reflect the addition of the sustainability agenda to the existing duties and responsibilities of the BARC.

INVESTOR RELATIONS



BOUSTEAD HOLDINGS BERHAD

Reference is made to the earlier announcement dated 13 January 2022 in relation to the Memorandum of Understanding (MOU) entered into between Boustead Holdings Berhad **(BSTEAD)** and Accubits Technologies FZ LLE (Accubits). Pursuant to Paragraph 9.29 of the Main Market Listing Requirements of Bursa Malaysia Securities Berhad, we wish to inform that as at to date, the parties are still in discussion and there is no material development since the last announcement. The Company shall make further announcements as and when there are further material developments in relation to the MOU.

Plantations BOUSTEAD PLANTATION BERHAD

Boustead Plantation Berhad **(BPLANT)** intends to seek its



shareholders' approval at the forthcoming Annual General Meeting to be convened at a later date for the following:-

- (a) Proposed renewal of existing mandate for Recurrent Related Party Transactions of a Revenue of Trading Nature.
- (b) Proposed additional mandate for Recurrent Related Party Transactions of a Revenue or Trading Nature.

A circular containing the information will be issued to the shareholders in due course.

capital

In relation to the suit filed by AirAsia Berhad, a wholly-owned subsidiary of the Company, together with an affiliate of the Company, AirAsia X Berhad, where Malaysia Airports (Sepang) Sdn. Bhd. ("MASSB") is named as the respondent. Capital A Berhad **(CAPITALA)** wish to announce that MASSB has lodged an appeal against the dismissal of their striking out application. The Court of Appeal has fixed the Case Management for 23 May 2022. Further announcements in respect of any material development on the matter will be made from time to time in compliance with the requirements of the Main Market Listing Requirements of Bursa Malaysia Securities Berhad.

Capitaland CAPITALAND MALAYSIA TRUST

CapitaLand Malaysia REIT Management Sdn. Bhd. (formerly known as CapitaLand Malaysia Mall REIT Management Sdn. Bhd.), the manager of CapitaLand Malaysia Trust (formerly known



as CapitaLand Malaysia Mall Trust) **(CLMT)**, wishes to announce that it will release the unaudited financial results of CLMT for the first quarter ended 31 March 2022 after 5.00 p.m. on Wednesday, 27 April 2022.

Upcoming POT

18th April 2022

28th April 2022

CENGILD MEDICAL BERHAD (ACE MARKET)

MN HOLDINGS BERHAD (ACE MARKET)

Disclaimer: The information in the Investor Relations page is extracted from individual companies' announcements in www.bursamalaysia.com. The information on this page is provided as a service to readers. We assume no liability for damages resulting from or arising out of the use of such information. Whilst every effort is made to ensure accuracy, the information presented has been simplified for your reading pleasure. Readers are advised to read the original and complete filings on the Bursa Malaysia website at <a href="https://www.bursamalaysia.com/market_information/announcements/company_announcements/comp

REGIONAL MARKETS



Over 5 trading days



Price > Stock Prices
 Select Market: NASDAQ / NYSE / IDX / SET / HKEX / SGX (One bourse at a time)
 select Stocks Tab

ShareInvestor WebPro (www.shareinvestor.com/my)

 select Ranking Top Gainers or Top Losers (Over 5 Trading Days)
 Mouse over Column Layout > select Edit Customs > select Name t Done Price > select 5 Days

Change >	select	52 Weeks I	Hiah > s	elect 5	2 Weeks	0w >	Mouse Over	Column L:	avout >	select Ci	istom	
onlange	00.000	02 1100110				2011		001011112	ayour	00.000 0.		

NASDAQ (USD)											
	Top Gainers					Top Losers					
Name	Last Done	Change Over 5 Days	52 Weeks High	52 Weeks Low Name		Name	Last Done	Change Over 5 Days	52 Weeks High	52 Weeks Low	
CREDIT ACCEPTANCE CORPORATION	585.930	+48.690	703.265	356.670		ALPHABET INC (GOOG.NQ)	2,545.060	-184.240	3,042.000	2,230.050	
LPL FINL HLDGS INC	215.240	+26.700	203.950	127.030		ALPHABET INC (GOOGL.NQ)	2,534.600	-183.170	3,030.932	2,193.620	
CROWDSTRIKE HOLDINGS INC	235.220	+18.190	298.480	150.020		AMAZON COM INC	3,034.130	-121.560	3,773.078	2,671.450	
SIERRA ONCOLOGY INC	54.750	+17.120	40.389	14.910		MERCADOLIBRE INC	1,060.340	-112.800	1,970.130	858.990	
ULTA BEAUTY INC	415.650	+16.870	422.430	299.773		TESLA INC	985.000	-72.260	1,243.490	546.980	

NYSE (USD)													
	Top Gain	ers				Top Losers							
Name	Last Done	Change Over 5 Days	52 Weeks High	52 Weeks Low	Name	Last Done	Change Over 5 Days	52 Weeks High	52 Weeks Low				
CHIPOTLE MEXICAN GRILL	1,603.170	+58.980	1,958.545	1,277.410	BERKSHIRE HATHAWAY INC	516,435.000	-3,325.000	544,389.260	400,835.010				
NABORS INDUSTRIES LTD	195.190	+38.630	183.220	65.580	SHOPIFY INC	579.510	-64.460	1,762.918	510.020				
TEXAS PACIFIC LAND CORPORATION	1,462.250	+31.490	1,773.950	946.290	BLACKROCK INC	688.170	-60.720	973.160	660.150				
DILLARDS INC	296.890	+30.460	416.710	91.170	CABLE ONE INC	1,428.000	-52.040	2,136.135	1,375.625				
ALPHA METALLURGICAL RESOURCES INC	156.660	+28.580	159.340	11.750	METTLER-TOLEDO INTERNATIONAL INC	1,318.360	-50.380	1,714.750	1,220.450				

IDX (Rupiah)											
	Top Gain	ers		Top Losers							
Name	Last Done	Change Over 5 Days	52 Weeks High	52 Weeks Low	Name	Last Done	Change Over 5 Days	52 Weeks High	52 Weeks Low		
UNITED TRACTORS TBK.	29,800.000	+2650.000	30,000.000	18,525.000	SOLUSI TUNAS PRATAMA TBK.	30,650.000	-10,275.000	70,975.000	5,350.000		
RODA VIVATEX TBK	8,650.000	+1650.000	9,300.000	6,500.000	DIAN SWASTATIKA SENTOSA TBK	35,575.000	-2,575.000	56,400.000	9,100.000		
HARUM ENERGY TBK.	13,600.000	+1200.000	14,750.000	4,700.000	METROPOLITAN KENTJANA TBK.	22,700.000	-1,600.000	27,025.000	21,600.000		
INDO TAMBANGRAYA MEGAH TBK.	28,300.000	+1100.000	30,200.000	11,700.000	TRANSCOAL PACIFIC TBK	9,325.000	-1,225.000	11,025.000	6,425.000		
CIPTA SELERA MURNI TBK.	3,700.000	+1000.000	4,150.000	1,950.000	DCI INDONESIA TBK.	41,500.000	-1,175.000	60,300.000	10,700.000		

SET (Thai Baht)										
	Top Gainers				Top Losers					
Name	Last Done	Change Over 5 Days	52 Weeks High	52 Weeks Low	Name	Last Done	Change Over 5 Days	52 Weeks High	52 Weeks Low	
JTS	490.000	+74.000	490.000	10.700	DELTA	352.000	-36.000	790.000	310.000	
RAM	67.500	+21.250	69.250	27.100	SCC	363.000	-20.000	474.000	363.000	
КЖС	267.000	+9.000	283.000	233.000	SCB	103.500	-16.000	138.000	90.250	
THG	95.500	+8.250	96.250	24.200	ADVANC	223.000	-11.000	242.000	166.000	
FORTH	37.750	+5.500	40.750	6.750	CBG	100.500	-6.500	156.000	96.750	

HKEX (HKD)											
	Top Gainers				Top Losers						
Name	Last Done	Change Over 5 Days	52 Weeks High	52 Weeks Low	Name	Last Done	Change Over 5 Days	52 Weeks High	52 Weeks Low		
ORIENT OVERSEAS INT	202.600	+11.600	249.000	91.350	ASYMCHEM LABORATORIES (TIANJIN) CO	221.400	-37.000	388.000	210.000		
ZTO EXPRESS (CAYMAN) INC	204.200	+7.500	279.000	141.200	BILIBILI INC	206.000	-26.600	1,052.000	125.000		
KINTOR PHARMACEUTICAL LTD	27.500	+5.800	89.000	7.000	WEIBO CORPORATION	182.000	-22.600	275.000	154.000		
CHINA GOLD INTERNATIONAL RESOURC	34.150	+4.800	34.550	18.820	BEIGENE LTD	113.500	-14.100	278.600	82.500		
	21.250	14.050	40,400	11 000	HONG KONG EXCHANGES & CLEARING	341.800	-13.000	544.000	314.000		
YANCOAL AUSTRALIA LTD	31.350	+4.350	49.400	11.020							

SGX (SGD)										
		Top Losers								
Name	Last Done	Change Over 5 Days	52 Weeks High	52 Weeks Low	Name		Last Done	Change Over 5 Days	52 Weeks High	52 Weeks Low
EXCELPOINT	1.960	+0.220	1.960	0.625	DBS		33.480	-1.850	37.490	28.270
CITYDEV	8.360	+0.150	8.410	6.522	UOB		30.760	-0.990	33.330	24.730
CORTINA	4.190	+0.150	3.522	1.569	Venture		16.990	-0.380	20.730	16.240
FIRST RESOURCES	2.170	+0.150	2.220	1.260	JMH USD		56.590	-0.330	67.860	49.980
AEM SGD	4.870	+0.110	5.370	3.280	IFAST		5.830	-0.240	10.100	5.230

Disclaimer: The information on this page is provided as a service to readers. It does not constitute financial advice and/or any investment recommendations. Past performance is not indicative of future results. We assume no liability for damages resulting from or arising out of the use of such information. It would be best if you did your own research to make your personal investment decisions wisely or consult a licenced investment advisor.