

Scan/Click QR to Register

ISSUE

FRIDAY 20 OCTOBER

2023

ALSO

Berhad



COMPANY

SPOTLIGHT

Harn Len Corporation

MSWG

regains focus

ESG investing

CTI 0 610 61

ZF60 Poro 74.1.31

MARKET SENTIMENTS

MALAYSIA SECURES OVER RM230 BILLION IN FDI COMMITMENTS AS OF SEPT 2023 — ZAFRUL

CAPITAL MARKETS MALAYSIA LAUNCHES SIMPLIFIED ESG DISCLOSURE GUIDE FOR SMEs

See more on pages 22-24

- 04 LEADERBOARD
- **06** SHARIAH HOT STOCKS
- **08** SHARIAH MOMENTUM UP STOCKS
- **10** NON SHARIAH HOT STOCKS
- **12** UP TRENDING STOCKS
- 14 VALUE STOCKS
- **16** GROWTH STOCKS
- **18** DIVIDEND STOCKS
- **19** BROKERS' CALL

20 LONG COMPANIES

STAR 171 200 2 200 A

- **25** REGIONAL MARKETS
- **30** INSIDER ACTIVITY
- **34** INVESTOR RELATIONS

Integrity



Invest with Knowledge

INVESTOR RELATIONS

Group Managing Director & Publisher Edward Stanislaus edward@shareinvestor.com

Senior Manager Letticia Wong letticia.wong@shareinvestor.com

PROCESS AUTOMATION & DATA ANALYTICS

Data Analyst Nickson Aw

SHAREINVESTOR HOLDINGS BOARD OF DIRECTORS

Chairman Group CEO Group COO Group CFO Group MD

- | Patrick Daniel | Christopher Lee | Lim Dau Hee
- | Teo Siew May| Shanison Lin



Decisions through

Unit No. DF2-07-03A. Level 7, Persoft Tower, 6B Persiaran Tropicana, 47410 Petaling Jaya, Selangor Darul Ehsan.

Hotline : 603 7803 1791 Mobile : 011 6343 8939 Website : www.ShareInvestor.com.my www.ShareInvestorHoldings.com www.Facebook.com/ShareInvestorMalaysia

ADVERTISEMENT ENQUIRY

bulthaup takes care of the details so that you can enjoy a harmonious environment.

INVESTOR PLATFORMS

darren.chong@shareinvestor.com Business Development Manager

jay.cheong.@shareinvestor.com

daniel.wong@shareinvestor.com

farah.azwani@shareinvestor.com

yongsheng.tan@shareinvestor.com

ADMIN & OPERATIONS

Silas Emmanuel Joseph

watie.nordin@shareinvestor.com

silas.joseph@shareinvestor.com

Director Darren Chong

Jay Cheong

Executive

Executive

Farah Azwani

Tan Yong Sheng

Senior Executive

Watie Nordin

Executive

Senior Executive Daniel Wong



XTRA FURNITURE SDN BHD The Gardens Mall, Mid Valley City xtrafurniture.com/bulthaup fb.com/bulthaupmalaysia





bulthaup

探讨ShareInvestor WebPro 的强大投资APP功能



8:30PM - 10:00PM

Speaker

Stella Goh

Research Analyst, WealthFort

Darren Chong Director of Investor Platforms, ShareInvestor









LEADERBOARD

www.shareinvestor.com - market data at your fingertips



ShareInvestor WebPro (<u>www.shareinvestor.com/my</u>) Prices > Stock Prices > Bursa > click Stocks tab

- mouse over Ranking > select Top Active > all Shariah stocks are denoted with an [S] > mouse over Column Layout > select Edit Customs > select Name > select Volume > select Last Done Price > Mouse Over Column Layout > select Custom
- mouse over Ranking > select Top Turnover > all Shariah stocks are denoted with an [S] > mouse over Column Layout > select Edit Customs > select Name > select Last Done Price > select Value > Mouse Over Column Layout > select Custom

Shariah Top Actives (as at Yesterday)

Name	Price (RM)	Volume
ICON [S]	0.110	2,054,071.000
WIDAD [S]	0.565	680,870.000
SCIB [S]	0.520	544,622.000
MYEG [S]	0.790	542,747.000
SYSTECH [S]	0.530	500,285.000
KANGER [S]	0.115	478,883.000
UEMS [S]	0.765	463,638.000
EKOVEST [S]	0.485	431,583.000
ASDION [S]	0.080	413,992.000
SEALINK [S]	0.245	403,342.000

Top Gainers (over 3 Trading days as at Yesterday)

Name	Price (RM)	Change (RM)
NESTLE	127.500	+4.500
KLK	22.400	+0.900
F&N	26.700	+0.620
РРВ	15.360	+0.580
UTDPLT	16.940	+0.460
BKAWAN	21.000	+0.300
CGB	2.990	+0.300
DSR	1.280	+0.280
HAPSENG	5.400	+0.280
PERTAMA	3.990	+0.220

Top Losers (over 3 Trading days as at Yesterday)

Name	Price (RM)	Change (RM)
HEIM	24.120	-1.080
HLCAP	4.900	-0.400
APOLLO	5.110	-0.390
AEONCR	11.420	-0.380
AAX	2.090	-0.360
AJI	15.400	-0.320
MPI	26.720	-0.220
MSM	1.210	-0.190
BURSA	6.700	-0.170
D&O	3.250	-0.150

- mouse over Ranking > select Top Gainers (Over 5 Trading Days) > mouse over Column Layout > select Edit Customs
 select Name > select Last Done Price > select 5 Days Change > select 5 Days % Change > Mouse Over Column Layout > select Custom
- mouse over Ranking > select Top Losers (Over 5 Trading Days)
- 5. mouse over Ranking > select Top % Gainers (Over 5 Trading Days)
- 6. mouse over Ranking > select Top % Losers (Over 5 Trading Days)

Name	Price (RM)	Value (RM)
MYEG [S]	0.790	43,122,139
KLK [S]	22.400	42,101,860
AAX [S]	2.090	40,917,035
WIDAD [S]	0.565	38,428,138
TENAGA [S]	9.980	35,848,613
UEMS [S]	0.765	35,325,533
CAPITALA [S]	0.885	32,710,154
IHH [S]	5.950	32,202,203
SCIB [S]	0.520	28,315,903
SYSTECH [S]	0.530	25,466,119

Shariah Top Turnover (as at Yesterday)

Top % Gainers (over 3 Trading days as at Yesterday)

Name	Price (RM)	Change (%)
ASDION	0.080	+128.57
COMPUGT	0.015	+50.00
GOCEAN	0.015	+50.00
BPURI	0.070	+40.00
SENDAI	0.210	+35.48
DSR	1.280	+28.00
EATECH	0.340	+25.93
XDL	0.025	+25.00
ZENTECH	0.025	+25.00
SMTRACK	0.030	+20.00

Top % Losers	(over 3 Trading	days as at	Yesterday)
--------------	-----------------	------------	------------

Name	Price (RM)	Change (%)					
JOE	0.015	-90.00					
EAH	0.005	-50.00					
РНВ	0.005	-50.00					
MMAG	0.010	-33.33					
GOINNO	0.250	-28.57					
BCMALL	0.015	-25.00					
SANICHI	0.015	-25.00					
хох	0.015	-25.00					
G3	0.020	-20.00					
REACH	0.040	-20.00					

Disclaimer: The information on this page is provided as a service to readers. It does not constitute financial advice and/or any investment recommendations. Past performance is not indicative of future results. We assume no liability for damages resulting from or arising out of the use of such information. It would be best if you did your own research to make your personal investment decisions wisely or consult a licenced investment advisor.



泰国市场探秘: 被低估的投资机会?

Scan Me



Invest 15

शि InvestingNote



< Speaker

A.11111101

Nick Foo NTF Group 亚洲坦道斯

SHARIAH HOT STOCKS

Price & Volume Distribution Charts (as at Yesterday)

DEFINITION: Shariah compliant stocks with Technical Analysis showing 5-days & 10-days Moving Average Price below Yesterday's Close over past 3 days and with Volume Spike.

CHART GUIDE: Volume Distribution Chart is a statistical interpretation of the current sentiment on each stock in graphical format. The highest bar categorized as >150k is likely to be traded by institutions or super dealers, while the lowest bar categorized as <15k usually represents retail investors. "Buy Up" refers to more buyers snatching up the lots queued at selling price. "Sell Down" refers to sellers selling their shares to the buying queue

B. Conditions (Criteria Filters)

4. Is Shariah Compliant - select Yes

for type (3) days

financial year(s)

price for type (3) days

price for type (3) days

1. Moving Average Below Close - select (MA) type (5) below close price

2. Volume Spike - Volume type (1) greater than type (5) days average

3. Revenue ("000) - select (more than) type (1) for the past select (1)

5. Moving Average Below Close - select (MA) type (10) below close

7. Moving Average Below Close - select (EMA) type (5) below close

Last Done Price - select (more than) type (0.3)



A. Criteria > click Add Criteria

TA)>select BURSA>add criteria

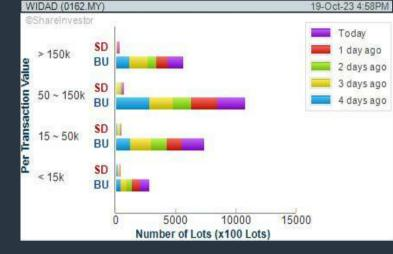
 Technical Analysis Conditions tab select (i) Moving Average Below Close (ii) Volume Spike
 Fundamental Analysis Conditions tab >select (iii) Revenue

ShareInvestor WebPro > Screener > Market Screener (FA &

- Fundamental Analysis Conditions tab >select (iii) Revenue
 Prices & Other Conditions tab > select (iv) Is Shariah Compliant
 Technical Analysis Conditions tab select (v) Moving Average
- Below Close Prices & Other Conditions tab > select (v) Last Done Price
- Prices & Uther Conditions tab > select (vi) Last Done Price
 Technical Analysis Conditions tab select (vii) Moving Average Below Close

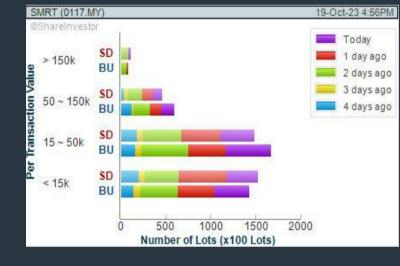
WIDAD GROUP BERHAD (0162) C² Chart





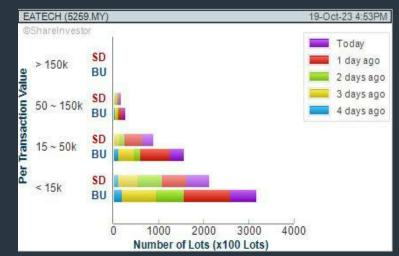
SMRT HOLDINGS BERHAD (0117) C² Chart





E.A.TECHNIQUE (M) BERHAD (5259) C² Chart





Disclaimer: The information on this page is provided as a service to readers. It does not constitute financial advice and/or any investment recommendations. Past performance is not indicative of future results. We assume no liability for damages resulting from or arising out of the use of such information. It would be best if you did your own research to make your personal investment decisions wisch or consult a licensed investment advicer.



TUTORIAL VIDEO

> click Save Template > Create New Template type (Shariah Hot Stocks) > click Create

- > click Save Template as > select Shariah Hot Stocks > click Save
- click Screen Now (may take a few minutes)
- > Sort By: Select (Vol) Select (Desc)
 > Mouse over stock name > Charts > click C² Charts or Volume Distribution

Analysis

Analysis

Analysis



6

Invest

COMPANY SPOTLIGHT

Inveșt |7

COMPANY BACKGROUND

Harn Len Corporation Berhad is involved in the cultivation of oil palm plantations. The Company, through its subsidiaries, operates oil palm mills and processes fresh fruit bunches (FFB) into crude palm oil (CPO) and palm kernel (PK). Apart from plantation development and management services, the Company is also involved in property investment and operation of a food and beverage outlet.



0 770	Change: +0.005		High: 0.775		Bernette a 🕅	
Last (MYR): 0.770 👚	Change (%): +0.65	Change (%): +0.65			Remarks: s	
pen	0.765		Yesterday's (Close	0.765	
uy Price	0.765		Sell Price		0.770	
uy Volume ('00)	1,401		Sell Volume	(00)	95	
umulative Volume ('00)	58,035		Cumulative V	/alue	4,468,187	
nancial Analysis						
Profit Growth Profit down drastically in latest year	< 60%) (with last 2 profitable years)	\odot	0	Debt to Cashflow High debt to cash flow for most recent year	r	\odot
Free Cash Flow Negative free cash flow for the mos	Free Cash Flow Negative free cash flow for the most recent year		*	Gross Profit Margin Low gross profit margin for 3 years		
Net Earnings Margin Low net profit margin for 2 years				Return on Assets (ROA) ROA is decreasing by 5% a year over the p	ast 35 months.	
Return on Equity (ROE) ROE is decreasing by 5% a year ov	er the past 35 months.	\odot				





Key Statistics with Total Shareholder Returns

Period		Dividend Received	Capital Appreciation	Total Shareholder Return		HARNLEN (75	601.MY)				19	-Oct-23 4:58PN
	5 Days	(e)	+0.020	I	+2,67 %	©ShareInvest	Landan					Today
Short Term Return	10 Days		+0.010		+1.32 %	<mark>ຊ</mark> > 150k	SD BU					📕 1 day ago 📕 2 days ago
	20 Days	9 9 0	+0.010		+1.32 %	Valt	SD					3 days ago
	3 Months		+0.040	1	+5.48 %	50 ~ 150k	BU					4 days ago
Medium Term Return	6 Months	82	+0.035	i.	+4,76 %	15~50k	SD BU					
	1 Year	80	+0.039		+5.34 %	Per T	SD			1		
	2 Years	<u>199</u>	+0.401		+108.67 %	< 15k	BU			- <u>5</u> -		
Long Term Return	3 Years	820	+0.595		+340.00 %		0	200	400	600	800	
	5 Years	0.100	+0.601		+414.79 %		80		of Lots (x		000	
Annualised Return	Annualised	~	*		+38.78 %							

Disclaimer: The information on this page is provided as a service to readers. It does not constitute financial advice and/or any investment recommendations. Past performance is not indicative of future results. We assume no liability for damages resulting from or arising out of the use of such information. It would be best if you did your own research to make your personal investment decisions wisely or consult a licenced investment advisor.

SHARIAH MOMENTUM UP STOCKS

FRIDAY OCTOBER 20 2023

Price & Volume Distribution Charts (as at Yesterday)

DEFINITION: Shariah compliant stocks with Technical Analysis showing Bullish Momentum and Price Uptrend. The share price closed at the highest price yesterday. The typical price was higher than the previous day's typical price.

CHART GUIDE: Volume Distribution Chart is a statistical interpretation of the current sentiment on each stock in graphical format. The highest bar categorized as >150k is likely to be traded by institutions or super dealers, while the lowest bar categorized as <15k usually represents retail investors. "Buy Up" refers to more buyers snatching up the lots queued at selling price. "Sell Down" refers to sellers selling their shares to the buying queue.



ShareInvestor WebPro > Screener > Market Screener (FA & TA)>select BURSA>add criteria A. Criteria

- > click Add Criteria
 Fundamental Analysis Conditions tab >select (i) Revenue
 Technical Analysis Conditions tab select (ii) Average Volume
- Prices & Other Conditions tab > select (iii) Last Done Price
 Prices & Other Conditions tab > select (iv) Is Shariah Compliant
- Technical Analysis Conditions tab select (v) is shall be ought
 Technical Analysis Conditions tab select (v) RSI Overbought
 Technical Analysis Conditions tab select (vi) Moving Analysis
- Technical Analysis Conditions tab select (vi) Moving Average Below Close
- Technical Analysis Conditions tab select (vii) CCI Overbought

B. Conditions (Criteria Filters)

- 1. Revenue (*000) select (more than) type (1) for the past select (1) financial year(s)
- Average Volume type (1) days average volume greater than type (10000) lots
- 3. Last Done Price select (more than) type (0.3)
- 4. Is Shariah Compliant select Yes 5. RSI Overbought – select RSI 1 above 99 for 1 days
- 6. Moving Average Below Close select (MA) type (10) below close
- price for type (1) days 7. CCI Overbought – select CCI (2) above (0) for (1) days
- > click Save Template > Create New Template type (Shariah Momentum Up Stocks) > click Create
- click Save Template as > select Shariah Momentum
 Un Stocks slick Save
- Up Stocks > click Save > click Screen Now (may take a fe<u>w minutes)</u>
- Sort By: Select (Vol) Select (Desc)
- or Volume Distribution

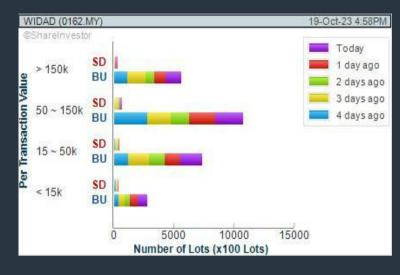
Analysis

Analysis

Analysis

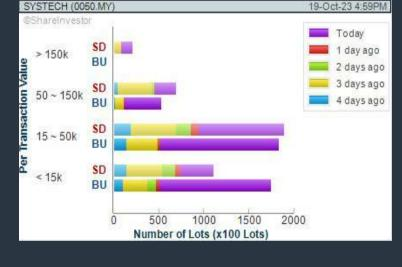
WIDAD GROUP BERHAD (0162) C² Chart





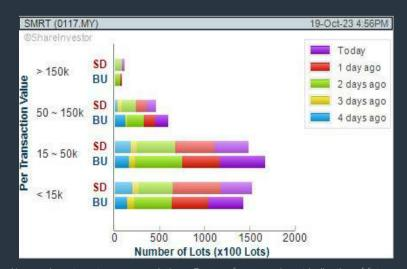
SYSTECH BERHAD (0050) C² Chart





SMRT HOLDINGS BERHAD (0117) C² Chart





Disclaimer: The information on this page is provided as a service to readers. It does not constitute financial advice and/or any investment recommendations. Past performance is not indicative of future results. We assume no liability for damages resulting from or arising out of the use of such information. It would be best if you did your own research to make your personal investment decisions wisely or consult a licenced investment advisor.


and at the high est mis

Technical Analysis


Invest

8











NON SHARIAH HOT STOCK

Price & Volume Distribution Charts (as at Yesterday)

DEFINITION: Stocks with Technical Analysis showing 5-days & 10-days Moving Average Price below Close over past 1 days and with Volume Spike

CHART GUIDE: Volume Distribution Chart is a statistical interpretation of the current sentiment on each stock in graphical format. The highest bar categorized as >150k is likely to be traded by institutions or super dealers, while the lowest bar categorized as <15k usually represents retail investors. "Buy Up" refers to more buyers snatching up the lots queued at selling price. "Sell Down" refers to sellers selling their shares to the buying queue.



select BURSA > add criteria A. Criteria

> click Add Criteria

 Technical Analysis Conditions tab select (i) Moving Average Below Close (ii) Volume Spike • Fundamental Ánalysis Conditions tab >select (iii) Revenue Prices & Other Conditions tab > select (iv) Is Shariah Compliant Technical Analysis Conditions tab select (v) Moving Average **Below Close** • Prices & Other Conditions tab > select (vi) Last Done Price

ShareInvestor WebPro > Screener > Market Screener (FA & TA) >

• Technical Analysis Conditions tab select (vii) Moving Average Below Close

B. Conditions (Criteria Filters)

- . Moving Average Below Close select (MA) type (5) below close price for type (3) days
- 2. Volume Spike Volume type (1) greater than type (5) days average 3. Revenue ("000) - select (more than) type (1) for the past select (1) financial year(s)
- 4. Is Shariah Compliant select NO
- 5. Moving Average Below Close select (MA) type (10) below close
- 6. Last Done Price select (more than) type (0.3) 7. Moving Average Below Close select (EMA) type (5) below close price for type (1) days

DUTALND (3948.MY)

> 150k

50~150k

15~50k

< 15k

Fransaction Value

ler

SD

BU

SD

BU

SD

BU

SD

BU

0 50 > click Save Template > Create New Template type (Non-Shariah Hot Stocks) > click Create

- Stocks > click Save
- Sort By: Select (Vol) Select (Desc)
- Mouse over stock name > Charts > click C² Charts tab or Volume Distribution

Analysis

Analysis

19-Oct-23 4:50PM Today

1 day ago

2 days ago 3 days ago

4 days ago

HONG LEONG BANK BERHAD (5819)





DUTALAND BERHAD (3948)

C² Chart



ATLAN HOLDINGS BERHAD (7048) C² Chart






150

Number of Lots

250

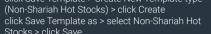
Disclaimer: The information on this page is provided as a service to readers. It does not constitute financial advice and/or any investment recommendations. Past performance is not indicative of future



350



Technical Analysis





What's new on WebPro (Stable Release 12.1.0)

In our effort to keep our platform at the forefront of trading technology, we have added on some new features onto our C2 Chart in WebPro

O ADDITIONAL NEW FEATURES:

- Anchor selector for AVWAP, PVAT, and PAV indicators
- Volume profile indicator by date range
- Moving Average Cross indicator
- Guppy Multiple Moving Average (GMMA) indicator
- GoNoGo Trend Signal indicators
- SignallQ

So what are you waiting for? Head to our platform today and check out our new trading chart features and indicators. We're confident that you'll love the improvements we've made and that they'll help you become a more successful trader.

Click here to start your 9 days FREE trial (Valued at RM10)



UP TRENDING STOCKS

FRIDAY OCTOBER 20 2023

Invest |12

Technical Analysis

Price & Volume Distribution Charts (Over 3 trading days as at Yesterday)

DEFINITION: Stocks with Technical Analysis showing Bullish Momentum and Price Uptrend

CHART GUIDE: Volume Distribution Chart is a statistical interpretation of the current sentiment on each stock in graphical format. The highest bar categorized as >150k is likely to be traded by institutions or super dealers, while the lowest bar categorized as <15k usually represents retail investors. "Buy Up" refers to more buyers snatching up the lots queued at selling price. "Sell Down" refers to sellers selling their shares to the buying queue.



ShareInvestor WebPro > Screener > Market Screener (FA & TA) > select BURSA > add criteria A. Criteria > click Add Criteria

 Fundamental Analysis Conditions tab >select (i) Revenue
 Technical Analysis Conditions tab select (ii) Moving Average Below Close
 Technical Analysis Conditions tab select (iii) Average Volume
 Prices & Other Conditions tab > select (iv) Last Done Price
 Technical Analysis Conditions tab select (v) Moving Average Below Close

Technical Analysis Conditions tab select (v) Moving Average
 Bullish Crossover

- **B. Conditions** 1. Revenue - select (more than) type (1) for the past select (1) financial year(s)
- Moving Average Below Close select (MA) type (20) below close price for type (1) days
 Average Volume - type (5) days average volume type (10000) lots
- 4. Last Done Price select (more than) type (0.3) 5. Moving Average Below Close - select (MA) type (10) below close price for type (1) days

6. Moving Average Bullish Crossover - select (MA) type (5) crossed above select (MA) type (10)

SIMEPLT (5285.MY)

> 150k

50~150k

15~50k

< 15k

Transaction Value

Per

SD

BU

SD

BU

SD

BU

SD

BU

0

50

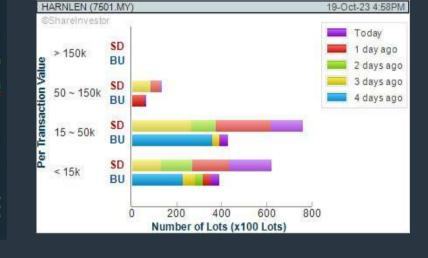
> click Save Template > Create New Template type (Non-Shariah Up-Trending Stocks) > click Create Click Save Template As > select Non-Shariah Up Trending Stocks > click Save

> click Screen Now (may take a few minutes) Sort By: Select (Vol) Select (Desc)

Mouse over stock name > Charts > click C² Charts tab or Volume Distribution

Analysis

HARN LEN CORPORATION BERHAD (7501) C² Chart



SIME DARBY PLANTATION BERHAD (5285)

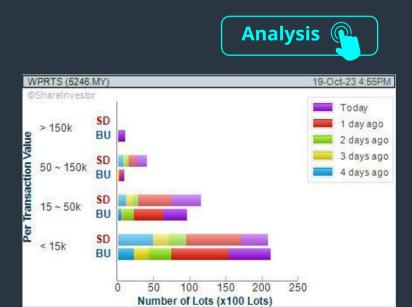
C² Chart



WESTPORTS HOLDINGS BERHAD (5246)

C² Chart





100

Number of Lots (x100 Lots)

150

200

Disclaimer: The information on this page is provided as a service to readers. It does not constitute financial advice and/or any investment recommendations. Past performance is not indicative of future results. We assume no liability for damages resulting from or arising out of the use of such information. It would be best if you did your own research to make your personal investment decisions wisely or consult a licenced investment advisor.



19-Oct-23 4:54PM

📕 1 day ago

2 days ago
 3 days ago

4 days ago

Today

BURSASTATION Professional

FRIDAY OCTOBER 20 2023

Stock Scanning

Technical Analysis

 (TA) Market Scanner
 Fundamental Analysis
 (FA) Market Scanner

Monitoring

→Portfolio →Stock Alerts →Price Spread Calculator

Market Data

Invest |13

➡Equities➡Derivatives

Charts

 →Intraday Charts
 →Interactive Charts
 →Historical Charts
 →Volume Distribution Charts Be The Intelligent Investor

Analyse.

Scan.

Chart.

Fundamentals

→Factsheets
 →Financials
 →Insider Trades



Price Movements

- →Streaming Prices
- →Time & Sales
- →Trade Summary Matrix
- →Quote Movements
- →5 Levels Market Depth
- Historical Price Download

Brought to you as a collaborative effort by ShareInvestor and Bursa Malaysia, **BursaStation Professional** is designed with you, the user, in mind, as a user-friendly yet full of powerful features that will appeal to investors/traders who need instant access to fundamental, technical, and trading data, anytime, anywhere. **BursaStation Professional** is a state-of-the-art Stock Market Tracker with Charting Software that places in your hands the power to make better investment decisions.

CLICK HERE TO START YOUR 14-DAYS FREE TRIAL

VALUE STOCKS

Price & Total Shareholder Return (as at Yesterday)

DEFINITION: Share price of a company trading at a lower price as compared to its fundamentals (FA) such as financial performance and dividend, allowing it to be attractive to value investors.

CHART GUIDE: Total Shareholder Return (TSR) combines share price appreciation and dividend distributions paid to show the total return to the shareholder expressed as a percentage.



ShareInvestor WebPro > Screener > Market Screener (FA & TA) > select BURSA > add criteria A. Criteria

> click Add Criteria · Fundamental Analysis Conditions tab (i) Price Earnings Ratio

• Fundamental Analysis Conditions tab >select (ii) CAGR of Net Earn-• Fundamental Analysis Conditions tab >select (iii) Net Debt To Equity • Fundamental Analysis Conditions tab >select (iv) Return On Equity

B. Conditions

- 1. Price Earnings Ratio select (less than) type (15) times now 2. CAGR of Net Earnings - select (more than) type (10) % for the
- past type (3) financial year(s)
- 3. Net Debt To Equity select (less than) type (1) for the past
- select (1) financial year(s) 4. Return On Equity (ROE) - select (more than) type (10) % for the
- past select (1) financial year(s)

SYNERGY (0279.MY)

> click Save Template > Create New Template type (Value Stock) > click Create > click Save Template as > select Value Companies >

- click Save > click Screen Now (may take a few minutes)
- Sort by: Select (PE Ratio) Select (Ascending)
- > Mouse over stock name > Factsheet > looking for Total Shareholder Return

Analysis

Analysis

SYNERGY HOUSE BERHAD (0279)



Total Shareholder Return Dividend Received Capital Appreciation 5 Days +139) +1.45% Short Term Return 10.02/5 435 +12.50 % 200as +115 18785 +19.21 5 Nedium Term Return 3 Vontes +110

EDELTEQ HOLDINGS BERHAD (0278)

C² Chart



EDELTEO (0278.MY) 4,060 5 Dav 45.19% Short Term Retur 10 Dav -0.040 40.67% -25.56 % 20 Day -0.115 3 Months -0.330 49.62% Medium Term Return

SUNMOW HOLDING BERHAD (03050)

C² Chart





Period		Dividend Received	Capital Appreciation	Total Shareholder Return		
	5Cers	Ξ.	-		1	
Shot Terri Return	11 Days				85	
	21 Days		4180		4.8%	
Wedium Term Return	1 Vicitits		4160		4.8%	
	f lleths		+1470		+74.60 1	
	t Vear	8	+1 150	(m)	+15.79 5	
Annualised Return	Annaalised			-	+15.795	

Disclaimer: The information on this page is provided as a service to readers. It does not constitute financial advice and/or any investment recommendations. Past performance is not indicative of future



Invest |14

Fundamental Analysis

FRIDAY OCTOBER 20 2023 Invest | 15

MAKE BETTER TRADING STRATEGIES with SHAREINVESTOR STATION

8 Markets Data

 Get access to data from Bursa, NYSE, Nasdaq, HKEX, SGX, IDX, SET & ASX

 \odot

 \odot

Intraday Data

- Market Depth
- Trade Summary Matrix & Chart

 \odot

SHALF IDEERS + St.

- Times & Sales
- Intraday Market Ticker

Market Screener

- ▶ 96 criteria ranging from FA,
- TA, Consensus Estimate
- Real-time Data

Technical Analysis

Fundamental Analysis

Financial Analysis Statement

- Profit & Loss
- Balance Sheet
- Cash Flow Statement
- More than 20 Financial Ratios
- Dividend Analysis

Start your 18 days FREE trial now (Valued at RM82)



Dynamic Chart

- Candlestick Pattern Recognition
- ▶ 111 Indicators

 \odot

0

0

- ▶ 39 Drawing Tools
- ▶ Performance Comparison Chart

Power Frame

 Combining few Dynamic Charts together with intraday information in one frame

 \odot

FactSheet

- Key Stock Information
- Ownership
- Consensus Estimates
- Annual Report
- Historical Price
- Insider Trades

<u>GROWTH STOCKS</u>

Price & Total Shareholder Return (as at Yesterday)

DEFINITION: Company revenue is growing and making good quality of earnings with positive Free Cash Flow.

CHART GUIDE: Total Shareholder Return (TSR) combines share price appreciation and distributions paid to show the total return to the shareholder expressed as a percentage.



ShareInvestor WebPro > Screener > Market Screener (FA & TA) > select BURSA > add criteria A.Criteria

- 1. Fundamental Analysis Conditions tab >select (i) Free Cash Flow, (ii) <u>Revenue Growth</u>, (iii) <u>Gross Profit (Earnings)</u> Margin, (iv) Quality of Earnings, (v) Total Shareholder Returns,
- > click Add Criteria 2. Fundamental Analysis Conditions tab >select (vi) Total Shareholder Returns > click Add Criteria

B.Conditions (Criteria Filters)

- 1.Free Cash Flow select (more than) type (1) for the past select (1) financial year(s)
- 2.Revenue Growth select (more than) type (1) for the past select (1) financial year(s) 3.Gross Profit (Earnings) Margin - select (more than) type (30) % for
- the past select (1) financial year(s) 4. Quality of Earnings - select (more than) type (1) for the past select
- (1) financial year(s) 5.Total Shareholder Return – select (more than) type (5) % for the
- past select (3) financial year(s) 6.Total Shareholder Return – select (more than) type (5) % for the

EDARAN (5036.MY)

2 Years

3 Years

5 Years

Arrealised

0.035

0.053

0.053

-0.330

+6.180

-0.020

Period

Short Term Return

Long Term Retu

Annualised Return

past select (5) financial year(s)

> click Save Template > Create New Template type (Growth Companies) > click Create

- > click Save Template as > select Growth Companies > click Save
- > click Screen Now (may take a few minutes) > Sort By: Select (Revenue Growth) Select (Desc) > Mouse over stock name > Factsheet > looking for

Total Shareholder Return



SEAL INCORPORATED BERHAD (4286)



Period		Dividend Received	Capital Appreciation	Total Sharebolider Return		
	5 Days		-0.041		7845	
Short Term Retarn	10 Days	89	-0.035	2.	450 %	
	20 Ozys	85	-0.075		13.76	
Nedium Term Return	Silonths	14	-0.025		5.05 1	
	ő Vorðis	54	+L155		48.21	
	1'Year	82	+0.16		+108.09	
	2 Years	25	+6100	Second Second	+38.24	
Long Term Return	3 Years	22	+L 135		44.31	
	5 Years		+115		+34.20	
Annaalised Return	Arruaïised	89	3# (-633	

EDARAN BERHAD (5036)





IGB BERHAD (5606)





Fundamental Analysis

Disclaimer: The information on this page is provided as a service to readers. It does not constitute financial advice and/or any investment recommendations. Past performance is not indicative of future

Analysis

Analysis

-36125

+68.88%

425 -1225











DIVIDEND STOCKS

Price & Total Shareholder Return (as at Yesterday)

DEFINITION: Company is paying out dividend with low or moderate leverage.

CHART GUIDE: Total Shareholder Return (TSR) combines share price appreciation and distributions paid to show the total return to the shareholder expressed as a percentage.







ShareInvestor WebPro > Screener > Market Screener (FA & TA) > select BURSA > add criteria A. Criteria > click Add Criteria

- Fundamental Analysis Conditions tab >select (i) Dividend Yield Fundamental Analysis Conditions tab >select (ii) Dividend Payout (Historical)
- Fundamental Analysis Conditions tab >select (iii) Total Debt To Equity
- Fundamental Analysis Conditions tab >select (iv) Total Share-
- holder Returns Fundamental Analysis Conditions tab >select (v) Total Share
- holder Returns
- Fundamental Analysis Conditions tab / >select (vi) CAGR of Dividend Per Share
- Fundamental Analysis Conditions tab >select (vii) CAGR of Dividend Per Share

B. Conditions (Criteria Filters)

- 1. Dividend Yield select (more than) type (1) % for the past select (1) 2. Dividend Payout (Historical) - select (between) type (0.5) to type (1)
- times for the past select (1) financial year(s) 3. Total Debt to Equity - select (less than) type (1) for the past select (1) financial year(s)
- 4. Total Shareholder Return - select (more than) type (5) % for the
- past select (3) financial year(s) 5. Total Shareholder Return - - select (more than) type (5) % for the past select (5) financial year(s)
- 6. CAGR of Dividend Per Share - select (less than) type (30) % for the past select (5) financial year(s) 7. CAGR of Dividend Per Share - – select (more than)

Fundamental Analysis

- type (1) % for the past select (5) financial year(s) > click Save Template > Create New Template type
- (Dividend Companies) > click Create > click Save Template as > select Dividend Companies >
- > click Screen Now (may take a few minutes)
- > Sort By: Select (Dividend Yield) Select (Desc) > Mouse over stock name > Factsheet > looking for Total Shareholder Return

GAS MALAYSIA BERHAD (5209)



FORMOSA PROSONIC INDUSTRIES (9172)

C² Chart



KENANGA INVESTMENT BANK BERHAD (6483) C² Chart








Period		Dividend Received	Capital Appreciation	Total Sharebolker Return		
	5 Days	8	-0.005	E	4815	
Short Term Return	10 Days	89	-0.013	1	4.15%	
	20 Orgs	89	-0.05		282%	
Nedium Term Return	Silanths	14	-0.045		4975	
	6 Vorths	84	-0.068		452 %	
	1'fear	81	-0.021	1	2275	
	2 Years	0.105	101		-1461 %	
Long Term Return	3 Years	0.193	-1.15		+45.24 9	
	5 Veare	0237	+0.210		+68.77 *	
Annaalised Return	Annaäsed	89			+11.03	

Analysis

 (\bigcirc) Analysis

Disclaimer: The information on this page is provided as a service to readers. It does not constitute financial advice and/or any investment recommendations. Past performance is not indicative of future





Analysis

BROKERS' CALL

FRIDAY OCTOBER 20 2023 Invest | 19

Week: 13 October 2023 - 19 October 2023

More Brokers' Call

AMINVESTMENT BANK See More	Call	Target Price	Release Date
Ancom Nylex Berhad (4758)	BUY	RM1.44	18 Oct 2023
Malayan Flour Mills Berhad (3662)	HOLD	RM0.70	16 Oct 2023
Perak Transit Berhad (0186)	BUY	RM1.59	13 Oct 2023
Sunway Berhad (5211)	BUY	RM2.42	18 Oct 2023
Tenaga Nasional Bhd (5347)	BUY	RM11.50	17 Oct 2023

CGS CIMB	See More	Call	Target Price	Release Date
Sunway Berhad (5211)		ADD	RM2.57	17 Oct 2023

KENANGA See More	Call	Target Price	Release Date
Ancom Nylex Berhad (4758)	OUTPERFORM	RM1.50	19 Oct 2023
IHH Healthcare Berhad (5225)	OUTPERFORM	RM7.00	18 Oct 2023
Ancom Nylex Berhad (4758)	OUTPERFORM	RM1.50	18 Oct 2023
IGB REIT (5227)	MARKET PERFORM	RM1.66	16 Oct 2023
IJM Corporation Berhad Maintain (3336)	OUTPERFORM	RM2.15	13 Oct 2023
RHB Bank Berhad (1066)	OUTPERFORM	RM7.15	17 Oct 2023

MIDF	See More	Call	Target Price	Release Date
IGB REIT (5227)		BUY	RM1.86	16 Oct 2023
IJM Corporation Berhad Maintain	(3336)	BUY	RM2.110	13 Oct 2023

UOB KAYHIAN See More	Call	Target Price	Release Date
IGB REIT (5227)	HOLD	RM1.80	16 Oct 2023
Infomina Berhad (0265)	BUY	RM1.94	18 Oct 2023
Malayan Flour Mills Berhad (3662)	BUY	RM0.77	17 Oct 2023
Mr D.I.Y. Group (M) Berhad (5296)	BUY	RM2.10	18 Oct 2023

Disclaimer: InveSt does not accept any liability whatsoever for any direct, indirect or consequential losses (including loss of profit) or damages that may arise from the use of information or opinions in this publication. The information and opinions in InveSt are not to be considered as an offer to sell or buy any of the securities discussed. Opinions expressed are subject to change without notice. The Brokers may, from time to time, have interests or positions in the securities mentioned. For the full report on each item listed on this page, please visit https://www.shareinvestor.com/my/brokers_call.

LONG COMPANIES

DEFINITION: Top 9 stocks with Technical Analysis plus Pattern Matching by 60 pre-defined indicators by the system showing a higher probability of bullish sentiment on the share price.

FRIDAY OCTOBER 20 2023





ShareInvestor WebPro > Screener > Predefined TA Screens > select market BURSA > Most Long Signals > click Scan Results or mouse over each company

ARB BERHAD (7181.MY) MĨ

ARBB

Price updated at 19 Oct 2023 16:56

Last: 0.095	Change:	-0.005	5	Volume: 79,501	
Last: 0.095	Change	(%): -5.00		Range: 0.095 - 0.105	
TA Scanner Results based on historical data up to 19 Oct 2023					
Condition	า	Signal		Explanation	
Bollinger Band: Bullish Long Long Term Volatility Breakout and Trending		 Close price above upper bollinger band(33,1). Volume above average volume(50). Average volume(50) is above 300,000. 			
Short Term Volatil	Short Term Volatilityband(33,1).Breakout and Trending2. Volume above average		rice above upper bollinger). above average volume(10). e volume(10) is above 300,000.		
Bollinger Band: High Neutral Above Upper Bollinger Band		 High above upper bollinger band(14,2). Average volume(5) is above 100,000. 			
DM: Bullish Directional Long Movement		Long	-DI(14) cro	ossed below +DI(14)	
Donchian Channe Above Upper Done Channels		Long	High crossed above the upper Dono Channel(14,4)		
MA: Short Term Bullish Long Moving Average Crossover		MA(10) cr last 1 day.	ossed above MA(15) within the		

MESTRON HOLDINGS BERHAD (0207.MY) Mĩ

MESTRON

Price updated at 19 Oct 2023 16:57

Price updated at 19 Oct 2023 16:57						
1	Last: 0.480 Change:		5	Volume:	193,644	
Change ((%): +1.	05	Range: 0.	475 - 0.5	05
TA Scanner Resul	ts based	on historio	cal dat	ta up to 19	Oct 2023	
Condition	l	Signal		Ex	planation	
Bollinger Band: Bearish Long Term Volatility Breakout and Trending		Short	band(2. Vol	 Close price below lower bollinger band(33,1). Volume above average volume(50). Average volume(50) is above 300,000 		e(50).
Bollinger Band: Be Short Term Volatil Breakout and Tren	ity	Short	 Close price below lower bollinger band(33,1). Volume above average volume(10). Average volume(10) is above 300,000. 		e(10).	
Bollinger Band: Lo Lower Bollinger Ba		Neutral			er bollinger baı e(5) is above 1	
CCI: Bullish CCI Oversold L And Reversing		Long	 CCI(26) below -100 and CCI(26) 1 day ago decreasing for the last 3 days. CCI(26) above CCI(26) 1 day ago 		ys.	
DM: Bearish Direct Movement	DM: Bearish Directional Movement		-DI(14) crossed above +DI(14)			
Parabolic SAR: Bullish Parabolic SAR Reversal		Neutral	 Parabolic SAR 1 day ago below close price 1 day ago for the last 5 days. Parabolic SAR above close price 		/S.	
RSI: Short Term RSI 50 Sh Bearish Crossover		Short	last 1 for the 2. Vol	day and RSI e last 5 days ume above a	d below 50 witl I(20) 1 day ago s. average volum e(5) is above 1	above 50 e(125).
Volume: 10 Days large Long value Buy Up trade		Down 2. 50ł Sell D	by 20% for K-100K value own by 20%	Up greater that 10 days. Buy Up greate for 10 days. e(10) is above	er than	
Volume: 5 Days lan Buy Up trade	rge value	Long	 1. 150K value Buy Up greater than S Down by 20% for 5 days. 2. 50K-100K value Buy Up greater th Sell Down by 20% for 5 days. 3. Average volume(10) is above 100 		er than	
Williams %R: Bullis Williams %R	sh	Long			5) between -80 e(5) is above 1	



NCT ALLIANCE BERHAD (0056.MY)

NCT

M

0 225	Change: -			Volume: 8,030
Last: 0.335	Change (%): -			Range: 0.330 - 0.335
TA Scanner Resul	ts based	on histori	cal data	up to 19 Oct 2023
Condition	1	Signal		Explanation
Bollinger Band: Bu Long Term Volatili Breakout and Tren	ty	Long	 Close price above upper bollinger band(33,1). Volume above average volume(50) Average volume(50) is above 300, 	
Bollinger Band: Bu Lower Bollinger Ba Support		Long	 Low 1 day ago below lower bollinge band(20,2). Close above close 1 day ago. Average volume(5) is above 100,000 	
Bollinger Band: Bu Short Term Volatil Breakout and Tren	ity	Long		
MA: Short Term Bu Moving Average C		Long		
RSI: Short Term RS Bullish Crossover	SI 50	Long	last 1 c for the 2. Volu	20) crossed above 50 within the lay and RSI(20) 1 day ago below 50 last 5 days. me above average volume(125). age volume(5) is above 100,000.

GFM SERVICES BERHAD (0039.MY)

GFM

Price updated at 19 Oct 2023 16:59

0.015	Change:	-		Volume: 49,532
Last: 0.215	Change	(%): -		Range: 0.205 - 0.220
TA Scanner Resu	lts based	on historia	cal data	a up to 19 Oct 2023
Condition	า	Signal		Explanation
Bollinger Band: Bullish Lon Long Term Volatility Breakout and Trending		Long	 Close price above upper bollinger band(33,1). Volume above average volume(50). Average volume(50) is above 300,000. 	
Bollinger Band: BullishLongShort Term VolatilityBreakout and Trending		Long	 Close price above upper bollinger band(33,1). Volume above average volume(10). Average volume(10) is above 300,000. 	
Bollinger Band: Hi Above Upper Bolli Band		Neutral		h above upper bollinger band(14,2). erage volume(5) is above 100,000.
Donchian Channels: High L Above Upper Donchian Channels		Long	High crossed above the upper Donchian Channel(14,4)	
MACD: Bullish MA Crossover	ACD	Long	the MA	CD(12,26) diff line crossed above ACD(12,26) signal line. CD Histogram(12,26) is above 0.
Parabolic SAR: Be Parabolic SAR Rev		Neutral	price 1	abolic SAR 1 day ago above close 1 day ago for the last 5 days. abolic SAR below close price
Volume: Volume S	Spike	Long	averag 2. Volu	ume is more than 500% above ge volume(10). ume above 200000. se price above 0.10
Williams %R: Bear Williams %R	rish	Short		liams %R(26) between 0 and -20. rage volume(5) is above 100,000.

Disclaimer:

The information on this page is provided as a service to readers. It does not constitute financial advice and/or any investment recommendations. Past performance is not indicative of future results. We assume no liability for damages resulting from or arising out of the use of such information. It would be best if you did your own research to make your personal investment decisions wisely or consult a licenced investment advisor.



CENTRAL GLOBAL BERHAD (8052.MY)

CGB

Price updated at 19 Oct 2023 16:57

Last: 2.990	Change: +0.060	Volume: 46,027
Last: 2.990	Change (%): +2.05	Range: 2.830 - 3.040

TA Scanner Results based on historical data up to 19 Oct 2023

Condition Signal Explanation				
		-		
Bollinger Band: High Above Upper Bollinger Band	Neutral	 High above upper bollinger band(14,2). Average volume(5) is above 100,000. 		
Price: Consecutive Days Gains	Long 1. Close price has been increasing of the last 5 days. 2. Average volume(5) above 100,00			
Price: New 52 Week High	Long	 Stock reach a new 52 week high. Average volume(30) is above 50000. 		
RSI: RSI Overbought	Short	 RSI(20) is above 80. RSI(20) is increasing for the last 3 days. Stock has more than 75 days of historical data. 		
Volume: 10 Days large value Buy Up trade	Long	 1. 150K value Buy Up greater than Sell Down by 20% for 10 days. 2. 50K-100K value Buy Up greater than Sell Down by 20% for 10 days. 3. Average volume(10) is above 1000000 		
Volume: 5 Days large value Buy Up trade	Long	 1. 150K value Buy Up greater than Sell Down by 20% for 5 days. 2. 50K-100K value Buy Up greater than Sell Down by 20% for 5 days. 3. Average volume(10) is above 1000000 		
Williams %R: Bearish Williams %R	Short	1. Williams %R(26) between 0 and -20. 2. Average volume(5) is above 100,000.		

SEE HUP CONSOLIDATED BHD (7053.MY)

SEEHUP

Price updated at 19 Oct 2023 16:10

0.000	Change: -			Volume: -				
Last: 0.980	Change (%)): -		Range: 0.980 - 0.980				
TA Scanner Resul	ts based on	historical	data	up to 19 Oct 2023				
Conditio	on	Signal		Explanation				
Candlestick: Bullis	h Kicking	Long	Bull	ish: Kicking				

		2
DM: Bullish Directional Movement	Long	-DI(14) crossed below +DI(14)
Donchian Channels: High Above Upper Donchian Channels	Long	High crossed above the upper Donchian Channel(14,4)
MA: Bullish Price Crossover	Long	 Close price crossed above MA(40) within the last 1 day. Previous day close price is below the MA(10) for the last 5 days
MACD: Bullish MACD Crossover	Long	 MACD(12,26) diff line crossed above the MACD(12,26) signal line. MACD Histogram(12,26) is above 0.
Parabolic SAR: Bearish Parabolic SAR Reversal	Neutral	 Parabolic SAR 1 day ago above close price 1 day ago for the last 5 days. Parabolic SAR below close price

EDEN INC. BERHAD (7471.MY)

EDEN

Price updated at 19 Oct 2023 16:50

1	Change:	-0.005	5	Volume: 4,165								
Last: 0.180	Change	(%): -2.	70	Range: 0.175 - 0.185								
TA Scanner Resu	TA Scanner Results based on historical data up to 19 Oct 2023											
Condition			Explanation									
oonantioi		Signal		Explanation								

UMW HOLDINGS BERHAD (4588.MY)

UMW

Price updated at 19 Oct 2023 16:59

4 010	Change:	-		Volume: 13,141					
Last: 4.810	Change	(%): -		Range: 4.790 - 4.810					
TA Scanner Results based on historical data up to 19 Oct 2023									
Condition	า	Signal		Explanation					
Long Term Volatili	st: 4.810 Change Chan	Long	 Close price above upper bollinger band(33,1). Volume above average volume(50). Average volume(50) is above 300,000. 						
Short Term Volatil	ity	Long 1. Close price above upper bollinger band(33,1). 2. Volume above average volume(10) 3. Average volume(10) is above 300,0							
		Long	MA(10) crossed above MA(15) within the last 1 day.						
Volume: 10 Days I value Buy Up trade		Long	 1. 150K value Buy Up greater than Second by 20% for 10 days. 2. 50K-100K value Buy Up greater th Sell Down by 20% for 10 days. 3. Average volume(10) is above 100 						



AURO

Price updated at 19 Oct 2023 16:59

Last: 0.165	Change: -0.005	Volume: 99,756
Last: U. 103	Change (%): -2.94	Range: 0.165 - 0.175

TA Scanner Results based on historical data up to 19 Oct 2023

TA Scanner Results based	on historia						
Condition	Signal	Explanation					
Bollinger Band: Bullish Long Term Volatility Breakout and Trending	Long	 Close price above upper bollinger band(33,1). Volume above average volume(50). Average volume(50) is above 300,000. 					
Bollinger Band: Bullish Short Term Volatility Breakout and Trending	Long	 Close price above upper bollinger band(33,1). Volume above average volume(10). Average volume(10) is above 300,000. 					
Bollinger Band: High Above Upper Bollinger Band	Neutral	 High above upper bollinger band(14,2). Average volume(5) is above 100,000. 					
CCI: Bearish CCI Overbought And Reversing	Short	 CCI(26) above 100 and CCI(26) 1 day ago increasing for the last 3 days. CCI(26) below CCI(26) 1 day ago 					
DM: Bullish Directional Movement	Long	-DI(14) crossed below +DI(14)					
Donchian Channels: High Above Upper Donchian Channels	Long	High crossed above the upper Donchian Channel(14,4)					

Disclaimer: The information on this page is provided as a service to readers. It does not constitute financial advice and/or any investment recommendations. Past performance is not indicative of future results. We assume no liability for damages resulting from or arising out of the use of such information. It would be best if you did your own research to make your personal investment decisions wisely or consult a licenced investment advisor.

Condition	Signal	Explanation
Bollinger Band: Bullish Short Term Volatility Breakout and Trending	Long	 Close price above upper bollinger band(33,1). Volume above average volume(10). Average volume(10) is above 300,000.
Bollinger Band: Low Below Lower Bollinger Band	Neutral	 Low below lower bollinger band(14,2). Average volume(5) is above 100,000.
DM: Bullish Directional Movement	Long	-DI(14) crossed below +DI(14)
Volume: Volume Spike	Long	 Volume is more than 500% above average volume(10). Volume above 200000. Close price above 0.10

MALAYSIA SECURES **OVER RN230 BILLION IN FDI** COMMITMENTS **AS OF SEPT 2023** - ZAFRUL

Coording to the Minister of Investment, Trade, and Industry (MITI) Tengku Datuk Seri Zafrul Abdul Aziz, Malaysia has secured a total of RM230.07 billion in foreign direct investment commitments through a series of Trade and Investment Missions held from January to September 2023. This includes RM23.07 billion in investment commitments from Japan, RM170 billion from China, RM24 billion from the Republic of Korea and RM13 billion from Singapore.

In a written parliamentary reply to Datuk Zulkafperi Bin Hanapi (PN-Tanjung Karang), he noted that out of the total investment commitments of RM230.07 billion, 51.38% or RM118.21 billion is expected to be finalized this year. He added that from January to June 2023, Malaysia managed to secure approved investments totalling RM132.6 billion in the service, manufacturing and primary

MARKET SENTIMENTS

FRIDAY OCTOBER 20 2023 Invest | 23

sectors, involving 2,651 projects. This is expected to create 51,853 job opportunities in the country.

Domestic direct investment (DDI) accounted for 52.2% or RM69.3 billion of the total approved investment driven by investments in the service sector, particularly in real estate and the primary sector. Total FDI contributed 47.8% or RM63.3 billion to approved investments.

Compared with 2022, Malaysia recorded approved investments worth RM267.8 billion in the manufacturing, service and primary sectors, with FDI accounting for 61% or RM163.3 billion of the total investments while DDI represented 39% or RM104.4 billion of the total approved investments.

China is the largest investor with the approval of 91 projects worth RM55.4 billion, followed by the United States (RM29.2 billion), the Netherlands (RM20.4 billion), Singapore (RM13.5 billion) and Japan (RM11.4 billion).

CAPITAL MARKETS MALAYSIA LAUNCHES SIMPLIFIED ESG DISCLOSURE GUIDE FOR SMES

Capital Markets Malaysia (CMM), an affiliate of the Securities Commission Malaysia, has launched the Simplified ESG Disclosure Guide (SEDG) targeted at SMEs within global supply chains. The guide simplifies ESG-related frameworks and provides guidelines on ESG disclosures to SMEs. It is aligned to global, local and government frameworks and reporting standards, including the Global Reporting Initiative, the International Sustainability Standards Board, the Bursa Malaysia Sustainability Reporting Guide and Malaysian Code on Corporate Governance. Consultations were conducted with stakeholders such as large multinational companies, public-listed companies, SMEs and regulators when formulating the guide.

SC executive chairman and CMM chairman Datuk Seri Dr Awang Adek Hussin said that as we collectively transform and elevate Malaysia's economic system through the adoption of international standards and best practices, it is important to ensure that no SME is left behind. To

MARKET SENTIMENTS

FRIDAY OCTOBER 20 2023 Invest |24

support inclusive and extensive adoption, CMM will launch the Bahasa Malaysia and Simplified Mandarin versions of the SEDG by end 2023.

The SEDG comprises 35 priority disclosures that will enable SMEs to respond to disclosure requests from stakeholders. It is categorised into basic, intermediate and advanced levels to cater to different SMEs.

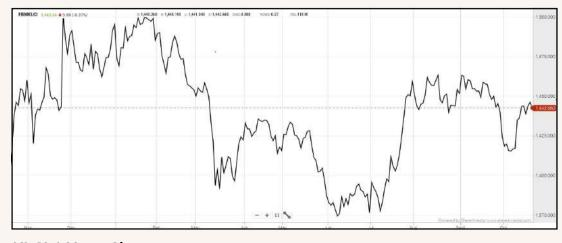
According to CMM general manager Navina Balasingam, the journey of adopting sustainable practices can be daunting for SMEs. As such, CMM's goal is to empower them with a framework that provides straightforward guidance that is structured and practical for SMEs to navigate the process of tracking and reporting their ESG data. CMM has also launched a SEDG Adopter Programme to support SMEs with inperson training, tutorials and workshops nationwide. The reception to the programme has been overwhelming.

Early adopters of the SEDG include banks, multinational companies, and industry associations such as Dewan Perniagaan Melayu Malaysia, the Associated Chinese Chambers of Commerce and Industry of Malaysia, the Malaysian Associated Indian Chambers of Commerce and Industry, and Small and Medium Enterprises Association. CMM plans to launch specialised sectoral disclosure guidance in early 2024. For more information on the SEDG and to download the Guide, click this link.

EYE ON THE MARKETS

On Thursday (19Oct), the Ringgit closed at 4.7660 against the USD and 3.4677 to the Sing Dollar. On Monday (16Oct), the FBM KLCI opened at 1445.36. As at Thursday (19Oct) 5:00pm, the FBM KLCI closed down 2.70 points at 1442.66. Over in US, the overnight Dow Jones Industrial Average closed down 250.91

points (-0.75%) to 33,414.17 whilst the NASDAQ shed 128.13 points (-0.96%) to 13,186.17.



KLCI 1 Year Chart

REGIONAL MARKETS



ks

.240 .000 .360 .610 .260

Over 5 trading days



1. Price > Stock Prices
 2. Select Market: NASDAQ / NYSE / IDX / SET / HKEX / SGX (One bourse at a time)
 3. select Stocks Tab

ShareInvestor WebPro (www.shareinvestor.com/my)

select Ranking Top Gainers or Top Losers (Over 5 Trading Days)
 Mouse over Column Layout > select Edit Customs > select Name > select Last Done Price > select 5 Days Change > select 52 Weeks High > select 52 Weeks Low > Mouse Over Column Layout > select Custom

NASDAQ (USD)												
	Top Gainers					Top Losers						
Name	Last Done	ast Done Change Over 5 Days High Low		52 Weeks Low	Name	Last Done	Change Over 5 Days	52 Weeks High	52 Weeks Low			
NETFLIX INC	401.770	+40.570	485.000	237.730	BOOKING HOLDINGS INC	2,785.200	-164.880	3,251.709	1,750.870			
WINMARK CORPORATION	419.330	+25.660	418.580	227.050	MONOLITHIC POWER SYSTEM INC	433.750	-59.290	595.980	307.870			
LULULEMON ATHLETICA INC	396.190	+22.250	419.860	286.575	LAM RESEARCH CORP	601.950	-53.010	726.525	315.700			
MICROSTRATEGY	342.350	+18.750	475.092	132.560	MERCADOLIBRE INC	1,179.960	-50.000	1,451.560	792.457			
SHOCKWAVE MEDICAL INC	203.360	+18.530	320.540	172.500	NVIDIA CORP	421.010	-48.440	502.660	116.180			

	NYSE (USD)											
	Top Gaine	ers			Top Losers							
Name	Last Done	Change Over 5 Days	52 Weeks High	52 Weeks Low	Name	Last Done	Change Over 5 Days	52 Weeks High	52 Week Low			
TEXAS PACIFIC LAND CORPORATION	1,965.020	+102.050	2,739.000	1,266.210	BERKSHIRE HATHAWAY INC	515,549.990	-7,150.010	566,569.970	410,112.2			
CHIPOTLE MEXICAN GRILL	1,847.630	+66.150	2,175.010	1,344.050	NVR INC	5,563.550	-332.670	6,525.000	3,935.0			
FAIR ISAAC CORP	919.260	+26.920	922.230	400.225	AUTOZONE INC	2,494.660	-58.040	2,750.000	2,249.3			
HUMANA INC	522.720	+22.910	571.300	423.290	WATSCO INC	353.970	-43.040	406.080	228.6			
BOSTON BEER CO INC	371.460	+22.220	422.750	296.270	BIO RAD LABORATORIES INC	317.260	-37.800	467.950	317.2			

	IDX (Rupiah)											
	Top Gaii	ners			Top Lose	rs						
Name	Last Done	Change Over 5 Days	52 Weeks High	52 Weeks Low	Name	Last Done	Change Over 5 Days	52 Weeks High	52 Weeks Low			
BARITO RENEWABLES ENERGY TBK	4,050.000	+2,160.000	4,270.000	975.000	METROPOLITAN KENTJ	29,200.000	-2,125.000	46,200.000	16,950.000			
BAYAN RESOURCES TBK	19,925.000	+1,375.000	24,800.000	7,015.000	INDOSAT(PT INDOSAT TBK)	9,900.000	-800.000	10,850.000	5,275.000			
INDO TAMBANGRAYA MEGAH TBK	27,950.000	+1,100.000	45,650.000	22,125.000	MAHA PROPERTI INDONESIA TBK	2,190.000	-620.000	4,750.000	595.000			
INDOINTERNET TBK	19,725.000	+875.000	21,250.000	16,500.000	INDOFOOD CBP SUKSES MAKMUR	10.425.000	-550.000	11.925.000	9.100.000			
RODA VIVATEX	(IVATEX 14,675.000 +525.000 17,000.000 8,700.000		ТВК РТ									
					AKASHA WIRA INTERNATIONAL TBK	10,425.000	-525.000	14,125.000	6,375.000			

	SET (Thai Baht)												
	Top Gainers					Top Losers							
Name	Last Done	Change Over 5 Days	52 Weeks High	52 Weeks Low	Name	Last Done	Last Done Uver 5		52 Weeks Low				
СНОТІ	128.000	+7.500	179.000	112.000	OHTL	468.000	-14.000	610.000	420.000				
кwс	264.000	+4.000	299.000	224.000	SCC	290.000	-10.000	360.000	290.000				
SPI	67.750	+2.750	80.000	55.250	MASTER	46.250	-8.750	91.500	44.000				
ВВІК	107.500	+2.500	143.500	89.000	HANA	58.000	-6.750	66.250	32.750				
PTTEP	171.500	+2.500	195.000	134.500	CBG	66.500	-6.000	106.000	61.250				

	HKEX (HKD)											
	Top Gainers					Top Losers						
Name	Last Done	Change Over 5 Days	52 Weeks High	52 Weeks Low		Name	Last Done	Change Over 5 Days	52 Weeks High	52 Weeks Low		
SHIYUE DAOTIAN GROUP CO. LTD.	24.700	+5.860	25.950	16.600		YUM CHINA HOLDINGS INC	409.200	-25.800	514.500	300.000		
SUNNY OPTICAL TECHNOLOGY GROUP	65.300	+4.300	119.700	50.300		TENCENT HOLDINGS LIMITED	291.200	-25.400	416.600	188.213		
SHENZHOU INTERNATIONAL GROUP	79.600	+2.500	109.700	53.100		BAIDU INC	107.700	-23.800	166.300	73.700		
HLDGS						BAIDU INC	100.800	-21.900	143.000	100.600		
CANGGANG RAILWAY LTD	12.400	+1.860	12.400	1.500		TENCENT HOLDINGS LIMITED	274.000	-21.800	342.000	273.600		
YSB INC	NC 54.350 +1.250 64.500 19.000											

SGX (SGD)												
	Top Gainers				Top Losers							
Name	Last Done	Change Over 5 Days	52 Weeks High	52 Weeks Low		Name	Last Done Change Over 5 Days		52 Weeks High	52 Weeks Low		
UOI	6.200	+0.060	6.658	6.060		JMH USD	40.900	-3.260	54.890	40.590		
CHEMICAL IND	0.640	+0.050	0.775	0.565		JARDINE C&C	28.790	-2.190	35.580	27.250		
ASCENT BRIDGE^	0.430	+0.030	0.800	0.210		NIO INC. USD OV	7.820	-1.160	15.780	7.420		
BAKER TECHNOLOGY	0.550	+0.030	0.685	0.460		DBS	33.170	-0.830	35.855	30.300		
PASTURE HOLDINGS	0.200	+0.030	0.250	0.170		UOB	27.880	-0.810	31.400	25.910		

Disclaimer: The information on this page is provided as a service to readers. It does not constitute financial advice and/or any investment recommendations. Past performance is not indicative of future results. We assume no liability for damages resulting from or arising out of the use of such information. It would be best if you did your own research to make your personal investment decisions wisely or consult a licenced investment advisor.

ESG INVESTING REGAINS FOCUS



Devanesan Evanson

Chief Executive Officer, Minority Shareholders Watch Group A some global headwinds subside, the environment, social and governance (ESG) space could regain interest among fund managers as a focal investment point. Domestically, the renewable energy (RE) space is seeing unprecedented rapid development and news flow with clarity emerging on how industry players plan to achieve their net-zero carbon goals while also actively working to attract more foreign direct investments (FDIs) to develop the RE industry. The post-pandemic recovery has put ESG in the spotlight with ESG frameworks gradually acquiring centre stage as PLCs acknowledge that ESG compliance does boost long term organisational growth.

WE HAVE SEEN SOME POSITIVE DEVELOPMENTS IN THE DOMESTIC ESG SPACE OF LATE:

PETRONAS tackling transition risks:

In June 2022, national oil corporation PETRONAS established Gentari Sdn Bhd to diversify its income stream to clean energy. By the end of 2022, Gentari achieved 1.6GW of global RE capacity in operations and under development (vs 8.7GW of RE installed capacity in Malaysia for perspective).

Sarawak leading the way in SAF:

Back in May 2023, the Sarawak government unveiled the world's first sustainable aviation fuel (SAF) derived from algae. Tan Sri Abang Johari Tun Openg, Sarawak Premier said there is a large potential and addressable market for SAF given its current supply scarcity, a rebound of long-haul air travel demand and increasing regulatory push towards decarbonising the aviation sector.

Growing RE capacity and EV adoption:

For solar, the government has unveiled the Corporate Green Power Programme (CGPP) with an 800MW quota size, which boasts an estimated solar EPCC (engineering, procurement, construction, and commissioning) opportunities in the range of RM2 billion - RM3 billion if the CGPP is fully allocated. Separately, the Government recently lifted the RE export ban which had been in place since October 2021. Singapore is anticipated to be the main RE export target market given its proximity, scarcity of land and projected increase in energy demand. For electric vehicles (EVs), favourable national policies are expected to push for broader adoption of EVs among Malaysians, coupled with the introduction of EV makes like Tesla to the local market.

WAY FORWARD FOR ESG

It is believed that ESG is here to stay. Of all, fiduciary duty has been a primary driver for institutional investors to incorporate ESG factors into investment decisions. In a 2021 survey of 805 global institutional investors by RBC Global Asset Management, most respondents (57%) selected fiduciary duty as their top reason for considering ESG factors, followed closely by risk-adjusted returns (52%). In essence, corporate directors and officers have a duty to act in the best interests of the corporation and institutional investors such as pension trustees have an obligation duty to act in the best interests of those whose money they are entrusted with.

On top of that, funds are ramping up their in-house ESG expertise given increasing stakeholder pressure from asset owners as well as the need for technical expertise to analyse the increasingly complex and rapidly evolving ESG standards. In addition, we have seen an increasing level of money being invested in ESG space. Evidently, when the United Nations-backed Principles for Responsible Investment (PRI) was launched in 2006, it had 63 signatories responsible for US\$6.5 trillion in assets under management. But by end-2021, the PRI had racked up an astounding 3,826 signatories managing some US\$121 trillion in assets and the growth continues – a testament that the financial sector is committed to ESG.

In another demonstration of the financial force behind ESG, Mark Carney and partners launched the Glasgow Financial Alliance for Net Zero (GFANZ) in 2021 as a "forum for leading financial institutions to accelerate the transition to a net-zero global economy." The GFANZ includes separate net-zero pledges for asset managers, asset owners, banks, insurers and service providers that have drawn support from more than 450 financial sector organisations representing US\$130 trillion in assets. On the other hand, corporations with strong ESG performance tend to incur a lower cost of capital. In other words, they have access to cheaper debt and equity financing because lenders and investors view strong ESG performance as an indicator of lower risk. A 2021 study published in the journal Critical Perspectives on Accounting examined the cost of debt in 6,018 cases across 15 European countries over an 11-year period. It was found that firms with stronger ESG disclosures and more robust ESG performance had a lower cost of debt, thus concluding that "as ESG performance increases, the amount of interest that lending institutions are willing to receive for a pound of debt for such firms decreases".

Meanwhile, consumers demand products to be manufactured sustainably, expecting companies to step up and address sustainability challenges. For instance, a 2021 study by Ernst & Young found that a strong majority of 69% of Canadian consumers expect companies to solve sustainability issues.

Deloitte also found similar results in the US market with 65% of consumers expecting CEOs to do more to progress on societal issues such as reducing carbon emissions, tackling air pollution, and making business supply chains more sustainable. These data make clear that consumers are increasingly driving corporate ESG performance while their rising expectations of corporations suggest that ESG and climate action are now a component of companies' social licence to operate.

By MSWG Team

This article appeared in the The Observer, a weekly newsletter published by The Minority Shareholders Watch Group (MSWG) and reproduced here with their permission. Do follow MSWG's Twitter account at @MSWGMalaysia and share your thought on their tweets from time to time.



DEFINITION: Insider Activity shows the trades made by substantial shareholders or directors of the company. Purchases by the directors and company share buyback may indicate the share price is undervalued and brings confidence to the price trend of the share price.



ShareInvestor WebPro > Fundamental > Insider Trades > click Search tab > Select Bursa > click Stock name > scroll up and leave at <Select Counter> Type Date Range for Announcement Date > click Search

Invest |30

EN CON

PURNELL

PartnerPart	Notice Period is 8th Oct – 14th Oct 2023						Notice Period is 8th Oct – 14th Oct 2023						
	Effective Change Date		Buyer/ Seller Name [Classification]	(Sold) ['000]	After Tra	de ['000]	Effective Change Date		Buyer/ Seller Name [Classification]	(Sold) ['000]	After Tra	de ['000]	
	10 OCT 2022 - 10 OCT 2022	24	MP TEO KWEE HOOK [SSH]					000					
							06 OCT 2023 - 06 OCT 2023		•••••				
							06 OCT 2023 - 06 OCT 2023	CHGP	DATUK SERI CHIAU BENG TEIK [DIR/CEO]	688	326,633	59.352	
< <tbod> Sym<bod> Sym Constraint Sym Constraint<td>05 OCT 2023 - 06 OCT 2023</td><td>AHEALTH</td><td>DR KEE KIRK CHIN [DIR/CEO]</td><td>16</td><td>304,974</td><td>42.46</td><td>06 OCT 2023 - 06 OCT 2023</td><td>CHGP</td><td>DATUK SERI CHIAU BENG TEIK [SSH]</td><td>688</td><td>326,633</td><td>59.352</td></bod></tbod>	05 OCT 2023 - 06 OCT 2023	AHEALTH	DR KEE KIRK CHIN [DIR/CEO]	16	304,974	42.46	06 OCT 2023 - 06 OCT 2023	CHGP	DATUK SERI CHIAU BENG TEIK [SSH]	688	326,633	59.352	
	05 OCT 2023 - 06 OCT 2023	AHEALTH	DR KEE KIRK CHIN [SSH]	16	304,974	42.46	06 OCT 2023 - 06 OCT 2023	CHGP	DIVINE INVENTIONS SDN BHD [SSH]	688	326,633	59.352	
	05 OCT 2023 - 06 OCT 2023	AHEALTH	DR KEE LOO [SSH]	16	296,669	41.304	06 OCT 2023 - 06 OCT 2023	CHGP	MR CHIAU HAW CHOON [DIR/CEO]	688	326,633	59.352	
	05 OCT 2023 - 06 OCT 2023	AHEALTH	MADAM YANG LIEW FANG [SSH]	16	296,669	41.304	06 OCT 2023 - 06 OCT 2023	CHGP	MR CHIAU HAW CHOON [SSH]	688	326,633	59.352	
<table-row></table-row> <table-row></table-row> <table-row></table-row>	05 OCT 2023 - 06 OCT 2023	AHEALTH	MR KEE KIRK CHUEN [DIR/CEO]	16	298,075	41.5	06 OCT 2023 - 06 OCT 2023	CHGP	PP CHIN HIN REALTY SDN BHD [SSH]	688	326,633	59.352	
	05 OCT 2023 - 06 OCT 2023	AHEALTH	MR KEE KIRK CHUEN [SSH]	16	298075	41.5	10 OCT 2023 - 10 OCT 2023	CHINHIN	DATUK SERI CHIAU BENG TEIK JP [DIR/CEO]	-700	1,061,334	59.982	
	05 OCT 2023 - 06 OCT 2023	AHEALTH	MR KEE TAH PENG @ HEE TECK PENG [SSH]	16	296669	41.304		CHINHIN				59,982	
		AHFALTH				41,304							
<table-row></table-row> <table-row></table-row> <table-row></table-row> <table-row></table-row> <table-row></table-row>							12 0CT 2023 - 12 0CT 2023	CIMB		-2,000	/0/,015	6.63	
Barbon							10 OCT 2023 - 10 OCT 2023	СІМВ	EMPLOYEES PROVIDENT FUND BOARD [SSH]	-7.973	1.645.646	15.43	
Math Math <t< td=""><td>06 OCT 2023 - 06 OCT 2023</td><td></td><td>· · · · · · · · · · · · · · · · · · ·</td><td></td><td></td><td></td><td></td><td></td><td></td><td></td><td></td><td></td></t<>	06 OCT 2023 - 06 OCT 2023		· · · · · · · · · · · · · · · · · · ·										
NormalNormal NormalNormal Nor	05 OCT 2023 - 05 OCT 2023	AIRPORT	EMPLOYEES PROVIDENT FUND BOARD [SSH]	-10,451	125,479	7.52		0		2,000	705,010	0.00	
And Control 	04 OCT 2023 - 04 OCT 2023	AIRPORT	EMPLOYEES PROVIDENT FUND BOARD [SSH]	1,954	135,930	8.147	09 OCT 2023 - 09 OCT 2023	СІМВ	EMPLOYEES PROVIDENT FUND BOARD [SSH]	1,651	1,653,619	15.5	
Normal 	06 OCT 2023 - 06 OCT 2023	ALLIANZ	EMPLOYEES PROVIDENT FUND BOARD [SSH]	-5	12,508	7.028	09 OCT 2023 - 09 OCT 2023	СІМВ	KUMPULAN WANG PERSARAAN (DIPERBADANKAN)	-1,000	711,015	6.67	
Math matrix Math	05 OCT 2023 - 05 OCT 2023	ALLIANZ	EMPLOYEES PROVIDENT FUND BOARD [SSH]	-6	12,513	7.031							
Image in the sector of the sector	04 OCT 2023 - 04 OCT 2023	ALLIANZ	EMPLOYEES PROVIDENT FUND BOARD [SSH]	-7	12,519	7.034	06 OCT 2023 - 06 OCT 2023	CIMB	EMPLOYEES PROVIDENT FUND BOARD [SSH]	-850	1,651,968	15.49	
Norman	10 OCT 2023 - 10 OCT 2023	AMBANK	EMPLOYEES PROVIDENT FUND BOARD [SSH]	2,971	338,328	10.221	05 OCT 2023 - 05 OCT 2023	CIMB	EMPLOYEES PROVIDENT FUND BOARD [SSH]	-10,100	1,652,818	15.5	
Image Image <t< td=""><td>10 OCT 2023 - 10 OCT 2023</td><td>APOLLO</td><td>AMANAHRAYA TRUSTEES BERHAD-AMANAH SAHAM</td><td>-200</td><td>4.091</td><td>5.113</td><td>06 OCT 2023 - 06 OCT 2023</td><td>CIMB</td><td></td><td>340</td><td>712,015</td><td>6.68</td></t<>	10 OCT 2023 - 10 OCT 2023	APOLLO	AMANAHRAYA TRUSTEES BERHAD-AMANAH SAHAM	-200	4.091	5.113	06 OCT 2023 - 06 OCT 2023	CIMB		340	712,015	6.68	
Normal					.,	0.1.10			[SSH]			L	
Photom	09 OCT 2023 - 09 OCT 2023	APOLLO		-136	4,291	5.363	04 OCT 2023 - 04 OCT 2023	CIMB	EMPLOYEES PROVIDENT FUND BOARD [SSH]	-10,789	1,662,918	15.59	
number							12 OCT 2023 - 12 OCT 2023	CLMT		54	255,436	9.345	
Participant Participant <	06 OCT 2023 - 06 OCT 2023	APOLLO		-249	4,427	5.533							
Image Image <t< td=""><td>05 OCT 2022 - 05 OCT 2022</td><td>APOLLO</td><td></td><td>-66</td><td>4 675</td><td>5.944</td><td></td><td></td><td></td><td></td><td></td><td></td></t<>	05 OCT 2022 - 05 OCT 2022	APOLLO		-66	4 675	5.944							
правля правля правля правля </td <td>05 001 2023 - 05 001 2023</td> <td>APOLLO</td> <td></td> <td>-00</td> <td>4,075</td> <td>5.644</td> <td>11 OCT 2023 - 11 OCT 2023</td> <td>CLMT</td> <td></td> <td>112</td> <td>255,382</td> <td>9.343</td>	05 001 2023 - 05 001 2023	APOLLO		-00	4,075	5.644	11 OCT 2023 - 11 OCT 2023	CLMT		112	255,382	9.343	
Number	10 OCT 2023 - 10 OCT 2023	AXIATA		5,000	1,105,404	12.043	10 OCT 2023 - 10 OCT 2023	CLMT	KUMPULAN WANG PERSARAAN (DIPERBADANKAN)	278	255,270	9.339	
Index Index </td <td>10 OCT 2023 - 10 OCT 2023</td> <td>AXREIT</td> <td>EMPLOYEES PROVIDENT FUND BOARD [SSH]</td> <td>-273</td> <td>282,221</td> <td>16.21</td> <td>06 OCT 2023 - 06 OCT 2023</td> <td>CLMT</td> <td></td> <td>2 384</td> <td>394 881</td> <td>14 446</td>	10 OCT 2023 - 10 OCT 2023	AXREIT	EMPLOYEES PROVIDENT FUND BOARD [SSH]	-273	282,221	16.21	06 OCT 2023 - 06 OCT 2023	CLMT		2 384	394 881	14 446	
Interpart <td>11 OCT 2023 - 13 OCT 2023</td> <td>BAHVEST</td> <td>INNOSABAH CAPITAL HOLDINGS SDN BHD [SSH]</td> <td>6,250</td> <td>157,743</td> <td>12.72</td> <td></td> <td></td> <td></td> <td></td> <td></td> <td></td>	11 OCT 2023 - 13 OCT 2023	BAHVEST	INNOSABAH CAPITAL HOLDINGS SDN BHD [SSH]	6,250	157,743	12.72							
Index spaceIndex spa													
Index seriesIndex series<							06 001 2023 - 06 001 2023	CLIVIT		1,900	254,992	9.329	
902202 00000000000000000000000000000000							04 OCT 2023 - 04 OCT 2023	CLMT	EMPLOYEES PROVIDENT FUND BOARD [SSH]	417	391,834	14.335	
orbit of the intermediate 000000000000000000000000000000000000							11 OCT 2023 - 11 OCT 2023	CTOS	ABRDN HOLDINGS LIMITED (FORMERLY KNOWN AS	44	137,993	5.974	
OUCTURENUMBERNUM													
OUCT 022 - 0.0 CT 023BMORPURDENTIAL PLC SIMGammaBMOREBMORE TAULO PLC SIMBMORE TAULO PLC SIM				-258			11 OCT 2023 - 11 OCT 2023	CTOS	ABRDN MALAYSIA SDN BHD [SSH]	44	136,275	5.899	
Bit ContractMathematical sector </td <td>06 OCT 2023 - 06 OCT 2023</td> <td>BAUTO</td> <td>EMPLOYEES PROVIDENT FUND BOARD [SSH]</td> <td>7</td> <td>134,134</td> <td>11.512</td> <td>11 OCT 2023 - 11 OCT 2023</td> <td>CTOS</td> <td>ABRDN PLC [SSH]</td> <td>44</td> <td>137,993</td> <td>5.974</td>	06 OCT 2023 - 06 OCT 2023	BAUTO	EMPLOYEES PROVIDENT FUND BOARD [SSH]	7	134,134	11.512	11 OCT 2023 - 11 OCT 2023	CTOS	ABRDN PLC [SSH]	44	137,993	5.974	
or <td>06 OCT 2023 - 06 OCT 2023</td> <td>BAUTO</td> <td></td> <td>-300</td> <td>64,068</td> <td>5.498</td> <td>10 OCT 2023 - 10 OCT 2023</td> <td>CTOS</td> <td></td> <td>347</td> <td>137,949</td> <td>5.972</td>	06 OCT 2023 - 06 OCT 2023	BAUTO		-300	64,068	5.498	10 OCT 2023 - 10 OCT 2023	CTOS		347	137,949	5.972	
Normal BooleNormal Boole </td <td>05 OCT 2023 - 05 OCT 2023</td> <td>BAUTO</td> <td>EMPLOYEES PROVIDENT FUND BOARD [SSH]</td> <td>1,775</td> <td>134,126</td> <td>11.511</td> <td></td> <td></td> <td>, , , , , , , , , , , , , , , , ,</td> <td></td> <td></td> <td>L</td>	05 OCT 2023 - 05 OCT 2023	BAUTO	EMPLOYEES PROVIDENT FUND BOARD [SSH]	1,775	134,126	11.511			, , , , , , , , , , , , , , , , ,			L	
Incl Incl<	05 OCT 2023 - 05 OCT 2023	BAUTO	PRUDENTIAL PLC [SSH]	-428	64,368	5.524	10 OCT 2023 - 10 OCT 2023	CTOS	ABRDN MALAYSIA SDN BHD [SSH]	347	136,231	5.897	
International matrix Internati	04 OCT 2023 - 04 OCT 2023	BAUTO	EMPLOYEES PROVIDENT FUND BOARD [SSH]	-363	132,352	11.359	10 OCT 2023 - 10 OCT 2023	CTOS	ABRDN PLC [SSH]	347	137,949	5.972	
IncreaseIncreas	11 OCT 2023 - 11 OCT 2023	ВІМВ		-450	146,439	6.461	09 OCT 2023 - 09 OCT 2023	CTOS		717	137,602	5.957	
Bord 223-06 OCT 203BMBEMPLOYEES PROVIDENT FUND BOARD [SNIT-17.0017.0017.000	10 OCT 2023 - 10 OCT 2023	BIMB		-264	146,889	6.481	09 OCT 2023 - 09 OCT 2023	CTOS	ABRDN MALAYSIA SDN BHD [SSH]	717	135,883	5.882	
BOCT 022-9 6 OCT 023BINAIMRWNG SEN LLANG DIR/CEQI376376978080 <t< td=""><td></td><td></td><td></td><td></td><td></td><td></td><td>09 OCT 2023 - 09 OCT 2023</td><td>CTOS</td><td>ABRDN PLC [SSH]</td><td>717</td><td>137,602</td><td>5.957</td></t<>							09 OCT 2023 - 09 OCT 2023	CTOS	ABRDN PLC [SSH]	717	137,602	5.957	
Notice Group and a strain and a manufacture provides a strain strain a strain a strain strain a strain a strain a s							06 OCT 2023 - 06 OCT 2023	CTOS		1,027	136,885	5.926	
And of closeAnd of close </td <td>05 OCT 2023 - 06 OCT 2023</td> <td></td> <td></td> <td>-376</td> <td>291</td> <td>0.031</td> <td></td> <td></td> <td></td> <td></td> <td></td> <td></td>	05 OCT 2023 - 06 OCT 2023			-376	291	0.031							
Normal and the indext beneficient of the index benerification of the indext beneficient of the inde	04 OCT 2023 - 04 OCT 2023	BINTAI	DATUK NG CHOON KOON [DIR/CEO]	4,000	55,104	5.872							
Index and the sectorIndex and the sector <th< td=""><td>04 OCT 2023 - 04 OCT 2023</td><td>BINTAI</td><td>DATUK NG CHOON KOON [SSH]</td><td>4,000</td><td>55,104</td><td>5.872</td><td>06 OCT 2023 - 06 OCT 2023</td><td>CTOS</td><td>ABRDN PLC [SSH]</td><td>1,027</td><td>136,885</td><td>5.926</td></th<>	04 OCT 2023 - 04 OCT 2023	BINTAI	DATUK NG CHOON KOON [SSH]	4,000	55,104	5.872	06 OCT 2023 - 06 OCT 2023	CTOS	ABRDN PLC [SSH]	1,027	136,885	5.926	
12 C2C22-12 C2C22 60R0.00 CMUK DSCPH LE VOK MIN @ MRMROSE [DIVICO 6000 61000 760000 760000 760000 7600000 76000000 760000000 760000000 760000000 760000000 760000000 760000000 760000000 760000000 7600000000 7600000000 7600000000 76000000000000000000000000000000000000	12 OCT 2023 - 12 OCT 2023	BORNOIL	DATUK JOSEPH LEE YOK MIN @ AMBROSE [DIR/CEO]	20,000	1,923,155	16.065	05 OCT 2023 - 05 OCT 2023	CTOS		103	135,858	5.881	
IOCT2023-100CT2023 BONOL DATUK JOSEPH LEE YOK MIN@AMBROSE[MM ILROM ISAM ISAM <td>12 OCT 2023 - 12 OCT 2023</td> <td>BORNOIL</td> <td>DATUK JOSEPH LEE YOK MIN @ AMBROSE [SSH]</td> <td>20,000</td> <td>640,717</td> <td>16.065</td> <td>05 OCT 2022 - 05 OCT 2022</td> <td>CTOS</td> <td></td> <td>102</td> <td>134 120</td> <td>5 807</td>	12 OCT 2023 - 12 OCT 2023	BORNOIL	DATUK JOSEPH LEE YOK MIN @ AMBROSE [SSH]	20,000	640,717	16.065	05 OCT 2022 - 05 OCT 2022	CTOS		102	134 120	5 807	
In OCT 2023 - 10 OCT 2023 - 00 CT 203 - 00	10 OCT 2023 - 10 OCT 2023	BORNOIL	DATUK JOSEPH LEE YOK MIN @ AMBROSE [DIR/CEO]	11,200	1,903,155	15.898							
90 CT 2023 - 90 CT 203 -	10 OCT 2023 - 10 OCT 2023	BORNOIL	DATUK JOSEPH LEE YOK MIN @ AMBROSE [SSH]	11,200	620,717	15.898							
90 CT 2023 - 90 CT 2023 80 RNOL DATUK JOSEPH LEE YOK MIN @ AMBROSE (SSH) 3,920 600,532 1,5605 11 CT 2023 - 11 OCT 2023 D80 TAN SRI MOHAMMED AZLAN BIN HASHIM (DIR/CC) -1,000 9,138 9,235 10 OCT 2023 - 10 CT 2023 BURSA EMPLOYEES PROVIDENT FUND BOARD [SSH] 80 100,334 1,2384 09 OCT 2023 - 90 CT 2023 BURSA EMPLOYEES PROVIDENT FUND BOARD [SSH] 350 10,254 1,2384 06 OCT 2023 - 60 CT 2023 BURSA EMPLOYEES PROVIDENT FUND BOARD [SSH] 350 10,254 1,2384 05 OCT 2023 - 60 CT 2023 BURSA EMPLOYEES PROVIDENT FUND BOARD [SSH] 310 1,2384 05 OCT 2023 - 60 CT 2023 BURSA EMPLOYEES PROVIDENT FUND BOARD [SSH] 272 9,492 1,244 05 OCT 2023 - 60 CT 2023 BURSA EMPLOYEES PROVIDENT FUND BOARD [SSH] 272 9,492 1,245 11 OCT 2023 - 10 CT 2023 BURSA EMPLOYEES PROVIDENT FUND BOARD [SSH] 272 9,492 1,245 05 OCT 2023 - 60 CT 2023 BURSA EMPLOYEES PROVIDENT FUND BOARD [SSH] 26,647 5,538 11 OCT 2023 - 10 CT 2023 GACT 2023 - 60 CT 2023 BAC EMPLOYEES PROVIDENT FU													
10 oct 2023 \cdot 10 oct 2023							11 OCT 2023 - 11 OCT 2023		TAN SRI MOHAMMED AZLAN BIN HASHIM [DIR/CEO]	-1,000		7.925	
9000000000000000000000000000000000000							11 OCT 2023 - 11 OCT 2023	D&O	TAN SRI MOHAMMED AZLAN BIN HASHIM [SSH]	-1,000	98,138	7.925	
60 CT 2023 60 CT 203							10 OCT 2023 - 10 OCT 2023	D&O	EMPLOYEES PROVIDENT FUND BOARD [SSH]	411	66,758	5.391	
66 CCT 2023 60 CCT 203 60							09 OCT 2023 - 09 OCT 2023	D&O	EMPLOYEES PROVIDENT FUND BOARD [SSH]	200	66,347	5.358	
A decisionA decision							06 OCT 2023 - 06 OCT 2023	D&O	EMPLOYEES PROVIDENT FUND BOARD [SSH]	99	66,147	5.342	
A 0 C 2 0 2 0 C 2 0	05 OCT 2023 - 05 OCT 2023		EMPLOYEES PROVIDENT FUND BOARD [SSH]		99,492	12.294				455		5.334	
11 OCT 2023 -10 C CAREPLSMADA MS SHUS (SSM)2013,91221,973 $-0 \text{ OCT 2023 - 06 OCT 2023}$ $-10 \text{ SWAMAGAN [DR/CC0]}$ $-10 S$	04 OCT 2023 - 04 OCT 2023	BURSA	EMPLOYEES PROVIDENT FUND BOARD [SSH]	895	99,221	12.26							
11 OC 2023 - 10 OC 2023 ORREPS MR LIM KWEE SHYAN [DIR/CEO] 200 12466 21.326 100C 2023 - 10 OC 203 DIALOG	11 OCT 2023 - 11 OCT 2023	CAREPLS	MADAM NG SHU SI [SSH]	200	123,912	21.197							
11 OCT 2023 - 10 OCT 2023 ORAREVS MR LIM KWEE SHYAN (SSH) 200 124,66 21.326 6OCT 2023 - 06 OCT 2023 Dalog Bellow Service Shyan (Shyan Shyan Shy	11 OCT 2023 - 11 OCT 2023	CAREPLS	MR LIM KWEE SHYAN [DIR/CEO]	200	124,664	21.326							
06 OCT 2023 · 06 OCT 2023 CDB EMPLOYEES PROVIDENT FUND BOARD [SSH] -1,935 1,120,57 9.552 06 OCT 2023 · 06 OCT 2023 DIALOG TAN SRI DR NGAU BOON KEAT [DIR/CE0] 36,000 1,078,58 9.12 05 OCT 2023 · 06 OCT 2023 CDB EMPLOYEES PROVIDENT FUND BOARD [SSH] -249 1,122,510 9.568 06 OCT 2023 · 06 OCT 2023 DIALOG TAN SRI DR NGAU BOON KEAT [DIR/CE0] -36,000 1,078,589 19.12	11 OCT 2023 - 11 OCT 2023	CAREPLS	MR LIM KWEE SHYAN [SSH]	200	124,664	21.326							
D5 OCT 2023 - 05 OCT 2023 CDB EMPLOYEES PROVIDENT FUND BOARD [SSH] 249 1,122,51 9.568 66 OCT 2023 - 06 OCT 2023 DIALOG TAN SRI DR NGAU BOON KEAT [DIR/CEO] -36,000 1,078,589 19.12 05 OCT 2023 - 06 OCT 2023 06 OCT 2023 - 06 OCT 2023 01ALOG TAN SRI DR NGAU BOON KEAT [DIR/CEO] -36,000 1,078,589 19.12	06 OCT 2023 - 06 OCT 2023	CDB	EMPLOYEES PROVIDENT FUND BOARD [SSH]	-1,935	1,120,575	9.552							
06 OCT 2023 06 OCT 2023 0 DIALOG TAN SRI DR NGAU BOON KEAT [SSH] 36,000 1,078,589 19.12													
	04 OCT 2023 - 04 OCT 2023	CDB	EMPLOYEES PROVIDENT FUND BOARD [SSH]	-453	1,122,759	9.57	06 OCT 2023 - 06 OCT 2023	DIALOG	TAN SRI DR NGAU BOON KEAT [SSH]	-36,000	1,078,589	19.12	

Disclaimer: The Information in Insider Activity is extracted from <u>www.shareinvestor.com/fundamental/insider_trades</u>. The information on this page is provided as a service to readers. It does not constitute financial advice and/or any investment recommendations. We assume no liability for damages resulting from or arising out of the use of such information. Whilst every effort is made to ensure accuracy, the information presented is not the official record of shareholder filings. Readers are advised to read the original filings on the Bursa Malaysia website at www.bursamalaysia.com

OMERICAN IN

THE OWNERS W

PURNELL ASIA

TEL.: +65.9817.3378

0335407835



EMAIL: SALES.SG@PURNELLWATCHES.COM @ PURNELL_OFFICIAL



ESCAPEI FORGED CARBON

PLAY

FRIDAY OCTOBER 20 2023 Invest | 31

Percence Result Resu	Total[SSH]-878[SSH]-1.703[SSH]-50PASMAH [DIR/-200PASMAH [DIR/-200PASMAH [DIR/-200E0]5,000SH]5[SSH]257[SSH]-667[SSH]-667[SSH]2,000[SSH]11,276[SSH]11,276[SSH]11,276[SSH]11,276[SSH]90[SSH]11,00[SSH]11,00[SSH]11,00[SSH]1,100[SSH]1,21[SSH]1,21[SSH]1,621[SSH]-1,23[SSH]-320[SSH]-320[SSH]-320[SSH]-320[SSH]-1,000		Site Site <thsite< th=""> Site Site <ths< th=""></ths<></thsite<>
Interval Part of the set of the se	Total Total [SSH] -70al [SSH] -1703 [SSH] -1703 [SSH] -1703 [SSH] -1703 [SSH] -50 PASMAH [DIR/ -200 PASMAH [DIR/ -200 E0] 5,000 E0] 5,000 SSH] 257 [SSH] 5,000 [SSH] -11,276 [SSH] 3,442 [SSH] 3,442 [SSH] 3,442 [SSH] 151 [SSH] 1,709 [SSH] 1,709 [SSH] 909 [J] 1,621 [SSH] 1,621 [SSH] -1,723 [SSH] -320 [SSH] -320 [SSH] -320 [SSH] -380 [SSH] -1,000	Total 211,402 211,402 212,279 155 4,150 4,150 657,214 926,643 921,543 923,486 325,271 589,059 588,459 152,039 152,039 152,039 152,039 150,330 150,330 150,330 149,421 93,621 389,906 389,9356 389,9356	% Held 10.131 10.131 10.131 10.131 10.131 0.837 10.523 10.523 10.521 10.523 10.521 10.464 10.592 10.592 10.592 10.592 10.592 10.592 10.592 10.84 18.84 18.84 18.628 18.516 18.516 10.342 <
IP OCT 7222-10 COT 2023 IA-AMP OPENDMENT PURP DATABLE STREPS A1 S73 S92 S96 COT 2023 IA-AMP OPENDMENT PURP DATABLE STREPS 60 COT 7202-10 COT 2023 IA-AMP COT 2021-10 COT 2023 IA-AMP DEPUDTES PONDERT PURP DATABLE STREPS S S74 S05 ICC 7222-10 COT 202 IK-AMP DEPUDTES PONDERT PURP DATABLE STREPS S S74 S05 ICC 7222-10 COT 202 IK-AMP DEPUDTES PONDERT PURP DATABLE STREPS S SS	ISSH] -878 [SSH] -1,703 ILAZIM [DIR/ -50 PASMAH [DIR/ -200 PASMAH [DIR/ -200 EQ] 5,000 EQ] 5,000 SHJ 257 [SSH] 257 [SSH] 5,000 [SSH] 3,412 [SSH] 3,442 [SSH] 6,607 [SSH] 6,00 [SSH] 1,709 [SSH] 1,709 [SSH] 1,709 [SSH] 1,621 [SSH] 1,621 [SSH] -1,621 [SSH] -320 [SSH] -320 [SSH] -320 [SSH] -320 [SSH] -320 [SSH] -380 [SSH] -300 [SSH] -320 [SSH] -320 [SSH] -300	211,402 212,279 155 4,150 5,000 657,214 926,800 922,543 921,543 923,819 933,486 325,271 589,059 588,459 152,039 152,039 152,039 150,330 150,330 150,330 150,330 149,421 387,183 389,056 389,676	10.131 10.173 0.031 0.031 0.837 0.837 100 48.717 10.523 10.523 10.523 10.524 10.592 10.594 9.277 16.801 16.784 18.84 18.84 18.84 18.628 18.628 18.628 18.516 10.342 10.342 10.342
Nortizity PAUTES SERVICENT FAND BOARD [SIN] PAUTE SERVICENT FAND BOARD [SIN]	[SSH] -1,703 [LAZIM [DIR/ -50 PASMAH [DIR/ -200 PASMAH [DIR/ -200 E0] 5,000 SH] 5 [SSH] 55 [SSH] 55 [SSH] 5,000 [SSH] 5,000 [SSH] 667 [SSH] 3,442 RBADANKAN) 2,000 [SSH] 660 [SSH] 151 4] 1,709 [SSH] 151 4] 1,709 1,709 909 1,009 909 4] 1,621 [SSH] -1621 [SSH] -450 [SSH] -320 [SSH] -380 RADANKAN) 1,000	212,279 155 4,150 5,000 657,214 926,800 926,800 926,801 925,819 933,486 325,271 589,059 588,459 152,039 152,039 152,039 150,330 150,330 149,421 93,621 149,421 388,906 389,056 389,676	10.173 0.031 0.837 0.837 0.837 100 48.717 10.523 10.523 10.523 10.523 10.524 10.523 10.524 10.525 10.521 10.521 10.522 10.523 10.524 10.525 10.521 10.521 10.523 10.523 10.523 10.523 10.524 18.84 18.84 18.84 18.628 18.628 18.628 18.516 10.342 10.388 10.4
0 for Crace-se or CraceNorwCharge-service (Constraint) State (Constraint)	I LAZIM [DIR/ -50 PASMAH [DIR/ -200 PASMAH [DIR/ -200 E0] 5,000 E0] 5,000 SH] 5 [SSH] 257 [SSH] 5,000 [SSH] 5,000 [SSH] 4,000 [SSH] -11,276 [SSH] 3,442 RBADANKAN) 2,000 [SSH] 660 [SSH] 151 4] 1,709 [SSH] 1,709 1,709 909 1,621 1,621 [SSH] -1,621 [SSH] -450 [SSH] -320 [SSH] -380 [SSH] -380	155 4,150 4,150 5,000 657,214 926,800 926,543 921,543 932,819 933,486 325,271 589,059 588,459 152,039 152,039 152,039 152,039 150,330 150,330 150,330 150,330 150,330 150,330 150,330 150,330 150,330 150,330 150,330 36,7183 388,906 389,356 389,676	0.031 0.837 0.837 0.837 100 48.717 10.523 10.523 10.521 10.523 10.523 10.524 10.523 10.524 10.525 10.521 10.522 10.592 9.277 16.801 16.784 18.84 18.84 18.84 18.84 18.628 18.628 18.628 18.516 18.516 10.342 10.342
Image: Sect 2823 BU-OV CPT 2829-1900/TESS (TEM AND SIDE BPD JAM Image: Sect 2823 Soft 2823 Boot Soft 2823 Boot Boot Soft 2823 Boot	PASMAH [DIR/ 200 PASMAH [DIR/ 200 EO] 5,000 SH] 5 [SSH] 257 [SSH] 5,000 [SSH] 5,000 [SSH] 667 [SSH] 3,442 [SSH] 2,000 [SSH] 600 [SSH] 151 [SSH] 1709 [SSH] 909 [J 709 [J] 1,621 [SSH] 1,621 [SSH] 1,621 [SSH] 450 [SSH] 320	4,150 5,000 657,214 926,800 926,543 921,543 932,819 933,486 325,271 589,059 588,459 152,039 152,039 150,330 150,330 150,330 149,421 387,183 389,066 389,356 389,676	0.837 100 48.717 10.523 10.521 10.521 10.52 10.52 10.52 10.52 10.52 10.52 10.52 10.52 10.592 10.592 10.592 16.801 16.801 18.84 18.84 18.628 18.628 18.628 18.516 18.516 10.342 10.342 10.42
DC 07 232-00 CT 2023 DA OW DENOMES PROVIDER YALLING SUP IDEN 0.6 5.06 9.072 EAR OW CEG 10 0CT 2023-10 CT 2023 DPHAMA EMPLOYES PROVIDERT TAND BOARD [SIG] 4.4 7.44 6.241 10 0CT 2023-10 CT 2023 DPHAMA EMPLOYES PROVIDERT TAND BOARD [SIG] 5.00 7.47 6.241 10 0CT 2023-10 CT 2023 DONN DATUK HAJ AUM HARF HIN NORDIN ISHOTE 5.378 2.310 6.224 10 0CT 2023-10 CCT 2023 ECONID DATUK HAJ AUM HARF HIN NORDIN ISHOTE 5.378 2.310 6.224 10 0CT 2023-10 CCT 2023 ECONID DATUK HAJ AUM HARF HIN NORDIN ISHI 4.378 4.310 4.310 10 0CT 2023-10 CCT 2023 ECONID DATUK HAJ AUM HARF HIN NORDIN ISHI 4.310 <td< td=""><td>PASMAH [DIR/ 200 PASMAH [DIR/ 200 EO] 5,000 SH] 5 [SSH] 257 [SSH] 5,000 [SSH] 5,000 [SSH] 667 [SSH] 3,442 [SSH] 2,000 [SSH] 600 [SSH] 151 [SSH] 1709 [SSH] 909 [J 709 [J] 1,621 [SSH] 1,621 [SSH] 1,621 [SSH] 450 [SSH] 320 [SSH] 320</td><td>4,150 5,000 657,214 926,800 926,543 921,543 932,819 933,486 325,271 589,059 588,459 152,039 152,039 150,330 150,330 150,330 149,421 387,183 389,066 389,356 389,676</td><td>0.837 100 48.717 10.523 10.521 10.521 10.52 10.52 10.52 10.52 10.52 10.52 10.52 10.52 10.592 10.592 10.592 16.801 16.801 18.84 18.84 18.628 18.628 18.628 18.516 18.516 10.342 10.388 10.4</td></td<>	PASMAH [DIR/ 200 PASMAH [DIR/ 200 EO] 5,000 SH] 5 [SSH] 257 [SSH] 5,000 [SSH] 5,000 [SSH] 667 [SSH] 3,442 [SSH] 2,000 [SSH] 600 [SSH] 151 [SSH] 1709 [SSH] 909 [J 709 [J] 1,621 [SSH] 1,621 [SSH] 1,621 [SSH] 450 [SSH] 320	4,150 5,000 657,214 926,800 926,543 921,543 932,819 933,486 325,271 589,059 588,459 152,039 152,039 150,330 150,330 150,330 149,421 387,183 389,066 389,356 389,676	0.837 100 48.717 10.523 10.521 10.521 10.52 10.52 10.52 10.52 10.52 10.52 10.52 10.52 10.592 10.592 10.592 16.801 16.801 18.84 18.84 18.628 18.628 18.628 18.516 18.516 10.342 10.388 10.4
Index Process	EQ 5,000 EO] 5,000 SHJ 5 [SSH] 257 [SSH] 5,000 [SSH] 5,000 [SSH] 5,000 [SSH] -11,276 [SSH] -667 [SSH] 3,442 RADANKAN) 2,000 [SSH] 600 [SSH] 151 4] 1,709 4] 1,709 4] 909 4] 909 4] 1,621 [SSH] -1,723 [SSH] -320 [SSH] -330 [SSH] -380 [SSH] -380 [SSH] 1,000	5,000 5,000 657,214 926,800 921,543 922,819 933,486 325,271 589,059 588,459 152,039 152,039 152,039 152,039 152,039 152,039 152,039 152,039 152,039 150,330 150,330 150,330 149,421 93,621 149,421 388,906 389,356 389,676	100 48.717 10.523 10.521 10.521 10.522 10.521 10.592 10.592 10.592 10.592 10.592 10.592 10.592 10.592 10.592 10.592 10.592 10.592 10.592 10.592 18.84 18.84 18.628 18.628 18.516 18.516 10.342 10.388 10.4
In OCT 2022 DPHAHM EMMCVESS PROVIDENT FLAB DOADS [SM] 46 79.39 25.40 72.00 21.00 22.00 21.00	SH] 5 [SSH] 257 [SSH] 5,000 [SSH] 5,000 [SSH] 5,000 [SSH] -11,276 [SSH] -667 [SSH] 3,442 [SSH] 3,442 [SSH] 600 [SSH] 151 [SSH] 151 4] 1,709 [SSH] 1,709 [SSH] 1,709 4] 1,621 [SSH] 1,621 [SSH] -1,723 [SSH] -320 [SSH] -380 [SSH] -300 [SSH] -300 [SSH] -300	657,214 926,800 926,543 921,543 932,819 933,866 325,271 589,059 588,459 152,039 152,039 152,039 150,330 150,330 149,421 93,621 149,421 388,906 389,056 389,676	48.717 10.523 10.521 10.521 10.521 10.523 10.523 10.521 10.521 10.523 10.521 10.521 10.523 10.521 10.592 9.277 16.801 16.784 18.84 18.84 18.84 18.628 18.628 18.516 18.516 10.342 10.388 10.4
Index Index <th< td=""><td>SH] 5 [SSH] 257 [SSH] 5,000 [SSH] 5,000 [SSH] 5,000 [SSH] -11,276 [SSH] -667 [SSH] 3,442 [SSH] 3,442 [SSH] 600 [SSH] 151 [SSH] 151 4] 1,709 [SSH] 1,709 [SSH] 1,709 4] 1,621 [SSH] 1,621 [SSH] -1,723 [SSH] -320 [SSH] -380 [SSH] -300 [SSH] -300 [SSH] -300</td><td>657,214 926,800 926,543 921,543 932,819 933,866 325,271 589,059 588,459 152,039 152,039 152,039 150,330 150,330 149,421 93,621 149,421 388,906 389,056 389,676</td><td>48.717 10.523 10.521 10.521 10.521 10.523 10.521 10.521 10.521 10.521 10.521 10.521 10.523 10.521 10.592 9.277 16.801 16.784 18.84 18.84 18.84 18.628 18.628 18.516 18.516 10.342 10.388 10.4</td></th<>	SH] 5 [SSH] 257 [SSH] 5,000 [SSH] 5,000 [SSH] 5,000 [SSH] -11,276 [SSH] -667 [SSH] 3,442 [SSH] 3,442 [SSH] 600 [SSH] 151 [SSH] 151 4] 1,709 [SSH] 1,709 [SSH] 1,709 4] 1,621 [SSH] 1,621 [SSH] -1,723 [SSH] -320 [SSH] -380 [SSH] -300 [SSH] -300 [SSH] -300	657,214 926,800 926,543 921,543 932,819 933,866 325,271 589,059 588,459 152,039 152,039 152,039 150,330 150,330 149,421 93,621 149,421 388,906 389,056 389,676	48.717 10.523 10.521 10.521 10.521 10.523 10.521 10.521 10.521 10.521 10.521 10.521 10.523 10.521 10.592 9.277 16.801 16.784 18.84 18.84 18.84 18.628 18.628 18.516 18.516 10.342 10.388 10.4
0 0 CT 2022 0 SONIC DIMUL HALIA BUI HARIFIA BIN MODERIN [SPM] 50.395 21.308 8.222 10.0CT 2022.10.0CT 2023 IH DIMULTES PROVIDENT FUND BAND BAND BAL 0 6 CT 2023.06 CT 2022 ECONBHO EMPLOYEES PROVIDENT FUND BAND BASH 7.7 118.46 8.322 IH EMPLOYEES PROVIDENT FUND BAND BASH 0 5 CT 2023.05 CT 2022 ECONBHO EMPLOYEES PROVIDENT FUND BAND BASH 7.7 118.46 8.365 IH EMPLOYEES PROVIDENT FUND BAND BASH 0 5 CT 2023.05 CT 2022 EXOBEA METECH HOCK CHAIL [SENT COLL 100 10.488 4.883 IGC 7223.05 CT 2023 IH EMPLOYEES PROVIDENT FUND BAND BASH 0 5 CT 2023.05 CT 2023 EXISES ZHONXIN RESOLUCES SINHED [SSH 100 17.200 37.22 IGC 7223.05 CT 2023 IH EMPLOYEES PROVIDENT FUND BAND BASH 0 CT 2023.05 CT 2023 EXISES ZHONXIN RESOLUCES SINHED [SSH 100 17.200 37.22 IGC 7223.05 CT 2023 IMMA BATOS SIN LEFE PROVIDENT FUND BAND BASH 0 CT 2023.05 CT 2023 EXISES MILL HULL HULL HULL HULL HULL HULL HULL H	[SSH] 257 [SSH] 5,000 [SSH] 5,000 [SSH] 11,276 [SSH] -667 [SSH] 3,442 [SSH] 3,442 [SSH] 600 [SSH] 600 [SSH] 151 4] 1,709 [SSH] 1,709 4] 1,709 909 909 -1,621 1,621 [SSH] -1,621 [SSH] -450 [SSH] -320 [SSH] -380 RBADANKAN) 1,000	926,800 926,543 921,543 922,819 933,486 325,271 589,059 588,459 152,039 152,039 152,039 150,330 150,330 149,421 93,621 388,906 389,356 389,676	10.523 10.521 10.521 10.592 10.592 10.594 9.277 16.801 16.784 18.84 18.84 18.84 18.628 18.628 18.516 18.516 10.342 10.342 10.342
01000000000000000000000000	ISSH 5,000 [SSH] 5,000 [SSH] -11,276 [SSH] -667 [SSH] 3,442 ISSH 3,442 RBADANKAN) 2,000 [SSH] 600 [SSH] 151 [SSH] 151 [J] 1,709 [SSH] 1,709 [SSH] 909 -1,709 909 -1,621 1,621 [SSH] -1,723 [SSH] -450 [SSH] -320 [SSH] -380 RBADANKAN) 1,000	926,543 921,543 932,819 933,486 325,271 589,059 588,459 152,039 152,039 152,039 150,330 150,330 150,330 149,421 387,183 388,906 389,356 389,676	10.521 10.464 10.592 10.593 9.277 16.801 16.784 18.84 18.84 18.628 18.628 18.628 18.628 18.516 18.516 10.342 10.342 10.388 10.4
000	ISSH] -11,276 ISSH] -667 ISSH] 3,442 ISSH] 2,000 ISSH] 600 ISSH] 600 ISSH] 151 IJ 1,709 I 1,709 I 909 I 909 I 1,621 ISSH] -1,621 ISSH] -1,723 ISSH] -320 ISSH] -320 ISSH] -380 ISSH] -1,000	921,543 932,819 933,486 325,271 589,059 588,459 152,039 152,039 152,039 150,330 150,330 149,421 93,621 388,906 389,356 389,676	10.464 10.592 10.592 10.592 9.277 16.801 16.784 18.84 18.84 18.84 18.628 18.628 18.628 18.516 18.516 10.342 10.388 10.4
Index ECONENT EMPLOYEES PROJUDENT FUND BOARD [SSH] 7 18.48 8356 G5 GCT 2023 ELK0ESA MR TECH HOCK CHAI [STK] 100 19.488 41.883 G5 GCT 2023 ELK0ESA TECH HOCK CHAI [STK] 100 19.488 41.883 G5 GCT 2023 ELK0ESA TECH HOCK CHAI [STK] 100 19.488 41.883 G5 GCT 2023 ELK0ESA TECH HOCK CHAI [STK] 100 20.0 0.018 100 CT 2023-0 GCT 2023 IML EMRLOYEES PROVIDENT FUND BOARD G5 GCT 2023- 05 GCT 2023 ELK0EA ZHNOKKIN RESUMEES SIN BHD [SSH] 1.00 25.07 49.17 12.00 CT 2023-0 GO CT 2023 IML EMRLOYEES PROVIDENT FUND BOARD G9 GCT 2023- 05 GCT 2023 ELK0KAH MES KWE KHE [NUBLCEG] 56.07 49.17 12.0CT 2023-12.0CT 2023 IMPIANA DATO SRI LEE HOCK SENG [DIR/CEG] G9 GCT 2023- 05 GCT 2023 ENKAH MRE KWE KHE [NUBLCEG] 56.07 49.17 10.0CT 2023-11.0CT 2023 IMPIANA DATO SRI LEE HOCK SENG [DIR/CEG] G9 GCT 2023- 05 GCT 2023 ENKAH MRE KWE KHE [NUBLCEG] 56.07	ISSH] -667 [SSH] 3,442 RBADANKAN) 2,000 [SSH] 600 [SSH] 600 [SSH] 151 4] 1,709 1,709 1,709 4] 909 909 909 4] 1,621 1,621 1,621 [SSH] -1,723 [SSH] -320 [SSH] -380 RBADANKAN) 1,000	932,819 933,486 933,486 325,271 589,059 588,459 152,039 152,039 152,039 150,330 150,330 149,421 93,621 149,421 388,906 389,356 389,676	10.592 10.599 9.277 16.801 16.784 18.84 18.84 18.628 18.628 18.516 18.516 10.388 10.42
b 0 C C 1223 - 0 C C 1223 ELKDESA M TEOH HOCK CHAI @ TEW HOCK CHAI [DIRYCEO] 100 10.488 41.883 0 G C C 1223 - 0 C C 1223 ELKDESA KENDH HOCK CHAI @ TEW HOCK CHAI [DIRYCEO] 100 12.00 27.80 18.80 18.	ISSH] 3,442 ISSH] 3,442 RBADANKAN) 2,000 [SSH] 600 [SSH] 151 4] 1,709 1,709 1,709 4] 909 909 909 4] 1,621 1,621 1,621 [SSH] 4,501 [SSH] -320 [SSH] -380 RBADANKAN) 1,000	933,486 325,271 589,059 588,459 152,039 152,039 152,039 150,330 150,330 149,421 387,183 388,906 389,356 389,676	10.599 9.277 16.801 16.784 18.84 18.84 18.628 18.628 18.516 18.516 10.502 10.388 10.42
ID DO CT 2023 - 15 OCT 2023 ELKDESA ZHONGXIN RESOURCES SDN BHD [SSH] 100 172,000 37.928 IL2 OCT 2023 - 12 OCT 2023 LM KLMMPULAN WANN PERSARAAN (DIPERSARAAN (DIPERSARAN	[SSH] 600 [SSH] 151 1,709 1,709 1,709 1,709 1,709 1,00 1,00 909 1 909 1 1,621 1,621 1,621 [SSH] 1,723 [SSH] -320 [SSH] -380 RADANKAN) 1,000	589,059 589,059 588,459 152,039 152,039 152,039 152,039 150,330 150,330 150,330 149,421 93,621 387,183 388,906 393,556 389,676	16.801 16.784 18.84 18.84 18.84 18.628 18.628 18.516 18.516 10.342 10.388 10.4
In OCT 2023 - 10 OCT 2023 EMCC MR HONG BOON TOM [DIR/CEO] 1-00 200 0.018 0 OCT 2023 - 09 OCT 2023 LIM EMPLOYEES PROVIDENT FUND BOARD 09 OCT 2023 - 09 OCT 2023 ENGKAH EWE ENG KAH [DIR/CEO] 1.300 58.071 49.17 0 4 OCT 2023 - 04 OCT 2023 LIM EMPLOYEES PROVIDENT FUND BOARD 09 OCT 2023 - 09 OCT 2023 ENGKAH MSE EWE RU [RUSH] 1.300 58.071 49.17 12 OCT 2023 - 10 OCT 2023 IMPIANA DATO SR LEE HOCK SENG [ISR/CEO] 09 OCT 2023 - 09 OCT 2023 ENGKAH MSE EWE ENG [ISR/CEO] 560 6.468 5.48 12 OCT 2023 - 11 OCT 2023 IMPIANA DATO SR LEE HOCK SENG [ISR/CEO] 09 OCT 2023 - 09 OCT 2023 ENGKAH MR EWE WEE TING [ISR/CEO] 560 6.518 5.52 10 OCT 2023 - 11 OCT 2023 IMPIANA DATO SR LEE HOCK SENG [ISR/CEO] 09 OCT 2023 - 09 OCT 2023 ENGKAH MR EWE WEE TING [ISR/CEO] 560 6.518 5.52 10 OCT 2023 - 11 OCT 2023 IMPIANA DATO SR LEE HOCK SENG [ISR/CEO] 09 OCT 2023 - 09 OCT 2023 ENGKAH MREWE WEE TING [ISR/CEO] 560 6.518 5.52	[SSH] 151 [SSH] 1,709 1,709 1,709 1,709 909 909 909 1,621 1,621 1,621 1,621 [SSH] -1,723 [SSH] -320 [SSH] -380 RBADANKAN) 1,000	588,459 152,039 152,039 152,039 150,330 150,330 150,330 149,421 93,621 149,421 387,183 388,906 389,356 389,676	16.784 18.84 18.84 18.84 18.628 18.628 18.516 18.516 10.342 10.388 10.4
0 0 CT 2023 · 0 0 CT 2023 ENGKAH EWE ENG KAH [DIR/CE0] 1.300 58.071 49.17 0 0 CT 2023 · 0 0 CT 2023 ENGKAH MADAM HECH LAY HWA [SH] 1.300 58.071 49.17 12 OCT 2023 · 0 OCT 2023 IMM EMPLAYES PROVIDENT FUND BOARD 0 9 OCT 2023 · 0 OCT 2023 ENGKAH MISS EWE WEI RU [DIR/CE0] 560 6.468 5.48 12 OCT 2023 · 12 OCT 2023 IMPIANA DATO SRI LEE HOCK SENG [DIR/CE0] 0 9 OCT 2023 · 0 OCT 2023 ENGKAH MISE EWE WEI RU [SH] 1.300 58.071 49.17 10 OCT 2023 · 12 OCT 2023 IMPIANA DATO SRI LEE HOCK SENG [DIR/CE0] 0 9 OCT 2023 · 0 OCT 2023 ENGKAH MREVE ENG KAH [SH] 1.300 58.071 49.66 10 OCT 2023 · 11 OCT 2023 IMPIANA DATO SRI LEE HOCK SENG [DIR/CE0] 0 9 OCT 2023 · 0 OCT 2023 ENGKAH MREVE ENG KAH [SH] 988 56.771 48.66 60 OCT 2023 · 10 OCT 2023 IMPIANA DATO SRI LEE HOCK SENG [SH] 0 6 OCT 2023 · 0 OCT 2023 ENGKAH MADAM HEDH LAY HWA [SH] 988 56.771 48.06 60 OCT 2023 · 0 OCT 2023 IMPIANA DATO SRI LEE HOCK SENG [SH]	[SSH] 151 [SSH] 1,709 1,709 1,709 1,709 909 909 909 1,621 1,621 1,621 1,621 [SSH] -1,723 [SSH] -320 [SSH] -380 RBADANKAN) 1,000	588,459 152,039 152,039 152,039 150,330 150,330 150,330 149,421 93,621 149,421 387,183 388,906 389,356 389,676	16.784 18.84 18.84 18.84 18.628 18.628 18.516 18.516 10.342 10.388 10.4
99 OCT 2023 - 09 OCT 2023 ENGKAH MADAM NEOH LAY HWA [SSH] 1,300 58,071 49.17 12 OCT 2023 - 12 OCT 2023 IMPIANA DATIN SRI JOANNE YEW HONG IM [SS- DO OCT 2023 - 09 OCT 2023 ENGKAH MISS EVE WEI RU [SH] 560 6,468 5.48 12 OCT 2023 - 12 OCT 2023 IMPIANA DATIN SRI JOANNE YEW HONG IM [SS- DO OCT 2023 - 09 OCT 2023 ENGKAH MESE EVE WEI RU [SH] 560 6,468 5.48 09 OCT 2023 - 09 OCT 2023 ENGKAH ME EVE ENG KAH [SSH] 1,300 58,071 49.17 10 OCT 2023 - 11 OCT 2023 IMPIANA DATO SRI LEE HOCK SENG [SR-JCO] 09 OCT 2023 - 09 OCT 2023 ENGKAH ME EVE ENG KAH [SSH] 560 6,518 5.52 10 OCT 2023 - 11 OCT 2023 IMPIANA DATO SRI LEE HOCK SENG [SR-JCO] 05 OCT 2023 - 06 OCT 2023 ENGKAH ME EVE ENG KAH [SSH] 998 56,771 48.06 06 OCT 2023 - 09 OCT 2023 IMPIANA DATO SRI LEE HOCK SENG [SR-JCO] 10 OCT 2023 - 10 OCT 2023 ENGKAH MR EVE ENG KAH [SSH] 998 56,771 48.06 06 OCT 2023 - 09 OCT 2023 IMPIANA DATO SRI LEE HOCK SENG [SR-JCO] 10 OCT 2023 - 10 OCT 2023	I,709 I,709 I,709 I,709 I,709 I,709 909 909 1,621 I,621 I,621 SSH -320 [SSH] -380 RBADANKAN) I,000	152,039 152,039 152,039 152,039 150,030 150,030 150,030 150,030 149,421 93,621 149,421 387,183 388,906 399,356 389,676	18.84 18.84 18.84 18.84 18.628 18.628 18.628 18.516 18.516 10.342 10.388 10.4
09 OCT 2023 ENGKAH MISS EWE WEI RU [DIR/CEQ] 560 6.468 5.48 12 OCT 2023 IMPIANA DATO' SRI LEE HOCK SENG [DIR/CEQ] 09 OCT 2023 ENGKAH MISS EWE WEI RU [SSH] 560 6.468 5.48 12 OCT 2023 IMPIANA DATO' SRI LEE HOCK SENG [DIR/CEQ] 09 OCT 2023 ENGKAH MRE WE ENG [DIR/CEQ] 560 6.518 5.52 10 OCT 2023 IMPIANA DATO' SRI LEE HOCK SENG [DIR/CEQ] 09 OCT 2023 ENGKAH MRE WE WEI TING [DIR/CEQ] 560 6.518 5.52 10 OCT 2023 IMPIANA DATO' SRI LEE HOCK SENG [DIR/CEQ] 09 OCT 2023 ENGKAH MRE WE WEI TING [DIR/CEQ] 998 56.771 48.06 06 OCT 2023 IMPIANA DATO' SRI LEE HOCK SENG [DIR/CEQ] 06 OCT 2023 ENGKAH MRE WE ENG KAH [DIR/CEQ] 998 56.771 48.06 06 OCT 2023 IMPIANA DATO' SRI LEE HOCK SENG [DIR/CEQ] 10 OCT 2023 ENGKAH MRE WE ENG KAH [DIR/CEQ] -2600 271.527 11.314 06 OCT 2023 09 CT 2023 IMPIANA DATO' SRI LEE HOCK SENG [SH] <td< td=""><td>1,709 1,709 1,709 1,709 909 909 1,621 1,000 [SSH] 1,000</td><td>152,039 152,039 150,330 150,330 150,330 149,421 93,621 149,421 387,183 388,906 399,356 389,676</td><td>18.84 18.84 18.628 18.628 18.628 18.628 18.516 18.516 10.342 10.388 10.4</td></td<>	1,709 1,709 1,709 1,709 909 909 1,621 1,000 [SSH] 1,000	152,039 152,039 150,330 150,330 150,330 149,421 93,621 149,421 387,183 388,906 399,356 389,676	18.84 18.84 18.628 18.628 18.628 18.628 18.516 18.516 10.342 10.388 10.4
D9 OCT 2023 - 09 OCT 2023ENGKAHMISS EWE WEI RU [SSH]5606.4685.4812 OCT 2023 - 12 OCT 2023IMPIANADATO' SRI LEE HOCK SENG [SSH]09 OCT 2023 - 09 OCT 2023ENGKAHMR EWE ENG KAH [SSH]1,30058,07149,1710 OCT 2023 - 11 OCT 2023IMPIANADATO' SRI LEE HOCK SENG [SSH]09 OCT 2023 - 09 OCT 2023ENGKAHMR EWE WEE TING [DIR/CEO]5606,5185,5210 OCT 2023 - 11 OCT 2023IMPIANADATO' SRI LEE HOCK SENG [DIR/CEO]09 OCT 2023 - 09 OCT 2023ENGKAHMR EWE WEE TING [SSH]5606,5185,5210 OCT 2023 - 11 OCT 2023IMPIANADATO' SRI LEE HOCK SENG [SSH]06 OCT 2023 - 06 OCT 2023ENGKAHMR EWE ENG KAH [DIR/CEO]99856,77148.0606 OCT 2023 - 00 OCT 2023IMPIANADATO' SRI LEE HOCK SENG [SSH]06 OCT 2023 - 06 OCT 2023ENGKAHMR EWE ENG KAH [SSH]99856,77148.0606 OCT 2023 - 00 OCT 2023IMPIANADATO' SRI LEE HOCK SENG [SSH]10 OCT 2023 - 11 OCT 2023ENGKAHMR EWE ENG KAH [SSH]99856,77148.0606 OCT 2023 - 00 OCT 2023IMPIANADATO' SRI LEE HOCK SENG [SSH]10 OCT 2023 - 11 OCT 2023EWINTTAN SRI DATO' SRI LEW KEE SIN [SSH]2,600271,52711.31410 OCT 2023 - 00 OCT 2023IMARIEMPLOYEES PROVIDENT FUND BOARD09 OCT 2023 - 09 OCT 2023FANEMPLOYEES PROVIDENT FUND BOARD [SSH]243,37611.82706 OCT 2023 - 00 OCT 2023INARIEMPLOYEES PROVIDENT FUND BOARD09 OCT 2023 - 09 OCT 2023FBBM	1,709 1,709 909 909 1,621 1,621 1,621 [SSH] -320 [SSH] -380 RADANKAN) [SSH] 1,000	152,039 150,330 150,330 150,330 149,421 93,621 149,421 387,183 388,906 389,356 389,676	18.84 18.628 18.628 18.628 18.516 18.516 10.342 10.488 10.4
90 OCT 2023 90 OCT 2023 ENGKAH MR EWE EING (DIR/CEO) 560 6.518 5.52 10 OCT 2023 · 11 OCT 2023 IMPIANA DATN SRI JAANNE YEW HONG IM (SS- 10 OCT 2023 · 10 OCT 2023 90 OCT 2023 90 OCT 2023 ENGKAH MR EWE WEE TING (DIR/CEO) 966 6.518 5.52 10 OCT 2023 · 11 OCT 2023 IMPIANA DATN SRI JAANNE YEW HONG IM (SS- 10 OCT 2023 · 10 OCT 2023 IMPIANA DATN SRI JAANNE YEW HONG IM (SS- 10 OCT 2023 · 10 OCT 2023 · 11 OCT 2023 IMPIANA DATN SRI JAANNE YEW HONG IM (SS- 10 OCT 2023 · 00 OCT 2023 IMPIANA DATN SRI JAANNE YEW HONG IM (SS- 10 OCT 2023 · 00 OCT 2023 IMPIANA DATO SRI LEE HOCK SENG [SRH] 10 OCT 2023 · 10 OCT 2023 IMPIANA DATO SRI LEE HOCK SENG [SRH] 10 OCT 2023 · 10 OCCT 2023 · 10 OCC 2023 · 10 OCC 2023 · 10 OCC 2023 · 10 OCC 2023 ·	Image: Point state	150,330 150,330 150,330 149,421 93,621 149,421 387,183 388,906 389,356 389,676	18.628 18.628 18.628 18.516 18.516 18.516 10.342 10.388 10.4
99 OCT 2023 - 99 OCT 2023 ENGKAH MR EWE ETIIG [DIR/CE0] 560 6.518 5.52 10 OCT 2023 - 11 OCT 2023 IMPIANA DATO'SRI LEE HOCK SENG [DIR/CE0] 99 OCT 2023 - 09 OCT 2023 ENGKAH MR EWE ETIIG [SH] 560 6.518 5.52 10 OCT 2023 - 11 OCT 2023 IMPIANA DATO'SRI LEE HOCK SENG [SH] 66 OCT 2023 - 06 OCT 2023 ENGKAH EWE ENG KAH [SH] 998 56,771 48.06 06 OCT 2023 - 09 OCT 2023 IMPIANA DATO'SRI LEE HOCK SENG [DIR/CE0] 10 OCT 2023 - 10 OCT 2023 ENGKAH MADAM NEOH LAY HWA [SSH] 998 56,771 48.06 06 OCT 2023 - 09 OCT 2023 IMPIANA DATO'SRI LEE HOCK SENG [SH] 10 OCT 2023 - 11 OCT 2023 ENKAH MR EWE ENG KAH [SSH] 998 56,771 48.06 06 OCT 2023 - 09 OCT 2023 IMPIANA DATO'SRI LEE HOCK SENG [SH] 10 OCT 2023 - 11 OCT 2023 EWINT TAN SRI DATO'SRI LEEW KE SIN [SH] 2,600 271,527 11.314 10 OCT 2023 - 09 OCT 2023 INARI EMPLOYEES PROVIDENT FUND BOARD 09 OCT 2023 - 09 OCT 2023 FAN EMPLOYEES PROVIDENT FUND BOARD [SSH] 2 43,376 11.827	909 909 1] 1,621 1,621 1,621 [SSH] -1,723 [SSH] -450 [SSH] -320 [SSH] -380 RBADANKAN] -1,000 [SSH] -1,000	150,330 150,330 149,421 93,621 149,421 387,183 388,906 389,356 389,676	18.628 18.628 18.516 18.516 18.516 10.342 10.388 10.4
99 OCT 2023 - 09 OCT 2023ENGKAHMR EWE ETING [SSH]5606,5185.5210 OCT 2023 - 11 OCT 2023IMPIANADATO' SRI LEE HOCK SENG [SSH]06 OCT 2023 - 06 OCT 2023ENGKAHEWE ENG KAH [DIR/CEO]99856,77148.0606 OCT 2023 - 09 OCT 2023IMPIANADATO' SRI LEE HOCK SENG [SSH]06 OCT 2023 - 06 OCT 2023ENGKAHMADAM NEOH LAY HWA [SSH]99856,77148.0606 OCT 2023 - 09 OCT 2023IMPIANADATO' SRI LEE HOCK SENG [SSH]10 OCT 2023 - 10 OCT 2023ENGKAHMR EWE ENG KAH [SSH]99856,77148.0606 OCT 2023 - 09 OCT 2023IMPIANADATO' SRI LEE HOCK SENG [SSH]10 OCT 2023 - 11 OCT 2023EVINTTAN SRI DATO' SRI LIEW KEE SIN [DIR/CEO]2,600271,52711.31410 OCT 2023 - 10 OCT 2023INARIEMPLOYEES PROVIDENT FUND BOARD10 OCT 2023 - 10 OCT 2023F&NEMPLOYEES PROVIDENT FUND BOARD [SSH]-243.3711.8206 OCT 2023 - 09 OCT 2023INARIEMPLOYEES PROVIDENT FUND BOARD05 OCT 2023 - 05 OCT 2023F&NEMPLOYEES PROVIDENT FUND BOARD [SSH]-243.3711.8206 OCT 2023 - 06 OCT 2023INARIEMPLOYEES PROVIDENT FUND BOARD09 OCT 2023 - 04 OCT 2023F&NEMPLOYEES PROVIDENT FUND BOARD [SSH]-243.3711.8206 OCT 2023 - 06 OCT 2023INARIEMPLOYEES PROVIDENT FUND BOARD09 OCT 2023 - 04 OCT 2023F&NEMPLOYEES PROVIDENT FUND BOARD16.13190.02887.97610 OCT 2023 - 10 OCT 2023INARIEMPLOYEES PROVIDENT FUND BOARD11 OCT 2023 - 11 OCT 20	909 I,621 1,621 I,621 I,723 I,55H I,000 I,000	150,330 149,421 93,621 149,421 387,183 388,906 389,356 389,676	18.628 18.516 18.516 18.516 10.342 10.388 10.4
66 OCT 2023 - 06 OCT 2023 ENGKAH EWE ENG KAH [DIR/CEO] 998 56,771 48.06 06 OCT 2023 - 09 OCT 2023 IMPIANA DATIN SRI JADANE YEW HONG IM [SS- GO CT 2023 - 09 OCT 2023 06 OCT 2023 - 06 OCT 2023 ENGKAH MADAM NEOH LAY HWA [SSH] 998 56,771 48.06 06 OCT 2023 - 09 OCT 2023 IMPIANA DATO' SRI LEE HOCK SENG [DIR/CEO] 10 OCT 2023 - 11 OCT 2023 EWINT TAN SRI DATO' SRI LIEW KEE SIN [DIR/CEO] -2,600 271,527 11.314 10 OCT 2023 - 10 OCT 2023 INARI EMPLOYEES PROVIDENT FUND BOARD 09 OCT 2023 - 09 OCT 2023 F&N EMPLOYEES PROVIDENT FUND BOARD [SSH] 16 43.392 11.81 06 OCT 2023 - 09 OCT 2023 INARI EMPLOYEES PROVIDENT FUND BOARD 09 OCT 2023 - 09 OCT 2023 F&N EMPLOYEES PROVIDENT FUND BOARD [SSH] -2 43.376 11.826 06 OCT 2023 - 05 OCT 2023 INARI EMPLOYEES PROVIDENT FUND BOARD [SSH] -2 43.376 11.827 06 OCT 2023 - 05 OCT 2023 INARI EMPLOYEES PROVIDENT FUND BOARD [SSH] -2 43.376 11.827 06 OCT 2023 - 05 OCT 2023 INARI EMPLOYEES PROVIDENT FUND BOARD [SSH] -2 43.376 <	I,621 I,000	149,421 93,621 149,421 387,183 388,906 389,356 389,676	18.516 18.516 18.516 18.516 10.342 10.388 10.4
06 OCT 2023 - 06 OCT 2023ENGKAHMADAM NEOH LAY HWA [SSH]99856,77148.0606 OCT 2023 - 09 OCT 2023IMPIANADATO' SRI LEE HOCK SENG [DIR/CEO]10 OCT 2023 - 10 OCT 2023ENGKAHMR EWE ENG KAH [SSH]99856,77148.0606 OCT 2023 - 09 OCT 2023IMPIANADATO' SRI LEE HOCK SENG [DIR/CEO]10 OCT 2023 - 11 OCT 2023EWINTTAN SRI DATO' SRI LEW KEE SIN [DIR/CEO]-2,600271,52711.31410 OCT 2023 - 10 OCT 2023INARIEMPLOYEES PROVIDENT FUND BOARD09 OCT 2023 - 09 OCT 2023F&NEMPLOYEES PROVIDENT FUND BOARD [SSH]1643,39211.83106 OCT 2023 - 09 OCT 2023INARIEMPLOYEES PROVIDENT FUND BOARD05 OCT 2023 - 09 OCT 2023F&NEMPLOYEES PROVIDENT FUND BOARD [SSH]-243,37611.82605 OCT 2023 - 05 OCT 2023INARIEMPLOYEES PROVIDENT FUND BOARD04 OCT 2023 - 09 OCT 2023F&NEMPLOYEES PROVIDENT FUND BOARD [SSH]0.843,37811.82706 OCT 2023 - 05 OCT 2023INARIEMPLOYEES PROVIDENT FUND BOARD09 OCT 2023 - 09 OCT 2023FBBHDMR NG KIAN BOON [DIR/CEO]-1,613190,02887.97604 OCT 2023 - 06 OCT 2023INARIEMPLOYEES PROVIDENT FUND BOARD11 OCT 2023 - 11 OCT 2023FFBABRON HOLDINGS LIMITED (FORMERLY KNOWN AS ABERDEEN ASSET MANAGEMENT PLC) [SSH]100108,8755.81604 OCT 2023 - 06 OCT 2023INARIEMPLOYEES PROVIDENT FUND BOARD10 OCT 2023 - 10 OCT 2023FFBABRON MALAYSIA SDN BHD [SSH]100108,8755.81604 OCT 2023 - 06 OCT 2023IOICO	1,621 1,621 1,621 (SSH) -1,723 [SSH] -450 [SSH] -320 [SSH] -380 RBADANKAN) -1,000 [SSH] -1,000	93,621 149,421 387,183 388,906 389,356 389,676	18.516 18.516 10.342 10.388 10.4
06 0CT 2023 · 06 0CT 2023ENGKAHMR EWE ENG KAH [SSH]99856,77148.0606 0CT 2023 · 09 0CT 2023IMPIANADATO' SRI LEE HOCK SENG [SSH]10 0CT 2023 · 11 0CT 2023EWINTTAN SRI DATO' SRI LIEW KEE SIN [DIR/CEO]-2.600271,52711.31410 0CT 2023 · 10 0CT 2023INARIEMPLOYEES PROVIDENT FUND BOARD09 0CT 2023 · 09 0CT 2023F&NEMPLOYEES PROVIDENT FUND BOARD [SSH]1643.39211.8106 0CT 2023 · 09 0CT 2023INARIEMPLOYEES PROVIDENT FUND BOARD05 0CT 2023 · 09 0CT 2023F&NEMPLOYEES PROVIDENT FUND BOARD [SSH]-243.37611.8206 0CT 2023 · 09 0CT 2023INARIEMPLOYEES PROVIDENT FUND BOARD05 0CT 2023 · 09 0CT 2023F&NEMPLOYEES PROVIDENT FUND BOARD [SSH]-243.37611.8206 0CT 2023 · 09 0CT 2023INARIEMPLOYEES PROVIDENT FUND BOARD09 0CT 2023 · 09 0CT 2023FBHMR NG KIAN BOON [DIR/CEO]-1,613190,02887.97606 0CT 2023 · 04 0CT 2023INARIEMPLOYEES PROVIDENT FUND BOARD09 0CT 2023 · 10 0CT 2023FBBMR NG KIAN BOON [SSH]-1,613190,02887.97610 0CT 2023 · 04 0CT 2023INARIEMPLOYEES PROVIDENT FUND BOARD11 0CT 2023 · 11 0CT 2023 · 11 0CT 2023 · 11 0CT 2023 · 10 0CT 2023 · 10 0CT 2023FFBABRON MALAYSIA SDN BHD [SSH]100108.8755.81604 0CT 2023 · 09 0CT 2023IOICORPEMPLOYEES PROVIDENT FUND BOARD10 0CT 2023 · 10 0CT 2023 · 10 0CT 2023 · FFBABRON MALAYSIA SDN BHD [SSH]100108.8755.81605 0CT 2023 · 00 0CT 2023IOICORP<	1,621 [SSH] -1,723 [SSH] -450 [SSH] -320 [SSH] -380 RBADANKAN) -1,000 [SSH] -1,000	149,421 387,183 388,906 389,356 389,676	18.516 10.342 10.388 10.4
10 0CT 2023 · 11 0CT 2023EWINTTAN SRI DATO' SRI LIEW KEE SIN [DIR/CE0].2.600271,52711.31410 0CT 2023 · 10 OCT 2023INARIEMPLOYEES PROVIDENT FUND BOARD10 0CT 2023 · 09 OCT 2023F&NEMPLOYEES PROVIDENT FUND BOARD [SSH]1643.39211.81109 OCT 2023 · 09 OCT 2023INARIEMPLOYEES PROVIDENT FUND BOARD [SSH]05 OCT 2023 · 09 OCT 2023F&NEMPLOYEES PROVIDENT FUND BOARD [SSH].243.37611.82606 OCT 2023 · 06 OCT 2023INARIEMPLOYEES PROVIDENT FUND BOARD [SSH]04 OCT 2023 · 09 OCT 2023 · 09 OCT 2023F&NEMPLOYEES PROVIDENT FUND BOARD [SSH].243.37611.82706 OCT 2023 · 06 OCT 2023INARIEMPLOYEES PROVIDENT FUND BOARD [SSH]09 OCT 2023 · 09 OCT 2023 · 09 OCT 2023FBBHDMR NG KIAN BOON [DIR/CE0].1,613190,02887.97609 OCT 2023 · 10 OCT 2023 · 10 OCT 2023FBBHDMR NG KIAN BOON [SSH].1,613190,02887.97611 OCT 2023 · 11 OCT 2023FFBABRDN HOLDINGS LIMITED (FORMERLY KNOWN AS ABERDEN ASSET MANAGEMENT PLC) [SSH]100107.5315.74406 OCT 2023 · 06 OCT 2023INARIEMPLOYEES PROVIDENT FUND BOARD10 OCT 2023 · 10 OCT 2023FFBABRDN NALAYSIA SDN BHD [SSH]100107.5315.74406 OCT 2023 · 06 OCT 2023IOICPPEMPLOYEES PROVIDENT FUND BOARD10 OCT 2023 · 10 OCT 2023FFBABRDN NALAYSIA SDN BHD [SSH]100108.8755.81605 OCT 2023 · 06 OCT 2023IOICPPEMPLOYEES PROVIDENT FUND BOARD10 OCT 2023 · 10 OCT 2023FFBABRDN NALAYSI	[SSH] -450 [SSH] -320 [SSH] -380 RBADANKAN) -1,000 [SSH] -1,000	388,906 389,356 389,676	10.388
09 OCT 2023 - 09 OCT 2023F&NEMPLOYEES PROVIDENT FUND BOARD [SSH]1643.39211.83106 OCT 2023 · 06 OCT 2023INARIEMPLOYEES PROVIDENT FUND BOARD05 OCT 2023 · 05 OCT 2023F&NEMPLOYEES PROVIDENT FUND BOARD [SSH]243.37611.82605 OCT 2023 · 05 OCT 2023INARIEMPLOYEES PROVIDENT FUND BOARD [SSH]04 OCT 2023 · 09 OCT 2023FBBHMR NG KIAN BOON [DIR/CEO]1.613190.02887.97606 OCT 2023 · 06 OCT 2023INARIEMPLOYEES PROVIDENT FUND BOARD09 OCT 2023 · 09 OCT 2023FBBHMR NG KIAN BOON [SSH]-1.613190.02887.97604 OCT 2023 · 06 OCT 2023INARIEMPLOYEES PROVIDENT FUND BOARD10 OCT 2023 · 11 OCT 2023FBBMR NG KIAN BOON [SSH]-1.613190.02887.97604 OCT 2023 · 04 OCT 2023INARIEMPLOYEES PROVIDENT FUND BOARD11 OCT 2023 · 11 OCT 2023FBBABRDN HOLDINGS LIMITED (FORMERLY KNOWN AS ABERDEN ASET MANAGEMENT PLC) [SSH]100107.5315.74406 OCT 2023 · 06 OCT 2023IOICORPEMPLOYEES PROVIDENT FUND BOARD11 OCT 2023 · 11 OCT 2023FFBABRDN MALAYSIA SDN BHD [SSH]100108.8755.81605 OCT 2023 · 06 OCT 2023IOICORPEMPLOYEES PROVIDENT FUND BOARD10 OCT 2023 · 10 OCT 2023FFBABRDN HOLDINGS LIMITED (FORMERLY KNOWN AS ABERDEN ASSET MANAGEMENT PLC) [SSH]420108.755.81605 OCT 2023 · 06 OCT 2023IOICORPEMPLOYEES PROVIDENT FUND BOARD10 OCT 2023 · 10 OCT 2023FFBABRDN HOLDINGS LIMITED (FORMERLY KNOWN AS ABERDEN ASSET MANAGEMENT PLC) [SSH]4	[SSH] -320 [SSH] -380 RBADANKAN) -1,000 [SSH] -1,000	389,356 389,676	10.4
05 OCT 2023 - 05 OCT 2023F&NEMPLOYEES PROVIDENT FUND BOARD [SSH]-243.37611.82705 OCT 2023 - 05 OCT 2023INARIEMPLOYEES PROVIDENT FUND BOARD [SM]0.843.37811.82709 OCT 2023 - 09 OCT 2023FBBHDMR NG KIAN BOON [DIR/CCO]-1,613190.02887.97606 OCT 2023 - 06 OCT 2023INARIEMPLOYEES PROVIDENT FUND BOARD [SM]10 OCT 2023 - 10 OCT 2023FBBHDMR NG KIAN BOON [SH]-1,613190.02887.97604 OCT 2023 - 06 OCT 2023INARIEMPLOYEES PROVIDENT FUND BOARD11 OCT 2023 - 11 OCT 2023FBBMR NG KIAN BOON [SH]-1,613190.02887.97610 OCT 2023 - 06 OCT 2023INARIEMPLOYEES PROVIDENT FUND BOARD11 OCT 2023 - 11 OCT 2023FBBABRDN HOLDINGS LIMITED (FORMERLY KNOWN AS ABERDEEN ASSET MANAGEMENT PLC) [SSH]100107.5315.74406 OCT 2023 - 06 OCT 2023IOICORPEMPLOYEES PROVIDENT FUND BOARD11 OCT 2023 - 11 OCT 2023FFBABRDN MALAYSIA SDN BHD [SSH]100108.8755.81605 OCT 2023 - 06 OCT 2023IOICORPEMPLOYEES PROVIDENT FUND BOARD11 OCT 2023 - 11 OCT 2023FFBABRDN MALAYSIA SDN BHD [SSH]100108.8755.81605 OCT 2023 - 05 OCT 2023IOICORPEMPLOYEES PROVIDENT FUND BOARD10 OCT 2023 - 10 OCT 2023FFBABRDN HOLDINGS LIMITED (FORMERLY KNOWN AS ABERDEEN ASSET MANAGEMENT PLC) [SSH]420108.7755.81605 OCT 2023 - 05 OCT 2023IOICORPEMPLOYEES PROVIDENT FUND BOARD10 OCT 2023 - 10 OCT 2023FFBABRDN HOLDINGS LIMITED (FORMERLY KNOWN AS <br< td=""><td>[SSH] -380 RBADANKAN) 1,000 [SSH] -1,000</td><td>389,676</td><td></td></br<>	[SSH] -380 RBADANKAN) 1,000 [SSH] -1,000	389,676	
04 OCT 2023 - 04 OCT 2023F&NEMPLOYEES PROVIDENT FUND BOARD [SSH]0.843.37811.827000 CT 2023 - 06 OCT 2023INARIKUMPULAN WANG PERSARAAN (DIPER09 OCT 2023 - 09 OCT 2023FBBHDMR NG KIAN BOON [DIR/CEO]-1.613190.02887.976000 CT 2023 - 06 OCT 2023INARIEMPLOYEES PROVIDENT FUND BOARD10 OCT 2023 - 10 OCT 2023FBBMR NG KIAN BOON [SSH]-1.613190.02887.97600 CT 2023 - 04 OCT 2023INARIEMPLOYEES PROVIDENT FUND BOARD11 OCT 2023 - 11 OCT 2023FFBABRDN HOLDINGS LIMITED (FORMERLY KNOWN AS ABERDEEN ASSET MANAGEMENT PLC) [SSH]100107.5315.81600 OCT 2023 - 09 OCT 2023IOICORPEMPLOYEES PROVIDENT FUND BOARD11 OCT 2023 - 11 OCT 2023FFBABRDN MALAYSIA SDN BHD [SSH]100107.5315.74406 OCT 2023 - 06 OCT 2023IOICORPEMPLOYEES PROVIDENT FUND BOARD11 OCT 2023 - 10 OCT 2023FFBABRDN MALAYSIA SDN BHD [SSH]100108.8755.81605 OCT 2023 - 05 OCT 2023IOICORPEMPLOYEES PROVIDENT FUND BOARD10 OCT 2023 - 10 OCT 2023FFBABRDN HOLDINGS LIMITED (FORMERLY KNOWN AS ABERDEEN ASSET MANAGEMENT PLC) [SSH]420108.7755.81604 OCT 2023 - 05 OCT 2023IOICORPEMPLOYEES PROVIDENT FUND BOARD10 OCT 2023 - 10 OCT 2023FFBABRDN HOLDINGS LIMITED (FORMERLY KNOWN AS ABERDEEN ASSET MANAGEMENT PLC) [SSH]420108.7755.81604 OCT 2023 - 05 OCT 2023IOICORPEMPLOYEES PROVIDENT FUND BOARD10 OCT 2023 - 10 OCT 2023 <td>RBADANKAN) -1,000 [SSH] -1,000</td> <td></td> <td></td>	RBADANKAN) -1,000 [SSH] -1,000		
09 OCT 2023 - 09 OCT 2023FBBHDMR NG KIAN BOON [DIR/CEO]-1.613190.02887.97660 OCT 2023 - 04 OCT 2023100 OCT 2023	[SSH] -1,000	357,357	10.409
09 OCT 2023 - 09 OCT 2023 FBBHD MR NG KAN BOON [DIR/CEO] -1,613 190,028 87.976 09 OCT 2023 - 09 OCT 2023 FBBHD MR NG KAN BOON [SSH] -1,613 190,028 87.976 10 OCT 2023 - 09 OCT 2023 FBBHD MR NG KAN BOON [SSH] -1,613 190,028 87.976 11 OCT 2023 - 11 OCT 2023 FFB ABRDN HOLDINGS LIMITED (FORMERLY KNOWN AS ABERDEEN ASSET MANAGEMENT PLC) [SSH] 100 108.875 5.816 10 OCT 2023 - 09 OCT 2023 101CORP EMPLOYEES PROVIDENT FUND BOARD 11 OCT 2023 - 11 OCT 2023 FFB ABRDN MALAYSIA SDN BHD [SSH] 100 107.531 5.744 66 OCT 2023 - 09 OCT 2023 101CORP EMPLOYEES PROVIDENT FUND BOARD 11 OCT 2023 - 10 OCT 2023 FFB ABRDN NALAYSIA SDN BHD [SSH] 100 108.875 5.816 05 OCT 2023 - 05 OCT 2023 101CORP EMPLOYEES PROVIDENT FUND BOARD 10 OCT 2023 - 10 OCT 2023 FFB ABRDN HOLDINGS LIMITED (FORMERLY KNOWN AS ABERDEEN ASSET MANAGEMENT PLC) [SSH] 20 108.875 5.816 05 OCT 2023 - 05 OCT 2023 101CORP EMPLOYEES PROVIDENT FUND BOARD 10 OCT 2023 - 10 OCT 2023 FFB ABRDN MALAYSIA SDN BHD [SSH] 20 108.775 5.811 04 OCT 202			9.546
09 OCT 2023 - 09 OCT 2023 FBBHD MR NG KIAN BOON [SSH] -1,613 190,028 87.976 10 OCT 2023 - 10 OCT 2023 10 ICORP EMPLOYEES PROVIDENT FUND BOARD 11 OCT 2023 - 11 OCT 2023 FFB ABRDN HOLDINGS LIMITED (FORMERLY KNOWN AS ABERDEEN ASSET MANAGEMENT PLC) [SSH] 100 108.875 5.816 10 OCT 2023 - 09 OCT 2023 10 ICORP EMPLOYEES PROVIDENT FUND BOARD 11 OCT 2023 - 11 OCT 2023 FFB ABRDN MALAYSIA SDN BHD [SSH] 100 107.531 5.744 66 OCT 2023 - 09 OCT 2023 10 ICORP EMPLOYEES PROVIDENT FUND BOARD 11 OCT 2023 - 10 OCT 2023 FFB ABRDN NALAYSIA SDN BHD [SSH] 100 108,875 5.816 05 OCT 2023 - 05 OCT 2023 10 ICORP EMPLOYEES PROVIDENT FUND BOARD 10 OCT 2023 - 10 OCT 2023 FFB ABRDN HOLDINGS LIMITED (FORMERLY KNOWN AS ABERDEEN ASSET MANAGEMENT PLC) [SSH] 420 108,775 5.811 04 OCT 2023 - 05 OCT 2023 10 ICORP EMPLOYEES PROVIDENT FUND BOARD 10 OCT 2023 - 10 OCT 2023 FFB ABRDN MALAYSIA SDN BHD [SSH] 420 107,431 5.734 04 OCT 2023 - 04 OCT 2023 10 ICORP EMPLOYEES PROVIDENT FUND BOARD 10 OCT 2023 - 10 OCT 2023 FFB ABRDN MALAYSIA SDN BHD [SSH] 420 107,431 <td></td> <td>389,256</td> <td>10.397</td>		389,256	10.397
11 OCT 2023 - 11 OCT 2023 FFB ABRDN HOLDINGS LIMITED (FORMERLY KNOWN AS ABERDEEN ASSET MANAGEMENT PLC) [SSH] 100 108,875 5.816 09 OCT 2023 - 09 OCT 2023 101 CORP EMPLOYEES PROVIDENT FUND BOARD 11 OCT 2023 - 11 OCT 2023 FFB ABRDN MALAYSIA SDN BHD [SSH] 100 107,531 5.744 06 OCT 2023 - 09 OCT 2023 101 CORP EMPLOYEES PROVIDENT FUND BOARD 11 OCT 2023 - 11 OCT 2023 FFB ABRDN MALAYSIA SDN BHD [SSH] 100 108,875 5.816 06 OCT 2023 - 06 OCT 2023 101 CORP EMPLOYEES PROVIDENT FUND BOARD 10 OCT 2023 - 10 OCT 2023 FFB ABRDN HOLDINGS LIMITED (FORMERLY KNOWN AS ABERDEEN ASSET MANAGEMENT PLC) [SSH] 420 108,875 5.811 04 OCT 2023 - 05 OCT 2023 101 CORP EMPLOYEES PROVIDENT FUND BOARD 10 OCT 2023 - 10 OCT 2023 FFB ABRDN MALAYSIA SDN BHD [SSH] 420 107,431 5.734 04 OCT 2023 - 04 OCT 2023 101PG EMPLOYEES PROVIDENT FUND BOARD 10 OCT 2023 - 10 OCT 2023 FFB ABRDN MALAYSIA SDN BHD [SSH] 420 107,431 5.734 09 OCT 2023 - 09 OCT 2023 101PG EMPLOYEES PROVIDENT FUND BOARD 10 OCT 2023 - 09 OCT 2023 IOIPG EMPLOYEES PROVIDENT FUND BOARD 100 CT 2023 - 09 OCT 2023		689,228	11.11
11 OCT 2023 - 11 OCT 2023 FFB ABRDN PLC [SSH] 100 108,875 5.816 0 50CT 2023 - 05 OCT 2023 101CORP EMPLOYEES PROVIDENT FUND BOARD 10 OCT 2023 - 10 OCT 2023 FFB ABRDN HOLDINGS LIMITED (FORMERLY KNOWN AS ABERDEN ASSET MANAGEMENT PLC) [SSH] 420 108,775 5.816 40 OCT 2023 - 05 OCT 2023 101CORP EMPLOYEES PROVIDENT FUND BOARD 10 OCT 2023 - 10 OCT 2023 FFB ABRDN MALAYSIA SDN BHD [SSH] 420 107,431 5.739 10 OCT 2023 - 09 OCT 2023 101PG EMPLOYEES PROVIDENT FUND BOARD 10 OCT 2023 - 09 OCT 2023 IOIPG EMPLOYEES PROVIDENT FUND BOARD 90 OCT 2023 - 09 OCT 2023 101PG EMPLOYEES PROVIDENT FUND BOARD	[SSH] 583	689,068	11.107
10 OCT 2023 - 10 OCT 2023 FFB ABRDN HOLDINGS LIMITED (FORMERLY KNOWN AS ABERDEEN ASSET MANAGEMENT PLC) [SSH] 420 108,775 5.811 04 OCT 2023 - 04 OCT 2023 IOICORP EMPLOYEES PROVIDENT FUND BOARD 10 OCT 2023 - 10 OCT 2023 FFB ABRDN MALAYSIA SDN BHD [SSH] 420 107,431 5.739 09 OCT 2023 - 09 OCT 2023 IOIPG EMPLOYEES PROVIDENT FUND BOARD 09 OCT 2023 - 09 OCT 2023 IOIPG EMPLOYEES PROVIDENT FUND BOARD 10 OCT 2023 - 09 OCT 2023 IOIPG EMPLOYEES PROVIDENT FUND BOARD	[SSH] 131	688,486	11.098
ABERDEEN ASSET MANAGEMENT PLC) [SSH] Image: Constraint of the system of th	[SSH] 1,000	688,355	11.096
10 OCT 2023 - 10 OCT 2023 FFB ABRDN MALAYSIA SDN BHD [SSH] 420 107,431 5.739 10 OCT 2023 - 10 OCT 2023 IOIPG EMPLOYEES PROVIDENT FUND BOARD 09 OCT 2023 - 09 OCT 2023 IOIPG EMPLOYEES PROVIDENT FUND BOARD 10 OCT 2023 - 09 OCT 2023 IOIPG EMPLOYEES PROVIDENT FUND BOARD	[SSH] 1,500	687,355	11.08
09 OCT 2023 - 09 OCT 2023 IOIPG EMPLOYEES PROVIDENT FUND BOARD	[SSH] -3,000	397,567	7.22
	[SSH] -650	401,282	7.288
10 OCT 2023 * 10 OCT 2023 FFB EMPLOYEES PROVIDENT FUND BOARD [SSH] 259 160,870 8.594 06 OCT 2023 • 06 OCT 2023 IOIPG EMPLOYEES PROVIDENT FUND BOARD	[SSH] -4,000	403,127	7.321
05 OCT 2023 - 05 OCT 2023 - 06	10,267	3,711,231	67.401
05 OCT 2023 - 05 OCT 2023 - 06	10,267	3,711,231	67.401
ABERDEEN ASSET MANAGEMENT PLC) [SSH]		407,127	7.394
05 OCT 2023 - 05 OCT 2023 - 04	13,584	3,700,964	67.215
05 OCT 2023 - 05 OCT 2023 FFB ABRDN PLC [SSH] 670 108,355 5.788 04 OCT 2023 - 04 OCT 2023 IOIPG MR LEE YEOW SENG [SSH] 04 OCT 2023 - 04 OCT 2023 FEB FMPI 0YEFS PROVIDENT FLIND BOARD [SSH] 476 162 470 8 679 05 OCT 2023 - 05 OCT 2023 JFECH PUAN JAMILAH BINTI KAMAL [DIR/CEC	13,584 D] 10	3,700,964	67.215 0.001
	50	133,910	56.946
05 OCT 2023 - 06 OCT 2023 FRONTKN MR OOI KENG THYE [SSH] -1,991 184,514 11.745 12 OCT 2023 - 12 OCT 2023 JISHAN MR NG ENG SIONG [DIR/CED] 10 OCT 2023 - 10 OCT 2023 GAMUDA EMPLOYEES PROVIDENT FUND BOARD (EPF BOARD) -1,250 317,334 11.76 12 OCT 2023 - 12 OCT 2023 JISHAN MR NG ENG SIONG [SSH]	50	133,910	56.946
10 001 2023 10 001 2023 00 0CT 2023 00 0CT 2023 00 0CT 2023 10 0CT 2023 00 0CT 2023	60	1,719	0.267
09 OCT 2023 - 09 OCT 2023 - 09 OCT 2023 - 09 OCT 2023 - 04		163,577	46.291
Image: 100 (000 (000 (000 (000 (000 (000 (000	70,000	70,000	14
12 OCT 2023 - 12	-70,000	74,565	14.91
05 OCT 2023 - 05 OCT 2023 - 05 OCT 2023 - 12	-70,000	74,565	14.91
Image: 100 minipage	[SSH] 394	113,381	10.513
United to the second se	[SSH] 35	112,987	10.477
10 OCT 2023 - 10 OCT 2023 - 06 OCT 2020 - 06	[SSH] 52	112,952	10.474
09 OCT 2023 - 09 OCT 2023 - 05	[SSH] -430	112,901	10.469
06 OCT 2023 - 06 OCT 2023 GASMSIA EMPLOYEES PROVIDENT FUND BOARD [SSH] -48 83,083 6.47 09 OCT 2023 - 10 OCT 2023 KNM ANDREAS HEESCHEN [SSH]	13,600	333,600	8.249
05 OCT 2023 - 05 OCT 2023 GASMSIA EMPLOYEES PROVIDENT FUND BOARD [SSH] -150 83,131 6.474 06 OCT 2023 - 06 OCT 2023 KNM DATO'SRI MAHMUD ABU BEKIR TAIB [S		203475	5.031
04 OCT 2023 - 04 OCT 2023 - 04 OCT 2023 - 04 OCT 2023 - 11		151,053	5.92
09 OCT 2023 - 09 OCT 2023 [DiR/CEO] GBGAQRS YM TUNKU ALIZAN BIN RAJA MUHAMMAD ALIAS DIR/CEO] 95 1,195 0.22 10 OCT 2023 - 11 OC	965	148,648	5.826
10 OCT 2023 - 10 OCT 2023 - 10 OCT 2023 - 11	965	151,053	5.92
09 OCT 2023 - 00 OCT 2023 - 000 - 000 - 000 - 000 - 000 - 000 - 000 - 000 - 000 - 000		150,088	5.882
06 OCT 2023 - 06 OCT 2023 - 09 OCT 2023 - 000 - 000 - 000 - 000 - 000 - 000 - 000 - 00		147.600	5.788
05 OCT 2023 - 05 OCT 2023 GCB EMPLOYEES PROVIDENT FUND BOARD [SSH] 305 59,219 5.042 09 OCT 2023 - 09 OCT 2023 KOSSAN ABRDN MALAYSIA SDN BHD [SSH]	110	147,683	5.882
04 OCT 2023 - 04 OCT 2023 - 06		149,977	5.878
05 OCT 2023 - 05		143,577	0.070
05 OCT 2023 - 05 OCT 2023 - 06	183	147,572	5.783
11 OCT 2023 - 11 OCT 2023 GENETEC MR SOW EWE LEE [DIR/CEO] 6.500 11,700 1.523 06 OCT 2023 - 06 OCT 2023 KOSSAN ABRDN PLC [SSH] 13 OCT 2023 - 13 OCT 2023 GENM DATO'SRI LEE CHOONG YAN [DIR/CEO] -2.000 4.832 0.085 00 OCT 2023 - 10 OCT 2023 LAVHONC DATO'NAP HOONC CHALIDIR/CEO]	183	149,977	5.878
	-500	281,709	38.052
	25	231,286	42.831
	25	231,286	42.831
	3	231,263	42.826
09 OCT 2023 - 09 OCT 2023 HEXTAR DATO ONG CHOO MENG (SSH) -5,000 2,585,170 66.696 11 OCT 2023 - 11 OCT 2023 LIIHEN MR CHUA LEE SENG [SSH] 09 OCT 2023 - 09 OCT 2023 HEXTAR DATO'ONG SOON H0 [DIR/CEO] -6,000 2,585,170 66.696 12 JUL 2023 - 09 OCT 2023 MATANG MR ANG KIAN YOU [SSH]	713	231,263	42.826 8.635
OP OCT 2023 - 09 OCT 2023 HEXTAR DATO' ONG SOON H0 [SSH] 6,000 2,585,170 66.696 06 OCT 2023 - 09 OCT 2023 MAXIAN EMPLOYEES PROVIDENT FUND BOARD		852,643	10.886
OP OCT 2023 - 09 OCT 2023 HEXTAR HEXTAR HOLDINGS SDN. BHD. [SSH] -6,000 2,275,976 58.719 MAAIS EMPLOYEES PROVIDENT FOND BOARD [SSH]	() 14	002,040	.0.000
11 OCT 2023 - 12 OCT 2023 HIBISCS DR KENNETH GERARD PEREIRA [DIR/CEO] 5,500 189,058 9.394 10 OCT 2023 - 10 OCT 2023 MAYBANK EMPLOYEES PROVIDENT FUND BOARD	[SSH] -152	1,589,248	13.178
11 OCT 2023 - 12 OCT 2023 - 10 OCT 2023 - 09		1,589,400	13.179
06 OCT 2023 - 06 OCT 2023 HIGHTEC MR TAN LYE HUAT [DIR/CEO] 64 62,176 52.552 09 OCT 2023 - 000 - 000 - 000 - 000 - 000 - 000 - 000 - 000 - 000 - 000 - 000 -	MANAH SAHAM 1,846	3,742,457	31.031
06 OCT 2023 - 06 OCT 2023 HIGHTEC MR TAN LYE HUAT [SSH] 64 62,176 52.552 06 OCT 2023 - 06 OCT 2023 MAYBANK EMPLOYEES PROVIDENT FUND BOARD	[SSH] 9,000	1,588,948	13.175
10 OCT 2023 - 10 OCT 2023 - 10 OCT 2023 - 06 OCT 202 - 06 OCT 2		3,740,611	31.016
09 OCT 2023 - 09 OCT 2023 HLBANK EMPLOYEES PROVIDENT FUND BOARD [SSH] -88 209,763 10.053 BUMIPUTERA [SSH]			
06 OCT 2023 - 06 OCT 2023 - 06 OCT 2023 - 05	[SSH] -10,150	1,579,948	13.1

Disclaimer: The Information in Insider Activity is extracted from <u>www.shareinvestor.com/fundamental/insider_trades</u>. The information on this page is provided as a service to readers. It does not constitute financial advice and/or any investment recommendations. We assume no liability for damages resulting from or arising out of the use of such information. Whilst every effort is made to ensure accuracy, the information presented is not the official record of shareholder filings. Readers are advised to read the original filings on the Bursa Malaysia website at www.bursamalaysia.com

FRIDAY OCTOBER 20 2023 Invest |32

Notice Period is 8th Oct – 14th Oct 2023						Notice Period is 8th Oct – 14th Oct 2023					
	Stock		Bought /	No. of Shares After Trade ['000]			Stock		Bought /	No. of S	
Effective Change Date	Name	Buyer/ Seller Name [Classification]	(Sold) ['000] Total	Total	% Held	Effective Change Date	Name	Buyer/ Seller Name [Classification]	(Sold) ['000] Total	After Trac Total	% Held
04 OCT 2023 - 04 OCT 2023	MAYBANK	EMPLOYEES PROVIDENT FUND BOARD [SSH]	-13,850	1,590,098	13.185	10 OCT 2023 - 10 OCT 2023	PPB	EMPLOYEES PROVIDENT FUND BOARD [SSH]	1,664	142447	10.013
04 OCT 2023 - 04 OCT 2023	MBMR	EMPLOYEES PROVIDENT FUND BOARD [SSH]	28	25,362	6.488	09 OCT 2023 - 09 OCT 2023	РРВ	EMPLOYEES PROVIDENT FUND BOARD [SSH]	3,411	140,783	9.896
12 OCT 2023 - 13 OCT 2023	MFCB	CAM PROPERTY (MALAYSIA) SDN BHD [SSH]	52	200,608	21.279	06 OCT 2023 - 06 OCT 2023	PPB	EMPLOYEES PROVIDENT FUND BOARD [SSH]	-81	137,372	9.656
12 OCT 2023 - 13 OCT 2023	MFCB	CAMASIA LIMITED [SSH]	52	202,094	21.437	05 OCT 2023 - 05 OCT 2023	PPB	EMPLOYEES PROVIDENT FUND BOARD [SSH]	-4,531	137,453	9.662
12 OCT 2023 - 13 OCT 2023	MFCB	LAJU RIANG SDN BHD [SSH]	52	200,608	21.279	04 OCT 2023 - 04 OCT 2023	PPB	EMPLOYEES PROVIDENT FUND BOARD [SSH]	232	141,984	9.981
12 OCT 2023 - 13 OCT 2023	MFCB	MR GOH NAN KIOH [DIR/CEO]	52	328,173	34.81	06 OCT 2023 - 06 OCT 2023	PPJACK	MADAM LEE KOOI LAN [SSH]	10	372,219	48.453
12 OCT 2023 - 13 OCT 2023 12 OCT 2023 - 13 OCT 2023	MFCB MFCB	MR GOH NAN KIOH [SSH] RUBBER THREAD INDUSTRIES (M) SDN BERHAD [SSH]	52 52	328,173 200,608	34.81 21.279	06 OCT 2023 - 06 OCT 2023 06 OCT 2023 - 06 OCT 2023	PPJACK PPJACK	MR LIM BOON HUA [DIR/CEO] MR LIM BOON HUA [SSH]	10 10	372,219 372,219	48.453 48.453
09 OCT 2023 - 11 OCT 2023	MFCB	CAM PROPERTY (MALAYSIA) SDN BHD [SSH]	49	200,556	21.273	11 OCT 2023 - 11 OCT 2023	PWF	DATIN LAW HOOI LEAN [DIR/CEO]	35,957	143,826	48.35
09 OCT 2023 - 11 OCT 2023	MFCB	CAMASIA LIMITED [SSH]	49	202,042	21.431	11 OCT 2023 - 11 OCT 2023	PWF	DATIN LAW HOOI LEAN [SSH]	35,957	143,826	48.35
09 OCT 2023 - 11 OCT 2023	MFCB	LAJU RIANG SDN BHD [SSH]	49	200,556	21.273	11 OCT 2023 - 11 OCT 2023	PWF	DATO' SIAH GIM ENG [DIR/CEO]	35,957	143,826	48.34
09 OCT 2023 - 11 OCT 2023	MFCB	MR GOH NAN KIOH [DIR/CEO]	49	328,121	34.804	11 OCT 2023 - 11 OCT 2023	PWF	DATO' SIAH GIM ENG [SSH]	35,957	143826	48.34
09 OCT 2023 - 11 OCT 2023	MFCB	MR GOH NAN KIOH [SSH]	49	328,121	34.804	11 OCT 2023 - 11 OCT 2023	PWF	ESTATE OF TAN AH BAH @ TAN BOON PIN [SSH]	4,837	19346	6.5
09 OCT 2023 - 11 OCT 2023	MFCB	RUBBER THREAD INDUSTRIES (M) SDN BERHAD [SSH]	49	200,556	21.274	11 OCT 2023 - 11 OCT 2023	PWF	MISS OOI KI WEI [DIR/CEO]	536	2143	0.72
10 OCT 2023 - 10 OCT 2023 09 OCT 2023 - 09 OCT 2023	MISC	EMPLOYEES PROVIDENT FUND BOARD [SSH] EMPLOYEES PROVIDENT FUND BOARD [SSH]	-1,445 75	569,966 571,411	12.769 12.801	11 OCT 2023 - 11 OCT 2023 11 OCT 2023 - 11 OCT 2023	PWF PWF	MR SIAH WOOI KONG [DIR/CEO] MR SIAH WOOI NIAN [DIR/CEO]	1,974 1,974	7,896 7,896	2.65
06 OCT 2023 - 06 OCT 2023	MISC	EMPLOYEES PROVIDENT FUND BOARD [SSH]	486	571,336	12.799	11 OCT 2023 - 11 OCT 2023	PWF	MR SIAH WOOI YANG [DIR/CEO]	1,974	7,896	2.65
05 OCT 2023 - 05 OCT 2023	MISC	EMPLOYEES PROVIDENT FUND BOARD [SSH]	483	570,850	12.788	11 OCT 2023 - 11 OCT 2023	PWF	SL GOLD SDN BHD [SSH]	14,031	56,125	18.86
04 OCT 2023 - 04 OCT 2023	MISC	EMPLOYEES PROVIDENT FUND BOARD [SSH]	349	570,367	12.778	11 OCT 2023 - 11 OCT 2023	PWF	TROPICAL CONSOLIDATED CORPORATION SDN BHD	4,837	19,346	6.5
11 OCT 2023 - 11 OCT 2023	MLAB	FIRST UNITED TECHNOLOGY LTD [SSH]	-400	235,335	16.24	11 OCT 2023 - 11 OCT 2023	PWF	[SSH] TROPICAL TC BOY SDN BHD [SSH]	4,837	19,346	6.5
11 OCT 2023 - 11 OCT 2023	MLAB	NETX HOLDINGS BERHAD [SSH]	-400	235,335	16.24	11 OCT 2023 - 12 OCT 2023	REDTONE	MR LAU BIK SOON [DIR/CEO]	-502	2,308	0.298
10 OCT 2023 - 10 OCT 2023	MLAB	FIRST UNITED TECHNOLOGY LTD [SSH]	-724	235,735	16.26	10 OCT 2023 - 10 OCT 2023	RHBBANK	EMPLOYEES PROVIDENT FUND BOARD [SSH]	2,790	1,738,115	40.55
10 OCT 2023 - 10 OCT 2023 09 OCT 2023 - 09 OCT 2023	MLAB MLAB	NETX HOLDINGS BERHAD [SSH] FIRST UNITED TECHNOLOGY LTD [SSH]	-724 -8,677	235,735 236,460	16.26 16.31	09 OCT 2023 - 09 OCT 2023	RHBBANK	EMPLOYEES PROVIDENT FUND BOARD [SSH]	1,372	1,735,325	40.485
09 OCT 2023 - 09 OCT 2023	MLAB	NETX HOLDINGS BERHAD [SSH]	-8,677	236,460	16.31	06 OCT 2023 - 06 OCT 2023	RHBBANK	EMPLOYEES PROVIDENT FUND BOARD [SSH]	-1,102	1,733,953	40.453
06 OCT 2023 - 06 OCT 2023	MLAB	FIRST UNITED TECHNOLOGY LTD [SSH]	-9,913	245,136	16.91	05 OCT 2023 - 05 OCT 2023	RHBBANK	EMPLOYEES PROVIDENT FUND BOARD [SSH]	-576	1,735,055	40.479
06 OCT 2023 - 06 OCT 2023	MLAB	NETX HOLDINGS BERHAD [SSH]	-9,913	245,136	16.91	04 OCT 2023 - 04 OCT 2023	RHBBANK	EMPLOYEES PROVIDENT FUND BOARD [SSH]	2,999	1,735,631	40.492
05 OCT 2023 - 05 OCT 2023	MLAB	FIRST UNITED TECHNOLOGY LTD [SSH]	-9,666	255,049	17.6	09 OCT 2023 - 09 OCT 2023	SANCY	MR PRABUDDHA KUMAR PRONOB CHAKRAVERTTY [DIR/CEO]	5	462,991	68.169
05 OCT 2023 - 05 OCT 2023	MLAB	NETX HOLDINGS BERHAD [SSH]	-9,666	255,049	17.6	09 OCT 2023 - 09 OCT 2023	SANCY	MR PRABUDDHA KUMAR PRONOB CHAKRAVERTTY [SSH]	5	462,991	68.169
06 OCT 2023 - 09 OCT 2023	MNHLDG	MISS SOH ENG HOOI [DIR/CEO]	-150	361	0.088	10 OCT 2023 - 10 OCT 2023	SAPIND	MR KOH KOK HOOI [SSH]	1	6,662	9.154
13 OCT 2023 - 13 OCT 2023	MYEG	DATO' DR NORRAESAH BINTI HAJI MOHAMAD [DIR/ CEO]	-400	53,207	0.713	09 OCT 2023 - 09 OCT 2023	SAPIND	MR KOH KOK HOOI [SSH]	1	6,661	9.152
11 OCT 2023 - 11 OCT 2023	NATGATE	DATO' SERI WONG SIEW HAI [DIR/CEO]	20	6,070	0.293	11 OCT 2023 - 11 OCT 2023	SDS	DATO' ALBERT DING CHOO EARN [DIR/CEO]	-20	50	0.012
10 OCT 2023 - 10 OCT 2023	NESTLE	EMPLOYEES PROVIDENT FUND BOARD [SSH]	214	21,907	9.342	09 OCT 2023 - 09 OCT 2023	SEM	TAN SRI DATO' SERI VINCENT TAN CHEE YIOUN [SSH]	-2,000	311302	28.069
09 OCT 2023 - 09 OCT 2023	NESTLE	EMPLOYEES PROVIDENT FUND BOARD [SSH]	48	21,692	9.25	11 OCT 2023 - 11 OCT 2023	SIAB	DATO DR CHANG LIK SEAN [SSH]	-1,000	55084	11.25
06 OCT 2023 - 06 OCT 2023 05 OCT 2023 - 05 OCT 2023	NESTLE	EMPLOYEES PROVIDENT FUND BOARD [SSH] EMPLOYEES PROVIDENT FUND BOARD [SSH]	181 -479	21,643 21,463	9.23 9.152	09 OCT 2023 - 09 OCT 2023	SIME	EMPLOYEES PROVIDENT FUND BOARD [SSH]	3,227	989651	14.52
04 OCT 2023 - 04 OCT 2023	NESTLE	EMPLOYEES PROVIDENT FUND BOARD [SSH]	43	21,941	9.357	06 OCT 2023 - 06 OCT 2023 05 OCT 2023 - 05 OCT 2023	SIME	EMPLOYEES PROVIDENT FUND BOARD [SSH] EMPLOYEES PROVIDENT FUND BOARD [SSH]	2,687 2,729	986425 983688	14.473 14.433
10 OCT 2023 - 10 OCT 2023	NEXGRAM	TRAVIX DESIGN & RENOVATION SDN BHD [SSH]	-19,500	38,259	5.897	04 OCT 2023 - 04 OCT 2023	SIME	EMPLOYEES PROVIDENT FUND BOARD [SSH]	4,518	980959	14.393
10 OCT 2023 - 10 OCT 2023	ONEGLOVE	MR LOW BOK TEK [DIR/CEO]	15,208	207,210	46.964	03 OCT 2023 - 03 OCT 2023	SIME	EMPLOYEES PROVIDENT FUND BOARD [SSH]	3,000	976440	14.327
10 OCT 2023 - 10 OCT 2023	ONEGLOVE	MR LOW BOK TEK [SSH]	15,208	207,210	46.964	09 OCT 2023 - 09 OCT 2023	SIMEPLT	EMPLOYEES PROVIDENT FUND BOARD [SSH]	1,100	1018038	14.72
28 FEB 2023 - 11 MAY 2023	ORGABIO	DATIN LAI YOU MOOI [SSH]	401	154,287	62.25	05 OCT 2023 - 05 OCT 2023	SIMEPLT	EMPLOYEES PROVIDENT FUND BOARD [SSH]	495	1016938	14.705
28 FEB 2023 - 11 MAY 2023	ORGABIO	DATO' EAN YONG TIN SIN [DIR/CEO]	401	154,287	62.25	04 OCT 2023 - 04 OCT 2023	SIMEPLT	EMPLOYEES PROVIDENT FUND BOARD [SSH]	1,338	1016443	14.698
28 FEB 2023 - 11 MAY 2023 28 FEB 2023 - 11 MAY 2023	ORGABIO	DATO' EAN YONG TIN SIN [SSH] MISS EAN YONG SIK SIEW [SSH]	401	154,287 154,287	62.25 62.25	10 OCT 2023 - 10 OCT 2023 09 OCT 2023 - 09 OCT 2023	SIMEPROP	EMPLOYEES PROVIDENT FUND BOARD [SSH]	-12,743 -914	542079 554821	7.971 8.158
28 FEB 2023 - 11 MAY 2023	ORGABIO	MR EAN YONG HAN KHIAN [SSH]	401	154,287	62.24	06 OCT 2023 - 06 OCT 2023	SIMEPROP	EMPLOYEES PROVIDENT FUND BOARD [SSH] EMPLOYEES PROVIDENT FUND BOARD [SSH]	-914	555735	8.172
28 FEB 2023 - 11 MAY 2023	ORGABIO	MR EAN YONG HEN LOEN [DIR/CEO]	401	154,287	62.25	04 OCT 2023 - 04 OCT 2023	SIMEPROP	EMPLOYEES PROVIDENT FUND BOARD [SSH]	-1,000	557682	8.2
28 FEB 2023 - 11 MAY 2023	ORGABIO	MR EAN YONG HEN LOEN [SSH]	401	154,287	62.25	12 OCT 2023 - 12 OCT 2023	SKPRES	KUMPULAN WANG PERSARAAN (DIPERBADANKAN)	201	130252	8.337
28 FEB 2023 - 11 MAY 2023	ORGABIO	MR EAN YONG HIEN CHAL [SSH]	401	154,287	62.24	10 OCT 2023 - 10 OCT 2023	SKPRES	[SSH] EMPLOYEES PROVIDENT FUND BOARD [SSH]	210	136022	8.706
28 FEB 2023 - 11 MAY 2023	ORGABIO	MR EAN YONG HIEN VOON [DIR/CEO]	401	154,287	62.24	09 OCT 2023 - 09 OCT 2023	SKPRES	EMPLOYEES PROVIDENT FUND BOARD [SSH]	251	135812	8.693
28 FEB 2023 - 11 MAY 2023 10 OCT 2023 - 10 OCT 2023	ORGABIO	MR EAN YONG HIEN VOON [SSH]	401 -193	154,287 49,007	62.24 7.9	10 OCT 2023 - 10 OCT 2023	SKPRES	KUMPULAN WANG PERSARAAN (DIPERBADANKAN)	151	130051	8.324
09 OCT 2023 - 09 OCT 2023	ORIENT	EMPLOYEES PROVIDENT FUND BOARD [SSH] EMPLOYEES PROVIDENT FUND BOARD [SSH]	-193	49,007	7.931			[SSH]			
06 OCT 2023 - 06 OCT 2023	ORIENT	EMPLOYEES PROVIDENT FUND BOARD [SSH]	-261	49,255	7.94	09 OCT 2023 - 09 OCT 2023	SKPRES	KUMPULAN WANG PERSARAAN (DIPERBADANKAN) [SSH]	186	129900	8.314
05 OCT 2023 - 05 OCT 2023	ORIENT	EMPLOYEES PROVIDENT FUND BOARD [SSH]	4	49,517	7.982	09 OCT 2023 - 09 OCT 2023	SKYWLD	DATUK SERI NG THIEN PHING [DIR/CEO]	1,113	421891	42.189
06 OCT 2023 - 06 OCT 2023	PADINI	EMPLOYEES PROVIDENT FUND BOARD [SSH]	-58	38,080	5.788	09 OCT 2023 - 09 OCT 2023	SKYWLD	DATUK SERI NG THIEN PHING [SSH]	1,113	421891	42.189
05 OCT 2023 - 05 OCT 2023	PADINI	EMPLOYEES PROVIDENT FUND BOARD [SSH]	349	38,138	5.797	12 OCT 2023 - 12 OCT 2023	SMRT	MISS LIM KWEE YONG [DIR/CEO]	50	50	0.011
04 OCT 2023 - 04 OCT 2023	PADINI	EMPLOYEES PROVIDENT FUND BOARD [SSH]	212	37,790	5.744	12 OCT 2023 - 12 OCT 2023 12 OCT 2023 - 12 OCT 2023	SMRT	MISS NG KIT CHING [DIR/CEO] MR CHU KHEH WEE [DIR/CEO]	50 500	50 500	0.011
10 OCT 2023 - 10 OCT 2023		EMPLOYEES PROVIDENT FUND BOARD [SSH]	-8	7,651	12.596	12 OCT 2023 - 12 OCT 2023	SMRT	MR CHO KHEH WEE [DIR/CEO] MR MAHA RAMANATHAN PALAN [DIR/CEO]	2,685	2985	0.659
06 OCT 2023 - 06 OCT 2023 11 OCT 2023 - 13 OCT 2023	PANAMY PANSAR	EMPLOYEES PROVIDENT FUND BOARD [SSH] HIGHLINE SHIPPING SDN BHD [SSH]	11 933	7,659 30,674	12.608 6.531	12 OCT 2023 - 12 OCT 2023	SMRT	MR SUBRAMANIAN A/L AMAMALAY [DIR/CEO]	600	1782	0.393
11 OCT 2023 - 13 OCT 2023	PANJAR	PUAN NOORAINI BINTI MOHD YASIN [DIR/CEO]	-2	76	0.009	09 OCT 2023 - 13 OCT 2023	SOLUTN	ENCIK MOHD SHAHRIN BIN SAPARIN @ ABD RAHMAN	-600	454	0.094
09 OCT 2023 - 09 OCT 2023	PANTECH	PUAN NOORAINI BINTI MOHD YASIN [DIR/CEO]	-20	79	0.009	10 OCT 2023 - 12 OCT 2023	SPRITZER	[DIR/CEO] DATIN CHUA SHOK TIM @ CHUA SIOK HOON [SSH]	73	162971	51.231
09 OCT 2023 - 09 OCT 2023	PBBANK	EMPLOYEES PROVIDENT FUND BOARD [SSH]	2,490	2,979,266	15.35	10 OCT 2023 - 12 OCT 2023	SPRITZER	DATIN CHUA SHOK TIM @ CHUA SIOK HOON [SSH] DATO LIM A HENG @ LIM KOK CHEONG [DIR/CEO]	73	162971	51.231
06 OCT 2023 - 06 OCT 2023	PBBANK	EMPLOYEES PROVIDENT FUND BOARD [SSH]	1,500	2,976,776	15.34	10 OCT 2023 - 12 OCT 2023	SPRITZER	DATO LIM A HENG @ LIM KOK CHEONG [SSH]	73	162971	51.231
05 OCT 2023 - 05 OCT 2023	PBBANK	EMPLOYEES PROVIDENT FUND BOARD [SSH]	-5,200	2,975,276	15.33	10 OCT 2023 - 12 OCT 2023	SPRITZER	LANGIT MAKMUR SDN. BHD. [SSH]	73	101376	31.868
04 OCT 2023 - 04 OCT 2023	PBBANK	EMPLOYEES PROVIDENT FUND BOARD [SSH]	-1,888	2,980,476	15.35	10 OCT 2023 - 12 OCT 2023	SPRITZER	UNIKAMPAR CREDIT AND LEASING SDN. BHD. [SSH]	73	135594	42.624
03 OCT 2023 - 03 OCT 2023 02 OCT 2023 - 02 OCT 2023	PBBANK	EMPLOYEES PROVIDENT FUND BOARD [SSH] EMPLOYEES PROVIDENT FUND BOARD [SSH]	6,000	2,982,363 2,976,363	15.36 15.33	10 OCT 2023 - 12 OCT 2023	SPRITZER	UNIYELEE SDN. BHD. [SSH]	73	135594	42.624
02 OCT 2023 - 02 OCT 2023	PBBANK	EMPLOYEES PROVIDENT FUND BOARD [SSH] EMPLOYEES PROVIDENT FUND BOARD ("EPF BOARD")	-4,342 160	931,067	11.638	10 OCT 2023 - 12 OCT 2023	SPRITZER	YEE LEE CORPORATION BHD. [SSH]	73	101376	31.868
		[SSH]				10 OCT 2023 - 12 OCT 2023	SPRITZER SPRITZER	YEE LEE ORGANIZATION BHD. [SSH]	73 73	135594 135594	42.624
10 OCT 2023 - 10 OCT 2023	PETDAG	EMPLOYEES PROVIDENT FUND BOARD ("EPF BOARD") [SSH]	3	119,518	12.031	10 OCT 2023 - 12 OCT 2023 10 OCT 2023 - 12 OCT 2023	SPRITZER	YELETA HOLDINGS SDN. BHD. [SSH] YOUNG WEI HOLDINGS SDN. BHD. [SSH]	73 73	135594 135594	42.624
09 OCT 2023 - 09 OCT 2023	PETDAG	EMPLOYEES PROVIDENT FUND BOARD ("EPF BOARD")	23	119,515	12.03	05 OCT 2023 - 09 OCT 2023	SPRITZER	DATIN CHUA SHOK TIM @ CHUA SIOK HOON [SSH]	57	162898	51.208
06 OCT 2023 - 06 OCT 2023	PETDAG	[SSH] EMPLOYEES PROVIDENT FUND BOARD ("EPF BOARD")	97	119,492	12.028	05 OCT 2023 - 09 OCT 2023	SPRITZER	DATO LIM A HENG @ LIM KOK CHEONG [DIR/CEO]	57	162898	51.208
00 001 2020 - 00 001 2023	LIDAG	[SSH]		119,492	12.020	05 OCT 2023 - 09 OCT 2023	SPRITZER	DATO LIM A HENG @ LIM KOK CHEONG [SSH]	57	162898	51.208
05 OCT 2023 - 05 OCT 2023	PETDAG	EMPLOYEES PROVIDENT FUND BOARD ("EPF BOARD") [SSH]	41	119,395	12.018	05 OCT 2023 - 09 OCT 2023	SPRITZER	LANGIT MAKMUR SDN. BHD. [SSH]	57	101303	31.845
04 OCT 2023 - 04 OCT 2023	PETDAG	EMPLOYEES PROVIDENT FUND BOARD ("EPF BOARD")	8	119,354	12.014	05 OCT 2023 - 09 OCT 2023	SPRITZER	UNIKAMPAR CREDIT AND LEASING SDN. BHD. [SSH]	57	135521	42.601
		[SSH]				05 OCT 2023 - 09 OCT 2023	SPRITZER	UNIYELEE SDN. BHD. [SSH]	57	135521	42.601
10 OCT 2023 - 10 OCT 2023	PETGAS	EMPLOYEES PROVIDENT FUND BOARD [SSH]	-40	274,893	13.892	05 OCT 2023 - 09 OCT 2023	SPRITZER	YEE LEE CORPORATION BHD. [SSH]	57 57	101303	31.845
09 OCT 2023 - 09 OCT 2023 06 OCT 2023 - 06 OCT 2023	PETGAS PETGAS	EMPLOYEES PROVIDENT FUND BOARD [SSH] EMPLOYEES PROVIDENT FUND BOARD [SSH]	-6 -1,898	274,933 274,939	13.894 13.895	05 OCT 2023 - 09 OCT 2023 05 OCT 2023 - 09 OCT 2023	SPRITZER SPRITZER	YEE LEE ORGANIZATION BHD. [SSH] YELETA HOLDINGS SDN. BHD. [SSH]	57 57	135521 135521	42.601 42.601
05 OCT 2023 - 05 OCT 2023	PETGAS	EMPLOYEES PROVIDENT FUND BOARD [SSH] EMPLOYEES PROVIDENT FUND BOARD [SSH]	-1,898	276,837	13.995	05 OCT 2023 - 09 OCT 2023	SPRITZER	YOUNG WEI HOLDINGS SDN. BHD. [SSH]	57	135521	42.601
04 OCT 2023 - 04 OCT 2023	PETGAS	EMPLOYEES PROVIDENT FUND BOARD [SSH]	-173	276,889	13.993	12 OCT 2023 - 12 OCT 2023	SPSETIA	KUMPULAN WANG PERSARAAN (DIPERBADANKAN)	-1,800	399772	9.765
05 OCT 2023 - 05 OCT 2023	РНВ	MR TOH HONG CHYE [DIR/CEO]	200,000	1,422,736	13.148	11.007.0002 11.007.0002	CDOLLA		1 500	401570	0.000
05 OCT 2023 - 05 OCT 2023	РНВ	MR TOH HONG CHYE [SSH]	200,000	1,422,736	13.148	11 OCT 2023 - 11 OCT 2023	SPSETIA	KUMPULAN WANG PERSARAAN (DIPERBADANKAN) [SSH]	-1,500	401572	9.809

Disclaimer: The Information in Insider Activity is extracted from <u>www.shareinvestor.com/fundamental/insider_trades</u>. The information on this page is provided as a service to readers. It does not constitute financial advice and/or any investment recommendations. We assume no liability for damages resulting from or arising out of the use of such information. Whilst every effort is made to ensure accuracy, the information presented is not the official record of shareholder filings. Readers are advised to read the original filings on the Bursa Malaysia website at www.bursamalaysia.com

FRIDAY OCTOBER 20 2023 Invest | 33

Notice Period is 8th Oct							: – 14th Oct 2				
Effective Change Date	Stock Name	Buyer/ Seller Name [Classification]	Bought / (Sold) ['000] Total	No. of S After Tra Total		Effective Change Date	Stock Name	Buyer/ Seller Name [Classification]	Bought / (Sold) ['000] Total	No. of S After Trac Total	
10 OCT 2023 - 10 OCT 2023	SPSETIA	KUMPULAN WANG PERSARAAN (DIPERBADANKAN) [SSH]	-1,298	403072	9.85	10 OCT 2023 - 10 OCT 2023	тм	KUMPULAN WANG PERSARAAN (DIPERBADANKAN) (KWAP) [SSH]	-1,000	395160	10.299
09 OCT 2023 - 09 OCT 2023	SPSETIA	KUMPULAN WANG PERSARAAN (DIPERBADANKAN) [SSH]	-541	404369	9.882	06 OCT 2023 - 06 OCT 2023	ТМ	EMPLOYEE PROVIDENT FUND BOARD (EPF BOARD) [SSH]	1,672	654987	17.072
09 OCT 2023 - 09 OCT 2023	SSB8	MR CHAI THAM POH [DIR/CEO]	-1,000	5872	0.259	09 OCT 2023 - 09 OCT 2023	тм	KUMPULAN WANG PERSARAAN (DIPERBADANKAN)	-1,316	396160	10.325
10 OCT 2023 - 10 OCT 2023	SSF	ABDUL FATTAH BIN HAJI ABDULLAH [DIR/CEO]	300	300	0.038	11 OCT 2023 - 11 OCT 2023	TOCEAN	(KWAP) [SSH] ENCIK MUHAMMAD HARIZ BIN MOHD NADZMI [SSH]	-9	13282	20.404
10 OCT 2023 - 10 OCT 2023	SSF		-12,000	35520	4.44	11 OCT 2023 - 11 OCT 2023	TOCEAN	IBRONI SDN. BHD. [SSH]	-9	13282	20.404
10 OCT 2023 - 10 OCT 2023 10 OCT 2023 - 10 OCT 2023	SSF	ER KIAN HONG [DIR/CEO] KONG SAU KIAN [DIR/CEO]	300 300	300 300	0.038	11 OCT 2023 - 11 OCT 2023	TOCEAN	KUMPULAN KENDERAAN MALAYSIA BERHAD [SSH]	-9	13282	20.404
10 OCT 2023 - 10 OCT 2023	SSF	LIM SU MAY [DIR/CEO]	300	300	0.038	11 OCT 2023 - 11 OCT 2023	TOCEAN	NADI CORPORATION SDN. BHD. [SSH]	-9	13282	20.404
10 OCT 2023 - 10 OCT 2023	SSF	NG CHEE HOONG [DIR/CEO]	300	300	0.038	11 OCT 2023 - 11 OCT 2023	TOCEAN	NADICORP HOLDINGS SDN. BHD. [SSH]	-9	13282	20.404
10 OCT 2023 - 10 OCT 2023	SSF	WONG CHOONG LIAN [DIR/CEO]	-11,600	34480	4.31	11 OCT 2023 - 11 OCT 2023 06 OCT 2023 - 06 OCT 2023	TOCEAN	TRISILCO EQUITY SDN. BHD. [SSH] ENCIK MUHAMMAD HARIZ BIN MOHD NADZMI [SSH]	-9 -161	13282 13291	20.404
11 OCT 2023 - 12 OCT 2023	SUNCON	MADAM SARENA CHEAH YEAN TIH [SSH]	9,981	851521	66.042	06 OCT 2023 - 06 OCT 2023	TOCEAN	IBRONI SDN. BHD. [SSH]	-161	13291	20.417
11 OCT 2023 - 12 OCT 2023 11 OCT 2023 - 12 OCT 2023	SUNCON	MR ADRIAN CHEAH YEAN SUN [SSH] MR EVAN CHEAH YEAN SHIN [DIR/CEO]	9,981 9,981	851463 851477	66.038 66.039	06 OCT 2023 - 06 OCT 2023	TOCEAN	KUMPULAN KENDERAAN MALAYSIA BERHAD [SSH]	-161	13291	20.418
11 OCT 2023 - 12 OCT 2023	SUNCON	MR EVAN CHEAH YEAN SHIN [SSH]	9,981	851477	66.039	06 OCT 2023 - 06 OCT 2023	TOCEAN	NADI CORPORATION SDN. BHD. [SSH]	-161	13291	20.417
11 OCT 2023 - 12 OCT 2023	SUNCON	PUAN SRI DATIN SERI (DR) SUSAN CHEAH SEOK CHENG [SSH]	9,981	851534	66.043	06 OCT 2023 - 06 OCT 2023 06 OCT 2023 - 06 OCT 2023	TOCEAN	NADICORP HOLDINGS SDN. BHD. [SSH] TRISILCO EQUITY SDN. BHD. [SSH]	-161 -161	13291 13291	20.417
11 OCT 2023 - 12 OCT 2023	SUNCON	TAN SRI DATO' SERI DR JEFFREY CHEAH FOOK LING	9,981	851534	66.044	06 OCT 2023 - 06 OCT 2023	TOMEI	DATUK NG YIH PYNG [SSH]	225	83909	60.54
	000000		10	105060	0.77	06 OCT 2023 - 06 OCT 2023	TOMEI	NG YIH PYNG [DIR/CEO]	225	83909	60.54
10 OCT 2023 - 10 OCT 2023 06 OCT 2023 - 06 OCT 2023	SUNCON	EMPLOYEES PROVIDENT FUND BOARD [SSH] EMPLOYEES PROVIDENT FUND BOARD [SSH]	-12 -140	125969 125981	9.77 9.771	10 OCT 2023 - 10 OCT 2023	TOPGLOV	MR LIM HOOI SIN [DIR/CEO]	1,200	2923535	36.506
05 OCT 2023 - 05 OCT 2023	SUNCON	EMPLOYEES PROVIDENT FUND BOARD [SSH]	-82	126121	9.782	10 OCT 2023 - 10 OCT 2023	TOPGLOV	MR LIM HOOI SIN [SSH]	1,200	2923535	36.506
04 OCT 2023 - 04 OCT 2023	SUNCON	EMPLOYEES PROVIDENT FUND BOARD [SSH]	181	126202	9.788	10 OCT 2023 - 10 OCT 2023 10 OCT 2023 - 10 OCT 2023	TOPGLOV	MR LIM JIN FENG [SSH] PUAN SRI TONG SIEW BEE [SSH]	1,200	2823673 2923735	35.259 36.509
09 OCT 2023 - 09 OCT 2023	SUNMOW	MR KONG CHIONG UNG [DIR/CEO]	100	67429	28.824	10 OCT 2023 - 10 OCT 2023	TOPGLOV	TAN SRI DR LIM WEE CHAI [DIR/CEO]	1,200	2923735	36.51
09 OCT 2023 - 09 OCT 2023	SUNMOW	MR KONG CHIONG UNG [SSH]	100	67429	28.824	10 OCT 2023 - 10 OCT 2023	TOPGLOV	TAN SRI DR LIM WEE CHAI [SSH]	1,200	2923735	36.51
10 OCT 2023 - 10 OCT 2023 09 OCT 2023 - 09 OCT 2023	SUNWAY	EMPLOYEES PROVIDENT FUND BOARD [SSH] EMPLOYEES PROVIDENT FUND BOARD [SSH]	-10,136 -865	303361 313496	6.12 6.33	12 OCT 2023 - 12 OCT 2023	TWL	DATIN SEK CHIAN NEE [DIR/CEO]	128,088	1519717	31.481
06 OCT 2023 - 06 OCT 2023	SUNWAY	EMPLOYEES PROVIDENT FUND BOARD [SSH]	-4,707	314361	6.34	12 OCT 2023 - 12 OCT 2023	TWL	DATIN SEK CHIAN NEE [SSH]	128,088	1519717	31.481
05 OCT 2023 - 05 OCT 2023	SUNWAY	EMPLOYEES PROVIDENT FUND BOARD [SSH]	-300	319068	6.44	12 OCT 2023 - 12 OCT 2023	TWL	DATO TAN WEI LIAN [DIR/CEO]	128,088	1519717	31.481
04 OCT 2023 - 04 OCT 2023	SUNWAY	EMPLOYEES PROVIDENT FUND BOARD [SSH]	-3,400	319368	6.45	12 OCT 2023 - 12 OCT 2023 12 OCT 2023 - 12 OCT 2023	TWL	DATO TAN WEI LIAN [SSH] MISS TAN LEE CHIN [DIR/CEO]	128,088 128,088	1519717 1519717	31.481 31.481
09 OCT 2023 - 09 OCT 2023	SUPERLN	MR LIN PO-CHIH [DIR/CEO]	6	4500	2.835	12 OCT 2023 - 12 OCT 2023	TWL	MISS TAN LEE CHIN [SSH]	128,088	1519717	31.481
10 OCT 2023 - 12 OCT 2023 05 OCT 2023 - 05 OCT 2023	TAFI TAFI	DATO' SRI ONG CHEE KEAN [DIR/CEO]	50 191	1150 212706	0.303 56.06	12 OCT 2023 - 12 OCT 2023	TWL	TWL CAPITAL BERHAD [SSH]	128,088	1519717	31.481
05 OCT 2023 - 05 OCT 2023	TAFI	DATO' SRI WONG SZE CHIEN [DIR/CEO] DATO' SRI WONG SZE CHIEN [SSH]	191	212706	56.06	09 OCT 2023 - 12 OCT 2023	TWL	DATIN SEK CHIAN NEE [DIR/CEO]	128,988	1520617	31.5
10 OCT 2023 - 10 OCT 2023	TAKAFUL	EMPLOYEES PROVIDENT FUND BOARD [SSH]	1,669	111857	13.359	09 OCT 2023 - 12 OCT 2023	TWL	DATIN SEK CHIAN NEE [SSH]	128,988	1520617	31.5
05 OCT 2023 - 05 OCT 2023	TAKAFUL	EMPLOYEES PROVIDENT FUND BOARD [SSH]	2,227	110188	13.16	09 OCT 2023 - 12 OCT 2023 09 OCT 2023 - 12 OCT 2023	TWL	DATO TAN WEI LIAN [DIR/CEO] DATO TAN WEI LIAN [SSH]	128,988 128,988	1520617 1520617	31.5 31.5
11 OCT 2023 - 11 OCT 2023	TENAGA	KUMPULAN WANG PERSARAAN (DIPERBADANKAN) [SSH]	80	430167	7.43	09 OCT 2023 - 12 OCT 2023	TWL	MISS TAN LEE CHIN [DIR/CEO]	128,988	1520617	31.5
09 OCT 2023 - 09 OCT 2023	TENAGA	EMPLOYEES PROVIDENT FUND BOARD [SSH]	39	910650	15.74	09 OCT 2023 - 12 OCT 2023	TWL	MISS TAN LEE CHIN [SSH]	128,988	1520617	31.5
05 OCT 2023 - 05 OCT 2023	TENAGA	EMPLOYEES PROVIDENT FUND BOARD [SSH]	595	910611	15.73	09 OCT 2023 - 12 OCT 2023	TWL	TWL CAPITAL BERHAD [SSH]	128,988	1520617	31.5
04 OCT 2023 - 04 OCT 2023	TENAGA	EMPLOYEES PROVIDENT FUND BOARD [SSH]	888	910016	15.72	10 OCT 2023 - 10 OCT 2023	UMCCA	DATO' SRI TEE LIP SIN [DIR/CEO]	7	64463	30.731
09 OCT 2023 - 09 OCT 2023 09 OCT 2023 - 09 OCT 2023	TEOSENG	CW LAU & SONS SDN BHD [SSH] DATUK LAU JOO HONG [SSH]	100 100	161733 161733	55.136 55.136	10 OCT 2023 - 10 OCT 2023 10 OCT 2023 - 10 OCT 2023		MR TEE CHENG HUA [DIR/CEO] EMPLOYEES PROVIDENT FUND BOARD [SSH]	7 3,000	58311 105530	27.798 9.033
09 OCT 2023 - 09 OCT 2023	TEOSENG	EMERGING GLORY SDN BHD [SSH]	100	161733	55.136	09 OCT 2023 - 09 OCT 2023	UMW	EMPLOYEES PROVIDENT FUND BOARD [SSH]	1,795	102530	8.776
09 OCT 2023 - 09 OCT 2023	TEOSENG	LEONG HUP (MALAYSIA) SDN BHD [SSH]	100	161733	55.136	06 OCT 2023 - 06 OCT 2023	UMW	EMPLOYEES PROVIDENT FUND BOARD [SSH]	2,293	100735	8.622
09 OCT 2023 - 09 OCT 2023	TEOSENG	LEONG HUP INTERNATIONAL BERHAD [SSH]	100	161733	55.136	05 OCT 2023 - 05 OCT 2023	UMW	EMPLOYEES PROVIDENT FUND BOARD [SSH]	173	98442	8.426
09 OCT 2023 - 09 OCT 2023	TEOSENG	MR LAU JOO HAN [SSH]	100	161733	55.136	04 OCT 2023 - 04 OCT 2023	UMW	EMPLOYEES PROVIDENT FUND BOARD [SSH]	4,000	98269	8.411
09 OCT 2023 - 09 OCT 2023 09 OCT 2023 - 09 OCT 2023	TEOSENG	MR LAU JOO HENG [SSH]	100	161733 161733	55.136 55.136	05 OCT 2023 - 05 OCT 2023	UOADEV	EMPLOYEES PROVIDENT FUND BOARD ("EPF BOARD") [SSH]	42	304516	12.228
09 OCT 2023 - 09 OCT 2023	TEOSENG	MR LAU JUI PENG [DIR/CEO] MR LAU JUI PENG [SSH]	100	161733	55.136	04 OCT 2023 - 04 OCT 2023	UOADEV	EMPLOYEES PROVIDENT FUND BOARD ("EPF BOARD") [SSH]	48	304474	12.226
06 OCT 2023 - 06 OCT 2023	TEOSENG	CW LAU & SONS SDN BHD [SSH]	150	161633	55.102	10 OCT 2023 - 10 OCT 2023	UTDPLT	EMPLOYEES PROVIDENT FUND BOARD [SSH]	-78	26993	6.508
06 OCT 2023 - 06 OCT 2023	TEOSENG	DATUK LAU JOO HONG [SSH]	150	161633	55.102	09 OCT 2023 - 09 OCT 2023	UTDPLT	EMPLOYEES PROVIDENT FUND BOARD [SSH]	-8	27071	6.526
06 OCT 2023 - 06 OCT 2023	TEOSENG	EMERGING GLORY SDN BHD [SSH]	150	161633	55.102	06 OCT 2023 - 06 OCT 2023	UTDPLT	EMPLOYEES PROVIDENT FUND BOARD [SSH]	-57	27079	6.528
06 OCT 2023 - 06 OCT 2023	TEOSENG	LEONG HUP (MALAYSIA) SDN BHD [SSH]	150	161633	55.101	05 OCT 2023 - 05 OCT 2023	UTDPLT	EMPLOYEES PROVIDENT FUND BOARD [SSH]	-50	27135	6.542
06 OCT 2023 - 06 OCT 2023 06 OCT 2023 - 06 OCT 2023	TEOSENG	LEONG HUP INTERNATIONAL BERHAD [SSH] MR LAU JOO HAN [SSH]	150 150	161633 161633	55.102 55.102	04 OCT 2023 - 04 OCT 2023 10 OCT 2023 - 10 OCT 2023	UTDPLT	EMPLOYEES PROVIDENT FUND BOARD [SSH]	16 -84	27185 79523	6.554 7.218
06 OCT 2023 - 06 OCT 2023	TEOSENG	MR LAU JOO HENG [SSH]	150	161633	55.102	09 OCT 2023 - 09 OCT 2023	UWC	EMPLOYEES PROVIDENT FUND BOARD [SSH]	-321	79607	7.226
06 OCT 2023 - 06 OCT 2023	TEOSENG	MR LAU JUI PENG [DIR/CEO]	150	161633	55.102	06 OCT 2023 - 06 OCT 2023	UWC	EMPLOYEES PROVIDENT FUND BOARD [SSH]	40	79928	7.255
06 OCT 2023 - 06 OCT 2023	TEOSENG	MR LAU JUI PENG [SSH]	150	161633	55.102	05 OCT 2023 - 05 OCT 2023	UWC	EMPLOYEES PROVIDENT FUND BOARD [SSH]	60	79888	7.252
12 OCT 2023 - 12 OCT 2023	TIMECOM	KUMPULAN WANG PERSARAAN (DIPERBADANKAN) ("KWAP") [SSH]	52	110213	5.968	10 OCT 2023 - 11 OCT 2023	VSTECS	VSTECS HOLDINGS (SINGAPORE) LIMITED [SSH]	201	158371	44.417
10 OCT 2023 - 10 OCT 2023	TIMECOM	EMPLOYEES PROVIDENT FUND BOARD [SSH]	27,139	166151	8.996	10 OCT 2023 - 11 OCT 2023 09 OCT 2023 - 09 OCT 2023	VSTECS WASCO	VSTECS HOLDINGS LIMITED [SSH] DATO' SERI ROBERT TAN CHUNG MENG [DIR/CEO]	201 6,000	158371 329991	44.417 42.617
09 OCT 2023 - 09 OCT 2023	TIMECOM	EMPLOYEES PROVIDENT FUND BOARD [SSH]	1,554	139011	7.527	09 OCT 2023 - 09 OCT 2023	WASCO	DATO' SERI ROBERT TAN CHUNG MENG [SSH]	6,000	329991	42.617
10 OCT 2023 - 10 OCT 2023	TIMECOM	ENCIK AFZAL ABDUL RAHIM [DIR/CEO]	-67,500	482474	26.124	09 OCT 2023 - 09 OCT 2023	WASCO	MADAM PAULINE TAN SUAT MING [SSH]	6,000	320231	41.357
10 OCT 2023 - 10 OCT 2023 10 OCT 2023 - 10 OCT 2023	TIMECOM	ENCIK AFZAL BIN ABDUL RAHIM [SSH] GLOBAL TRANSIT INTERNATIONAL SDN BHD [SSH]	-67,500	482474 464023	26.124 25.125	09 OCT 2023 - 09 OCT 2023	WASCO	MR TONY TAN CHOON KEAT [SSH]	6,000	318064	41.077
10 OCT 2023 - 10 OCT 2023	TIMECOM	KHAZANAH NASIONAL BERHAD [SSH]	-67,500	659920	35.732	09 OCT 2023 - 09 OCT 2023	WASCO	TAN KIM YEOW SENDIRIAN BERHAD [SSH]	6,000	318064	41.077
10 OCT 2023 - 10 OCT 2023	TIMECOM		2,891	110161	5.965	11 OCT 2023 - 12 OCT 2023	WIDAD	TAN SRI MUHAMMAD IKMAL OPAT BIN ABDULLAH [SSH]	11,783	1167701	37.71
10 OCT 2023 - 10 OCT 2023	TIMECOM	("KWAP") [SSH] MEGAWISRA INVESTMENTS LTD. [SSH]	-67,500	468326	25.358	09 OCT 2023 - 09 OCT 2023	WIDAD	TAN SRI MUHAMMAD IKMAL OPAT BIN ABDULLAH [SSH]	-9,000	1155917	37.331
10 OCT 2023 - 10 OCT 2023	TIMECOM	MEGAWISRA SDN BHD [SSH]	-67,500	468326	25.358	06 OCT 2023 - 06 OCT 2023	WIDAD	TAN SRI MUHAMMAD IKMAL OPAT BIN ABDULLAH	-4,423	1164917	37.621
10 OCT 2023 - 10 OCT 2023	TIMECOM	MR PATRICK CORSO [DIR/CEO]	-67,500	474490	25.692	13 OCT 2023 - 13 OCT 2023	WOODLAN	[SSH] DATO' SERI MUN WENG SUM [DIR/CEO]	1	7145	17.861
10 OCT 2023 - 10 OCT 2023	TIMECOM	MR PATRICK CORSO [SSH]	-67,500	474490	25.692	13 OCT 2023 - 13 OCT 2023 13 OCT 2023 - 13 OCT 2023	WOODLAN	DATO' SERI MUN WENG SUM [SSH]	1	7145	17.861
06 OCT 2023 - 06 OCT 2023	TIMECOM	EMPLOYEES PROVIDENT FUND BOARD [SSH]	194	137458	7.443	10 OCT 2023 - 10 OCT 2023	WOODLAN	DATO' SERI MUN WENG SUM [DIR/CEO]	4	7144	17.858
10 OCT 2023 - 10 OCT 2023 09 OCT 2023 - 09 OCT 2023	TIMECOM	PULAU KAPAS VENTURES SDN BHD [SSH] KUMPULAN WANG PERSARAAN (DIPERBADANKAN)	-67,500 -183	464023 107270	25.125 5.808	10 OCT 2023 - 10 OCT 2023	WOODLAN	DATO' SERI MUN WENG SUM [SSH]	4	7144	17.858
		("KWAP") [SSH]				10 OCT 2023 - 10 OCT 2023	WPRTS	EMPLOYEES PROVIDENT FUND BOARD [SSH]	47	311086	9.123
05 OCT 2023 - 05 OCT 2023	TIMECOM	EMPLOYEES PROVIDENT FUND BOARD [SSH]	352	137264	7.432	10 OCT 2023 - 10 OCT 2023	YINSON	EMPLOYEES PROVIDENT FUND BOARD [SSH]	895	450430	15.496
06 OCT 2023 - 06 OCT 2023	TIMECOM	KUMPULAN WANG PERSARAAN (DIPERBADANKAN) ("KWAP") [SSH]	43	107453	5.818	09 OCT 2023 - 09 OCT 2023 06 OCT 2023 - 06 OCT 2023	YINSON YINSON	EMPLOYEES PROVIDENT FUND BOARD [SSH] EMPLOYEES PROVIDENT FUND BOARD [SSH]	2,000	453535 451535	15.603 15.534
04 OCT 2023 - 04 OCT 2023	TIMECOM	EMPLOYEES PROVIDENT FUND BOARD [SSH]	288	136911	7.413	05 OCT 2023 - 05 OCT 2023	YINSON	EMPLOYEES PROVIDENT FUND BOARD [SSH]	1,649	456024	15.688
12 OCT 2023 - 12 OCT 2023	тм	KUMPULAN WANG PERSARAAN (DIPERBADANKAN) (KWAP) [SSH]	-2,815	391345	10.2	06 OCT 2023 - 06 OCT 2023	YINSON	KUMPULAN WANG PERSARAAN (DIPERBADANKAN)	1,735	185010	6.364
11 OCT 2023 - 11 OCT 2023	тм	KUMPULAN WANG PERSARAAN (DIPERBADANKAN) (KWAP) [SSH]	-1,000	394160	10.273	04 OCT 2023 - 04 OCT 2023	YINSON	[SSH] EMPLOYEES PROVIDENT FUND BOARD [SSH]	-1,299	453855	15.614
09 OCT 2023 - 09 OCT 2023	тм	EMPLOYEE PROVIDENT FUND BOARD (EPF BOARD)	1,000	655987	17.098	10 OCT 2023 - 10 OCT 2023	YTL	UBS GROUP AG [SSH]	6,246	606182	5.529
		[SSH]									

Disclaimer: The Information in Insider Activity is extracted from <u>www.shareinvestor.com/fundamental/insider_trades</u>. The information on this page is provided as a service to readers. It does not constitute financial advice and/or any investment recommendations. We assume no liability for damages resulting from or arising out of the use of such information. Whilst every effort is made to ensure accuracy, the information presented is not the official record of shareholder filings. Readers are advised to read the original filings on the Bursa Malaysia website at www.bursamalaysia.com

INVESTOR RELATIONS





Affin Bank Berhad (AFFIN)

is pleased to announce that Affin Islamic Bank Berhad, a wholly-owned subsidiary of the Bank had on 18 October 2023 fully redeemed its AT1 Sukuk Wakalah of RM300 million in nominal value. The AT1 Sukuk Wakalah was issued on 18 October 2018 under the Sukuk Programme.



The Board of Directors of Kinergy Advancement Berhad (KAB) wishes to disclose further information on the announcement made on 18 October 2023 in respect of the HOA between KABEH with XSDIP, that the Company decided not to proceed with the Definitive Agreements

is a result of the performance within the terms of the Definitive Agreements has not met its intended purpose.



INVESTOR RELATIONS





READ MORE

The Board of Directors of **Malayan Banking Berhad (MAYBANK)** wishes to announce that the Company had on 19 October 2023 entered into a conditional share sale agreement with PNB in relation to the Proposed Acquisition.





The Board of Directors of Mi Technovation Berhad (MI) wishes to announce that Mi Semiconductor Pte. Ltd., a wholly-owned subsidiary of Mi Technovation, had on 19 October 2023, entered into an investment agreement with Xiaoshan Economic and **Technological Development Zone** Administration Committee to invest in a research, development and manufacturing facility for power module and devices in Xiaoshan, Hangzhou City which amounting to USD30.00 million (equivalent to approximately RM142 million).



YNH PROPERTY BHD

The Board of Directors of **YNH Property Berhad (YNHPROP)** wishes to announce that Kar Sin Berhad, the Vendor and Sunway Living Space Sdn Bhd, the Purchaser had on 12 October 2023

mutually agreed to extend the Conditional Period (as defined in the Sale and Purchase Agreement dated 12 May 2023) for a further one (1) month after expiry of the initial extension of two (2) months period, thereby extending the last day of the Conditional

Period to 12 November 2023 for YNH to fulfill all Conditions Precedent of the SPA.

