A Weekly e-Publication by SHAREINVESTOR.com



- 03 LEADERBOARD
- 05 COMPANY SPOTLIGHT
- 07 SHARIAH MOMENTUM UP STOCKS
- **09** UP TRENDING STOCKS
- 11 GROWTH STOCKS

- 13 DIVIDEND STOCKS
- 14 BROKERS' CALL
- 15 LONG COMPANIES
- 17 MARKET SENTIMENTS
- 21 REGIONAL MARKETS
- 22 BEHIND THE ACTION
- 27 FROM THE OBSERVER
- 31 INSIDER ACTIVITY
- 34 INVESTOR RELATIONS
- 36 CAREERS AT SHAREINVESTOR

Note From Publisher: For this issue, we don't have the usual Shariah Hot Stocks and Non-Shariah Hot Stocks pages. There were no stocks that met the Screener Criteria & Conditions on our stock market data analytics platform ShareInvestor WebPro.

Integrity

in our dealings



Invest with Knowledge

MARKET DATA ANALYTICS

& EDITORIAL Market Data Analyst Nickson Aw nickson.aw@shareinvestor.com

MARKETING COMMUNICATIONS

Marcomm Manager Danny Ng

CREATIVE & DESIGN

Manager	
Asst. Manager	
Web Developer	

IT APPS

Andric See Ivy Yap Nurul Atigah Aiman Jasmin Izwan Rusli

Project Manager

Sr. Software Engineer Software Engineer

Mohd. Oasem Lian Kok Keong

Amir Yusoff

FINANCE, ADMIN & HR | Shireen Goh

Manager Sn. Accounts Executive | Jessie Ho Accounts Assistant

SHAREINVESTOR HOLDINGS

- Chairman Group CEO Group COO Group CFO
- Patrick Daniel Christopher Lee Lim Dau Hee | Teo Siew May

| Ng Jin Yng

with others CORE VALUES **Relentless FOCUS on** SUCCESS through Customer our **People** Satisfaction GIVE A MAN A FISH AND YOU FEED HIM FOR A DAY; TEACH A MAN TO FISH AND YOU FEED HIM FOR A LIFETIME ShareInvestor Malaysia Sdn. Bhd. (200001023956) (526564-M) (Formerly known as SI Portal.com Sdn. Bhd.) Unit No. DF2-07-03A. Level 7, Persoft Tower, 6B Persiaran Tropicana, 47410 Petaling Jaya, Selangor Darul Ehsan. Hotline : 603 7803 1791 : 011 6343 8939 Mobile

Decisions through

Collective Leadership



www.Facebook.com/ShareInvestorMalaysia

www.ShareInvestorHoldings.com

: 603 7803 1792

Website : www.ShareInvestor.com.my

Fax

SHAREINVESTOR MEBPR

C² Chart is WebPro's new feature-packed technical analysis tool for the modern stock investor





CORPORATE

Director

Elizabeth Tan

Online IR

Letticia Wong

Manager

Manager

Sharon Lee

Account Manager

Heidee Ahmad

Coordinator

Watie Nordin

& EDITORIAL

Edward Stanislaus

edward@shareinvestor.com

SALES & MARKETING

elizabeth.tan@shareinvestor.com

letticia.wong@shareinvestor.com

sharon.lee@shareinvestor.com

MARKET DATA ANALYTICS

(marketdata.my@shareinvestor.com)

heidee.ahmad@shareinvestor.com

watie.nordin@shareinvestor.com

Silas Emmanuel Joseph silas.joseph@shareinvestor.com

MARKET DATA ANALYTICS

Market Data & Media Coordinator

Advertising & Sponsorship Sales

Managing Director (Malaysia) & Publisher

Over 100 Indicators

Select your preferred indicators to best suit your technical strategies

Drawing Tools Multiple drawing tools to easily identify chart patterns



Events Indicators

Key events can be pinned onto your charts for a better overview

Compare Tool

Conveniently compare multiple stock prices at the same time



III

Historical Data

Extract price data from over 30 years

Over 10 Chart Styles

Various charts to suit your preferred style

No App Needed

Access your charts from any computer or mobile



Easy Zoom

Intuitive zooming function on charts

LEADERBOARD

3

www.shareinvestor.com - market data at your fingertips



ShareInvestor WebPro (www.shareinvestor.com/my) Prices > Stock Prices > Bursa > click Stocks tab

- mouse over Ranking > select Top Active > all Shariah stocks are denoted with an [S] > mouse over Column Layout > select Edit Customs > select Name > select Volume > select Last Done Price > Mouse Over Column Layout > select Custom
- mouse over Ranking > select Top Turnover > all Shariah stocks are denoted with an [S] > mouse over Column Layout > select Edit Customs > select Name > select Last Done Price > select Value > Mouse Over Column Layout > select Custom

Shariah Top Actives (as at Yesterday)

Name	Price (RM)	Volume
TOPGLOV [S]	0.975	867,958
YONGTAI [S]	0.085	750,048
DNEX [S]	0.840	727,800
LGMS [S]	0.780	683,919
MNC [S]	0.015	543,888
JADEM [S]	0.900	358,095
YEWLEE [S]	0.290	264,265
WIDAD [S]	0.360	249,075
MQTECH [S]	0.040	214,739
MYEG [S]	0.870	212,382

Top Gainers (over 5 Trading days as at Yesterday)

Name	Price (RM)	Change (RM)
NESTLE	140.000	+7.500
CARZO	1.820	+0.200
QL	5.150	+0.200
EUROSP	1.260	+0.160
TOYOVEN	0.605	+0.110
YNHPROP	3.210	+0.100
MISC	7.270	+0.090
PETGAS	16.580	+0.080
RAPID	12.540	+0.080
MGRC	0.715	+0.075

Top Losers (over 5 Trading days as at Yesterday)

Name	Price (RM)	Change (RM)
BKAWAN	23.740	-3.100
MPI	29.700	-2.940
HENGYUAN	4.860	-1.340
KLK	24.040	-1.100
PETRONM	6.360	-0.980
HARTA	2.860	-0.890
MSC	2.480	-0.810
VITROX	7.140	-0.710
KESM	6.900	-0.600
GENTING	4.620	-0.580

- mouse over Ranking > select Top Gainers (Over 5 Trading Days) > mouse over Column Layout > select Edit Customs
 select Name > select Last Done Price > select 5 Days Change > select 5 Days % Change > Mouse Over Column Layout > select Custom
- 4. mouse over Ranking > select Top Losers (Over 5 Trading Days)
- 5. mouse over Ranking > select Top % Gainers (Over 5 Trading Days)
- 6. mouse over Ranking > select Top % Losers (Over 5 Trading Days)

Name	Price (RM)	Value (RM)
TOPGLOV [S]	0.975	85,910,665
PMETAL [S]	4.930	71,317,219
DNEX [S]	0.840	63,637,708
PCHEM [S]	9.630	56,754,650
LGMS [S]	0.780	55,600,867
TENAGA [S]	8.400	54,424,338
KLK [S]	24.040	36,268,036
JADEM [S]	0.900	32,663,610
HARTA [S]	2.860	31,249,919
INARI [S]	2.650	27,286,755

Shariah Top Turnover (as at Yesterday)

Top % Gainers (over 5 Trading days as at Yesterday)

Name	Price (RM)	Change (%)
ETH	0.165	+65.00
IQZAN	0.045	+50.00
GOCEAN	0.020	+33.33
TALAMT	0.025	+25.00
TOYOVEN	0.605	+22.22
XOXTECH	0.035	+16.67
EUROSP	1.260	+14.55
AMLEX	0.400	+14.29
EATECH	0.040	+14.29
SAPRES	0.320	+14.29

Top % Losers	over 5 Trading days as at Y	(esterday)

Name	Price (RM)	Change (%)
SAMAIDEN	0.605	-45.00
FINTEC	0.010	-33.33
MLAB	0.020	-33.33
NEXGRAM	0.010	-33.33
VERTICE	0.100	-31.03
RAMSSOL	0.290	-27.50
MQTECH	0.040	-27.27
PWORTH	0.115	-25.81
ALAM	0.030	-25.00
AT	0.015	-25.00

Disclaimer: The information on this page is provided as a service to readers. It does not constitute financial advice and/or any investment recommendations. Past performance is not indicative of future results. We assume no liability for damages resulting from or arising out of the use of such information. It would be best if you did your own research to make your personal investment decisions wisely or consult a licenced investment advisor.







StromWatch Asia Tele : +65.9817.3378 Email : II.stromasia@gmail.com <u>WWW.STROMWATCH.SWISS</u>

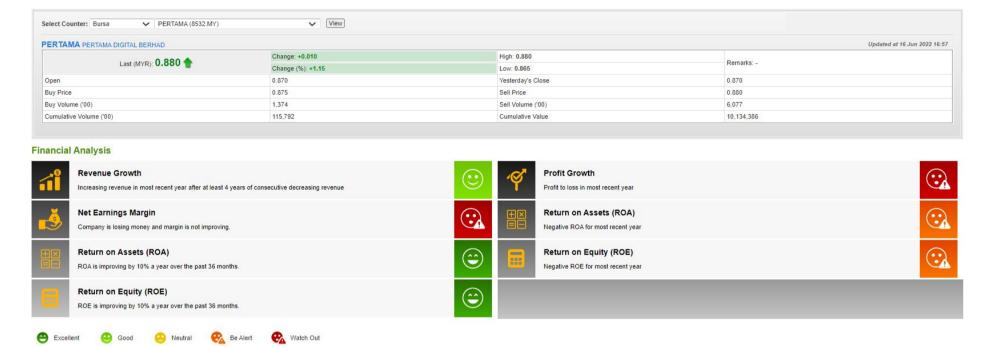


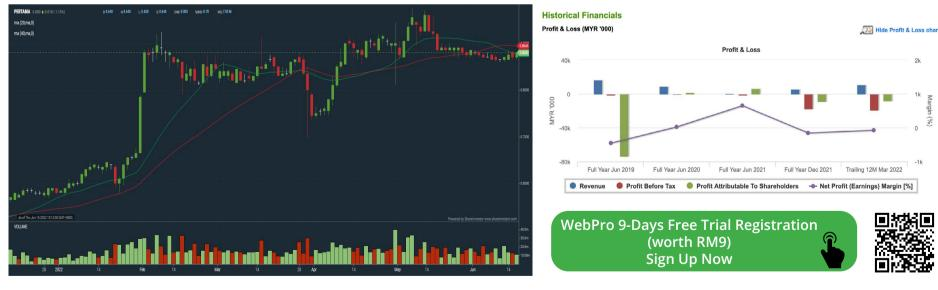
COMPANY SPOTLIGHT

COMPANY BACKGROUND

Pertama Digital Berhad, formerly Sinotop Holdings Bhd, is an investment holding company primarily engaged in fabric production. Beginning in 2020, with the name change, Pertama Digital has pivoted to investing in fintech and govtech companies that provide solutions in the digital and mobile space. Its subsidiaries Television Airtime Services Sdn Bhd (TAS) and Dapat Vista Sdn Bhd, operate MyPay, a mobile payments app; eJamin, a digital court bail payment system; mySMS, a messaging service used by government agencies, and Mypay, a Coin Deposit operation.







Key Statistics with Total Shareholder Returns

Total Shareholder Return Total Shareholder Return Period 5 Days Short Term Retur 10 Day -0.040 20 Day 3 Month +0.025 6 Month +0.315 1 Yea +0.400 +0.310 +0.660 Long Terr 5 Year +0.215



Disclaimer: The information on this page is provided as a service to readers. It does not constitute financial advice and/or any investment recommendations. Past performance is not indicative of future results. We assume no liability for damages resulting from or arising out of the use of such information. It would be best if you did your own research to make your personal investment decisions wisely or consult a licenced investment advisor.

+1.73 %

4.35 %

+2.92 %

+55.75 %

+83.33 %

+54.39 9

+300.00 %

+32.33 %

+5.76 %

Live deliciously.

From the first toast to the final bite, savor every moment with Sub-Zero, the refrigeration specialist, and Wolf, the cooking specialist. Entertain more often with thoughtfully designed, innovative appliances crafted to last for decades of beautiful, memorable meals.

Refrigeration. Cooking

SUB*ZERO

FRIDAY JUN 17, 2022 Invest

XTRA :

....

a mai

Exclusively available at XTRA FURNITURE SDN BHD, The Gardens Mall, Mid Valley City, 2nd Floor Unit, S236 & 237 (isetanside) kitchen@xtrafurniture.com |

SHARIAH MOMENTUM UP STOCKS

Price & Volume Distribution Charts (as at Yesterday)

DEFINITION: Shariah compliant stocks with Technical Analysis showing Bullish Momentum and Price Uptrend. The share price closed at the highest price yesterday. The typical price was higher than the previous day's typical price.

CHART GUIDE: Volume Distribution Chart is a statistical interpretation of the current sentiment on each stock in graphical format. The highest bar categorized as >150k is likely to be traded by institutions or super dealers, while the lowest bar categorized as <15k usually represents retail investors. "Buy Up" refers to more buyers snatching up the lots queued at selling price. "Sell Down" refers to sellers selling their shares to the buying queue.



ShareInvestor WebPro > Screener > Market Screener (FA & TA)>select BURSA>add criteria A. Criteria

- > click Add Criteria Fundamental Analysis Conditions tab >select (i) Revenue • Technical Analysis Conditions tab select (ii) Average Volume Prices & Other Conditions tab > select (iii) Last Done Price
- Prices & Other Conditions tab > select (iv) Is Shariah Compliant Technical Analysis Conditions tab select (v) RSI Overbought
- Technical Analysis Conditions tab select (vi) Moving Average **Below Close**
- Technical Analysis Conditions tab select (vii) CCI Overbought

B. Conditions (Criteria Filters)

- 1. Revenue ("000) select (more than) type (1) for the past select (1) financial year(s)
- 2. Average Volume type (1) days average volume greater than type
- 3. Last Done Price select (more than) type (0.3)
- 4. Is Shariah Compliant select Yes 5. RSI Overbought – select RSI 1 above 99 for 1 days
- 6. Moving Average Below Close select (MA) type (10) below close price for type (1) days

WIDAD (0162.MY)

> 150k

SD

BU

- 7. CCI Overbought select CCI (2) above (0) for (1) days
- > click Save Template > Create New Template type
- (Shariah Momentum Up Stocks) > click Create click Save Template as > select Shariah Momentum

Invest

Technical Analysis

7

- Up Stocks > click Save > click Screen Now (may take a few minutes)
- Sort By: Select (Vol) Select (Desc) Mouse over stock name > Charts > click C² Charts tab
- or Volume Distribution

Analysis

16-Jun-22 4:50PM

15:00 - 17:00hr

13:00 - 15:00hr

11:00 - 12:30hr





Per SD < 15kBU المراب المراب الترييس المالية المرابع ا Ő

Fransaction Value 09:00 - 11:00hr SD 50~150k BU SD 15~50k BU 1000 1500 2000 500 Number of Lots (x100 Lots)

TOYO VENTURES HOLDINGS BERHAD (7173) C² Chart





V.S INDUSTRY BERHAD (6963)







Disclaimer: The information on this page is provided as a service to readers. It does not constitute financial advice and/or any investment recommendations. Past performance is not indicative of future

Analysis

Analysis


SHAREINVESTOR WEBPR

Smiley Grid

Are you struggling to analyse financial information? Do you find financial data overwhelming?

Worry not, introducing our NEW feature, Smiley Grid

Smiley Grid makes the Factsheet fast and easy to understand. It is a shortcut where key financial data have now been interpreted for you, and presented in easy-to-understand, colour coded icons.



With just a glance, you can easily identify strong or weak areas of a particular counter.

We do the analysis so you can make faster decisions.

Financial	Analysis			
	Revenue Growth Decreasing revenue in last 3 years		Ý	Profit Growth Increasing profit in latest year (with last 2 profitable years)
-MOQ	Piotroski F Score The company has above average financial strength (Piotroski F-Score of 6-7)	\odot	0	Debt to Cashflow High debt to cash flow for most recent year
	Free Cash Flow Negative free cash flow for two years or more		×	Gross Profit Margin Consistently good gross profit margin of 20%-40% for 3 years
	Net Earnings Margin High net profit margin of at least 20% for most recent year	٢	ġ	Net Earnings Margin Net profit margin is decreasing by 5% a year over the past 60 months.

Sign up for our 9 Days Free Trial and give it a try

9-Days FREE TRIAL WORTH (RM 9)

UP TRENDING STOCKS

FRIDAY JUN 17, 2022

Price & Volume Distribution Charts (Over 5 trading days as at Yesterday)

DEFINITION: Stocks with Technical Analysis showing Bullish Momentum and Price Uptrend

CHART GUIDE: Volume Distribution Chart is a statistical interpretation of the current sentiment on each stock in graphical format. The highest bar categorized as >150k is likely to be traded by institutions or super dealers, while the lowest bar categorized as <15k usually represents retail investors. "Buy Up" refers to more buyers snatching up the lots queued at selling price. "Sell Down" refers to sellers selling their shares to the buying queue.



ShareInvestor WebPro > Screener > Market Screener (FA & TA) > select BURSA > add criteria A. Criteria > click Add Criteria

Fundamental Analysis Conditions tab >select (i) Revenue
Technical Analysis Conditions tab select (ii) Moving Average Below Close
Technical Analysis Conditions tab select (iii) Average Volume
Prices & Other Conditions tab > select (iv) Last Done Price
Technical Analysis Conditions tab select (v) Moving Average Below Close
Technical Analysis Conditions tab select (v) Moving Average Below Close
Technical Analysis Conditions tab select (v) Moving Average Bullish Crossover

- B. Conditions
 1. Revenue select (more than) type (1) for the past select (1) financial year(s)
- Moving Average Below Close select (MA) type (20) below close price for type (1) days
 Average Volume - type (5) days average volume type (10000) lots
- Last Done Price select (more than) type (0.3)
 Moving Average Below Close select (MA) type (10) below close price for type (1) days

6. Moving Average Bullish Crossover - select (MA) type (5) crossed above select (MA) type (10)

PERTAMA (8532.MY)

> click Save Template > Create New Template type (Non-Shariah Up-Trending Stocks) > click Create Click Save Template As > select Non-Shariah Up Trending Stocks > click Save

> click Screen Now (may take a few minutes) Sort By: Select (Vol) Select (Desc)

Inve

Technical Analysis

9

Mouse over stock name > Charts > click C² Charts tab or Volume Distribution

PERTAMA DIGITAL BERHAD (8532)



Today SD 1 day ago 150k BU Transaction Value 2 days ago 3 days ago SD 50~150k BU 4 days ago SD $15 \sim 50k$ BU Per SD < 15k BU 1000 2000 3000 4000 0 Number of Lots (x100 Lots)

MSIAN GENOMICS RES CENTRE BERHAD (0155)

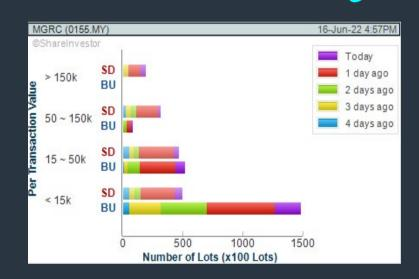


BUY



SELL

HOLD

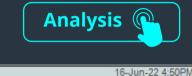


Disclaimer: The information on this page is provided as a service to readers. It does not constitute financial advice and/or any investment recommendations. Past performance is not indicative of future results. We assume no liability for damages resulting from or arising out of the use of such information. It would be best if you did your own research to make your personal investment decisions wisely or consult a licenced investment advisor.

CHECK OUT SHAREINVESTOR BROKERS' CALL

Weekly Buy/Sell/Hold calls from leading Malaysian Brokerages.

Go To Brokers' Call



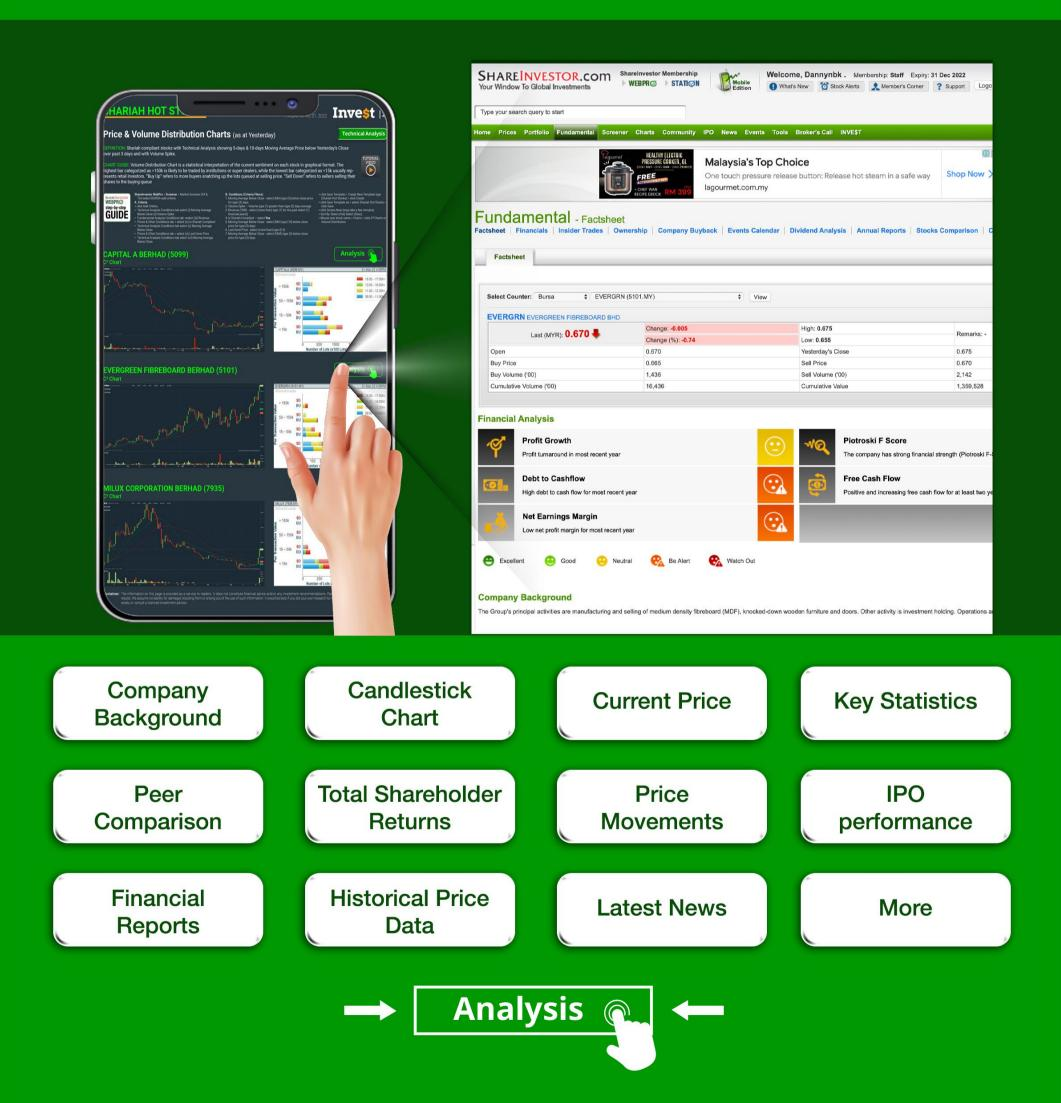
Analysis

FRIDAY JUN 17, 2022 Invest | 10

COMPANY ANALYSIS AT YOUR FINGERTIPS

Click the Analysis buttons to access the Factsheets of any company featured on the Hot Stocks, Momentum-Up, Up-Trending, Growth and Dividend Stocks pages.

Invest with knowledge



<u>GROWTH STOCKS</u>

Price & Total Shareholder Return (as at Yesterday)

DEFINITION: Company revenue is growing and making good quality of earnings with positive Free Cash Flow.

CHART GUIDE: Total Shareholder Return (TSR) combines share price appreciation and distributions paid to show the total return to the shareholder expressed as a percentage.



ShareInvestor WebPro > Screener > Market Screener (FA & TA) > select BURSA > add criteria A.Criteria

- 1. Fundamental Analysis Conditions tab >select (i) Free Cash Flow, (ii) Revenue Growth, (iii) Gross Profit (Earnings) Margin, (iv) Quality of Earnings, (v) Total Shareholder Returns,
- > click Add Criteria 2. Fundamental Analysis Conditions tab >select (vi) Total Shareholder Returns > click Add Criteria

B.Conditions (Criteria Filters)

- 1.Free Cash Flow select (more than) type (1) for the past select (1) financial year(s)
- 2.Revenue Growth select (more than) type (1) for the past select (1) financial year(s) 3.Gross Profit (Earnings) Margin - select (more than) type (30) % for
- the past select (1) financial year(s) 4. Quality of Earnings - select (more than) type (1) for the past select
- (1) financial year(s) 5.Total Shareholder Return – select (more than) type (5) % for the
- past select (3) financial year(s) 6.Total Shareholder Return – select (more than) type (5) % for the
- past select (5) financial year(s)

- > click Save Template > Create New Template type (Growth Companies) > click Create > click Save Template as > select Growth Companies >
- click Save > click Screen Now (may take a few minutes) > Sort By: Select (Revenue Growth) Select (Desc)
- > Mouse over stock name > Factsheet > looking for **Total Shareholder Return**

Analysis

PETRONAS CHEMICALS GROUP BERHAD (5183)



TA ANN HOLDINGS BERHAD (5012)



NEGRI SEMBILAN OIL PALMS BERHAD (2038)







Period		Dividend Capital Received Appreciation		Total Shareholder Return	
	5 Days		-0.220	1	-2.23 %
Short Term Return	10 Days	-	-0.430		-4.27 %
	20 Days	2	-0.350		-3.51 %
	3 Months	2	+0.320	1	+3.44 %
Medium Term Return	6 Months	0.230	+1.020	-	+14.52 %
	1 Year	0.560	+1.616		+27.15 %
	2 Years	0.680	+3.207		+60.52 %
Long Term Return	3 Years	0.860	+1.369	_	+26.98 %
	5 Years	1.450	+2.565		+56.83 %
Annualised Return	Annualised	-		-	+9.42 %

Period		Dividend Capital Received Appreciation		Total Shareholder Return		
	5 Days	-	-0.710	-	-14.12 %	
Short Term Return	10 Days	0.100	-0.840		-10.89 %	
	20 Days	0.100	-1.140	-	-19.05 %	
	3 Months	0.100	-0.870		-11.42 %	
Medium Term Return	6 Months	0.350	+0.930		+37.76 %	
	1 Year	0.450	+1.640		+77.99 %	
	2 Years	0.600	+1.890		+102.47 9	
Long Term Return	3 Years	0.650	+2.010		+115.15 9	
	5 Years	0.800	+0.780		+44.63 %	
Annualised Return	Annualised				+7.66 %	

Period		iod Dividend Capital Received Appreciation		Total Shareholder Return	
	5 Days	0.100	-0.150	1	-1.28
Short Term Return	10 Days	0.100	-0.200	1	-2.53
	20 Days	0.100	-0.100		-
	3 Months	0.100	+0.190		+8.1
Medium Term Return	6 Months	0.100	+0.630		+23.4
	1 Year	0.280	+0.815	-	+37.3
	2 Years	0.340	+1.115	_	+55.2
Long Term Return	3 Years	0.360	+0.522	-	+27.3
	5 Years	0.500	-0.156		+8.8
Annualised Return	Annualised	-	- 3	1	+1.7



Analysis



Invest |11

Disclaimer: The information on this page is provided as a service to readers. It does not constitute financial advice and/or any investment recommendations. Past performance is not indicative of future

Stock Scanning

Technical Analysis

 (TA) Market Scanner
 Fundamental Analysis
 (FA) Market Scanner

Monitoring

→Portfolio
 →Stock Alerts
 →Price Spread
 Calculator

Market Data

Professional

Invest |12

FRIDAY JUN 17, 2022

BURSASTATION

→Equities
→Derivatives

Charts

 →Intraday Charts
 →Interactive Charts
 →Historical Charts
 →Volume Distribution Charts Be The Intelligent Investor

Analyse.

Scan.

Chart.

Fundamentals

→Factsheets
 →Financials
 →Insider Trades





- →Streaming Prices
- →Time & Sales
- Trade Summary Matrix
- ➡5 Levels Market Depth
- Historical Price Download

Brought to you as a collaborative effort by ShareInvestor and Bursa Malaysia, **BursaStation Professional** is designed with you, the user, in mind, as a user-friendly yet full of powerful features that will appeal to investors/traders who need instant access to fundamental, technical, and trading data, anytime, anywhere. **BursaStation Professional** is a state-of-the-art Stock Market Tracker with Charting Software that places in your hands the power to make better investment decisions.

CLICK HERE TO START YOUR 14-DAYS FREE TRIAL

DIVIDEND STOCKS

Price & Total Shareholder Return (as at Yesterday)

DEFINITION: Company is paying out dividend with low or moderate leverage.

CHART GUIDE: Total Shareholder Return (TSR) combines share price appreciation and distributions paid to show the total return to the shareholder expressed as a percentage.





ShareInvestor WebPro > Screener > Market Screener (FA & TA) > select BURSA > add criteria A. Criteria > click Add Criteria

- Fundamental Analysis Conditions tab >select (i) Dividend Yield Fundamental Analysis Conditions tab >select (ii) Dividend Payout
- (Historical) Fundamental Analysis Conditions tab >select (iii) Total Debt To
- Fundamental Analysis Conditions tab >select (iv) Total Share-
- holder Returns
- Fundamental Analysis Conditions tab >select (v) Total Share-
- holder Returns Fundamental Analysis Conditions tab / >select (vi) CAGR of Dividend Per Share
- Per Share **B. Conditions (Criteria Filters)** 1. Dividend Yield - select (more than) type (1) % for the past select (1)

• Fundamental Analysis Conditions tab >select (vii) CAGR of Dividend

- 2. Dividend Payout (Historical) select (between) type (0.5) to type (1) times for the past select (1) financial year(s)
- 3. Total Debt to Equity select (less than) type (1) for the past select (1) financial year(s)
- 4. Total Shareholder Return - select (more than) type (5) % for the past select (3) financial year(s)

FPI (9172.MY)

Period

5. Total Shareholder Return - - select (more than) type (5) % for the past select (5) financial year(s)



UNITED PLANTATIONS BERHAD (2089)



FORMOSA PROSONIC INDUSTRIES (9172)

C² Chart



UCHI TECHNOLOGIES BERHAD (7100)

C² Chart



Period		Dividend Received	Capital Appreciation	Total Shareholder R	eturn
	5 Days		-0.140	1	-0.96
Short Term Return	10 Days	1	-0.120	1	-0.83
	20 Days		-0.020		-0.14
	3 Months	0.850	-0.399		+3.04
Medium Term Return	6 Months	0.850	+0.727		+11.5
	1 Year	1.150	+0.905	-	+15.2
	2 Years	2.000	+1.733	_	+29.4
Long Term Return	3 Years	3.350	+2.280		+46.3
	5 Years	6.250	+2.482		+73.1
Annualised Return	Annualised			-	+11.6



Analysis

	5 Days		-0.280	•	-8.97 %
Short Term Return	10 Days		-0.350	•	-10.97 %
	20 Days		-0.340		-10.69 %
	3 Months	0.200	-0.600		-11.63 %
Medium Term Return	6 Months	0.200	-0.710		-14.37 %
	1 Year	0.200	-0.080	1	+4.11 %
	2 Years	0.340	+1.460	_	+130.43 %
Long Term Return	3 Years	0.450	+1.130	_	+92.40 %
	5 Years	0.630	+1.940		+285.56 %
Annualised Return	Annualised	-	-		+30.98 %

UCHITEC (7100.MY) Total Shareholder Return Period Dividend Capital -0.050 -1.62 % 5 Days 10 Days -0.080 -2.56 % 20 Days +0.040 +1.33 % +0.110 +3.75 % 3 Month -0.090 6 Month 0.090 1 Year 0.185 -0.150 +1.10 % 2 Years 0.345 +0.440 +30.19 % 3 Years 0.490 +0.150 +22.15 % 5 Years 0.890 +1.402 +139.93 % +19.13 %

(30) % for the past select (5) financial year(s) 7. CAGR of Dividend Per Share - – select (more than)

type (1) % for the past select (5) financial year(s)

> click Save Template > Create New Template type (Dividend Companies) > click Create

click Screen Now (may take a few minutes)

Total Shareholder Return

> Sort By: Select (Dividend Yield) Select (Desc) > Mouse over stock name > Factsheet > looking for

> click Save Template as > select Dividend Companies >

Analysis



Invest |13

Fundamental Analysis

BROKERS' CALL

Week: 10 Jun - 16 Jun 2022

FRIDAY JUN 17, 2022 Invest | 14

Week. TO Jun - To Jun 2022		More Bro	okers' Call 🌘
APEX See More	Call	Target Price	Release Date
Top Glove Corporation Bhd (7113)	SELL	RM1.10	10 Jun 2022
AMINVESTMENT BANK See More	Call	Target Price	Release Date
Top Glove Corporation Bhd (7113)	HOLD	RM1.08	10 Jun 2022
Bermaz Auto Berhad (5248)	BUY	RM2.25	14 Jun 2022
BIMB SECURITIES SDN BHD See More	Call	Target Price	Release Date
Top Glove Corporation Bhd (7113)	SELL	RM1.00	10 Jun 2022
MY E.G. Services Berhad (0138)	BUY	RM1.45	13 Jun 2022
Reservoir Link Energy Bhd (0219)	BUY	RM0.52	15 Jun 2022
CGS CIMB See More	Call	Target Price	Release Date
Bermaz Auto Berhad (5248)	ADD	RM2.40	14 Jun 2022
Astro Malaysia Holdings Berhad (6399)	ADD	RM1.45	15 Jun 2022
KENANGA See More	Call	Target Price	Release Date
Bermaz Auto Berhad (5248)	OUTPERFORM	RM2.30	14 Jun 2022
KESM Industries Berhad (9334)	MARKET PERFORM	RM7.50	15 Jun 2022
Pestech International Berhad (5219)	OUTPERFORM	RM0.66	16 Jun 2022
MALACCA SECURITIES SDN BHD See More	Call	Target Price	Release Date
Supercomnet Technologies Berhad (0001)	BUY	RM1.51	10 Jun 2022
MIDF See More	Call	Target Price	Release Date
Scientex Packaging (Ayer Keroh) Berhad (8125)	BUY	RM2.83	13 Jun 2022
Pharmaniaga Berhad (7081)	BUY	RM0.91	14 Jun 2022
Cahya Mata Sarawak Berhad (2852)	BUY	RM1.37	16 Jun 2022
UOB KAYHIAN See More	Call	Target Price	Release Date
British American Tobacco (Malaysia) Berhad (4162)	BUY	RM16.05	13 Jun 2022
Scientex Berhad (4731)	HOLD	RM3.92	14 Jun 2022
RCE Capital Berhad (9296)	BUY	RM1.94	15 Jun 2022

LONG COMPANIES

DEFINITION: Top 10 stocks with Technical Analysis plus Pattern Matching by 60 pre-defined indicators by the system showing a higher probability of bullish sentiment on the share price.



╘

ShareInvestor WebPro > Screener > Predefined TA Screens > select market BURSA > Most Long Signals > click Scan Results or mouse over each company

CAELY HOLDINGS BERHAD (7154.MY) M

CAELY

Price updated at	16 Jun 20)22 16:52					
Last: 0.390	Change:	-0.035	5	Volume: 11,938			
Last: 0.390	Change	(%): -8.	24	Range: 0.385 - 0.435			
TA Scanner Results based on historical data up to 16 Jun 2022							
Condition	ı	Signal		Explanation			
Bollinger Band: Bull Term Volatility Brea Trending		Long	band(33,1). 2. Volume a	ce above upper bollinger above average volume(50). volume(50) is above 300,000.			
DM: Bullish Directional Movement		Long	-DI(14) crossed below +DI(14)				
MA: Bullish Price Crossover		Long	the last 1 d 2. Previous	ce crossed above MA(40) within ay. day close price is below the the last 5 days			
MACD: Bullish MACD Crossover		Long	MACD(12,2	2,26) diff line crossed above the (6) signal line. istogram(12,26) is above 0.			
Parabolic SAR: Bea Parabolic SAR Reve		Neutral	1 day ago f	c SAR 1 day ago above close price or the last 5 days. c SAR below close price			
Volume: Volume Spike		Long	1. Volume i	s more than 500% above average			

volume(10).

2. Volume above 200000. 3. Close price above 0.10

LFE CORPORATION BERHAD (7170.MY) M

LFECORP

Price updated at 16 Jun 2022 16:59

Last: 0.105	Change: -0.020	Volume: 2,180				
Last: 0.103	Change (%): -16.00	Range: 0.105 - 0.120				
TA Scanner Results based on historical data up to 16 Jun 2022						

Condition	Signal	Explanation			
Bollinger Band: Bullish Lower Bollinger Band Support	Long	 Low 1 day ago below lower bollinger band(20,2). Close above close 1 day ago. Average volume(5) is above 100,000. 			
DM: Bullish Directional Movement	Long	-DI(14) crossed below +DI(14)			
MA: Bullish Price Crossover	Long	 Close price crossed above MA(40) within the last 1 day. Previous day close price is below the MA(10) for the last 5 days 			
MACD: Bullish MACD Crossover	Long	 MACD(12,26) diff line crossed above the MACD(12,26) signal line. MACD Histogram(12,26) is above 0. 			
Parabolic SAR: Bearish Parabolic SAR Reversal	Neutral	 Parabolic SAR 1 day ago above close price 1 day ago for the last 5 days. Parabolic SAR below close price 			
Stochastic: Fast Stochastic Buy Signal	Long	 Fast Stochastic(15,5) %K crossed above 20. Fast Stochastic(15,5) %K 1 day ago was below 20 for the last 5 days. Average volume(30) is above 50000 			

LION POSIM BERHAD (8486.MY) Ϋ́́Ύ

LIONPSIM

Movement

Price updated at 16 Jun 2022 16:30

0 525	Change:	-0.005	5	Volume: 210				
Last: 0.535	Change	(%): -0 .	93	Range: 0.505 - 0.535				
TA Scanner Results based on historical data up to 16 Jun 2022								
Condition	Signal		Explanation					
DM: Bullish Directional		Long	-DI(14) cros	sed below +DI(14)				

ELSOFT RESEARCH BERHAD M (0090.MY)

ELSOFT

Price updated at 16 Jun 2022 16:55						
Last: 0.685	Change:	+0.00	5	Volume: 1,700		
Last: 0.003	Change	(%): +0 .	74	Range: 0.680 - 0.690		
TA Scanner Resu	lts based	on historio	cal data up	to 16 Jun 2022		
Condition		Signal		Explanation		
Bollinger Band: Bull Bollinger Band Supp		Long	band(20,2). 2. Close ab	ay ago below lower bollinger ove close 1 day ago. volume(5) is above 100,000.		
Bollinger Band: Low Below Lower Bollinger Band		Neutral		w lower bollinger band(20,2). volume(5) is above 100,000.		
CCI: Bullish CCI Oversold And Reversing		Long	decreasing	pelow -100 and CCI(26) 1 day ago for the last 3 days. above CCI(26) 1 day ago		
Candlestick: Bullish Harami Cross		Long	Bullish: Har	rami Cross		
Candlestick: Indecis	sion Doji	Neutral	Indecision:	Doji		
Williams %R: Bullish %R	ı Williams	Long		%R(26) between -80 and -100. volume(5) is above 100,000.		

CYPARK RESOURCES BERHAD (5184.MY) Mĩ

CYPARK

Price updated at 16 Jun 2022 16:59

Last: 0.285	Change: -0.005	Volume: 138,600			
Last: U.285	Change (%): -1.72	Range: 0.280 - 0.305			
TA Scanner Results based on historical data up to 16. Jun 2022					

TA Scanner Results based on historical data up to To Jun 2022					
Condition	Signal	Explanation			
MACD: Bullish MACD Divergence	Long	 Close price is decreasing for the last 3 days. MACD(12,26) diff line is increasing for the last 3 days. 			
Price: Consecutive Days Loss	Short	 Close price has been decreasing over the last 5 days. Average volume(5) is above 100,000. 			
Price: New 52 Week Low	Short	 Stock reach a new 52 week low. Average volume(30) is above 50000. 			
RSI: RSI Oversold	Long	 RSI(20) is below 20. RSI(20) is decreasing for the last 3 days. Stock has more than 75 days of historical data. 			
Volume: Consecutive Days Of Increasing Average Volume	Long	 Average Volume(20) has been increasing over the last 2 weeks. Average volume(20) is above 100000 			
Williams %R: Bullish Williams %R	Long	1. Williams %R(26) between -80 and -100. 2. Average volume(5) is above 100,000.			

Disclaimer: The information on this page is provided as a service to readers. It does not constitute financial advice and/or any investment recommendations. Past performance is not indicative of future results. We assume no liability for damages resulting from or arising out of the use of such information. It would be best if you did your own research to make your personal investment decisions wisely or consult a licenced investment advisor.

Condition	Signal	Explanation
MA: Short Term Bullish Moving Average Crossover	Long	MA(10) crossed above MA(15) within the last 1 day.
MACD: Bullish MACD Crossover	Long	 MACD(12,26) diff line crossed above the MACD(12,26) signal line. MACD Histogram(12,26) is above 0.
Parabolic SAR: Bearish Parabolic SAR Reversal	Neutral	 Parabolic SAR 1 day ago above close price 1 day ago for the last 5 days. Parabolic SAR below close price

LONG COMPANIES



by 20% for 10 days. 2. 50K-100K value Buy Up greater than Sell

3. Average volume(10) is above 1000000 1. 150K value Buy Up greater than Sell Down

2. 50K-100K value Buy Up greater than Sell

3. Average volume(10) is above 1000000 1. Williams %R(26) between -80 and -100.

2. Average volume(5) is above 100,000.

Down by 20% for 10 days.

Down by 20% for 5 days.

by 20% for 5 days.

CITAGLOBAL BERHAD (7245.MY) M

CITAGLB

Price updated at 16 Jun 2022 16:58

Last: 0.195	Change:	-0.005	5	Volume: 49,851				
Last: U. 195	Change	(%): -2.	50	Range: 0.190 - 0.205				
TA Scanner Results based on historical data up to 16 Jun 2022								
Condition		Signal		Explanation				
Bollinger Band: Bull	ish Lower	Long	1. Low	1 day ago below lower bollinger				

Bollinger Band Support	Long	 Low 1 day ago below lower boilinger band(20,2). Close above close 1 day ago. Average volume(5) is above 100,000.
Bollinger Band: Low Below Lower Bollinger Band	Neutral	 Low below lower bollinger band(20,2). Average volume(5) is above 100,000.
Candlestick: Bullish Engulfing	Long	Bullish: Engulfing
RSI: Short Term RSI 50 Bullish Crossover	Long	 RSI(20) crossed above 50 within the last 1 day and RSI(20) 1 day ago below 50 for the last 5 days. 2. Volume above average volume(125). Average volume(5) is above 100,000.
Volume: Consecutive Days Of Increasing Average Volume	Long	 Average Volume(20) has been increasing over the last 2 weeks. Average volume(20) is above 100000

AXTERIA GROUP BERHAD (7120.MY) **M**

AXTERIA

MACD: Oversold

Price: New 52 Week Low

Volume: Volume Spike

Williams %R: Bullish Williams

Price updated at 16 Jun 2022 16:57

Last: 0.170	Change:	+0.00	5	Volume: 4,470			
Last: 0.170	Change	(%): +3 .	03	Range: 0.165 - 0.175			
TA Scanner Resu	s based on historical data up to 16 Jun 2022						
Condition	Signal		Explanation				
Bollinger Band: Low Lower Bollinger Bar	Neutral		ow lower bollinger band(20,2). volume(5) is above 100,000.				
CCI: Bullish CCI Ove And Reversing	ersold	Long	decreasing	below -100 and CCI(26) 1 day ago for the last 3 days. above CCI(26) 1 day ago			

month low.

volume(10).

0 for the last 3 weeks.

2. Volume above 200000. 3. Close price above 0.10

1. MACD Histogram(12,26,9) reached a new 6

2. MACD Histogram(12,26,9) has been below

1. Volume is more than 500% above average

1. Williams %R(26) between -80 and -100. 2. Average volume(5) is above 100,000.

1. Stock reach a new 52 week low. 2. Average volume(30) is above 50000.

SINARAN ADVANCE GROUP BERHAD (5172.MY) **M**

Long

Short

Long

Long

SINARAN

%R

Price updated at 16 Jun 2022 16:42

	Change:	-		Volume: 8,123				
Last: 0.090	Change	(%): -		Range: 0.085 - 0.095				
TA Scanner Results based on historical data up to 16 Jun 2022								
Condition		Signal		Explanation				

Bollinger Band: High Above Upper Bollinger Band	Neutral	 High above upper bollinger band(20,2). Average volume(5) is above 100,000.
DM: Bullish Directional Movement	Long	-DI(14) crossed below +DI(14)
Donchian Channels: High Above Upper Donchian Channels	Long	High crossed above the upper Donchian Channel(14,4)

CLASSIC SCENIC BERHAD (7202.MY) M

CSCENIC

Price updated at 16 Jun 2022 16:43

Last: 0.670	Change	+0.00	5	Volume: 38,888			
Last: U.0/U	Change	(%): +0	.75	Range: 0.670 - 0.685			
TA Scanner Resu	lts based	on histori	torical data up to 16 Jun 2022				
Condition	Signal		Explanation				
Bollinger Band: Low Lower Bollinger Bar		Neutral		ow lower bollinger band(20,2). volume(5) is above 100,000.			
Price: Consecutive Loss	Days	Short	last 5 days	ice has been decreasing over the volume(5) is above 100,000.			
Volume: 10 Days la	rge value	Long	1. 150K va	ue Buy Up greater than Sell Down			

	KEJURUTERAAN ASASTER BERHAD (0193.MY)
--	--

Long

Long

KAB

Buy Up trade

Buy Up trade

%R

Volume: 5 Days large value

Williams %R: Bullish Williams

Price updated at 16 Jun 2022 16:51

Last: 0.400	Change:	-		Volume: 18,860		
Last: 0.400	Change	(%): -		Range: 0.395 - 0.405		
TA Scanner Resu	lts based	on historio	cal data up	to 16 Jun 2022		
Condition	Signal		Explanation			
Stochastic: Fast Sto Buy Signal	Long	20. 2. Fast Stoo below 20 fo	chastic(15,5) %K crossed above chastic(15,5) %K 1 day ago was or the last 5 days. volume(30) is above 50000			
Volume: 10 Days lar Buy Up trade	Long	 1. 150K value Buy Up greater than Sell Down by 20% for 10 days. 2. 50K-100K value Buy Up greater than Sell Down by 20% for 10 days. 3. Average volume(10) is above 1000000 				
Volume: 5 Days large value Buy Up trade		Long	 1. 150K value Buy Up greater than Sell Dov by 20% for 5 days. 2. 50K-100K value Buy Up greater than Sel Down by 20% for 5 days. 3. Average volume(10) is above 1000000 			
Williams %R: Bullish %R	ı Williams	Long	1. Williams %R(26) between -80 and -100. 2. Average volume(5) is above 100,000.			

Disclaimer: The information on this page is provided as a service to readers. It does not constitute financial advice and/or any investment recommendations. Past performance is not indicative of future results. We assume no liability for damages resulting from or arising out of the use of such information. It would be best if you did your own research to make your personal investment decisions wisely or consult a licenced investment advisor.

MACD: Bullish MACD Crossover	Long	 MACD(12,26) diff line crossed above the MACD(12,26) signal line. MACD Histogram(12,26) is above 0.
Parabolic SAR: Bullish Parabolic SAR Reversal	Neutral	 Parabolic SAR 1 day ago below close price 1 day ago for the last 5 days. Parabolic SAR above close price
RSI: Short Term RSI 50 Bullish Crossover	Long	 RSI(20) crossed above 50 within the last 1 day and RSI(20) 1 day ago below 50 for the last 5 days. 2. Volume above average volume(125). Average volume(5) is above 100,000.

EPF ENHANCES i-INVEST PORTAL WITH NEW FEATURES FOR MAKING INFORMED DECISIONS

FRIDAY JUN 17, 2022 Invest | 17

The Employees Provident Fund (EPF) has rolled out new features and tools on the i-Invest web portal to improve user experience. Various web features of i-Invest such as transactional functions, suitability assessment and useful information on approved unit trust funds, and the fund management institutions (FMIs) offering them, are now available on the i-Akaun mobile application, with additional features to be added in the coming months. In an effort to help members make more informed decisions, the EPF has introduced the Historical Investment Performance Dashboard to enable members to analyse investment performance returns across various time horizons. This new feature, which is the first of its kind in the domestic fund management industry, provides a display of investment returns

MARKET SENTIMENTS

based on three key categories to enable comparisons to be made at the fund level, FMI level and overall portfolio level. The EPF has also introduced an investment simulator as a tool to help members assess investment decisions based on five key parameters. Investment objectives can now be simulated based on a member's choice of the initial investment amount, monthly investment amount, investment period, rate of return or ending investment value. The enhanced i-Invest portal has also incorporated Lipper-assigned benchmarks for members to compare against the unit trust funds' performances. The i-Invest portal, which was launched in August 2019, offers a wide range of functions, flexibility and convenience for members to conduct investment decisions, as well as monitor their investments at any time and from anywhere. Through this facility, members can compare between unit trust funds offered by the FMIs and obtain a consolidated view of their investment holdings, information on investment costs, fund performance history, as well as statutory information related to the FMIs. The EPF said it will continue to ensure that the i-Invest portal is improved from time to time for the benefit of its members and invites feedback on the portal via the link at <u>https://cms.kwsp.gov.my/survey/</u> surveyfront/index?sid=54

FRIDAY JUN 17, 2022 **Invest** | 18

RECOVERY ON THE HORIZON FOR MALAYSIAN ECONOMY, BUT CHALLENGES REMAIN – BURSA CHAIRMAN

According to Bursa Malaysia chairman Tan Sri Abdul Wahid Omar, Malaysia must be clear-eyed about the challenges on the horizon despite being fortified by sound economic fundamentals and the economy on its way to a recovery after turning the corner against the pandemic. Speaking at the Malaysian Economic Summit 2022 organised by the KSI Strategic Institute for Asia Pacific, he said there were a number of factors to be optimistic about the country's growth outlook and most importantly, it was transitioning to the endemic phase with the relaxation of pandemic control measures and reopening of international borders. The endemic phase is likely to contribute to the

MARKET SENTIMENTS

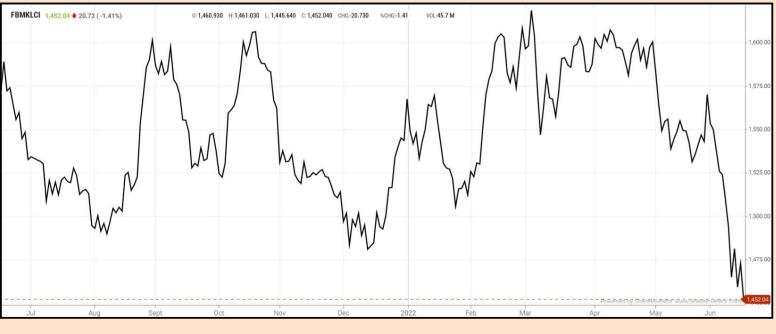
revival of Malaysia's tourism industry which supports 3.5 million jobs. The high vaccination rate with close to 80 per cent of the population being vaccinated with two doses is another important factor. This compares favourably against Asean's rate of 60 per cent. A sound government policy has provided economic relief and support for the people and businesses, including employment incentives, cash transfers and subsidies, which resulted in a significant decline in the unemployment rate from a peak of 5.3 per cent in May 2020 to 4.1 per cent in May 2022. Being also chairman of Economic Club of Kuala Lumpur (ECKL) Advisory Council, he said that Bank Negara Malaysia has forecast that Malaysia's economic growth to be between 5.3 per cent and 6.3 per cent in 2022 while the World Bank projected the economy to grow by 5.5 per cent. However, it is important to note that these forecasts have been downgraded, underscoring the uncertainties within and beyond the country. If there is upside, there will be downside and we must consider domestic and global challenges that will affect the Malaysian economy. Geopolitical risks threatened Malaysia's recovery whereby the conflict in Ukraine and the economic sanctions on Russia have created uncertainties and they had exacerbated the supply shocks in commodities such as crude oil, natural gas, wheat and sunflower oil, hence, driven up the prices of food commodities. Malaysia also had to contend with these inflationary pressures where the annual Consumer Price Index went from -1.2 per cent in 2020 to 2.5 per cent in 2021. The inflation rate will continue to rise this year and has been driven by significant increases in transportation and food costs. Food prices have increased between 3.6 per cent and 4.0 per cent in the first quarter of this year. Fortunately, the government's fuel subsidy has kept a lid on further increases on fuel cost. However, the fuel subsidy is a double-edged sword because while it keeps inflation down, the government's fiscal space will shrink. Another major domestic issue is the political uncertainties that have afflicted the country since the last general election. The economic boost from the transition to the endemic phase may be neutralised by the adverse global developments such as the conflict in Ukraine, China's Covid-19 lockdown and the inflationary pressures. Therefore, the short-term goal of economic

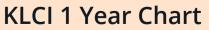
FRIDAY JUN 17, 2022 Invest | 19

stabilisation should focus on supporting domestic demand and addressing the impact of imported inflation from weaker exchange rates and higher fuel prices. He was cautiously optimistic that Malaysia will be able to overcome these challenges if Malaysians were to come together, be constructive and do what we can in our respective roles since the country has weathered similar crises in the past. Obviously, there were different factors that will require different sets of solutions which means we cannot rest our laurels and must be persistent and focused.

EYE ON THE MARKETS

This week, on Friday (17June), the Ringgit opened at 4.3975 against the USD from 4.4110 on Monday (13June). Meanwhile, the Ringgit was 3.1752 to the Sing Dollar on Friday (17June). On Monday (13June), the FBM KLCI opened at 1483.76. As at Friday (17June) 10:00am, the FBM KLCI is down 31.88 points for the week at 1451.88. Over in US, the overnight Dow Jones Industrial Average closed down 741.46 points (-2.42%) to 29,927.07 whilst the NASDAQ shed 453.06 points (-4.08%) to 10,646.10.





REGIONAL MARKETS

Over 5 trading days

SHAREINVESTOR WEBPR step-by-step GUIDE

ShareInvestor WebPro (www.shareinvestor.com/my)

- Price > Stock Prices
 Select Market: NASDAQ / NYSE / IDX / SET / HKEX / SGX (One bourse at a time)
 select Stocks Tab
- select Ranking Top Gainers or Top Losers (Over 5 Trading Days)
 Mouse over Column Layout > select Edit Customs > select Name > select Last Done Price > select 5 Days
- Change > select 52 Weeks High > select 52 Weeks Low > Mouse Over Column Layout > select Custom

Invest |21

	Top Gainers					Top Losers								
Name	Last Done	Change Over 5 Days	52 Weeks High	52 Weeks Low	Name	Last Done	Change Over 5 Days	52 Weeks High	52 Weeks Low					
ATRION CORP	630.890	+22.890	805.620	579.960	BOOKING HOLDINGS INC	1,846.240	-431.600	2,715.660	1,796.450					
ZHONG YANG FINL GROUP LTD	38.700	+17.370	33.150	12.600	MERCADOLIBRE INC	612.700	-135.705	1,970.130	600.685					
BELITE BIO INC SPON ADS EACH REP 1	28.000	+11.710	28.700	8.800	ALPHABET INC	2,120.670	-102.560	3,030.932	2,037.694					
ORD SHS					ALPHABET INC	2,132.720	-95.830	3,042.000	2,044.160					
DAY ONE BIOPHARMACEUTICALS INC	15.050	+7.930	28.699	5.440	POOL CORPORATION	332.180	-84.210	582.265	337.290					
DISTRIBUTION SOLUTIONS GROUP I	54.090	+7.630	58.150	33.920		002.100			000000					

NVCE (LICD)

NT3E (03D)													
	Top Gain	ers			Top Losers								
Name	Last Done	Change Over 5 Days	52 Weeks High	52 Weeks Low	Name	Last Done	Change Over 5 Days	52 Weeks High	52 Weeks Low				
FEDEX CORP	225.310	+8.310	304.590	192.820	BERKSHIRE HATHAWAY INC	403,971.000	-35,809.010	544,389.260	400,669.020				
NEW ORIENTAL ED & TECHNOLOGY		7.000	01.000		NVR INC	3,670.000	-668.020	5,982.445	3,829.990				
GP INC SPON ADS EA REP 10 ORD SHS(POST REV SPLT)	22.020	+7.300	91.200	8.400	TEXAS PACIFIC LAND CORPORATION	1,552.060	-167.390	1,756.000	946.290				
BOEING CO	133.360	+6.360	252.300	113.020	CABLE ONE INC	1,167.340	-145.630	2,136.135	1,049.810				
PENNSYLVANIA REAL ESTAT INVES TRUST	5.320	+4.994	2.790	0.259	METTLER-TOLEDO INTERNATIONAL INC	1,118.520	-136.020	1,714.750	1,136.370				
WEIS MARKETS INC	76.420	+2.670	86.755	50.780									
				IDX	(Rupiah)								

	Top Gaine	ers			Top Losers								
Name	Last Done	Change Over 5 Days	52 Weeks High	52 Weeks Low	Name	Last Done	Change Over 5 Days	52 Weeks High	52 Weeks Low				
BAYAN RESOURCES TBK.	64,375.000	+5475.000	69,000.000	13,350.000	DCI INDONESIA TBK.	32,500.000	-2,500.000	59,000.000	32,500.000				
RODA VIVATEX TBK	8,200.000	+1350.000	9,300.000	6,500.000	INDO TAMBANGRAYA MEGAH TBK.	32,600.000	-2,400.000	37,000.000	13,525.000				
INDO-RAMA SYNTHETICS TBK.	11,900.000	+1100.000	13,625.000	3,650.000	UNITED TRACTORS TBK.	30,000.000	-2,400.000	33,375.000	18,525.000				
BANK JAGO TBK.	9,825.000	+925.000	19,500.000	6,600.000	ASTRA AGRO LESTARI TBK.	10,175.000	-1,300.000	13,400.000	7,275.000				
INDOSTERLING TECHNOMEDIA TBK.	6,700.000	+900.000	10,200.000	2,640.000	NFC INDONESIA TBK.	7,800.000	-1,200.000	13,900.000	4,460.000				

	SET (Thai Baht)												
	Top Gainers					Top Losers							
Name	Last Done	Change Over 5 Days	52 Weeks High	52 Weeks Low	Name	Last Done	Change Over 5 Days	52 Weeks High	52 Weeks Low				
BBL	135.000	+7.500	149.000	100.000	JTS	195.000	-92.000	594.000	22.100				
кwс	254.000	+6.000	283.000	233.000	DELTA	302.000	-17.000	790.000	302.000				
INSURE	186.500	+4.500	287.000	22.000	ADVANC	199.500	-12.500	242.000	169.000				
BLA	43.750	+3.500	48.000	24.700	СРН	31.000	-11.750	47.250	3.100				
DTCI	34.000	+3.000	38.000	21.000	SCC	355.000	-11.000	440.000	355.000				

HKEX (HKD)											
	Top Gainers						Top Losers				
Name	Last Done	Change Over 5 Days	52 Weeks High	52 Weeks Low		Name	Last Done	Change Over 5 Days	52 Weeks High	52 Weeks Low	
KOOLEARN TECHNOLOGY HLDG LTD	28.600	+24.130	33.150	2.840		BILIBILI INC	202.600	-30.600	1,052.000	125.000	
LI AUTO INC	123.600	+6.400	145.000	67.300		YUM CHINA HOLDINGS INC	320.400	-29.000	523.500	281.000	
ANGELALIGN TECHNOLOGY INC	148.700	+5.700	471.000	100.000		TENCENT HOLDINGS LIMITED	367.600	-27.200	589.960	297.000	
NEW ORIENTAL ED & TECHNOLOGY GP INC	17.520	+4.500	67.700	6.620		ZTO EXPRESS (CAYMAN) INC	189.700	-24.100	261.200	141.200	
HUITONGDA NETWORK CO LTD	51.300	+4.400	55.000	37.000		TRIP COM GROUP LTD	168.000	-23.000	293.800	123.300	

SGX (SGD)												
	Top Gainers					Top Losers						
Name	Last Done	Change Over 5 Days	52 Weeks High	52 Weeks Low	Na	ame	Last Done	Change Over 5 Days	52 Weeks High	52 Weeks Low		
COMBINE WILL	0.905	+0.110	1.010	0.790	JM	IH USD	52.500	-6.390	65.510	49.980		
DIGILIFE TECH	2.050	+0.110	2.300	1.140	UOI	В	26.980	-1.070	33.330	25.280		
ISETAN	3.860	+0.110	4.780	3.320	NIC	O INC. USD OV	19.470	-0.860	21.170	14.200		
SOUTHERN PKG	0.550	+0.090	0.630	0.340	JAI	ARDINE C&C	31.110	-0.690	32.000	18.930		
SOUTHERNALLIANCE	0.720	+0.070	1.300	0.600	IFA	ST	4.080	-0.620	10.100	4.050		

Disclaimer: The information on this page is provided as a service to readers. It does not constitute financial advice and/or any investment recommendations. Past performance is not indicative of future results. We assume no liability for damages resulting from or arising out of the use of such information. It would be best if you did your own research to make your personal investment decisions wisely or consult a licenced investment advisor.

SEA OF RED



Pankaj C Kumar

Pankaj is a former CIO and Head of Research, presently focused on economic, market and corporate analyses. The views expressed here are entirely the writer's own.

ilemma – How many rate hikes can the US economy take to tame inflationary pressure but without taking the economy into a recession? Stuck between a rock and a hard place, the US Federal Open Market Committee (FOMC), which met this week, raised the Fed Fund Rate (FFR) by 75bps to 1.5%-1.75% as the red-hot inflation prints forced the Fed's hands to be more aggressive. At the same time, the Fed also revised its dot-plot chart and now calls for the US FFR to hit 3.375%, the mid-range of the 3.25%-3.5% FFR by the end of the year, before rising to 3.75% by the end of 2023. In effect, the Fed is looking at another 175bps for the remaining four scheduled FOMC meetings for this year and another 25-50bps hike in 2023. The Fed also guided that the July rate hike to be between 50-75bps, before easing the pace of increase in the subsequent FOMC meetings.

In economic data projections, the Fed raised its inflation outlook with Consumer Price Index (CPI) now forecasted at 5.2% against 4.3% predicted in March. However, the Fed believes that inflation will be contained next year and thereafter and hence cut its 2023 and 2024 inflation forecast to 2.6% and 2.2% from 2.7% and 2.3% respectively. The Fed also revised GDP growth estimates this year to just 1.7% from 2.8% estimated earlier while the forecast for 2023 and 2024 was revised

down to 1.7% and 1.9% from the previous estimate of 2.2% and 2.0% respectively made in March 2022.

ECONOMY

Out of the US, the May inflation data came in higher than expected as the headline and core CPI surged 8.6% and 6.0% y-o-y, ahead of the market estimate of 8.3% and 5.9% gain respectively. The May inflation data was the highest reading since December 1981. Meanwhile, US consumer sentiment collapsed as the preliminary University of Michigan Consumer Sentiment Index for June fell to just 50.2 from 58.4 in May. In other news, the May Producers Price Index (PPI) came in marginally better than expected, rising by 10.8% y-o-y against the consensus expectations of a 10.9% increase. In other news, the May Retail Sales data was weak with a contraction of 0.3% m-o-m against the market estimate of a 0.1% increase.

However, inflation data out of China is less of a worry for now as the May CPI rose by 2.1% y-o-y, unchanged from the preceding month, while the PPI saw a smaller y-o-y increase of 6.4% in May against the 8% print in April. Other economic data out of China were stronger, coming in ahead of expectations. Retail Sales fell by 6.7% y-o-y, which was better than the forecast of a 7.1% contraction, Industrial Production improved by 0.7% y-o-y against a forecast of a 0.7% drop while the cumulative Fixed Asset Investments increased by 6.2% y-o-y compared with the consensus estimate of a 6% gain.

Joining the rate hike cohort among global central banks, the Swiss National Bank (SNB) raised its benchmark interest rates by 50bps to -0.25% – the first time since 2007 that the SNB has raised rates, while Hong Kong Monetary Authority moved rates 75bsp to 2.00%, mirroring the Fed's move to maintain the HK Dollar currency peg with the US Dollars.

Locally, the April Industrial Production Index (IPI) increased at a modest pace of 4.6% y-o-y, slower than the preceding month's increase of 5.0% as the Manufacturing Index rose by 6.2% y-o-y while the Electricity Index gained 1.5% y-o-y but the Mining Index contracted 0.1% y-o-y. Meanwhile, Malaysia's Manufacturing Sales expanded by 13.2% y-o-y

to hit RM147.9bil in April, mainly driven by a 21.9% y-o-y increase in the Electrical and Electronics sector, while the Food, Beverage, and Tobacco sector jumped 14.9% y-o-y.

In other news, Malaysia's palm oil stocks for May fell by 7.4% m-o-m and 3.0% y-o-y to 1.52mil metric tonnes (MT) as production was little changed on a month-to-month basis. Due to the ban on palm oil by Indonesia, Malaysia benefited from a higher off-take as exports increased by 26.7% m-o-m and 7.1% y-o-y to reach 1.36mil MT. For the first five months of 2022, Malaysia's crude palm oil production is down by 0.5% y-o-y to 6.72mil MT, while exports have improved by 5.9% to 5.98mil MT. For the automotive sector, the government is said to be considering extending the 6% Sales and Service Tax (SST) exemption by another six months as the current tax exemption is set to expire at the end of June, although such a move may cost the government as much as RM2.5bil.

Meanwhile, according to the Malaysian Investment Development Authority, total approved investments for the 1Q of 2022 fell by 46.9% to RM42.8bil involving some 910 projects. 70.1% of the total approval was related to the manufacturing sector, while the services sector accounted for 29.7%. Some 65% or RM27.8bil of the approved investments were Foreign Direct Investments (FDI) while domestic direct investments stood at RM15bil or 35% of the total. In other news, Malaysia's ranking in the 2022 International Institute for Management Development (IMD) World Competitiveness Ranking dropped seven notches to 32nd from 25th in the preceding year. Neighbours, Thailand and Indonesia too fell in their ranking to 33rd and 44th from 28th and 37th previously, while Singapore improved to the 3rd globally from the 5th position in 2021.

CORPORATE

In contract news, Coastal Contracts won a charter contract for a vessel and the extension of an existing charter contract worth RM252mil. Nestcon has accepted a letter of award from Nescaya Etika SB to undertake the construction and completion of the main building and

infrastructure works of a 38-storey building in Kuala Lumpur valued at RM118mil. GFM Services won a RM367.2mil 5-year contract from the Jabatan Kerja Raya to provide facilities management services for Istana Negara, Kuala Lumpur, while Kelington Group won a RM114 million contract to build a semiconductor manufacturing building in Johor.

FRIDAY JUN 17, 2022 Invest | 25

In other corporate news, Cahya Mata Sarawak (CMS) agreed to dispose of its entire 25% stake in OM Materials (Sarawak) and OM Materials (Samalaju) to OM Materials (S) Pte Ltd for US\$120mil or RM526.6mil. CMS is expected to recognize a gain on disposal amounting to RM149mil or 13.9 sen per share from the sale of the two associated companies. Meanwhile, CTOS Digital, which owns a 19.23% stake in RAM Holdings, is expected to make a general offer to acquire the remaining shares it does not already own to raise its stake in the credit rating agency.

EQUITY

Despite the rebound on Wednesday after the Fed raised benchmark rates by 75bps, the US markets were major casualties this week as the three main indices fell by between 6.8% and 8.2%. Except for a 1.4% gain on the Shanghai Composite Index, the rest of the global markets were in the sea of red the past week with losses ranging from 1.8% to 6.9% on the S&P BSE SENSEX Index. Over on Bursa Malaysia, the market closed well below the 1,500 mark as the KLCI fell by another 36.94 pts or 2.4% to close at 1,472.77 pts. For the week ended June 15, local institutions and retail market participants sustained their net buying interest with a higher net inflow of RM381.8mil and RM290.5mil respectively, while foreigners' net selling pressure intensified with an outflow of RM672.3mil.

EYE ON WEEK AHEAD

Locally, later today, the Department of Statistics will be releasing Malaysia's May External Trade Statistics as well

OMIC STRUCTURE

IOT STOCKS

Price & Vol

GUIDE

GATE DISRUPTI

Bank Negara Malaysia (BNM) govern hd Yunus, although Malaysia as a sm be affected by disruptions caused by pact on growth will be mitigated by : cture, which has always been the co moning military conflict in liftraine is

return which has always hegated by a going military avails be the cour pects via several channels, including o s. But having said that, she also high liversified economy with various goin ucture, which underprise its economic net commodity exponts.

net commodity exporter, Malaysia v and crude palm oil prices. The high ysia's trade surplus and benefit from s industry.

SSIA-UKI

DBY

ICT

INVESTOR RELATIONS

The Board of Directors of Berhad (KPJ) is pleased it has today, via Poi

Healthcare

Berhad

at it hi

KPJ

In

Superviser and a superv

KPJ

0

as statistics on Malaysia's FDI. On Monday, June 20, the ball falls on the People's Bank of China (PBoC), which will decide on its domestic key benchmark rates. The following day, the May US Existing Home Sales data is expected to be out, with the market looking at a slight m-o-m dip of 0.2%. Next up will be the UK CPI data for May, which consensus expect the headline inflation to jump 9.8% y-o-y. On Wednesday, Bank Negara Malaysia will be releasing Malaysia's International Reserves position as at June 15, while on Thursday, June 23, the S&P Global Flash Eurozone Composite Index and the S&P Global Flash Manufacturing Index for June are due, with both data expected to show slight weakness at 54.2 and 54.5 against 54.8 and 54.6 in May respectively.

Pankaj is a former CIO and Head of Research, presently focused on economic, market and corporate analyses. The views expressed here are entirely the writer's own.



APRIL 07, 2022 Invest |32

AH HOT STOCK

Price & Volume Distribution Charts

INSIDER ACTIVITY

ritada Tatal S

Invest |27

Statebases Man

GUIDE

DATASON (5216.MY

ast 0.465

Condit Followin Rand Its Term Volgeny Its

Politicer Aand: Itul Nerri Volusility Berg

Balinger Band Hig Opper Bellinger Ba Candinatok fleitat

EVER BERH

LONG COMPANIES

6.980 Charge

Conclines Signal follow Rand Public Long Lines

Reducer Band Bullish Short Long Toron Visionity Bensiout and Long

Bullisper Rand: High Noce: Upper Bullisper Band Construct of the

MY E.G. S (0138.MY

Dunchian Chanwile High Above Upper Donchian Ump Channels

TON: Fop 13 stools with Technical Academ showing a higher probability of bullade per

MALAYSIA AIRPORTS HOLDINGS BERHAD (SC

Inch-pressed in

(%): +0.43 Range 6.810 - 6.990

Invest |22

IS THERE LIFE AFTER PN17?



Devanesan Evanson

Chief Executive Officer, Minority Shareholders Watch Group

n view of the stigma attached to it, the first question that probably crosses the mind of minority shareholders whose counters have triggered the Practice Note 17 (PN17) criteria is whether to take a cut-loss route, to average down or to continue holding on to the stock in anticipation of a share price rebound. Majority of the PN17 companies tend to be companies with poor fundamentals or are speculative in nature. Upon proper scrutiny, more often than not, these companies are usually poorly managed or do not have good track records. Based on the criteria of triggering PN17 classification, it can be deduced that majority of the affected companies would have earlier reported massive losses. This will also be evident from the statutory audit of their annual financial statements by appointed external auditors. In certain cases, these losses are due to impairments carried out on certain assets. This includes trade receivables, inventories, or even assets or investments carried in the books which perhaps do not reflect the current economic value or are unrecoverable (Source: Pankaj C. Kumar,

FRIDAY JUN 17, 2022 Invest | 27

"Is PN17 an End-Game?", StarBiz, 5 February 2022). Having said that, operation-wise, a company, too, could fall into PN17 if losses in a given year are so huge that it could impact the shareholders' equity and trigger the Para 2.1(a) of PN17 or GN3 as the case may be. Moreover, auditors can also be instrumental in determining the trigger points as both Para 2.1(d) and Para 2.1(e) of PN17 and Para 2.1(f) and Para 2.1(g) of GN3 are related to the opinion of the auditor on the financial statements that are presented.

FRIDAY JUN 17, 2022 Invest | 28

TRIGGERING PN17 CLASSIFICATION

According to Bursa Malaysia Securities Bhd's latest revision of Criteria and Obligations of PN17 Issuers (latest revision on 1 January 2022), PN17 is accorded to listed issuers who trigger any one or more of the following six criteria:

- Shareholders' equity on a consolidated basis is 25% or less of the share capital & is less than RM40 million
- Receivers/managers have been appointed over the asset of the listed issuer/its subsidiary/associated company which asset accounts for at least 50% of the total assets employed on a consolidated basis
- A winding up of a listed issuer's subsidiary/associated company which accounts for at least 50% of the total assets employed on a consolidated basis
- The auditors have expressed an adverse or disclaimer opinion in the listed issuer's latest audited financial statements
- The auditors have highlighted a material uncertainty related to going concern or expressed a qualification on the listed issuer's ability to continue as a going concern in the company's latest audited financial statements and the shareholders' equity on a consolidated basis is 50% or less of share capital of the listed issuer

 A default in payment by a listed issuer, its major subsidiary/major associated company as announced by the company pursuant to Para 9.19A of the Listing Requirements and the listed issuer is unable to provide a solvency declaration to the exchange

FRIDAY JUN 17, 2022 Invest | 29

ESCAPE ROUTE FOR THE MINORITY SHAREHOLDERS

Interestingly, some investors are unaware that they are holding on to counters that have been classified under PN17 out of their own ignorance, i.e., their failure to keep track of the companies' they invest in. Worse still, some investors do not even notice that these companies have been delisted. Perhaps this is what distinguishes an informed investor from an ordinary investor. The former will keep tabs on the performance of their stock. Once they discover that the companies' they have invested in are experiencing declining performance or showing early signs of financial difficulties, they will tend to make quick decisions. Usually, they will cut their losses. Unfortunately, most investors believe that "what comes down will go up again one day" (in contrast to "what goes up will come down"). Eventually when they are motivated enough to cut losses, the companies are at the point of no return and on the brink of being delisted. Especially during the current challenging times, investors must ensure that they conduct pulsechecks on their investments more frequently than during boom time. A full medical check-up will be better. In times of economic uncertainties, blue chip stocks tend to better weather stock market turbulence compared to their low-liner counterparts simply because they are more likely to be better managed or have ample cash flow to keep them afloat - the so called war chest. Adding to this risk of business survival is the unbecoming trend of some business owners getting less committed to salvaging their business when they find their companies labelled as PN 17. They might easily give up their businesses after encountering some financial distress. If they discover that the loans amount is higher than the value of their assets – or if they foresee little prospect of recovery – they have no qualm of giving up their business by letting their companies fall into PN17 and eventually go bankrupt. Some

indulge in insider trading and exit at higher prices earlier – well before the company is delisted or wound up. Then there is this Cockroach Theory whereby when a company announces some bad news to the public – i.e., a default in loan repayments, accounting issues or a delay in releasing their financial results – there are likely to be more bad news in the pipeline. The analogy is that when we come across one cockroach in our cabinet, there tends to be many more cockroaches hiding at the back of that cabinet. Even if some companies deserved to be credited for endeavouring to escape the PN17 stranglehold by giving their utmost best to regularise their businesses, not all business owners have the stamina to truly mount a rescue mission. The search for a white knight can entail countless hours of 'humiliating' negotiations. Even if PN17 companies managed to rope in a white knight, the submission, approval, and eventual implementation of the regularisation plans would likely take years to complete.

FRIDAY JUN 17, 2022 **Invest** | 30

Set against such harsh reality, minority shareholders should decide whether to cut losses, average down or simply hold on to their PN17 stock.

This article appeared in the The Observer, a weekly newsletter published by The Minority Shareholders Watch Group (MSWG) and reproduced here with their permission. Do follow MSWG's Twitter account at @MSWGMalaysia and share your thought on their tweets from time to time.



INSIDER ACTIVITY

ON: Insider Activity shows the trades made by substantial shareholders or directors of the company. Purchases by the directors and company share buyback may indicate the share price is undervalued and brings confidence to the price trend of the share price.



ShareInvestor WebPro > Fundamental > Insider Trades > click Search tab > Select Bursa > click Stock name > scroll up and leave at <Select Counter> Type Date Range for Announcement Date > click Search

Invest |31

Processe	Notice Period is 05 June 2	2022 – 11 Ju	me 2022				Notice Period is 05 June 2	2022 – 11 Ju	ne 2022			
prode <th< th=""><th colspan="2"></th><th>Buyer/ Seller Name [Classification]</th><th>/ (Sold)</th><th colspan="2">After Trade</th><th colspan="2">25</th><th>Buyer/ Seller Name [Classification]</th><th>/ (Sold)</th><th>After 1</th><th>Trade</th></th<>			Buyer/ Seller Name [Classification]	/ (Sold)	After Trade		25		Buyer/ Seller Name [Classification]	/ (Sold)	After 1	Trade
Part Part Part Part Part Part Part Part	-	Name		Total	Total			Name		Total	Total	
Number	07 Jun 2022 - 08 Jun 2022	34	MR TEO KWEE HOCK [SSH]	-223	49.263		08 Jun 2022 - 08 Jun 2022	CHUR		1.000	195 /15	
Description Model									• • • •			
BandSolutionSoluti												
DescriptionModeM	03 Jun 2022 - 03 Jun 2022				175,443	11.333						-
	02 Jun 2022 - 02 Jun 2022	ABMB	EMPLOYEES PROVIDENT FUND BOARD [SSH]	343	175,609	11.343						-
	01 Jun 2022 - 01 Jun 2022	ABMB	EMPLOYEES PROVIDENT FUND BOARD [SSH]	466	175,266	11.321						
Band Mode Mode <t< td=""><td>07 Jun 2022 - 07 Jun 2022</td><td>AEON</td><td>EMPLOYEES PROVIDENT FUND BOARD [SSH]</td><td>759</td><td>145,613</td><td>10.371</td><td>08 Jun 2022 - 08 Jun 2022</td><td>СННВ</td><td></td><td>-1,000</td><td>67,445</td><td>51.347</td></t<>	07 Jun 2022 - 07 Jun 2022	AEON	EMPLOYEES PROVIDENT FUND BOARD [SSH]	759	145,613	10.371	08 Jun 2022 - 08 Jun 2022	СННВ		-1,000	67,445	51.347
Part of the state state of the state of the state of the state of the st	03 Jun 2022 - 03 Jun 2022	AEON	EMPLOYEES PROVIDENT FUND BOARD [SSH]	564	144,854	10.317	07 Jun 2022 - 07 Jun 2022	CHINHIN	MR CHIAU HAW CHOON [SSH]	69	375,411	42.434
BandMath <td>02 Jun 2022 - 02 Jun 2022</td> <td>AEON</td> <td>EMPLOYEES PROVIDENT FUND BOARD [SSH]</td> <td>335</td> <td>144,290</td> <td>10.277</td> <td>07 Jun 2022 - 07 Jun 2022</td> <td>CHINHIN</td> <td>MR CHIAU HAW CHOON [DIR/CEO]</td> <td>69</td> <td>375,411</td> <td>42.434</td>	02 Jun 2022 - 02 Jun 2022	AEON	EMPLOYEES PROVIDENT FUND BOARD [SSH]	335	144,290	10.277	07 Jun 2022 - 07 Jun 2022	CHINHIN	MR CHIAU HAW CHOON [DIR/CEO]	69	375,411	42.434
Process bit	01 Jun 2022 - 01 Jun 2022	AEON	EMPLOYEES PROVIDENT FUND BOARD [SSH]	278	143,955	10.253	09 Jun 2022 - 09 Jun 2022	CHUAN	DATO LIM KHOON HENG [DIR/CEO]	13,776	48,780	28.92
matrix	02 Jun 2022 - 02 Jun 2022	AGES	DATO' SRI LIEW KOK LEONG [DIR/CEO]	18,280	48,500	15.562	09 Jun 2022 - 09 Jun 2022	CHUAN	DATO DATO' LIM KHOON HENG [SSH]	13,776	48,780	28.92
Matcher<	02 Jun 2022 - 02 Jun 2022	AGES	DATO' SRI LIEW KOK LEONG [SSH]	18,280	48,500	15.562	08 Jun 2022 - 08 Jun 2022	CIMB	KUMPULAN WANG PERSARAAN (DIPERBADANKAN) [SSH]	-172	698,396	6.67
m m	07 Jun 2022 - 07 Jun 2022	AIRPORT	EMPLOYEES PROVIDENT FUND BOARD [SSH]				07 Jun 2022 - 07 Jun 2022	CIMB	EMPLOYEES PROVIDENT FUND BOARD [SSH]	98	1,709,508	16.32
Matrix	02 Jun 2022 - 02 Jun 2022		EMPLOYEES PROVIDENT FUND BOARD [SSH]				03 Jun 2022 - 03 Jun 2022	CIMB	EMPLOYEES PROVIDENT FUND BOARD [SSH]	-2,670	1,709,411	16.32
Matrix			EMPLOYEES PROVIDENT FUND BOARD [SSH]				02 Jun 2022 - 02 Jun 2022	CIMB	EMPLOYEES PROVIDENT FUND BOARD [SSH]	-2,870	1,712,080	16.35
MatchMode							01 Jun 2022 - 01 Jun 2022	CIMB	EMPLOYEES PROVIDENT FUND BOARD [SSH]	-1,754	1,713,830	16.36
Matrix Mark Mark Mark Mark Mark Mark Mark Mark							02 Jun 2022 - 02 Jun 2022	CIMB	KUMPULAN WANG PERSARAAN (DIPERBADANKAN) [SSH]	-1,000	698,568	6.67
Decision of the sector of t							31 May 2022 - 31 May 2022	CIMB		-2,685	1,715,584	16.38
model <th< td=""><td></td><td></td><td>• • • •</td><td></td><td></td><td></td><td>07 Jun 2022 - 09 Jun 2022</td><td>CRG</td><td>DATO' SRI CHIANG FONG YEE [DIR/CEO]</td><td>394</td><td>270,627</td><td>33.591</td></th<>			• • • •				07 Jun 2022 - 09 Jun 2022	CRG	DATO' SRI CHIANG FONG YEE [DIR/CEO]	394	270,627	33.591
90.000090.000090.000090.000090.000090.000090.0000090.0000090.0000090.0000090.0000090.0000090.0000090.0000090.0000090.0000090.00000090.00000090.00000090.00000090.00000090.00000090.00000090.000000090.000000090.000000090.0000000090.00000000090.000000000090.000000000000090.00000000000000000000000000000000000								CRG	DATO' SRI CHIANG FONG YEE [SSH]	394	196,987	
MatrixMatr			••••				03 Jun 2022 - 03 Jun 2022		DATO' SRI CHIANG FONG YEE [DIR/CEO]			
91.4000091.4000091.4000091.4000091.4000091.4000091.4000												
90.000091.000091.000091.000090.000090.000090.000090.000090.000090.000090.000090.0000090.0000090.0000090.00000090.00000090.000000090.000000090.0000000090.00000000090.0000000000090.000000000000090.00000000000000000000000000000000000												
90.0000 (mit part of the set of the se												
Charler JahnerNome												
Charder controlNomeNoNomeNomeNomeNomeNomeNomeNomeNomeNomeNomeNomeNomeNomeNomeNomeNomeNomeNome<												
and <b< td=""><td></td><td></td><td></td><td></td><td></td><td></td><td></td><td></td><td></td><td></td><td></td><td></td></b<>												
SolutionSoluti							08 Jun 2022 - 08 Jun 2022	DBHD		2	228,422	69.901
910 (mit picture910							07 Jun 2022 - 07 Jun 2022	DIGI		-520	1,164,191	14.974
and <b< td=""><td></td><td></td><td></td><td></td><td></td><td></td><td></td><td>DIGI</td><td></td><td>-524</td><td></td><td>14.98</td></b<>								DIGI		-524		14.98
PartP							03 Jun 2022 - 03 Jun 2022	DPHARMA	PERMODALAN NASIONAL BERHAD [SSH]	-1,022	410,268	43.084
matrix matrix matrix matrix matrixmatrix matrix matrix matrixmatrix matrix matrixmatrix matrix matrixmatrix matrix matrixmatrix matrix matrixmatrix matrix matrixmatrix<							03 Jun 2022 - 03 Jun 2022	DPHARMA		-1,022	410,268	43.084
BandNormal Nor							02 Jun 2022 - 02 Jun 2022	DPHARMA	PERMODALAN NASIONAL BERHAD [SSH]	-676	411,289	43.192
BarbonMode of the sector of the							02 Jun 2022 - 02 Jun 2022	DPHARMA	YAYASAN PELABURAN BUMIPUTRA [SSH]	-676	411,289	43.192
Image: state							07 Jun 2022 - 07 Jun 2022	DRBHCOM	EMPLOYEES PROVIDENT FUND BOARD [SSH]	-60	207,841	10.751
Band BandBand BandBand BandBand Band </td <td></td> <td></td> <td></td> <td></td> <td></td> <td></td> <td>03 Jun 2022 - 03 Jun 2022</td> <td>DRBHCOM</td> <td>EMPLOYEES PROVIDENT FUND BOARD [SSH]</td> <td>-292</td> <td>207,900</td> <td>10.754</td>							03 Jun 2022 - 03 Jun 2022	DRBHCOM	EMPLOYEES PROVIDENT FUND BOARD [SSH]	-292	207,900	10.754
matrix matrix matrix matrixmatrix matrix matrix matrixmatrix matrix matrixmatrix matrix matrixmatrix matrixmatrix matrix matrixmatrixmatrix matrixmatrix matrixmatrix matrixmatrix matrixmatrix matrixmatrix matrixmatrix matrixmatrix matrixmatrix matrixmatrix matrixmatrix matrixmatrix matrixmatrix matrixmatrixmatrix matrixmatrix matrixmatri							02 Jun 2022 - 02 Jun 2022	DRBHCOM	EMPLOYEES PROVIDENT FUND BOARD [SSH]	-53	208,193	10.769
opport oppor							07 Jun 2022 - 07 Jun 2022	DSONIC	URUSHARTA JAMAAH SDN. BHD. [SSH]	-172	267,140	9.326
one of the stateimageim							02 Jun 2022 - 02 Jun 2022	DUFU	LEE WEN-JUNG [SSH]	35	51,479	9.728
mainmainmatrix </td <td></td> <td></td> <td></td> <td></td> <td></td> <td></td> <td>07 Jun 2022 - 08 Jun 2022</td> <td>ECM</td> <td>DATO LIM KIAN ONN [SSH]</td> <td>2,000</td> <td>193,260</td> <td>40.269</td>							07 Jun 2022 - 08 Jun 2022	ECM	DATO LIM KIAN ONN [SSH]	2,000	193,260	40.269
one of the sector of the se							07 Jun 2022 - 08 Jun 2022	ECM	DATO LIM KIAN ONN [DIR/CEO]	2,000	193,260	40.269
Image of the state of the							03 Jun 2022 - 03 Jun 2022	ECM	DATO LIM KIAN ONN [DIR/CEO]	379	191,260	39.852
Number Number </td <td></td> <td></td> <td></td> <td></td> <td></td> <td></td> <td>03 Jun 2022 - 03 Jun 2022</td> <td>ECM</td> <td>DATO LIM KIAN ONN [SSH]</td> <td>379</td> <td>191,260</td> <td>39.852</td>							03 Jun 2022 - 03 Jun 2022	ECM	DATO LIM KIAN ONN [SSH]	379	191,260	39.852
No <td>08 Jun 2022 - 08 Jun 2022</td> <td>BIOHLDG-</td> <td>MR HON TIAN [DIR/CEO]</td> <td>34,000</td> <td></td> <td>51.712</td> <td>01 Jun 2022 - 02 Jun 2022</td> <td>ECM</td> <td>GARYNMA MY CAPITAL LIMITED [SSH]</td> <td>4,456</td> <td>76,711</td> <td>15.984</td>	08 Jun 2022 - 08 Jun 2022	BIOHLDG-	MR HON TIAN [DIR/CEO]	34,000		51.712	01 Jun 2022 - 02 Jun 2022	ECM	GARYNMA MY CAPITAL LIMITED [SSH]	4,456	76,711	15.984
0012002 00112000 001418 00140000 00140000 00140000 0014000000 00140000000000000000000000000000							01 Jun 2022 - 02 Jun 2022	ECM	JULIUS BAER TRUST COMPANY (SINGAPORE) LIMITED [SSH]	4,456	76,711	15.984
Quant Quant <th< td=""><td></td><td></td><td></td><td></td><td></td><td></td><td>01 Jun 2022 - 02 Jun 2022</td><td>ECM</td><td>GARYNMA MY HOLDINGS LIMITED [SSH]</td><td>4,456</td><td>76,711</td><td>15.984</td></th<>							01 Jun 2022 - 02 Jun 2022	ECM	GARYNMA MY HOLDINGS LIMITED [SSH]	4,456	76,711	15.984
Operation Operation <t< td=""><td></td><td></td><td></td><td></td><td></td><td></td><td>07 Jun 2022 - 07 Jun 2022</td><td>ECONBHD</td><td>EMPLOYEES PROVIDENT FUND BOARD [SSH]</td><td>-2,755</td><td>118,583</td><td>8.366</td></t<>							07 Jun 2022 - 07 Jun 2022	ECONBHD	EMPLOYEES PROVIDENT FUND BOARD [SSH]	-2,755	118,583	8.366
0 0												
Q2 Q2 <th< td=""><td></td><td></td><td></td><td></td><td></td><td></td><td></td><td></td><td></td><td></td><td></td><td>-</td></th<>												-
Out Out <td></td>												
0 Jun 2022 0 Jun 2												
0 ALEY 0 ATO WIRA NG CHUN HAU [SSH] 7,500 46.07 7,823 0 0 Jun 2022 0 Jun 2022 ENG EX 0 ATO NG HOOK [SSH] 367 2,277 0 Jun 2022 0 Jun 2022 CGB JARDINE CYCLE & CARRIAGE LIMITED [SSH] 140 9,501 89,921 0 Jun 2022 0 Jun 2022 ENG EX DATIN YAP SENG KUAN [ISK] 367 12,070 20,070 20												
08 Jun 2022 - 08 Jun 2022 CR6 JARDINE CYCLE & CARRAGE LIMITED [SSH] 140 90.591 89.921 08 Jun 2022 - 08 Jun 2022 CR6 JARDINE MATHESON HOLDINOS LIMITED [SSH] 140 90.591 89.921 08 Jun 2022 - 08 Jun 2022 CR6 JARDINE MATHESON HOLDINOS LIMITED [SSH] 140 90.591 89.921 08 Jun 2022 - 08 Jun 2022 CR6 JARDINE STRATEGIC SINGAPORE PTE LTD [SSH] 140 90.591 89.921 07 Jun 2022 - 08 Jun 2022 CR6 JARDINE STRATEGIC LIMITED [SSH] 140 90.591 89.21 07 Jun 2022 - 09 Jun 2022 CR6 JARDINE STRATEGIC LIMITED [SSH] 140 90.591 89.21 07 Jun 2022 - 09 Jun 2022 CR6 JARDINE STRATEGIC LIMITED [SSH] 140 90.591 89.21 07 Jun 2022 - 07 Jun 2022 CR6 JARDINE STRATEGIC LIMITED [SSH] 160 90.451 89.72 07 Jun 2022 - 07 Jun 2022 CR6 JARDINE STRATEGIC LIMITED [SSH] 165 90.451 89.72 07 Jun 2022 - 07 Jun 2022 CR6 JARDINE STRATEGIC LIMITED [SSH] 165 90.451 89.72 07 Jun 2022 - 07 Jun 2022 CR6 JARDINE STRATEGIC LIMITED [SSH]												
OB OB<												
Operation Operation <t< td=""><td></td><td></td><td></td><td></td><td></td><td></td><td></td><td></td><td></td><td></td><td></td><td></td></t<>												
0 B Jun 2022 0 B Jun 2022<												
0 dual0 du												-
OB MARDINE STRATEGIC LIMITED [SSH] Indo 90,901 9												-
Or Jun 2022 07 Jun 2022 CR JMH INVESTMENTS LIMITED [SSH] 65 90.451 87.72 07 Jun 2022 07 Jun 2022 CR JARDINE MATHESON HOLDINGS LIMITED [SSH] 165 90.451 87.72 07 Jun 2022 07 Jun 2022 CR JARDINE STRATEGIC SINGAPORE PTE LTD [SSH] 165 90.451 87.72 07 Jun 2022 07 Jun 2022 CR JARDINE STRATEGIC SINGAPORE PTE LTD [SSH] 165 90.451 87.72 07 Jun 2022 07 Jun 2022 CR JARDINE STRATEGIC LIMITED [SSH] 165 90.451 87.72 07 Jun 2022 07 Jun 2022 CR JARDINE STRATEGIC LIMITED [SSH] 165 90.451 87.72 07 Jun 2022 07 Jun 2022 CR JARDINE STRATEGIC LIMITED [SSH] 165 90.451 87.72 07 Jun 2022 07 Jun 2022 CR JARDINE STRATEGIC LIMITED [SSH] 165 90.451 87.72 07 Jun 2022 07 Jun 2022 CR JARDINE STRATEGIC LIMITED [SSH] 165 90.451 87.72 07 Jun 2022 07 Jun 2022 CR JARDINE STRATEGIC LIMITED [SSH] 165 90.451 87.72 07 Jun 2022 07 Jun 2022												-
Or Jun 2022 07 Jun 2022 CRB JARDINE MATHESON HOLDINGS LIMITED [SSH] 165 90.451 89.782 07 Jun 2022 07 Jun 2022 CRB JARDINE STRATEGIC SINGAPORE PTE LTD [SSH] 165 90.451 89.782 07 Jun 2022 07 Jun 2022 CRB JARDINE STRATEGIC SINGAPORE PTE LTD [SSH] 165 90.451 89.782 07 Jun 2022 07 Jun 2022 CRB JARDINE STRATEGIC LIMITED [SSH] 165 90.451 89.782 07 Jun 2022 07 Jun 2022 CRB JSH SAIX HOLDINGS LIMITED [SSH] 165 90.451 89.782 07 Jun 2022 07 Jun 2022 CRB JARDINE STRATEGIC LIMITED [SSH] 165 90.451 89.782 07 Jun 2022 07 Jun 2022 CRB JARDINE STRATEGIC LIMITED [SSH] 165 90.451 89.782 07 Jun 2022 07 Jun 2022 CRB JARDINE STRATEGIC LIMITED [SSH] 165 90.451 89.782 07 Jun 2022 07 Jun 2022 CRB JARDINE STRATEGIC LIMITED [SSH] 165 90.451 89.782 03 Jun 2022 0.7 Jun 2022 BURS DATO'LIM CHAW TENG [SSH] 40.000 454.662 56.498 03 Jun 2022 0.7 Jun 2022 SUB 200 DATO'LIM CHAW TENG [SSH] 40.000												
07 Jun 2022 0.7 Jun 2022 CR6 JARDINE STRATEGIC SINGAPORE PTE LTD [SSH] 165 90.451 97.72 07 Jun 2022 0.7 Jun 2022 CR6 JARDINE SYNCAL & CARRIAGE LIMITED [SSH] 165 90.451 97.72 07 Jun 2022 0.7 Jun 2022 CR6 JSH ASIAN HOLDINGS LIMITED [SSH] 165 90.451 97.72 07 Jun 2022 0.7 Jun 2022 CR6 JARDINE STRATEGIC LIMITED [SSH] 165 90.451 97.72 07 Jun 2022 0.7 Jun 2022 CR6 JARDINE STRATEGIC LIMITED [SSH] 165 90.451 97.72 07 Jun 2022 0.7 Jun 2022 CR6 JARDINE STRATEGIC LIMITED [SSH] 165 90.451 97.72 07 Jun 2022 0.7 Jun 2022 CR6 JARDINE STRATEGIC LIMITED [SSH] 165 90.451 97.72 0.8 Jun 2022 0.7 Jun 2022 CR6 JARDINE STRATEGIC LIMITED [SSH] 1600 165.72 13.97.022.03 Jun 2022 EURO DATO'LIM CHAW TENG [SSH] 40.000 45.662 56.698 31.97.022.03 Jun 2022 EURO SP.AF LURITURE (M) SDN. BHD. [SSH] 40.000 45.662 56.98 31.97.022.03 Jun 2022 EURO SP.AF LURITURE (M) SDN. BHD. [SSH] 40.000 45.662 56.98 31.97.022.03 Jun 2022												
07 JUN 2022 OF JUN 2022 CR JARDINE CYCLE & CARRIAGE LIMITED [SSH] 165 9.45 9.75 07 JUN 2022 OF JUN 2022 CR JARDINE STATEGE LIMITED [SSH] 165 9.45 9.75 07 JUN 2022 OF JUN 2022 CR JARDINE STATEGE LIMITED [SSH] 165 9.75 9.75 07 JUN 2022 OF JUN 2022 CR JARDINE STATEGE LIMITED [SSH] 165 9.75 9.75 08 JUN 2022 OF JUN 2022 CR JARDINE STATEGE LIMITED [SSH] 165 9.75 9.75 08 JUN 2022 OF JUN 202 CR JARDINE STATEGE LIMITED [SSH] 160 9.75 9.75 08 JUN 2022 OF JUN 202 CR JARDINE STATEGE LIMITED [SSH] 160 9.75 9.75 08 JUN 2022 OF JUN 202 CR JARDINE LIMITED [SSH] 16.00 16.0							07 Jun 2022 - 07 Jun 2022		NG TIK SUUN [UIK/CEU]	50	3,589	3.29
OF JUNC222-07 JUNC222 CEG Staks/sector/Lector CARRAGE LIMITED (SSH) Fils 90,451 83.82 Junc22-03 Junc222 ERRo DATO' SRI LIM TECK BOON (DIR/CE0) 4.000 469.43 58.82 07 Junc222-07 Junc222 CRB JARDINE STRATEGIC LIMITED (SSH) 165 90,451 89.782 3Jun 2022-03 Jun 2022 EUR0 DATO' SRI LIM TECK BOON (DIR/CE0) 4,000 469.43 58.43 03 Jun 2022-07 Junc 2022 CRB JARDINE STRATEGIC LIMITED (SSH) 165 90,451 89.782 3Jun 2022-03 Jun 2022 EUR0 DATO' LIM CHAW TENG (SSH) 4,000 454,662 56.98 03 Jun 2022-03 Jun 2022 EUR0 S.P.A. FURNITURE (M) SDN. BHD. (SSH) 40.00 454,662 56.98 03 Jun 2022-03 Jun 2022 EUR0 S.P.A. FURNITURE (M) SDN. BHD. (SSH) 40.00 454,662 56.98 03 Jun 2022-03 Jun 2022 Fill S.P.A. FURNITURE (M) SDN. BHD. (SSH) 40.00 47.51 12.95							03 Jun 2022 - 03 Jun 2022	EURO	DATO' SRI LIM TECK BOON [SSH]	-4,000	469,453	58.543
07 Jun 2022 08 Jun 2022 08 Jun 2022 08 Jun 2022 08 Jun 2022 09 Jun 2022												
$\frac{1}{10000000000000000000000000000000000$								EURO				
OB SUIT 2022 - 08 Juit 2022 CHIRD POAN SRITAN BEE HONG [SSH] 1,000 185,415 62.223 02 Juit 2022 - 02 Juit 2022 F&N EMPLOYEES PROVIDENT FUND BOARD [SSH] 10 47,531 12.959 Disclaimer: The Information in Insider Activity is extracted from www.shareinvestor.com/fundamental/insider_trades. The information on this page is provided as a service to readers. It does not constitute financial advice and/or any investment recommendations. We assume no liability for damages resulting from or arising out of the use of such information. Whilst every effort is made to ensure accuracy, the information presented is not the official record of shareholder filings. Readers are advised to read the origina filings on the Bursa Malaxsia website at www.bursamalaxsia.com								EURO				
Disclaimer: The Information in Insider Activity is extracted from www.shareinvestor.com/fundamental/insider_trades. The information on this page is provided as a service to readers. It does not constitute financial advice and/or any investment recommendations. We assume no liability for damages resulting from or arising out of the use of such information. Whilst every effort is made to ensure accuracy, the information presented is not the official record of shareholder filings. Readers are advised to read the origina filings on the Bursa Malaysia website at www.bursamalaysia.com	00 Jun 2022 - 06 Jun 2022			1,000	163,415	02.223						
assume no liability for damages resulting from or arising out of the use of such information. Whilst every effort is made to ensure accuracy, the information presented is not the official record of shareholder filings. Readers are advised to read the origina filings on the Bursa Malavsia website at www.bursamalavsia.com	Disclaimer: The Information	in Insider A	ctivity is extracted from <u>www.shareinvestor.com/fundam</u>	ental/inside	er_trades. Th	ne informati	on on this page is provided as a se	rvice to read	ers. It does not constitute financial advice and/or any inv	estment rec	commendat	tions. We
	assume no liabil	ility for dama	ages resulting from or arising out of the use of such infor	mation. Wh	nilst every ef	ffort is mad	e to ensure accuracy, the informat	ion presente	d is not the official record of shareholder filings. Readers	are advised	d to read the	e original
	nings on the Bu	i sa walaysia	a website at www.bursamataysia.com	STREET	C MAR 240	SNAS	STATISTICS AND	139 90 ST 4				

Notice Period is 05 June 2	2022 – 11 Ju	ne 2022				
Effective Change Date	Stock Name	Buyer/ Seller Name [Classification]	Bought / (Sold) ['000]	No. of Shares After Trade ['000]		
			Total	Total	% Held	
08 Jun 2022 - 08 Jun 2022	СННВ	TAN SRI LEE KIM TIONG @ LEE KIM YEW [DIR/CEO]	1,000	185,415	62.222	
08 Jun 2022 - 08 Jun 2022	СННВ	TAN SRI LEE KIM TIONG @ LEE KIM YEW [SSH]	1,000	185,415	62.222	
08 Jun 2022 - 08 Jun 2022	СННВ	PUAN SRI TAN BEE HONG [DIR/CEO]	1,000	185,415	62.223	
08 Jun 2022 - 08 Jun 2022	СННВ	PUAN SRI TAN BEE HONG [SSH]	-1,000	90,956	69.254	
08 Jun 2022 - 08 Jun 2022	СННВ	PUAN SRI TAN BEE HONG [DIR/CEO]	-1,000	90,956	69.254	
08 Jun 2022 - 08 Jun 2022	СННВ	TAN SRI LEE KIM TIONG @ LEE KIM YEW [SSH]	-1,000	67,445	51.347	
08 Jun 2022 - 08 Jun 2022	СННВ	TAN SRI LEE KIM TIONG @ LEE KIM YEW [DIR/CEO]	-1,000	67,445	51.347	
07 Jun 2022 - 07 Jun 2022	CHINHIN	MR CHIAU HAW CHOON [SSH]	69	375,411	42.434	
07 Jun 2022 - 07 Jun 2022 09 Jun 2022 - 09 Jun 2022	CHINHIN	MR CHIAU HAW CHOON [DIR/CEO] DATO LIM KHOON HENG [DIR/CEO]	69 13,776	375,411 48,780	42.434 28.92	
09 Jun 2022 - 09 Jun 2022	CHUAN	DATO DATO' LIM KHOON HENG [SIN CEO]	13,776	48,780	28.92	
08 Jun 2022 - 08 Jun 2022	СІМВ	KUMPULAN WANG PERSARAAN (DIPERBADANKAN) [SSH]	-172	698,396	6.67	
07 Jun 2022 - 07 Jun 2022	CIMB	EMPLOYEES PROVIDENT FUND BOARD [SSH]	98	1,709,508	16.32	
03 Jun 2022 - 03 Jun 2022	CIMB	EMPLOYEES PROVIDENT FUND BOARD [SSH]	-2,670	1,709,411	16.32	
02 Jun 2022 - 02 Jun 2022	CIMB	EMPLOYEES PROVIDENT FUND BOARD [SSH]	-2,870	1,712,080	16.35	
01 Jun 2022 - 01 Jun 2022	СІМВ	EMPLOYEES PROVIDENT FUND BOARD [SSH]	-1,754	1,713,830	16.36	
02 Jun 2022 - 02 Jun 2022	CIMB	KUMPULAN WANG PERSARAAN (DIPERBADANKAN) [SSH]	-1,000	698,568	6.67	
31 May 2022 - 31 May 2022	CIMB	EMPLOYEES PROVIDENT FUND BOARD [SSH]	-2,685	1,715,584	16.38	
07 Jun 2022 - 09 Jun 2022	CRG	DATO' SRI CHIANG FONG YEE [DIR/CEO]	394	270,627	33.591	
07 Jun 2022 - 09 Jun 2022	CRG	DATO' SRI CHIANG FONG YEE [SSH]	394	196,987	24.451	
03 Jun 2022 - 03 Jun 2022	CRG	DATO' SRI CHIANG FONG YEE [DIR/CEO]	1,032	270,232	33.542	
03 Jun 2022 - 03 Jun 2022	CRG	DATO' SRI CHIANG FONG YEE [SSH]	1,032	196,593	24.402	
09 Jun 2022 - 09 Jun 2022	CYPARK	TAN SRI RAZALI BIN ISMAIL [DIR/CEO]	-2,450	22,835	3.878	
07 Jun 2022 - 07 Jun 2022 03 Jun 2022 - 03 Jun 2022	DAYANG	URUSHARTA JAMAAH SDN. BHD. [SSH] URUSHARTA JAMAAH SDN. BHD. [SSH]	-474 -730	93,486 93,960	8.075 8.116	
02 Jun 2022 - 02 Jun 2022	DAYANG	URUSHARTA JAMAAH SDN. BHD. [SSH]	-208	94,690	8.179	
08 Jun 2022 - 08 Jun 2022	DBHD	JOHOR CORPORATION [SSH]	2	272,386	83.355	
08 Jun 2022 - 08 Jun 2022	DBHD	JLAND GROUP SDN. BHD. (FORMERLY KNOWN AS ABSOLUTE	2	228,422	69.901	
		AMBIENT SDN. BHD.) [SSH]				
07 Jun 2022 - 07 Jun 2022	DIGI	EMPLOYEE PROVIDENT FUND BOARD [SSH]	-520	1,164,191	14.974	
03 Jun 2022 - 03 Jun 2022	DIGI	EMPLOYEE PROVIDENT FUND BOARD [SSH]	-524	1,164,711	14.98	
03 Jun 2022 - 03 Jun 2022	DPHARMA	PERMODALAN NASIONAL BERHAD [SSH]	-1,022	410,268	43.084	
03 Jun 2022 - 03 Jun 2022	DPHARMA	YAYASAN PELABURAN BUMIPUTRA [SSH]	-1,022	410,268 411,289	43.084	
02 Jun 2022 - 02 Jun 2022 02 Jun 2022 - 02 Jun 2022	DPHARMA DPHARMA	PERMODALAN NASIONAL BERHAD [SSH] YAYASAN PELABURAN BUMIPUTRA [SSH]	-676 -676	411,289	43.192 43.192	
07 Jun 2022 - 07 Jun 2022	DRBHCOM	EMPLOYEES PROVIDENT FUND BOARD [SSH]	-60	207,841	10.751	
03 Jun 2022 - 03 Jun 2022	DRBHCOM	EMPLOYEES PROVIDENT FUND BOARD [SSH]	-292	207,900	10.754	
02 Jun 2022 - 02 Jun 2022	DRBHCOM	EMPLOYEES PROVIDENT FUND BOARD [SSH]	-53	208,193	10.769	
07 Jun 2022 - 07 Jun 2022	DSONIC	URUSHARTA JAMAAH SDN. BHD. [SSH]	-172	267,140	9.326	
02 Jun 2022 - 02 Jun 2022	DUFU	LEE WEN-JUNG [SSH]	35	51,479	9.728	
07 Jun 2022 - 08 Jun 2022	ECM	DATO LIM KIAN ONN [SSH]	2,000	193,260	40.269	
07 Jun 2022 - 08 Jun 2022	ECM	DATO LIM KIAN ONN [DIR/CEO]	2,000	193,260	40.269	
03 Jun 2022 - 03 Jun 2022	ECM	DATO LIM KIAN ONN [DIR/CEO]	379	191,260	39.852	
03 Jun 2022 - 03 Jun 2022	ECM	DATO LIM KIAN ONN [SSH]	379	191,260	39.852	
01 Jun 2022 - 02 Jun 2022	ECM	GARYNMA MY CAPITAL LIMITED [SSH]	4,456	76,711	15.984	
01 Jun 2022 - 02 Jun 2022	ECM	JULIUS BAER TRUST COMPANY (SINGAPORE) LIMITED [SSH]	4,456	76,711	15.984	
01 Jun 2022 - 02 Jun 2022	ECM	GARYNMA MY HOLDINGS LIMITED [SSH]	4,456	76,711	15.984	
07 Jun 2022 - 07 Jun 2022	ECONBHD	EMPLOYEES PROVIDENT FUND BOARD [SSH]	-2,755	118,583	8.366	
03 Jun 2022 - 03 Jun 2022 02 Jun 2022 - 02 Jun 2022	ECONBHD ECONBHD	EMPLOYEES PROVIDENT FUND BOARD [SSH]	-1,692	121,338	8.56 8.679	
01 Jun 2022 - 01 Jun 2022	ECONBHD	EMPLOYEES PROVIDENT FUND BOARD [SSH] EMPLOYEES PROVIDENT FUND BOARD [SSH]	-692 -912	123,030 123,722	8.728	
07 Jun 2022 - 07 Jun 2022	EG	DATO' KANG PANG KIANG [DIR/CEO]	1,960	56,262	14.104	
07 Jun 2022 - 07 Jun 2022	EG	DATO' KANG PANG KIANG [SSH]	1,960	56,262	14.104	
01 Jun 2022 - 02 Jun 2022	EITA	MR CHIA MAK HOOI [DIR/CEO]	200	500	0.192	
07 Jun 2022 - 09 Jun 2022	ENGTEX	DATO' NG HOOK [SSH]	367	123,070	28.277	
07 Jun 2022 - 09 Jun 2022	ENGTEX	DATIN YAP SENG KUAN [SSH]	367	123,070	28.277	
07 Jun 2022 - 09 Jun 2022	ENGTEX	DATIN YAP SENG KUAN [DIR/CEO]	367	123,070	28.277	
07 Jun 2022 - 09 Jun 2022	ENGTEX	DATO' NG HOOK [DIR/CEO]	367	123,070	28.277	
02 Jun 2022 - 03 Jun 2022	ENGTEX	DATO' NG HOOK [SSH]	365	122,703	28.193	
02 Jun 2022 - 03 Jun 2022	ENGTEX	DATIN YAP SENG KUAN [DIR/CEO]	365	122,703	28.193	
02 Jun 2022 - 03 Jun 2022	ENGTEX	DATO' NG HOOK [DIR/CEO]	365	122,703	28.193	
02 Jun 2022 - 03 Jun 2022	ENGTEX	DATIN YAP SENG KUAN [SSH]	365	122,703	28.193	
07 Jun 2022 - 07 Jun 2022	ENG- TEX-WB	NG YIK SOON [DIR/CEO]	50	3,589	3.29	
03 Jun 2022 - 03 Jun 2022	EURO	DATO' SRI LIM TECK BOON [SSH]	-4,000	469,453	58.543	
03 Jun 2022 - 03 Jun 2022	EURO	DATO' SRI LIM TECK BOON [DIR/CEO]	-4,000	469,453	58.543	
03 Jun 2022 - 03 Jun 2022	EURO	DATO' LIM CHAW TENG [SSH]	-4,000	454,662	56.698	
03 Jun 2022 - 03 Jun 2022	EURO	S.P.A. FURNITURE (M) SDN. BHD. [SSH]	-4,000	454,662	56.698	
00 L 0000 00 L 0000	EON		10			



Barry Contraction

N.

20

PURNELL

PURNELL ASIA TEL.: +65.9817.3378

5.32

 $\mathbf{\lambda}$

1.70.10

PURNELL

PURNELL_OFFICIAL

WWW.PURNELLWATCHES.COM

INSIDER ACTIVITY

Invest |32

Notice Period is 05 June 2	022 – 11 lur	ne 2022				Notice Period is 05 June 2	2022 – 11 lu	ne 2022			
		1 June 2022 Boug / (So		No. of Shares After Trade					Bought / (Sold)	No. of S After T	
Effective Change Date	Stock Name			Aiter 1 ['000	0]	Effective Change Date	Stock Name	Buyer/ Seller Name [Classification]	['000]	['00	00]
			Total	Total	% Held				Total	Total	% Held
01 Jun 2022 - 01 Jun 2022	F&N	EMPLOYEES PROVIDENT FUND BOARD [SSH]	205	46,844	12.772	03 Jun 2022 - 03 Jun 2022	IOIPG	EMPLOYEES PROVIDENT FUND BOARD [SSH]	-181	443,563	8.056
08 Jun 2022 - 08 Jun 2022	FFB	MR LOI TUAN EE [SSH]	1,801	829,111	44.625	02 Jun 2022 - 02 Jun 2022	IOIPG	EMPLOYEES PROVIDENT FUND BOARD [SSH]	-50	443,744	8.059
08 Jun 2022 - 08 Jun 2022 02 Jun 2022 - 02 Jun 2022	FFB FIAMMA	MR LOI TUAN EE [DIR/CEO] DATO' BAHAR BIN AHMAD [DIR/CEO]	1,801 -66	829,111 34	44.625 0.007	01 Jun 2022 - 01 Jun 2022 02 Jun 2022 - 02 Jun 2022	IOIPG JADEM	EMPLOYEES PROVIDENT FUND BOARD [SSH] DATO SRI CHONG WEI CHUAN [SSH]	-283 -1,963	443,794 21,607	8.06 6.71
07 Jun 2022 - 09 Jun 2022	FLEXI	TAN KONG LEONG [SSH]	300	124,953	43.935	02 Jun 2022 - 02 Jun 2022	JADEM	X INFINITY GROUP BERHAD [SSH]	-1,963	20,757	6.446
07 Jun 2022 - 09 Jun 2022	FLEXI	TAN KONG LEONG [DIR/CEO]	300	124,953	43.935	02 Jun 2022 - 02 Jun 2022	JADEM	X INFINITY HOLDING SDN BHD [SSH]	-1,963	20,757	6.446
07 Jun 2022 - 09 Jun 2022		PHITCHAYA ARSANGKU [SSH]	300	124,953	43.935	08 Jun 2022 - 08 Jun 2022	JCY	DATO' TAN SHIH LENG [DIR/CEO]	422	9,693	0.459
02 Jun 2022 - 03 Jun 2022 02 Jun 2022 - 03 Jun 2022	FLEXI	TAN KONG LEONG [SSH] TAN KONG LEONG [DIR/CEO]	200 200	124,653 124,653	43.83 43.83	03 Jun 2022 - 03 Jun 2022 03 Jun 2022 - 03 Jun 2022	JIANKUN KAB	MR ANG KIAN YOU [SSH] DATO' LAI KENG ONN [SSH]	1,403 -8,750	12,914 595,230	5.806 33.11
02 Jun 2022 - 03 Jun 2022		PHITCHAYA ARSANGKU [SSH]	200	124,653	43.83	03 Jun 2022 - 03 Jun 2022	KAB	DATO' LAI KENG ONN [DIR/CEO]	-8,750	595,230	33.11
07 Jun 2022 - 08 Jun 2022	FPGROUP	DATO' ONG CHOON HENG [SSH]	50	187,050	34.619	03 Jun 2022 - 03 Jun 2022	КАВ	MR KINGTON TONG KUM LOONG [SSH]	8,750	243,349	13.53
07 Jun 2022 - 08 Jun 2022	FPGROUP	DATO' ONG CHOON HENG [DIR/CEO]	50	187,050	34.619	07 Jun 2022 - 07 Jun 2022	KLCC	EMPLOYEES PROVIDENT FUND BOARD [SSH]	14	181,055	10.029
03 Jun 2022 - 03 Jun 2022 03 Jun 2022 - 03 Jun 2022	FPGROUP	DATO' ONG CHOON HENG [SSH] DATO' ONG CHOON HENG [DIR/CEO]	225 225	187,000 187,000	34.609 34.609	07 Jun 2022 - 07 Jun 2022 03 Jun 2022 - 03 Jun 2022	KLCC KLCC	EMPLOYEES PROVIDENT FUND BOARD [SSH] EMPLOYEES PROVIDENT FUND BOARD [SSH]	14 52	181,055 181,041	10.029
01 Jun 2022 - 01 Jun 2022	GASMSIA	EMPLOYEES PROVIDENT FUND BOARD [SSH]	146	64,485	5.022	03 Jun 2022 - 03 Jun 2022	KLCC	EMPLOYEES PROVIDENT FUND BOARD [SSH]	52	181,041	10.028
09 Jun 2022 - 09 Jun 2022	GCAP	DATUK YAP YEE PING [DIR/CEO]	225	13,360	4.17	02 Jun 2022 - 02 Jun 2022	KLCC	EMPLOYEES PROVIDENT FUND BOARD [SSH]	34	180,989	10.025
03 Jun 2022 - 03 Jun 2022	GCAP	MR LEE POH HIN [SSH]	30 30	31,276	9.751	02 Jun 2022 - 02 Jun 2022	KLCC	EMPLOYEES PROVIDENT FUND BOARD [SSH]	34	180,989	10.025
03 Jun 2022 - 03 Jun 2022 07 Jun 2022 - 07 Jun 2022	GCAP GDEX	MR LEE YEE LONG [SSH] MR TEONG TECK LEAN [DIR/CEO]	30 1,256	30,273 2,200,242	9.439 39.431	07 Jun 2022 - 07 Jun 2022 03 Jun 2022 - 03 Jun 2022	KLK KLK	EMPLOYEES PROVIDENT FUND BOARD [SSH] EMPLOYEES PROVIDENT FUND BOARD [SSH]	517 248	108,927	10.103
03 Jun 2022 - 03 Jun 2022	GENP	KUMPULAN WANG PERSARAAN (DIPERBADANKAN) [SSH]	27	66,924	7.459	02 Jun 2022 - 02 Jun 2022	KLK	EMPLOYEES PROVIDENT FUND BOARD [SSH]	568	108,162	10.032
08 Jun 2022 - 08 Jun 2022	GENTING	TAN SRI LIM KOK THAY [SSH]	-2,692	1,694,779	44.014	01 Jun 2022 - 01 Jun 2022	KLK	EMPLOYEES PROVIDENT FUND BOARD [SSH]	-108	107,594	9.979
08 Jun 2022 - 08 Jun 2022	GENTING	KIEN HUAT INTERNATIONAL LIMITED [SSH]	-2,692	1,694,779	44.014	07 Jun 2022 - 07 Jun 2022	KOSSAN	EMPLOYEES PROVIDENT FUND BOARD [SSH]	-1,638	201,210	7.886
08 Jun 2022 - 08 Jun 2022 08 Jun 2022 - 08 Jun 2022	GENTING	MR LIM KEONG HUI [DIR/CEO] PARKVIEW MANAGEMENT SDN BHD [SSH]	-2,692 -2,692	1,694,779 1,694,779	44.014 44.014	03 Jun 2022 - 03 Jun 2022 02 Jun 2022 - 02 Jun 2022	KOSSAN KOSSAN	EMPLOYEES PROVIDENT FUND BOARD [SSH] EMPLOYEES PROVIDENT FUND BOARD [SSH]	-4,327 -413	202,848	7.95 8.119
08 Jun 2022 - 08 Jun 2022	GENTING	MR LIM KEONG HUI [SSH]	-2,692	1,694,779	44.014	01 Jun 2022 - 01 Jun 2022	KOSSAN	EMPLOYEES PROVIDENT FUND BOARD [SSH]	-87	207,587	8.136
08 Jun 2022 - 08 Jun 2022	GENTING	TAN SRI LIM KOK THAY [DIR/CEO]	-2,692	1,694,779	44.014	08 Jun 2022 - 08 Jun 2022	KSSC	DR LIM PANG KIAM [SSH]	28	8,947	7.767
08 Jun 2022 - 08 Jun 2022	GENTING	KIEN HUAT REALTY SDN BERHAD [SSH]	-2,692	1,646,659	42.764	03 Jun 2022 - 03 Jun 2022	KSSC	DR LIM PANG KIAM [SSH]	10	8,919	7.742
07 Jun 2022 - 07 Jun 2022 07 Jun 2022 - 07 Jun 2022	GENTING	MR LIM KEONG HUI [SSH] TAN SRI LIM KOK THAY [DIR/CEO]	-20,000	1,697,472 1,697,472	44.084 44.084	01 Jun 2022 - 01 Jun 2022 07 Jun 2022 - 07 Jun 2022	LAYHONG LGMS	DATO' YAP CHOR HOW [DIR/CEO] MISS GOH SOON SEI [SSH]	-3,000 45,600	3,284 319,005	0.444 69.958
07 Jun 2022 - 07 Jun 2022	GENTING	MR LIM KEONG HUI [DIR/CEO]	-20,000	1,697,472	44.084	07 Jun 2022 - 07 Jun 2022	LGMS	MR FONG CHOONG FOOK [DIR/CEO]	-45,600	319,005	69.958
07 Jun 2022 - 07 Jun 2022	GENTING	PARKVIEW MANAGEMENT SDN BHD [SSH]	-20,000	1,697,472	44.084	07 Jun 2022 - 07 Jun 2022	LGMS	MR FONG CHOONG FOOK [SSH]	-45,600	319,005	69.958
07 Jun 2022 - 07 Jun 2022 07 Jun 2022 - 07 Jun 2022	GENTING	TAN SRI LIM KOK THAY [SSH] KIEN HUAT INTERNATIONAL LIMITED [SSH]	-20,000	1,697,472 1,697,472	44.084 44.084	07 Jun 2022 - 07 Jun 2022 07 Jun 2022 - 07 Jun 2022	LGMS LGMS	MISS GOH SOON SEI [DIR/CEO]	-45,600 250	319,005 250	69.958 0.055
02 Jun 2022 - 07 Jun 2022	GENTING	MR LIM KEONG HUI [SSH]	-6,584	1,717,472	44.603	07 Jun 2022 - 07 Jun 2022	LGMS	DR TEH CHEE GHEE [DIR/CEO] TS. LIM MEI SHYAN [DIR/CEO]	-200	200	0.035
02 Jun 2022 - 07 Jun 2022	GENTING	MR LIM KEONG HUI [DIR/CEO]	-6,584	1,717,472	44.603	07 Jun 2022 - 07 Jun 2022	LITRAK	EMPLOYEES PROVIDENT FUND BOARD [SSH]	303	31,703	5.891
02 Jun 2022 - 07 Jun 2022	GENTING	TAN SRI LIM KOK THAY [DIR/CEO]	-6,584	1,717,472	44.603	03 Jun 2022 - 03 Jun 2022	LITRAK	EMPLOYEES PROVIDENT FUND BOARD [SSH]	216	31,400	5.835
02 Jun 2022 - 07 Jun 2022 02 Jun 2022 - 07 Jun 2022	GENTING	PARKVIEW MANAGEMENT SDN BHD [SSH] KIEN HUAT INTERNATIONAL LIMITED [SSH]	-6,584 -6,584	1,717,472 1,717,472	44.603 44.603	03 Jun 2022 - 07 Jun 2022 02 Jun 2022 - 02 Jun 2022	LITRAK	IR HAJI YUSOFF BIN DAUD [DIR/CEO] EMPLOYEES PROVIDENT FUND BOARD [SSH]	-73 625	656 31,184	0.122
02 Jun 2022 - 07 Jun 2022	GENTING	TAN SRI LIM KOK THAY [SSH]	-6,584	1,717,472	44.603	02 Jun 2022 - 03 Jun 2022	LKL	MR ANG KIAN YOU [SSH]	3,632	52,818	5.436
02 Jun 2022 - 07 Jun 2022	GENTING	KIEN HUAT REALTY SDN BERHAD [SSH]	-6,584	1,649,352	42.834	07 Jun 2022 - 07 Jun 2022	LUSTER	MR PHUAH CHENG PENG [SSH]	8,000	232,614	7.806
03 Jun 2022 - 03 Jun 2022	GLOMAC	SHAPADU CAPITAL SDN. BHD. [SSH]	80,060	80,060	10.424	07 Jun 2022 - 07 Jun 2022	LUSTER	MR PHUAH CHENG PENG [DIR/CEO]	8,000	232,614	7.806
07 Jun 2022 - 10 Jun 2022 03 Jun 2022 - 03 Jun 2022	GTRONIC	MR NG KWENG CHONG [DIR/CEO] MR SUNILDEEP SINGH DHALIWAL [DIR/CEO]	16 41	39,482 69,880	5.9 30.29	08 Jun 2022 - 09 Jun 2022 07 Jun 2022 - 07 Jun 2022	MAGNI	MR TAN POAY SENG [DIR/CEO] EMPLOYEES PROVIDENT FUND BOARD [SSH]	201	105,801 502,213	24.41 10.276
03 Jun 2022 - 03 Jun 2022	HANDAL	MR SUNILDEEP SINGH DHALIWAL [DIA/CEO]	41	69,880	30.29	03 Jun 2022 - 03 Jun 2022	MALAKOF	EMPLOYEES PROVIDENT FUND BOARD [SSH]	-2,272	504,485	10.323
03 Jun 2022 - 03 Jun 2022	HANDAL	SEAOFFSHORE EQUITIES SDN BHD [SSH]	41	51,298	22.23	03 Jun 2022 - 03 Jun 2022	MALAKOF	URUSHARTA JAMAAH SDN. BHD. [SSH]	710	498,500	10.2
03 Jun 2022 - 03 Jun 2022	HANDAL	ENCIK YAMANI HAFEZ BIN MUSA [SSH]	41	51,298	22.23	02 Jun 2022 - 02 Jun 2022	MALAKOF	EMPLOYEES PROVIDENT FUND BOARD [SSH]	-1,000	506,714	10.368
03 Jun 2022 - 03 Jun 2022 03 Jun 2022 - 03 Jun 2022	HANDAL	SEAOFFSHORE PRODUCTION SOLUTIONS SDN BHD [SSH] SEAOFFSHORE CAPITAL SDN BHD [SSH]	41 41	51,298 51,298	22.23 22.23	02 Jun 2022 - 02 Jun 2022 01 Jun 2022 - 01 Jun 2022	MALAKOF	URUSHARTA JAMAAH SDN. BHD. [SSH] EMPLOYEES PROVIDENT FUND BOARD [SSH]	1,567 -435	497,790 507,714	10.186 10.389
07 Jun 2022 - 07 Jun 2022	HARTA	EMPLOYEES PROVIDENT FUND BOARD [SSH]	-1,201	263,467	7.687	01 Jun 2022 - 01 Jun 2022	MALAKOF	URUSHARTA JAMAAH SDN. BHD. [SSH]	-802	496,223	10.154
03 Jun 2022 - 03 Jun 2022	HARTA	EMPLOYEES PROVIDENT FUND BOARD [SSH]	-823	264,668	7.722	08 Jun 2022 - 09 Jun 2022	MATANG	MR ANG KIAN YOU [SSH]	6,231	175,970	8.102
02 Jun 2022 - 02 Jun 2022	HARTA	EMPLOYEES PROVIDENT FUND BOARD [SSH]	-1,050	265,491	7.746	03 Jun 2022 - 03 Jun 2022	MATANG	DATUK TEOH SEW HOCK [DIR/CEO]	1,200	9,028	0.416
01 Jun 2022 - 01 Jun 2022 09 Jun 2022 - 09 Jun 2022	HARTA	EMPLOYEES PROVIDENT FUND BOARD [SSH] KAYNE ANDERSON RUDNICK INVESTMENT MANAGEMENT	-530 -55	266,541 15,150	7.776 5.015	02 Jun 2022 - 02 Jun 2022 07 Jun 2022 - 07 Jun 2022	MATANG	MR ANG KIAN YOU [SSH] EMPLOYEES PROVIDENT FUND BOARD [SSH]	2,075	169,740 71,679	7.815 8.592
		LLC. [SSH]				02 Jun 2022 - 02 Jun 2022	MATRIX	EMPLOYEES PROVIDENT FUND BOARD [SSH]	-116	71,829	8.61
07 Jun 2022 - 07 Jun 2022	HEIM	KAYNE ANDERSON RUDNICK INVESTMENT MANAGEMENT LLC. [SSH]	-64	15,205	5.033	07 Jun 2022 - 07 Jun 2022	MAXIS	EMPLOYEES PROVIDENT FUND BOARD ('EPF BOARD') [SSH]	-378	938,028	11.986
03 Jun 2022 - 03 Jun 2022	HEIM	KAYNE ANDERSON RUDNICK INVESTMENT MANAGEMENT LLC. [SSH]	-157	15,269	5.054	03 Jun 2022 - 03 Jun 2022	MAXIS	EMPLOYEES PROVIDENT FUND BOARD ('EPF BOARD') [SSH]	-584	938,406	11.991
02 Jun 2022 - 02 Jun 2022	HEIM	KAYNE ANDERSON RUDNICK INVESTMENT MANAGEMENT	-52	15,426	5.106	08 Jun 2022 - 08 Jun 2022	MAYBANK	AMANAHRAYA TRUSTEES BERHAD - AMANAH SAHAM BUMIPUTERA [SSH]	-3,670	3,960,632	33.088
07 Jun 2022 - 07 Jun 2022	HLBANK	LLC. [SSH] EMPLOYEES PROVIDENT FUND BOARD [SSH]	-973	204,949	9.822	07 Jun 2022 - 07 Jun 2022	MAYBANK	EMPLOYEES PROVIDENT FUND BOARD [SSH]	1,598	1,654,210	13.82
03 Jun 2022 - 03 Jun 2022		EMPLOYEES PROVIDENT FOND BOARD [SSH] EMPLOYEES PROVIDENT FUND BOARD [SSH]	818	204,949	9.822	07 Jun 2022 - 07 Jun 2022	MAYBANK	AMANAHRAYA TRUSTEES BERHAD - AMANAH SAHAM BUMIPUTERA [SSH]	-1,792	3,964,302	33.119
02 Jun 2022 - 02 Jun 2022	HLBANK	EMPLOYEES PROVIDENT FUND BOARD [SSH]	201	205,103	9.829	03 Jun 2022 - 03 Jun 2022	MAYBANK	EMPLOYEES PROVIDENT FUND BOARD [SSH]	2,500	1,652,612	13.806
01 Jun 2022 - 01 Jun 2022	HLBANK	EMPLOYEES PROVIDENT FUND BOARD [SSH]	-210	204,902	9.82	03 Jun 2022 - 03 Jun 2022	MAYBANK	AMANAHRAYA TRUSTEES BERHAD - AMANAH SAHAM BUMIPUTERA [SSH]	-2,000	3,966,094	33.134
10 Jun 2022 - 10 Jun 2022 03 Jun 2022 - 07 Jun 2022		DATO' DR JIM KHOR MUN WEI [DIR/CEO] DATO' MOHAMMED BIN HAJI CHE HUSSEIN [DIR/CEO]	10 17	286 17	0.089	02 Jun 2022 - 02 Jun 2022	MAYBANK	EMPLOYEES PROVIDENT FUND BOARD [SSH]	900	1,650,112	13.785
01 Jun 2022 - 01 Jun 2022	HSPLANT	TAN SRI DATUK SERI PANGLIMA LAU CHO KUN @ LAU YU	-106	556,008	69.528	02 Jun 2022 - 02 Jun 2022	MAYBANK	AMANAHRAYA TRUSTEES BERHAD - AMANAH SAHAM BUMIPUTERA [SSH]	-790	3,968,094	33.15
01 Jun 2022 - 01 Jun 2022	HSPLANT	CHAK [SSH] GEK POH (HOLDINGS) SDN BHD [SSH]	-106	556,008	69.528	02 Jun 2022 - 02 Jun 2022	MAYBANK	PERMODALAN NASIONAL BERHAD [SSH]	-275	844,588	7.056
08 Jun 2022 - 08 Jun 2022		DATO' MOHD ZAKHIR SIDDIQY BIN SIDEK [DIR/CEO]	600	1,183	0.239	02 Jun 2022 - 02 Jun 2022	MAYBANK	YAYASAN PELABURAN BUMIPUTRA ("YPB") [SSH]	-275	844,588	7.056
07 Jun 2022 - 07 Jun 2022	інн	EMPLOYEES PROVIDENT FUND BOARD [SSH]	223	853,361	9.694	01 Jun 2022 - 01 Jun 2022 03 Jun 2022 - 03 Jun 2022	MAYBANK	EMPLOYEES PROVIDENT FUND BOARD [SSH] EMPLOYEES PROVIDENT FUND BOARD [SSH]	1,561 360	1,649,212 37,803	13.778 9.671
03 Jun 2022 - 03 Jun 2022	ІНН	EMPLOYEES PROVIDENT FUND BOARD [SSH]	1,258	853,138	9.692	01 Jun 2022 - 01 Jun 2022	MBMR	EMPLOYEES PROVIDENT FUND BOARD [SSH]	404	37,443	9.579
02 Jun 2022 - 02 Jun 2022 01 Jun 2022 - 01 Jun 2022	ІНН	EMPLOYEES PROVIDENT FUND BOARD [SSH] EMPLOYEES PROVIDENT FUND BOARD [SSH]	713 101	851,879 851,166	9.677 9.669	07 Jun 2022 - 07 Jun 2022	MFLOUR	MR AZHARI ARSHAD [DIR/CEO]	5,900	28,040	2.749
07 Jun 2022 - 07 Jun 2022	IJM	URUSHARTA JAMAAH SDN BHD [SSH]	486	214,674	6.081	08 Jun 2022 - 08 Jun 2022	MGRC	ENCIK NOOR AZRI BIN DATO' SRI NOOR AZERAI [DIR/CEO]	120	120	0.097
03 Jun 2022 - 03 Jun 2022	IJM	URUSHARTA JAMAAH SDN BHD [SSH]	721	214,188	6.067	03 Jun 2022 - 03 Jun 2022 02 Jun 2022 - 02 Jun 2022	MHC MICROLN	MR CHAN KAM LEONG [DIR/CEO] OMESTI BERHAD [SSH]	-70 -15,000	3 525,595	0.002 49.199
01 Jun 2022 - 01 Jun 2022		URUSHARTA JAMAAH SDN BHD [SSH]	-268	213,467	6.047	02 Jun 2022 - 02 Jun 2022	MICROLN	OMESTI HOLDINGS BERHAD [SSH]	-15,000	525,595	49.199
03 Jun 2022 - 03 Jun 2022 02 Jun 2022 - 02 Jun 2022	INARI	EMPLOYEES PROVIDENT FUND BOARD [SSH] EMPLOYEES PROVIDENT FUND BOARD [SSH]	400 1,493	298,699 298,299	8.058 8.047	02 Jun 2022 - 02 Jun 2022	MICROLN	DATO' SERI MOHD KHAIRI BIN DATO' MAT JAHYA [DIR/CEO]	-25,000	64,360	6.025
03 Jun 2022 - 03 Jun 2022		KUMPULAN WANG PERSARAAN (DIPERBADANKAN) [SSH]	70	339,994	9.172	02 Jun 2022 - 02 Jun 2022 09 Jun 2022 - 09 Jun 2022	MICROLN MIKROMB	DATO' SERI MOHD KHAIRI BIN MAT JAHYA [SSH] MR LOW KHEK HENG @ LOW CHOON HUAT [SSH]	-25,000 287	64,360	6.025 17.72
01 Jun 2022 - 01 Jun 2022		EMPLOYEES PROVIDENT FUND BOARD [SSH]	200	296,806	8.007	09 Jun 2022 - 09 Jun 2022 03 Jun 2022 - 03 Jun 2022	MIKROMB	MR LOW KHEK HENG @ LOW CHOON HUAT [SSH] EMPLOYEES PROVIDENT FUND BOARD [SSH]	287	104,408 559,157	17.72 12.53
27 May 2022 - 27 May 2022		DATIN CHEAH KIM CHOO [DIR/CEO]	300	528,257	74.837	02 Jun 2022 - 02 Jun 2022	MISC	EMPLOYEES PROVIDENT FUND BOARD [SSH]	515	558,157	12.5
27 May 2022 - 27 May 2022 03 Jun 2022 - 07 Jun 2022		DATIN CHEAH KIM CHOO [SSH] MR LIM OOI JOO [SSH]	300 220	507,329 234,954	71.872 43.896	01 Jun 2022 - 01 Jun 2022	MISC	EMPLOYEES PROVIDENT FUND BOARD [SSH]	702	557,642	12.49
03 Jun 2022 - 07 Jun 2022		MR LIM OOI JOO [DIR/CEO]	220	234,954	43.896	07 Jun 2022 - 07 Jun 2022	MRDIY	HYPTIS LIMITED [SSH]	1,505	545,969	8.688
03 Jun 2022 - 07 Jun 2022		MADAM KOK CHIN SEOW [SSH]	220	187,223	34.978	07 Jun 2022 - 07 Jun 2022 07 Jun 2022 - 07 Jun 2022	MRDIY	CREADOR III L.P. [SSH] CREADOR II LLC [SSH]	1,505 1,505	545,969 545,969	8.688
03 Jun 2022 - 07 Jun 2022	INTA	APEXJAYA INDUSTRIES SDN BHD [SSH]	220	185,916	34.734	07 Jun 2022 - 07 Jun 2022	MSNIAGA	SHAPADU CAPITAL SDN. BHD. [SSH]	30	16,102	26.659
01 Jun 2022 - 02 Jun 2022 01 Jun 2022 - 02 Jun 2022		MR LIM OOI JOO [SSH] MR LIM OOI JOO [DIR/CEO]	110 110	234,734 234,734	43.855 43.855	30 May 2022 - 30 May 2022	MSNIAGA	SHAPADU CAPITAL SDN. BHD. [SSH]	18	16,072	26.609
01 Jun 2022 - 02 Jun 2022		MADAM KOK CHIN SEOW [SSH]	110	187,003	43.855 34.937	07 Jun 2022 - 07 Jun 2022	MYEG	EMPLOYEES PROVIDENT FUND BOARD [SSH]	127	405,697	5.493
01 Jun 2022 - 02 Jun 2022	INTA	APEXJAYA INDUSTRIES SDN BHD [SSH]	110	185,696	34.693	02 Jun 2022 - 02 Jun 2022 01 Jun 2022 - 01 Jun 2022	MYEG MYEG	EMPLOYEES PROVIDENT FUND BOARD [SSH] EMPLOYEES PROVIDENT FUND BOARD [SSH]	1,663 -1,500	405,570 403,907	5.491 5.469
03 Jun 2022 - 07 Jun 2022		MR LIM OOI JOO [DIR/CEO]	80	58,737	43.894	07 Jun 2022 - 07 Jun 2022	MYNEWS	EMPLOYEES PROVIDENT FUND BOARD [SSH]	-104	403,907	5.931
03 Jun 2022 - 03 Jun 2022 07 Jun 2022 - 07 Jun 2022		EMPLOYEES PROVIDENT FUND BOARD [SSH] EMPLOYEES PROVIDENT FUND BOARD [SSH]	-564 -62	675,463 443,501	10.872 8.055	07 Jun 2022 - 07 Jun 2022	NCT	DATO' YAP FOOK CHOY [SSH]	2,236	492,620	50.642
				3,301	0.000	07 Jun 2022 - 07 Jun 2022	NCT	DATO' YAP FOOK CHOY [DIR/CEO]	2,236	492,620	50.642

Disclaimer: The Information in Insider Activity is extracted from www.shareinvestor.com/fundamental/insider_trades. The information on this page is provided as a service to readers. It does not constitute financial advice and/or any investment recommendations. We assume no liability for damages resulting from or arising out of the use of such information. Whilst every effort is made to ensure accuracy, the information presented is not the official record of shareholder filings. Readers are advised to read the original filings on the Bursa Malaysia website at www.bursamalaysia.com

INSIDER ACTIVITY

Notice Period is 05 June 2022 – 11 June 2022

FRIDAY JUN 17, 2022

Notice Period is 05 June 2022 – 11 June 2022

Invest |33

Notice Period is 05 June 2	2022 - 11 Jul		Bought	No. of S		Notice Period is 05 June	2022 - 11 Ju		Bought	No. of	
Effective Change Date	Stock Name	Buyer/ Seller Name [Classification]	/ (Sold) ['000]	After T ['00		Effective Change Date	Stock Name	Buyer/ Seller Name [Classification]	/ (Sold) ['000]	After ['00	
	Name		Total	Total	% Held		Name		Total	Total	% Held
03 Jun 2022 - 03 Jun 2022	NCT	DATO' SRI YAP NGAN CHOY [DIR/CEO]	501	496,510	51.042	07 Jun 2022 - 07 Jun 2022	SHANG	ABRDN PLC (FORMERLY KNOWN AS STANDARD LIFE ABER- DEEN PLC) [SSH]	-61	32,843	7.464
03 Jun 2022 - 03 Jun 2022	NCT	DATO' SRI YAP NGAN CHOY [SSH]	501	496,510	51.042	07 Jun 2022 - 07 Jun 2022	SHANG	ABRDN ASIA LIMITED (FORMERLY KNOWN AS ABERDEEN	-61	26,302	5.978
02 Jun 2022 - 02 Jun 2022 02 Jun 2022 - 02 Jun 2022	NCT NCT	DATO' SRI YAP NGAN CHOY [SSH] DATO' SRI YAP NGAN CHOY [DIR/CEO]	5,626 5,626	496,009 496,009	50.99 50.99	08 Jun 2022 - 08 Jun 2022	SIME	STANDARD INVESTMENTS (ASIA) LIMITED) [SSH] AMANAHRAYA TRUSTEES BERHAD - AMANAH SAHAM	-976	2,734,024	40.148
07 Jun 2022 - 07 Jun 2022	NESTLE	EMPLOYEES PROVIDENT FUND BOARD [SSH]	2	21,766	9.282			BUMIPUTERA [SSH]			
03 Jun 2022 - 03 Jun 2022 01 Jun 2022 - 01 Jun 2022	NESTLE NESTLE	EMPLOYEES PROVIDENT FUND BOARD [SSH] EMPLOYEES PROVIDENT FUND BOARD [SSH]	0.4 -10	21,744 21,742	9.272 9.272	07 Jun 2022 - 07 Jun 2022 02 Jun 2022 - 03 Jun 2022	SIME	EMPLOYEES PROVIDENT FUND BOARD [SSH]	1,183 2,555	606,877 605,693	8.912 8.895
08 Jun 2022 - 09 Jun 2022	NOTION	MR CHOO WING HONG [SSH]	153	35,936	6.969	02 Jun 2022 - 02 Jun 2022	SIMEPLT	EMPLOYEES PROVIDENT FUND BOARD [SSH]	11	933,382	13.496
08 Jun 2022 - 09 Jun 2022	NOTION	MR CHOO WING HONG [DIR/CEO]	153	35,936	6.969	01 Jun 2022 - 01 Jun 2022 07 Jun 2022 - 07 Jun 2022	SIMEPLT	EMPLOYEES PROVIDENT FUND BOARD [SSH]	100	933,370	13.496
03 Jun 2022 - 08 Jun 2022 10 Jun 2022 - 10 Jun 2022	NOVAMSC NWP	MR OOI KENG THYE [SSH] QUAH SEIK LEE [SSH]	3,030 20,000	117,906 46,000	10.081 8.739	07 Jun 2022 - 07 Jun 2022	SIMEPROP SKPRES	EMPLOYEES PROVIDENT FUND BOARD [SSH] EMPLOYEES PROVIDENT FUND BOARD [SSH]	-645 258	620,590 80,074	9.125 5.125
07 Jun 2022 - 07 Jun 2022	оск	EMPLOYEES PROVIDENT FUND BOARD [SSH]	-78	78,406	7.435	03 Jun 2022 - 03 Jun 2022	SKPRES	EMPLOYEES PROVIDENT FUND BOARD [SSH]	1,608	79,816	5.109
03 Jun 2022 - 03 Jun 2022	ОСК	EMPLOYEES PROVIDENT FUND BOARD [SSH]	-244	78,483	7.443	02 Jun 2022 - 02 Jun 2022 07 Jun 2022 - 07 Jun 2022	SKPRES SOP	EMPLOYEES PROVIDENT FUND BOARD [SSH] MR LING CHIONG SING [DIR/CEO]	1,986 100	78,208 162,938	5.006 27.975
03 Jun 2022 - 03 Jun 2022 08 Jun 2022 - 08 Jun 2022	OKA OSK	MR CHOK HOOA @ CHOK YIN FATT [DIR/CEO] TAN SRI ONG LEONG HUAT @ WONG JOO HWA [DIR/CEO]	9 1,416,057	1,622 1,143,298	0.661 55.443	07 Jun 2022 - 07 Jun 2022	SOP	MR TANG TIONG ING [DIR/CEO]	150	330	0.056
08 Jun 2022 - 08 Jun 2022	OSK	TAN SRI ONG LEONG HUAT @ WONG JOO HWA [SSH]	1,416,057	1,087,290	52.727	08 Jun 2022 - 08 Jun 2022	SPRITZER	MR CHOK HOOA @ CHOK YIN FATT [DIR/CEO]	5	186	0.088
08 Jun 2022 - 08 Jun 2022	OSK	YELLOW ROCK (L) FOUNDATION [SSH]	1,033,114	1,033,114	50.1	07 Jun 2022 - 10 Jun 2022 31 May 2022 - 03 Jun 2022	STRAITS	ANG TUN YOUNG [SSH] ANG TUN YOUNG [SSH]	258 110	69,642 69,384	7.894
07 Jun 2022 - 07 Jun 2022 03 Jun 2022 - 03 Jun 2022	PADINI PANTECH	EMPLOYEES PROVIDENT FUND BOARD [SSH] MR TAN ANG ANG [DIR/CEO]	-195 225	36,605 15,990	5.564 1.945	07 Jun 2022 - 07 Jun 2022	SUNREIT	EMPLOYEES PROVIDENT FUND BOARD [SSH]	71	522,437	15.25
07 Jun 2022 - 07 Jun 2022	PBBANK	EMPLOYEES PROVIDENT FUND BOARD [SSH]	2,800	2,941,140	15.15	02 Jun 2022 - 02 Jun 2022	SUNWAY	EMPLOYEES PROVIDENT FUND BOARD [SSH]	-624	409,434	8.37
03 Jun 2022 - 03 Jun 2022 02 Jun 2022 - 02 Jun 2022	PBBANK PBBANK	EMPLOYEES PROVIDENT FUND BOARD [SSH] EMPLOYEES PROVIDENT FUND BOARD [SSH]	1,835 -1,997	2,938,340 2,936,506	15.14 15.13	01 Jun 2022 - 01 Jun 2022 07 Jun 2022 - 07 Jun 2022	SUNWAY T7GLOBAL	EMPLOYEES PROVIDENT FUND BOARD [SSH]	-171 140	410,058 141,452	8.39 19.122
01 Jun 2022 - 01 Jun 2022	PBBANK	EMPLOYEES PROVIDENT FUND BOARD [SSH]	-988	2,938,508	15.13	07 Jun 2022 - 07 Jun 2022	T7GLOBAL	TAN SRI DATUK SERI TAN KEAN SOON [DIR/CEO]	140	141,452	19.122
07 Jun 2022 - 07 Jun 2022	PCHEM	EMPLOYEES PROVIDENT FUND BOARD ("EPF BOARD") [SSH]	2,180	599,760	7.497	09 Jun 2022 - 09 Jun 2022	TAANN	DATUK AMAR ABDUL HAMED BIN HAJI SEPAWI [SSH]	2	149,437	33.927
03 Jun 2022 - 03 Jun 2022 02 Jun 2022 - 02 Jun 2022	PCHEM PCHEM	EMPLOYEES PROVIDENT FUND BOARD ("EPF BOARD") [SSH] EMPLOYEES PROVIDENT FUND BOARD ("EPF BOARD") [SSH]	2,399 4,425	597,580 595,181	7.47 7.44	09 Jun 2022 - 09 Jun 2022 07 Jun 2022 - 07 Jun 2022	TAANN TAKAFUL	DATUK AMAR ABDUL HAMED BIN HAJI SEPAWI [DIR/CEO] EMPLOYEES PROVIDENT FUND BOARD [SSH]	2	149,437 90,934	33.927 10.86
01 Jun 2022 - 02 Jun 2022	PCHEM	EMPLOYEES PROVIDENT FUND BOARD (EPF BOARD)[SSH] EMPLOYEES PROVIDENT FUND BOARD ("EPF BOARD") [SSH]	4,425 -774	590,756	7.44	03 Jun 2022 - 03 Jun 2022	TAKAFUL	EMPLOYEES PROVIDENT FUND BOARD [SSH]	138	90,945	10.862
08 Jun 2022 - 08 Jun 2022	PECCA	DATIN SAM YIN THING [DIR/CEO]	279,807	424,146	56.418	01 Jun 2022 - 01 Jun 2022	TAKAFUL TALIWRK	EMPLOYEES PROVIDENT FUND BOARD [SSH]	106 -47	90,807 157,992	10.845 7.838
08 Jun 2022 - 08 Jun 2022 08 Jun 2022 - 08 Jun 2022	PECCA PECCA	DATIN SAM YIN THING [SSH] DATUK TEOH HWA CHENG [DIR/CEO]	279,807 279,807	424,146 397,443	56.418 52.866	07 Jun 2022 - 07 Jun 2022 07 Jun 2022 - 07 Jun 2022	TALIWRK	EMPLOYEES PROVIDENT FUND BOARD [SSH]	-47	917,489	7.838
08 Jun 2022 - 08 Jun 2022	PECCA	DATUK TEOH HWA CHENG [SSH]	279,807	397,443	52.866	03 Jun 2022 - 03 Jun 2022	TENAGA	EMPLOYEES PROVIDENT FUND BOARD [SSH]	-300	917,896	16.03
07 Jun 2022 - 07 Jun 2022	PENTA	EMPLOYEES PROVIDENT FUND BOARD [SSH]	700	55,652	7.824	07 Jun 2022 - 07 Jun 2022 03 Jun 2022 - 03 Jun 2022	TIMECOM	EMPLOYEES PROVIDENT FUND BOARD [SSH] EMPLOYEES PROVIDENT FUND BOARD [SSH]	360 -2	199,941 199,582	10.952 10.932
03 Jun 2022 - 03 Jun 2022 02 Jun 2022 - 02 Jun 2022	PENTA PENTA	EMPLOYEES PROVIDENT FUND BOARD [SSH] EMPLOYEES PROVIDENT FUND BOARD [SSH]	340 1,377	54,952 54,612	7.725 7.678	02 Jun 2022 - 02 Jun 2022	TIMECOM	EMPLOYEES PROVIDENT FOND BOARD [SSH]	44	199,582	10.932
01 Jun 2022 - 01 Jun 2022	PENTA	EMPLOYEES PROVIDENT FUND BOARD [SSH]	126	53,235	7.484	09 Jun 2022 - 09 Jun 2022	тм	KUMPULAN WANG PERSARAAN (DIPERBADANKAN) [SSH]	-52	396,265	10.501
09 Jun 2022 - 09 Jun 2022	PESTECH	MR LIM AH HOCK [SSH]	580	324,140	32.922	07 Jun 2022 - 07 Jun 2022 03 Jun 2022 - 03 Jun 2022	TM TM	EMPLOYEE PROVIDENT FUND BOARD (EPF BOARD) [SSH] EMPLOYEE PROVIDENT FUND BOARD (EPF BOARD) [SSH]	629 662	716,098 715,469	18.976 18.959
09 Jun 2022 - 09 Jun 2022 07 Jun 2022 - 07 Jun 2022	PESTECH	MR LIM AH HOCK [DIR/CEO] MR LIM PAY CHUAN [DIR/CEO]	580 155	324,140 190,841	32.922 19.383	02 Jun 2022 - 02 Jun 2022	тм	EMPLOYEE PROVIDENT FUND BOARD (EPF BOARD) [SSH]	416	714,807	18.942
07 Jun 2022 - 07 Jun 2022	PESTECH	MR LIM PAY CHUAN [SSH]	155	190,841	19.383	01 Jun 2022 - 01 Jun 2022	ТМ	EMPLOYEE PROVIDENT FUND BOARD (EPF BOARD) [SSH]	162	714,392	18.931
07 Jun 2022 - 07 Jun 2022	PETGAS	EMPLOYEES PROVIDENT FUND BOARD [SSH]	93	276,546	13.976	08 Jun 2022 - 08 Jun 2022 08 Jun 2022 - 08 Jun 2022	TOPGLOV	PUAN SRI TONG SIEW BEE [SSH] TAN SRI DR LIM WEE CHAI [DIR/CEO]	1,000	2,880,035 2,880,035	35.968 35.968
03 Jun 2022 - 03 Jun 2022 02 Jun 2022 - 02 Jun 2022	PETGAS PETGAS	EMPLOYEES PROVIDENT FUND BOARD [SSH] EMPLOYEES PROVIDENT FUND BOARD [SSH]	300 110	276,452 276,152	13.971 13.956	08 Jun 2022 - 08 Jun 2022	TOPGLOV	TAN SRI DR LIM WEE CHAI [SSH]	1,000	2,880,035	35.968
01 Jun 2022 - 01 Jun 2022	PETGAS	EMPLOYEES PROVIDENT FUND BOARD [SSH]	264	276,042	13.95	08 Jun 2022 - 08 Jun 2022	TOPGLOV	MR LIM HOOI SIN [DIR/CEO]	1,000	2,879,835	35.966
09 Jun 2022 - 09 Jun 2022 01 Jun 2022 - 01 Jun 2022	PINEAPP POHKONG	DATO LIM KHOON HENG [DIR/CEO] MR YEO SENG CHONG [SSH]	200 240	32,728 25,725	67.481 6.269	08 Jun 2022 - 08 Jun 2022 08 Jun 2022 - 08 Jun 2022	TOPGLOV	MR LIM HOOI SIN [SSH]	1,000	2,879,835 2,779,973	35.966 34.718
01 Jun 2022 - 01 Jun 2022	POHKONG	MADAM LIM MEE HWA [SSH]	240	25,725	6.269	08 Jun 2022 - 08 Jun 2022	TOYOVEN	ENCIK TUAN HJ. IR. YUSOFF BIN DAUD [DIR/CEO]	40	271	0.23
01 Jun 2022 - 01 Jun 2022	POHKONG	YEOMAN CAPITAL MANAGEMENT PTE LTD [SSH]	240	21,475	5.233	10 Jun 2022 - 10 Jun 2022 09 Jun 2022 - 09 Jun 2022	TSH TSH	TAN AIK PEN [DIR/CEO] TAN AIK PEN [SSH]	500 500	269,649 269,149	19.537 19.501
07 Jun 2022 - 07 Jun 2022 03 Jun 2022 - 03 Jun 2022	PPB PPB	EMPLOYEES PROVIDENT FUND BOARD [SSH] EMPLOYEES PROVIDENT FUND BOARD [SSH]	192 348	160,314 160,122	11.269 11.256	09 Jun 2022 - 09 Jun 2022	TSH	TAN AIK PEN [SSF] TAN AIK PEN [DIR/CEO]	500	269,149	19.501
02 Jun 2022 - 02 Jun 2022	PPB	EMPLOYEES PROVIDENT FUND BOARD [SSH]	170	159,774	11.231	08 Jun 2022 - 08 Jun 2022	TSH	TAN AIK PEN [SSH]	500	268,649	19.465
10 Jun 2022 - 10 Jun 2022	PTRANS	DATO' SRI CHEONG KONG FITT [SSH]	529	203,708	29.176	08 Jun 2022 - 08 Jun 2022 07 Jun 2022 - 07 Jun 2022	TSH TSH	TAN AIK PEN [DIR/CEO] TAN AIK PEN [SSH]	500 500	268,649 268,149	19.465 19.429
10 Jun 2022 - 10 Jun 2022 10 Jun 2022 - 10 Jun 2022	PTRANS PTRANS	DATO' SRI CHEONG KONG FITT [DIR/CEO] DATIN SRI LIM SOW KENG [SSH]	529 529	203,708 203,708	29.176 29.176	07 Jun 2022 - 07 Jun 2022	TSH	TAN AIK PEN [DIR/CEO]	500	268,149	19.429
09 Jun 2022 - 09 Jun 2022	PTRANS	DATO' SRI CHEONG KONG FITT [DIR/CEO]	380	203,179	29.1	03 Jun 2022 - 03 Jun 2022	TSH	TAN AIK PEN [SSH]	500	267,649	19.392
09 Jun 2022 - 09 Jun 2022 09 Jun 2022 - 09 Jun 2022	PTRANS PTRANS	DATIN SRI LIM SOW KENG [SSH] DATO' SRI CHEONG KONG FITT [SSH]	380 380	203,179 203,179	29.1 29.1	08 Jun 2022 - 08 Jun 2022 08 Jun 2022 - 08 Jun 2022	TWL	DATO' TAN WEI LIAN [DIR/CEO] DATIN SEK CHIAN NEE [SSH]	3,812 3,812	676,413 676,413	19.053 19.053
10 Jun 2022 - 10 Jun 2022	PWROOT	MR WONG TAK KEONG [DIR/CEO]	68	9,036	18.611	08 Jun 2022 - 08 Jun 2022	TWL	TWL CAPITAL BERHAD [SSH]	3,812	676,413	19.053
10 Jun 2022 - 10 Jun 2022	PWROOT	MR WONG TAK KEONG [SSH]	68	9,036	18.611	08 Jun 2022 - 08 Jun 2022	TWL	DATIN SEK CHIAN NEE [DIR/CEO]	3,812	676,413	19.053
07 Jun 2022 - 07 Jun 2022 03 Jun 2022 - 03 Jun 2022	QL QL	EMPLOYEES PROVIDENT FUND BOARD [SSH] EMPLOYEES PROVIDENT FUND BOARD [SSH]	33 -203	164,781 164,699	6.771 6.768	08 Jun 2022 - 08 Jun 2022 08 Jun 2022 - 08 Jun 2022	TWL	MISS TAN LEE CHIN [SSH] MISS TAN LEE CHIN [DIR/CEO]	3,812 3,812	676,413 676,413	19.053 19.053
02 Jun 2022 - 02 Jun 2022	QL	EMPLOYEES PROVIDENT FUND BOARD [SSH]	498	164,902	6.776	08 Jun 2022 - 08 Jun 2022	TWL	DATO' TAN WEI LIAN [SSH]	3,812	676,413	19.053
01 Jun 2022 - 01 Jun 2022	QL	EMPLOYEES PROVIDENT FUND BOARD [SSH]	-56	164,373	6.754	03 Jun 2022 - 03 Jun 2022	UMW	EMPLOYEES PROVIDENT FUND BOARD [SSH]	-21	144,922	12.405
07 Jun 2022 - 07 Jun 2022 07 Jun 2022 - 07 Jun 2022	RCECAP RCECAP	TAN SRI AZMAN HASHIM [SSH] CEMPAKA EMPAYAR SDN BHD [SSH]	45 45	426,324 390,928	58.243 53.407	02 Jun 2022 - 02 Jun 2022 07 Jun 2022 - 07 Jun 2022	UMW UTDPLT	EMPLOYEES PROVIDENT FUND BOARD [SSH] EMPLOYEES PROVIDENT FUND BOARD [SSH]	-109 50	144,843 36,493	12.398 8.798
07 Jun 2022 - 07 Jun 2022	RCECAP	AMCORP GROUP BERHAD [SSH]	45	390,928	53.407	02 Jun 2022 - 02 Jun 2022	UTDPLT	EMPLOYEES PROVIDENT FUND BOARD [SSH]	64	36,438	8.785
07 Jun 2022 - 07 Jun 2022	RCECAP	CLEAR GOAL SON BHD [SSH]	45	390,928	53.407	03 Jun 2022 - 03 Jun 2022 01 Jun 2022 - 01 Jun 2022	UTDPLT UTDPLT	DATO' MOHAMAD NASIR BIN AB. LATIF [DIR/CEO] EMPLOYEES PROVIDENT FUND BOARD [SSH]	2	39 36,374	0.009
02 Jun 2022 - 02 Jun 2022 02 Jun 2022 - 02 Jun 2022	RCECAP RCECAP	TAN SRI AZMAN HASHIM [SSH] CEMPAKA EMPAYAR SDN BHD [SSH]	110 110	426,279 390,883	58.237 53.401	03 Jun 2022 - 03 Jun 2022	UWC	EMPLOYEES PROVIDENT FOND BOARD [SSH]	294	76,587	6.954
02 Jun 2022 - 02 Jun 2022	RCECAP	CLEAR GOAL SDN BHD [SSH]	110	390,883	53.401	02 Jun 2022 - 03 Jun 2022	VERTICE	MR LAW NGIA MENG [DIR/CEO]	252	2,081	0.652
02 Jun 2022 - 02 Jun 2022 09 Jun 2022 - 09 Jun 2022	RCECAP RESINTC	CLEAR GOAL SDN BHD [SSH] MR TEH LENG KANG [SSH]	110 150	390,883 9,598	53.401 6.583	09 Jun 2022 - 09 Jun 2022 09 Jun 2022 - 09 Jun 2022	WIDAD	TAN SRI MUHAMMAD IKMAL OPAT BIN ABDULLAH [SSH] WIDAD BUSINESS GROUP SDN. BHD. [SSH]	-8,260 1,440	1,425,453 1,267,007	51.788 46.031
09 Jun 2022 - 09 Jun 2022 09 Jun 2022 - 09 Jun 2022	RESINTC	MR TEH LENG KANG [SSH] MR TEH LENG KANG [DIR/CEO]	150	9,598	6.583	07 Jun 2022 - 08 Jun 2022	WIDAD	TAN SRI MUHAMMAD IKMAL OPAT BIN ABDULLAH [SSH]	8,115	1,433,713	52.087
09 Jun 2022 - 09 Jun 2022	RESINTC	MISS WEI HWEI HONG [SSH]	150	9,598	6.583	07 Jun 2022 - 07 Jun 2022	WIDAD	WIDAD BUSINESS GROUP SDN. BHD. [SSH]	8,215	1,265,567	45.979
09 Jun 2022 - 09 Jun 2022 09 Jun 2022 - 09 Jun 2022	RESINTC REVENUE	MISS WEI HWEI HONG [DIR/CEO] ENCIK NOR AZZAM BIN ABDUL JALIL [DIR/CEO]	150 -15	9,598 160	6.583 0.034	03 Jun 2022 - 03 Jun 2022 03 Jun 2022 - 03 Jun 2022	WIDAD	TAN SRI MUHAMMAD IKMAL OPAT BIN ABDULLAH [SSH] WIDAD BUSINESS GROUP SDN. BHD. [SSH]	-14,320 -9,700	1,425,598 1,257,352	51.793 45.68
03 Jun 2022 - 08 Jun 2022	RGTECH	MR TEVANAIGAM RANDY CHITTY [DIR/CEO]	300	2,050	0.034	09 Jun 2022 - 09 Jun 2022	WPRTS	KUMPULAN WANG PERSARAAN (DIPERBADANKAN) [SSH]	58	223,209	6.546
09 Jun 2022 - 09 Jun 2022	RHBBANK	KUMPULAN WANG PERSARAAN (DIPERBADANKAN) [SSH]	-570	224,524	5.419	07 Jun 2022 - 07 Jun 2022	WPRTS	EMPLOYEES PROVIDENT FUND BOARD [SSH]	1,142	258,218	7.572
07 Jun 2022 - 07 Jun 2022 08 Jun 2022 - 08 Jun 2022	RHBBANK RHBBANK	EMPLOYEES PROVIDENT FUND BOARD [SSH] YELLOW ROCK (L) FOUNDATION [SSH]	793 13,742	1,741,731 421,716	42.041 10.18	08 Jun 2022 - 08 Jun 2022 03 Jun 2022 - 03 Jun 2022	WPRTS WPRTS	KUMPULAN WANG PERSARAAN (DIPERBADANKAN) [SSH] EMPLOYEES PROVIDENT FUND BOARD [SSH]	417	223,152 257,076	6.545 7.539
08 Jun 2022 - 08 Jun 2022 08 Jun 2022 - 08 Jun 2022	RHBBANK	YELLOW ROCK (L) FOUNDATION [SSH]	25,719	421,716	10.18	07 Jun 2022 - 07 Jun 2022	WPRTS	KUMPULAN WANG PERSARAAN (DIPERBADANKAN) [SSH]	94	222,735	6.532
08 Jun 2022 - 08 Jun 2022	RHBBANK	YELLOW ROCK (L) FOUNDATION [SSH]	250,729	421,716	10.18	02 Jun 2022 - 02 Jun 2022	WPRTS	EMPLOYEES PROVIDENT FUND BOARD [SSH]	1,248	256,041	7.509
08 Jun 2022 - 08 Jun 2022 03 Jun 2022 - 03 Jun 2022	RHBBANK RHBBANK	YELLOW ROCK (L) FOUNDATION [SSH] EMPLOYEES PROVIDENT FUND BOARD [SSH]	131,525 1,000	421,716 1,740,938	10.18 42.022	01 Jun 2022 - 01 Jun 2022 08 Jun 2022 - 08 Jun 2022	WPRTS YINSON	EMPLOYEES PROVIDENT FUND BOARD [SSH] KUMPULAN WANG PERSARAAN (DIPERBADANKAN) [SSH]	2,037 13,618	251,602 205,846	7.378 9.805
07 Jun 2022 - 07 Jun 2022	RHBBANK	KUMPULAN WANG PERSARAAN (DIPERBADANKAN) [SSH]	-300	225,094	42.022 5.433	07 Jun 2022 - 07 Jun 2022	YINSON	KUMPULAN WANG PERSARAAN (DIPERBADANKAN) [SSH]	-897	192,228	9.153
02 Jun 2022 - 02 Jun 2022	RHBBANK	EMPLOYEES PROVIDENT FUND BOARD [SSH]	1,844	1,739,938	41.998	03 Jun 2022 - 03 Jun 2022	YINSON	MR LIM HAN WENG [DIR/CEO]	1,200	209,259	24.379
03 Jun 2022 - 03 Jun 2022 01 Jun 2022 - 01 Jun 2022	RHBBANK RHBBANK	KUMPULAN WANG PERSARAAN (DIPERBADANKAN) [SSH] EMPLOYEES PROVIDENT FUND BOARD [SSH]	-400 1,807	225,394 1,738,094	5.44 41.953	03 Jun 2022 - 03 Jun 2022 07 Jun 2022 - 07 Jun 2022	YINSON YTL	MADAM BAH KIM LIAN [DIR/CEO] EMPLOYEES PROVIDENT FUND BOARD [SSH]	1,200 -1,000	184,625 640,584	21.509 5.843
01 Jun 2022 - 01 Jun 2022 02 Jun 2022 - 02 Jun 2022	SAPIND	EMPLOYEES PROVIDENT FUND BOARD [SSH] MR KOH KOK HOOI [SSH]	1,807	4,650	41.953 6.389	03 Jun 2022 - 03 Jun 2022	YTL	EMPLOYEES PROVIDENT FUND BOARD [SSH]	-1,500	641,584	5.852
07 Jun 2022 - 07 Jun 2022	SCGM	DATO' SRI LEE HOCK GUAN [SSH]	-500	40,438	21	03 Jun 2022 - 03 Jun 2022	YTLPOWR		600	25,693	0.317
01 Jun 2022 - 02 Jun 2022 07 Jun 2022 - 07 Jun 2022	SCGM SCIB	DATO' SRI LEE HOCK GUAN [SSH] ENCIK NOOR AZRI BIN DATO' SRI NOOR AZERAI [DIR/CEO]	-361 100	40,938 200	21.26 0.034	08 Jun 2022 - 09 Jun 2022 08 Jun 2022 - 09 Jun 2022	ZECON	DATUK HAJI ZAINAL ABIDIN BIN HAJI AHMAD [SSH] DATUK HAJI ZAINAL ABIDIN BIN HAJI AHMAD [DIR/CEO]	65 65	63,341 63,341	42.971 42.971
07 Jun 2022 - 07 Jun 2022 03 Jun 2022 - 03 Jun 2022	SEM	TAN SRI DATO' SERI VINCENT TAN CHEE YIOUN [SSH]	51	505,188	0.034 44.853	31 May 2022 - 31 May 2022	ZECON	DATUK HAJI ZAINAL ABIDIN BIN HAJI AHMAD [DIR/CEO]	10	63,276	42.927
07 Jun 2022 - 07 Jun 2022	SHANG	ABERDEEN ASSET MANAGEMENT PLC [SSH]	-61	32,843	7.464	31 May 2022 - 31 May 2022	ZECON	DATUK HAJI ZAINAL ABIDIN BIN HAJI AHMAD [SSH]	10	63,276	42.927

Disclaimer: The Information in Insider Activity is extracted from www.shareinvestor.com/fundamental/insider_trades. The information on this page is provided as a service to readers. It does not constitute financial advice and/or any investment recommendations. We assume no liability for damages resulting from or arising out of the use of such information. Whilst every effort is made to ensure accuracy, the information presented is not the official record of shareholder filings. Readers are advised to read the original filings on the Bursa Malaysia website at www.bursamalaysia.com

INVESTOR RELATIONS

FRIDAY JUN 17, 2022 Inveșt | 34

capital

The Board of Directors of Capital A Berhad **(CAPITALA)** wishes to announce that AirAsia Berhad, a wholly owned subsidiary of the Company, had on 13 June 2022, entered into a Wet Lease



Agreement with AirAsia X Berhad to govern the terms and conditions of leasing one Airbus A330-343 aircraft with complete crew, maintenance and insurance by AirAsia X Berhad to AirAsia Berhad on a wet lease basis in accordance with the terms and conditions of the Agreement.



MCLEAN TECHNOLOGIES BERHAD

On behalf of Mclean Technologies Berhad (MCLEAN), TA Securities wishes to announce that the listing application in relation to the Proposed Private Placement, Proposed Rights Issue and Proposed Acquisition has been submitted to Bursa Securities on 15 June 2022.



TITIJAYA LAND BERHAD

The Board of Directors of Titijaya Land Berhad **(TITIJYA)** wishes to announce that Aman Duta

Sdn. Bhd., an indirect wholly-owned subsidiary of Titijaya Land Berhad, had on 15 June 2022, entered into an agreement to build-and-let with DHL. None of the Directors and/or major shareholders of Titijaya Land Berhad and/or persons connected to them have any interest, direct or indirect, in the Agreement. After having considered all aspects of the Agreement, the Board is of the opinion that the Agreement is in the best interest of the Company.

INVESTOR RELATIONS

FRIDAY JUN 17, 2022 Inveșt | 35



HUA YANG BERHAD

On behalf of the Board of Directors of Hua Yang Berhad **(HUAYANG)**, UOB Kay Hian Securities (M) Sdn Bhd wishes to announce



that Hua Yang Berhad intends to undertake the following proposals:-

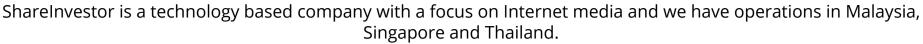
- proposed renounceable rights issue of up to 88,000,000 new ordinary shares in HYB Shares or Rights Shares on the basis of 1 Rights Share for every 4 existing HYB Shares held, together with up to 88,000,000 free detachable warrants in HYB Warrants on the basis of 1 Warrant for every 1 Rights Share subscribed by the entitled shareholders at an issue price and entitlement date to be determined and announced later; and
- proposed exemption under Paragraph 4.08(1)(b) of the Rules on Take-Overs, Mergers and Compulsory Acquisitions to Heng Holdings Sdn Bhd and persons acting in concert with it, from the obligation to undertake a mandatory offer for the remaining HYB Shares and Warrants not already owned by them pursuant to the Proposed Rights Issue with Warrants.

Upcoming	20th June 2022	SFP TECH HOLDINGS BERHAD (ACE MARKET)
	20th June 2022	YX PRECIOUS METALS BERHAD (ACE MARKET)
	23th June 2022	ORGABIO HOLDINGS BERHAD (ACE MARKET)
	7th July 2022	SENG FONG HOLDINGS BERHAD (MAIN MARKET)

Disclaimer: The information in the Investor Relations page is extracted from individual companies' announcements in www.bursamalaysia.com. The information on this page is provided as a service to readers. We assume no liability for damages resulting from or arising out of the use of such information. Whilst every effort is made to ensure accuracy, the information presented has been simplified for your reading pleasure. Readers are advised to read the original and complete filings on the Bursa Malaysia website at <a href="https://www.bursamalaysia.com/market_information/announcements/company_announcements/comp

CAREER WITH US

FRIDAY JUN 17, 2022 Invest | 36



We are the market leader in providing a combination of market data, analysis and news on various platforms to traders and investors.

Our websites include <u>www.shareinvestor.com</u> and <u>www.bursastation.com</u>. More information about our products and services can be found at <u>www.shareinvestorholdings.com</u>

We're looking for Drupal Developers who will be in charge of front-end development and back-end/module development. This role requires expertise in PHP, HTML, CSS, JS, and an eye for design aesthetics. The candidates should be familiar and have a passion working with content management systems.

Interested candidates are encouraged to apply with full resume, present and expected salary and a recent photograph.

Please send these to <u>hr.my@shareinvestor.com</u> for processing. ShareInvestor regrets that only shortlisted candidates shall be notified.

Drupal Developers (2 vacancies)

Job Responsibilities:

- Active participation in all UI / UX decisions
- Contribute actively to the continuous development and maintenance of development projects
- Enhance Drupal development quality
- Provide solutions to issues and suggestions for improvements.
- Designing and implementing new features to the system
- Ensuring optimal performance

Required Skills:

- At least 3 years of Drupal Theming and Front-End Development experience
- Proficient in PHP, HTML5/XHTML, CSS, Javascript, jQuery, AJAX, XML, Json
- Good Diploma/Degree in Computer Science/Computer Engineering.
- Experience working with Drupal's main modules, such as CTools, Views, Rules, Webform, and so on
- Ability to create custom Drupal modules
- Strong troubleshooting skills to fix bugs

Benefits:

- Career & growth opportunities
- Interesting projects
- Medical Insurance
- Incentives



CAREER WITH US

ShareInvestor is a technology based company with a focus on Internet media and we have operations in Malaysia, Singapore and Thailand.

We are the market leader in providing a combination of market data, analysis and news on various platforms to traders and investors.

Our websites include <u>www.shareinvestor.com</u> and <u>www.bursastation.com</u>. More information about our products and services can be found at <u>www.shareinvestorholdings.com</u>

We are looking for Developers to join our team, in a challenging, yet fun and fulfilling environment. The successful applicants will leverage on the latest Internet technologies to help create financial applications and platforms for investors, listed companies and financial institutions. Fresh graduates are welcome to apply.

Interested candidates are encouraged to apply with full resume, present and expected salary and a recent photograph.

Please send these to <u>hr.my@shareinvestor.com</u> for processing. ShareInvestor regrets that only shortlisted candidates shall be notified.

Ruby on Rails Developer (1 vacancy)

Responsibilities:

- Develop quality web-based software modules on schedule with a focus on Ruby and Ruby on Rails applications.
- Explore and utilize the latest web-based technologies.
- Document design specifications, logic concepts and module description.
- Maintain and enhance existing web-based applications.

Requirements:

- Experience in web-based programming/scripting is essential. Candidate must be able to explain clearly technical aspects of his/her past experiences and projects.
- Passion for programming and desire to learn new languages like Go.
- Good Diploma/Degree in Computer Science/Computer Engineering.
- Able to work well in a team and be able to follow documentation and coding standards.
- Knowledge in any of the following would be an added advantage
 - Ruby and Ruby on Rails Framework
 - Javascript and jQuery library
- Go
- Perl

Responsibilities:

- Deliver quality software modules on schedule.
- Document design specifications, conceptions, module description.
- Maintain and enhance existing applications.

Requirements:

- Passion for programming and desire to learn.
- Good Diploma/Degree in Computer Science/Computer Engineering.
- Skills in C++ is essential.
- Experience with Visual Studio, networking stack and Golang would be an advantage.
- Proactive, resourceful and self-motivated with strong analytical skills.
- Good interpersonal, written and communication skills.
- Able to work with little supervision.

Application Developer (C++/STL) (1 vacancy)