

FRIDAY 13 AUGUST 2021

A free weekly e-Publication by SHARE INVESTOR.com

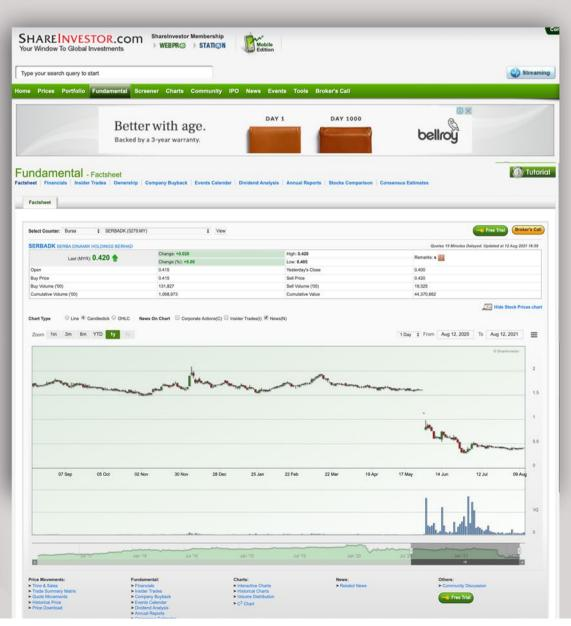


COMPANY ANALYSIS AT YOUR FINGERTIPS

Click the Analysis buttons to access the Factsheets of any company featured on the Hot Stocks, Momentum-Up, Up-Trending, Growth and Dividend Stocks pages.

Invest with knowledge





Linutest

A free weekly e-Publication by SHAREINVESTOR.com





- **PM LAUNCHES PERKUKUH TO REFORM MALAYSIA'S GLICs**
- **○4** LEADERBOARD
- BEHIND THE ACTION
- 08 FROM THE OBSERVER

- **SHARIAH HOT STOCKS**
- **CAREERS AT** SHAREINVESTOR
- **SHARIAH MOMENTUM UP** STOCKS
- HOT STOCKS
- 14 UP TRENDING STOCKS

- **GROWTH STOCKS**
- **DIVIDEND STOCKS**
- LONG COMPANIES
- **INSIDER ACTIVITY**
- 22 INVESTOR RELATIONS
- **REGIONAL MARKETS**



Invest with Knowledge

Corporate

Managing Director (Malaysia) | Edward Stanislaus & Publisher edward@shareinvestor.com

Sales & Marketing

Director

| Elizabeth Tan

elizabeth.tan@shareinvestor.com

Online IR

Manager

| Letticia Wong letticia.wong@shareinvestor.com

Advertising & Sponsorship Sales

Manager

| Sharon Lee sharon.lee@shareinvestor.com

Market Data Analytics: (marketdata.my@shareinvestor.com)

Account Manager

| Heidee Ahmad heidee.ahmad@shareinvestor.com

Assistant Manager

| Foo Yong Jui

yongjui.foo@shareinvestor.com | Watie Nordin

Coordinator **Market Data Analytics & Editorial**

Data Analyst

| Evelyn Yong | Silas Emmanuel Joseph

Market Data & Media Coordinator silas.joseph@shareinvestor.com

Marketing Communications Marcomm Manager

| Danny Ng

Creative & Design

Manager Asst. Manager Web Developer

| Andric See | Ivy Yap | Nurul Atigah

| Aiman Jasmin | Izwan Rusli | Hamed Bohloul

IT Apps

Project Manager Sr. Software Engineer Software Engineer

| Amir Yusoff | Mohd. Qasem | Lian Kok Keong

Finance, Admin & HR

Manager

| Shireen Goh

Accounts Executive

| Jessie Ho

Shareinvestor Holdings

Chairman **Group CEO Group COO Group CFO**

| Patrick Daniel | Christopher Lee | Lim Dau Hee | Teo Siew May



FOR A DAY; TEACH A MAN TO FISH AND YOU FEED HIM FOR A LIFETIME

SI Portal.com Sdn Bhd (200001023956) (526564-M) Unit No. DF2-07-03A. Level 7,

Persoft Tower, 6B Persiaran Tropicana, 47410 Petaling Jaya, Selangor Darul Ehsan.

Hotline : 603 7803 1791 Mobile : 011 6343 8939 : 603 7803 1792

Website: www.ShareInvestor.com.my www.ShareInvestorHoldings.com www.Facebook.com/ShareInvestorMalaysia

ADVERTISEMENT ENQUIRY

PM launches Perkukuh to reform Malaysia's GLICs

rime Minister Tan Sri Muhviddin Yassin launched Pelaburan Rakyat (Perkukuh), a 'GLIC mandate recharge' to reform the mandate and roles of Malaysia's governmentlinked investment companies (GLICs) to be aligned with the national agenda and support the nation's economic recovery plan. Perkukuh as a reform comprises 20 key initiatives focusing on achieving a clearer mandate for each GLIC, more investments in catalytic and developmental areas, increased private sector participation and streamlining of the government's role. Malaysia's GLICs involved in the programme comprise four sovereign wealth funds (SWFs) and four institutional investors. The SWFs comprise Khazanah Nasional Bhd, Kumpulan Wang Persaraan (KWAP), the National Trust Fund (KWAN) and Ministry of Finance Inc (MoF Inc). The institutional investors, meanwhile, comprise the Employees Provident Fund (EPF), Permodalan Nasional Bhd (PNB), Lembaga Tabung Haji (LTH) and Lembaga Tabung Angkatan Tentera (LTAT). Speaking at the virtual launch, PM shared measures to attract private investments, such as by kick-starting the development of new growth ecosystems — including through Khazanah's newlyestablished RM6 billion Impact Fund. He also mentioned three examples of measures under Perkukuh "to increase the attractiveness of GLCs while allowing them to operate effectively in a regulated environment", namely to:

i. review the government's golden shares in investee companies;

ii. re-define Malaysia's strategic sectors; and iii.determine new areas of national interest.

Stating that succession planning will have an impact on the outcome of the Perkukuh programme, he hoped that there will be a more structured, yet flexible, approach involving socioeconomic leadership development which should include talent rotation programmes between the GLICs, GLCs and the public sector. Perkukuh will also look at optimising operations of the GLICs "where the management of certain asset classes will be pooled" to achieve economies of scale and improved returns. For the SWFs, there will be a re-balancing of focus between financial returns and socio-economic deliverables. A key priority will be on patient capital investing in a more strategic and targeted way into new growth areas. Meanwhile, institutional investors will retain their mandate of maximising returns of contributors, be it future retirees or those who wish to pursue the haj, while playing a synergistic role in contributing to national development. This will include a more cohesive and scaled-up approach to Corporate Social Responsibility (CSR) and supporting national priorities like ESG and green financing. The programme will be overseen by a "New Growth Coordination Council" chaired by the prime minister. As Perkukuh will push GLICs to optimise capital allocation and focus on new growth areas, the council will ensure these are aligned with key policies comprising the National Fourth Industrial Revolution Policy, MyDIGITAL, the National Investment Aspirations framework, the Twelfth Malaysia Plan, and the Shared Prosperity Vision 2030. In formulating Perkukuh, the Govt drew on the deep expertise of the GLICs' ecosystem, regulators, ministries as well as industry captains, including those involved in the first GLC Transformation Programme.

E-commerce income in Q2 jumps 23% onyear to RM276.6 billion - DOSM

According to the Department of Statistics Malaysia (DOSM) Chief Statistician Datuk Seri Dr Mohd Uzir Mahidin, Malavsia's e-commerce income for the second quarter of 2021 rose 23.3% year-on-year (y-o-y) to RM276.6 billion, attributed to transaction growth driven by the manufacturing and services sectors, Coming from a low base, the services sector registered a significant 20.5% y-o-y increase to RM404.5 billion. The wholesale & retail trade, food & beverages and accommodation segment increased 21.8% to RM324.6 billion. This was followed by a 14.7% rise to RM59.5 billion in the information & communication and transportation & storage segment. Simultaneously, the health, education and arts, entertainment & recreation segment as well as the professional and real estate agent segment reported a similar uptrend, with a 27.3% hike to RM12.2 billion and an 8% increase to RM8.2 billion, respectively. The number of persons engaged in this sector was 3.6 million persons, a 0.7% or 25,812-person decline compared with the same period last year. The decline was attributed to the information & communication and transportation & storage segment which fell by 2.4% (11,297 persons), followed by a 0.2% (6,127 persons) drop in the wholesale & retail trade, food & beverages and accommodation segment. Similarly, the health, education and arts, entertainment & recreation segment fell 1.7% (4,772 persons) and the professional and real estate agent segment dropped 2% (3,616 persons). Compared with the same quarter of last year, salaries and wages paid increased by 0.4% or RM100.5 million. The growth was contributed by the information & communication and transportation & storage segment, which jumped RM120.8 million or 2.8%. This was followed by the wholesale & retail trade, food & beverages and accommodation segment and the health, education and arts, entertainment & recreation segment, which rose RM9.3 million and RM3.0 million respectively.

Eve On The Markets

This week, on Friday (13Aug), the Ringgit opened 4.2375 against the USD from 4.2245 on Monday (9Aug). Meanwhile, the Ringgit was 3.1205 to the Sing Dollar on Friday (13Aug). On Monday (9Aug), the FBM KLCI opened at 1491.76. As at Friday (13Aug) 10:00am, the FBM KLCI is up 9.82 points for the week at 1501.58. Over in US, the overnight Dow Jones Industrial Average closed up 14.88 points (+0.04%) to 35,499.85 whilst the NASDAQ added 51.10 points (+0.35%) to 14,816.30.



KLCI 1 Year Chart





21 & 22 August 2021 | 9.30am - 1pm



2 DAYS, 6 INVESTING THEMES

Wealth in China

ESG Investing

Trends Driven by Millennials

Asset Management

Gems in Small and Mid Caps

Digital **Transformation** & Cyber Security

HEAR FROM THE EXPERTS



Adrian Chew



Chris Brankin



David Smith



Eng Thiam Choon



Gavin Chia



Goh Tee Leng



Joel Ng



Lee Kian Soon



Lim Yuin



Ong Zi Yang



You Weiren

Click here for full program

RECEIVE AN E-GOODIE BAG WITH RESEARCH REPORTS ON

- ▶ Top 5 Asset Management **Funds and Their Holdings**
- Investment Trend for the Next 10 Years
- ▶ A Definitive Guide to **ESG Investing**
- ▶ 2 Undervalued Small and Mid-Cap companies for your watchlist

Register for FREE





















Leaderboard

www.shareinvestor.com - market data at your fingertips



ShareInvestor WebPro (www.shareinvestor.com/my)

- mouse over Ranking > select Top Active > all Shariah stocks are denoted with an [5] > mouse over Column Layout > select Edit Customs > select Name > select Volume > select Last Done Price > Mouse Over Column Layout > select Custom
- mouse over Ranking > select Top Turnover > all Shariah stocks are denoted with an [S] > mouse over Column Layout > select Edit Customs > select Name > select Last Done Price > select Value > Mouse Over Column Layout > select Custom
 mouse over Ranking > select Top Gainers (Over 5 Trading Days) > mouse over Column Layout > select Edit Customs > select Name
- > select Last Done Price > select 5 Days Change > select 5 Days % Change > Mouse Over Column Layout > select Custom

 4. mouse over Ranking > select Top Losers (Over 5 Trading Days)

 5. mouse over Ranking > select Top % Gainers (Over 5 Trading Days)
- 6. mouse over Ranking > select Top % Losers (Over 5 Trading Days)

Shariah Top Actives

Name	Price (RM)	Volume
SERBADK [S]	0.420	1,068,973
DNEX [S]	0.815	731,119
SAPNRG [S]	0.115	717,659
FITTERS [S]	0.385	567,476
TAWIN [S]	0.185	543,324
BCMALL [S]	0.165	524,362
SCOPE [S]	0.300	522,540
CAREPLS [S]	1.800	372,605
NWP [S]	0.205	342,266
HIAPTEK [S]	0.555	304,525

Shariah Top Turnover

Name	Price (RM)	Value (RM)
GREATEC [S]	7.130	139,955,068
CAREPLS [S]	1.800	66,403,277
DNEX [S]	0.815	59,619,238
KOBAY [S]	5.050	59,460,780
HARTA [S]	7.050	51,778,574
SUPERMX [S]	3.150	49,343,839
SERBADK [S]	0.420	44,370,662
INARI [S]	3.560	43,067,241
TOPGLOV [S]	3.790	43,061,112
ADVENTA [S]	1.770	38,909,151

Top Gainers

(over 5 Trading days as at Yesterday)

Name	Price (RM)	Change (RM)
GENETEC	26.500	+3.180
SAM	13.920	+1.640
KOBAY	5.050	+1.090
HIGHTEC	5.010	+0.680
WIDETEC	4.040	+0.560
F&N	26.000	+0.500
MRDIY	3.810	+0.430
CARLSBG	21.460	+0.420
BKAWAN	20.040	+0.360
CIHLDG	3.730	+0.320

Top % Gainers

rading days as at Yesterday)

Name	Price (RM)	Change (%)
LAMBO	0.190	+43.94
PDZ	0.340	+36.00
OFI	1.170	+32.20
IMPIANA	0.065	+30.00
KOBAY	5.050	+27.53
TANCO	0.215	+19.44
ULICORP	1.260	+18.87
FSBM	0.255	+18.60
МЗТЕСН	0.065	+18.18
MNC	0.035	+16.67

Top Losers

(over 5 Trading days as at Yesterday)

Name	Price (RM)	Change (RM)
MPI	43.860	-1.740
KESM	12.360	-1.060
VITROX	18.940	-0.820
PECCA	3.270	-0.780
NESTLE	133.300	-0.600
UNISEM	8.720	-0.420
D&O	5.080	-0.400
DLADY	32.680	-0.380
uwc	5.680	-0.320
BAT	13.840	-0.300

Top % Losers

5 Trading days as at Yesterday)

(Over 3 Trading days as at 16	, , , , , , , , , , , , , , , , , , ,	
Name	Price (RM)	Change (%)
МСОМ	0.005	-95.24
РНВ	0.010	-33.33
SAUDEE	0.075	-21.05
AEM	0.040	-20.00
NEXGRAM	0.020	-20.00
PECCA	3.270	-19.26
EIG	0.445	-16.82
KGROUP	0.025	-16.67
KYM	0.520	-16.13
KANGER	0.055	-15.38

Disclaimer: The information on this page is provided as a service to readers. It does not constitute financial advice and/or any investment recommendations. Past performance is not indicative of future results. We assume no liability for damages resulting from or arising out of the use of such information. It would be best if you did your own research to make your personal investment decisions wisely or consult a licenced investment advisor.



C² Chart is WebPro's new feature-packed technical analysis tool for the modern stock investor





Over 100 Indicators

Select your preferred indicators to best suit your technical strategies



Drawing Tools

Multiple drawing tools to easily identify chart patterns



Events Indicators

Key events can be pinned onto your charts for a better overview



Compare Tool

Conveniently compare multiple stock prices at the same time



Historical Data

Extract price data from over 30 years



Over 10 Chart Styles

Various charts to suit your preferred style



No App Needed

Access your charts from any computer or mobile



Easy Zoom

Intuitive zooming function on charts

Brand Finance® Forum





Brand Finance - Malaysia Brand Forum 2021

Launching the Malaysia Top 100 Brands

Brand vs Business

Are you managing your business, your brand or both? While these words may seems to be used interchangeably but they are not the same. It is common for businesses to obsess over one while ignoring the other, which often leads to either a loss in profitability or a dilution of the brand name. Join us this year for an interesting panel session to discuss on this interesting topic via a webinar. We will also take this opportunity to announce the Malaysia Top 100 Brands 2021 after the discussion.

Thursday, 26th August 2021 4.00pm to 5.30pm



REGISTER NOW!



Samir Dixit
Managing Director,
Asia Pacific

Brand Finance®













Robin Nayak
Chief Strategy Officer
TD\\//\



Pankaj C Kumar

Peak in ASEAN 2Q GDP Growth

Markets

The US Senate reached a milestone this week as it approved two massive bills with the government now given a US\$3.5 trillion spending blueprint. A day earlier, the Senate approved a US\$550bil spending budget on new infrastructure to rebuild some of America's dilapidated roads, railways, and bridges, power lines, and even telecommunication services. This is on top of the earlier approved US\$450bil infrastructure investment plan. The massive spending spurred buying interest in equity markets with both the Dow and S&P500 closing at fresh record highs.

Economy

It was a stellar US jobs report last Friday with non-farm payroll surging to 943k for July from the revised 938k in the preceding month. The unemployment rate improved to 5.4% from June's print of 5.9%, while hourly wage growth expanded by 4% on a y-o-y basis. Meanwhile, the US trade deficit for June surged to a fresh record high to US\$75.7bil as goods imports rose by 1.8% to US\$239.1bil, but exports of goods increased by only 0.2% to US\$145.9bil. Inflation data released this week met market expectations as the Consumer Price Index (CPI) for July rose by 5.4% y-o-y while core inflation spiked up 4.3% y-o-y.

Out of China, external trade data for July came in rather disappointing as both exports and imports growth came in below expectations. July exports rose by 19.3% y-o-y while imports surged 28.1%. Both figures were below market expectations of a 20% and 33.3% rise respectively. However, as imports growth was much smaller than expected, the resulting trade surplus of US\$56.6bil came in much better than the expected US\$51.5bil. Meanwhile, the Chinese Producer Price Index and CPI for July was relatively higher than expected as the former jumped 9% y-o-y while the latter increased by 1% y-o-y. Chinese auto sales for July came in relatively week as data showed vehicle sales fell by 11.9% y-o-y to 1.86mil units.

Locally, Malaysia's international reserves as at the end of July stayed flat at US\$111.1bil. Malaysia's labour statistics showed that the unemployment rate jumped to 4.8% in June from 4.5% in May as total unemployed Malaysians increased by 40.6k to 768.7k.

Malaysia also reported June Industrial Production Index (IPI), which expanded by 1.4% y-o-y, driven by a 10.3% jump in the mining sub-index. The wholesale and retail trade data for June showed a contraction of 10.3% y-o-y to RM92.2bil as motor vehicle sales plummeted 92.8%. Retail trade for the month fell by 2.9% y-o-y to RM40.6bil but wholesale trade improved 3.6% y-o-y to RM50.7bil while manufacturing sales were higher by 6.5% y-o-y to RM124.4bil.

From the agriculture sector, July stockpile for palm oil showed total closing stock level at 1.496mil metric tonnes, down 7.3% m-o-m and 11.9% y-o-y, as output fell by 5.2% m-o-m and 15.7% y-o-y to 1.523mil metric tonnes. Rubber exports data showed total exports for the first half of the year jumped 150% to RM44.43bil, with the bulk of the gains coming from gloves products, which leapfrogged 210.2% y-o-y to RM36.54bil.

In other news, Malaysia now plans to revive the Malaysia MySecond Home (MM2H) program with a slew of new conditions to be imposed on applicants and dependents, including a ceiling of having not more than 1% of the total country's population at any given time under the program and higher monthly offshore income for applicants. Meanwhile, data from the fixed income market showed foreign fund net outflow of RM3.6bil for July 2021, the largest outflow since March last year and the second consecutive month of net foreign selling from the bond market.

Regionally, the Philippines 2Q GDP grew by 11.8% y-o-y and slightly ahead of the market forecast of an 11% jump on the back of consumer spending. Meanwhile, Singapore's 2Q GDP expanded by 14.7% y-o-y, prompting the Ministry of Trade and Industry to raise its 2021 forecast to between 6-7% from the previous estimate of between 4-6%. Later today, Malaysia will be reporting the 2Q GDP data with a consensus estimate at 16.5% y-o-y growth, which will in effect be almost a reversal of the huge 17.1% contraction in 2Q2020. The three ASEAN nations' GDP data signals the peak of quarterly GDP growth rates from the low base last year.

Corporate

AirAsia Group received US\$56.8mil or RM240mil from the sale of its 10.9% stake in

Fly Leasing Ltd, which has now merged with Carlye Aviation Partners. Separately, the company also announced that it has secured US\$100mil financing from South Korea's SK Group for its digital outfit, BigPay. In land deals, Tiong Nam Logistics Holdings acquired two parcels of land measuring some 62.6 acres from Senai Airport City Sdn. Bhd, for RM136.4mil or an average of RM50psf. The company intends to develop warehousing facilities with a build-up area of 1.09mil square feet, costing approximately RM200mil. In other corporate news, Serba Dinamik secured new contracts worth some US\$67.7mil or RM286mil from both local and overseas clients, while IJM Corporation reported that it won a RM258mil contract related to the East Coast Rail Link (ECRL) project.

Equity

Global equity markets were mostly firmer this week with gains of between 0.1% and 2%, while markets that fell saw drops of between 0.1% and 2.2%. Shares on Bursa Malaysia were just marginally firmer, with the KLCI closing on Thursday at 1,501.97 pts, up 6.19 pts on the week. For the week ended August 11th, it was the local retailers and institutions again that remained net buyers in the market, this time with an inflow of RM173.8mil and RM18.7mil respectively as foreigners sustained their net selling with an outflow of RM192.5mil.

Eye On Week Ahead

Over the weekend, Japan will be releasing its 2Q GDP data with the market expecting a 0.7% y-o-y annualized growth rate. Next week, key events will be the July US retail sales data on Tuesday, followed by the issuance of the Federal Open Market Committee (FOMC) minutes the next day. The minutes will likely be scrutinized by market participants, especially in relation to the timing of the Fed's move to reduce its bond purchase program. The market will also get a glimpse of the health of the US housing data with housing starts and building permits data for July on Wednesday. Out of China, July retail sales, industrial production, and investment data will be out on Monday. On Tuesday, the EU will be releasing their 2Q GDP data, which is expected to show the European economy expanded 13.7% y-o-y.

Malaysia's Most Exciting Simulated Trading Challenge

InvestingNote TRADING CUP 2021

2ND - 20TH AUGUST 2021

Only one week left until the InvestingNote Trading Cup 2021 ends!

Top 10 Leaderboard Updates (as of 12.08.2021):

The top 10 participants' ranking have changed since last week. The 1st ranking participant is taihow88, who managed to get 62% returns based on RM100,000 worth of capital in JUST 2 WEEKS' TIME. As for the 2nd ranking, prokids has managed to secure his place with a total return of 48.81%. Meanwhile the 3rd ranking is voonchoonfoo, with a total return of 37.44%. What's interesting is that all of the top 10 traders have managed to perform with more than 25% total realised returns in the just 2 weeks!

Do check out their portfolio here https://bit.ly/3sej8x8 to see what exactly they've traded to get such stellar results!

The Top Transacted Stocks by Competition participants

The most traded stock for the week was DNEX (BURSA:4456) with RM 45,499,446 of total transacted value. The second most traded stock was KOBAY (BURSA:6971) with RM 27,506,307 of total transacted value. The other top transacted stocks were SAM (BURSA:9822), GUH(BURSA:3247), TAF-I(BURSA:7211), SERBADK(BURSA:5279) and QES(BUR-SA:0196).

With more than 15,000 people who've signed up for the competition, come check out what stocks the top 10 traders have been trading!

	User	Account Value	Total Return	Profit/Loss
	€ taihow88	\$162,003	62.00%	\$62,003
	prokids	\$148,811	48.81%	\$48,811
↑ 2	voonchoonfoo	\$137,440	37.44%	\$37,440
₩1	A adliadlan	\$136,033	36.03%	\$36,033
1 11	Pan_el	\$129,047	29.05%	\$29,047
	WanTing_5207	\$128,796	28.80%	\$28,796
	j effnkg	\$128,727	28.73%	\$28,727
↓ 4	hongbing86	\$127,883	27.88%	\$27,883
↑ 23	razreenredzuan	\$127,511	27.51%	\$27,511
ψ 2	tex320	\$127,091	27.09%	\$27,091
	◆1 ◆11 ◆4 ◆23	prokids voonchoonfoo voonchoonfoo adiiadian Pan_el WanTing_5207 jeffnkg voonchoonfoo razreenrodzuan	taihow88 \$162.003 prokids \$148.811 ↑2 voonchoonfoo \$137,440 ↓1 △ adiiadian \$136,033 ↑11 — Pan_el \$129,047 ☑ WanTing_5207 \$128,796 ☑ jeffnkg \$128,727 ↓4 ※ hongbing86 \$127,883	talhow88 \$162,003 62.00% prokids \$148,811 48.81% 12 voonchoonfoo \$137,440 37,44% 1

Top 10 leaderboard updated as of 12th August 2021

Check out the **Top 10 participants' portfolio** here:



VOTE AND WIN!

TELL US WHAT'S YOUR FAVOURITE STOCK IN BURSA!

STAND A CHANCE TO WIN



RM50 CASH

Organised by:

Supporting Partner:

Diamond Sponsors:

Gold Sponsors:













Devanesan Evanson

Chief Executive Officer, Minority Shareholders Watch Group

Proposed Amendments to the Main Market and Ace Market Listing Requirements in relation to Director Appointment and Independence

Bursa Malaysia has issued a consultation paper on 21 July 2021 to solicit views on the proposed amendments to the Main Market and ACE Market Listing Requirements in relation to director appointments and their independence. The SC, when releasing the Malaysian Code on Corporate Governance on 28 April 2021, had stated that a 12-year tenure limit for independent directors, without further extension, will be introduced in the Listing Requirements. Thus the 12-year tenure forms the backdrop for some of the questions in the consultation paper. The consultation paper asks six pertinent questions. Respondents may either 'Agree', 'Disagree' or have 'No Comment' to these questions. The consultation paper also requests for further reasons and/or suggestions to support the answers given.

We reproduce the six questions (duly paraphrased) along with our comments for each question.

1. Do you agree that the computation of 12 years should take into account the service as an independent director (ID) in the related corporations of an applicant/listed issuer?

MSWG's comment:

Under the Listing Requirements, a related corporation means a corporation which is -

- a. the holding company of another corporation;
- b. a subsidiary of another corporation; or
- c. a subsidiary of the holding company of another corporation.

Our comment on this question revolves substantially on the question of substance over form.

A simple example may shower light on the type of scenario that the regulator is envisaging. Let's say a director is an ID (independent director) for a listed subsidiary company for 12 years. Let us then say that after this tenure of 12 years, he is appointed to be the ID of the holding company for another 12 years. In both appointments, the ID has material influence at the subsidiary - first as an ID of the listed subsidiary and then as an ID of the holding company of the subsidiary. Thus, in substance, he would have served 24 years as an ID who can substantially influence the affairs of the subsidiary.

2. Do you agree that a cooling-off period of 3 years is appropriate for a longserving ID before such person can be reappointed as an ID? If not, what is your recommended cooling-off period?

MSWG's comment: Under the Listing Requirements, an ID must not have been, within the last 3 years, an officer (which includes EDs and employees) of the said corporation. Furthermore, pursuant to the Malaysian Code on Corporate Governance 2021, an audit committee should have a policy that requires a former partner of the external audit firm to observe a cooling-off period of at least 3 years before being appointed as a member of the audit committee. Thus, the 3 years cooling-off period is accepted as the norm where there may be conflicts of interest due to independence.

3. Do you agree that a grace period of 12 months is sufficient for a listed issuer to comply with the proposed enhancements by the Exchange to the definition of "independent director" under the Listing Requirements by specifying that an ID is one who has not served as an ID of an applicant/listed issuer or its related corporations for a cumulative period of more than 12 years from the date of his first appointment as an independent director?

MSWG's comment: The question hinges on whether 12 months is adequate for listed issuer to search for replacement IDs to comply with the new amendment. There are many avenues to search for good directors. These include directors' registers, headhunters, advertisements and word-of-mouth. Generally, where there is a will, there is a way.

- 4. Do you agree with the proposal which requires a listed issuer to do the following:
- a. put in place a fit and proper policy for the appointment and re-appointment of directors of the listed issuer and its subsidiaries:
- b. ensure the policy addresses board quality and integrity;
- c. make available the policy on its website;
- d. disclose the application of the fit and proper policy in the Nominating **Committee Statement?**

MSWG's comment:

The proposal is primarily on the need for listed issuer to do three things;

- have a fit and proper policy
- disclose the policy on the website
- disclose application of fit and proper policy, under the activities of the nominating committee in the Annual Report

All three things can be easily done by listed issuers. Such policy and disclosures will enhance the process and awareness of the importance of directors' appointment and re-appointment, given the pivotal role that directors play in CG and performance of listed issuers.

5. Do you agree that a listed issuer should be given the flexibility to formulate the fit and proper policy, guided by the Proposed Aspects which will be set out in the Corporate Governance Guide ("CG Guide")?

The "Proposed Aspects" refers to among

- a) Character and integrity
 - Probity
 - Personal integrity
 - Financial integrity
 - Reputation

b) Experience and competence

- Qualifications, training and skills
- Relevant experience and expertise
- Relevant past performance or track record

c) Time and commitment

- Ability to discharge role having regard to other commitments
- Participation and contribution in the board or track record

MSWG's comment: The Proposed Aspects should be set as the minimum criteria used for conducting assessments of appointment or re-appointment of directors. Hence, listed issuers should adopt the Proposed Aspects as minimum assessment factors to formulate their fit and proper policy. This will also ensure consistency in the fit and proper policy as they would be a minimum standard of the policy to be adopted by all listed issuers. Given that there is no one size fits all policy, listed issuers may also include additional criteria for assessment which they may deem relevant to assess current and potential directors.

6. Do you agree with the proposed aspects of fit and properness of directors which will be set out in the CG Guide? Do you have any other recommended aspects for fit and properness of directors?

MSWG's comment: The Proposed Aspects will have better traction if they are set out in the Listing Requirements rather than in the CG Guide.

Conclusion

The consultation paper deals with many contemporary issues and it is good that Bursa Malaysia is engaging with its stakeholders to solicit their comments. The SC's statement that a 12-year tenure limit for independent directors, without further extension, will be introduced in the Listing Requirements will avoid the awkward instances of unduly longserving independent directors.





SHARIAH HOT STOCKS

Price & Volume Distribution Charts (As at Yesterday)

Technical Analysis

Definition

Shariah compliant stocks with Technical Analysis showing the closing price Yesterday is higher than previous closing price and 5-days Moving Average Price with Volume Spike



Volume Distribution Chart is a statistical interpretation of the current sentiment on each stock in graphical format. The highest bar categorized as >150k is likely to be traded by institutions or super dealers, while the lowest bar categorized as <15k usually represents retail investors. "Buy Up" refers to more buyers snatching up the lots queued at selling price. "Sell Down" refers to sellers selling their shares to the buying queue





ShareInvestor WebPro > Screener > Market Screener (FA & TA) > select BURSA

- ndamental Analysis Conditions tab >select (i) Revenue Technical Analysis Conditions tab select (ii) Moving Average Below Close (iii) select ADX Trend (iv) select Bullish ADX +DI/-DI (v) select Volume Spike (vi)
- select RSI Overbought
 Prices & Other Conditions tab > select (vii) Is Shariah Compliant
- B.Conditions (Criteria Filters)
- B.Conditions (Criteria Filters)

 Revenue select (more than) type (1) for the past select (1) financial year(s)

 Moving Average Below Close select (MA) type (5) below close price for type (1) days

 ADX Trend ADX type (5) type (1) above type (20) for type (1) days

 Bullish ADX +DI/-DI ADX type (5) type (1): +DI above -DI

 Volume Spike Volume type (1) times greater than type (5) days average

 RSI Overbought RSI type (1) above (99) for (1) days

- Is Shariah Compliant select Yes

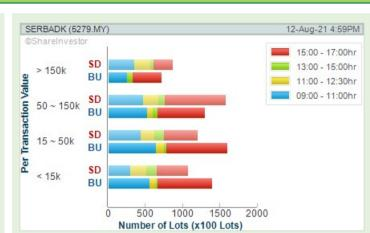
- > click Save Template > Create New Template type (Shariah Hot
- > click Screen Now (may take a few minutes) > Sort By: Select (Vol) Select (Desc)
- > Mouse over stock name > Charts > click Interactive Charts or



DINAMIK HOLDINGS BERHAD (5279)

Analysis 🍙



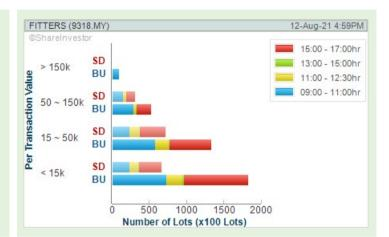




FITTERS DIVERSIFIED BERHAD (9318)





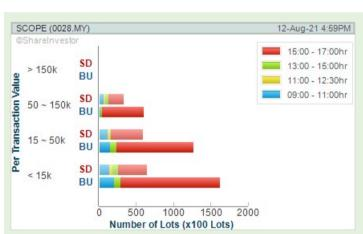




SCOPE INDUSTRIES BERHAD (0028)

Analysis 🙉



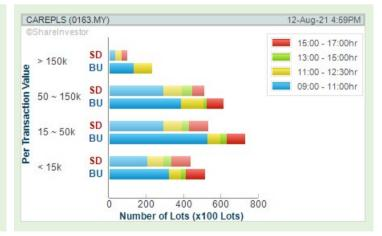




CAREPLUS (0163)

Analysis @



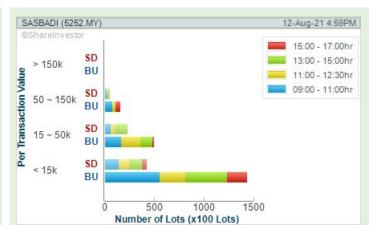




SASBADI HOLDINGS BERHAD (5252)

Analysis @





ShareInvestor is a technology based company with a focus on Internet media and we have operations in Malaysia, Singapore and Thailand. We are the market leader in providing a combination of market data, analysis and news on various platforms to traders and investors.

Our websites include <u>www.shareinvestor.com</u> and <u>www.bursastation.com</u>. More information about our products and services can be found at <u>www.shareinvestorholdings.com</u>

We are looking for Developers to join our team, in a challenging, yet fun and fulfilling environment. The successful applicants will leverage on the latest Internet technologies to help create financial applications and platforms for investors, listed companies and financial institutions. Fresh graduates are welcome to apply.

Interested candidates are encouraged to apply with full resume, present and expected salary and a recent photograph. Please send these to hr.my@shareinvestor.com for processing. ShareInvestor regrets that only shortlisted candidates shall be notified.

Ruby on Rails Developer

Application Developer (C++/STL)

PHP Developer

Responsibilities:

- Develop quality web-based software modules on schedule with a focus on Ruby and Ruby on Rails applications.
- Explore and utilize the latest web-based technologies.
- Document design specifications, logic concepts and module description.
- Maintain and enhance existing web-based applications.

Requirements:

- Experience in web-based programming/scripting is essential. Candidate must be able to explain clearly technical aspects of his/her past experiences and projects.
- Passion for programming and desire to learn new languages like Go.
- Good Diploma/Degree in Computer Science/Computer Engineering.
- Able to work well in a team and be able to follow documentation and coding standards.
- · Knowledge in any of the following would be an added advantage
 - Ruby and Ruby on Rails Framework
 - Javascript and jQuery library
 - Go
 - Perl

Responsibilities:

- Deliver quality software modules on schedule.
- Document design specifications, conceptions, module description.
- Maintain and enhance existing applications.

Requirements:

- Passion for programming and desire to learn.
- Good Diploma/Degree in Computer Science/Computer Engineering.
- Skills in C++ is essential.
- Experience with Visual Studio, networking stack and Golang would be an advantage.
- · Proactive, resourceful and self-motivated with strong analytical skills.
- Good interpersonal, written and communication skills.
- Able to work with little supervision.

Responsibilities:

- Develop web applications in PHP
- Work with Front-End Developers for integration with visuals.
- Perform R&D work based on new ideas and concepts for future requirements and enhancement.
- Use JSON and REST API's for integration
- Advise and consult on technical queries on web development.
- Present ideas and concepts internally and be creative to propose and deliver solutions
- Provide support and maintenance for all related projects.
- Be actively involved in internal discussions, brainstorm-sessions, and other meetings.

Requirements:

- Bachelor's Degree/Diploma in Computer Science; Information Technology or equivalent.
- Minimum 3-5 years of experience working with at least one of the following PHP based frameworks: Drupal, Symfony, WordPress
- Experience with Drupal, AWS & Containerisation (Docker, GitLab, Podman) strongly preferred.
- Proven experience developing custom modules or framework extensions
- Very comfortable integrating with 3rd party APIs
- Strong skills in PHP, MySQL, BootStrap, HTML, CSS, Javascript/Jquery.
- Excellent communication skills to support healthy relationships with teammates and clients
- Good problem solving capabilities
- Able to showcase PHP projects which the candidate has implemented before.
- Familiar with secure coding practices

SHARIAH MOMENTUM UP STOCKS

Price & Volume Distribution Charts (As at Yesterday)

Technical Analysis

Definition

Shariah compliant stocks with Technical Analysis showing Bullish Momentum and Price Uptrend. The share price closed at the highest price yesterday. Both the highest and lowest price were higher than the previous day's highest and lowest price.



Volume Distribution Chart is a statistical interpretation of the current sentiment on each stock in graphical format. The highest bar categorized as >150k is likely to be traded by institutions or super dealers, while the lowest bar categorized as <15k usually represents retail investors. "Buy Up" refers to more buyers snatching up the lots queued at selling price. "Sell Down" refers to sellers selling their shares to the buying queue.





ShareInvestor WebPro > Screener > Market Screener (FA & TA) > select BURSA >


- Numbers : Criteria Fundamental Analysis Conditions tab: select (i) Stochastic Overbrought (iii) select Technical Analysis Conditions tab: select (ii) Stochastic Overbrought (iii) select Bullish ADX +DI/-DI (iv) select Average Volume (v) select RSI Overbought Prices & Other Conditions tab: select (vi) Last Done Price (vii) select Is Shariah

- B. Conditions
- Revenue select (more than) type (1) for the past select (1) financial year(s) Stochastic Overbrought FatSO type (1), type (1) above type (99) for type (1) days Bullish ADX+DI/-DI ADX Type (1), type (1): +DI above -DI Average Volume type (1) days average volume greater than type (1000) lots RSI Overbought RSI type (1) above (99) for (1) days

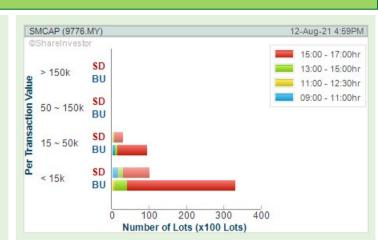
- Last Done Price select (more than) type (0.3)

- > click Save Template > Create New Template type (Shariah Momentum Up Stocks) > click Create
- > click Save Template as > select Shariah Momentum Up Stocks >
- click Save > click Screen Now (may take a few minutes)
- Sort By: Select (Vol) Select (Desc) Mouse over stock name > Charts > click Interactive Charts tab or

Volume Distribution





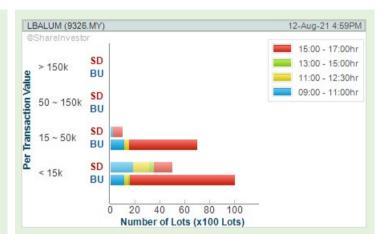




LB **ALUMINIUM BERHAD** (9326)





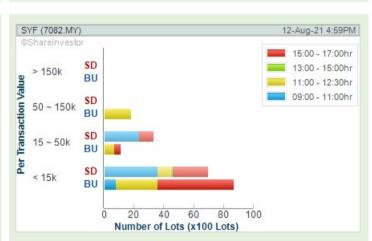




SYF RESOURCES BERHAD (7082)

Analysis @



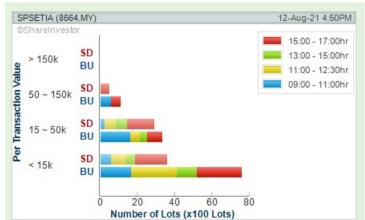




(8664)

Analysis @



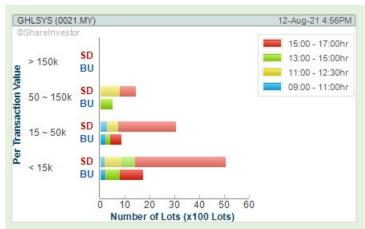




GHL SYSTEMS (0021)

<u> Analysis</u>





HOT STOCKS

Price & Volume Distribution Charts (Over 5 trading days As at Yesterday)

Technical Analysis

Definition

Non-Shariah compliant stocks with Technical Analysis showing the closing price Yesterday is higher than previous closing price and 5-days Moving Average Price with Volume Spike



Chart Guide

Volume Distribution Chart is a statistical interpretation of the current sentiment on each stock in graphical format. The highest bar categorized as >150k is likely to be traded by institutions or super dealers, while the lowest bar categorized as <15k usually represents retail investors. "Buy Up" refers to more buyers snatching up the lots queued at selling price. "Sell Down" refers to sellers selling their shares to the buying queue.



ShareInvestor WebPro > Screener > Market Screener (FA & TA) > select

- Technical Analysis Conditions tab select (ii) Moving Average Below Close (iii) select Volume Spike (iv) select RSI Overbought Price & Other Conditions tab > select (v) Is Shariah Compliant

- **B.Conditions**
- Revenue select (more than) type (1) for the past select (1) financial year(s)

 Moving Average Below Close select (MA) type (5) below close price for type (1) days

 Volume Spike Volume type (1) times greater than type (5) days average

 RSI Overbought - RSI type (1) above (99) for (1) days

 Is Shariah Compliant select No

- > click Save Template > Create New Template type (Non-Shariah Hot

- Stocks) > click Create

 > click Save Template as > select Non-Shariah Hot Stocks > click Save

 > click Screen Now (may take a few minutes)

 > Sort By: Select (Vol) Select (Desc)

 Mouse over stock name > Charts > click Interactive Charts tab or Volume



KNM GROUP BERHAD (7164)

Analysis @



KNM (7164.MY) 12-Aug-21 4:58PM Today SD 1 day ago > 150k BU 2 days ago 3 days ago SD **Transaction** 50 ~ 150k 4 days ago SD 15 ~ 50k BU Per SD < 15k BU 2000 4000 6000 Number of Lots (x100 Lots)



FOCUS DYNAMICS GROUP BERHAD (0116)

Analysis



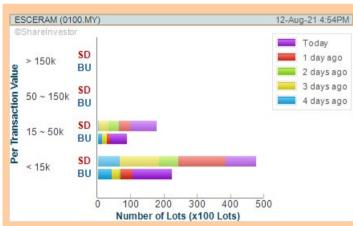




ES **CERAMICS TECHNOLOGY BERHAD** (0100)

Analysis 🙉

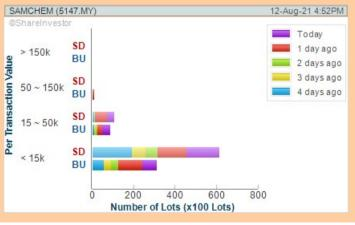




SAMCHEM HOLDINGS BERHAD (5147)

Analysis @

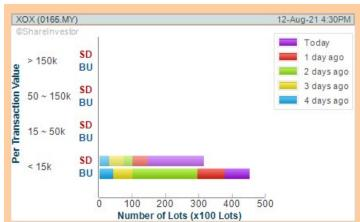




XOX **BERHAD** (0165)

Analysis





UP TRENDING STOCKS

Price & Volume Distribution Charts (Over 5 trading days As at Yesterday)

Technical Analysis

Definition

Stocks with Technical Analysis showing Bullish Momentum and Price Uptrend.



Volume Distribution Chart is a statistical interpretation of the current sentiment on each stock in graphical format. The highest bar categorized as >150k is likely to be traded by institutions or super dealers, while the lowest bar categorized as <15k usually represents retail investors. "Buy Up" refers to more buyers snatching up the lots queued at selling price. "Sell Down" refers to sellers selling their shares to the buying queue.



12-Aug-21 4:59PM Today

1 day ago

2 days ago

3 days ago

4 days ago



- ntal Analysis Conditions tab >select (i) Revenue Technical Analysis Conditions tab (ii) select Moving Average Below Close (iii) select Average Volume (iv) select Bullish ADX +DI/-DI (v) select ADX Trend Prices & Other Conditions tab: select (vi) Last Done Price

GREATECH

BERHAD

(0208)

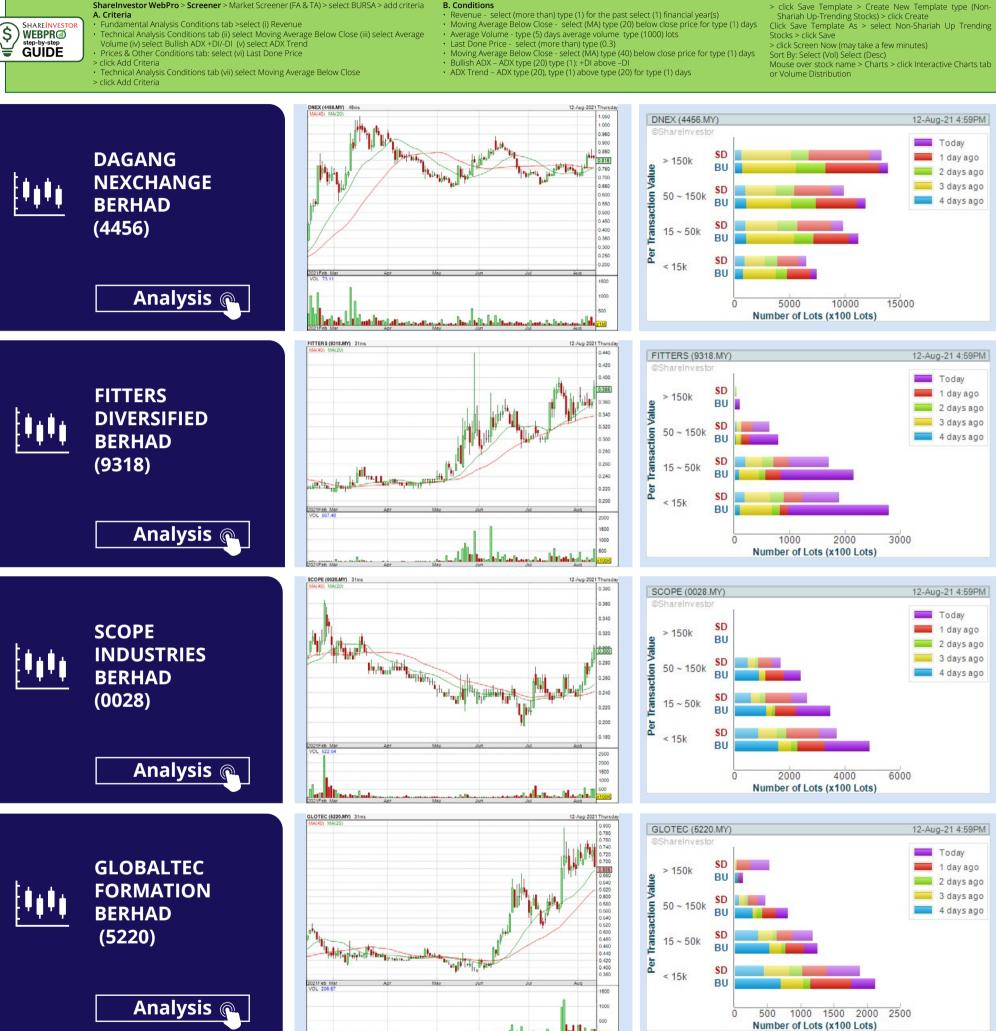
TECHNOLOGY

Analysis 🙉

- Technical Analysis Conditions tab (vii) select Moving Average Below Close

> click Save Template > Create New Template type (Non-Shariah Up-Trending Stocks) > click Create
Click Save Template As > select Non-Shariah Up Trending
Stocks > click Save

Stocks > click Save > click Screen Now (may take a few minutes) Sort By: Select (Vol) Select (Desc) Mouse over stock name > Charts > click Interactive Charts tab or Volume Distribution



GREATEC (0208.MY

BU

SD

SD

BU SD BU

200

Number of Lots (x100 Lots)

400

600

> 150k

50 ~ 150k

15 ~ 50k

Per Transaction Value

GROWTH STOCKS

Price & Total Shareholder Return (As at Yesterday)

Fundamental Analysis

Definition

A growth company is any company whose business generates significant positive cash flows or earnings which increase at significantly faster rates than the overall economy. A growth company tends to have very profitable reinvestment opportunities for its own retained earnings.



Chart Guide

Total Shareholder Return (TSR) combines share price appreciation and dividends paid to show the total return to the shareholder expressed as a percentage.



ShareInvestor WebPro > Screener > Market Screener (FA & TA) > select BURSA

- Fundamental Analysis Conditions tab > select (i) Free Cash Flow, (ii) Revenue Growth, (iii) Gross Profit (Earnings) Margin, (iv) Quality of Earnings, (v) Total Shareholder Returns,
- ental Analysis Conditions tab >select (vi) Total Shareholder Returns

- Free Cash Flow select (more than) type (1) for the past select (1) financial year(s)
 Revenue Growth select (more than) type (1) for the past select (1) financial year(s)
 Gross Profit (Earnings) Margin select (more than) type (30) % for the past select (1) financial
- year(s)
 Quality of Earnings select (more than) type (1) for the past select (1) financial year(s)
 Total Shareholder Return select (more than) type (5) % for the past select (3) financial year(s)
 Total Shareholder Return select (more than) type (5) % for the past select (5) financial year(s)

- > click Save Template > Create New Template type (Growth
- Companies) > click Create > click Save Template as > select Growth Companies > click

Save

> click Screen Now (may take a few minutes)

> Sort By: Select (Revenue Growth) Select (Desc)

> Mouse over stock name > Factsheet > looking for Total Shareholder Return



LAGENDA PROPERTIES BERHAD (7179)

Analysis







TOP GLOVE CORPORATION BERHAD (7113)

Analysis



Period		Dividend Capital Received Appreciation		Total Shareholder Return	
	5 Days	W	+0.020		+0.53 %
Short Term Return	10 Days	(a)	-0.180		-4.53 %
	20 Days		-0.250	1	-6.19 %
	3 Months	0.180	-1.499		-24.94 %
Medium Term Return	6 Months	0.432	-2.320		-30.90 %
Keturn	1 Year	0.682	-4.448		-45.71 %
	2 Years	0.822	+2.310	_	+211.62 %
Long Term Return	3 Years	0.907	+2.073		+173.56 5
	5 Years	1.207	+3.065		+589.24 %
Annualised Return	Annualised	×		-	+47.12 %



SUPERMAX CORPORATION BERHAD (7106)

Analysis @







INNOPRISE PLANTATIONS BERHAD (6262)

Analysis @



Period		Dividend Received	Capital Appreciation	Total Shareholder Retu	ım
	5 Days	*	+0.090	-	+8.65 %
Short Term Return	10 Days		+0.090	•	+8.65 %
	20 Days		+0.140	_	+14.14 9
	3 Months	0.020	-0.120	-	-8.00 %
Medium Term Return	6 Months	0.060	+0.110	_	+16.67 %
Keturn	1 Year	0.105	+0.245		+39.55 %
	2 Years	0.105	+0.465		+85.71 %
Long Term Return	3 Years	0.115	+0.315		+52.76 %
	5 Years	0.185	+0.465		+97.74 %
Annualised Return	Annualised	*		_	+14.61 9





YEG (0138.M	Y)				
Period		Dividend Capital Received Appreciation		Total Shareholder Return	
	5 Days	0.017	+0.040		+3.58 %
Short Term Return	10 Days	0.017	-0.020		-0.18 %
	20 Days	0.017	-0.030	1	-0.78 %
Medium Term 6 Mont Return	3 Months	0.017	-0.250	_	-12.39 %
	6 Months	0.017	-0.470	_	-21.57 %
	1 Year	0.042	+0.220		+18.58
	2 Years	0.042	+0.150		+12.97
Long Term Return	3 Years	0.061	+0.410		+38.61
	5 Years	0.096	+0.250		+25.07
Annualised Return	Annualised	8		-	+4.58 %

DIVIDEND STOCKS

Price & Total Shareholder Return (As at Yesterday)

Fundamental Analysis

Definition

A dividend company is any company that pays out regular dividends. It is usually a well-established company with a track record of distributing earnings back to shareholders.

Chart Guide

Total Shareholder Return (TSR) combines share price appreciation and dividends paid to show the total return to the shareholder expressed as a percentage.








ShareInvestor WebPro > Screener > Market Screener (FA & TA) > select

- Fundamental Analysis Conditions tab > select (i) Dividend Yield, (ii) Dividend Payout, (iii) Total Debt To Equity, (iv) Total Shareholder Returns > click Add Criteria
- · Fundamental Analysis Conditions tab >select (v) Total Shareholder Returns
- Dividend Yield select (more than) type (5) % for the past select (1) financial year(s)
 Dividend Payout (Historical) select (more than) type (0.5) times for the past select (1)
- Total Debt To Equity select (less than) type (1) for the past select (1) financial year(s)
 Total Shareholder Return select (more than) type (5) % for the past select (3) financial
- year(s)
 Total Shareholder Return select (more than) type (5) % for the past select (5) financial
- > click Save Template > Create New Template type (Dividend Companies) > click Create > click Save Template as > select Dividend Companies >

- click Save > click Screen Now (may take a few minutes) > Sort By: Select (Dividend Yield) Select (Desc) > Mouse over stock name > Factsheet > looking for Total Shareholder Return



ZHULIAN (5131.MY) Period Capital Total Shareholder Return 5 Days -0.050 -1.06 % **ZHULIAN** -0.060 -1.59 % **CORPORATION** -0.040 -0.53 % **BERHAD** -0.080 -2.62 % 0.140 +0.099 +13.81 % (5131)0.200 +37.25 % +44.29 % +64.34 % 2021Feb Mar Analysis 🙉 +12.36 %



TALIWORKS CORPORATION BERHAD (8524)

Analysis



	4.MY)				
Period		Dividend Received	Capital Appreciation	Total Shareholder Return	
	5 Days	×	-0.020		-2.34 %
Short Term Return	10 Days	-	-0.015		-1.76 %
	20 Days	-	-0.025	•	-2.91 %
Medium	3 Months	0.017	-0.005	1	+1.43 %
	6 Months	0.033	*		+3.95 %
Notal II	1 Year	0.066	-0.010	-	+6.63 %
	2 Years	0.123	-0.085		+4.13 %
Long Term Return	3 Years	0.179	+0.157		+49.56 1
	5 Years	0.319	-0.053		+29.95 %
Annualised Return	Annualised			_	+5.38 %



BURSA MALAYSIA BERHAD (1818)

Analysis @



Period		Dividend Capital Received Appreciation		Total Shareholder Return	
	5 Days				19
Short Term Return	10 Days	14)	+0.010		+0.13 %
	20 Days	w	-0.030	1	-0.39 %
Medium	3 Months		-0.590		-7.20 %
	6 Months	-	-1.690	_	-18.17 1
Notur II	1 Year	0.170	-2.290	_	-21.41 5
	2 Years	0.378	+1.160	_	+23.84
Long Term Return	3 Years	0.494	-0.080		+5.38 %
	5 Years	1.419	+1.703		+52.85
Annualised Return	Annualised				+8.86 %



SARAWAK PLANTATION (5135)

Analysis @



Period		Dividend Received	Capital Appreciation	Total Shareholder Retu	rn
	5 Days		+0.100		+4.44 %
Short Term Return	10 Days	×	+0.110		+4.91 %
	20 Days	2.	+0.220		+10.33 9
	3 Months	0.050	-0.300	-	-9.43 %
Medium Term Return	6 Months	0.050	+0.300	_	+17.07 9
Return	1 Year	0.100	+0.700		+48.48 9
	2 Years	0.150	+0.950		+78.57 9
Long Term Return	3 Years	0.200	+0.770		+61.39 9
	5 Years	0.250	+0.550		+44.44 9
Annualised Return	Annualised				+7.63 %



FIMA CORPORATION BERHAD (3107)

Analysis @



MACOR (310	7.MY)				
Period		Dividend Received	Capital Appreciation	Total Shareholder R	eturn
	5 Days	×	-0.010		-0.50 %
Short Term Return	10 Days	1-1	+0.020	1	+1.01 %
	20 Days	×	-0.030	1	-1.47 %
	3 Months	-	+0.210		+11.67 %
Medium Term Return	6 Months	W.	+0.230		+12.92 %
Keturn	1 Year	0.125	+0.370		+30.18 %
	2 Years	0.250	+0.090		+17.71 9
Long Term Return	3 Years	0.375	+0.073		+23.13 9
	5 Years	0.600	-0.250		+15.49 %
Annualised Return	Annualised		G.		+2.92 %

Long Companies



 ${\it company} > {\it Charts} > {\it click Interactive Charts for Price \& Volume \ Distribution}$

Definition

Top 10 stocks with Technical Analysis plus Pattern Matching by 60 pre-defined indicators by the system showing a higher probability of bullish sentiment on the share price.



AEON CO. (M) BERHAD (6599)

AEON

Price updated at 12 Aug 2021 16:59

. 4 420	Change: -	Volume: 24,555
Last: 1.420	Change (%): -	Range: 1.410 - 1.440

TA Scanner Results based on historical data up to 12 Aug 2021

Condition	Signal	Explanation
Bollinger Band: High Above Upper Bollinger Band	Neutral	High above upper bollinger band(20,2). Average volume(5) is above 100,000.
Donchian Channels: High Above Upper Donchian Channels	Long	High crossed above the upper Donchian Channel(14,4)
MA: Medium Term Bullish Moving Average Crossover	Long	MA(25) crossed above MA(50) within the last 1 day.
MA: Short Term Bullish Moving Average Crossover	Long	MA(10) crossed above MA(15) within the last 1 day.
MACD: Bullish MACD Crossover	Long	MACD(12,26) diff line crossed above the MACD(12,26) signal line. MACD Histogram(12,26) is above 0.
Price: New 52 Week High	Long	1. Stock reach a new 52 week high. 2. Average volume(30) is above 50000.
Volume: 10 Days large value Buy Up trade	Long	1. 150K value Buy Up greater than Sell Down by 20% for 10 days. 2. 50K-100K value Buy Up greater than Sell Down by 20% for 10 days. 3. Average volume(10) is above 1000000
Volume: 5 Days large value Buy Up trade	Long	1. 150K value Buy Up greater than Sell Down by 20% for 5 days. 2. 50K-100K value Buy Up greater than Sell Down by 20% for 5 days. 3. Average volume(10) is above 1000000



LAMBO GROUP BERHAD (0018)

LAMBO

Price updated at 12 Aug 2021 16:57

Last: 0.190	Change: -0.005	Volume: 108,582
Last: 0.190	Change (%): -2.56	Range: 0.180 - 0.195

TA Scanner Results based on historical data up to 12 Aug 2021

Condition	Signal	Explanation
Bollinger Band: Bullish Long Term Volatility Breakout and Trending	Long	Close price above upper bollinger band(33,1). Volume above average volume(50). Average volume(50) is above 300,000.
Bollinger Band: Bullish Short Term Volatility Breakout and Trending	Long	Close price above upper bollinger band(33,1). Volume above average volume(10). Average volume(10) is above 300,000.
Bollinger Band: High Above Upper Bollinger Band	Neutral	High above upper bollinger band(20,2). Average volume(5) is above 100,000.
DM: Bullish Directional Movement	Long	-DI(14) crossed below +DI(14)
Donchian Channels: High Above Upper Donchian Channels	Long	High crossed above the upper Donchian Channel(14,4)
MACD: Bullish MACD Crossover	Long	MACD(12,26) diff line crossed above the MACD(12,26) signal line. MACD Histogram(12,26) is above 0.
RSI: Short Term RSI 50 Bullish Crossover	Long	RSI(20) crossed above 50 within the last 1 day and RSI(20) 1 day ago below 50 for the last 5 days. Volume above average volume(125). Average volume(5) is above 100,000.
Volume: Consecutive Days Of Increasing Average Volume	Long	Average Volume(20) has been increasing over the last 2 weeks. Average volume(20) is above 100000
Williams %R: Bearish Williams %R	Short	1. Williams %R(26) between 0 and -20. 2. Average volume(5) is above 100,000.



NOTION VTEC BERHAD (0083)

NOTION

Price updated at 12 Aug 2021 16:59

0.610	Change: +0.005	Volume: 44,813
Last: 0.610	Change (%): +0.83	Range: 0.605 - 0.635

TA Scanner Results based on historical data up to 12 Aug 2021

Condition	Signal	Explanation
Candlestick: Bullish Engulfing	Long	Bullish: Engulfing
MACD: Bullish MACD Crossover	Long	MACD(12,26) diff line crossed above the MACD(12,26) signal line. MACD Histogram(12,26) is above 0.
Stochastic: Fast Stochastic Buy Signal	Long	1. Fast Stochastic(15,5) %K crossed above 20. 2. Fast Stochastic(15,5) %K 1 day ago was below 20 for the last 5 days. 3. Average volume(30) is above 50000
Williams %R: Bullish Williams %R	Long	1. Williams %R(26) between -80 and -100.

Disclaimer: The information on this page is provided as a service to readers. It does not constitute financial advice and/or any investment recommendations. Past performance is not indicative of future results. We assume no liability for damages resulting from or arising out of the use of such information. It would be best if you did your own research to make your personal investment decisions wisely or consult a licenced investment advisor.



IMPIANA HOTELS BERHAD (7243)

IMPIANA

Price updated at 12 Aug 2021 16:57

Last: 0.065	Change: -	Volume: 35,770
Last: 0.005	Change (%): -	Range: 0.060 - 0.070

TA Scanner Results based on historical data up to 12 Aug 2021

, ,			
Condition	Signal	Explanation	
Bollinger Band: Bullish Long Term Volatility Breakout and Trending	Long	Close price above upper bollinger band(33,1). Volume above average volume(50). Average volume(50) is above 300,000.	
Bollinger Band: Bullish Short Term Volatility Breakout and Trending	Long	Close price above upper bollinger band(33,1). Volume above average volume(10). Average volume(10) is above 300,000.	
Bollinger Band: High Above Upper Bollinger Band	Neutral	High above upper bollinger band(20,2). Average volume(5) is above 100,000.	
CCI: Bearish CCI Overbought And Reversing	Short	1. CCl(26) above 100 and CCl(26) 1 day ago increasing for the last 3 days. 2. CCl(26) below CCl(26) 1 day ago	
DM: Bullish Directional Movement	Long	-DI(14) crossed below +DI(14)	
Donchian Channels: High Above Upper Donchian Channels	Long	High crossed above the upper Donchian Channel(14,4)	
MA: Short Term Bullish Moving Average Crossover	Long	MA(10) crossed above MA(15) within the last 1 day.	
Williams %R: Bearish Williams %R	Short	1. Williams %R(26) between 0 and -20. 2. Average volume(5) is above 100,000.	



SALUTICA BERHAD (0183)

SALUTE

Price updated at 12 Aug 2021 16:57

0 675	Change: -0.045	Volume: 66,750
Last: 0.675	Change (%): -6.25	Range: 0.665 - 0.725

TA Scanner Results based on historical data up to 12 Aug 2021

	Condition	Signal	Explanation
	Bollinger Band: High Above Upper Bollinger Band	Neutral	1. High above upper bollinger band(20,2). 2. Average volume(5) is above 100,000.
	Price: Consecutive Days Gains	Long	Close price has been increasing over the last 5 days. Average volume(5) above 100,000.
	Price: New 52 Week High	Long	1. Stock reach a new 52 week high. 2. Average volume(30) is above 50000.
	Volume: 10 Days large value Buy Up trade	Long	1. 150K value Buy Up greater than Sell Down by 20% for 10 days. 2. 50K-100K value Buy Up greater than Sell Down by 20% for 10 days. 3. Average volume(10) is above 1000000
	Volume: 5 Days large value Buy Up trade	Long	1. 150K value Buy Up greater than Sell Down by 20% for 5 days. 2. 50K-100K value Buy Up greater than Sell Down by 20% for 5 days. 3. Average volume(10) is above 1000000
	Volume: Consecutive Days Of Increasing Average Volume	Long	Average Volume(20) has been increasing over the last 2 weeks. Average volume(20) is above 100000
ĺ	Williams %R: Bearish Williams %R	Short	1. Williams %R(26) between 0 and -20. 2. Average volume(5) is above 100,000.



KOMARKCORP BERHAD (7017)

KOMARK

Price updated at 12 Aug 2021 16:59

0 160	Change: +0.005	Volume: 230,200	
Last: 0.160	Change (%): +3.23	Range: 0.145 - 0.165	

TA Scanner Results based on historical data up to 12 Aug 2021

Condition	Signal	Explanation
Bollinger Band: Bullish Long Term Volatility Breakout and Trending	Long	Close price above upper bollinger band(33,1). Volume above average volume(50). Average volume(50) is above 300,000.
Bollinger Band: Bullish Short Term Volatility Breakout and Trending	Long	Close price above upper bollinger band(33,1). Volume above average volume(10). Average volume(10) is above 300,000.
Bollinger Band: High Above Upper Bollinger Band	Neutral	High above upper bollinger band(20,2). Average volume(5) is above 100,000.
Candlestick: Bullish Engulfing	Long	Bullish: Engulfing
Donchian Channels: High Above Upper Donchian Channels	Long	High crossed above the upper Donchian Channel(14,4)
MA: Medium Term Bullish Moving Average Crossover	Long	MA(25) crossed above MA(50) within the last 1 day.
Parabolic SAR: Bearish Parabolic SAR Reversal	Neutral	Parabolic SAR 1 day ago above close price 1 day ago for the last 5 days. Parabolic SAR below close price
Volume: Volume Spike	Long	Volume is more than 500% above average volume(10). Volume above 200000. Close price above 0.10



FORMOSA PROSONIC **INDUSTRIES BERHAD**

FPI

Price updated at 12 Aug 2021 16:59

Last: 2.820	Change: -0.060	Volume: 12,143
Last: 2.820	Change (%): -2.08	Range: 2.820 - 2.940

TA Scanner Results based on historical data up to 12 Aug 2021

Condition	Signal	Explanation
Bollinger Band: Bullish Long Term Volatility Breakout and Trending	Long	Close price above upper bollinger band(33,1). Volume above average volume(50). Average volume(50) is above 300,000.
Bollinger Band: Bullish Short Term Volatility Breakout and Trending	Long	Close price above upper bollinger band(33,1). Volume above average volume(10). Average volume(10) is above 300,000.
Bollinger Band: High Above Upper Bollinger Band	Neutral	High above upper bollinger band(20,2). Average volume(5) is above 100,000.
Candlestick: Bullish Engulfing	Long	Bullish: Engulfing
Donchian Channels: High Above Upper Donchian Channels	Long	High crossed above the upper Donchian Channel(14,4)
Williams %R: Bearish Williams %R	Short	1. Williams %R(26) between 0 and -20. 2. Average volume(5) is above 100,000.



INDUSTRIES BERHAD (7153)

KOSSAN

Price updated at 12 Aug 2021 16:59

	,	
2 150	Change: -0.180	Volume: 53,462
Last: 3.150	Change (%): -5.41	Range: 3.120 - 3.230

TA Scanner Results based on historical data up to 12 Aug 2021

Condition	Signal	Explanation
DM: Bullish Directional Movement	Long	-DI(14) crossed below +DI(14)
MA: Bullish Price Crossover	Long	Close price crossed above MA(40) within the last 1 day. Previous day close price is below the MA(10) for the last 5 days
Volume: 10 Days large value Buy Up trade	Long	1. 150K value Buy Up greater than Sell Down by 20% for 10 days. 2. 50K-100K value Buy Up greater than Sell Down by 20% for 10 days. 3. Average volume(10) is above 1000000
Volume: 5 Days large value Buy Up trade	Long	1. 150K value Buy Up greater than Sell Down by 20% for 5 days. 2. 50K-100K value Buy Up greater than Sell Down by 20% for 5 days. 3. Average volume(10) is above 1000000



PMB TECHNOLOGY BERHAD (7172)

PMBTECH

Price updated at 12 Aug 2021 16:51

Last: 5.640	Change: +0.040	Volume: 994
Last: 3.040	Change (%): +0.71	Range: 5.610 - 5.880

TA Scanner Results based on historical data up to 12 Aug 2021

		, ,
Condition	Signal	Explanation
DM: Bullish Directional Movement	Long	-DI(14) crossed below +DI(14)
Donchian Channels: High Above Upper Donchian Channels	Long	High crossed above the upper Donchian Channel(14,4)
MA: Medium Term Bullish Moving Average Crossover	Long	MA(25) crossed above MA(50) within the last 1 day.
MA: Short Term Bullish Moving Average Crossover	Long	MA(10) crossed above MA(15) within the last 1 day.



A-RANK BERHAD (7214)

ARANK

Price updated at 12 Aug 2021 16:54

0 605	Change: -	Volume: 2,785
Last: 0.605	Change (%): -	Range: 0.600 - 0.605

TA Scanner Results based on historical data up to 12 Aug 2021

Condition	Signal	Explanation		
Bollinger Band: Bullish Long Term Volatility Breakout and Trending	Long	1. Close price above upper bollinger band(33,1). 2. Volume above average volume(50). 3. Average volume(50) is above 300,000.		
Bollinger Band: Bullish Short Term Volatility Breakout and Trending	Long	1. Close price above upper bollinger band(33,1). 2. Volume above average volume(10). 3. Average volume(10) is above 300,000.		
Bollinger Band: High Above Upper Bollinger Band	Neutral	1. High above upper bollinger band(20,2). 2. Average volume(5) is above 100,000.		
Candlestick: Bullish Engulfing	Long	Bullish: Engulfing		
Donchian Channels: High Above Upper Donchian Channels	Long	High crossed above the upper Donchian Channel(14,4)		
Price: Consecutive Days Gains	Long	1. Close price has been increasing over the last 5 days. 2. Average volume(5) above 100,000.		

Insider Activity

Sign Up for Inve\$t

Definition

Insider Activity shows the trades made by substantial shareholders or directors of the company. Purchases by the directors and company share buyback may indicate the share price is undervalued and brings confidence to the price trend of the share price.



ShareInvestor WebPro > Fundamental > Insider Trades > click Search tab > Select Bursa > **click Stock name** > scroll up and leave at <Select Counter> Type Date Range for Announcement Date > click Search

Notice Period is (01 A	ugust 2021 - (07 August 2021)			
Effective Change Date	Stock Name	Buyer/ Seller Name [Classification]	Bought / (Sold) ['000]	No. of Sha Trade	
			Total	Total	% Held
02 Aug 2021 - 04 Aug 2021	ЗА	MR TEO KWEE HOCK [SSH]	96	51,132	10.43
28 Jul 2021 - 30 Jul 2021	3A	MR TEO KWEE HOCK [SSH]	-118	51,036	10.41
02 Aug 2021 - 02 Aug 2021 03 Aug 2021 - 03 Aug 2021	AEMULUS	MR FRIISCOR HO CHII SSU [DIR/CEO] EMPLOYEES PROVIDENT FUND BOARD [SSH]	-230 -333	6,750 155,526	1.114
30 Jul 2021 - 30 Jul 2021	AEON	EMPLOYEES PROVIDENT FUND BOARD [SSH]	1,239	155,859	11.101
29 Jul 2021 - 29 Jul 2021	AEON	EMPLOYEES PROVIDENT FUND BOARD [SSH]	-167	154,620	11.013
28 Jul 2021 - 28 Jul 2021	AEON	EMPLOYEES PROVIDENT FUND BOARD [SSH]	-266	154,786	11.025
03 Aug 2021 - 03 Aug 2021	AIRPORT	EMPLOYEES PROVIDENT FUND BOARD [SSH]	40	250,757	15.113
04 Aug 2021 - 04 Aug 2021 03 Aug 2021 - 03 Aug 2021	AIRPORT	KUMPULAN WANG PERSARAAN (DIPERBADANKAN) [SSH] KUMPULAN WANG PERSARAAN (DIPERBADANKAN) [SSH]	75 38	93,648	5.644
30 Jul 2021 - 30 Jul 2021	AIRPORT	EMPLOYEES PROVIDENT FUND BOARD [SSH]	9	250,717	15.111
03 Aug 2021 - 03 Aug 2021	ALAQAR	EMPLOYEES PROVIDENT FUND BOARD [SSH]	12	83,001	
02 Aug 2021 - 02 Aug 2021	ALAQAR	EMPLOYEES PROVIDENT FUND BOARD [SSH]	2	82,990	
30 Jul 2021 - 30 Jul 2021	ALAQAR	EMPLOYEES PROVIDENT FUND BOARD [SSH]	76	82,987	
29 Jul 2021 - 29 Jul 2021	ALLIANIZ	EMPLOYEES PROVIDENT FUND BOARD (SSH)	20	82,911 10,779	6.072
30 Jul 2021 - 30 Jul 2021 28 Jul 2021 - 28 Jul 2021	ALLIANZ	EMPLOYEES PROVIDENT FUND BOARD [SSH] EMPLOYEES PROVIDENT FUND BOARD [SSH]	32	10,779	6.072
03 Aug 2021 - 03 Aug 2021	ANCOM	DATO' SIEW KA WEI [SSH]	10	52,901	21.673
03 Aug 2021 - 03 Aug 2021	ANCOM	DATO SIEW KA WEI [DIR/CEO]	10	52,901	21.673
03 Aug 2021 - 03 Aug 2021	ANCOM	DATO SIEW KA WEI [DIR/CEO]	5	13,620	22.746
29 Jul 2021 - 30 Jul 2021	ANCOM	DATO SIEW KA WEI [DIR/CEO]	20	52,891	21.669
29 Jul 2021 - 30 Jul 2021 03 Aug 2021 - 03 Aug 2021	ANCOM	DATO' SIEW KA WEI [SSH] EMPLOYEES PROVIDENT FUND BOARD [SSH]	5	52,891 10,581	21.669 5.412
30 Jul 2021 - 30 Jul 2021	ASTRO	EMPLOYEES PROVIDENT FUND BOARD [SSH] EMPLOYEES PROVIDENT FUND BOARD ("EPF") [SSH]	-209	371,320	7.121
29 Jul 2021 - 29 Jul 2021	ASTRO	EMPLOYEES PROVIDENT FUND BOARD ("EPF") [SSH]	-2,199	371,528	7.125
28 Jul 2021 - 28 Jul 2021	ASTRO	EMPLOYEES PROVIDENT FUND BOARD ("EPF") [SSH]	-1,863	373,728	7.167
04 Aug 2021 - 04 Aug 2021	AT	MR MAK SIEW WEI [DIR/CEO]			
02 Aug 2021 - 02 Aug 2021	AXIATA	EMPLOYEES PROVIDENT FUND BOARD [SSH]	-9	1,564,607	17.057
29 Jul 2021 - 29 Jul 2021	AXIATA	EMPLOYEES PROVIDENT FUND BOARD (SSH)	-476	1,564,617	17.057
28 Jul 2021 - 28 Jul 2021 03 Aug 2021 - 03 Aug 2021	AXIATA	EMPLOYEES PROVIDENT FUND BOARD [SSH] EMPLOYEES PROVIDENT FUND BOARD [SSH]	-329 73	1,565,092 221,754	17.062 15.331
02 Aug 2021 - 02 Aug 2021	AXREIT	EMPLOYEES PROVIDENT FUND BOARD [SSH]	412	221,505	15.313
30 Jul 2021 - 30 Jul 2021	AXREIT	EMPLOYEES PROVIDENT FUND BOARD [SSH]	997	221,093	15.285
29 Jul 2021 - 29 Jul 2021	AXREIT	EMPLOYEES PROVIDENT FUND BOARD [SSH]	824	220,097	15.216
28 Jul 2021 - 28 Jul 2021	AXREIT	EMPLOYEES PROVIDENT FUND BOARD [SSH]	1,150	219,273	15.159
03 Aug 2021 - 03 Aug 2021 04 Aug 2021 - 04 Aug 2021	BAUTO	EMPLOYEES PROVIDENT FUND BOARD [SSH] KUMPULAN WANG PERSARAAN (DIPERBADANKAN) [SSH]	-226 150	236,101 58,916	20.329 5.073
02 Aug 2021 - 02 Aug 2021	BAUTO	EMPLOYEES PROVIDENT FUND BOARD [SSH]	-418	236,327	20.348
02 Aug 2021 - 04 Aug 2021	BAUTO	DATO' AMER HAMZAH BIN AHMAD [SSH]	136	170,754	14.702
02 Aug 2021 - 04 Aug 2021	BAUTO	DATO' SRI YEOH CHOON SAN [SSH]	136	169,798	14.619
02 Aug 2021 - 04 Aug 2021	BAUTO	DATO' SRI YEOH CHOON SAN [DIR/CEO]	136	169,798	14.619
02 Aug 2021 - 04 Aug 2021	BAUTO	DATO' LEE KOK CHUAN [SSH] DATO' LEE KOK CHUAN [DIR/CEO]	136	168,261	14.487
02 Aug 2021 - 04 Aug 2021 02 Aug 2021 - 04 Aug 2021	BAUTO	DYNAMIC MILESTONE SDN BHD [SSH]	136 136	168,261 166,310	14.487
03 Aug 2021 - 03 Aug 2021	BAUTO	KUMPULAN WANG PERSARAAN (DIPERBADANKAN) [SSH]	200	58,766	5.06
30 Jul 2021 - 30 Jul 2021	BAUTO	EMPLOYEES PROVIDENT FUND BOARD [SSH]	-500	236,745	20.384
02 Aug 2021 - 02 Aug 2021	BAUTO	KUMPULAN WANG PERSARAAN (DIPERBADANKAN) [SSH]	200	58,566	5.043
29 Jul 2021 - 29 Jul 2021	BAUTO	EMPLOYEES PROVIDENT FUND BOARD [SSH]	-521	237,246	20.427
30 Jul 2021 - 30 Jul 2021 30 Jul 2021 - 30 Jul 2021	BAUTO	DATO' AMER HAMZAH BIN AHMAD [SSH] DATO' SRI YEOH CHOON SAN [SSH]	120	170,618 169,662	14.691
30 Jul 2021 - 30 Jul 2021	BAUTO	DATO' SRI YEOH CHOON SAN [DIR/CEO]	120	169,662	14.608
30 Jul 2021 - 30 Jul 2021	BAUTO	DATO' LEE KOK CHUAN [SSH]	120	168,125	14.476
30 Jul 2021 - 30 Jul 2021	BAUTO	DATO' LEE KOK CHUAN [DIR/CEO]	120	168,125	14.476
30 Jul 2021 - 30 Jul 2021	BAUTO	DYNAMIC MILESTONE SDN BHD [SSH]	120	166,174	14.308
30 Jul 2021 - 30 Jul 2021 28 Jul 2021 - 28 Jul 2021	BAUTO	KUMPULAN WANG PERSARAAN (DIPERBADANKAN) [SSH] EMPLOYEES PROVIDENT FUND BOARD [SSH]	-269	58,366 237,767	5.026 20.472
03 Aug 2021 - 04 Aug 2021	BCMALL	CITA REALITI SDN. BHD. [SSH]	13,700	68,819	10.996
02 Aug 2021 - 02 Aug 2021	BCMALL	CITA REALITI SDN. BHD. [SSH]	9,900	55,119	8.807
30 Jul 2021 - 30 Jul 2021	BCMALL	CITA REALITI SDN. BHD. [SSH]	11,669	45,219	7.225
29 Jul 2021 - 29 Jul 2021	BCMALL	CITA REALITI SDN. BHD. [SSH]	4,500	33,550	5.36
05 Aug 2021 - 05 Aug 2021	BIOHLDG	MR HON TIAN (OK. @ WILLIAM (SCH.)	1,867	100,000	8.443
05 Aug 2021 - 05 Aug 2021 02 Aug 2021 - 03 Aug 2021	BIOHLDG BJCORP	HON TIAN KOK @ WILLIAM [SSH] TAN SRI DATO' SERI VINCENT TAN CHEE YIOUN [DIR/CEO]	1,867 29,084	100,000 2,547,419	8.443 49.546
02 Aug 2021 - 03 Aug 2021 02 Aug 2021 - 03 Aug 2021	BJCORP	TAN SRI DATO SERI VINCENT TAN CHEE YIOUN [DIR/CEO] TAN SRI DATO' SERI VINCENT TAN CHEE YIOUN [SSH]	29,084	2,547,419	49.546
02 Aug 2021 - 02 Aug 2021	BJCORP	DATO' SRI ROBIN TAN YEONG CHING [DIR/CEO]	28,084	619,942	12.057
02 Aug 2021 - 02 Aug 2021	BJCORP	DATO' SRI ROBIN TAN YEONG CHING [SSH]	28,084	619,937	12.057
02 Aug 2021 - 02 Aug 2021	BJCORP	HOTEL RESORT ENTERPRISE SDN BHD [SSH]	28,084	617,395	12.008
05 Aug 2021 - 05 Aug 2021	BJCORP-LD	TAN SRI DATO' SERI VINCENT TAN CHEE YIOUN [DIR/CEO]	-200	188,400	40.53
02 Aug 2021 - 02 Aug 2021 02 Aug 2021 - 02 Aug 2021	BJCORP-LD BJCORP-LD	TAN SRI DATO' SERI VINCENT TAN CHEE YIOUN [DIR/CEO] DATO' SRI ROBIN TAN YEONG CHING [DIR/CEO]	-28,286 -28,084	188,600 33,912	40.573 7.295
29 Jul 2021 - 30 Jul 2021	BJCORP-LD	TAN SRI DATO' SERI VINCENT TAN CHEE YIOUN [DIR/CEO]	-600	216,886	44
02 Aug 2021 - 02 Aug 2021	BJFOOD	MR SYDNEY LAWRANCE QUAYS [DIR/CEO]	230	557	0.156
30 Jul 2021 - 30 Jul 2021	BJFOOD	TAN SRI DATO' SERI VINCENT TAN CHEE YIOUN [SSH]		235,462	66.078
30 Jul 2021 - 30 Jul 2021	BJFOOD	BERJAYA CORPORATION BERHAD [SSH]		189,880	53.286
30 Jul 2021 - 30 Jul 2021	BJFOOD	BERJAYA GROUP BERHAD [SSH]		189,880	53.286
30 Jul 2021 - 30 Jul 2021	BJFOOD	JUARA SEJATI SDN BHD [SSH] MR SYDNEY LAWRANCE OLIAYS [DIR/CEO]	-58	42,630	11.963

28 Jul 2021 - 30 Jul 2021 BJFOOD MR SYDNEY LAWRANCE QUAYS [DIR/CEO]

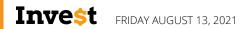
ffective Change Date	Stock Name	Buyer/ Seller Name [Classification]	Bought / (Sold) ['000]	No. of Sha Trade	
			Total	Total	% H
2 Aug 2021 - 04 Aug 2021	CARIMIN	MR WONG KONG FOO [SSH]	277	52,337	22.37
2 Aug 2021 - 04 Aug 2021	CARIMIN	CIPTA PANTAS SDN. BHD. [SSH]	277	41,287	17.65
9 Jul 2021 - 29 Jul 2021	CARIMIN	MR WONG KONG FOO [SSH]	100	52,060	22.26
9 Jul 2021 - 29 Jul 2021	CARIMIN	CIPTA PANTAS SDN. BHD. [SSH]	100	41,010	17.53
4 Aug 2021 - 04 Aug 2021	CHGP	DATUK SERI CHIAU BENG TEIK [DIR/CEO]	7,859	176,608	50.27
4 Aug 2021 - 04 Aug 2021	CHGP	CHIN HIN GROUP BERHAD [SSH]		176,608	50.2
4 Aug 2021 - 04 Aug 2021	CHGP	MR CHIAU HAW CHOON [SSH]	52,141	176,608	50.2
4 Aug 2021 - 04 Aug 2021	CHGP	DATUK SERI CHIAU BENG TEIK [SSH]	7,859	176,608	50.2
4 Aug 2021 - 04 Aug 2021	CHGP	PP CHIN HIN REALTY SDN BHD [SSH]	60,000	176,608	50.2
4 Aug 2021 - 04 Aug 2021	CHGP	MR CHIAU HAW CHOON [DIR/CEO]	52,141	176,608	50.2
4 Aug 2021 - 04 Aug 2021	CHGP	DATIN SERI WONG MEE LENG [SSH]	60,000	176,608	50.2
4 Aug 2021 - 04 Aug 2021	CHGP	DIVINE INVENTIONS SDN BHD [SSH]	60,000	176,608	50.2
5 Aug 2021 - 05 Aug 2021	СННВ	TAN SRI LEE KIM TIONG @ LEE KIM YEW [SSH]	16	179,288	65.5
5 Aug 2021 - 05 Aug 2021	СННВ	TAN SRI LEE KIM TIONG @ LEE KIM YEW [DIR/CEO]	16	179,288	65.5
	СННВ		19	179,272	65.5
3 Aug 2021 - 03 Aug 2021		TAN SRI LEE KIM TIONG @ LEE KIM YEW [DIR/CEO]		-	_
3 Aug 2021 - 03 Aug 2021	СННВ	TAN SRI LEE KIM TIONG @ LEE KIM YEW [SSH]	19	179,272	65.5
2 Aug 2021 - 02 Aug 2021	СННВ	TAN SRI LEE KIM TIONG @ LEE KIM YEW [DIR/CEO]	20	179,253	65.5
2 Aug 2021 - 02 Aug 2021	СННВ	TAN SRI LEE KIM TIONG @ LEE KIM YEW [SSH]	20	179,253	65.5
0 Jul 2021 - 30 Jul 2021	СННВ	TAN SRI LEE KIM TIONG @ LEE KIM YEW [DIR/CEO]	18	179,233	65.5
0 Jul 2021 - 30 Jul 2021	СННВ	TAN SRI LEE KIM TIONG @ LEE KIM YEW [SSH]	18	179,233	65.5
4 Aug 2021 - 04 Aug 2021	CIHLDG	DATO' SUKUMARAN S/O RAMASAMY [DIR/CEO]	13	3,244	2.00
4 Aug 2021 - 04 Aug 2021	CIMB	KUMPULAN WANG PERSARAAN (DIPERBADANKAN) [SSH]	411	678,161	6.77
3 Aug 2021 - 03 Aug 2021	CIMB	EMPLOYEES PROVIDENT FUND BOARD [SSH]	70	1,556,900	15.5
3 Aug 2021 - 03 Aug 2021	CIMB	KUMPULAN WANG PERSARAAN (DIPERBADANKAN) [SSH]	173	677,750	6.77
2 Aug 2021 - 03 Aug 2021	CIMB	EMPLOYEES PROVIDENT FUND BOARD [SSH]	879	1,556,830	15.5
					_
0 Aug 2021 - 30 Aug 2021	CIMB	EMPLOYEES PROVIDENT FUND BOARD [SSH]	5,000	1,555,951	15.5
2 Aug 2021 - 02 Aug 2021	CIMB	KUMPULAN WANG PERSARAAN (DIPERBADANKAN) [SSH]	1,904	677,577	6.76
9 Jul 2021 - 29 Jul 2021	CIMB	EMPLOYEES PROVIDENT FUND BOARD [SSH]	-269	1,550,951	15.4
0 Jul 2021 - 30 Jul 2021	CIMB	KUMPULAN WANG PERSARAAN (DIPERBADANKAN) [SSH]	2,000	675,672	6.74
8 Jul 2021 - 28 Jul 2021	CIMB	EMPLOYEES PROVIDENT FUND BOARD [SSH]	1,082	1,551,221	15.4
9 Jul 2021 - 29 Jul 2021	CMSB	LEMBAGA TABUNG HAJI [SSH]	-40	82,915	
3 Aug 2021 - 03 Aug 2021	CNASIA	DATUK SERI TAN CHOON HWA [DIR/CEO]	689	4,035	13.3
2 Aug 2021 - 02 Aug 2021	CNASIA	DATUK SERI TAN CHOON HWA [DIR/CEO]	421	3,346	11.0
9 Jun 2021 - 09 Aug 2021	COMFORT	DATO' LAU ENG GUANG [DIR/CEO]		34,191	19.6
9 Jul 2021 - 29 Jul 2021	COMFORT	DATO' LAU ENG GUANG [DIR/CEO]	100	162,707	27.9
9 Jul 2021 - 29 Jul 2021	COMFORT	DATO' LAU ENG GUANG [SSH]	100	162,707	27.9
				-	_
9 Jul 2021 - 29 Jul 2021	COMFORT	DATIN GOH KIM KOOI [SSH]	100	104,475	17.9
9 Jul 2021 - 29 Jul 2021	COMFORT	KEEN SETUP SDN BHD [SSH]	100	104,300	17.8
6 Aug 2021 - 06 Aug 2021	CRESBLD	MISS YONG TIOK KENG [SSH]	900	69,048	42.5
6 Aug 2021 - 06 Aug 2021	CRESBLD	MR YONG SHANG MING [DIR/CEO]	900	69,048	42.5
6 Aug 2021 - 06 Aug 2021	CRESBLD	MISS YONG TIOK CHIN [SSH]	900	69,048	42.5
6 Aug 2021 - 06 Aug 2021	CRESBLD	MADAM KOH HUA LAN [DIR/CEO]	900	69,048	42.5
6 Aug 2021 - 06 Aug 2021	CRESBLD	MISS YONG TIOK NEE [SSH]	900	69,048	42.5
6 Aug 2021 - 06 Aug 2021	CRESBLD	MR YONG SHANG MING [SSH]	900	69,048	42.5
6 Aug 2021 - 06 Aug 2021	CRESBLD	SC YONG HOLDINGS SDN BHD [SSH]	900	69,048	42.5
6 Aug 2021 - 06 Aug 2021	CRESBLD	MISS YONG TIOK KENG [DIR/CEO]	900	69,048	42.5
6 Aug 2021 - 06 Aug 2021	CRESBLD	MADAM KOH HUA LAN [SSH]	900	69,048	42.5
5 Aug 2021 - 05 Aug 2021	CRG	DATO' SRI CHIANG FONG YEE [SSH]	69	247,995	30.7
	CRG	DATO' SRI CHIANG FONG YEE [DIR/CEO]	69	247,995	30.7
5 Aug 2021 - 05 Aug 2021					_
2 Aug 2021 - 02 Aug 2021	CSCENIC	MR LIM CHEE BENG [DIR/CEO]	2,136	4,272	1.77
2 Aug 2021 - 02 Aug 2021	CSCENIC	MR AU THIN AN @ LOW TEEN ANN [DIR/CEO]	174	348	0.14
2 Aug 2021 - 02 Aug 2021	CSCENIC	MISS LIM KIM LEE [DIR/CEO]	2	5	0.00
2 Aug 2021 - 02 Aug 2021	CTOS	DATO' NOORAZMAN BIN ABD AZIZ [DIR/CEO]	-100	200	0.00
4 Aug 2021 - 04 Aug 2021	DANCO	MR AIK SWEE TONG [DIR/CEO]	8,100	156,732	48.1
4 Aug 2021 - 04 Aug 2021	DANCO	MR AIK CWO SHING [SSH]	8,100	156,732	48.1
4 Aug 2021 - 04 Aug 2021	DANCO	MR AIK CWO SHING [DIR/CEO]	8,100	156,732	48.1
4 Aug 2021 - 04 Aug 2021	DANCO	MR AIK SWEE TONG [SSH]	8,100	156,732	48.1
4 Aug 2021 - 04 Aug 2021	DANCO	ABC EQUITY SDN BHD [SSH]	6,000	134,864	41.4
4 Aug 2021 - 04 Aug 2021	DANCO-WA	MR AIK SWEE TONG [DIR/CEO]	8,100	52,166	42.8
4 Aug 2021 - 04 Aug 2021	DANCO-WA	MR AIK CWO SHING [DIR/CEO]	8,100	52,166	42.8
0 Jul 2021 - 30 Jul 2021	DAYANG	URUSHARTA JAMAAH SDN BHD [SSH]	295	93,255	8.05
					_
3 Aug 2021 - 03 Aug 2021	DIALOG	EMPLOYEES PROVIDENT FUND BOARD [SSH]	39	668,019	11.8
2 Aug 2021 - 02 Aug 2021	DIALOG	EMPLOYEES PROVIDENT FUND BOARD [SSH]	1,441	667,980	11.8
0 Jul 2021 - 30 Jul 2021	DIALOG	EMPLOYEES PROVIDENT FUND BOARD [SSH]	2,000	666,540	11.8
2 Aug 2021 - 02 Aug 2021	DIALOG	KUMPULAN WANG PERSARAAN (DIPERBADANKAN) [SSH]	1,906	526,977	9.34
9 Jul 2021 - 29 Jul 2021	DIALOG	EMPLOYEES PROVIDENT FUND BOARD [SSH]	-735	664,540	11.7
3 Jul 2021 - 23 Jul 2021	DIGI	EMPLOYEES PROVIDENT FUND BOARD [SSH]	500	1,172,107	15.0
	DIGI	EMPLOYEES PROVIDENT FUND BOARD [SSH]	500	1,171,607	15.0
2 Aug 2021 - 02 Aug 2021		EMPLOYEES PROVIDENT FUND BOARD [SSH]	699	1,171,107	15.0
2 Aug 2021 - 02 Aug 2021 0 Jul 2021 - 30 Jul 2021	DIGI			1,170,408	15.0
2 Aug 2021 - 02 Aug 2021 0 Jul 2021 - 30 Jul 2021 9 Jul 2021 - 29 Jul 2021		EMPLOYEES PROVIDENT FUND BOARD (SSH)		.,,,,,,,	_
2 Aug 2021 - 02 Aug 2021 0 Jul 2021 - 30 Jul 2021 9 Jul 2021 - 29 Jul 2021 8 Jul 2021 - 28 Jul 2021	DIGI	EMPLOYEES PROVIDENT FUND BOARD [SSH]	175	227.600	
2 Aug 2021 - 02 Aug 2021 0 Jul 2021 - 30 Jul 2021 9 Jul 2021 - 29 Jul 2021 8 Jul 2021 - 28 Jul 2021 4 Aug 2021 - 04 Aug 2021	DIGI DPHARMA	PERMODALAN NASIONAL BERHAD [SSH]	-744	337,680	_
2 Aug 2021 - 02 Aug 2021 0 Jul 2021 - 30 Jul 2021 9 Jul 2021 - 29 Jul 2021 8 Jul 2021 - 28 Jul 2021 4 Aug 2021 - 04 Aug 2021 4 Aug 2021 - 04 Aug 2021	DIGI DPHARMA DPHARMA	PERMODALAN NASIONAL BERHAD [SSH] YAYASAN PELABURAN BUMIPUTRA [SSH]	-744 -744	337,680	47.8
2 Aug 2021 - 02 Aug 2021 0 Jul 2021 - 30 Jul 2021 9 Jul 2021 - 29 Jul 2021 8 Jul 2021 - 28 Jul 2021 4 Aug 2021 - 04 Aug 2021 4 Aug 2021 - 04 Aug 2021 3 Aug 2021 - 03 Aug 2021	DIGI DPHARMA DPHARMA DPHARMA	PERMODALAN NASIONAL BERHAD [SSH] YAYASAN PELABURAN BUMIPUTRA [SSH] EMPLOYEES PROVIDENT FUND BOARD [SSH]	-744 -744 104	337,680 61,190	47.8 8.66
2 Aug 2021 - 02 Aug 2021 0 Jul 2021 - 30 Jul 2021 9 Jul 2021 - 29 Jul 2021 8 Jul 2021 - 28 Jul 2021 4 Aug 2021 - 04 Aug 2021 4 Aug 2021 - 04 Aug 2021	DIGI DPHARMA DPHARMA	PERMODALAN NASIONAL BERHAD [SSH] YAYASAN PELABURAN BUMIPUTRA [SSH]	-744 -744	337,680	47.8
2 Aug 2021 - 02 Aug 2021 D Jul 2021 - 30 Jul 2021 B Jul 2021 - 29 Jul 2021 B Jul 2021 - 28 Jul 2021 4 Aug 2021 - 04 Aug 2021 4 Aug 2021 - 04 Aug 2021 3 Aug 2021 - 03 Aug 2021	DIGI DPHARMA DPHARMA DPHARMA	PERMODALAN NASIONAL BERHAD [SSH] YAYASAN PELABURAN BUMIPUTRA [SSH] EMPLOYEES PROVIDENT FUND BOARD [SSH]	-744 -744 104	337,680 61,190	47.8 8.66

Disclaimer: The Information in Insider Activity is extracted from www.shareinvestor.com/fundamental/insider trades. The information on this page is provided as a service to readers. It does not constitute financial advice and/or any investment recommendations. We assume no liability for damages resulting or arising out of the use of such information. Whilst every effort is made to ensure accuracy, the information presented is not the official record of shareholder filings. Readers are advised to read the original filings on the Bursa Malaysia we have been accurated to the original filings on the Bursa Malaysia with the original fil

0.092

327

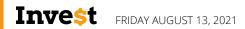




Effective Change Date	Stock Name	07 August 2021) Buyer/ Seller Name [Classification]	Bought / (Sold) ['000]	No. of Sha Trade	
02 Aug 2021 - 02 Aug 2021	DRBHCOM	EMPLOYEES PROVIDENT FUND BOARD [SSH]	104	188,406	9.746
29 Jul 2021 - 29 Jul 2021 29 Jul 2021 - 02 Aug 2021	DSONIC	URUSHARTA JAMAAH SDN. BHD. [SSH] DATO' HAJI RAZALI BIN MOHD YUSOF [SSH]	1,690	240,786 439,763	8.358 15.259
29 Jul 2021 - 29 Jul 2021 02 Aug 2021 - 02 Aug 2021	EATECH ECOWLD	DATUK DATO' ABDUL HAK BIN MD. AMIN [SSH] DATO' LEONG KOK WAH [DIR/CEO]	-1,000 -100	1,205,844	40.954
02 Aug 2021 - 02 Aug 2021 02 Aug 2021 - 02 Aug 2021	ECOWLD	DATO LEONG KOK WAH [DIRCEO]	-100	1,205,844	40.954
02 Aug 2021 - 02 Aug 2021 02 Aug 2021 - 02 Aug 2021	ECOWLD ECOWLD	TAN SRI ABDUL RASHID BIN ABDUL MANAF [SSH] ECO WORLD DEVELOPMENT HOLDINGS SDN. BHD. [SSH]	-100 -100	235,925 235,925	8.013 8.013
02 Aug 2021 - 02 Aug 2021 02 Aug 2021 - 02 Aug 2021	ECOWLD	TAN SRI ABDUL RASHID BIN ABDUL MANAF [DIR/CEO]	-100	235,925	8.013
29 Jul 2021 - 29 Jul 2021	ECOWLD .	DATO' LEONG KOK WAH [IND/CEO]	-600	1,205,944	40.958
29 Jul 2021 - 29 Jul 2021 29 Jul 2021 - 29 Jul 2021	ECOWLD ECOWLD	DATO' LEONG KOK WAH [DIR/CEO] ECO WORLD DEVELOPMENT HOLDINGS SDN. BHD. [SSH]	-600 -600	1,205,944 236,025	40.958 8.016
29 Jul 2021 - 29 Jul 2021	ECOWLD ECOWLD	TAN SRI ABDUL RASHID BIN ABDUL MANAF [DIR/CEO]	-600 -600	236,025	8.016 8.016
29 Jul 2021 - 29 Jul 2021 02 Aug 2021 - 04 Aug 2021	ECOWLD-WA	TAN SRI ABDUL RASHID BIN ABDUL MANAF [SSH] LIEW TIAN XIONG [DIR/CEO]	-2,844	236,025 56,024	10.663
30 Jul 2021 - 30 Jul 2021	ECOWLD-WA	DATO' LEONG KOK WAH [DIR/CEO]	-20	356,594	67.872
30 Jul 2021 - 30 Jul 2021 29 Jul 2021 - 30 Jul 2021	ECOWLD-WA	TAN SRI ABDUL RASHID BIN ABDUL MANAF [DIR/CEO] LIEW TIAN XIONG [DIR/CEO]	-20 -4,620	195,225 58,869	37.158 11.205
03 Aug 2021 - 03 Aug 2021	EFORCE	MR WONG THEAN SOON [DIR/CEO]		184,377	32.961
03 Aug 2021 - 03 Aug 2021 03 Aug 2021 - 03 Aug 2021	EFORCE EFORCE	MR WONG THEAN SOON [SSH] ASIA INTERNET HOLDINGS SDN. BHD. [SSH]	-5,000	184,377 98,399	32.961 17.591
05 Aug 2021 - 05 Aug 2021	EMETALL	DATIN TAN PAK SAY [SSH]	730	111,237	54.606
05 Aug 2021 - 05 Aug 2021 05 Aug 2021 - 05 Aug 2021	EMETALL EMETALL	DATO' GOH CHENG HUAT [DIR/CEO] DATO' GOH CHENG HUAT [SSH]	730 730	111,237	54.606 54.606
04 Aug 2021 - 04 Aug 2021	EMETALL	DATO' GOH CHENG HUAT [SSH]	830	110,507	54.247
04 Aug 2021 - 04 Aug 2021	EMETALL	DATO' GOH CHENG HUAT [DIR/CEO]	830	110,507	54.247
28 Jul 2021 - 28 Jul 2021	EMETALL ESCERAM	DATIN TAN PAK SAY [SSH] MR WONG FOOK LIN [SSH]	-5,675	110,507 64,585	54.247 12.801
28 Jul 2021 - 28 Jul 2021	ESCERAM	MR WONG FOOK LIN [DIR/CEO]	-5,675	64,585	12.801
28 Jul 2021 - 28 Jul 2021 03 Aug 2021 - 03 Aug 2021	ESCERAM F&N	DATO' KAMAL YP TAN [DIR/CEO] EMPLOYEES PROVIDENT FUND BOARD [SSH]	5,600 -441	43,500 46,335	8.623 12.633
12 Aug 2021 - 03 Aug 2021 12 Aug 2021 - 02 Aug 2021	F&N	EMPLOYEES PROVIDENT FUND BOARD [SSH] EMPLOYEES PROVIDENT FUND BOARD [SSH]	1	46,777	12.753
80 Jul 2021 - 30 Jul 2021	F&N	EMPLOYEES PROVIDENT FUND BOARD (SSH)	6	46,776	40-
29 Jul 2021 - 29 Jul 2021 28 Jul 2021 - 28 Jul 2021	F&N F&N	EMPLOYEES PROVIDENT FUND BOARD [SSH] EMPLOYEES PROVIDENT FUND BOARD [SSH]	4	46,770 46,652	12.751
0 Jul 2021 - 30 Jul 2021	FARLIM	FARLIM HOLDING SDN. BHD. [SSH]	-223	69,358	45.325
30 Jul 2021 - 30 Jul 2021	FIBON	EXPEDIENT EQUITY VENTURES SDN. BHD. [SSH]	-749 1 959	0.742	7.000
3 Aug 2021 - 04 Aug 2021 3 Aug 2021 - 03 Aug 2021	FIHB	MR VOON SZE LIN [SSH] GV ASIA FUND LIMITED [SSH]	1,959	9,742 7,698	7.963 6.293
2 Aug 2021 - 02 Aug 2021	GENP	EMPLOYEES PROVIDENT FUND BOARD [SSH]	0.8	124,996	13.932
28 Jul 2021 - 28 Jul 2021 02 Aug 2021 - 02 Aug 2021	GENP	EMPLOYEES PROVIDENT FUND BOARD [SSH] URUSHARTA JAMAAH SDN BHD [SSH]	83	124,996 58,429	13.932 5.119
29 Jul 2021 - 29 Jul 2021	GHLSYS	URUSHARTA JAMAAH SDN BHD [SSH]	112	58,347	5.111
04 Aug 2021 - 04 Aug 2021	GIIB	MR YEE WEI MENG [SSH]	-2,536	55,169	15.201
3 Aug 2021 - 03 Aug 2021 5 Aug 2021 - 06 Aug 2021	GTRONIC	MR YEE WEI MENG [SSH] GENERAL PRODUCE AGENCY SDN. BERHAD [SSH]	-4,738 8	57,705 52,999	15.9
5 Aug 2021 - 06 Aug 2021	GTRONIC	MR NG KWENG CHONG [DIR/CEO]	8	38,774	5.79
25 Aug 2021 - 06 Aug 2021 22 Aug 2021 - 04 Aug 2021	GTRONIC GTRONIC	MR NG KWENG CHONG [SSH] GENERAL PRODUCE AGENCY SDN. BERHAD [SSH]	12	35,879 52,991	
2 Aug 2021 - 04 Aug 2021	GTRONIC	MR NG KWENG CHONG [DIR/CEO]	12	38,766	5.79
2 Aug 2021 - 04 Aug 2021	GTRONIC	MR NG KWENG CHONG [SSH]	12	35,871	
29 Jul 2021 - 29 Jul 2021 28 Jul 2021 - 28 Jul 2021	GTRONIC GTRONIC	EMPLOYEES PROVIDENT FUND BOARD ("EPF BOARD") [SSH] EMPLOYEES PROVIDENT FUND BOARD ("EPF BOARD") [SSH]	-629 -571	123,921 124,550	
02 Aug 2021 - 02 Aug 2021	HARNLEN-WB	MR LOW KOK YONG [DIR/CEO]	3,150	19,710	37.93
02 Aug 2021 - 02 Aug 2021	HARNLEN-WB	PUAN SRI DATIN CHAN PUI LEORN [DIR/CEO]	3,150	19,659	37.83
02 Aug 2021 - 02 Aug 2021 02 Aug 2021 - 02 Aug 2021	HARNLEN-WB	MR LOW QUEK KIONG [DIR/CEO] MR LOW KOK YAOW [DIR/CEO]	3,150 3,150	19,506 19,494	37.54 37.51
02 Aug 2021 - 02 Aug 2021	HARNLEN-WB	MR LOW KUECK SHIN [DIR/CEO]	3,150	17,983	34.61
02 Aug 2021 - 02 Aug 2021 02 Aug 2021 - 02 Aug 2021	HARNLEN-WB	MR LOW KWEK LEE [DIR/CEO] MR LOW KUEK KONG [DIR/CEO]	3,150 3,150	17,983 17,983	34.61 34.61
03 Aug 2021 - 03 Aug 2021	HARTA	EMPLOYEES PROVIDENT FUND BOARD [SSH]	133	279,570	8.156
29 Jul 2021 - 29 Jul 2021	HARTA	EMPLOYEES PROVIDENT FUND BOARD [SSH]	6,814	279,437	8.153
22 Aug 2021 - 02 Aug 2021 28 Jul 2021 - 28 Jul 2021	HARTA	MR KUAN KAM PENG [SSH] EMPLOYEES PROVIDENT FUND BOARD [SSH]	39 5,410	1,268,510 272,623	37.008 7.954
2 Aug 2021 - 02 Aug 2021	нск	TAN SRI HII CHII KOK [SSH]	10,000	235,175	52.204
12 Aug 2021 - 02 Aug 2021 12 Aug 2021 - 02 Aug 2021	НСК	HIICHIIKOK EQUITIES SDN BHD [SSH] TAN SRI HII CHII KOK [DIR/CEO]	10,000	235,175 235,175	52.204
12 Aug 2021 - 02 Aug 2021	HCK-WA	TAN SRI HII CHII KOK [DIR/CEO]	-10,000	118,738	65.222
3 Aug 2021 - 03 Aug 2021	HEVEA	MR SUNDRA MOORTHI A/L V.M. KRISHNASAMY [DIR/CEO]	500	6,000	1.06
3 Aug 2021 - 03 Aug 2021 2 Aug 2021 - 02 Aug 2021	HLBANK HLBANK	EMPLOYEES PROVIDENT FUND BOARD [SSH] EMPLOYEES PROVIDENT FUND BOARD [SSH]	-107 -257	213,723 213,831	10.248
0 Jul 2021 - 30 Jul 2021	HLBANK	EMPLOYEES PROVIDENT FUND BOARD [SSH]	844	214,088	10.26
9 Jul 2021 - 29 Jul 2021 8 Jul 2021 - 28 Jul 2021	HLBANK HLBANK	EMPLOYEES PROVIDENT FUND BOARD [SSH] EMPLOYEES PROVIDENT FUND BOARD [SSH]	30 129	213,244 213,214	10.22
9 Jul 2021 - 28 Jul 2021 9 Jul 2021 - 29 Jul 2021	HWATAI	DATUK SOO CHUNG YEE [DIR/CEO]	-349	900	1.2
04 Aug 2021 - 05 Aug 2021	IBHD	TAN SRI LIM KIM HONG [DIR/CEO]	582	770,610	67.814
4 Aug 2021 - 05 Aug 2021 4 Aug 2021 - 05 Aug 2021	IBHD	TAN SRI LIM KIM HONG [SSH] SUMUR VENTURES SDN BHD [SSH]	582 582	770,610 737,036	67.814
4 Aug 2021 - 05 Aug 2021	IBHD	SUMURWANG SDN BHD [SSH]	582	651,446	57.328
9 Jul 2021 - 30 Jul 2021 9 Jul 2021 - 30 Jul 2021	IBHD IBHD	TAN SRI LIM KIM HONG [SSH] TAN SRI LIM KIM HONG [DIR/CEO]	134	770,027 770,027	67.763
9 Jul 2021 - 30 Jul 2021 9 Jul 2021 - 30 Jul 2021	IBHD	SUMUR VENTURES SDN BHD [SSH]	134	770,027	64.809
9 Jul 2021 - 30 Jul 2021	IBHD	SUMURWANG SDN BHD [SSH]	134	650,864	57.277
3 Aug 2021 - 04 Aug 2021 2 Aug 2021 - 02 Aug 2021	IGBB IGBB	MR TAN BOON SENG [SSH] MR TAN BOON SENG [SSH]	8	58,049 58,041	6.465
0 Jul 2021 - 30 Jul 2021	IGBB	MR TAN BOON SENG [SSH]	41	58,033	6.463
3 Aug 2021 - 03 Aug 2021 2 Aug 2021 - 02 Aug 2021	IGBREIT IGBREIT	EMPLOYEES PROVIDENT FUND BOARD ("EPF BOARD") [SSH] EMPLOYEES PROVIDENT FUND BOARD ("EPF BOARD") [SSH]	113	375,206 375,093	10.512
0 Jul 2021 - 30 Jul 2021	IGBREIT	EMPLOYEES PROVIDENT FUND BOARD ("EPF BOARD") [SSH]	226	374,993	10.506
9 Jul 2021 - 29 Jul 2021	IGBREIT	EMPLOYEES PROVIDENT FUND BOARD ("EPF BOARD") [SSH]	258	374,767	10.5
0 Jul 2021 - 30 Jul 2021 8 Jul 2021 - 28 Jul 2021	IGBREIT IGBREIT	KUMPULAN WANG PERSARAAN (DIPERBADANKAN) [SSH] EMPLOYEES PROVIDENT FUND BOARD ("EPF BOARD") [SSH]	-7 13	267,807 374,509	7.503
3 Aug 2021 - 03 Aug 2021	IHH	EMPLOYEES PROVIDENT FUND BOARD [SSH]	-762	815,223	9.286
2 Aug 2021 - 02 Aug 2021 9 Jul 2021 - 29 Jul 2021	IHH	EMPLOYEES PROVIDENT FUND BOARD [SSH] EMPLOYEES PROVIDENT FUND BOARD [SSH]	-850 -895	815,985 816,835	9.295 9.304
8 Jul 2021 - 28 Jul 2021	IHH	EMPLOYEES PROVIDENT FUND BOARD [531]	-832	817,730	9.315
15 Aug 2021 - 05 Aug 2021	IJM	KUMPULAN WANG PERSARAAN (DIPERBADANKAN) [SSH]	-87	327,894	9.123
3 Aug 2021 - 03 Aug 2021 5 Aug 2021 - 05 Aug 2021	IJM IJM	URUSHARTA JAMAAH SDN BHD [SSH] TAN SRI DATO' TAN BOON SENG @ KRISHNAN [DIR/CEO]	-273 200	218,694 8,615	6.085 0.24
4 Aug 2021 - 04 Aug 2021	IJM	KUMPULAN WANG PERSARAAN (DIPERBADANKAN) [SSH]	-650	327,981	9.123
2 Aug 2021 - 02 Aug 2021	IJM	KUMPULAN WANG PERSARAAN (DIPERBADANKAN) [SSH]	-150	328,631	9.137
0 Jul 2021 - 30 Jul 2021 0 Jul 2021 - 30 Jul 2021	IJM	AMANAHRAYA TRUSTEES BERHAD - AMANAH SAHAM BUMIPUTERA [SSH] KUMPULAN WANG PERSARAAN (DIPERBADANKAN) [SSH]	-10,000 -2,000	233,291 328,781	9.141
5 Aug 2021 - 05 Aug 2021	INARI	KUMPULAN WANG PERSARAAN (DIPERBADANKAN) [SSH]	-50	345,501	9.388
3 Aug 2021 - 03 Aug 2021 4 Aug 2021 - 04 Aug 2021	INARI	EMPLOYEES PROVIDENT FUND BOARD [SSH] KUMPULAN WANG PERSARAAN (DIPERBADANKAN) [SSH]	-3,192 1,690	284,603 345,551	7.734 9.39
4 Aug 2021 - 04 Aug 2021 2 Aug 2021 - 02 Aug 2021	INARI	EMPLOYEES PROVIDENT FUND BOARD [SSH]	-3,533	287,796	7.821
3 Aug 2021 - 03 Aug 2021	INARI	KUMPULAN WANG PERSARAAN (DIPERBADANKAN) [SSH]	1,545	343,861	9.344
0 Jul 2021 - 30 Jul 2021	INARI	EMPLOYEES PROVIDENT FUND BOARD [SSH]	-3,540	291,329	7.917

Effective Change Date	Stock Name	Buyer/ Seller Name [Classification]	Bought / (Sold)	No. of Sha Trade	
thective change bate	Stock Name	bayer/ seller Name (classification)	['000] Total	Total	% Held
29 Jul 2021 - 29 Jul 2021 30 Jul 2021 - 30 Jul 2021	INARI	EMPLOYEES PROVIDENT FUND BOARD [SSH] KUMPULAN WANG PERSARAAN (DIPERBADANKAN) [SSH]	38,405 272	294,869 341,790	8.013 9.288
28 Jul 2021 - 28 Jul 2021	INARI	EMPLOYEES PROVIDENT FUND BOARD [SSH]	-1,733	256,464	6.969
04 Aug 2021 - 04 Aug 2021 04 Aug 2021 - 04 Aug 2021	IPMUDA IPMUDA	EVEREST CHAMPION SDN BHD [SSH] CIK SYAHRUBAN BINTI MOHAMMAD [SSH]			
03 Aug 2021 - 03 Aug 2021	IPMUDA	CIK SYAHRUBAN BINTI MOHAMMAD [SSH]	-292	5,083	5.01
33 Aug 2021 - 03 Aug 2021	IPMUDA IPMUDA	EVEREST CHAMPION SDN BHD [SSH] EVEREST CHAMPION SDN BHD [SSH]	-292 -79	5,083 5,374	5.01
30 Jul 2021 - 02 Aug 2021 30 Jul 2021 - 02 Aug 2021	IPMUDA	CIK SYAHRUBAN BINTI MOHAMMAD [SSH]	-79	5,374	5.297
9 Jul 2021 - 30 Jul 2021	IPMUDA	ENCIK JEEFRI BIN MUHAMAD YUSUP [DIR/CEO]	604	4,004	3.946
29 Jul 2021 - 29 Jul 2021 29 Jul 2021 - 29 Jul 2021	IREKA IREKA	DATUK LAI VOON HON [SSH] DATUK LAI VOON HON [DIR/CEO]	-40,000 -40,000	11,850 11,850	6.35
9 Jul 2021 - 29 Jul 2021	IREKA	LIW YOKE YIN [SSH]	-40,000	11,850	6.35
29 Jul 2021 - 29 Jul 2021 29 Jul 2021 - 29 Jul 2021	IREKA	LAI VOON HUEY [DIR/CEO] IDEAL LAND HOLDINGS SDN BHD [SSH]	-40,000 -40,000	11,841	6.34
9 Jul 2021 - 29 Jul 2021	IREKA	LAI VOON WAI [SSH]	-40,000	11,832	6.34
29 Jul 2021 - 29 Jul 2021 29 Jul 2021 - 29 Jul 2021	IREKA	LAI VOON KEAT [SSH] DATUK LAI SIEW WAH [SSH]	-40,000 -40,000	11,832 11,832	6.34
29 Jul 2021 - 29 Jul 2021	IREKA	MOHD HASNUL ISMAR BIN MOHD ISMAIL [DIR/CEO]	-3,122	2,452	1.31
0 Jul 2021 - 30 Jul 2021 3 Aug 2021 - 03 Aug 2021	KARYON	KINGTON TONG KUM LOONG [SSH] MR YEOH ENG HOW [DIR/CEO]	2,060 500	86,450 40,446	5.11 8.5
3 Aug 2021 - 03 Aug 2021	KARYON	MR YEOH ENG HOW [SSH]	500	40,446	8.5
3 Aug 2021 - 03 Aug 2021 3 Aug 2021 - 03 Aug 2021	KARYON	CENTRAL EQUITY SDN. BHD. [SSH] MR YEOH CHIN KIANG [DIR/CEO]	500	24,625	5.18
3 Aug 2021 - 03 Aug 2021	KARYON	MR YEOH CHIN KIANG [SSH]	500	24,625	5.18
0 Jul 2021 - 30 Jul 2021 0 Jul 2021 - 30 Jul 2021	KESM	ABRDN PLC (FORMERLY KNOWN AS STANDARD LIFE ABERDEEN PLC) [SSH] ABERDEEN ASSET MANAGEMENT PLC [SSH]	5	2,491	5.792
0 Jul 2021 - 30 Jul 2021	KESM	ABERDEEN STANDARD INVESTMENTS (MALAYSIA) SDN. BHD. [SSH]	5	2,367	5.503
9 Jul 2021 - 29 Jul 2021 9 Jul 2021 - 29 Jul 2021	KESM	ABRDN PLC (FORMERLY KNOWN AS STANDARD LIFE ABERDEEN PLC) [SSH] ABERDEEN ASSET MANAGEMENT PLC [SSH]	14	2,486 2,486	5.78 5.78
9 Jul 2021 - 29 Jul 2021 9 Jul 2021 - 29 Jul 2021	KESM	ABERDEEN STANDARD INVESTMENTS (MALAYSIA) SDN. BHD. [SSH]	14	2,362	5.491
5 Aug 2021 - 05 Aug 2021	KGB	VICE ADMIRAL (RETIRED) DATUK HAJI JAMIL BIN HAJI OSMAN [DIR/CEO]	-27 46 701	46.704	24.700
2 Aug 2021 - 02 Aug 2021 2 Aug 2021 - 02 Aug 2021	KGB KGB	MR GAN HUNG KENG [DIR/CEO] MR ONG WENG LEONG [DIR/CEO]	46,701 46,600	46,701 46,600	21.789
2 Aug 2021 - 02 Aug 2021	KGB	MR SOH TONG HWA [DIR/CEO]	46,451	46,451	21.672
2 Aug 2021 - 02 Aug 2021 2 Aug 2021 - 02 Aug 2021	KGB	MR HU KEQIN [DIR/CEO] MR CHAM TECK KUANG [DIR/CEO]	45,136 45,136	45,136 45,136	21.059
2 Aug 2021 - 02 Aug 2021	KGB	MR SOO YUIT WENG [DIR/CEO]	428	428	0.2
2 Aug 2021 - 02 Aug 2021 2 Aug 2021 - 02 Aug 2021	KGB KGB	MR TAN CHUAN YONG [DIR/CEO] MR CHAN THIAN KIAT [DIR/CEO]	154 72	154 72	0.072
2 Aug 2021 - 02 Aug 2021	KGB	VICE ADMIRAL (RETIRED) DATUK HAJI JAMIL BIN HAJI OSMAN [DIR/CEO]	27	27	0.012
2 Jul 2021 - 02 Jul 2021	KGB	MR SOH TONG HWA [DIR/CEO]	139,353	139,353	21.672
2 Jul 2021 - 02 Jul 2021 8 Mar 2021 - 09 Mar 2021	KGB KGB	MR SOH TONG HWA [SSH] MR SOH TONG HWA [SSH]	139,353	139,353 69,677	21.672
8 Mar 2021 - 09 Mar 2021	KGB	MR SOH TONG HWA [DIR/CEO]	30	69,677	21.672
3 Aug 2021 - 03 Aug 2021	KLCC	EMPLOYEES PROVIDENT FUND BOARD (SSH)	25	177,299	9.821
3 Aug 2021 - 03 Aug 2021 2 Aug 2021 - 02 Aug 2021	KLCC	EMPLOYEES PROVIDENT FUND BOARD [SSH] EMPLOYEES PROVIDENT FUND BOARD [SSH]	-71	177,299 177,274	9.821
2 Aug 2021 - 02 Aug 2021	KLCC	EMPLOYEES PROVIDENT FUND BOARD [SSH]	-71	177,274	9.819
0 Jul 2021 - 30 Jul 2021 0 Jul 2021 - 30 Jul 2021	KMLOONG	MR GOOI SEONG LIM [DIR/CEO] MR GOOI SEONG LIM [SSH]	20,067	628,839 628,839	65.921 65.921
0 Jul 2021 - 30 Jul 2021	KMLOONG	MR GOOI SEONG HEEN [DIR/CEO]	20,000	623,815	65.394
0 Jul 2021 - 30 Jul 2021	KMLOONG	MR GOOL STONG CHAPT (FSL)	20,000	623,815	65.394
0 Jul 2021 - 30 Jul 2021 0 Jul 2021 - 30 Jul 2021	KMLOONG	MR GOOI SEONG CHNEH [SSH] MR GOOI SEONG CHNEH [DIR/CEO]	20,000	623,395 623,395	65.35 65.35
0 Jul 2021 - 30 Jul 2021	KMLOONG	MR GOOI SEONG GUM [DIR/CEO]	20,000	619,077	64.898
0 Jul 2021 - 30 Jul 2021 0 Jul 2021 - 30 Jul 2021	KMLOONG	MR GOOI SEONG GUM [SSH] SHARIKAT KIM LOONG SENDIRIAN BERHAD [SSH]	20,000	619,077 614,916	64.898 64.461
0 Jul 2021 - 30 Jul 2021	KMLOONG-WB	MR GOOI SEONG HEEN [DIR/CEO]	-20,000	9,981	37.871
0 Jul 2021 - 30 Jul 2021 0 Jul 2021 - 30 Jul 2021	KMLOONG-WB	MR GOOI SEONG CHNEH [DIR/CEO] MR GOOI SEONG GUM [DIR/CEO]	-20,000 -20,000	9,960 9,744	37.792 36.972
0 Jul 2021 - 30 Jul 2021	KMLOONG-WB	MR GOOI SEONG LIM [DIR/CEO]	-20,067	9,699	36.801
4 Aug 2021 - 04 Aug 2021	KOMARK	MR ROY HO YEW KEE [DIR/CEO]	150	750	0.13
2 Jun 2021 - 22 Jun 2021 2 Jun 2021 - 22 Jun 2021	KOMARK	ASIABIO CAPITAL SDN BHD [SSH] FINTEC GLOBAL BERHAD [SSH]			
1 Jun 2021 - 21 Jun 2021	KOMARK	ASIABIO CAPITAL SDN BHD [SSH]	-37,314	36,270	6.282
1 Jun 2021 - 21 Jun 2021	KOMARK	FINTEC GLOBAL BERHAD [SSH]	-37,314	36,270	6.282 8.772
7 Jul 2021 - 30 Jul 2021 2 Aug 2021 - 02 Aug 2021	KPJ	EMPLOYEES PROVIDENT FUND BOARD [SSH] EMPLOYEES PROVIDENT FUND BOARD [SSH]	3,905 -1,088	223,839 585,340	0.772
0 Jul 2021 - 30 Jul 2021	KPJ	EMPLOYEES PROVIDENT FUND BOARD (SSH)	-2,223	586,428	
9 Jul 2021 - 29 Jul 2021 8 Jul 2021 - 28 Jul 2021	KPJ KPJ	EMPLOYEES PROVIDENT FUND BOARD [SSH] EMPLOYEES PROVIDENT FUND BOARD [SSH]	-2,490 -358	588,651 591,140	
5 Aug 2021 - 05 Aug 2021	LATITUD	SAMARANG UCITS - SAMARANG ASIAN PROSPERITY [SSH]	-3	14,005	7.207
2 Aug 2021 - 02 Aug 2021 0 Jul 2021 - 30 Jul 2021	LATITUD	SAMARANG UCITS - SAMARANG ASIAN PROSPERITY [SSH] SAMARANG UCITS - SAMARANG ASIAN PROSPERITY [SSH]	-5 -1	14,008 14,013	7.209 7.212
2 Aug 2021 - 30 Jul 2021	M3TECH	MR VOON SZE LIN [SSH]	-19,960	1-1,013	7.212
5 Aug 2021 - 05 Aug 2021	MAG	MR NG MIN LIN [SSH]		334,325	23.995
5 Aug 2021 - 05 Aug 2021 4 Aug 2021 - 04 Aug 2021	MAG	MR NG MIN LIN [DIR/CEO] MR MELVIN LIM CHUN WOEI [DIR/CEO]	500	334,325 47,251	23.995 3.391
0 Jul 2021 - 30 Jul 2021	MALAKOF	URUSHARTA JAMAAH SDN. BHD. [SSH]	163	499,108	10.213
2 Aug 2021 - 04 Aug 2021 2 Aug 2021 - 04 Aug 2021	MALTON MALTON	TAN SRI LIM SIEW CHOON [SSH] TAN SRI LIM SIEW CHOON [DIR/CEO]	451 451	221,621 221,621	41.963 41.963
9 Jul 2021 - 30 Jul 2021	MALTON	TAN SRI LIM SIEW CHOON [DIR/CEO] TAN SRI LIM SIEW CHOON [DIR/CEO]	209	221,621	41.877
9 Jul 2021 - 30 Jul 2021	MALTON	TAN SRI LIM SIEW CHOON [SSH]	209	221,170	41.877
3 Aug 2021 - 03 Aug 2021 2 Aug 2021 - 02 Aug 2021	MATRIX MATRIX	EMPLOYEES PROVIDENT FUND BOARD [SSH] EMPLOYEES PROVIDENT FUND BOARD [SSH]	16 286	83,791 83,775	10.044
3 Aug 2021 - 03 Aug 2021	MAYBANK	EMPLOYEES PROVIDENT FUND BOARD [SSH]	-2,002	1,669,641	14.279
2 Aug 2021 - 02 Aug 2021 0 Jul 2021 - 30 Jul 2021	MAYBANK MAYBANK	EMPLOYEES PROVIDENT FUND BOARD [SSH] EMPLOYEES PROVIDENT FUND BOARD [SSH]	-1,149 2,780	1,671,644 1,672,792	14.296
9 Jul 2021 - 29 Jul 2021	MAYBANK	EMPLOYEES PROVIDENT FUND BOARD [SSH]	1,334	1,670,012	14.282
8 Jul 2021 - 28 Jul 2021 3 Aug 2021 - 03 Aug 2021	MAYBANK MBMR	EMPLOYEES PROVIDENT FUND BOARD (SSH) EMPLOYEES PROVIDENT FUND BOARD (SSH)	-1,000 2	1,668,678 34,198	14.27 8.749
2 Aug 2021 - 03 Aug 2021 2 Aug 2021 - 02 Aug 2021	MBMR	EMPLOYEES PROVIDENT FUND BOARD [SSH] EMPLOYEES PROVIDENT FUND BOARD [SSH]	55	34,198	8.749
0 Jul 2021 - 30 Jul 2021	MBMR	EMPLOYEES PROVIDENT FUND BOARD [SSH]	291	34,141	8.734
2 Aug 2021 - 02 Aug 2021 4 Aug 2021 - 04 Aug 2021	MBSB MENANG	EMPLOYEES PROVIDENT FUND BOARD [SSH] DATO' LEE CHIN HWA [SSH]	162,895	4,723,942 52,510	65.871 10.921
4 Aug 2021 - 04 Aug 2021	MENANG	MR LEE MIN HUAT [SSH]	10,000	29,827	6.203
4 Aug 2021 - 04 Aug 2021	MENANG	MR LEE MIN HUAT [DIR/CEO]	10,000	29,827	6.203
4 Aug 2021 - 04 Aug 2021 4 Aug 2021 - 04 Aug 2021	MENANG MENANG	CHIN LEONG THYE SDN. BHD. [SSH] MR TOO KOK LENG [DIR/CEO]	-8,000	24,353 15,473	5.065 3.274
2 Aug 2021 - 02 Aug 2021	MENANG	DATO' LEE CHIN HWA [SSH]	1,093	42,510	8.841
2 Aug 2021 - 02 Aug 2021	MENANG MFCB	MR LEE MIN HUAT [DIR/CEO] MR JESPER BJORN MADSEN [DIR/CEO]	1,093	19,827 530	4.123 0.06
3 Aug 2021 - 03 Aug 2021 3 Aug 2021 - 03 Aug 2021	MFLOUR	MR JESPER BJORN MADSEN [DIR/CEO] TUN ARSHAD BIN AYUB [SSH]	-5 50	73,763	7.23
3 Aug 2021 - 03 Aug 2021	MFLOUR	TUN ARSHAD BIN AYUB [DIR/CEO]	50	73,763	7.23
3 Aug 2021 - 03 Aug 2021 3 Aug 2021 - 03 Aug 2021	MFLOUR MGRC	TUN ARSHAD BIN AYUB [DIR/CEO] PIXELVEST SDN BHD [SSH]	-175 1,000	2,349 8,019	1.72 6.766
5 Aug 2021 - 05 Aug 2021	MICROLN	MR MONTEIRO GERARD CLAIR [DIR/CEO]	150	6,892	2.841
4 Aug 2021 - 04 Aug 2021	MIKROMB	MR MICHAEL AW MING HAN [DIR/CEO]	150	22,534	3.824
2 Aug 2021 - 02 Aug 2021	MIKROMB	MR MICHAEL AW MING HAN [DIR/CEO]	175	22,384	3.8

02 Aug 2021 - 02 Aug 2021 MIKROMB MR MICHAEL AW MING HAN [DIR/CEO]



		17 August 2021)	Bought / (Sold)	No. of Sha	
Effective Change Date	Stock Name	Buyer/ Seller Name [Classification]	['000] Total	Trade Total	"000] % Held
04 Aug 2021 - 06 Aug 2021	MINETEC	MR CHOY SEN @ CHIN KIM SANG [DIR/CEO]	466	213,153	18.291
04 Aug 2021 - 06 Aug 2021	MINETEC	MR CHOY SEN @ CHIN KIM SANG [SSH]	466	213,153	18.291
05 Aug 2021 - 05 Aug 2021 03 Aug 2021 - 03 Aug 2021	MISC	KUMPULAN WANG PERSARAAN (DIPERBADANKAN) (KWAP) [SSH] EMPLOYEES PROVIDENT FUND BOARD [SSH]	-186 35	229,432 508,667	5.14
03 Aug 2021 - 03 Aug 2021	MISC	KUMPULAN WANG PERSARAAN (DIPERBADANKAN) (KWAP) [SSH]	50	229,618	5.14
30 Jul 2021 - 30 Jul 2021	MISC	EMPLOYEES PROVIDENT FUND BOARD [SSH]	276	508,632	11.39
29 Jul 2021 - 29 Jul 2021 30 Jul 2021 - 30 Jul 2021	MISC	EMPLOYEES PROVIDENT FUND BOARD [SSH] KUMPULAN WANG PERSARAAN (DIPERBADANKAN) (KWAP) [SSH]	1,000	508,356 229,568	11.39 5.14
28 Jul 2021 - 28 Jul 2021	MISC	EMPLOYEES PROVIDENT FUND BOARD [SSH]	631	507,948	11.38
05 Aug 2021 - 05 Aug 2021	MMSV	MR TAN BENG CHEONG [SSH]			
05 Aug 2021 - 05 Aug 2021	MMSV	MR TAN HOCK HIN [DIR/CEO]	-459	4,200	2.044
29 Jul 2021 - 29 Jul 2021 06 Aug 2021 - 06 Aug 2021	MRDIY	MR TAN HOCK HIN [DIR/CEO] MR BRAHMAL A/L VASUDEVAN [DIR/CEO]	-21 500	4,659 1,219	0.018
03 Aug 2021 - 05 Aug 2021	MUDA	DATO' LIM SOON HUAT [SSH]	762	73,878	24.218
03 Aug 2021 - 05 Aug 2021	MUDA	DATIN KHOO SAW SIM [SSH]	420	68,559	22.475
03 Aug 2021 - 05 Aug 2021	MUDA	PRESTIGE ELEGANCE (M) SDN BHD [SSH]	420	68,559	22.475
03 Aug 2021 - 05 Aug 2021 29 Jul 2021 - 02 Aug 2021	MUDA	ASIA FILE CORPORATION BHD [SSH] DATO' LIM SOON HUAT [SSH]	420 271	68,559 73,116	22.475
29 Jul 2021 - 02 Aug 2021	MUDA	PRESTIGE ELEGANCE (M) SDN BHD [SSH]	204	68,140	22.337
29 Jul 2021 - 02 Aug 2021	MUDA	DATIN KHOO SAW SIM [SSH]	204	68,140	22.337
29 Jul 2021 - 02 Aug 2021	MUDA	ASIA FILE CORPORATION BHD [SSH]	-55	68,140 42,650	22.337 8.822
03 Aug 2021 - 03 Aug 2021 03 Aug 2021 - 03 Aug 2021	MUHIBAH	PANDANUS ASSOCIATES INC [SSH] FIL LIMITED [SSH]	-55	42,650	8.822
03 Aug 2021 - 03 Aug 2021	MUHIBAH	FIL ASIA HOLDINGS PTE. LIMITED [SSH]	-55	42,600	8.812
03 Aug 2021 - 03 Aug 2021	MUHIBAH	FIL INVESTMENT MANAGEMENT (HONG KONG) LIMITED [SSH]	-55	42,600	8.812
29 Jul 2021 - 29 Jul 2021	MUHIBAH	FIL LIMITED [SSH]	59	42,705	8.833
29 Jul 2021 - 29 Jul 2021 29 Jul 2021 - 29 Jul 2021	MUHIBAH	PANDANUS ASSOCIATES INC [SSH] FIL INVESTMENT MANAGEMENT (HONG KONG) LIMITED [SSH]	59 59	42,705 42,655	8.833 8.823
29 Jul 2021 - 29 Jul 2021	MUHIBAH	FILASIA HOLDINGS PTE. LIMITED [SSH]	59	42,655	8.823
28 Jul 2021 - 28 Jul 2021	MUHIBAH	PANDANUS ASSOCIATES INC [SSH]	70	42,646	8.821
28 Jul 2021 - 28 Jul 2021	MUHIBAH	FILL LIMITED (SSH)	70	42,646	8.821
28 Jul 2021 - 28 Jul 2021 28 Jul 2021 - 28 Jul 2021	MUHIBAH	FIL INVESTMENT MANAGEMENT (HONG KONG) LIMITED [SSH] FIL ASIA HOLDINGS PTE. LIMITED [SSH]	70	42,596 42,596	8.811
06 Aug 2021 - 06 Aug 2021	MYEG	MR WONG THEAN SOON [DIR/CEO]		1,143,030	31.859
06 Aug 2021 - 06 Aug 2021	MYEG	MR WONG THEAN SOON [SSH]		1,143,030	31.859
06 Aug 2021 - 06 Aug 2021	MYEG	ASIA INTERNET HOLDINGS SDN. BHD. [SSH]	-30,000	725,841	20.231
02 Aug 2021 - 02 Aug 2021	MYEG MYEG	EMPLOYEES PROVIDENT FUND BOARD [SSH] KUMPULAN WANG PERSARAAN (DIPERBADANKAN) [SSH]	-472 -848	263,027	7.327 6.331
03 Aug 2021 - 03 Aug 2021 30 Jul 2021 - 30 Jul 2021	MYEG	EMPLOYEES PROVIDENT FUND BOARD [SSH]	-528	227,177 263,499	7.339
02 Aug 2021 - 02 Aug 2021	MYEG	KUMPULAN WANG PERSARAAN (DIPERBADANKAN) [SSH]	-708	228,025	6.353
30 Jul 2021 - 30 Jul 2021	MYEG	KUMPULAN WANG PERSARAAN (DIPERBADANKAN) [SSH]	-792	228,733	6.37
28 Jul 2021 - 28 Jul 2021	MYEG	EMPLOYEES PROVIDENT FUND BOARD [SSH]	-2,751	264,027	7.35
29 Jul 2021 - 29 Jul 2021 29 Jul 2021 - 29 Jul 2021	NCT	DATO' SRI YAP NGAN CHOY [SSH] YBG YAP CONSOLIDATED SDN. BHD. [SSH]	81,000 81,000	394,234 394,234	52.755 52.755
29 Jul 2021 - 29 Jul 2021	NCT	DATO' YAP FOOK CHOY [SSH]	81,000	394,234	52.755
29 Jul 2021 - 29 Jul 2021	NCT	DATO' YAP FOOK CHOY [DIR/CEO]	81,000	394,234	52.755
29 Jul 2021 - 29 Jul 2021	NCT	DATO' SRI YAP NGAN CHOY [DIR/CEO]	81,000	394,234	52.755
03 Aug 2021 - 03 Aug 2021 02 Aug 2021 - 02 Aug 2021	NESTLE	EMPLOYEES PROVIDENT FUND BOARD [SSH] EMPLOYEES PROVIDENT FUND BOARD [SSH]	9	21,729	9.266 9.264
30 Jul 2021 - 30 Jul 2021	NESTLE	EMPLOYEES PROVIDENT FUND BOARD [SSH]	51	21,716	9.261
29 Jul 2021 - 29 Jul 2021	NESTLE	EMPLOYEES PROVIDENT FUND BOARD [SSH]	2	21,665	9.239
30 Jul 2021 - 30 Jul 2021	NEXGRAM	OZURA FIRSTLOGIX SDN BHD [SSH]	-5,000	524,535	14.283
29 Jul 2021 - 29 Jul 2021 28 Jul 2021 - 28 Jul 2021	NEXGRAM NEXGRAM	OZURA FIRSTLOGIX SDN BHD [SSH] OZURA FIRSTLOGIX SDN BHD [SSH]	-10,000 104,879	529,535 539,535	14.419
29 Jul 2021 - 29 Jul 2021	NTPM	LEE SEE JIN [DIR/CEO]	966	464,642	
29 Jul 2021 - 29 Jul 2021	NTPM	MR LEE SEE JIN [SSH]	966	464,642	
28 Jul 2021 - 28 Jul 2021	OCR	ONG KAH HOE [SSH]	300	66,121	11.219
28 Jul 2021 - 28 Jul 2021 28 Jul 2021 - 28 Jul 2021	OCR OCR	ONG KAH HOE [DIR/CEO] DATO' KOON POH TAT [SSH]	300	66,121	11.219
04 Aug 2021 - 04 Aug 2021	PANSAR-WA	DATO JAMES TAI CHEONG @ TAI CHIONG [DIR/CEO]	2	151,153	66.028
02 Aug 2021 - 02 Aug 2021	PANSAR-WA	DATO JAMES TAI CHEONG @ TAI CHIONG [DIR/CEO]	0.7	151,150	66.027
30 Jul 2021 - 30 Jul 2021	PANSAR-WA	DATO JAMES TAI CHEONG @ TAI CHIONG [DIR/CEO]	1	151,150	66.027
05 Aug 2021 - 05 Aug 2021	PARLO	MR WING KWONG @ CHAN WING KWONG [DIR/CEO]	1 700	10,081	2.31
05 Aug 2021 - 05 Aug 2021 03 Aug 2021 - 03 Aug 2021	PAVREIT	KUMPULAN WANG PERSARAAN (DIPERBADANKAN) [SSH] EMPLOYEES PROVIDENT FUND BOARD [SSH]	1,790 -4,800	186,512 2,930,032	6.12 15.09
02 Aug 2021 - 02 Aug 2021	PBBANK	EMPLOYEES PROVIDENT FUND BOARD [SSH]	1,573	2,934,832	15.12
30 Jul 2021 - 30 Jul 2021	PBBANK	EMPLOYEES PROVIDENT FUND BOARD [SSH]	5,330	2,933,259	15.11
29 Jul 2021 - 29 Jul 2021 28 Jul 2021 - 28 Jul 2021	PBBANK PBBANK	EMPLOYEES PROVIDENT FUND BOARD [SSH] EMPLOYEES PROVIDENT FUND BOARD [SSH]	638 1,700	2,927,929	15.08 15.08
03 Aug 2021 - 03 Aug 2021	PCHEM	EMPLOYEES PROVIDENT FUND BOARD (SSH) EMPLOYEES PROVIDENT FUND BOARD ("EPF BOARD") [SSH]	-633	634,480	7.931
02 Aug 2021 - 02 Aug 2021	PCHEM	EMPLOYEES PROVIDENT FUND BOARD ("EPF BOARD") [SSH]	481	635,113	7.939
30 Jul 2021 - 30 Jul 2021	PCHEM	EMPLOYEES PROVIDENT FUND BOARD ("EPF BOARD") [SSH]	5,443	634,631	7.933
29 Jul 2021 - 29 Jul 2021 29 Jul 2021 - 29 Jul 2021	PCHEM PCHEM	EMPLOYEES PROVIDENT FUND BOARD ("EPF BOARD") [SSH] EMPLOYEES PROVIDENT FUND BOARD ("EPF BOARD") [SSH]	-152 -3,513	629,189 629,341	7.865 7.867
29 Jul 2021 - 29 Jul 2021 29 Jul 2021 - 29 Jul 2021	PCHEM	EMPLOYEES PROVIDENT FUND BOARD ("EPF BOARD") [SSH] AMANAHRAYA TRUSTEES BERHAD - AMANAH SAHAM BUMIPUTERA ("ASB") [SSH]	-3,513 -1,262	629,341 488,075	6.101
03 Aug 2021 - 03 Aug 2021	PENTA	EMPLOYEES PROVIDENT FUND BOARD [SSH]	1,167	37,522	5.268
02 Aug 2021 - 02 Aug 2021	PENTA	EMPLOYEES PROVIDENT FUND BOARD [SSH]	-423	36,356	5.104
05 Aug 2021 - 05 Aug 2021	PERMAJU	CHAI WOON YUN [DIR/CEO] MITSUI & CO. LTD. [SSH]	-100 -0.8	900	0.097 7.32
04 Aug 2021 - 04 Aug 2021 03 Aug 2021 - 03 Aug 2021	PERSTIM PERSTIM	MITSUI & CO. LTD. [SSH] MITSUI & CO. LTD. [SSH]	-0.8	9,450 9,451	7.32
03 Aug 2021 - 03 Aug 2021	PETDAG	EMPLOYEES PROVIDENT FUND BOARD [SSH]	21	109,519	11.024
02 Aug 2021 - 02 Aug 2021	PETDAG	EMPLOYEES PROVIDENT FUND BOARD [SSH]	9	109,499	11.022
30 Jul 2021 - 30 Jul 2021	PETDAG	EMPLOYEES PROVIDENT FUND BOARD [SSH]	151	109,490	11.021
28 Jul 2021 - 28 Jul 2021 03 Aug 2021 - 03 Aug 2021	PETDAG PETGAS	EMPLOYEES PROVIDENT FUND BOARD [SSH] EMPLOYEES PROVIDENT FUND BOARD ("EPF BOARD") [SSH]	34 52	109,339 257,775	11.006
02 Aug 2021 - 02 Aug 2021	PETGAS	EMPLOYEES PROVIDENT FUND BOARD ("EPF BOARD") [SSH]	279	257,723	13.025
30 Jul 2021 - 30 Jul 2021	PETGAS	EMPLOYEES PROVIDENT FUND BOARD ("EPF BOARD") [SSH]	300	257,444	
29 Jul 2021 - 29 Jul 2021	PETGAS	EMPLOYEES PROVIDENT FUND BOARD ("EPF BOARD") [SSH]	274	257,144	12.995
28 Jul 2021 - 28 Jul 2021 03 Aug 2021 - 03 Aug 2021	PETGAS PPB	EMPLOYEES PROVIDENT FUND BOARD ("EPF BOARD") [SSH] EMPLOYEES PROVIDENT FUND BOARD [SSH]	48 206	256,871 173,628	12.982
03 Aug 2021 - 03 Aug 2021 02 Aug 2021 - 02 Aug 2021	PPB	EMPLOYEES PROVIDENT FUND BOARD [SSH] EMPLOYEES PROVIDENT FUND BOARD [SSH]	103	173,628	12.205
30 Jul 2021 - 30 Jul 2021	PPB	EMPLOYEES PROVIDENT FUND BOARD [SSH]	246	173,319	
29 Jul 2021 - 29 Jul 2021	PPB	EMPLOYEES PROVIDENT FUND BOARD [SSH]	-15	173,073	12.166
28 Jul 2021 - 28 Jul 2021	PPB	EMPLOYEES PROVIDENT FUND BOARD [SSH]	-98	173,087	12.167
30 Jul 2021 - 30 Jul 2021 30 Jul 2021 - 30 Jul 2021	РРНВ РРНВ	MR KOAY CHIEW POH [DIR/CEO] MRS OOI SIEW HONG [SSH]	40	91,611 84,327	48.55 44.69
03 Aug 2021 - 03 Aug 2021	PRESTAR	DATO' TOH YEW PENG [DIR/CEO]	400	82,381	38.414
	PRESTAR	DATO' TOH YEW PENG [SSH]	400	82,191	38.326
03 Aug 2021 - 03 Aug 2021	TRESTAR		100	02,151	00.020

iffective Change Date	Stock Name	Buyer/ Seller Name [Classification]	Bought / (Sold)	No. of Sha Trade	
meetive change Date	Stock Name	Sayen Sener Warne [Classification]	['000] Total	Total	(000) % H
02 Aug 2021 - 02 Aug 2021	QL	EMPLOYEES PROVIDENT FUND BOARD [SSH]	-6	201,358	8.27
30 Jul 2021 - 30 Jul 2021	QL	EMPLOYEES PROVIDENT FUND BOARD [SSH]	-439	201,364	8.27
29 Jul 2021 - 29 Jul 2021	QL QL	EMPLOYEES PROVIDENT FUND BOARD [SSH]	-765 -448	201,803	8.29
28 Jul 2021 - 28 Jul 2021 03 Aug 2021 - 03 Aug 2021	RHBBANK	EMPLOYEES PROVIDENT FUND BOARD [SSH] EMPLOYEES PROVIDENT FUND BOARD [SSH]	120	202,568 1,688,426	41.5
02 Aug 2021 - 02 Aug 2021	RHBBANK	EMPLOYEES PROVIDENT FUND BOARD [SSH]	436	1,688,306	41.4
80 Jul 2021 - 30 Jul 2021	RHBBANK	EMPLOYEES PROVIDENT FUND BOARD [SSH]	3,000	1,687,869	41.4
02 Aug 2021 - 02 Aug 2021	RHBBANK	KUMPULAN WANG PERSARAAN (DIPERBADANKAN) [SSH]	282	256,954	6.31
29 Jul 2021 - 29 Jul 2021	RHBBANK	EMPLOYEES PROVIDENT FUND BOARD [SSH]	-870	1,684,869	41.4
30 Jul 2021 - 30 Jul 2021	RHBBANK	KUMPULAN WANG PERSARAAN (DIPERBADANKAN) [SSH]	1,000	256,672	6.30
28 Jul 2021 - 28 Jul 2021	RHBBANK	EMPLOYEES PROVIDENT FUND BOARD [SSH]	-722	1,685,740	41.4
05 Aug 2021 - 05 Aug 2021 05 Aug 2021 - 05 Aug 2021	RHONEMA	DR LIM BAN KEONG [DIR/CEO] DR LIM BAN KEONG [SSH]	38	101,069	50.3
2 Aug 2021 - 02 Aug 2021	RHONEMA	DR LIM BAN KEONG [SSH]	58	101,031	50.2
2 Aug 2021 - 02 Aug 2021	RHONEMA	DR LIM BAN KEONG [DIR/CEO]	58	101,031	50.2
3 Jun 2021 - 23 Jun 2021	SAUDEE	FINTEC GLOBAL BERHAD [SSH]			
3 Jun 2021 - 23 Jun 2021	SAUDEE	ASIABIO CAPITAL SDN. BHD. [SSH]			
2 Aug 2021 - 02 Aug 2021	SCBUILD	MISS KHOR JO FUNG [SSH]	122,594	122,594	11.5
2 Aug 2021 - 02 Aug 2021	SCBUILD	MISS NEO KHAI LEE [SSH]	93,315	93,315	8.81
2 Aug 2021 - 02 Aug 2021	SCBUILD	MISS LOH SHY HUEY [SSH]	-122,594 -93,315		
2 Aug 2021 - 02 Aug 2021 2 Aug 2021 - 02 Aug 2021	SCBUILD	MISS LOH SHY MING [DIR/CEO] MISS LOH SHY MING [SSH]	-93,315		
2 Aug 2021 - 02 Aug 2021	SCBUILD	MISS LOH SHY TYUG [SSH]	-122,594		
2 Aug 2021 - 02 Aug 2021	SCBUILD	MR LOH BOON GINN [DIR/CEO]	-93,315		
2 Aug 2021 - 02 Aug 2021	SCBUILD	MR LOH BOON GINN [SSH]	-93,315		
9 Jul 2021 - 29 Jul 2021	SEM	TAN SRI DATO' SERI VINCENT TAN CHEE YIOUN [SSH]	-2,000	570,828	50.6
9 Jul 2021 - 29 Jul 2021	SEM	BERJAYA CORPORATION BERHAD [SSH]	-2,000	96,068	8.52
9 Jul 2021 - 29 Jul 2021	SEM	BERJAYA GROUP BERHAD [SSH]	-2,000	82,158	7.29
9 Jul 2021 - 29 Jul 2021	SEM	JUARA SEJATI SDN BHD [SSH]	-2,000	78,958	7.0
9 Jul 2021 - 29 Jul 2021	SEM	TERAS MEWAH SDN. BHD. [SSH]	-2,000	61,908	5.4
9 Jul 2021 - 29 Jul 2021	SEM	BERJAYA LAND BERHAD [SSH]	-2,000	61,908	5.4
6 Aug 2021 - 06 Aug 2021 4 Aug 2021 - 04 Aug 2021	SERSOL SERSOL	TAN FIE JEN [DIR/CEO] CREDIT SUISSE GROUP AG [SSH]	-3,000 3,048	2,000	6.3
4 Aug 2021 - 04 Aug 2021 4 Aug 2021 - 04 Aug 2021	SERSOL	CREDIT SUISSE GROUP AG [SSH] CREDIT SUISSE AG [SSH]	3,048	14,411	6.3
3 Aug 2021 - 03 Aug 2021	SERSOL	CREDIT SUISSE AG [SSH]	4	11,364	5.04
3 Aug 2021 - 03 Aug 2021	SERSOL	CREDIT SUISSE GROUP AG [SSH]	4	11,364	5.04
2 Aug 2021 - 02 Aug 2021	SERSOL	TAN FIE JEN [DIR/CEO]	5,000	5,000	2.1
4 Aug 2021 - 04 Aug 2021	SERSOL	MR TOH HONG CHYE [DIR/CEO]	-5,000	1	0.0
2 Aug 2021 - 02 Aug 2021	SERSOL	CREDIT SUISSE GROUP AG [SSH]	2,460	11,360	5.1
2 Aug 2021 - 02 Aug 2021	SERSOL	CREDIT SUISSE AG [SSH]	2,460	11,360	5.1
0 Jul 2021 - 30 Jul 2021	SERSOL	TOH HONG CHYE [DIR/CEO]	5,000	5,003	2.2
2 Aug 2021 - 02 Aug 2021	SHANG	ABERDEEN ASSET MANAGEMENT PLC [SSH]	-20	36,635	8.32
2 Aug 2021 - 02 Aug 2021	SHANG	ABRON PLC (FORMERLY KNOWN AS STANDARD LIFE ABERDEEN PLC) [SSH]	-20	36,635	8.32
2 Aug 2021 - 02 Aug 2021 0 Jul 2021 - 30 Jul 2021	SHANG	ABERDEEN STANDARD INVESTMENTS (ASIA) LIMITED [SSH] ABRDN PLC (FORMERLY KNOWN AS STANDARD LIFE ABERDEEN PLC) [SSH]	-12 -8	29,076 36,655	8.33
0 Jul 2021 - 30 Jul 2021	SHANG	ABERDEEN ASSET MANAGEMENT PLC [SSH]	-8	36,655	8.33
9 Jul 2021 - 29 Jul 2021	SHANG	ABRDN PLC (FORMERLY KNOWN AS STANDARD LIFE ABERDEEN PLC) [SSH]	-23	36,663	8.33
9 Jul 2021 - 29 Jul 2021	SHANG	ABERDEEN ASSET MANAGEMENT PLC [SSH]	-23	36,663	8.3
9 Jul 2021 - 29 Jul 2021	SHANG	ABERDEEN STANDARD INVESTMENTS (ASIA) LIMITED [SSH]	-15	29,088	6.6
3 Aug 2021 - 03 Aug 2021	SIME	EMPLOYEES PROVIDENT FUND BOARD [SSH]	500	649,834	9.5
3 Aug 2021 - 05 Aug 2021	SIME	KUMPULAN WANG PERSARAAN (DIPERBADANKAN) [SSH]	3,000	473,387	6.9
2 Aug 2021 - 02 Aug 2021	SIME	EMPLOYEES PROVIDENT FUND BOARD [SSH]	1,000	649,334	9.5
9 Jul 2021 - 30 Jul 2021	SIME	EMPLOYEES PROVIDENT FUND BOARD [SSH]	2,000	648,334	9.5
8 Jul 2021 - 28 Jul 2021 3 Aug 2021 - 03 Aug 2021	SIME	EMPLOYEES PROVIDENT FUND BOARD [SSH] EMPLOYEES PROVIDENT FUND BOARD [SSH]	-50	1,178,802	9.5
2 Aug 2021 - 02 Aug 2021	SIMEPLT	EMPLOYEES PROVIDENT FUND BOARD [35H] EMPLOYEES PROVIDENT FUND BOARD [35H]	78	1,178,852	17.
3 Aug 2021 - 03 Aug 2021	SKPRES	EMPLOYEES PROVIDENT FUND BOARD [SSH]	255	90,866	5.8
4 Aug 2021 - 04 Aug 2021	SKPRES	KUMPULAN WANG PERSARAAN (DIPERBADANKAN) [SSH]	-16	152,778	9.7
2 Aug 2021 - 02 Aug 2021	SKPRES	EMPLOYEES PROVIDENT FUND BOARD [SSH]	1,052	90,611	5.8
2 Aug 2021 - 02 Aug 2021	SKPRES	KUMPULAN WANG PERSARAAN (DIPERBADANKAN) [SSH]	39	152,794	9.7
6 Aug 2021 - 06 Aug 2021	SNTORIA	DATO GAN KIM LEONG [SSH]	10	299,692	53.
6 Aug 2021 - 06 Aug 2021	SNTORIA	DATO GAN KIM LEONG [DIR/CEO]	10	299,692	53.
4 Aug 2021 - 04 Aug 2021	SNTORIA	DATO GAN KIM LEONG [DIR/CEO]	26	299,682	53.
4 Aug 2021 - 04 Aug 2021	SNTORIA	DATO GAN KIM LEONG [SSH]	26	299,682	53.
3 Aug 2021 - 03 Aug 2021	SNTORIA	DATO GAN KIM LEONG [DIR/CEO]	6	299,656	53.
3 Aug 2021 - 03 Aug 2021	SNTORIA	DATO GAN KIM LEONG [SSH]	6	299,656	53.
5 Aug 2021 - 05 Aug 2021 4 Aug 2021 - 04 Aug 2021	SPSETIA SPSETIA	KUMPULAN WANG PERSARAAN (DIPERBADANKAN) [SSH] AMANAHRAYA TRUSTEES BERHAD - AMANAH SAHAM BUMIPUTERA [SSH]	-150	419,326 1,035,714	25.
3 Aug 2021 - 04 Aug 2021	SPSETIA	AMANAHRAYA TRUSTEES BERHAD - AMANAH SAHAM BUMIPUTERA [SSH] AMANAHRAYA TRUSTEES BERHAD - AMANAH SAHAM BUMIPUTERA [SSH]	-740	1,035,714	25.
9 Jul 2021 - 29 Jul 2021	SPSETIA	AMANAHRAYA TRUSTEES BERHAD - AMANAH SAHAM BUMIPUTERA [SSH]	-320	1,036,603	25.4
6 Aug 2021 - 06 Aug 2021	STRAITS	DATO' SRI HO KAM CHOY [SSH]	300	132,252	16.
6 Aug 2021 - 06 Aug 2021	STRAITS	DATO' SRI HO KAM CHOY [DIR/CEO]	300	132,252	16.
5 Aug 2021 - 05 Aug 2021	STRAITS	DATO' SRI HO KAM CHOY [SSH]	300	131,952	16.
5 Aug 2021 - 05 Aug 2021	STRAITS	DATO' SRI HO KAM CHOY [DIR/CEO]	300	131,952	16.
4 Aug 2021 - 04 Aug 2021	STRAITS	DATO'SRI HO KAM CHOY [SSH]	50	131,652	16.
4 Aug 2021 - 04 Aug 2021	STRAITS	DATO'SRI HO KAM CHOY [DIR/CEO]	50	131,652	16.
0 Jul 2021 - 30 Jul 2021 0 Jul 2021 - 30 Jul 2021	STRAITS	DATO' SRI HO KAM CHOY [DIR/CEO] DATO' SRI HO KAM CHOY [SSH]	800	131,602 131,602	16.
3 Aug 2021 - 30 Jul 2021	SUNWAY	EMPLOYEES PROVIDENT FUND BOARD [SSH]	334	418,709	8.5
0 Jul 2021 - 30 Jul 2021	SUNWAY	EMPLOYEES PROVIDENT FUND BOARD [531]	-190	418,375	8.5
• •	SUNWAY	EMPLOYEES PROVIDENT FUND BOARD [SSH]	-500	418,565	8.5
9 Jul 2021 - 29 Jul 2021	SYMLIFE	MUAR BAN LEE GROUP BERHAD [SSH]	67,000	116,916	17.
	SYMLIFE	GAJAHRIMAU CAPITAL SDN. BHD. [SSH]	-67,000		
2 Aug 2021 - 02 Aug 2021	SYMLIFE	TAN SRI MOHAMED AZMAN BIN YAHYA [SSH]	-67,000		
2 Aug 2021 - 02 Aug 2021 2 Aug 2021 - 02 Aug 2021		DATO' SRI ANDREW LIM ENG GUAN [DIR/CEO]	-1,100	78,783	63.
2 Aug 2021 - 02 Aug 2021 2 Aug 2021 - 02 Aug 2021 2 Aug 2021 - 02 Aug 2021	TAFI	DATO' SRI ANDREW LIM ENG GUAN [SSH]	-1,100	78,783	63.
2 Aug 2021 - 02 Aug 2021 2 Aug 2021 - 02 Aug 2021 2 Aug 2021 - 02 Aug 2021 3 Aug 2021 - 03 Aug 2021 3 Aug 2021 - 03 Aug 2021	TAFI			44,772	5.3
9 Jul 2021 - 29 Jul 2021 2 Aug 2021 - 02 Aug 2021 2 Aug 2021 - 02 Aug 2021 2 Aug 2021 - 02 Aug 2021 3 Aug 2021 - 03 Aug 2021 3 Aug 2021 - 03 Aug 2021 3 Aug 2021 - 03 Aug 2021	TAFI TAKAFUL	EMPLOYEES PROVIDENT FUND BOARD [SSH]	300		5.3
2 Aug 2021 - 02 Aug 2021 2 Aug 2021 - 02 Aug 2021 2 Aug 2021 - 02 Aug 2021 3 Aug 2021 - 03 Aug 2021 2 Aug 2021 - 02 Aug 2021	TAFI TAKAFUL TAKAFUL	EMPLOYEES PROVIDENT FUND BOARD [SSH]	32	44,472	
2 Aug 2021 - 02 Aug 2021 2 Aug 2021 - 02 Aug 2021 2 Aug 2021 - 02 Aug 2021 3 Aug 2021 - 03 Aug 2021 2 Aug 2021 - 02 Aug 2021 2 Aug 2021 - 02 Aug 2021	TAFI TAKAFUL TAKAFUL TAKAFUL	EMPLOYEES PROVIDENT FUND BOARD [SSH] EMPLOYEES PROVIDENT FUND BOARD [SSH]	32 290	44,440	_
2 Aug 2021 - 02 Aug 2021 2 Aug 2021 - 02 Aug 2021 2 Aug 2021 - 02 Aug 2021 3 Aug 2021 - 03 Aug 2021 2 Aug 2021 - 02 Aug 2021 0 Jul 2021 - 30 Jul 2021 9 Jul 2021 - 29 Jul 2021	TAFI TAKAFUL TAKAFUL TAKAFUL TAKAFUL	EMPLOYEES PROVIDENT FUND BOARD [SSH] EMPLOYEES PROVIDENT FUND BOARD [SSH] EMPLOYEES PROVIDENT FUND BOARD [SSH]	32 290 6	44,440 44,150	5.2
2 Aug 2021 - 02 Aug 2021 2 Aug 2021 - 02 Aug 2021 2 Aug 2021 - 02 Aug 2021 3 Aug 2021 - 03 Aug 2021 2 Aug 2021 - 02 Aug 2021 0 Jul 2021 - 30 Jul 2021 9 Jul 2021 - 29 Jul 2021 8 Jul 2021 - 28 Jul 2021	TAFI TAKAFUL TAKAFUL TAKAFUL TAKAFUL TAKAFUL	EMPLOYEES PROVIDENT FUND BOARD [SSH]	32 290 6 33	44,440 44,150 44,144	5.2
2 Aug 2021 - 02 Aug 2021 2 Aug 2021 - 02 Aug 2021 2 Aug 2021 - 02 Aug 2021 3 Aug 2021 - 03 Aug 2021 2 Aug 2021 - 02 Aug 2021 0 Jul 2021 - 30 Jul 2021 9 Jul 2021 - 29 Jul 2021 8 Jul 2021 - 28 Jul 2021 3 Aug 2021 - 03 Aug 2021	TAFI TAKAFUL TAKAFUL TAKAFUL TAKAFUL TAKAFUL TAKAFUL TAMBUN	EMPLOYEES PROVIDENT FUND BOARD [SSH] MR TEH KIAK SENG [DIR/CEO]	32 290 6 33 41	44,440 44,150 44,144 196,719	5.2
2 Aug 2021 - 02 Aug 2021 2 Aug 2021 - 02 Aug 2021 2 Aug 2021 - 02 Aug 2021 3 Aug 2021 - 03 Aug 2021 3 Aug 2021 - 03 Aug 2021 3 Aug 2021 - 03 Aug 2021 2 Aug 2021 - 02 Aug 2021 2 Aug 2021 - 02 Aug 2021 9 Jul 2021 - 29 Jul 2021 8 Jul 2021 - 28 Jul 2021 3 Aug 2021 - 03 Aug 2021 3 Aug 2021 - 03 Aug 2021 3 Aug 2021 - 03 Aug 2021	TAFI TAKAFUL TAKAFUL TAKAFUL TAKAFUL TAKAFUL	EMPLOYEES PROVIDENT FUND BOARD [SSH] MR TEH KIAK SENG [DIR/CEO] MR TEH KIAK SENG [SSH]	32 290 6 33 41 41	44,440 44,150 44,144 196,719 196,719	5.3 5.2 5.2 45
2 Aug 2021 - 02 Aug 2021 2 Aug 2021 - 02 Aug 2021 2 Aug 2021 - 02 Aug 2021 3 Aug 2021 - 03 Aug 2021 3 Aug 2021 - 03 Aug 2021 3 Aug 2021 - 03 Aug 2021 2 Aug 2021 - 03 Aug 2021 2 Aug 2021 - 02 Aug 2021 9 Jul 2021 - 29 Jul 2021 8 Jul 2021 - 28 Jul 2021 3 Aug 2021 - 03 Aug 2021 3 Aug 2021 - 03 Aug 2021 3 Aug 2021 - 03 Aug 2021 3 Aug 2021 - 30 Jul 2021	TAFI TAKAFUL TAKAFUL TAKAFUL TAKAFUL TAKAFUL TAKAFUL TAKAFUL TAKAFUL TAKAFUL TAMBUN TAMBUN	EMPLOYEES PROVIDENT FUND BOARD [SSH] MR TEH KIAK SENG [DIR/CEO]	32 290 6 33 41	44,440 44,150 44,144 196,719	5.2
2 Aug 2021 - 02 Aug 2021 2 Aug 2021 - 02 Aug 2021 2 Aug 2021 - 02 Aug 2021 3 Aug 2021 - 03 Aug 2021 3 Aug 2021 - 03 Aug 2021 3 Aug 2021 - 03 Aug 2021	TAFI TAKAFUL TAKAFUL TAKAFUL TAKAFUL TAKAFUL TAKAFUL TAKAFUL TAMBUN TAMBUN TAMBUN	EMPLOYEES PROVIDENT FUND BOARD [SSH] MR TEH KIAK SENG [DIR/CEO] MR TEH KIAK SENG [SSH] MR TEH KIAK SENG [DIR/CEO]	32 290 6 33 41 41 42	44,440 44,150 44,144 196,719 196,719 196,678	5.25 5.25 45.3
2 Aug 2021 - 02 Aug 2021 2 Aug 2021 - 02 Aug 2021 2 Aug 2021 - 03 Aug 2021 3 Aug 2021 - 03 Aug 2021 2 Aug 2021 - 02 Aug 2021 9 Jul 2021 - 20 Jul 2021 8 Jul 2021 - 29 Jul 2021 8 Jul 2021 - 28 Jul 2021 3 Aug 2021 - 03 Aug 2021 3 Aug 2021 - 03 Aug 2021 0 Jul 2021 - 30 Jul 2021	TAFI TAKAFUL TAKAFUL TAKAFUL TAKAFUL TAKAFUL TAKAFUL TAKAFUL TAMBUN TAMBUN TAMBUN TAMBUN	EMPLOYEES PROVIDENT FUND BOARD [SSH] MR TEH KIAK SENG [DIR/CEO] MR TEH KIAK SENG [SSH] MR TEH KIAK SENG [DIR/CEO] MR TEH KIAK SENG [DIR/CEO]	32 290 6 33 41 41 42 42	44,440 44,150 44,144 196,719 196,719 196,678	5.23 5.23 45.3 45.3

16.834

16.805

16.777

97,355

179,008

178,708

300

Notice Period is (01 August 2021 - 07 August 2021) Buyer/ Seller Name [Classification] 06 Aug 2021 - 06 Aug 2021 142,823 MR LEE SENG THYE [DIR/CEO] 06 Aug 2021 - 06 Aug 2021 TECHBND -50,000 142,823 57.854 140,573 56.943 DATUK LIM CHIH LI @ LIN ZHILI [DIR/CEO] 03 Aug 2021 - 03 Aug 2021 -140 1,013,800 02 Aug 2021 - 02 Aug 2021 1,013,940 30 Jul 2021 - 30 Jul 2021 TENAGA EMPLOYEES PROVIDENT FUND BOARD [SSH] -120 1,014,050 17.71 28 Jul 2021 - 28 Jul 2021 17.72 5.04 05 Aug 2021 - 05 Aug 2021 91,429 03 Aug 2021 - 03 Aug 2021 TIMECOM EMPLOYEES PROVIDENT FUND BOARD [SSH] 63,806 10.551 EMPLOYEES PROVIDENT FUND BOARD (SSH) 02 Aug 2021 - 02 Aug 2021 TIMECOM -219 10.568 10.681 29 Jul 2021 - 29 Jul 2021 64,588 28 Jul 2021 - 28 Jul 2021 TIMECOM EMPLOYEES PROVIDENT FUND BOARD [SSH] -309 65,496 10.831 -709,668 MR LIM POH YIT [SSH] 60.957 TITIJYA 3,850 30 Jul 2021 - 30 Jul 2021 MR LIM POH YIT [DIR/CEO] 30 Jul 2021 - 30 Jul 2021 TITIJYA MISS LIM PUAY FUNG [SSH] 3,850 714,008 55.96 30 Jul 2021 - 30 Jul 2021 TITIJYA MISS LIM PUAY FUNG [DIR/CEO] 3,850 714,008 55.96 55.922 05 Aug 2021 - 05 Aug 2021 17.551 03 Aug 2021 - 03 Aug 2021 TM EMPLOYEE PROVIDENT FUND BOARD (EPF BOARD) [SSH] 394 662,311 376,863 02 Aug 2021 - 02 Aug 2021 EMPLOYEE PROVIDENT FUND BOARD (EPF BOARD) [SSH] 661,917 17.54 30 Jul 2021 - 30 Jul 2021 EMPLOYEE PROVIDENT FUND BOARD (EPF BOARD) [SSH] 17.522 661,232 KUMPULAN WANG PERSARAAN (DIPERBADANKAN) [SSH] 02 Aug 2021 - 02 Aug 2021 377,010 9.99 -707 658,660 17.454 30 Jul 2021 - 30 Jul 2021 KUMPULAN WANG PERSARAAN (DIPERBADANKAN) [SSH] 659,367 17.473 30 Jul 2021 - 30 Jul 2021 MADAM NG SHEAU CHYN [SSH] TOMEI 63,132 83,171 60.01 30 Jul 2021 - 30 Jul 2021 TOMEI MADAM NG SHEAU CHYN [DIR/CEO] 63,132 83,171 60.01 EMPLOYEES PROVIDENT FUND BOARD [SSH] 498,589 6.229 03 Aug 2021 - 03 Aug 2021 TOPGLOV EMPLOYEES PROVIDENT FUND BOARD (SSH) 498,686 6.23 03 Aug 2021 - 03 Aug 2021 DATO' SRI TEE LIP SIN [DIR/CEO] 22.538 03 Aug 2021 - 03 Aug 2021 30 Jul 2021 - 02 Aug 2021 UMCCA DATO' SRI TEE LIP SIN [DIR/CEO] 173 47,193 22.498 UMCCA 173 41,228 19.654 30 Jul 2021 - 02 Aug 2021 05 Aug 2021 - 05 Aug 2021 8.907 104,061 03 Aug 2021 - 03 Aug 2021 154,046 13.186 04 Aug 2021 - 04 Aug 2021 UMW KUMPULAN WANG PERSARAAN (DIPERBADANKAN) (KWAP) [SSH] 103,966 8.899

Notice Period is (01 August 2021 - 07 August 2021)						
Effective Change Date	Stock Name	Buyer/ Seller Name [Classification]	Bought / (Sold) ['000]		No. of Shares After Trade ['000]	
			Total	Total	% Held	
03 Aug 2021 - 03 Aug 2021	UMW	KUMPULAN WANG PERSARAAN (DIPERBADANKAN) (KWAP) [SSH]	24	103,905	8.894	
30 Jul 2021 - 30 Jul 2021	UMW	EMPLOYEES PROVIDENT FUND BOARD [SSH]	168	153,904	13.173	
02 Aug 2021 - 02 Aug 2021	UMW	KUMPULAN WANG PERSARAAN (DIPERBADANKAN) (KWAP) [SSH]	17	103,881	8.892	
29 Jul 2021 - 29 Jul 2021	UMW	EMPLOYEES PROVIDENT FUND BOARD [SSH]	77	153,737	13.159	
30 Jul 2021 - 30 Jul 2021	UMW	KUMPULAN WANG PERSARAAN (DIPERBADANKAN) (KWAP) [SSH]	49	103,864	8.89	
03 Aug 2021 - 03 Aug 2021	UOADEV	EMPLOYEES PROVIDENT FUND BOARD ("EPF BOARD") [SSH]	244	238,743	10.262	
30 Jul 2021 - 04 Aug 2021	UOAREIT	MR KUNG BENG HONG [DIR/CEO]	100	463	0.068	
03 Aug 2021 - 03 Aug 2021	UTDPLT	EMPLOYEES PROVIDENT FUND BOARD [SSH]	45	54,697	13.187	
02 Aug 2021 - 02 Aug 2021	UTDPLT	EMPLOYEES PROVIDENT FUND BOARD [SSH]	0.9	54,653	13.176	
02 Aug 2021 - 02 Aug 2021	UTDPLT	DATO' JEREMY DEREK CAMPBELL DIAMOND [DIR/CEO]	0.6	736	0.178	
30 Jun 2021 - 30 Jun 2021	UTDPLT	DATO' JEREMY DEREK CAMPBELL DIAMOND [DIR/CEO]	1	736	0.178	
02 Aug 2021 - 02 Aug 2021	VITROX	CHUAH POAY NGEE [DIR/CEO]	-5	375	0.079	
03 Aug 2021 - 05 Aug 2021	VS	MR BEH CHERN WEI [DIR/CEO]	-800	135,249	3.551	
03 Aug 2021 - 05 Aug 2021	VS	MR BEH CHERN WEI [DIR/CEO]	2,900	32,878	4.316	
02 Aug 2021 - 02 Aug 2021	VS	KUMPULAN WANG PERSARAAN [SSH]	63	340,886	8.949	
02 Aug 2021 - 02 Aug 2021	VS	MR CHONG CHIN SIONG [DIR/CEO]	-300	600	0.016	
30 Jul 2021 - 30 Jul 2021	VS	KUMPULAN WANG PERSARAAN [SSH]	1,600	340,823	8.948	
21 Jun 2021 - 21 Jun 2021	VSOLAR	FINTEC GLOBAL BERHAD [SSH]	-82,049			
21 Jun 2021 - 21 Jun 2021	VSOLAR	ASIABIO CAPITAL SDN. BHD. [SSH]	-82,049			
03 Aug 2021 - 03 Aug 2021	VSTECS	VSTECS HOLDINGS (SINGAPORE) LIMITED [SSH]	76,971	153,943	43.121	
03 Aug 2021 - 03 Aug 2021	VSTECS	VSTECS HOLDINGS LIMITED [SSH]	76,971	153,943	43.121	
03 Aug 2021 - 03 Aug 2021	VSTECS	MR FOO SEN CHIN [DIR/CEO]	22,096	44,192	12.378	
03 Aug 2021 - 03 Aug 2021	VSTECS	MADAM LEE MARN FONG [SSH]	22,096	44,192	12.379	
03 Aug 2021 - 03 Aug 2021	VSTECS	MR FOO SEN CHIN [SSH]	22,096	44,192	12.378	
03 Aug 2021 - 03 Aug 2021	VSTECS	SENGIN SDN. BHD. [SSH]	21,690	43,380	12.151	
03 Aug 2021 - 03 Aug 2021	VSTECS	DASAR TECHNOLOGIES SDN. BHD. [SSH]	15,400	30,800	8.627	
03 Aug 2021 - 03 Aug 2021	VSTECS	MR SOONG JAN HSUNG [DIR/CEO]	225	450	0.126	
03 Aug 2021 - 03 Aug 2021	VSTECS	MR WONG HENG CHONG [DIR/CEO]	225	450	0.126	
03 Aug 2021 - 03 Aug 2021	WIDAD	TAN SRI MUHAMMAD IKMAL OPAT BIN ABDULLAH [SSH]	9,300	1,446,017	52.842	
03 Aug 2021 - 03 Aug 2021	WPRTS	EMPLOYEES PROVIDENT FUND BOARD [SSH]	189	219,853	6.447	
02 Aug 2021 - 02 Aug 2021	WPRTS	EMPLOYEES PROVIDENT FUND BOARD [SSH]	292	219,664	6.442	
03 Aug 2021 - 03 Aug 2021	WPRTS	KUMPULAN WANG PERSARAAN (DIPERBADANKAN) [SSH]	443	192,981	5.66	
30 Jul 2021 - 30 Jul 2021	WPRTS	EMPLOYEES PROVIDENT FUND BOARD [SSH]	500	219,372	6.433	
02 Aug 2021 - 02 Aug 2021	WPRTS	KUMPULAN WANG PERSARAAN (DIPERBADANKAN) [SSH]	29	192,538	5.647	
29 Jul 2021 - 29 Jul 2021	WPRTS	EMPLOYEES PROVIDENT FUND BOARD [SSH]	500	218,872	6.419	
30 Jul 2021 - 30 Jul 2021	WPRTS	KUMPULAN WANG PERSARAAN (DIPERBADANKAN) [SSH]	693	192,510	5.646	
28 Jul 2021 - 28 Jul 2021	WPRTS	EMPLOYEES PROVIDENT FUND BOARD [SSH]	373	218,372	6.404	
04 Aug 2021 - 05 Aug 2021	YBS	MUSHARAKA TECH VENTURE SDN BHD [SSH]	-154	21,120	8.57	
02 Aug 2021 - 02 Aug 2021	YBS	MUSHARAKA TECH VENTURE SDN BHD [SSH]	-100	21,720	8.633	
05 Aug 2021 - 05 Aug 2021	YINSON	KUMPULAN WANG PERSARAAN (DIPERBADANKAN) [SSH]	74	97,470	9.152	
03 Aug 2021 - 03 Aug 2021	YINSON	EMPLOYEES PROVIDENT FUND BOARD [SSH]	287	179,594	16.86	
04 Aug 2021 - 04 Aug 2021	YINSON	KUMPULAN WANG PERSARAAN (DIPERBADANKAN) [SSH]	41	97,396	9.145	
04 Aug 2021 - 04 Aug 2021	11143014	Nomi opar maro renontrari (pirenononistrari) (5511)		57,590	3.143	

KUMPULAN WANG PERSARAAN (DIPERBADANKAN) [SSH]

KUMPULAN WANG PERSARAAN (DIPERBADANKAN) [SSH

EMPLOYEES PROVIDENT FUND BOARD [SSH]

Disclaimer: The Information in Insider Activity is extracted from www.shareinvestor.com/fundamental/insider trades. The information on this page is provided as a service to readers. It does not constitute financial advice and/or any investment recommendations. We assume no liability for damages resulting from or arising out of the use of such information. Whilst every effort is made to ensure accuracy, the information presented is not the official record of shareholder filings. Readers are advised to read the original filings on the Bursa Malaysia we have at www bursamalaysia com

03 Aug 2021 - 03 Aug 2021

YINSON

30 Jul 2021 - 30 Jul 2021

30 Jul 2021 - 30 Jul 2021









AirAsia Group Berhad

AirAsia Group Berhad (AIRASIA) announced that BigPay, an AirAsia Digital portfolio company and a leading fintech in Southeast Asia has finalised up to US\$100m in financing from South Korean conglomerate, SK Group to further establish itself as the leading challenger bank in Southeast Asia. "Closing this financing round gives us the ability to build out our offerings, accelerate product development and scale".





Avillion Berhad

On behalf of the Board of Avillion Berhad (AVI), RHB Investment Bank wishes to announce that the issue price for the Second Tranche of the

Placement comprising up to 126,666,660 Placement Shares has been fixed on 9 August 2021 as the price-fixing date at RM0.12 per Placement Share for the Second Tranche. The issue price of RM0.12 per Placement Share represents a discount of approximately 7.62% to the five (5)-day VWAP of Avillion Shares up to and including 6 August 2021, being the last market day prior to the price-fixing date, of RM0.1299 per Avillion Share. For information purposes, the actual number of Placement Shares to be placed out under the Second Tranche will depend on the level of acceptances by the identified placees. Any Placement Share not placed out under the Second Tranche will be included in the subsequent tranches. The issue price for each subsequent tranche will be determined and announced by the Board separately.



BONIA CORPORATION BERHAD

Bonia Corporation Berhad

Bonia Corporation Berhad (BONIA) wishes to inform that at the Extraordinary General Meeting held on 11 August 2021, the resolution set forth in the Notice of EGM was duly passed by way of poll. The poll result at the EGM was verified and the poll result of the Ordinary Resolution was the proposed listing of SBG Holdings Sdn. Bhd. on the Leap Market of Bursa Malaysia Securities Berhad.





Hiap Huat Holdings Berhad

On behalf of the Board, Hiap Huat Holdings Berhad (HHHCORP) wishes to announce that the Private Placement has been completed today following the listing of and quotation for 65,837,000 Placement Shares on the ACE Market of Bursa Securities. Pursuant to the Private Placement, a total of 65,837,000 Placement Shares were placed out to third party investors raising gross proceeds of RM8,887,995.





GLOBAL **BERHAD**

NEXTGREEN Nextgreen Global Berhad

On behalf of the Board of Nextgreen Global Berhad (NGGB),

TA Securities is pleased to announce that Bursa Securities had, vide its letter dated 5 August 2021, approved the listing and quotation of up to 37,000,000 new ordinary shares in Nextgreen to be issued pursuant to the Private Placement.



Upcoming IPO

20th Sep 2021 IGB COMMERCIAL REAL **ESTATE INVESTMENT TRUST**

(MAIN MARKET)

com. The information on this page is provided as a service to readers. We assume no liability for damages resulting from or arising out of the use of such information. Whilst every effort is made to ensure accuracy, the information presented has been simplified for your reading pleasure. Readers are advised to read the original and complete filings on the Bursa Malaysia website



Over 5 trading days







NASDAQ (USD)

Top Gainers					
Name	Last Done	Change Over 5 Days	52 Weeks High	52 Weeks Low	
MERCADOLIBRE INC	1,842.665	+56.555	2,020.000	959.870	
FIRST CITIZENS BANCSHARES INC NRTH	876.470	+51.470	901.170	310.270	
UPSTART HLDGS INC	178.120	+44.950	191.890	22.610	
NATIONAL WESTN LIFE GROUP INC	237.970	+38.820	260.000	168.850	
CORTEXYME INC	104.990	+35.830	121.980	26.661	

Top Losers					
Name	Last Done	Change Over 5 Days	52 Weeks High	52 Weeks Low	
WIX.COM LTD	209.940	-64.040	362.070	213.120	
LAM RESEARCH CORP	583.510	-62.150	673.800	292.280	
AMAZON COM INC	3,303.500	-41.440	3,773.078	2,871.000	
ZOOM VIDEO COMMUNICATIONS INC	362.860	-35.820	588.840	230.000	
ROKU INC	369.520	-33.960	490.761	143.210	

NYSE (USD)

To	рG	air	ners
----	----	-----	------

Name	Last Done	Change Over 5 Days	52 Weeks High	52 Weeks Low
BERKSHIRE HATHAWAY INC	436,545.000	+6385.000	445,000.000	297,817.000
CABLE ONE INC	2,042.880	+73.910	2,326.800	1,674.350
RH	738.520	+58.540	741.580	292.000
BIGLARI HOLDINGS INC	865.247	+55.247	948.970	426.520
WAYFAIR INC	316.570	+40.410	369.000	221.090

Τо	p	L	o	S	e	rs	5

Name	Last Done	Change Over 5 Days	52 Weeks High	52 Weeks Low
NVR INC	5,265.020	-48.550	5,332.080	3,823.310
SHOPIFY INC	1,503.200	-42.350	1,650.000	839.400
PALO ALTO NETWORKS INC	369.000	-34.640	406.920	219.340
FAIR ISAAC CORP	454.220	-32.780	553.970	380.000
GRAHAM HOLDINGS CO	620.570	-28.410	685.000	376.200

IDX (Rupiah)

Top Gainers	
Name	

Name	Last Done	Change Over 5 Days	52 Weeks High	52 Weeks Low
FKS MULTI AGRO TBK.	11,725.000	+6050.000	4,000.000	2,000.000
GAYA ABADI SEMPURNA TBK.	14,450.000	+4450.000	14,475.000	4,390.000
DIAN SWASTATIKA SENTOSA TBK	18,000.000	+3000.000	22,500.000	12,775.000
NFC INDONESIA TBK.	12,425.000	+2950.000	2,990.000	1,130.000
M CASH INTEGRASI TBK.	10,000.000	+2100.000	10,025.000	1,330.000

Top	Losers	
Name	•	

Name	Last Done	Change Over 5 Days	52 Weeks High	52 Weeks Low
DCI INDONESIA TBK.	54,875.000	-4,125.000	4,780.000	525.000
BANK BISNIS INTERNASIONAL TBK.	5,950.000	-1,950.000	8,700.000	493.961
TRANSCOAL PACIFIC TBK	7,850.000	-1,075.000	9,925.000	3,990.000
BANK RAKYAT INDONESIA AGRONIAGA TBK.	2,210.000	-510.000	2,920.000	264.000
ALLO BANK INDONESIA TBK.	2,530.000	-410.000	3,730.000	47.605

SET (Thai Baht)

Т	o	g	G	ai	in	e	r
•	J	μ	•	•		•	•

Top Gamers				
Name	Last Done	Change Over 5 Days	52 Weeks High	52 Weeks Low
INTUCH	73.000	+10.500	76.500	48.750
ADVANC	185.500	+6.500	195.000	164.000
KCE	82.000	+4.000	83.500	27.250
RAM	150.000	+4.000	155.000	135.500
RCL	60.250	+3.500	67.750	2.680

Top Losers

Name	Last Done	Change Over 5 Days	52 Weeks High	52 Weeks Low
DELTA	572.000	-30.000	838.000	103.000
YCI	0.150	-13.050	13.200	0.100
KYE	378.000	-7.000	460.000	299.000
OHTL	329.000	-6.000	420.000	308.000
SCC	416.000	-6.000	474.000	320.000

HKEX (HKD)

Top Gainers

. op camers				
Name	Last Done	Change Over 5 Days	52 Weeks High	52 Weeks Low
TENCENT	482.000	+43.000	775.500	422.000
MEITUAN-W	236.600	+25.400	460.000	190.400
REMEGEN-B	112.000	+13.050	149.800	60.600
TECHTRONIC IND	161.800	+13.000	162.000	90.050
BRII-B	34.100	+9.400	44.350	19.180

Top Losers				
Name	Last Done	Change Over 5 Days	52 Weeks High	52 Weeks Low
CANSINOBIO-B	303.000	-78.000	450.000	141.100
BEIGENE	165.000	-35.800	238.200	126.300
ZAI LAB-SB	1,128.000	-29.000	1,509.000	602.000
SUNNY OPTICAL	222.000	-27.400	259.400	112.100
HKEX	499.200	-22.800	587.000	353.600

SGX (SGD)

Top Gainers

· F ·				
Name	Last Done	Change Over 5 Days	52 Weeks High	52 Weeks Low
DBS	31.240	+0.440	31.740	19.620
AZEUS	3.380	+0.360	3.500	1.300
IFAST	8.750	+0.350	9.650	2.030
UOB	26.790	+0.300	27.010	18.850
EXCELPOINT	1.180	+0.285	1.290	0.313

Top Losers

. op 2000.0				
Name	Last Done	Change Over 5 Days	52 Weeks High	52 Weeks Low
SGX	10.900	-0.430	12.130	8.440
JARDINE C&C	20.010	-0.200	23.880	17.630
KEPPEL CORP	5.380	-0.170	5.760	4.080
DIGILIFE TECH	1.340	-0.160	3.000	1.200
HAW PAR	13.400	-0.150	13.800	9.100