A Weekly e-Publication by SHAREINVESTOR.com

ISSUE FRIDAY **11 AUGUST** 2023



ALSO

MARKET SENTIMENTS

List Islamic Units On Bursa Malaysia, **Local Financial** Institutions Urged – Bursa Chairman (page 34-36)



Raymond Davadass

Founder and Managing Director of Daythree Digital Berhad

MSWG Of Reduced **Board Lots**, **Automatic**

Transfers, And Growth Opportunities **For SMEs** (page 38-41)

G How Daythree **Digital Berhad** fast tracked growth with innovation and technology.

(page 24-33)

FRIDAY AUGUST 11 2023 Invest |2

CONTENTS

- 04 LEADERBOARD
- 06 SHARIAH HOT STOCKS
- 07 COMPANY SPOTLIGHT
- 08 SHARIAH MOMENTUM UP STOCKS
- 10 NON SHARIAH HOT STOCKS
- 12 UP TRENDING STOCKS
- 14 VALUE STOCKS
- 16 **GROWTH STOCKS**

- **18 DIVIDEND STOCKS**
- 20 BROKERS' CALL
- 22 LONG COMPANIES
- 24 C-Suite -Raymond Davadass -Founder and Managing Director of Daythree Digital Berhad
- **34 MARKET SENTIMENTS**
- 37 REGIONAL MARKETS
- **38** FROM THE OBSERVER

- 42 INSIDER ACTIVITY
- 46 INVESTOR RELATIONS
- 49 CAREERS AT SHAREINVESTOR





SHARE INVESTOR® Invest with Knowledge

INVESTOR RELATIONS

Group Managing Director & Publisher Edward Stanislaus edward@shareinvestor.com

Senior Manager Letticia Wong letticia.wong@shareinvestor.com

PROCESS AUTOMATION & DATA ANALYTICS Data Analyst

Nickson Aw

SHAREINVESTOR HOLDINGS BOARD OF DIRECTORS

- Chairman Group CEO Group COO Group CFO Group MD
- Patrick DanielChristopher Lee
- | Lim Dau Hee
- | Teo Siew May
- | Shanison Lin



GIVE A MAN A FISH AND YOU FEED HIM FOR A DAY; TEACH A MAN TO FISH AND YOU FEED HIM FOR A LIFETIME

ShareInvestor Malaysia Sdn. Bhd.

(200001023956) (526564-M) Unit No. DF2-07-03A. Level 7, Persoft Tower, 6B Persiaran Tropicana, 47410 Petaling Jaya, Selangor Darul Ehsan.

Hotline : 603 7803 1791 Mobile : 011 6343 8939 Website : www.ShareInvestor.com.my www.ShareInvestorHoldings.com www.Facebook.com/ShareInvestorMalaysia

ADVERTISEMENT ENQUIRY

INVESTOR PLATFORMS

Director Darren Chong darren.chong@shareinvestor.com

Business Development Manager Jay Cheong jay.cheong.@shareinvestor.com

Senior Executive Daniel Wong daniel.wong@shareinvestor.com

Executive Farah Azwani farah.azwani@shareinvestor.com

Executive Tan Yong Sheng yongsheng.tan@shareinvestor.com

ADMIN & OPERATIONS

Senior Executive Watie Nordin watie.nordin@shareinvestor.com

Executive Silas Emmanuel Joseph silas.joseph@shareinvestor.com

Invest

3



There are many ways to approach the stock market Improve your success rate by knowing which trading style suits you.



Trading Style Matching



START NOW >>



https://beyondinsights.info/tradingstyle8

LEADERBOARD

www.shareinvestor.com - market data at your fingertips



ShareInvestor WebPro (<u>www.shareinvestor.com/my</u>) Prices > Stock Prices > Bursa > click Stocks tab

- mouse over Ranking > select Top Active > all Shariah stocks are denoted with an [S] > mouse over Column Layout > select Edit Customs > select Name > select Volume > select Last Done Price > Mouse Over Column Layout > select Custom
- mouse over Ranking > select Top Turnover > all Shariah stocks are denoted with an [S] > mouse over Column Layout > select Edit Customs > select Name > select Last Done Price > select Value > Mouse Over Column Layout > select Custom

Shariah Top Actives (as at Yesterday)

Name	Price (RM)	Volume
CLASSITA [S]	0.095	2,077,467.000
VELESTO [S]	0.220	937,201.000
WIDAD [S]	0.430	856,962.000
HANDAL [S]	0.215	551,938.000
MRDIY [S]	1.550	535,991.000
CAPITALA [S]	1.050	504,524.000
JADEM [S]	0.195	404,640.000
SAPNRG [S]	0.060	365,312.000
SCIB [S]	0.435	344,921.000
UEMS [S]	0.525	335,870.000

Top Gainers (over 5 Trading days as at Yesterday)

Name	Price (RM)	Change (RM)
HEXTECH	27.000	+0.800
HLBANK	19.860	+0.420
ALLIANZ	15.200	+0.360
PIE	2.940	+0.300
SUNMOW	1.500	+0.300
F&N	25.200	+0.280
PENTA	5.530	+0.230
CIMB	5.660	+0.200
UMW	4.280	+0.200
AJI	16.400	+0.180

Top Losers (over 5 Trading days as at Yesterday)

Name	Price (RM)	Change (RM)
NESTLE	132.500	-0.500
CARLSBG	20.400	-0.320
AYER	7.000	-0.220
UTDPLT	15.700	-0.220
UOADEV	1.690	-0.200
BLDPLNT	10.760	-0.180
FAREAST	3.550	-0.150
MSTGOLF	0.625	-0.140
RAPID	22.560	-0.140
SHANG	2.650	-0.120

- mouse over Ranking > select Top Gainers (Over 5 Trading Days) > mouse over Column Layout > select Edit Customs
 select Name > select Last Done Price > select 5 Days Change > select 5 Days % Change > Mouse Over Column Layout > select Custom
- 4. mouse over Ranking > select Top Losers (Over 5 Trading Days)
- 5. mouse over Ranking > select Top % Gainers (Over 5 Trading Days)
- 6. mouse over Ranking > select Top % Losers (Over 5 Trading Days)

Name	Price (RM)	Value (RM)
MRDIY [S]	1.550	81,750,668
CAPITALA [S]	1.050	51,895,743
TENAGA [S]	9.730	51,854,437
WIDAD [S]	0.430	37,307,445
AAX [S]	2.400	34,636,084
GAMUDA [S]	4.400	23,102,237
JSB [S]	0.965	21,987,708
PMETAL [S]	4.990	21,040,735
VELESTO [S]	0.220	20,842,812
CLASSITA [S]	0.095	20,401,180

Shariah Top Turnover (as at Yesterday)

Top % Gainers (over 5 Trading days as at Yesterday)

Name	Price (RM)	Change (%)
FINTEC	0.010	+100.00
ARK	0.385	+57.14
COMPUGT	0.015	+50.00
JOE	0.015	+50.00
TECHNAX	0.015	+50.00
REDIDEA	0.280	+40.00
SAPNRG	0.060	+33.33
IMPIANA	0.065	+30.00
LITRAK	0.005	+25.00
SUNMOW	1.500	+25.00

Top % Losers (over 5 Trading days as at Yesterday)

Name	Price (RM)	Change (%)			
EAH	0.005	-50.00			
CLASSITA	0.095	-40.62			
AT	0.010	-33.33			
GOCEAN	0.010	-33.33			
DOLPHIN	0.015	-25.00			
FOCUS	0.015	-25.00			
LAMBO	0.015	-25.00			
ZENTECH	0.015	-25.00			
TAWIN	0.035	-22.22			
MSTGOLF	0.625	-18.30			

Disclaimer: The information on this page is provided as a service to readers. It does not constitute financial advice and/or any investment recommendations. Past performance is not indicative of future results. We assume no liability for damages resulting from or arising out of the use of such information. It would be best if you did your own research to make your personal investment decisions wisely or consult a licenced investment advisor.



SHARIAH HOT STOCKS

Price & Volume Distribution Charts (as at Yesterday)

DEFINITION: Shariah compliant stocks with Technical Analysis showing 5-days & 10-days Moving Average Price below Yesterday's Close over past 3 days and with Volume Spike.

CHART GUIDE: Volume Distribution Chart is a statistical interpretation of the current sentiment on each stock in graphical format. The highest bar categorized as >150k is likely to be traded by institutions or super dealers, while the lowest bar categorized as <15k usually represents retail investors. "Buy Up" refers to more buyers snatching up the lots queued at selling price. "Sell Down" refers to sellers selling their shares to the buying queue



A. Criteria > click Add Criteria

TA)>select BURSA>add criteria

 Technical Analysis Conditions tab select (i) Moving Average Below Close (ii) Volume Spike
 Fundamental Analysis Conditions tab >select (iii) Revenue

ShareInvestor WebPro > Screener > Market Screener (FA &

- Fundamental Analysis Conditions tab >select (iii) Revenue
 Prices & Other Conditions tab > select (iv) Is Shariah Compliant
 Technical Analysis Conditions tab select (v) Moving Average
- Below Close Prices & Other Conditions tab > select (vi) Last Done Price
- Technical Analysis Conditions tab select (vii) Moving Average Below Close

B. Conditions (Criteria Filters)

- 1. Moving Average Below Close select (MA) type (5) below close price for type (3) days
- 2. Volume Spike Volume type (1) greater than type (5) days average
- 3. Revenue ("000) select (more than) type (1) for the past select (1) financial year(s)
- 4. Is Shariah Compliant select Yes
 5. Moving Average Below Close select (MA) type (10) below close
- price for type (3) days
- Last Done Price select (more than) type (0.3)
 Moving Average Below Close select (EMA) type (5) below close price for type (3) days

TUTORIAL



6

- > click Save Template > Create New Template type
- (Shariah Hot Stocks) > click Create > click Save Template as > select Shariah Hot Stocks > click Save
- > click Screen Now (may take a few minutes)
- > Sort By: Select (Vol) Select (Desc)
 > Mouse over stock name > Charts > click C² Chart
- > Mouse over stock name > Charts > click C² Charts or Volume Distribution

Analysis

Analysis

Analvsis

CAPITAL A BERHAD (5099)

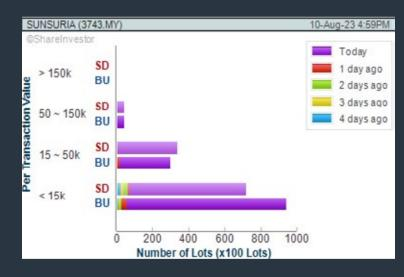




SUNSURIA BERHAD (3743)

C² Chart

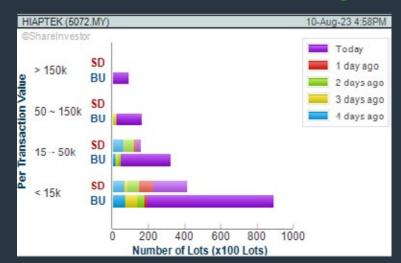




HIAP TECK VENTURE BHD (5072)

C² Chart





Disclaimer: The information on this page is provided as a service to readers. It does not constitute financial advice and/or any investment recommendations. Past performance is not indicative of future results. We assume no liability for damages resulting from or arising out of the use of such information. It would be best if you did your own research to make your personal investment decisions wisely or consult a licenced investment advisor



Inve_{\$}t

COMPANY SPOTLIGHT

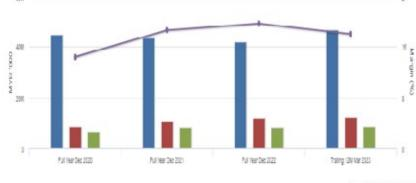
COMPANY BACKGROUND

Maybank is the largest financial services group in Malaysia with presence in the ASEAN region, Greater China & other key financial markets. It provides an array of financial products and services through three key business pillars, supported by shared corporate functions across a global network of 18 countries. It offers a full suite of conventional and Shariahcompliant products and services in commercial banking, investment banking and insurance.









WebPro 9-Days Free Trial Registration (worth RM9) Sign Up Now

Key Statistics with Total Shareholder Returns

Period		Dividend Received	Capital Appreciation	Total Shareholder Return		MAYBANK (1155.MY)	10-Aug-23 4:57PM
	5 Days		+0.050		+0.56 %	©ShareInvestor	Today
Short Term Return	10 Days	12	141			s > 150k BU	1 day ago
	20 Days		+0.250		+2.06 %	ah	2 days ago
	3 Months		+0.300		+3.46 %	50 - 150k BU	4 days ago
Medium Term Return	6 Months		+0.360	-	+4.17 %	200	
	1 Year		+0.100	1 C	+1.12 %	E 15~50k BU	
	2 Years		+0.970		+12.08 %	SD SD	
Long Term Return	3 Years	0.520	+1.350		+24.44 %	< 15k BU	
	5 Years	1.730	-0.790	_	+9.60 %	1	
Annualised Return	Annualised	2	1.1		+1.85 %	0 200 400 Number of Lots	500 800 1000 (x100 Lots)

Disclaimer: The information on this page is provided as a service to readers. It does not constitute financial advice and/or any investment recommendations. Past performance is not indicative of future results. We assume no liability for damages resulting from or arising out of the use of such information. It would be best if you did your own research to make your personal investment decisions wisely or consult a licenced investment advisor.

SHARIAH MOMENTUM UP STOCKS

Price & Volume Distribution Charts (as at Yesterday)

DEFINITION: Shariah compliant stocks with Technical Analysis showing Bullish Momentum and Price Uptrend. The share price closed at the highest price yesterday. The typical price was higher than the previous day's typical price.

CHART GUIDE: Volume Distribution Chart is a statistical interpretation of the current sentiment on each stock in graphical format. The highest bar categorized as >150k is likely to be traded by institutions or super dealers, while the lowest bar categorized as <15k usually represents retail investors. "Buy Up" refers to more buyers snatching up the lots queued at selling price. "Sell Down" refers to sellers selling their shares to the buying queue.



ShareInvestor WebPro > Screener > Market Screener (FA & TA)>select BURSA>add criteria A. Criteria

- > click Add Criteria Fundamental Analysis Conditions tab >select (i) Revenue Technical Analysis Conditions tab select (ii) Average Volume
- Prices & Other Conditions tab > select (iii) Last Done Price Prices & Other Conditions tab > select (iii) Is Shariah Compliant
- Technical Analysis Conditions tab select (v) RSI Overbought
- Technical Analysis Conditions tab select (vi) Moving Average Below Close
- Technical Analysis Conditions tab select (vii) CCI Overbought

B. Conditions (Criteria Filters)

- 1. Revenue ("000) select (more than) type (1) for the past select (1) financial year(s) 2. Average Volume - type (1) days average volume greater than type
- 3. Last Done Price select (more than) type (0.3)
- 4. Is Shariah Compliant select Yes 5. RSI Overbought select RSI 1 above 99 for 1 days
- 6. Moving Average Below Close select (MA) type (10) below close
- 7. CCI Overbought select CCI (2) above (0) for (1) days
- > click Save Template > Create New Template type
- (Shariah Momentum Up Stocks) > click Create click Save Template as > select Shariah Momentum
- Up Stocks > click Save click Screen Now (may take a few minutes)

- price for type (1) days

Sort By: Select (Vol) Select (Desc)

or Volume Distribution

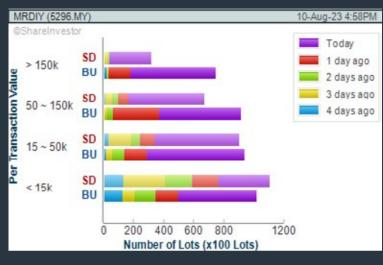
Analysis

Analysis

Analysis

MR D.I.Y. GROUP (M) BERHAD (5296) C² Chart

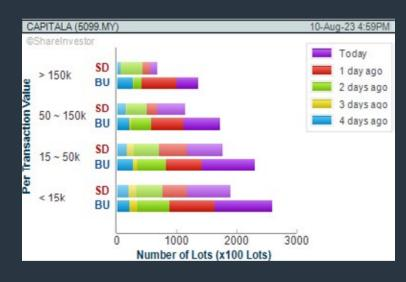




CAPITAL A BERHAD (5099)

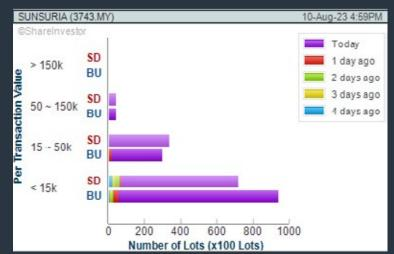
C² Chart











Disclaimer: The information on this page is provided as a service to readers. It does not constitute financial advice and/or any investment recommendations. Past performance is not indicative of future

Invest 8

Technical Analysis

📆 InvestingNote

FRIDAY AUGUST 11 2023

Inve\$t

9

六州州选后 \$P\$ 马股路在何方?

主讲人

线上分享会 回 🛯 LIVE

15 AUG 2023 (星期二), 8PM

邱天雄 道资有限公司的创办人



Knows Important Trends



NON SHARIAH HOT STOCK

Price & Volume Distribution Charts (as at Yesterday)

DEFINITION: Stocks with Technical Analysis showing 5-days & 10-days Moving Average Price below Close over past 1 days and with Volume Spike

CHART GUIDE: Volume Distribution Chart is a statistical interpretation of the current sentiment on each stock in graphical format. The highest bar categorized as >150k is likely to be traded by institutions or super dealers, while the lowest bar categorized as <15k usually represents retail investors. "Buy Up" refers to more buyers snatching up the lots queued at selling price. "Sell Down" refers to sellers selling their shares to the buying queue.



select BURSA > add criteria A. Criteria

> click Add Criteria

 Technical Analysis Conditions tab select (i) Moving Average Below Close (ii) Volume Spike
 Fundamental Analysis Conditions tab >select (iii) Revenue
 Prices & Other Conditions tab > select (iv) Is Shariah Compliant
 Technical Analysis Conditions tab select (v) Moving Average Below Close

ShareInvestor WebPro > Screener > Market Screener (FA & TA) >

Prices & Other Conditions tab > select (vi) Last Done Price
Technical Analysis Conditions tab select (vii) Moving Average Below Close

B. Conditions (Criteria Filters)

- Moving Average Below Close select (MA) type (5) below close price for type (3) days
 Volume Spike - Volume type (1) greater than type (5) days average
- 3. Revenue ("000) select (more than) type (1) for the past select (1) financial year(s)
- 4. Is Shariah Compliant select NO 5. Moving Average Below Close - select (MA) type (10) below close
- price for type (1) days 6. Last Done Price - select (more than) type (0.3) 7. Moving Average Below Close - select (EMA) type (5) below close
- . Moving Average Below Close select (EMA) type (5) below clos price for type (1) days

 > click Save Template > Create New Template type (Non-Shariah Hot Stocks) > click Create

Invest |10

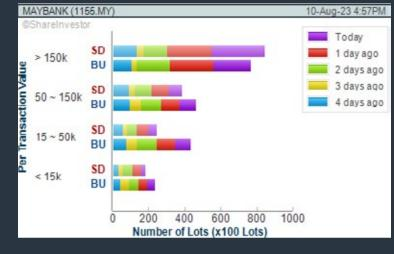
Technical Analysis

- click Save Template as > select Non-Shariah Hot Stocks > click Save
 click Screen Now (may take a few minutes)
- Sort By: Select (Vol) Select (Desc)
- Mouse over stock name > Charts > click C² Charts tab or Volume Distribution

Analysis

MALAYAN BANKING BHD (1155)





PUBLIC BANK BHD (1295)

C² Chart





C² Chart

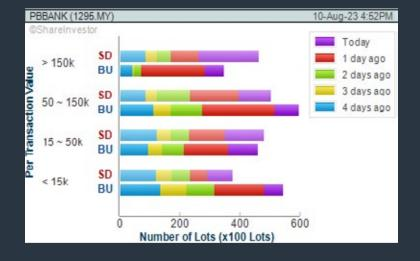




Disclaimer: The information on this page is provided as a service to readers. It does not constitute financial advice and/or any investment recommendations. Past performance is not indicative of future results. We assume no liability for damages resulting from or arising out of the use of such information. It would be best if you did your own research to make your personal investment decisions wisely or consult a licenced investment advisor

Analysis 😱

Analysis





×

ZD

FRIDAY AUGUST

Foreign Stocks Fiesta



Trade & Earn Up to RM70* e-Cash Reward



200

*T&C Apply

Open account and trade now

UP TRENDING STOCKS

FRIDAY AUGUST 11 2023 Invest | 12

Price & Volume Distribution Charts (Over 5 trading days as at Yesterday)

DEFINITION: Stocks with Technical Analysis showing Bullish Momentum and Price Uptrend

CHART GUIDE: Volume Distribution Chart is a statistical interpretation of the current sentiment on each stock in graphical format. The highest bar categorized as >150k is likely to be traded by institutions or super dealers, while the lowest bar categorized as <15k usually represents retail investors. "Buy Up" refers to more buyers snatching up the lots queued at selling price. "Sell Down" refers to sellers selling their shares to the buying <u>queue</u>.



ShareInvestor WebPro > Screener > Market Screener (FA & TA) > select BURSA > add criteria A. Criteria > click Add Criteria

Fundamental Analysis Conditions tab >select (i) Revenue
Technical Analysis Conditions tab select (ii) Moving Average Below Close
Technical Analysis Conditions tab select (iii) Average Volume
Prices & Other Conditions tab > select (iv) Last Done Price

Technical Analysis Conditions tab select (v) Moving Average Below Close
Technical Analysis Conditions tab select (v) Moving Average Bullish Crossover **B. Conditions** 1. Revenue - select (more than) type (1) for the past select (1) financial year(s)

- Moving Average Below Close select (MA) type (20) below close price for type (1) days
 Average Volume - type (5) days average volume type (10000) lots
- 4. Last Done Price select (more than) type (0.3) 5. Moving Average Below Close - select (MA) type (10) below close price for type (1) days

6. Moving Average Bullish Crossover - select (MA) type (5) crossed above select (MA) type (10)

> click Save Template > Create New Template type (Non-Shariah Up-Trending Stocks) > click Create Click Save Template As > select Non-Shariah Up Trending Stocks > click Save

Technical Analysis

> click Screen Now (may take a few minutes) Sort By: Select (Vol) Select (Desc)

Mouse over stock name > Charts > click C² Charts tab or Volume Distribution

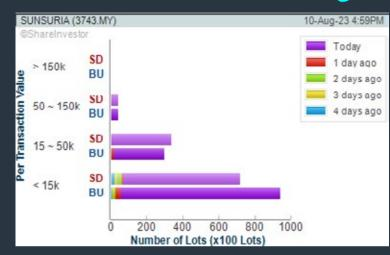
Analysis

Analysis

Analysis

SUNSURIA BERHAD (3743) C² Chart

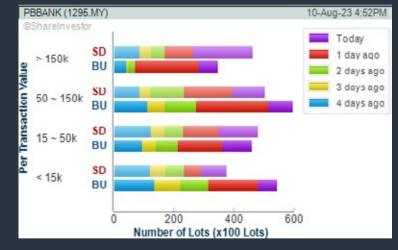




PUBLIC BANK BHD (1295)

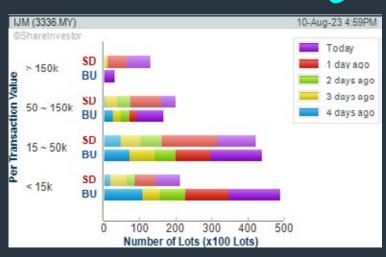
C² Chart





IJM CORPORATION BHD (3336)





Disclaimer: The information on this page is provided as a service to readers. It does not constitute financial advice and/or any investment recommendations. Past performance is not indicative of future results. We assume no liability for damages resulting from or arising out of the use of such information. It would be best if you did your own research to make your personal investment decisions wisely or consult a licenced investment advisor.



FRIDAY AUGUST 11 2023

FREE



English

Beginner/Intermediate

Equities/Derivatives

Demand & Supply Trading Strategy

16 Aug 2023 8.30 pm – 9.30 pm

Kelvin Yap

LEARNING POINT:

- Understanding the big boys' real resistance & support
- Identify demand & supply in 5 mins chart
- Identify entry & take profit signals

REGISTER NOW

VALUE STOCKS

Price & Total Shareholder Return (as at Yesterday)

DEFINITION: Share price of a company trading at a lower price as compared to its fundamentals (FA) such as financial performance and dividend, allowing it to be attractive to value investors.

CHART GUIDE: Total Shareholder Return (TSR) combines share price appreciation and dividend distributions paid to show the total return to the shareholder expressed as a percentage.



ShareInvestor WebPro > Screener > Market Screener (FA & TA) > select BURSA > add criteria A. Criteria

> click Add Criteria · Fundamental Analysis Conditions tab (i) Price Earnings Ratio · Fundamental Analysis Conditions tab >select (ii) CAGR of Net Earn-

• Fundamental Analysis Conditions tab >select (iii) Net Debt To Equity • Fundamental Analysis Conditions tab >select (iv) Return On Equity

B. Conditions

- 1. Price Earnings Ratio select (less than) type (15) times now 2. CAGR of Net Earnings - select (more than) type (10) % for the
- past type (3) financial year(s)
- 3. Net Debt To Equity select (less than) type (1) for the past
- select (1) financial year(s) 4. Return On Equity (ROE) – select (more than) type (10) % for the
- past select (1) financial year(s)

> click Save Template > Create New Template type (Value Stock) > click Create > click Save Template as > select Value Companies >

- click Save > click Screen Now (may take a few minutes)
- Sort by: Select (PE Ratio) Select (Ascending)
- > Mouse over stock name > Factsheet > looking for Total Shareholder Return

EDELTEQ HOLDINGS BERHAD (0278.MY)



EDELTEQ (0278.MY) fotal Shareholder Return Period Total Shareholder Return Dividend Capital Received Appreciation 5 Days -0.035 -6.09% -12.90% Short Term Return 10 Days -0.080 -0.135 -20.00 % 20 Days

SUNMOW HOLDING BERHAD (03050)

C² Chart



SUNMOW (03050.MY) Divident Canital Total Quarabolder Deturn Period Received Appreciation 5Days 0.300 25.00% Short Term Return 10 Days -110) 485 20 Days -140 -333 +132.10 % 3 Months +).(7) Medium Term Return 6 Norths +161 +130.77% 163 0.45% 1Yar +70.45% Annualised Return Amualised

SCGM BHD (7247)

C² Chart





Period		Dividend Capital Received Appreciation		Total Shamholder Retarn	
	\$ Days		+0.010		+1215
Short Term Return	10 Days	× .	+0.000	1	-1213
	31 Days	×.	-0.629	1	(3.48%
	3 Months		-0.620		4.43
Medium Term Return	6 Months	22	405	-	-12.90 %
	1 Visar	- 20	-0.429		0.48%
	2 Years	0.051	+0.000	-	+14,345
Long Term Return	3 Years	0.125	4194	-	492%
	5 Years	0.173	+0 183		46.419
Annualised Return	Annualised	- 22	1. C		+13.26 5

Disclaimer: The information on this page is provided as a service to readers. It does not constitute financial advice and/or any investment recommendations. Past performance is not indicative of future

Analysis

Analysis



Fundamental Analysis



What's new on WebPro (Stable Release 12.1.0)

In our effort to keep our platform at the forefront of trading technology, we have added on some new features onto our C2 Chart in WebPro

ADDITIONAL NEW FEATURES:

- Anchor selector for AVWAP, PVAT, and PAV indicators
- -O Volume profile indicator by date range
- Moving Average Cross indicator
- Guppy Multiple Moving Average (GMMA) indicator
- GoNoGo Trend Signal indicators
- SignallQ

So what are you waiting for? Head to our platform today and check out our new trading chart features and indicators. We're confident that you'll love the improvements we've made and that they'll help you become a more successful trader.

Click here to start your 9 days FREE trial (Valued at RM10)



<u>GROWTH STOCKS</u>

Price & Total Shareholder Return (as at Yesterday)

DEFINITION: Company revenue is growing and making good quality of earnings with positive Free Cash Flow.

CHART GUIDE: Total Shareholder Return (TSR) combines share price appreciation and distributions paid to show the total return to the shareholder expressed as a percentage.



ShareInvestor WebPro > Screener > Market Screener (FA & TA) > select BURSA > add criteria

2. Fundamental Analysis Conditions tab >select (vi) Total Share-

Quality of Earnings, (v) Total Shareholder Returns,

- financial year(s) 1. Fundamental Analysis Conditions tab >select (i) Free Cash Flow, (ii) Revenue Growth, (iii) Gross Profit (Earnings) Margin, (iv)
 - 2.Revenue Growth select (more than) type (1) for the past select (1) financial year(s) 3.Gross Profit (Earnings) Margin - select (more than) type (30) % for

B.Conditions (Criteria Filters)

the past select (1) financial year(s) 4. Quality of Earnings - select (more than) type (1) for the past select

1.Free Cash Flow - select (more than) type (1) for the past select (1)

- (1) financial year(s) 5.Total Shareholder Return – select (more than) type (5) % for the
- past select (3) financial year(s) 6.Total Shareholder Return – select (more than) type (5) % for the past select (5) financial year(s)

- > click Save Template > Create New Template type (Growth Companies) > click Create > click Save Template as > select Growth Companies > click Save
- > click Screen Now (may take a few minutes) > Sort By: Select (Revenue Growth) Select (Desc)
- > Mouse over stock name > Factsheet > looking for **Total Shareholder Return**

Analysis



A.Criteria

> click Add Criteria

holder Returns > click Add Criteria



FOCUS POINT HOLDINGS BERHAD (0157)



MEGA FIRST CORPORATION BHD (3069)



Period		Dividend Received	Capital Appreciation	Total Shareholder Retarn	
	5 Days	4	+0.105	-	40.95
Short Term Return	10 Days		+0.105	-	-94.94%
	20 Days	3	+0 100		+22.73%
Medium Tomn Roturn	3 Months	- Q.	4.010	1	485
	6 L/onths		4000	-	-27.03 %
	1 Year		4679		-8145
Long Town Retarn	2 Years		+0.053		+10.85 %
	3 Yisans	8 030	+0.333	-	(15.363
	\$ Years	8.140	+0.052		+29.62 N
Annualised Return	Arrasised			1	-6.05

Analysis

Feriad		Dividend Capital Received Agorectation		Total Shareholder Retarn	
	5 Days	×	4010		420%
Short Term Raturn	10 Days	(*)	0.5		85
	20 Days	- Si	+0.005		-4.90 5
	3 Wonths	- 18	+0.050		-6.67 %
Medium Torm Return	6 Months	(?).	4150		46.79%
	1 Year	942 1	+0.275		-62.38 %
	2 Years	28	+0.279	1 A A A A A A A A A A A A A A A A A A A	+63.65 %
Long Term Return	3 Years		+0.605		4010.261
	5 Years	0.035	+0.732		+9127.94
Annualised Return	Annualised	×.			+65.13%

Period		Dividend Capital Received Appreciation		Total Shareholder Retarn	
	\$ Days	× .	-0.096	1	-2345
Short Torm Roturn	10 Days	8	-0.110	1 C	-0.37%
	30 Days	8	+0 176		+6.24 %
	3.Months	× 1	4.620	1	494
Veclum Term Return	6 Months		4 240		-685
	Tribar	¥.	4670	4	2.00 %
	2 Years	0.052	4.250		8.00 %
Long Term Return	3 Years	0.253	+0.005		-7.67 1
	5 Years	0.290	+1.05		+108.31
Annualised Return	Annusland			-	+15.82*

Disclaimer: The information on this page is provided as a service to readers. It does not constitute financial advice and/or any investment recommendations. Past performance is not indicative of future



Fundamental Analysis

BURSASTATION Professional

FRIDAY AUGUST 11 2023

Stock Scanning

→Technical Analysis
 (TA) Market Scanner
 →Fundamental Analysis
 (FA) Market Scanner

Monitoring

→Portfolio →Stock Alerts →Price Spread Calculator

Market Data

Invest |17

➡Equities➡Derivatives

Charts

 →Intraday Charts
 →Interactive Charts
 →Historical Charts
 →Volume Distribution Charts Be The Intelligent Investor

Analyse.

Scan.

Chart.

Fundamentals

→Factsheets
 →Financials
 →Insider Trades



- →Streaming Prices
- →Time & Sales
- →Trade Summary Matrix
- →Quote Movements
- <u>→5 Levels Market Depth</u>
- Historical Price Download

Brought to you as a collaborative effort by ShareInvestor and Bursa Malaysia, **BursaStation Professional** is designed with you, the user, in mind, as a user-friendly yet full of powerful features that will appeal to investors/traders who need instant access to fundamental, technical, and trading data, anytime, anywhere. **BursaStation Professional** is a state-of-the-art Stock Market Tracker with Charting Software that places in your hands the power to make better investment decisions.

CLICK HERE TO START YOUR 14-DAYS FREE TRIAL

DIVIDEND STOCKS

select BURSA > add criteria

A. Criteria > click Add Criteria

Equity

(Historical)

holder Returns

holder Returns

Dividend Per Share

Price & Total Shareholder Return (as at Yesterday)

DEFINITION: Company is paying out dividend with low or moderate leverage.

ShareInvestor WebPro > Screener > Market Screener (FA & TA) >

• Fundamental Analysis Conditions tab >select (i) Dividend Yield

• Fundamental Analysis Conditions tab >select (iii) Total Debt To

• Fundamental Analysis Conditions tab >select (iv) Total Share

Fundamental Analysis Conditions tab >select (v) Total Share

· Fundamental Analysis Conditions tab / >select (vi) CAGR of

Fundamental Analysis Conditions tab >select (ii) Dividend Payout

CHART GUIDE: Total Shareholder Return (TSR) combines share price appreciation and distributions paid to show the total return to the shareholder expressed as a percentage.



B. Conditions (Criteria Filters)

- 1. Dividend Yield select (more than) type (1) % for the past select (1)
- 2. Dividend Payout (Historical) select (between) type (0.5) to type (1) times for the past select (1) financial year(s) 3. Total Debt to Equity - select (less than) type (1) for the past select
- (1) financial year(s) 4. Total Shareholder Return - - select (more than) type (5) % for the
- past select (3) financial year(s) 5. Total Shareholder Return - - select (more than) type (5) % for the past select (5) financial year(s)
- 6. CAGR of Dividend Per Share - select (less than) type (30) % for the past select (5) financial year(s) 7. CAGR of Dividend Per Share - – select (more than)
- type (1) % for the past select (5) financial year(s) > click Save Template > Create New Template type
- (Dividend Companies) > click Create > click Save Template as > select Dividend Companies >
- click Screen Now (may take a few minutes) > Sort By: Select (Dividend Yield) Select (Desc)
- > Mouse over stock name > Factsheet > looking for Total Shareholder Return





SHAREINVESTOR

WEBPR

step-by-step

GUIDE



FORMOSA PROSONIC INDUSTRIES (9172) C² Chart



GAS MALAYSIA BERHAD (5209)

C² Chart



Pelad		Dividend Received	Capital Appreciation	Total Dransholder Return	
	5 Dejs	÷.			
Port Term Return	Nº Days	- 25	2		
	21 Days	92	+0.085		-9.72 1
	31Rxths	- 10 - 10 - 10 - 10 - 10 - 10 - 10 - 10	4305		4315
Medium Term Return	6 Months	2	-0.125	4	-3.47%
	1 lihar	QI.	40.015		42.815
Long Term Rature	21603	0.055	0.110		40%
	3 16915	0.178	+8.235	-	-38.64 1
	\$ Vers	0.355	406		+133.30*
Annualised Return	Annualised	×			+18.47 1





Fundamental Analysis

TUTORIAL VIDEO

Disclaimer: The information on this page is provided as a service to readers. It does not constitute financial advice and/or any investment recommendations. Past performance is not indicative of future

Annualised Return

American

FRIDAY AUGUST 11 2023 Invest | 19

MAKE BETTER TRADING STRATEGIES with SHAREINVESTOR STATIONS

8 Markets Data A

 Get access to data from Bursa, NYSE, Nasdaq, HKEX, SGX, IDX, SET & ASX

 \odot

0

..........

Intraday Data

- Market Depth
- Trade Summary Matrix & Chart
- Times & Sales
- Intraday Market Ticker

0

Market Screener

- 96 criteria ranging from FA,
- TA, Consensus Estimate
- Real-time Data

0 0 0

Technical Analysis

Fundamental Analysis

Financial Analysis Statement

- Profit & Loss
- Balance Sheet
- Cash Flow Statement
- More than 20 Financial Ratios
- Dividend Analysis

Start your 18 days FREE trial now (Valued at RM82)



0

Dynamic Chart

- Candlestick Pattern Recognition
- 111 Indicators

0

- > 39 Drawing Tools
- ▶ Performance Comparison Chart

Power Frame

 Combining few Dynamic Charts together with intraday information in one frame

 \odot

FactSheet

- Key Stock Information
- Ownership
- Consensus Estimates
- Annual Report
- Historical Price
- Insider Trades

BROKERS' CALL

FRIDAY AUGUST 11 2023

Week: 4 Aug 2023 - 10 Aug 2023	3		More Bro	okers' Call
AMINVESTMENT BANK	See More	Call	Target Price	Release Date
Lee Swee Kiat Group Berhad (8079)		BUY	RM1.27	09 Aug 2023
Sunway Berhad (5211)		BUY	RM2.4	04 Aug 2023
TSH Resources Berhad (9059)		HOLD	RM1.05	07 Aug 2023
UEM Sunrise Berhad (5148)		HOLD	RM0.46	08 Aug 2023
ΑΡΕΧ	See More	Call	Target Price	Release Date
Hartalega Holdings Berhad (5168)		SELL	RM1.61	10 Aug 2023
Maxis Berhad (6012)		BUY	RM4.44	10 Aug 2023
CGS CIMB	See More	Call	Target Price	Release Date
Muhibbah Engineering (M) Bhd (5703)		ADD	RM0.90	07 Aug 2023
				J
KENANGA	See More	Call	Target Price	Release Date
Bumi Armada Berhad (6793)		OUTPERFORM	RM0.62	10 Aug 2023
Dialog Group Berhad (7277)		OUTPERFORM	RM3.10	09 Aug 2023
P.I.E. Industrial Berhad (7095)		OUTPERFORM	RM3.610	08 Aug 2023
MALACCA SECURITIES	See More	Call	Target Price	Release Date
Hartalega Holdings Berhad (5168)		HOLD	RM2.05	10 Aug 2023
Malaysia Smelting Corporation Berhad	(5916)	HOLD	RM2.20	09 Aug 2023
MIDF	See More	Call	Target Price	Release Date
Fraser & Neave Holdings Bhd (3689)		BUY	RM33.50	04 Aug 2023
Maxis Berhad (6012)		NEUTRAL	RM4.08	10 Aug 2023
Sunview Group Berhad (0262)		BUY	RM1.32	08 Aug 2023
Tasco Berhad (5140)		BUY	RM1.60	07 Aug 2023
UOB KAYHIAN	See More	Call	Target Price	Release Date
Jaya Tiasa Holdings Bhd (4383)		BUY	RM0.94	08 Aug 2023
Muhibbah Engineering (M) Bhd (5703)		BUY	RM0.85	09 Aug 2023

Disclaimer: Inve\$t does not accept any liability whatsoever for any direct, indirect or consequential losses (including loss of profit) or damages that may arise from the use of information or opinions in this publication. The information and opinions in Inve\$t are not to be considered as an offer to sell or buy any of the securities discussed. Opinions expressed are subject to change without notice. The Brokers may, from time to time, have interests or positions in the securities mentioned. For the full report on each item listed on this page, please visit https://www.shareinvestor.com/my/brokers_call.







making places multifunctional





LONG COMPANIES

FRIDAY AUGUST 11 2023



╘

ShareInvestor WebPro > Screener > Predefined TA Screens > select market BURSA > Most Long Signals > click Scan Results or mouse over each company

system showing a higher probability of bullish sentiment on the share price.

PLS PLANTATIONS BERHAD (9695.MY)

DEFINITION: Top 10 stocks with Technical Analysis plus Pattern Matching by 60 pre-defined indicators by the

PLS								
Price updated at 10 Aug 2023 16:50								
Last: 0.980	Change: -0.020			Volume: 20,174				
Last: 0.900	Change (%): -2.00			Range: 0.975 - 1.000				
TA Scanner Results based on historical data up to 10 Aug 2023								
Conditio	on	Signal		Explanation				
Bollinger Band: Bullish Long Term Volatility Breakout and Trending		Long	banc 2. Vo	lose price above upper bollinger I(33,1). Jlume above average volume(50). rerage volume(50) is above				

		300,000."
Bollinger Band: Bullish Short Term Volatility Breakout and Trending	Long	 "1. Close price above upper bollinger band(33,1). 2. Volume above average volume(10). 3. Average volume(10) is above 300,000."
Bollinger Band: High Above Upper Bollinger Band	Neutral	"1. High above upper bollinger band(14,2). 2. Average volume(5) is above 100,000."
Candlestick: Bullish Engulfing	Long	Bullish: Engulfing
Donchian Channels: High Above Upper Donchian Channels	Long	High crossed above the upper Donchian Channel(14,4)
MA: Short Term Bullish Moving Average Crossover	Long	MA(10) crossed above MA(15) within the last 1 day.
MACD: Bullish MACD Crossover	Long	"1. MACD(12,26) diff line crossed above the MACD(12,26) signal line.2. MACD Histogram(12,26) is above 0."
Volume: Consecutive Days Of Increasing Average Volume	Long	"1. Average Volume(20) has been increasing over the last 2 weeks. 2. Average volume(20) is above 100000"

M ADVENTA BHD (7191.MY)

ADVENTA

Price updated at 10 Aug 2023 16:56

Last: 0.480	Change: -0.010			Volume: 236	
	Change (%): -2.04			Range: 0.480 - 0.490	
TA Scanner Results based on historic			cal data	up to 10 Aug 2023	
Condition	1	Signal		Explanation	
DM: Bullish Directi Movement	onal	Long	-DI(14) crossed below +DI(14)		
	1A: Short Term Bullish Long Ioving Average Crossover		MA(10) crossed above MA(15) within the last 1 day.		
Stochastic: Fast S Buy Signal	tochastic	Long	 "1. Fast Stochastic(15,5) %K crossed above 20. 2. Fast Stochastic(15,5) %K 1 day ago was below 20 for the last 5 days. 3. Average volume(30) is above 50000" 		
Williams %R: Bullis Williams %R	sh	Long	"1. Williams %R(26) between -80 and -100. 2. Average volume(5) is above 100,000."		

ARTRONIQ BERHAD (0038.MY)

ARTRONIQ

Price updated at 10 Aug 2023 16:50

0 775	Change: +0.005			Volume: 152,355			
Last: 0.775	Change	(%): +0	.65	Range: 0.765 - 0.775			
TA Scanner Results based on historical data up to 10 Aug 2023							
Condition	Condition Signal			Explanation			
Accumulation Dist Bullish Accumulat Distribution				ulation distribution increasing for t 7 days			
	AA: Short Term Bullish Long MA(10) Moving Average Crossover last 1) crossed above MA(15) within the lay.				

	PERTAMA DIGITAL BERHAD (8532.MY)
--	-------------------------------------

PERTAMA

Price updated at 10 Aug 2023 16:59							
	Change: -C	080.		Volume: 18,533			
Last: 3.060	Change (%): -2.55		2	Range: 3.020 - 3.150			
TA Scanner Results based on historical data up to 10 Aug 2023							
Condition		Signal		Explanation			
Condloatick: Pullic	h Engulfing	Long	Dullio				

Candlestick: Bullish Engulfing	Long	Bullish: Engulfing
Candlestick: Bullish Hammer	Long	Bullish: Hammer
MA: Short Term Bearish Moving Average Crossover	Short	MA(10) crossed below MA(15) within the last 1 day.
Volume: 10 Days large value Buy Up trade	Long	 "1. 150K value Buy Up greater than Sell Down by 20% for 10 days. 2. 50K-100K value Buy Up greater than Sell Down by 20% for 10 days. 3. Average volume(10) is above 1000000"
Volume: 5 Days large value Buy Up trade	Long	 "1. 150K value Buy Up greater than Sell Down by 20% for 5 days. 2. 50K-100K value Buy Up greater than Sell Down by 20% for 5 days. 3. Average volume(10) is above 1000000"
Volume: Consecutive Days Of Decreasing Average Volume	Short	"1. Average Volume(20) has been decreasing over the last 2 week. 2. Average volume(20) is above 50000"
Williams %R: Bearish Williams %R	Short	"1. Williams %R(26) between 0 and -20. 2. Average volume(5) is above 100,000."

LINGKARAN TRANS KOTA HOLDINGS (6645.MY) **M**

LITRAK

Price updated at 08 Aug 2023 16:50

Last: 0.005	Change: -			Volume: -	
Last: 0.005	Change (%): -			Range: 0.005 - 0.005	
TA Scanner Results based on historical data up to 10 Aug 2023					

Condition	Signal	Explanation
Bollinger Band: High Above Upper Bollinger Band	Neutral	"1. High above upper bollinger band(14,2).
		2. Average volume(5) is above 100,000."
DM: Bullish Directional Movement	Long	-DI(14) crossed below +DI(14)
Donchian Channels: High Above Upper Donchian Channels	Long	High crossed above the upper Donchian Channel(14,4)
MA: Short Term Bullish Moving Average Crossover	Long	MA(10) crossed above MA(15) within the last 1 day.
MACD: Bullish MACD Crossover	Long	"1. MACD(12,26) diff line crossed above the MACD(12,26) signal line. 2. MACD Histogram(12,26) is above 0."
Price: New 52 Week High	Long	"1. Stock reach a new 52 week high. 2. Average volume(30) is above 50000."

Disclaimer: The information on this page is provided as a service to readers. It does not constitute financial advice and/or any investment recommendations. Past performance is not indicative of future results. We assume no liability for damages resulting from or arising out of the use of such information. It would be best if you did your own research to make your personal investment decisions wisely or consult a licenced investment advisor.

Volume: 10 Days large value Buy Up trade	Long	 "1. 150K value Buy Up greater than Sell Down by 20% for 10 days. 2. 50K-100K value Buy Up greater than Sell Down by 20% for 10 days. 3. Average volume(10) is above 1000000"
Volume: 5 Days large value Buy Up trade	Long	 "1. 150K value Buy Up greater than Sell Down by 20% for 5 days. 2. 50K-100K value Buy Up greater than Sell Down by 20% for 5 days. 3. Average volume(10) is above 1000000"
Williams %R: Bearish Williams %R	Short	"1. Williams %R(26) between 0 and -20. 2. Average volume(5) is above 100,000."



P.I.E. INDUSTRIAL BHD (7095.MY)

PIE

Price updated at 10 Aug 2023 16:54

Last: 2.940	Change: +0.150	Volume: 10.307			
Last: 2.940	Change (%): +5.38	Range: 2.800 - 2.950			
TA Scanner Results based on historical data up to 10 Aug 2023					

······································			
Condition	Signal	Explanation	
Candlestick: Bullish Engulfing	Long	Bullish: Engulfing	
DM: Bullish Directional Movement	Long	-DI(14) crossed below +DI(14)	
MACD: Bullish MACD Crossover	Long	"1. MACD(12,26) diff line crossed above the MACD(12,26) signal line. 2. MACD Histogram(12,26) is above 0."	
Parabolic SAR: Bearish Parabolic SAR Reversal	Neutral	"1. Parabolic SAR 1 day ago above close price 1 day ago for the last 5 days. 2. Parabolic SAR below close price"	
Stochastic: Fast Stochastic Buy Signal	Long	 "1. Fast Stochastic(15,5) %K crossed above 20. 2. Fast Stochastic(15,5) %K 1 day ago was below 20 for the last 5 days. 3. Average volume(30) is above 50000" 	

CELCOMDIGI BERHAD (6947.MY)

CDB

Price updated at 10 Aug 2023 16:58				
Last: 4.400	Change: -0.040	Volume: 21,622		
Last: 4.400	Change (%): -0.90	Range: 4.340 - 4.410		

TA Scanner Results based on historical data up to 10 Aug 2023

TA Scanner Results based of historical data up to 10 Aug 2025				
Condition	Signal	Explanation		
Bollinger Band: Bullish Long Term Volatility Breakout and Trending	Long	"1. Close price above upper bollinger band(33,1).2. Volume above average volume(50).3. Average volume(50) is above 300,000."		
Bollinger Band: Bullish Short Term Volatility Breakout and Trending	Long	"1. Close price above upper bollinger band(33,1).2. Volume above average volume(10).3. Average volume(10) is above 300,000."		
Bollinger Band: Low Below Lower Bollinger Band	Neutral	"1. Low below lower bollinger band(14,2). 2. Average volume(5) is above 100,000."		
Candlestick: Bullish Engulfing	Long	Bullish: Engulfing		
DM: Bullish Directional Movement	Long	-DI(14) crossed below +DI(14)		
MA: Medium Term Bullish Moving Average Crossover	Long	MA(25) crossed above MA(50) within the last 1 day.		
Volume: 10 Days large value Sell Down trade	Short	 "1. 150K value Sell Down greater than Buy Up by 20% for 10 days. 2. 50K-100K value Sell Down greater than Buy Up by 20% for 10 days. 3. Average volume(10) is above 1000000" 		
Williams %R: Bearish Williams %R	Short	"1. Williams %R(26) between 0 and -20. 2. Average volume(5) is above 100,000."		

KYM HOLDINGS BHD (8362.MY)

KYM

Price updated at 10 Aug 2023 16:52

	Last: 0.510	Change: -0.010			Volume: 365	
		Change	(%): -1 .	92	Range: 0.510 - 0.520	
	TA Scanner Results based on historical data up to 10 Aug 2023					
Condition		Signal	Explanation			
	Bollinger Band: High Above Upper Bollinger Band		Neutral	"1. High above upper bollinger band(14,2) 2. Average volume(5) is above 100,000."		
	Donchian Channels: High Above Upper Donchian Channels		Long	High crossed above the upper Donchian Channel(14,4)		
	MA: Bullish Price Crossover		Long	within the contract of the con	e price crossed above MA(40) ne last 1 day. ous day close price is below the for the last 5 days"	

CYL CORPORATION BHD (7157.MY)

CYL

Price updated at 10 Aug 2023 16:29

Last: 0.545	Change:	-0.010		Volume: 2,032
Last: 0.343	Change (%): -1.80		30	Range: 0.545 - 0.555
TA Scanner Results based on historical data up to 10 Aug 2023				
Condition		Signal	Explanation	
Bollinger Band: Bu Short Term Volatil Breakout and Tren	ity	Long	band(3 2. Volu	se price above upper bollinger 3,1). me above average volume(10). age volume(10) is above 300,000."
Bollinger Band: High Above Upper Bollinger Band		Neutral	"1. High above upper bollinger band(14,2). 2. Average volume(5) is above 100,000."	
Donchian Channel Above Upper Donc Channels	•	Long		rossed above the upper Donchian el(14,4)
MACD: Bullish MACD Crossover		Long	 "1. MACD(12,26) diff line crossed above the MACD(12,26) signal line. 2. MACD Histogram(12,26) is above 0." 	
Volume: Volume S	pike	Long	averag 2. Volu	ume is more than 500% above e volume(10). me above 200000. e price above 0.10"

MESTRON HOLDINGS BERHAD (0207.MY)

MESTRON

Price updated at	10 Aug 20	023 16:56			
Last: 0.435 Change: Change		: -		Volume: 124,800	
		(%): -		Range: 0.425 - 0.445	
TA Scanner Resu	lts based	on histori	cal data	a up to 10 Aug 2023	
Condition		Signal	Explanation		
Accumulation Dis Bullish Accumulat Distribution		Long	1	nulation distribution increasing for t 7 days	
Bollinger Band: Bu Long Term Volatil Breakout and Trer	ity	Long	band(3 2. Volu	se price above upper bollinger 33,1). Ime above average volume(50). rage volume(50) is above 300,000."	
Bollinger Band: Bullish Short Term Volatility Breakout and Trending		Long	 "1. Close price above upper bollinger band(33,1). 2. Volume above average volume(10). 3. Average volume(10) is above 300,000." 		
Bollinger Band: Hi Upper Bollinger Ba		Neutral		h above upper bollinger band(14,2). rage volume(5) is above 100,000."	
Donchian Channe Above Upper Done Channels		Long		rossed above the upper Donchian el(14,4)	
MA: Short Term Bullish Moving Average Crossover		Long	MA(10) crossed above MA(15) within last 1 day.		
Crossover the MACD(12		CD(12,26) diff line crossed above ACD(12,26) signal line. CD Histogram(12,26) is above 0."			
Parabolic SAR: Be Parabolic SAR Rev		Neutral	price 1	abolic SAR 1 day ago above close day ago for the last 5 days. abolic SAR below close price"	

Disclaimer: The information on this page is provided as a service to readers. It does not constitute financial advice and/or any investment recommendations. Past performance is not indicative of future results. We assume no liability for damages resulting from or arising out of the use of such information. It would be best if you did your own research to make your personal investment decisions wisely or consult a licenced investment advisor.

MACD: Bullish MACD Crossover	Long	"1. MACD(12,26) diff line crossed above the MACD(12,26) signal line. 2. MACD Histogram(12,26) is above 0."
Parabolic SAR: Bearish Parabolic SAR Reversal	Neutral	"1. Parabolic SAR 1 day ago above close price 1 day ago for the last 5 days. 2. Parabolic SAR below close price"
RSI: Short Term RSI 50 Bullish Crossover	Long	 "1. RSI(20) crossed above 50 within the last 1 day and RSI(20) 1 day ago below 50 for the last 5 days. 2. Volume above average volume(125). 3. Average volume(5) is above 100,000."
Volume: Volume Spike	Long	"1. Volume is more than 500% above average volume(10).2. Volume above 200000.3. Close price above 0.10"



daythreed

Invest |24

How Daythree Digital Berhad fast tracked growth with innovation and technology

Raymond talks about his first entrepreneurial journey, how he took a team of 100+ people, and bootstrapped the company into a listed, tech-based venture. Representation of the nation's biggest brands and the bourse's blue-chip counters.

Daythree debuted on the ACE Market in July at 65sen a share, 116% premium above its initial public offering (IPO) price of 30 sen a share. The listing raised RM33.1 million largely to finance its working capital needs, office expansion and to grow the business.

How did it all begin? After a stint in accounting at one of the 'Big 4s' and a career in IT industry, Raymond saw an opportunity to embark on an entrepreneurial journey. While in IT, he observed how the emerging technology had the potential to revolutionise the shared services industry, and he was eager to lead the charge in Malaysia. Through a management buyout in 2016, he started Daythree, inheriting a telemarketing company with a staff of about 100. Call it beginner's luck or a stroke of mastery, in just seven years, Raymond grew that company



into a listed, 2,000-staffed Global Business Services (GBS) provider with plans to grow further.

Home-grown and proudly so, Daythree, in Raymond's words, 'is in the business of managing the service journey of our customers' customers.' In the past, businesses used to delegate routine, repetitive, process-oriented tasks to shared service centres. Over time, these centres have transformed into what we now know as GBS.

"In the past, things at the

I was looking for a name for my company, and realised this was the third phase of my career. After being an accountant for nearly a decade, and being in the IT industry for another decade, this was my attempt at entrepreneurship. So Daythree, the third phase in my work life.

contact centres were very transactional. A customer wants a SIM card, we inform the telco. Today, we manage the entire journey, from the point of request for the SIM card to tracking its journey to the customer, right to the point when the customer physically inserts it into their phone," he explained.

The primary role of GBS has consistently been to enhance operational effectiveness and generate cost advantages. However, GBS has now taken on an additional role as the driving force behind overall business transformation, and as technology evolves, digitalisation takes on an added dimension. Larger, services driven organisations increasingly turn to GBS for assistance in implementing innovations, automation, enriched and sophisticated services, and novel work methodologies. In essence, GBS has evolved into more than just an efficiency hub; it has become a catalyst for broader business evolution, giving the company agility to respond quickly to their customer needs and industry changes. In Malaysia, the GBS industry is projected to grow from RM24.8 billion in 2023 to reach RM31.7 billion in 2027, representing a compound annual growth rate (CAGR) of 6.3% during this period.

The GBS industry is growing at a CAGR of about 6.3% per year, Daythree's growth rate is about 20% every year.

Tech enabled for advanced service offering

According to Raymond, with the huge amounts of data emerging from the both voice and non-voice customer interactions, data capture and processing requires technology. Daythree builds its own technology tools to manage all these processes.

Citing large amounts of data, the transactions are not only customer conversations, but entailed touch-points with buyers, suppliers, supply chain, stockists, courier companies and many more. The ability to capture and effectively process the data into useful information differentiates Daythree from its competitors.

Raymond notes that nascent technologies will spur the growth of the industry as GBS buyers want new ways of doing things - faster, cheaper and more efficient. The trajectory of Big Data teamed with the new technology gives rise to the importance of data capture and processing, or as Raymond puts it "how you give a story to that data."

"The tools we have today like Robotic Process Automation, generative AI, sentiment analysis, and blockchain are all new technologies coming in. We are moving into the new economy and everything is becoming digital. Even the country is talking about digitalisation. So larger companies are also looking at vendors and people like us who have the capabilities of managing the processes, and have digital tools," he told Inve\$t.

"If a client gives you a list of 10 people to sell their product to and only two buy, in the past the transaction ends there. Today you want to go back to that client and tell them why the other eight did not buy. This tells the client if they should tweak their marketing approach, change their pricing strategy or if the other eight had already contracted with another provider. This is the story we tell from the data," he added.

Daythree uses three internally developed tools to automate and streamline business processes – Saige, Daisy and Faith - all these intentionally carrying the alphabets 'a' and 'i' to represent the Al technology embedded in the applications.

Faith is an employee engagement, web-based application that facilitates internal communication to manage work and productivity efficiently, while Daisy allows for seamless and quick interaction between the customer and Daythree's Customer Experience (CX) executives. Saige is a business intelligence tool with integrated data analytics and reporting platform, embedded with AI digital assistant tool. It gathers data from every customer's interaction and captures it into one platform for analysis, interpretation, and recommendation for improvement.



Charting a growth path

Firmly rooted with 22 clients in Malaysia and a healthy profit of RM6.2 million for the financial year ended Dec 31, 2022, what's next for Daythree?

Raymond has set his sights on growth and expansion, after all isn't that what the IPO is all about? For most of its years in operation, Daythree has been bootstrapping, practising prudent financial management and reinvesting proceeds to grow the business. However, Raymond realises the potential in the market and is ready to expand.

The focus was to grow the business and drive the business first. So we never even had a dividend policy, but we see the need for one now and this is something in the making which we will announce soon.

"The IPO is also to give us brand

visibility and brand credibility, and this will catalyse our reach beyond Malaysia," he said.

Raymond elaborated that with access to client's proprietary data, it was important for the clients to know that Daythree as their GBS provider, has governance in place as this adds a layer of assurance for data protection.

At present, most of Daythree's client-base are Malaysian brands, while the brands on-boarded over the past twelve months are regional brands, reinforcing its focus to expand beyond national shores.

The largest outsourcers and demand for the GBS industry, according to Raymond are from North America, UK and Australia. While attracting clients from these regions are a priority, Daythree does not discount the possibility of setting up CX delivery centres in the region to take advantage of the cost arbitrage.

"We may have clients who want specialised language skillsets on a larger scale – then we are looking at expanding beyond Malaysia to other markets like Indonesia, Philippines, Vietnam and Thailand," he revealed.





Raymond emphasised that, in the end, conducting operations from Malaysia remained highly favourable because of the value creation combined with the cost advantage it offered. Additionally, the advantages of being situated in Malaysia stem from its position as a hub for the CX delivery industry, supporting an impressive array of 47 distinct languages and dialects. Notably, Malaysia has emerged as a worldwide CX focal point for prominent global new economy companies, many of which operate their Asia Pacific hubs from here.

Expanding while remaining competitive within its niche

During the previous financial year, a significant portion of Daythree's revenue, approximately 42%, originated from services offered within the energy and utilities sector, while 31% was attributed to the telecommunications and media segment. This effectively implies that over 70% of the income is concentrated within these two specific industries. Raymond, however, reassures that in the GBS industry, exhibiting deep mastery in one or two sectors is a means to establish expertise, especially considering the unique intricacies each vertical presents.

"I believe focusing on one or two segments demonstrates a commendable level of expertise. Certain industries demand a high level of technical proficiency. Acquiring mastery in specific verticals, particularly those encompassing intricate complexities like the energy sector, is beneficial. Being recognised for excellence in a few verticals is well-regarded within the industry and bolsters our reputation as a young and fast growing GBS company," he elaborated.

Raymond also envisions refining Daythree's expertise in existing sectors such as fintech and construction, along with an aspiration to extend into novel and emerging segments like e-commerce and retail, as well as the travel and leisure industries.

"We recently on-boarded a regional brand that provides online travel agency(OTA) support," he informed.

While Daythree is certainly committed to diversifying its clientele base, as a relatively new entrant in a mature industry, and a recently listed entity, the intention is to broaden its scope while still retaining a strong foothold in its core sectors.

Talent development at the heart of operations

A significant portion of Daythree's costs is allocated to personnel costs. Raymond points out that being a people-intensive industry, the

company places a strong emphasis on engaging and nurturing its staff. While the company does leverage bots and AI, the importance of human interaction in certain situations is still prioritised. For instance, when a traveller's baggage goes missing at the airport, they seek

We have established an independent training and development division, recognising that upskilling and reskilling are integral to our operations.



human assistance to address their concerns and frustrations.

According to Raymond, new hires undergo a comprehensive six to eight-week training program, followed by specialisation in the selected areas. While Daythree sees itself as a tech company infusing AI and automation into its services, it also sees the need to train its people to use these new tools and technologies, and to be more digital savvy. "Every staff is trained to be guided by the Daythree Way – Service from The Heart! This explains our service culture and the operating principles on how we grow together", said Raymond. "We strive to build trust for the brands we serve by delivering a connected experience with empathy and passion. We harness the power of data and innovation to provide impactful insights and deliver exceptional customer experience", he adds.

FRIDAY AUGUST 11 2023 Invest | 33

Based on this, the company's training consists of three core components beginning with building foundational skills, including soft skills and effective management. The second core skills it focuses on is equipping the new hires with the relevant technical expertise required to manage projects efficiently.

Finally, the third skill trained is to facilitate comfort and competence while working alongside nascent technologies such as software bots, a crucial aspect due to the extensive automation efforts.

Raymond stresses that employee retention holds paramount importance. Given the inherent challenges of handling customer interactions, the CX teams often face negativity, causing significant mental strain.

Apart from monetary incentives, Daythree conducts numerous activities, including celebrations of festivities, diverse cultures, and achievements. "Our staff engagement calendar of activities is aligned to the Sustainable Development Goals of the United Nations, including

promoting good health and well-being, and upskilling and reskilling our people."

"We have a People Happiness Manager, who ensures our CX'ers are happy and satisfied on the job. This is very important for us. We provide mentoring and counselling sessions to support them through challenges," he elaborated.

Viewing the GBS industry as an emerging potential industry We use a lot of automation, so it is crucial for our people to coexist and work with the bots. We put in a lot of training in this space.

for graduates seeking a career, Raymond notes that in some countries, it is a highly respected and encouraged pathway. He pointed out that the industry offers multiple career pathways for CX executives, from managerial positions, team leaders, quality assurance to training and development.

LIST ISLAMIC UNITS ON BURSA MALAYSIA, LOCAL FINANCIAL INSTITUTIONS **URGED – BURSA** CHAIRMAN

FRIDAY AUGUST 11 2023 Invest | 34

Bursa Malaysia Bhd chairman Tan Sri Abdul Wahid Omar is urging local financial institutions to list their Islamic banking subsidiaries on its exchange to add more shariah-compliant equity instruments to the market as there is a shortage in the financial services sector. He said that well-known local banks are categorised as conventional, despite a big portion of the businesses are now shariah compliant. Citing Maybank, CIMB, Public Bank and RHB Bank as examples, he said they remain categorised as conventional despite a portion of their

MARKET SENTIMENTS

business being shariah-compliant.

He was speaking at the Invest Shariah Conference 2023 organised by CGS-CIMB Securities Sdn Bhd when he told reporters that he would like to encourage these banks to list their Islamic banking subsidiary with a view to have more shariah-compliant equity instruments in the financial services sector.

He also noted that many of the banks operate on a leverage model, whereby their Islamic banking business is leveraging on their branch network, which includes their management team. Moreover, when a bank lists separately, it has to consider its minority shareholders and may encounter issues of related party transactions.

"That's why we have to start thinking about the possibility of other instruments, which will enable a portion of the equities to be traded on the shariah-compliant side and that's something that we have to talk about", he said. There is a need to think about designating some of the shares as shariah-compliant shares by ringfencing and earmarking income from the Islamic banking operations as a source for payment of the dividends," he added.

In terms of outlook, the general Islamic market is expected to be more positive in 2H2023 as global interest rates reach their peak during the period and the reversal of investment flows away from developed markets into emerging markets happens. That will mean that there will be more investments coming to the emerging markets, not just in Malaysia but also other ASEAN countries, such as Thailand and Indonesia. That will help support the market and when they come into the market, it will bolster not just the shariah-compliant equities but also the broader market.

Still space to improve range and depth of Shariahcompliant financial instruments – Bursa Investor Development Head

According to Bursa's Investor Development head Stephanie Tan, there is still space to improve the range and depth of shariah-compliant

MARKET SENTIMENTS

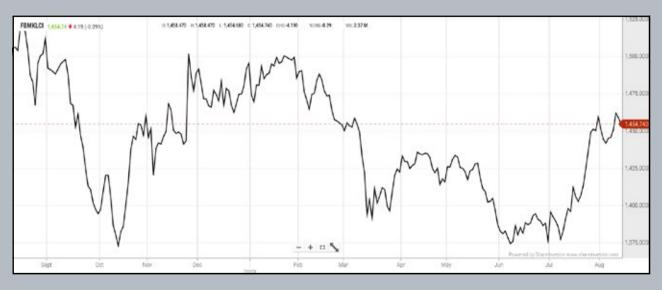
financial instruments to meet investors' demand. In order to meet the demands of the evolving market landscape, the need for modernisation becomes apparent as emerging asset classes, financial instruments and investment strategies present opportunities to thrive in this evolving environment.

Embracing a broader array of financial instruments - such as sukuk, Islamic ETFs and Islamic REITs – expands our access to diversified investment opportunities, enhances liquidity and accommodates varying risk profiles adding that 81.9% of the total market cap on Bursa is shariah-compliant as of June 2023. At the same time, the total market cap for the five Islamic REITs made up 43% of the 19 REITs listed on the exchange while there are six i-ETFs, making up 18.9% of the NAV of the 20 Exchange Traded Funds listed on Bursa.

The future for shariah investments appears exceedingly promising, due to the emergence and significance of shariah-compliant technological solutions.

EYE ON THE MARKETS

On Thursday (10Aug), the Ringgit closed at 4.5725 against the USD and 3.3955 to the Sing Dollar. On Monday (07Aug), the FBM KLCI opened at 1444.89. As at Thursday (10Aug) 5:00pm, the FBM KLCI was up 14.04 points at 1458.93. Over in US, the overnight Dow Jones Industrial Average closed up 52.79 points (+0.15%) to 35,176.15 whilst the NASDAQ added 15.97 points (+0.12%) to 13,737.99.



KLCI 1 Year Chart



REGIONAL MARKETS

Invest |37

Over 5 trading days



Price > Stock Prices
 Select Market: NASDAQ / NYSE / IDX / SET / HKEX / SGX (One bourse at a time)
 select Stocks Tab

ShareInvestor WebPro (www.shareinvestor.com/my)

select Ranking Top Gainers or Top Losers (Over 5 Trading Days)
 Mouse over Column Layout > select Edit Customs > select Name > select Last Done Price > select 5 Days Change > select 52 Weeks High > select 52 Weeks Low > Mouse Over Column Layout > select Custom

	NASDAQ (USD)														
	Top Gainers				Top Losers										
Name	Last Done	Change Over 5 Days	52 Weeks High	52 Weeks Low	Name L	Last Done	Change Over 5 Days	52 Weeks High	52 Weeks Low						
BOOKING HOLDINGS INC	3,223.190	+383.280	3,246.790	1,616.850	LIBERTY MEDIA CORPORATION (FWONK.NQ)	70.110	-1,661.198	1,840.789	66.010						
MERCADOLIBRE INC	1,387.060	+63.950	1,370.000	754.760	LIBERTY MEDIA CORPORATION (FWONA.NQ)	61.860	-1,472.719	1,653.269	62.930						
CELSIUS HOLDINGS INC	172.975	+29.615	157.280	78.248	LIBERTY MEDIA CORPORATION (LSXMA.NQ)	22.810	-108.910	181.040	22.500						
AXON ENTERPRISE INC	204.120	+27.020	229.950	109.310	LIBERTY MEDIA CORPORATION (LSXMK.NQ)	22.750	-108.570	180.800	22.240						
REGENERON PHARMACEUTICALS INC	793.010	+21.560	837.550	572.220	LIBERTY MEDIA CORPORATION (LSYMB NO)	26.670	-105 730	189 720	23 250						

				NYS	E (USD)					
	Top Gaine	ers			Top Losers					
Name	Last Done	Change Over 5 Days	52 Weeks High	52 Weeks Low	Name	Last Done	Change Over 5 Days	52 Weeks High	52 Weeks Low	
BERKSHIRE HATHAWAY INC	543,680.000	+10,080.000	556,117.000	393,012.250	NVR INC	6,119.330	-128.690	6,474.530	3,816.555	
TEXAS PACIFIC LAND CORPORATION	1,818.100	+206.870	2,739.000	1,266.210	CHIPOTLE MEXICAN GRILL	1,845.710	-77.210	2,175.010	1,344.050	
ELI LILLY AND COMPANY	521.340	+72.180	538.000	296.320	RESMED INC	177.130	-42.820	247.650	176.140	
DILLARDS INC	369.780	+31.740	417.860	245.000	INSPIRE MEDICAL SYSTEMS INC	246.750	-37.480	330.000	159.615	
WEST PHARMACEUTICAL SERVICES INC	400.250	+30.530	400.950	206.190	BIGLARI HOLDINGS INC	964.370	-32.964	1,058.500	597.000	

IDX (Rupiah)													
	Top Gain	ers			Top Losers								
Name	Last Done	Change Over 5 Days	52 Weeks High	52 Weeks Low	Name	Last Done	Change Over 5 Days	52 Weeks High	52 Weeks Low				
DIAN SWASTATIKA SENTOSA TBK	54,525.000	+3,500.000	56,050.000	31,700.000	GUDANG GARAM TBK	24,975.000	-1,000.000	30,050.000	16,500.000				
INDO TAMBANGRAYA MEGAH TBK	28,375.000	+1,200.000	45,650.000	22,125.000	DCI INDONESIA TBK	34,550.000	-900.000	39,200.000	33,500.000				
PABRIK KERTAS TJIWI KIMIA	7,525.000	+975.000	8,525.000	5,600.000	SEMEN INDONESIA (PERSERO)TBK	6,650.000	-575.000	8,276.972	5,625.000				
TRANSCOAL PACIFIC TBK	7,500.000	+750.000	11,025.000	5,875.000	TELEFAST INDONESIA TBK	1,780.000	-510.000	5,900.000	1,750.000				
CITRA BORNEO UTAMA TBK	3,350.000	+650.000	3,450.000	690.000	SIANTAR TOP	13,800.000	-500.000	16,900.000	6,800.000				

SET (Thai Baht)												
	Top Gainers				Top Losers							
Name	Last Done	Change Over 5 Days	52 Weeks High	52 Weeks Low	Name	Last Done	Change Over 5 Days	52 Weeks High	52 Weeks Low			
BH	246.000	+28.000	256.000	180.500	STANLY	191.000	-9.000	226.000	164.500			
BBL	174.500	+7.500	175.000	132.500	OHTL	474.000	-8.000	610.000	320.000			
PTTEP	166.500	+7.000	195.000	134.500	DELTA	105.500	-7.000	119.500	48.800			
КDН	96.000	+6.500	101.000	83.250	SCC	318.000	-6.000	366.000	300.000			
AEONTS	158.000	+6.000	208.000	151.500	NEW	89.000	-6.000	210.000	53.250			

HKEX (HKD)												
·	Top Gainers				Top Losers							
Name	Days High Low					Last Done	Change Over 5 Days	52 Weeks High	52 Weeks Low			
TRIP COM GROUP LTD	326.400	+21.000	330.200	159.800	TECHTRONIC INDUSTRIES CO	78.950	-18.000	110.500	68.650			
ORIENT OVERSEAS INT	134.900	+7.500	270.600	92.150	BYD COMPANY LIMITED (1211.HI	<) 259.400	-10.400	291.600	161.700			
ASCENTAGE PHARMA GROUP INTL	27.600	+5.000	34.450	11.240	BYD COMPANY LIMITED (81211.F	IK) 239.400	-9.800	255.800	228.400			
GAUSH MEDITECH LTD	43.000	+4.300	56.100	37.300	NIO INC	106.200	-9.600	175.000	57.600			
STAR CM HOLDINGS LIMITED	125.000	+4.000	132.000	32.550	MOG DIGITECH HOLDINGS LTD	89.700	-8.250	99.000	1.640			

SGX (SGD)												
	Top Gainers				Top Losers							
Name	Last Done	Change Over 5 Days	52 Weeks High	52 Weeks Low	Name	Last Done	Change Over 5 Days	52 Weeks High	52 Weeks Low			
JMH USD	48.040	+0.540	57.800	42.600	NIO Inc. USD OV	13.600	-1.340	22.150	7.420			
DBS	34.230	+0.470	35.855	30.300	UOB	29.180	-0.640	31.400	25.910			
SIA	7.400	+0.300	8.050	4.990	Venture	14.080	-0.320	18.750	13.890			
Sembcorp Ind	5.870	+0.270	6.100	2.744	AEM SGD	3.450	-0.290	4.710	2.700			
Jardine C&C	33.520	+0.220	36.850	27.250	CityDev	6.990	-0.290	8.482	6.640			

Disclaimer: The information on this page is provided as a service to readers. It does not constitute financial advice and/or any investment recommendations. Past performance is not indicative of future results. We assume no liability for damages resulting from or arising out of the use of such information. It would be best if you did your own research to make your personal investment decisions wisely or consult a licenced investment advisor.

OF REDUCED BOARD LOTS, AUTOMATIC TRANSFERS, AND GROWTH OPPORTUNITIES FOR SMES



Devanesan Evanson

Chief Executive Officer, Minority Shareholders Watch Group he Madani Economy Framework recently announced by the Prime Minister Datuk Seri Anwar Ibrahim includes three facets that will benefit the capital market in general and Bursa Malaysia and minority shareholders specifically.

REDUCED BOARD LOTS

The framework mentions reducing lot sizes and allowing fractional share investment. Currently, a board lot, the minimum lot size for trading, is 100 shares. But there are some companies that shareholders desire, but buying a board lot of it may be too expensive (in terms of entry costs) for them. Take Nestle (Malaysia) Berhad, the most expensive stock (by share price) listed on Bursa Malaysia, as an example. It closed at RM133 per share on 4 August 2023. Buying a board lot of Nestle shares would cost RM13,300 – well above the monthly salaries of most Malaysians and much more above their disposable income. It would take at least a few months of savings to buy one board lot of Nestle.

Besides, there are many other stocks traded in the RM20 to RM30 price range; buying a board lot of these would cost RM2,000 to RM3,000. Thus, reducing the board lot size will make the pricey shares cheaper to buy. If the board lot is reduced to, say, ten shares, then a board lot of Nestle will cost RM1,330. And the board lots costing RM2,000 to RM3,000 would then cost RM200 to RM300 – a level that is more affordable for retail shareholders.

In Bursa Malaysia, there are 10 counters that trade between RM20 to RM30 per share, and another 11 counters trade between RM10 to RM20 per share. The rest trade at below RM10. Notwithstanding this, two collateral issues must be addressed. Firstly, there are also penny stocks that would become much cheaper, possibly a fraction of a sen if reduced board lots are implemented across the board. Secondly, the transaction cost may be more than the cost of a reduced board lot. But all things being equal, reduced board lot means more minority shareholders can now afford to nibble at certain stocks, which could translate into increased trading volume and value, thus contributing to greater liquidity.

On the other hand, enabling fractional share trading by investors is another much discussed topic. We have a somewhat illiquid odd lots market where odd lots are traded. But fractional share investment is a different ball game altogether. Fractional share investments allow investors to buy a portion, or fraction, of a stock based on a nominal amount that the investor can afford – not based on a particular number of shares. Fractional shares make investing in companies with a steep price tag more accessible. So, investors may be able to buy, say RM10

FROM THE OBSERVER

FRIDAY AUGUST 11 2023 Invest 40

of a certain counter. This is a game changer and much thought and research need to be done as there may also be substantial system and rule changes, and transaction cost considerations to enable this.

AUTOMATIC TRANSFERS TO MAIN MARKET

In terms of pecking order in the Malaysian equities market, it is the Main Market followed by the ACE Market and then the LEAP Market. And there are frameworks in place for the latter two to ascend to the next level. The automatic transition of listings from the ACE Market to the Main Market of Bursa Malaysia announced under the Madani Economy Framework will be advantageous for ACE market companies, as being listed on the Main Board carries a premium – an implied accreditation of sorts.

There should be a set of criteria to be met, and if these are fulfilled, then the promotion from the ACE Market to the Main market should be automatic or near automatic. The ease of mobility, the timeliness, and the seamlessness to migrate from the ACE Market to the Main Market will greatly motivate more companies (mostly SMEs) to seek listing on the ACE Market. They can see the Main Market is within their reach – the light at the end of the tunnel - and they know what exactly needs to be done to reach the light.

ACE Market companies are no strangers to the regulators as they are already under the purview of the Securities Commission (SC) and Bursa Malaysia. The rules that apply to them are substantially similar. As such, there should be no need for protracted evaluations, laborious assessments, and extensive due diligence. The collateral benefit that Main Market companies have is that they can come under the radar of institutional investors. This is because some institutional investors are restricted by their investment mandates to invest only in Main Market companies. The benefits of having institutional investors are manifold. There is the implied accreditation that comes with such institutional investment. There is stronger financial support for fund-raising corporate exercises. There is the participation of professional nominee

FROM THE OBSERVER

directors in the investee's board if the investment stake is substantial enough. These alone are enough motivation for ACE companies to want to migrate to the Main Market.

GROWTH OPPORTUNITIES

The Madani Economy Framework also wants to fund small and medium industries to take advantage of new growth opportunities. But the impetus must be attractive enough to whet the appetites of the SMEs. There are a whole lot of SMEs that form the backbone of the Malaysian economy which can become a ready pipeline for listing on the ACE and Main Markets. The result will be more listed companies, more subsectors, higher market capitalisation, more market volume, and more choices for shareholders to invest in.

There is no reason why SMEs would not seek listing as the cost of share capital is nil compared to bank borrowings if impediments are removed. To this end, a frank and open discussion with SMEs, and their representative organisations, will enable the identification of the impediments that hinder them from seeking listing.

In conclusion, the Madani Economy Framework announcements can move the needle and provide a substantial impetus to the stock exchange and trading volume. And the spillover benefits are there for many stakeholders, especially for shareholders. But, as always, execution is key.

This article appeared in the The Observer, a weekly newsletter published by The Minority Shareholders Watch Group (MSWG) and reproduced here with their permission. Do follow MSWG's Twitter account at @MSWGMalaysia and share your thought on their tweets from time to time.



ON: Insider Activity shows the trades made by substantial shareholders or directors of the company. Purchases by the directors and company share buyback may indicate the share price is undervalued and brings confidence to the price trend of the share price.



ShareInvestor WebPro > Fundamental > Insider Trades > click Search tab > Select Bursa > click Stock name > scroll up and leave at <Select Counter> Type Date Range for Announcement Date > click Search

Invest |42

Notice Period is 30th July – 5th Aug 2023						Notice Period is 30th July – 5th Aug 2023					
			Bought /	No. of S	hares				Bought /	No. of S	Shares
Effective Change Date	Stock	Buyer/ Seller Name [Classification]	(Sold) ['000]	After Tra		Effective Change Date	Stock	Buyer/ Seller Name [Classification]	(Sold) ['000]	After Tra	
	Name		Total	Total	% Held	-	Name	-	Total	Total	% Held
28 JUL 2023 - 28 JUL 2023	ABMB	EMPLOYEES PROVIDENT FUND BOARD [SSH]	30	161,659	10.442	04 AUG 2023 - 04 AUG 2023	BORNOIL	DATUK JOSEPH LEE YOK MIN @ AMBROSE [DIR/CEO]	14,000	1,877,134	15.681
27 JUL 2023 - 27 JUL 2023	ABMB	EMPLOYEES PROVIDENT FUND BOARD [SSH]	839	161,629	10.44	03 AUG 2023 - 03 AUG 2023	BORNOIL	DATUK JOSEPH LEE YOK MIN @ AMBROSE [DIR/CEO]	1,100	1,863,134	15.564
26 JUL 2023 - 26 JUL 2023	ABMB	EMPLOYEES PROVIDENT FUND BOARD [SSH]	244	160,789	10.386	02 AUG 2023 - 02 AUG 2023	BORNOIL	DATUK JOSEPH LEE YOK MIN @ AMBROSE [DIR/CEO]	25,000	1,862,034	15.555
03 AUG 2023 - 03 AUG 2023	ADVPKG	MR PETER LING EE KONG [DIR/CEO]	50	9,191	11.382	11 JUL 2023 - 11 JUL 2023	BSLCORP	MR HO KEE WEE [SSH]	224,000	224,000	11.606
03 AUG 2023 - 03 AUG 2023	ADVPKG	MR PETER LING EE KONG [SSH]	50	9,191	11.382	01 AUG 2023 - 01 AUG 2023	BURSA	EMPLOYEES PROVIDENT FUND BOARD [SSH]	-500	81,303	10.046
01 AUG 2023 - 01 AUG 2023	ADVPKG	MR PETER LING EE KONG [DIR/CEO]	650	9,141	11.32	31 JUL 2023 - 31 JUL 2023	BURSA	EMPLOYEES PROVIDENT FUND BOARD [SSH]	150	81,803	10.108
01 AUG 2023 - 01 AUG 2023	ADVPKG	MR PETER LING EE KONG [SSH]	650	9,141	11.32	31 JUL 2023 - 31 JUL 2023	CDB	EMPLOYEES PROVIDENT FUND BOARD [SSH]	-675	1,123,584	9.577
01 AUG 2023 - 01 AUG 2023	AEON	EMPLOYEES PROVIDENT FUND BOARD [SSH]	-200	150,955	10.752	02 AUG 2023 - 02 AUG 2023	CIMB	KUMPULAN WANG PERSARAAN (DIPERBADANKAN)	27	717,296	6.73
31 JUL 2023 - 31 JUL 2023	AEON	EMPLOYEES PROVIDENT FUND BOARD [SSH]	-232	151,155	10.766		0.111D	[SSH]	27	111,250	0.70
			-202		10.783	01 AUG 2023 - 01 AUG 2023	CIMB	KUMPULAN WANG PERSARAAN (DIPERBADANKAN)	138	717,269	6.73
28 JUL 2023 - 28 JUL 2023	AEON	EMPLOYEES PROVIDENT FUND BOARD [SSH]		151387				[SSH]			
27 JUL 2023 - 27 JUL 2023	AEON	EMPLOYEES PROVIDENT FUND BOARD [SSH]	-1,598	152287	10.847	31 JUL 2023 - 31 JUL 2023	CIMB	EMPLOYEES PROVIDENT FUND BOARD [SSH]	-2,966	1,607,519	15.07
26 JUL 2023 - 26 JUL 2023	AEON	EMPLOYEES PROVIDENT FUND BOARD [SSH]	-651	153885	10.96	28 JUL 2023 - 28 JUL 2023	CIMB	EMPLOYEES PROVIDENT FUND BOARD [SSH]	4,911	1,610,485	15.1
01 AUG 2023 - 01 AUG 2023	AIRPORT	EMPLOYEES PROVIDENT FUND BOARD [SSH]	-1,077	183,849	11.018	27 JUL 2023 - 27 JUL 2023	CIMB	EMPLOYEES PROVIDENT FUND BOARD [SSH]	8,886	1,605,574	15.05
31 JUL 2023 - 31 JUL 2023	AIRPORT	EMPLOYEES PROVIDENT FUND BOARD [SSH]	-2,236	184,925	11.083	28 JUL 2023 - 28 JUL 2023	CIMB	KUMPULAN WANG PERSARAAN (DIPERBADANKAN) [SSH]	3,000	717,131	6.72
01 AUG 2023 - 01 AUG 2023	AIRPORT	KUMPULAN WANG PERSARAAN (DIPERBADANKAN)	344	113,006	6.773	26 JUL 2023 - 26 JUL 2023	СІМВ	EMPLOYEES PROVIDENT FUND BOARD [SSH]	5,781	1,596,688	14.97
	AUDDODT		1.000	107161	11.017	01 AUG 2023 - 01 AUG 2023	CLMT	EMPLOYEES PROVIDENT FUND BOARD [SSH]	790	372,030	13.789
28 JUL 2023 - 28 JUL 2023	AIRPORT	EMPLOYEES PROVIDENT FUND BOARD [SSH]	-1,233	187,161	11.217						
27 JUL 2023 - 27 JUL 2023	AIRPORT	EMPLOYEES PROVIDENT FUND BOARD [SSH]	-1,412	188,395	11.291	31 JUL 2023 - 31 JUL 2023	CLMT	EMPLOYEES PROVIDENT FUND BOARD [SSH]	-228	371,240	13.759
26 JUL 2023 - 26 JUL 2023	AIRPORT	EMPLOYEES PROVIDENT FUND BOARD [SSH]	-1,353	189,806	11.376	27 JUL 2023 - 27 JUL 2023	CLMT	EMPLOYEES PROVIDENT FUND BOARD [SSH]	620	371,468	13.768
31 JUL 2023 - 31 JUL 2023	ALLIANZ	EMPLOYEES PROVIDENT FUND BOARD [SSH]	-12	12,650	7.108	26 JUL 2023 - 26 JUL 2023	CLMT	EMPLOYEES PROVIDENT FUND BOARD [SSH]	-1,008	370,848	13.745
28 JUL 2023 - 28 JUL 2023	AMBANK	EMPLOYEES PROVIDENT FUND BOARD [SSH]	201	320,896	9.705	03 AUG 2023 - 03 AUG 2023	CLOUDPT	ERA JASAKITA SDN BHD [SSH]	350	280,204	52.71
27 JUL 2023 - 27 JUL 2023	AMBANK	EMPLOYEES PROVIDENT FUND BOARD [SSH]	50	320,695	9.699	03 AUG 2023 - 03 AUG 2023	CLOUDPT	MR CHOONG WAI HOONG [DIR/CEO]	350	323,276	60.812
26 JUL 2023 - 26 JUL 2023	AMBANK	EMPLOYEES PROVIDENT FUND BOARD [SSH]	854	320,645	9.697	03 AUG 2023 - 03 AUG 2023	CLOUDPT	MR CHOONG WAI HOONG [SSH]	350	323,276	60.812
01 AUG 2023 - 03 AUG 2023	ANCOMNY	MR CHAN THYE SENG [DIR/CEO]	-746	4,279	0.454	03 AUG 2023 - 03 AUG 2023	CLOUDPT	MR YEW CHOONG CHEONG [DIR/CEO]	350	323,276	60.812
31 JUL 2023 - 31 JUL 2023	ANCOMNY	DATO' SIEW KA WEI [DIR/CEO]	50	182,270	19.35	03 AUG 2023 - 03 AUG 2023	CLOUDPT	MR YEW CHOONG CHEONG [SSH]	350	323,276	60.812
31 JUL 2023 - 31 JUL 2023	ANCOMNY	DATO' SIEW KA WEI [SSH]	50	182,270	19.35	02 AUG 2023 - 02 AUG 2023	CLOUDPT	ERA JASAKITA SDN BHD [SSH]	450	279,853	52.644
28 JUL 2023 - 28 JUL 2023	ANCOMNY	MR CHAN THYE SENG [DIR/CEO]	-360	5,025	0.535	02 AUG 2023 - 02 AUG 2023	CLOUDPT	MR CHOONG WAI HOONG [DIR/CEO]	450	322,926	60.746
19 MAY 2023 - 01 JUN 2023	AORB	MR BADRUL HISHAM BIN ZAINAL ABIDIN [SSH]	-395	8,355	9.283	02 AUG 2023 - 02 AUG 2023	CLOUDPT	MR CHOONG WAI HOONG [SSH]	450	322,926	60.746
	APEX		10,218	19,637	9.69	02 AUG 2023 - 02 AUG 2023	CLOUDPT	MR YEW CHOONG CHEONG [DIR/CEO]	450	322,926	60.746
26 JUL 2023 - 26 JUL 2023		DATO' SRI PANG CHOW HUAT [SSH]				02 AUG 2023 - 02 AUG 2023	CLOUDPT	MR YEW CHOONG CHEONG [SSH]	450	322,926	60.746
02 AUG 2023 - 02 AUG 2023	APOLLO	AMANAHRAYA TRUSTEES BERHAD-AMANAH SAHAM BUMIPUTERA [SSH]	-100	8,090	10.113	01 AUG 2023 - 01 AUG 2023	CLOUDPT	ERA JASAKITA SDN BHD [SSH]	500	279,404	52.559
01 AUG 2023 - 01 AUG 2023	APOLLO	AMANAHRAYA TRUSTEES BERHAD-AMANAH SAHAM	-60	8,190	10.238	01 AUG 2023 - 01 AUG 2023	CLOUDPT	MR CHOONG WAI HOONG [DIR/CEO]	500	322,476	60.661
		BUMIPUTERA [SSH]					CLOUDPT		500	322,476	60.661
31 JUL 2023 - 31 JUL 2023	APOLLO	AMANAHRAYA TRUSTEES BERHAD-AMANAH SAHAM BUMIPUTERA [SSH]	-50	8,250	10.313	01 AUG 2023 - 01 AUG 2023		MR CHOONG WAI HOONG [SSH]			
28 JUL 2023 - 28 JUL 2023	APOLLO	AMANAHRAYA TRUSTEES BERHAD-AMANAH SAHAM	-144	8,300	10.375	01 AUG 2023 - 01 AUG 2023	CLOUDPT	MR YEW CHOONG CHEONG [DIR/CEO]	500	322,476	60.661
	AT OLLO	BUMIPUTERA [SSH]		0,000	10.070	01 AUG 2023 - 01 AUG 2023	CLOUDPT	MR YEW CHOONG CHEONG [SSH]	500	322,476	60.661
27 JUL 2023 - 27 JUL 2023	APOLLO	AMANAHRAYA TRUSTEES BERHAD-AMANAH SAHAM	-56	8,444	10.555	31 JUL 2023 - 31 JUL 2023	CLOUDPT	ERA JASAKITA SDN BHD [SSH]	500	278,904	52.465
	1001011	BUMIPUTERA [SSH]	1.017	00.004	7.000	31 JUL 2023 - 31 JUL 2023	CLOUDPT	MR CHOONG WAI HOONG [DIR/CEO]	500	321,976	60.567
31 JUL 2023 - 02 AUG 2023	ASDION	MILLION SAINT CONSULTANCY SDN BHD [SSH]	-1,917	32,304	7.222	31 JUL 2023 - 31 JUL 2023	CLOUDPT	MR CHOONG WAI HOONG [SSH]	500	321,976	60.567
26 JUL 2023 - 28 JUL 2023	ASDION	MILLION SAINT CONSULTANCY SDN BHD [SSH]	-13,580	34,221	7.651	31 JUL 2023 - 31 JUL 2023	CLOUDPT	MR YEW CHOONG CHEONG [DIR/CEO]	500	321,976	60.567
26 JUL 2023 - 26 JUL 2023	AXIATA	EMPLOYEES PROVIDENT FUND BOARD [SSH]	1,435	1,615,328	17.598	31 JUL 2023 - 31 JUL 2023	CLOUDPT	YEW CHOONG CHEONG [SSH]	500	321,976	60.567
03 AUG 2023 - 03 AUG 2023	AXTERIA	DATO ABDULLAH BIN ABDUL MANNAN [DIR/CEO]	14,000	14,000	1.953	02 AUG 2023 - 02 AUG 2023	CTOS	ABRDN HOLDINGS LIMITED (FORMERLY KNOWN AS	565	126,369	5.471
03 AUG 2023 - 03 AUG 2023	AXTERIA	MR YEE WEI MENG [DIR/CEO]	-14,000	1,867	0.261			ABERDEEN ASSET MANAGEMENT PLC) [SSH]			
04 AUG 2023 - 04 AUG 2023	BAHVEST	MR CHONG MEE FAH @ FREDERICK CHONG [DIR/CEO]	1,000	23,447	1.89	02 AUG 2023 - 02 AUG 2023	CTOS	ABRDN MALAYSIA SDN BHD [SSH]	565	124,651	5.396
31 JUL 2023 - 03 AUG 2023	BAHVEST	INNOSABAH CAPITAL HOLDINGS SDN BHD [SSH]	10,009	126,179	10.18	02 AUG 2023 - 02 AUG 2023	CTOS	ABRDN PLC [SSH]	565	126,369	5.471
28 JUL 2023 - 01 AUG 2023	BAHVEST	MR CHONG MEE FAH @ FREDERICK CHONG [DIR/CEO]	900	22,447	0.18	01 AUG 2023 - 01 AUG 2023	CTOS	ABRDN HOLDINGS LIMITED (FORMERLY KNOWN AS ABERDEEN ASSET MANAGEMENT PLC) [SSH]	340	125,804	5.446
28 JUL 2023 - 28 JUL 2023	BAH-	MR CHONG MEE FAH @ FREDERICK CHONG [DIR/CEO]	3,000	3,000	0.5	01 AUG 2023 - 01 AUG 2023	CTOS	ABRDN MALAYSIA SDN BHD [SSH]	340	124,086	5.372
	VEST-WA		450	445 550	0.010	01 AUG 2023 - 01 AUG 2023	CTOS	ABRDN PLC [SSH]	340	125,804	5.446
01 AUG 2023 - 01 AUG 2023	BAUTO	EMPLOYEES PROVIDENT FUND BOARD [SSH]	452	115,558	9.912	31 JUL 2023 - 31 JUL 2023	стоя	ABRDN HOLDINGS LIMITED (FORMERLY KNOWN AS	470	125,464	5.431
28 JUL 2023 - 28 JUL 2023	BAUTO	EMPLOYEES PROVIDENT FUND BOARD [SSH]	1,000	115,106	9.872	51 502 2025 51 562 2025	0100	ABERDEEN ASSET MANAGEMENT PLC) [SSH]	470	120,404	0.401
31 JUL 2023 - 31 JUL 2023	BIMB	EMPLOYEES PROVIDENT FUND BOARD [SSH]	-504	364,544	16.084	31 JUL 2023 - 31 JUL 2023	CTOS	ABRDN MALAYSIA SDN BHD [SSH]	470	123,746	5.357
28 JUL 2023 - 28 JUL 2023	BIMB	EMPLOYEES PROVIDENT FUND BOARD [SSH]	422	363,556	16.041	31 JUL 2023 - 31 JUL 2023	CTOS	ABRDN PLC [SSH]	470	125,464	5.431
27 JUL 2023 - 27 JUL 2023	BIMB	EMPLOYEES PROVIDENT FUND BOARD [SSH]	300	362,867	16.01	03 AUG 2023 - 03 AUG 2023	CUSCAPI	DATUK JAYAKUMAR A/L PANNEER SELVAM [DIR/CEO]	-3,700	139,782	14.793
26 JUL 2023 - 26 JUL 2023	BIMB	EMPLOYEES PROVIDENT FUND BOARD [SSH]	204	362,567	15.997	03 AUG 2023 - 03 AUG 2023	CUSCAPI	DATUK JAYAKUMAR A/L PANNEER SELVAM [SSH]	-3,700	139,782	14.793
27 JUL 2023 - 27 JUL 2023	BJASSET	TAN SRI DATO' SERI VINCENT TAN CHEE YIOUN [SSH]	-12,000	1,242,829	48.58	03 AUG 2023 - 03 AUG 2023	CUSCAPI	MR WONG THEAN SOON [SSH]	3,700	290,698	30.766
01 AUG 2023 - 01 AUG 2023	BJLAND	BERJAYA CAPITAL BERHAD [SSH]	-464	288,304	5.859	03 AUG 2023 - 03 AUG 2023	CUSCAPI	ULTIMATE QUALITY SUCCESS SDN. BHD. [SSH]	-3,700	93,303	9.875
01 AUG 2023 - 01 AUG 2023	BJLAND	BERJAYA CORPORATION BERHAD [SSH]	-464	3,998,786	81.268	31 JUL 2023 - 31 JUL 2023	CUSCAPI	DATUK JAYAKUMAR A/L PANNEER SELVAM [DIR/CEO]	-23,000	143,482	15.185
01 AUG 2023 - 01 AUG 2023	BJLAND	BERJAYA GROUP BERHAD [SSH]	-464	3,580,686	72.771		CUSCAPI				15.185
01 AUG 2023 - 01 AUG 2023	BJLAND	BIZURAI BIJAK (M) SDN BHD [SSH]	-464	894,990	18.189	31 JUL 2023 - 31 JUL 2023		DATUK JAYAKUMAR A/L PANNEER SELVAM [SSH]	-23,000	143,482	
01 AUG 2023 - 01 AUG 2023	BJLAND	JUARA SEJATI SDN BHD [SSH]	-464	1,719,665	34.949	31 JUL 2023 - 31 JUL 2023	CUSCAPI	MR WONG THEAN SOON [SSH]	23,000	286,998	30.374
28 JUL 2023 - 28 JUL 2023	BJLAND	BERJAYA CAPITAL BERHAD [SSH]	-2,000	288,768	5.869	31 JUL 2023 - 31 JUL 2023	CUSCAPI	ULTIMATE QUALITY SUCCESS SDN. BHD. [SSH]	-23,000	97,003	10.266
28 JUL 2023 - 28 JUL 2023	BJLAND	BERJAYA CORPORATION BERHAD [SSH]	-2,000	3,999,250	81.277	01 AUG 2023 - 01 AUG 2023	CYPARK	TAN SRI RAZALI BIN ISMAIL [DIR/CEO]	-250	12,662	1.614
28 JUL 2023 - 28 JUL 2023	BJLAND	BERJAYA GROUP BERHAD [SSH]	-2,000	3,581,150	72.78	27 JUL 2023 - 27 JUL 2023	CYPARK	TAN SRI RAZALI BIN ISMAIL [DIR/CEO]	-1,400	12,912	1.646
28 JUL 2023 - 28 JUL 2023	BJLAND	BIZURAI BIJAK (M) SDN BHD [SSH]	-2,000	895,454	18.199	03 AUG 2023 - 03 AUG 2023	DIALOG	KUMPULAN WANG PERSARAAN (DIPERBADANKAN) [SSH]	47	555,715	9.85
						31 JUL 2023 - 31 JUL 2023	DIALOG	EMPLOYEES PROVIDENT FUND BOARD [SSH]	-1,500	825,615	14.63
28 JUL 2023 - 28 JUL 2023	BJLAND	JUARA SEJATI SDN BHD [SSH]	-2,000	1,720,129	34.958	01 002 2020 01 002 2020	0		.,	020,010	









StromWatch Asia Tele : +65.9817.3378 Email : II.stromasia@gmail.com WWW.STROMWATCH.SWISS

FRIDAY AUGUST 11 2023 Invest |43

Notice Period is 30th Jul	y - Jui Aug	2025				Notice Period is 30th Ju	iy sen nag	2025		r	
Effective Change Date	Stock Name	Buyer/ Seller Name [Classification]	Bought / (Sold) ['000] Total	No. of S After Tra Total		Effective Change Date	Stock Name	Buyer/ Seller Name [Classification]	Bought / (Sold) ['000] Total	No. of S After Trac Total	
01 AUG 2023 - 01 AUG 2023	DIALOG	KUMPULAN WANG PERSARAAN (DIPERBADANKAN) [SSH]	1,000	555,668	9.85	01 AUG 2023 - 01 AUG 2023	HUBLINE	MR LING LI KUANG [SSH]	44,100	650,141	15.155
28 JUL 2023 - 28 JUL 2023	DIALOG	EMPLOYEES PROVIDENT FUND BOARD [SSH]	-1,111	827,115	14.66	01 AUG 2023 - 01 AUG 2023	HUBLINE	MR ROYSTON LING ING DING [DIR/CEO]	44,100	650,141	15.155
31 JUL 2023 - 31 JUL 2023	DIALOG	KUMPULAN WANG PERSARAAN (DIPERBADANKAN)	1,000	554,668	9.83	01 AUG 2023 - 01 AUG 2023	HUBLINE	MR ROYSTON LING ING DING [SSH]	44,100	650,141	15.155
26 JUL 2023 - 26 JUL 2023	DIALOG	[SSH] EMPLOYEES PROVIDENT FUND BOARD [SSH]	-3,000	828,225	14.68	01 AUG 2023 - 01 AUG 2023 31 JUL 2023 - 31 JUL 2023	IGBB	TAN CHIN NAM SDN BHD ("TCNSB") [SSH] DATO' SERI ROBERT TAN CHUNG MENG [DIR/CEO]	21	656,936 1,525,009	48.688
01 AUG 2023 - 01 AUG 2023	DIALOG	CITIGROUP NOMINEES (TEMPATAN) SDN BHD EM-	-3,000	6,367	9.949	31 JUL 2023 - 31 JUL 2023	IGBCR	DATO SERI ROBERT TAN CHUNG MENG [DIR/CEO]	-7,828	1,525,009	64.694
01 A00 2023 01 A00 2023	DEADT	PLOYEES PROVIDENT FUND BOARD [SSH]	20	0,007	5.545	31 JUL 2023 - 31 JUL 2023	IGBCR	IGB BERHAD [SSH]	-7,828	1,249,864	53.022
26 JUL 2023 - 26 JUL 2023	DLADY	CITIGROUP NOMINEES (TEMPATAN) SDN BHD EM- PLOYEES PROVIDENT FUND BOARD [SSH]	-3	6,388	9.981	31 JUL 2023 - 31 JUL 2023	IGBCR	MISS PAULINE TAN SUAT MING [SSH]	-7,828	1,523,906	64.647
01 AUG 2023 - 01 AUG 2023	DPHARMA	EMPLOYEES PROVIDENT FUND BOARD [SSH]	-2,290	96,142	9.995	31 JUL 2023 - 31 JUL 2023	IGBCR	MR TONY TAN CHOON KEAT [SSH]	-7,828	1,519,678	64.468
31 JUL 2023 - 31 JUL 2023	DPHARMA	EMPLOYEES PROVIDENT FUND BOARD [SSH]	-1,356	98,432	10.233	31 JUL 2023 - 31 JUL 2023	IGBCR	TAN CHIN NAM SENDIRIAN BERHAD ("TCNSB") [SSH]	-7,828	1,649,292	69.966
28 JUL 2023 - 28 JUL 2023	DPHARMA	EMPLOYEES PROVIDENT FUND BOARD [SSH]	-1,000	99,788	10.374	31 JUL 2023 - 31 JUL 2023	IGBCR	TAN KIM YEOW SENDIRIAN BERHAD ("TKYSB") [SSH]	-7,828	1,519,678	64.467
27 JUL 2023 - 27 JUL 2023	DPHARMA	EMPLOYEES PROVIDENT FUND BOARD [SSH]	-1,741	100,788	10.478	31 JUL 2023 - 31 JUL 2023	IGBCR	WAH SEONG (MALAYA) TRADING CO. SDN BHD [SSH]	-7,828	1,451,943	61.594
28 JUL 2023 - 28 JUL 2023	DRBHCOM DRBHCOM	EMPLOYEES PROVIDENT FUND BOARD [SSH]	-1,000	186,430	9.643 9.694	31 JUL 2023 - 31 JUL 2023 31 JUL 2023 - 31 JUL 2023	IGBREIT	DATO SERI ROBERT TAN CHUNG MENG [DIR/CEO]	-3,567 -3,567	1,963,343 1,963,343	54.57 54.57
27 JUL 2023 - 27 JUL 2023 26 JUL 2023 - 26 JUL 2023	DRBHCOM	EMPLOYEES PROVIDENT FUND BOARD [SSH]	-1,000 -434	187,405 188,346	9.694	31 JUL 2023 - 31 JUL 2023	IGBREIT	DATO SERI ROBERT TAN CHUNG MENG [SSH]	-3,567	1,983,343	53.698
02 AUG 2023 - 02 AUG 2023	DUFU	MR WU MAO-YUAN [DIR/CEO]	-5,000	14,519	2.738	31 JUL 2023 - 31 JUL 2023	IGBREIT	IGB REIT MANAGEMENT SDN BHD [SSH]	-3,567	197,817	5.498
01 AUG 2023 - 01 AUG 2023	ECONBHD	EMPLOYEES PROVIDENT FUND BOARD [SSH]	-500	119,399	8.423	31 JUL 2023 - 31 JUL 2023	IGBREIT	MADAM PAULINE TAN SUAT MING [SSH]	-3,567	1,947,070	54.118
31 JUL 2023 - 31 JUL 2023	ECONBHD	EMPLOYEES PROVIDENT FUND BOARD [SSH]	-750	119,899	8.458	31 JUL 2023 - 31 JUL 2023	IGBREIT	MR TONY TAN CHOON KEAT [SSH]	-3,567	1,948,070	54.146
28 JUL 2023 - 28 JUL 2023	ECONBHD	EMPLOYEES PROVIDENT FUND BOARD [SSH]	-1,000	120,649	8.511	31 JUL 2023 - 31 JUL 2023	IGBREIT	TAN CHIN NAM SENDIRIAN BERHAD (TCNSB) [SSH]	-3,567	1,943,302	54.013
27 JUL 2023 - 27 JUL 2023	ECONBHD	EMPLOYEES PROVIDENT FUND BOARD [SSH]	-1,000	121,649	8.582	31 JUL 2023 - 31 JUL 2023	IGBREIT	TAN KIM YEOW SENDIRIAN BERHAD [SSH]	-3,567	1,947,070	54.118
26 JUL 2023 - 26 JUL 2023	ECONBHD	EMPLOYEES PROVIDENT FUND BOARD [SSH]	-1,500	122,649	8.652	31 JUL 2023 - 31 JUL 2023	IGBREIT	WAH SEONG (MALAYA) TRADING CO SDN BHD [SSH]	-3,567	1,931,980	53.699
02 AUG 2023 - 02 AUG 2023	EITA	MR CHONG YOKE PENG [DIR/CEO]	-300	2,222	2.567	01 AUG 2023 - 01 AUG 2023	ІНН	EMPLOYEES PROVIDENT FUND BOARD [SSH]	-338	902,792	10.251
28 JUL 2023 - 28 JUL 2023 28 JUL 2023 - 28 JUL 2023	ELKDESA	MR TEOH HOCK CHAI @ TEW HOCK CHAI [SSH] TEOH HOCK HOCK CHAI [DIR/CEO]	90 90	189,838 189,838	41.74	31 JUL 2023 - 31 JUL 2023 28 JUL 2023 - 28 JUL 2023	ІНН	EMPLOYEES PROVIDENT FUND BOARD [SSH]	-707	903,129 903,837	10.255
28 JUL 2023 - 28 JUL 2023	ELKDESA	ZHONGXIN RESOURCES SDN BHD [SSH]	90	171,850	37.785	27 JUL 2023 - 27 JUL 2023	ІНН	EMPLOYEES PROVIDENT FUND BOARD [SSH]	-701	904,472	10.203
28 JUL 2023 - 28 JUL 2023	ESCERAM	MR WONG FOOK LIN [DIR/CEO]	-11,500	19,258	11.03	01 AUG 2023 - 01 AUG 2023	IJM	EMPLOYEES PROVIDENT FUND BOARD [SSH]	-1,252	594,002	16.942
26 JUL 2023 - 27 JUL 2023	ESCERAM	MR WONG FOOK LIN [DIR/CEO]	-9,343	30,758	17.62	01 AUG 2023 - 01 AUG 2023	IJM	URUSHARTA JAMAAH SDN BHD [SSH]	326	210,609	6.007
01 AUG 2023 - 01 AUG 2023	F&N	EMPLOYEES PROVIDENT FUND BOARD [SSH]	-23	42,467	11.578	02 AUG 2023 - 02 AUG 2023	IJM	TAN SRI DATO' TAN BOON SENG @ KRISHNAN [DIR/ CEO]	100	10,569	0.301
28 JUL 2023 - 28 JUL 2023	F&N	EMPLOYEES PROVIDENT FUND BOARD [SSH]	-36	42,491	11.585	31 JUL 2023 - 31 JUL 2023	IJM	EMPLOYEES PROVIDENT FUND BOARD [SSH]	-5,250	595,253	16.977
27 JUL 2023 - 27 JUL 2023	F&N	EMPLOYEES PROVIDENT FUND BOARD [SSH]	-36	42,526	11.595	31 JUL 2023 - 31 JUL 2023	IJM	URUSHARTA JAMAAH SDN BHD [SSH]	174	210,283	5.998
31 JUL 2023 - 31 JUL 2023	FAJAR	TAN SRI DATUK TA KIN YAN [SSH]	370	89,162	12.023	28 JUL 2023 - 28 JUL 2023	IJM	EMPLOYEES PROVIDENT FUND BOARD [SSH]	-1,906	600,503	17.127
28 JUL 2023 - 28 JUL 2023 27 JUL 2023 - 27 JUL 2023	FFB	EMPLOYEES PROVIDENT FUND BOARD [SSH]	5,610 238	159,444 153,834	8.518 8.218	28 JUL 2023 - 28 JUL 2023	IJM	URUSHARTA JAMAAH SDN BHD [SSH]	500	210,109	5.993
26 JUL 2023 - 26 JUL 2023	FFB	EMPLOYEES PROVIDENT FUND BOARD [SSH]	554	153,596	8.205	31 JUL 2023 - 31 JUL 2023	IJM	KUMPULAN WANG PERSARAAN (DIPERBADANKAN) [SSH]	2,000	298,365	8.51
04 JUL 2023 - 04 JUL 2023	FITTERS	MISS FLORENCE WONG WEI WEI [SSH]	90,000	276,854	11.825	27 JUL 2023 - 27 JUL 2023	IJM	EMPLOYEES PROVIDENT FUND BOARD [SSH]	-1,708	602,410	17.181
28 JUN 2023 - 28 JUN 2023	FITTERS	MISS FLORENCE WONG WEI WEI [SSH]	105,000	186,854	7.981	27 JUL 2023 - 27 JUL 2023	IJM	URUSHARTA JAMAAH SDN BHD [SSH]	1,000	209,609	5.978
02 AUG 2023 - 02 AUG 2023	FSBM	TAN SRI DATO' SRI SYED ZAINAL ABIDIN BIN SYED MOHAMED TAHIR [SSH]	30,000	30,000	12.676	26 JUL 2023 - 26 JUL 2023	IJM	EMPLOYEES PROVIDENT FUND BOARD [SSH]	-1,500	604,118	17.23
02 AUG 2023 - 02 AUG 2023	FSBM	MOHAWED TAHIR (SSH) MR LOW KANG WEI [SSH]	14,000	14,000	5.916	03 AUG 2023 - 03 AUG 2023	INARI	KUMPULAN WANG PERSARAAN (DIPERBADANKAN) [SSH]	525	355,165	9.508
02 AUG 2023 - 02 AUG 2023	FSBM	MR PANG KIEW KUN [DIR/CEO]	1,600	18,790	7.94	01 AUG 2023 - 01 AUG 2023	INARI	EMPLOYEES PROVIDENT FUND BOARD [SSH]	-1,222	386,198	10.339
02 AUG 2023 - 02 AUG 2023	FSBM	MR PANG KIEW KUN [DIR/CEO]	16,000	18,790	7.94	31 JUL 2023 - 31 JUL 2023	INARI	EMPLOYEES PROVIDENT FUND BOARD [SSH]	-2,315	387,419	10.372
02 AUG 2023 - 02 AUG 2023	FSBM	MR PANG KIEW KUN [SSH]	16,000	18,790	7.94	01 AUG 2023 - 01 AUG 2023	INARI	KUMPULAN WANG PERSARAAN (DIPERBADANKAN) [SSH]	-1,853	354,640	9.494
01 AUG 2023 - 01 AUG 2023	GAMUDA	EMPLOYEES PROVIDENT FUND BOARD (EPF BOARD) [SSH]	-1,022	346,716	13.02	28 JUL 2023 - 28 JUL 2023	INARI	EMPLOYEES PROVIDENT FUND BOARD [SSH]	-3,553	389,734	10.434
31 JUL 2023 - 31 JUL 2023	GAMUDA	EMPLOYEES PROVIDENT FUND BOARD (EPF BOARD)	-3,291	347,738	13.06	27 JUL 2023 - 27 JUL 2023	INARI	EMPLOYEES PROVIDENT FUND BOARD [SSH]	-3,295	393,287	10.529
		[SSH]				28 JUL 2023 - 28 JUL 2023	INARI	KUMPULAN WANG PERSARAAN (DIPERBADANKAN)	180	356,493	9.544
28 JUL 2023 - 28 JUL 2023	GAMUDA	EMPLOYEES PROVIDENT FUND BOARD (EPF BOARD) [SSH]	-277	351,029	13.18	28 JUL 2023 - 28 JUL 2023	INARI	[SSH] MR HO PHON GUAN [DIR/CEO]	864	35,365	0.947
27 JUL 2023 - 27 JUL 2023	GAMUDA	EMPLOYEES PROVIDENT FUND BOARD (EPF BOARD) [SSH]	212	351,306	13.19	26 JUL 2023 - 26 JUL 2023	INARI	EMPLOYEES PROVIDENT FUND BOARD [SSH]	-500	396,582	10.617
26 JUL 2023 - 26 JUL 2023	GAMUDA	EMPLOYEES PROVIDENT FUND BOARD (EPF BOARD)	-925	351,094	13.19	31 JUL 2023 - 31 JUL 2023	INNATURE	PRUDENTIAL PLC [SSH]	-389	35,834	5.077
					(707	27 JUL 2023 - 27 JUL 2023	INNATURE	PRUDENTIAL PLC [SSH]	-1,842	36,223	5.132
31 JUL 2023 - 31 JUL 2023 27 JUL 2023 - 27 JUL 2023	GASMSIA	EMPLOYEES PROVIDENT FUND BOARD [SSH]	83 962	86,514	6.737 6.731	01 AUG 2023 - 01 AUG 2023	IOICORP	EMPLOYEES PROVIDENT FUND BOARD [SSH]	134	689,780	11.119
27 JUL 2023 - 27 JUL 2023	GENETEC	EMPLOYEES PROVIDENT FUND BOARD [SSH] MR TAN MOON TEIK [DIR/CEO]	-10,000	86,431 39,082	5.165	31 JUL 2023 - 31 JUL 2023	IOICORP	EMPLOYEES PROVIDENT FUND BOARD [SSH]	2,919	689,646	11.117
28 JUL 2023 - 28 JUL 2023	GENETEC	MR TAN MOON TEIK [SSH]	-10,000	39,082	5.165	27 JUL 2023 - 27 JUL 2023	IOICORP	EMPLOYEES PROVIDENT FUND BOARD [SSH]	2,669	686,727	11.07
31 JUL 2023 - 31 JUL 2023	GTRONIC	MR NG KOK CHOON [DIR/CEO]	80	140	0.02	31 JUL 2023 - 31 JUL 2023	IOIPG	EMPLOYEES PROVIDENT FUND BOARD [SSH]	-94	431,272	7.833
02 AUG 2023 - 02 AUG 2023	HANDAL	DEEPETRO OFFSHORE BROKERS PTE LTD [SSH]	30,465	30,465	11.42	29 MAY 2023 - 29 MAY 2023	IOIPG	DATUK DR TAN KIM HEUNG [DIR/CEO]	-19,372	45,978	0.835
28 JUL 2023 - 28 JUL 2023	HARNLEN	MR LOW QUEK KIONG [DIR/CEO]	556	326,336	57.775	31 MAY 2023 - 31 MAY 2023 01 AUG 2023 - 01 AUG 2023	IOIPG JIANKUN	MISS LEE YOKE HAR [DIR/CEO] MR TERENCE CHEAH EU LEE [DIR/CEO]	-2 -3,050	7,079	0.129
28 JUL 2023 - 28 JUL 2023	HARNLEN	MR LOW QUEK KIONG [SSH]	556	326,336	57.775	02 AUG 2023 - 02 AUG 2023	KAWAN	MR NARESHCHANDRA GORDHANDAS NAGRECHA	-4,750	72,072	19.925
28 JUL 2023 - 28 JUL 2023	HARN- LEN-WB	MR LOW QUEK KIONG [DIR/CEO]	635	10,621	11.887			[SSH]			
28 JUL 2023 - 28 JUL 2023	HARN- LEN-WB	MR LOW QUEK KIONG [SSH]	635	10,621	11.887	02 AUG 2023 - 02 AUG 2023	KAWAN	VG TRUSTEE LIMITED (AS TRUSTEE OF THE NARVEE FOUNDATION) [SSH]	-1,750	72,001	19.906
31 JUL 2023 - 31 JUL 2023	HCK	DATO' DIONG TAK CHONG @ TIONG TAK CHONG	1,040	2,264	0.451	31 JUL 2023 - 31 JUL 2023	KERJAYA	EMPLOYEES PROVIDENT FUND BOARD [SSH]	-600	88,476	7.016
		[DIR/CEO]	.,			28 JUL 2023 - 28 JUL 2023	KERJAYA	EMPLOYEES PROVIDENT FUND BOARD [SSH]	-492	89,076	7.064
31 JUL 2023 - 31 JUL 2023	HCK-WA	DATO' DIONG TAK CHONG @ TIONG TAK CHONG [DIR/CEO]	1,040	58,338	44.584	26 JUL 2023 - 26 JUL 2023	KERJAYA	EMPLOYEES PROVIDENT FUND BOARD [SSH]	-789	89,568	7.103
26 JUL 2023 - 31 JUL 2023	HEKTAR	HEKTAR BLACK SDN BHD [SSH]	-723	130,135	26.091	01 AUG 2023 - 01 AUG 2023	KLK	EMPLOYEES PROVIDENT FUND BOARD [SSH]	-16	117,975	10.939
01 AUG 2023 - 01 AUG 2023	HHRG	MR NG CHIN NAM [DIR/CEO]	-2,604	53,256	6.188	31 JUL 2023 - 31 JUL 2023	KLK	EMPLOYEES PROVIDENT FUND BOARD [SSH]	-184	117,991	10.941
01 AUG 2023 - 01 AUG 2023	HHRG	MR NG CHIN NAM [SSH]	-2,604	53,256	6.188	28 JUL 2023 - 28 JUL 2023	KLK	EMPLOYEES PROVIDENT FUND BOARD [SSH]	-86	118,176	10.958
01 AUG 2023 - 01 AUG 2023	HLBANK	EMPLOYEES PROVIDENT FUND BOARD [SSH]	100	215,553	10.33	27 JUL 2023 - 27 JUL 2023 26 JUL 2023 - 26 JUL 2023		EMPLOYEES PROVIDENT FUND BOARD [SSH]	197 406	118,262 118,065	10.966
31 JUL 2023 - 31 JUL 2023 28 JUL 2023 - 28 JUL 2023	HLBANK	EMPLOYEES PROVIDENT FUND BOARD [SSH]	66 971	215,453 215,387	10.325	01 AUG 2023 - 01 AUG 2023	KNM	MADAM GAN SIEW LIAT [SSH]	-18,000	214119	5.295
28 JUL 2023 - 28 JUL 2023 27 JUL 2023 - 27 JUL 2023	HLBANK	EMPLOYEES PROVIDENT FUND BOARD [SSH]	-692	215,387	10.322	01 AUG 2023 - 01 AUG 2023	KRONO	DESERT STREAMS INVESTMENTS LIMITED [SSH]	17,113	102,679	11.558
26 JUL 2023 - 26 JUL 2023	HLBANK	EMPLOYEES PROVIDENT FUND BOARD [SSH]	-2,232	215,107	10.309	01 AUG 2023 - 01 AUG 2023	KRONO	MR EDMOND TAY NAM HIONG [DIR/CEO]	8,352	50,112	5.641
01 AUG 2023 - 01 AUG 2023	HUBLINE	BNDM INCORPORATED HOLDINGS SDN. BHD. [SSH]	-17,000	845,701	19.713	01 AUG 2023 - 01 AUG 2023	KRONO	MR EDMOND TAY NAM HIONG [SSH]	8,352	50,112	5.641
01 AUG 2023 - 01 AUG 2023	HUBLINE	DATO RICHARD WEE LIANG HUAT @ RICHARD WEE	-17,000	845,773	19.715	01 AUG 2023 - 01 AUG 2023	KRONO	MR KOK CHEANG-HUNG [DIR/CEO]	4	25	0.003
01 AUG 2023 - 01 AUG 2023	HUBLINE	LIANG CHIAT [DIR/CEO] DATO RICHARD WEE LIANG HUAT @ RICHARD WEE	-17,000	845,773	19.715	01 AUG 2023 - 01 AUG 2023	KRONO	MR TAN JECK MIN [DIR/CEO]	19,927	119,565	13.458
511.00 2020 OT A03 2023		LIANG CHIAT [SSH]	,300	0 10,110	1.2.7.10	01 AUG 2023 - 01 AUG 2023	KRONO	MR TAN JECK MIN (SSH)	19,927	119,565	13.458
01 AUG 2023 - 01 AUG 2023	HUBLINE	MADAM LAU SWEE ENG [SSH]	44,100	650,141	15.155	01 AUG 2023 - 01 AUG 2023 03 AUG 2023 - 03 AUG 2023	KRONO LBS	QUANTUM STORAGE (INDIA) LIMITED [SSH] TAN SRI DATO' SRI IR. LIM HOCK SAN JP [DIR/CEO]	8,000 100	48,000 607,922	5.403 39.465
01 AUG 2023 - 01 AUG 2023		MISS KATRINA LING SHIEK NGEE [DIR/CEO]	44,100	650,141	15.155	03 AUG 2023 - 03 AUG 2023 03 AUG 2023 - 03 AUG 2023	LBS	TAN SRI DATO' SRI IR. LIM HOCK SAN JP [DIR/CEO]	100	603,169	39.465
01 AUG 2023 - 01 AUG 2023 01 AUG 2023 - 01 AUG 2023	HUBLINE	MISS KATRINA LING SHIEK NGEE [SSH] MR BERNARD LING ING TAH [SSH]	44,100 44,100	650,141 650,141	15.155 15.155	31 JUL 2023 - 31 JUL 2023	LBS	TAN SRI DATO' SRI IR. LIM HOCK SAN JP [DIR/CEO]	100	607,822	39.459
01 AUG 2023 - 01 AUG 2023	HUBLINE	MR LING LI KUANG [DIR/CEO]	44,100	650,141	15.155	31 JUL 2023 - 31 JUL 2023	LBS	TAN SRI DATO' SRI IR. LIM HOCK SAN JP [SSH]	100	603,069	39.15
0171002020			,								

Disclaimer: The Information in Insider Activity is extracted from <u>www.shareinvestor.com/fundamental/insider_trades</u>. The information on this page is provided as a service to readers. It does not constitute financial advice and/or any investment recommendations. We assume no liability for damages resulting from or arising out of the use of such information. Whilst every effort is made to ensure accuracy, the information presented is not the official record of shareholder filings. Readers are advised to read the original filings on the Bursa Malaysia website at www.bursamalaysia.com

FRIDAY AUGUST 11 2023 Invest | 44

Notice Period is 30th Ju	ily – 5th Aug	2023				Notice Period is 30th Ju	iy – Sth Aug	2023			
	Stock		Bought / (Sold) ['000]	No. of Shaı Trade [Stock		Bought / (Sold) ['000]	No. of Sha Trade [
Effective Change Date	Name	Buyer/ Seller Name [Classification]	(Solu) [000] Total	Total	% Held	Effective Change Date	Name	Buyer/ Seller Name [Classification]	(Sold) [000] Total	Total	% Held
28 JUL 2023 - 28 JUL 2023	LBS	TAN SRI DATO' SRI IR. LIM HOCK SAN JP [DIR/CEO]	100	607,722	39.452	02 AUG 2023 - 02 AUG 2023	MYNEWS	MR DANG TAI WEN [SSH]	100	401,696	53.534
28 JUL 2023 - 28 JUL 2023	LBS	TAN SRI DATO' SRI IR. LIM HOCK SAN JP [SSH]	100	602,969	39.143	28 JUL 2023 - 28 JUL 2023	NATGATE	DATO' SERI WONG SIEW HAI [DIR/CEO]	-15	6,065	0.293
02 AUG 2023 - 02 AUG 2023	LITRAK	AMANAHRAYA TRUSTEES BERHAD-AMANAH	-300	42,128	7.736	31 JUL 2023 - 31 JUL 2023	NESTLE	EMPLOYEES PROVIDENT FUND BOARD [SSH]	-40	21,381	9.118
	LITENK	SAHAM BUMIPUTERA [SSH]		40.400	7 701	28 JUL 2023 - 28 JUL 2023	NESTLE	EMPLOYEES PROVIDENT FUND BOARD [SSH]	-0.1	21,422	9.135
01 AUG 2023 - 01 AUG 2023	LITRAK	AMANAHRAYA TRUSTEES BERHAD-AMANAH SAHAM BUMIPUTERA [SSH]	-300	42,428	7.791	27 JUL 2023 - 27 JUL 2023	NESTLE	EMPLOYEES PROVIDENT FUND BOARD [SSH]	-19	21,422	9.135
31 JUL 2023 - 31 JUL 2023	LITRAK	AMANAHRAYA TRUSTEES BERHAD-AMANAH SAHAM BUMIPUTERA [SSH]	-250	42,728	7.846	26 JUL 2023 - 26 JUL 2023	NESTLE	EMPLOYEES PROVIDENT FUND BOARD [SSH]	-13	21,441	9.143
28 JUL 2023 - 28 JUL 2023	LITRAK	AMANAHRAYA TRUSTEES BERHAD-AMANAH	-250	42,978	7.892	25 JUL 2023 - 25 JUL 2023	NESTLE	EMPLOYEES PROVIDENT FUND BOARD [SSH]	-36	21,454	9.149
		SAHAM BUMIPUTERA [SSH]				03 AUG 2023 - 03 AUG 2023	NGGB	DATO' GAN KONG HIOK [SSH]	-218	141,835	16.575
27 JUL 2023 - 27 JUL 2023	LITRAK	AMANAHRAYA TRUSTEES BERHAD-AMANAH SAHAM BUMIPUTERA [SSH]	-250	43,228	7.938	03 AUG 2023 - 03 AUG 2023 03 AUG 2023 - 03 AUG 2023	NGGB	DATO' LIM THIAM HUAT [DIR/CEO] DATO' LIM THIAM HUAT [SSH]	2,600	126,712 126,712	14.807 14.807
31 JUL 2023 - 02 AUG 2023	LSH	MR LIM KENG HUN [DIR/CEO]	-110	573,062	81.129	03 AUG 2023 - 03 AUG 2023	NGGB	MISS LIM KAH YEE [DIR/CE0]	2,600	99,680	11.648
31 JUL 2023 - 02 AUG 2023	LSH	MR LIM KENG HUN [SSH]	-110	573,062	81.129	03 AUG 2023 - 03 AUG 2023	NGGB	MISS LIM KAH YEE [SSH]	2,600	99,680	11.648
28 JUL 2023 - 28 JUL 2023	LSH	TAN SRI DATUK SERI LIM KENG CHENG [DIR/CEO]	-100	573,051	81.127	03 AUG 2023 - 03 AUG 2023	NGGB	MISS LIM KAH YEN [DIR/CEO]	2,600	115,377	13.482
28 JUL 2023 - 28 JUL 2023	LSH	TAN SRI DATUK SERI LIM KENG CHENG [SSH]	-100	573,051	81.127	03 AUG 2023 - 03 AUG 2023	NGGB	MISS LIM KAH YEN [SSH]	2,600	115,377	13.482
02 AUG 2023 - 03 AUG 2023	MAGNI	MR TAN POAY SENG [DIR/CEO]	86	117,088	27.01	28 JUL 2023 - 28 JUL 2023	NGGB	DATO' GAN KONG HIOK [SSH]	-1,750	142,053	16.6
31 JUL 2023 - 01 AUG 2023 28 JUL 2023 - 28 JUL 2023	MAGNI	MR TAN POAY SENG [DIR/CEO] MR TAN POAY SENG [DIR/CEO]	364 50	117,002 116,638	26.99 26.91	02 AUG 2023 - 02 AUG 2023	NIHSIN	MISS KHOO WUAN RU [DIR/CEO]	150	96,284	18.386
01 AUG 2023 - 01 AUG 2023	MATRIX	EMPLOYEES PROVIDENT FUND BOARD [SSH]	-1,238	94,821	7.578	02 AUG 2023 - 02 AUG 2023	NIHSIN	MR KHOO CHEE KONG [SSH]	150	96,284	18.386
31 JUL 2023 - 31 JUL 2023	MATRIX	EMPLOYEES PROVIDENT FUND BOARD [SSH]	-1,707	96,059	7.676	01 AUG 2023 - 01 AUG 2023	ORIENT	EMPLOYEE PROVIDENT FUND BOARD [SSH]	-60	53,728	8.661
28 JUL 2023 - 28 JUL 2023	MATRIX	EMPLOYEES PROVIDENT FUND BOARD [SSH]	-1,211	97,766	7.813	31 JUL 2023 - 31 JUL 2023	ORIENT	EMPLOYEE PROVIDENT FUND BOARD [SSH]	-167	53,789	8.671
27 JUL 2023 - 27 JUL 2023	MATRIX	EMPLOYEES PROVIDENT FUND BOARD [SSH]	-3,000	98,977	7.91	28 JUL 2023 - 28 JUL 2023	ORIENT	EMPLOYEE PROVIDENT FUND BOARD [SSH]	-13	53,955	8.697
26 JUL 2023 - 26 JUL 2023	MATRIX	EMPLOYEES PROVIDENT FUND BOARD [SSH]	-974	101,977	8.149	27 JUL 2023 - 27 JUL 2023 26 JUL 2023 - 26 JUL 2023	ORIENT	EMPLOYEE PROVIDENT FUND BOARD [SSH]	-54 -95	53,968 54022	8.699 8.708
01 AUG 2023 - 01 AUG 2023	MAXIS	EMPLOYEES PROVIDENT FUND BOARD ('EPF BOARD') [SSH]	-101	901,788	11.514	01 AUG 2023 - 01 AUG 2023	PADINI	EMPLOYEES PROVIDENT FUND BOARD [SSH]	9	34,923	5.308
31 JUL 2023 - 31 JUL 2023	MAXIS	EMPLOYEES PROVIDENT FUND BOARD ('EPF	-2,004	901,889	11.515	31 JUL 2023 - 31 JUL 2023	PADINI	EMPLOYEES PROVIDENT FUND BOARD [SSH]	170	34,914	5.307
		BOARD') [SSH]				28 JUL 2023 - 28 JUL 2023	PADINI	EMPLOYEES PROVIDENT FUND BOARD [SSH]	2	34,744	5.281
28 JUL 2023 - 28 JUL 2023	MAXIS	EMPLOYEES PROVIDENT FUND BOARD ('EPF BOARD') [SSH]	-1,120	903,893	11.541	01 AUG 2023 - 01 AUG 2023	PANAMY	EMPLOYEES PROVIDENT FUND BOARD [SSH]	-9	7,702	12.679
27 JUL 2023 - 27 JUL 2023	MAXIS	EMPLOYEES PROVIDENT FUND BOARD ('EPF	-1,459	905,013	11.555	31 JUL 2023 - 31 JUL 2023	PANAMY	EMPLOYEES PROVIDENT FUND BOARD [SSH]	-2	7,711	12.693
26 JUL 2023 - 26 JUL 2023	MAXIS	BOARD') [SSH] EMPLOYEES PROVIDENT FUND BOARD ('EPF	-1,808	906,472	11.574	26 JUL 2023 - 26 JUL 2023	PAVREIT	EMPLOYEES PROVIDENT FUND BOARD [SSH]	2,700	390,350	10.698
20 302 2023 - 20 302 2023	MAAIS	BOARD') [SSH]	-1,000	500,472	11.574	31 JUL 2023 - 31 JUL 2023	PBBANK	EMPLOYEES PROVIDENT FUND BOARD [SSH]	-6,616	2,930,860	15.1
02 AUG 2023 - 02 AUG 2023	MAYBANK	AMANAHRAYA TRUSTEES BERHAD - AMANAH SAHAM BUMIPUTERA [SSH]	-1,261	3,778,109	31.343	28 JUL 2023 - 28 JUL 2023	PBBANK	EMPLOYEES PROVIDENT FUND BOARD [SSH]	349	2,937,475	15.13
01 AUG 2023 - 01 AUG 2023	MAYBANK	EMPLOYEES PROVIDENT FUND BOARD [SSH]	1,944	1,610,105	13.357	27 JUL 2023 - 27 JUL 2023	PBBANK	EMPLOYEES PROVIDENT FUND BOARD [SSH]	1,456	2,937,126	15.13
01 AUG 2023 - 01 AUG 2023	MAYBANK	AMANAHRAYA TRUSTEES BERHAD - AMANAH	-1,500	3,779,370	31.353	26 JUL 2023 - 26 JUL 2023 01 AUG 2023 - 01 AUG 2023	PBBANK	EMPLOYEES PROVIDENT FUND BOARD [SSH]	-3,000	2,935,670	15.12
01 AUG 2023 - 01 AUG 2023	MAYBANK		400	832,421	6.906	01 AUG 2023 - 01 AUG 2023	PCHEM	EMPLOYEES PROVIDENT FUND BOARD ("EPF BOARD") [SSH]	3,000	905365	11.317
01 AUG 2023 - 01 AUG 2023 01 AUG 2023 - 01 AUG 2023	MAYBANK	PERMODALAN NASIONAL BERHAD [SSH] YAYASAN PELABURAN BUMIPUTRA [SSH]	-400	832,421	6.906	31 JUL 2023 - 31 JUL 2023	PCHEM	EMPLOYEES PROVIDENT FUND BOARD ("EPF BOARD") [SSH]	94	902445	11.281
31 JUL 2023 - 31 JUL 2023	MAYBANK	EMPLOYEES PROVIDENT FUND BOARD [SSH]	-3,000	1,608,161	13.341	28 JUL 2023 - 28 JUL 2023	PCHEM	EMPLOYEES PROVIDENT FUND BOARD ("EPF	197	902351	11.279
01 AUG 2023 - 01 AUG 2023	MAYBANK	KUMPULAN WANG PERSARAAN (DIPERBADANKAN)	-208	604,271	5.013			BOARD") [SSH]			
		("KWAP") [SSH]				27 JUL 2023 - 27 JUL 2023	PCHEM	EMPLOYEES PROVIDENT FUND BOARD ("EPF BOARD") [SSH]	3,720	902,854	11.286
31 JUL 2023 - 31 JUL 2023	MAYBANK	AMANAHRAYA TRUSTEES BERHAD - AMANAH SAHAM BUMIPUTERA [SSH]	-1,000	3,780,870	31.366	26 JUL 2023 - 26 JUL 2023	PCHEM	EMPLOYEES PROVIDENT FUND BOARD ("EPF	1,050	899,434	11.243
31 JUL 2023 - 31 JUL 2023	MAYBANK	PERMODALAN NASIONAL BERHAD [SSH]	-527	832,821	6.909	01 AUG 2023 - 01 AUG 2023	PENTA	BOARD") [SSH] EMPLOYEES PROVIDENT FUND BOARD [SSH]	1	50,139	7.049
31 JUL 2023 - 31 JUL 2023	MAYBANK	YAYASAN PELABURAN BUMIPUTRA [SSH]	-527	832,821	6.909	28 JUL 2023 - 28 JUL 2023	PENTA	EMPLOYEES PROVIDENT FUND BOARD [SSH]	322	50,139	7.049
28 JUL 2023 - 28 JUL 2023	MAYBANK	EMPLOYEES PROVIDENT FUND BOARD [SSH]	-748	1,611,161	13.366	27 JUL 2023 - 27 JUL 2023	PENTA	EMPLOYEES PROVIDENT FUND BOARD [SSH]	33	49,816	7.003
28 JUL 2023 - 28 JUL 2023	MAYBANK	AMANAHRAYA TRUSTEES BERHAD - AMANAH SAHAM BUMIPUTERA [SSH]	-2,829	3,781,870	31.374	26 JUL 2023 - 26 JUL 2023	PENTA	EMPLOYEES PROVIDENT FUND BOARD [SSH]	303	49,783	6.999
28 JUL 2023 - 28 JUL 2023	MAYBANK	PERMODALAN NASIONAL BERHAD [SSH]	-220	833,347	6.913	01 AUG 2023 - 01 AUG 2023	PESTECH	MR LIM AH HOCK [DIR/CEO]	-20,000	303,987	30.875
28 JUL 2023 - 28 JUL 2023	MAYBANK	YAYASAN PELABURAN BUMIPUTRA [SSH]	-220	833,347	6.913	01 AUG 2023 - 01 AUG 2023	PESTECH	MR LIM AH HOCK [SSH]	-20,000	303,987	30.875
27 JUL 2023 - 27 JUL 2023	MAYBANK	EMPLOYEES PROVIDENT FUND BOARD [SSH]	3,212	1,611,909	13.372	28 JUL 2023 - 28 JUL 2023	PETDAG	EMPLOYEES PROVIDENT FUND BOARD ("EPF	229	123,339	12.415
27 JUL 2023 - 27 JUL 2023	MAYBANK	AMANAHRAYA TRUSTEES BERHAD - AMANAH SAHAM BUMIPUTERA [SSH]	-1,171	3,784,699	31.398	26 111 2022 26 111 2022	DETDAC	BOARD") [SSH]	1	102 110	10.000
27 JUL 2023 - 27 JUL 2023	MAYBANK	PERMODALAN NASIONAL BERHAD [SSH]	-553	833,567	6.915	26 JUL 2023 - 26 JUL 2023	PETDAG	EMPLOYEES PROVIDENT FUND BOARD ("EPF BOARD") [SSH]		123,110	12.392
27 JUL 2023 - 27 JUL 2023	MAYBANK	YAYASAN PELABURAN BUMIPUTRA [SSH]	-553	833,567	6.915	31 JUL 2023 - 31 JUL 2023	PETGAS	EMPLOYEES PROVIDENT FUND BOARD [SSH]	-214	280,297	14.165
26 JUL 2023 - 26 JUL 2023	MAYBANK	EMPLOYEES PROVIDENT FUND BOARD [SSH]	4,769	1,608,696	13.346	28 JUL 2023 - 28 JUL 2023	PETGAS	EMPLOYEES PROVIDENT FUND BOARD [SSH]	-718	280,511	14.176
01 AUG 2023 - 01 AUG 2023	MBMR	EMPLOYEES PROVIDENT FUND BOARD [SSH]	-218	25,023	6.402	27 JUL 2023 - 27 JUL 2023	PETGAS	EMPLOYEES PROVIDENT FUND BOARD [SSH]	4	281,229	14.213
31 JUL 2023 - 31 JUL 2023	MBMR	EMPLOYEES PROVIDENT FUND BOARD [SSH]	-964	25,241	6.457	26 JUL 2023 - 26 JUL 2023	PETGAS	EMPLOYEES PROVIDENT FUND BOARD [SSH]	592	281,226	14.212
28 JUL 2023 - 28 JUL 2023	MBMR	EMPLOYEES PROVIDENT FUND BOARD [SSH]	-1,058	26,206	6.704	01 AUG 2023 - 01 AUG 2023	PGF	MR TAN MING CHONG [DIR/CEO]	4	126	0.08
27 JUL 2023 - 27 JUL 2023	MBMR	EMPLOYEES PROVIDENT FUND BOARD [SSH]	-3	27,264	6.975	01 AUG 2023 - 01 AUG 2023 01 AUG 2023 - 01 AUG 2023	POHUAT	MR TAY KIM HUAT [DIR/CEO] MR TAY KIM HUAT [SSH]	20	70,189	26.489
26 JUL 2023 - 26 JUL 2023	MBMR	EMPLOYEES PROVIDENT FUND BOARD [SSH]	-202	27,267	6.976	28 JUL 2023 - 28 JUL 2023	POHUAT	MR TAY KIM HUAT [DIR/CEO]	10	70,189	26.489
26 JUL 2023 - 27 JUL 2023 26 JUL 2023 - 27 JUL 2023	MBRIGHT	DATO' LEE WAI MUN DIMP. JP. [DIR/CEO] DATO' LEE WAI MUN DIMP. JP. [SSH]	605 605	1,286,570 1,286,570	54.822 54.822	28 JUL 2023 - 28 JUL 2023	POHUAT	MR TAY KIM HUAT [SSH]	10	70169	26.482
26 JUL 2023 - 27 JUL 2023	MBRIGHT	LEADING VENTURES SDN. BHD. [SSH]	605	1,286,570	54.822	31 JUL 2023 - 31 JUL 2023	PPB	EMPLOYEES PROVIDENT FUND BOARD [SSH]	-141	146561	10.302
01 AUG 2023 - 01 AUG 2023	MISC	EMPLOYEES PROVIDENT FUND BOARD [SSH]	675	571,247	12.797	28 JUL 2023 - 28 JUL 2023	РРВ	EMPLOYEES PROVIDENT FUND BOARD [SSH]	-10	146702	10.312
31 JUL 2023 - 31 JUL 2023	MISC	EMPLOYEES PROVIDENT FUND BOARD [SSH]	500	570,571	12.782	26 JUL 2023 - 26 JUL 2023	PPB	EMPLOYEES PROVIDENT FUND BOARD [SSH]	5	146712	10.313
28 JUL 2023 - 28 JUL 2023	MISC	EMPLOYEES PROVIDENT FUND BOARD [SSH]	384	570,071	12.771	01 AUG 2023 - 01 AUG 2023	PRESTAR	MR ANDY TOH JIN HONG [DIR/CEO]	-121	121	0.034
27 JUL 2023 - 27 JUL 2023	MISC	EMPLOYEES PROVIDENT FUND BOARD [SSH]	-69	569,687	12.763	03 AUG 2023 - 03 AUG 2023	PTRANS	DATIN SRI LIM SOW KENG [SSH]	-2,188	216922	29.728
03 AUG 2023 - 03 AUG 2023	MJPERAK	G CAPITAL BERHAD [SSH]	399	26,401	9.282	03 AUG 2023 - 03 AUG 2023	PTRANS	DATO' SRI CHEONG KONG FITT [DIR/CEO]	-2,188	216922	29.729
03 AUG 2023 - 03 AUG 2023	MJPERAK	GUNUNG RESOURCES SDN BHD [SSH]	399	26,401	9.282	03 AUG 2023 - 03 AUG 2023	PTRANS	DATO' SRI CHEONG KONG FITT [SSH]	-2,188	216922	29.729
28 JUL 2023 - 28 JUL 2023	MJPERAK	G CAPITAL BERHAD [SSH]	2,765	26,002	9.142	04 AUG 2023 - 04 AUG 2023	PWF	DATIN LAW HOOI LEAN [DIR/CEO]	1,136	113791	51
28 JUL 2023 - 28 JUL 2023	MJPERAK	GUNUNG RESOURCES SDN BHD [SSH]	2,765	26,002	9.142	04 AUG 2023 - 04 AUG 2023 04 AUG 2023 - 04 AUG 2023	PWF	DATIN LAW HOOI LEAN [SSH] DATO' SIAH GIM ENG [DIR/CEO]	1,136 1,136	113791 113791	51 51
02 AUG 2023 - 02 AUG 2023	MPSOL	MR CHIN WING WAH [DIR/CEO]	750	138,101	61.97	04 AUG 2023 - 04 AUG 2023 04 AUG 2023 - 04 AUG 2023	PWF	DATO' SIAH GIM ENG [DIR/CEO]	1,136	113791	51
02 AUG 2023 - 02 AUG 2023	MPSOL MRCB	MR CHIN WING WAH [SSH] LEMBAGA TABUNG HAJI [SSH]	750	138,101 252,188	61.97 5.645	04 AUG 2023 - 04 AUG 2023 04 AUG 2023 - 04 AUG 2023	PWF	MISS OOI KI WEI [DIR/CEO]	27	1579	0.71
03 AUG 2023 - 03 AUG 2023 28 JUL 2023 - 28 JUL 2023	MRCB	EMPLOYEES PROVIDENT FUND BOARD [SSH]	-1,000	252,188	5.645	04 AUG 2023 - 04 AUG 2023	PWF	MR SIAH WOOI KONG [DIR/CEO]	117	11843	5.3
26 JUL 2023 - 26 JUL 2023	MRDIY	EMPLOYEES PROVIDENT FUND BOARD [SSH]	800	508,083	5.386	04 AUG 2023 - 04 AUG 2023	PWF	MR SIAH WOOI YANG [DIR/CEO]	117	11843	5.3
02 AUG 2023 - 02 AUG 2023	MYEG	KUMPULAN WANG PERSARAAN	1,000	554,486	7.487	04 AUG 2023 - 04 AUG 2023	PWORTH	DATO' ABD AZIZ BIN HAJI SHEIKH FADZIR [DIR/CEO]	5,000	14402	0.963
		(DIPERBADANKAN) [SSH]				31 JUL 2023 - 31 JUL 2023	PWORTH	DATO' ABD AZIZ BIN HAJI SHEIKH FADZIR [DIR/CEO]	4,000	9402	0.629
31 JUL 2023 - 31 JUL 2023	MYEG	KUMPULAN WANG PERSARAAN (DIPERBADANKAN) [SSH]	1,050	553,486	7.474	27 JUL 2023 - 27 JUL 2023	QL	CHIA SONG KOOI [DIR/CEO]	33	6457	0.265
02 AUG 2023 - 02 AUG 2023	MYNEWS	D&D CONSOLIDATED SDN BHD [SSH]	100	394,221	52.538	01 AUG 2023 - 01 AUG 2023	RHBBANK	EMPLOYEES PROVIDENT FUND BOARD [SSH]	-309	1742365	40.649
02 AUG 2023 - 02 AUG 2023	MYNEWS	MR DANG TAI HOCK [DIR/CEO]	100	401,696	53.534	31 JUL 2023 - 31 JUL 2023	RHBBANK	EMPLOYEES PROVIDENT FUND BOARD [SSH]	-679	1742673	40.656
02 AUG 2023 - 02 AUG 2023	MYNEWS	MR DANG TAI HOCK [SSH]	100	401,696	53.534	28 JUL 2023 - 28 JUL 2023	RHBBANK	EMPLOYEES PROVIDENT FUND BOARD [SSH]	-3,000	1743352	40.672
02 AUG 2023 - 02 AUG 2023	MYNEWS	MR DANG TAI LUK [DIR/CEO]	100	401,696	53.534	27 JUL 2023 - 27 JUL 2023 26 JUL 2023 - 26 JUL 2023	RHBBANK	EMPLOYEES PROVIDENT FUND BOARD [SSH] EMPLOYEES PROVIDENT FUND BOARD [SSH]	-910 -1,314	1746352 1747262	40.742 40.763
02 AUG 2023 - 02 AUG 2023	MYNEWS	MR DANG TAI LUK [SSH]	100	401,696	53.534	02 AUG 2023 - 02 AUG 2023	SAPIND	MR KOH KOK HOOI [SSH]	-1,314	6525	40.763 8.965
02 AUG 2023 - 02 AUG 2023	MYNEWS	MR DANG TAI LUK [SSH]	100	401,696	53.534						

Disclaimer: The Information in Insider Activity is extracted from www.shareinvestor.com/fundamental/insider trades. The information on this page is provided as a service to readers. It does not constitute financial advice and/or any investment recommendations. We assume no liability for damages resulting from or arising out of the use of such information. Whilst every effort is made to ensure accuracy, the information presented is not the official record of shareholder filings. Readers are advised to read the original filings on the Bursa Malaysia website at www.bursamalaysia.com

		<u> </u>	
	'e <mark>\$</mark>	J	45

Notice Period is 30th July – 5th Aug 2023						Notice Period is 30th July – 5th Aug 2023					
	liy Stirviag	, 2025	Bought /	No. of Sha	res After				Bought /	No. of Sha	res After
Effective Change Date	Stock	Buyer/ Seller Name [Classification]	(Sold) ['000]	Trade		Effective Change Date	Stock	Buyer/ Seller Name [Classification]	(Sold) ['000]	Trade	
	Name		Total	Total	% Held		Name		Total	Total	% Held
31 JUL 2023 - 31 JUL 2023	SAPIND	MR KOH KOK HOOI [SSH]	1	6515	8.952	01 AUG 2023 - 01 AUG 2023	SWSCAP	DR LOH YEE FEEI [DIR/CEO]	282	6515	2.368
28 JUL 2023 - 28 JUL 2023	SAPIND	MR KOH KOK HOOI [SSH]	6	6514	8.95	25 JUL 2023 - 28 JUL 2023	SWSCAP	DR LOH YEE FEEI [DIR/CEO]	2,222	6233	2.266
28 JUL 2023 - 28 JUL 2023	SAUDEE	MR TAY BEN SENG BENSON [DIR/CEO]	-582	1598	0.14	01 AUG 2023 - 01 AUG 2023	TAKAFUL	EMPLOYEES PROVIDENT FUND BOARD [SSH]	76	107961	12.894
	SEAL		2,179	109251	28.813	31 JUL 2023 - 31 JUL 2023	TAKAFUL	EMPLOYEES PROVIDENT FUND BOARD [SSH]	81	107885	12.885
01 AUG 2023 - 01 AUG 2023		MR CHEN KHAI VOON [SSH]	· ·								
28 JUL 2023 - 28 JUL 2023	SEAL	MR CHEN KHAI VOON [SSH]	44,784	107072	28.238	27 JUL 2023 - 27 JUL 2023	TAKAFUL	EMPLOYEES PROVIDENT FUND BOARD [SSH]	64	107804	12.875
18 JUL 2023 - 18 JUL 2023	SEAL	MR CHEN KHAI VOON [SSH]	62,288	62288	16.427	26 JUL 2023 - 26 JUL 2023	TAKAFUL	EMPLOYEES PROVIDENT FUND BOARD [SSH]	120	107740	12.867
01 AUG 2023 - 01 AUG 2023	SIME	EMPLOYEES PROVIDENT FUND BOARD [SSH]	1,500	952955	13.982	01 AUG 2023 - 01 AUG 2023	TANCO	DATO' SRI ANDREW TAN JUN SUAN [DIR/CEO]	5,500	976535	50.557
28 JUL 2023 - 28 JUL 2023	SIME	KUMPULAN WANG PERSARAAN (DIPERBADANKAN) [SSH]	-604	535281	7.854	01 AUG 2023 - 01 AUG 2023	TANCO	DATO' SRI ANDREW TAN JUN SUAN [SSH]	5,500	976535	50.557
25 JUL 2023 - 25 JUL 2023	SIME	EMPLOYEES PROVIDENT FUND BOARD [SSH]	929	951455	13.96	01 AUG 2023 - 01 AUG 2023	TENAGA	EMPLOYEES PROVIDENT FUND BOARD [SSH]	-1,229	855941	14.79
						31 JUL 2023 - 31 JUL 2023	TENAGA	EMPLOYEES PROVIDENT FUND BOARD [SSH]	-4,514	857171	14.81
24 JUL 2023 - 24 JUL 2023	SIME	EMPLOYEES PROVIDENT FUND BOARD [SSH]	3,000	950526	13.946	28 JUL 2023 - 28 JUL 2023	TENAGA	EMPLOYEES PROVIDENT FUND BOARD [SSH]	-3,624	861685	14.89
01 AUG 2023 - 01 AUG 2023	SIMEPLT	AMANAHRAYA TRUSTEES BERHAD - AMANAH SAHAM BUMIPUTERA [SSH]	-1,000	3173750	45.892	27 JUL 2023 - 27 JUL 2023	TENAGA	EMPLOYEES PROVIDENT FUND BOARD [SSH]	-2,724	865309	14.95
31 JUL 2023 - 01 AUG 2023	SIMEPLT	EMPLOYEES PROVIDENT FUND BOARD [SSH]	714	1013884	14.661	26 JUL 2023 - 26 JUL 2023	TENAGA	EMPLOYEES PROVIDENT FUND BOARD [SSH]	-4,911	868033	15
31 JUL 2023 - 31 JUL 2023	SIMEPLT	AMANAHRAYA TRUSTEES BERHAD - AMANAH	-563	3174750	45.906	31 JUL 2023 - 31 JUL 2023	TIMECOM	EMPLOYEES PROVIDENT FUND BOARD [SSH]	293	143567	7.774
31 JUL 2023 - 31 JUL 2023	SIVIEPLI	SAHAM BUMIPUTERA [SSH]	-303	3174750	45.900						
28 JUL 2023 - 28 JUL 2023	SIMEPLT	EMPLOYEES PROVIDENT FUND BOARD [SSH]	112	1013170	14.65	26 JUL 2023 - 26 JUL 2023	TIMECOM	EMPLOYEES PROVIDENT FUND BOARD [SSH]	3,000	143274	7.758
28 JUL 2023 - 28 JUL 2023	SIMEPLT	AMANAHRAYA TRUSTEES BERHAD - AMANAH	-1,429	3175313	45.914	01 AUG 2023 - 01 AUG 2023	тм	EMPLOYEE PROVIDENT FUND BOARD (EPF BOARD) [SSH]	3,000	621556	16.263
		SAHAM BUMIPUTERA [SSH]				02 AUG 2023 - 02 AUG 2023	тм	KUMPULAN WANG PERSARAAN	-1,000	413319	10.814
27 JUL 2023 - 27 JUL 2023	SIMEPLT	EMPLOYEES PROVIDENT FUND BOARD [SSH]	-50	1013058	14.648	02 A00 2023 - 02 A00 2023		(DIPERBADANKAN) [SSH]	-1,000	410019	10.014
26 JUL 2023 - 26 JUL 2023	SIMEPLT	EMPLOYEES PROVIDENT FUND BOARD [SSH]	-2	1013107	14.649	31 JUL 2023 - 31 JUL 2023	тм	EMPLOYEE PROVIDENT FUND BOARD (EPF BOARD)	3,000	618556	16.184
27 JUL 2023 - 27 JUL 2023	SIMEPLT	AMANAHRAYA TRUSTEES BERHAD - AMANAH	-905	3176742	45.935			[SSH]			
		SAHAM BUMIPUTERA [SSH]				01 AUG 2023 - 01 AUG 2023	тм	KUMPULAN WANG PERSARAAN (DIPERBADANKAN) [SSH]	-356	414319	10.84
01 AUG 2023 - 01 AUG 2023	SIMEPROP	EMPLOYEES PROVIDENT FUND BOARD [SSH]	-250	588856	8.659	28 JUL 2023 - 28 JUL 2023	тм	EMPLOYEE PROVIDENT FUND BOARD (EPF BOARD)	1,247	615576	16.106
02 AUG 2023 - 02 AUG 2023	SIMEPROP	KUMPULAN WANG PERSARAAN (DIPERBADANKAN) [SSH]	777	444164	6.531			[SSH]	.,		
31 JUL 2023 - 31 JUL 2023	SIMEPROP	EMPLOYEES PROVIDENT FUND BOARD [SSH]	-4,588	589106	8.662	31 JUL 2023 - 31 JUL 2023	тм	KUMPULAN WANG PERSARAAN	-250	414674	10.849
								(DIPERBADANKAN) [SSH]			
01 AUG 2023 - 01 AUG 2023	SIMEPROP	KUMPULAN WANG PERSARAAN (DIPERBADANKAN) [SSH]	753	443387	6.52	27 JUL 2023 - 27 JUL 2023	тм	EMPLOYEE PROVIDENT FUND BOARD (EPF BOARD) [SSH]	2,587	614329	16.074
28 JUL 2023 - 28 JUL 2023	SIMEPROP	EMPLOYEES PROVIDENT FUND BOARD [SSH]	1,000	593694	8.73	26 JUL 2023 - 26 JUL 2023	тм	EMPLOYEE PROVIDENT FUND BOARD (EPF BOARD)	1,746	611742	16.006
31 JUL 2023 - 31 JUL 2023	SIMEPROP	KUMPULAN WANG PERSARAAN	2,176	442634	6.509			[SSH]			
		(DIPERBADANKAN) [SSH]				31 JUL 2023 - 31 JUL 2023	TOPGLOV	MR LIM CHEONG GUAN [DIR/CEO]	39	1039	0.013
27 JUL 2023 - 27 JUL 2023	SIMEPROP	EMPLOYEES PROVIDENT FUND BOARD [SSH]	-4,435	592694	8.715	31 JUL 2023 - 31 JUL 2023	TOPGLOV	MR LIM HOOI SIN [DIR/CEO]	52	7172	0.09
28 JUL 2023 - 28 JUL 2023	SIMEPROP	KUMPULAN WANG PERSARAAN	1,448	440458	6.477	31 JUL 2023 - 31 JUL 2023	TOPGLOV	MR NG YONG LIN [DIR/CEO]	35	1075	0.013
		(DIPERBADANKAN) [SSH]				31 JUL 2023 - 31 JUL 2023	TOPGLOV	TAN SRI DR LIM WEE CHAI [DIR/CEO]	52	7470	0.093
03 AUG 2023 - 03 AUG 2023	SKPRES	KUMPULAN WANG PERSARAAN (DIPERBADANKAN) [SSH]	134	121288	7.763	01 AUG 2023 - 01 AUG 2023	UEMS	URUSHARTA JAMAAH SDN BHD [SSH]	-5,500	260362	5.147
01 AUG 2023 - 01 AUG 2023	SKPRES	EMPLOYEES PROVIDENT FUND BOARD [SSH]	400	125317	8.021	31 JUL 2023 - 31 JUL 2023	UEMS	URUSHARTA JAMAAH SDN BHD [SSH]	-4,478	265862	5.256
02 AUG 2023 - 02 AUG 2023	SKPRES	KUMPULAN WANG PERSARAAN	153	121155	7.755	28 JUL 2023 - 28 JUL 2023	UEMS	URUSHARTA JAMAAH SDN BHD [SSH]	-9,245	270340	5.344
02 A00 2023 - 02 A00 2023	SKI KES	(DIPERBADANKAN) [SSH]	100	121100	7.755						
31 JUL 2023 - 31 JUL 2023	SKPRES	EMPLOYEES PROVIDENT FUND BOARD [SSH]	277	124917	7.995	27 JUL 2023 - 27 JUL 2023	UEMS	URUSHARTA JAMAAH SDN BHD [SSH]	-29,528	279585	5.527
01 AUG 2023 - 01 AUG 2023	SKPRES	KUMPULAN WANG PERSARAAN	122	121001	7.745	26 JUL 2023 - 26 JUL 2023	UEMS	URUSHARTA JAMAAH SDN BHD [SSH]	6,033	309114	6.111
		(DIPERBADANKAN) [SSH]				01 AUG 2023 - 01 AUG 2023	UMW	EMPLOYEES PROVIDENT FUND BOARD [SSH]	-555	105203	9.005
31 JUL 2023 - 31 JUL 2023	SKPRES	KUMPULAN WANG PERSARAAN (DIPERBADANKAN) [SSH]	251	120879	7.737	31 JUL 2023 - 31 JUL 2023	UMW	EMPLOYEES PROVIDENT FUND BOARD [SSH]	-1,568	105758	9.052
27 JUL 2023 - 27 JUL 2023	SKPRES	EMPLOYEES PROVIDENT FUND BOARD [SSH]	95	124639	7.978	28 JUL 2023 - 28 JUL 2023	UMW	EMPLOYEES PROVIDENT FUND BOARD [SSH]	3	107326	9.187
						27 JUL 2023 - 27 JUL 2023	UMW	EMPLOYEES PROVIDENT FUND BOARD [SSH]	241	107323	9.186
26 JUL 2023 - 26 JUL 2023	SKPRES	EMPLOYEES PROVIDENT FUND BOARD [SSH]	407	124544	7.972	26 JUL 2023 - 26 JUL 2023	UMW	EMPLOYEES PROVIDENT FUND BOARD [SSH]	36	107082	9.166
03 AUG 2023 - 03 AUG 2023	SMRT	MR MAHA RAMANATHAN PALAN [DIR/CEO]	100	200	0.045	31 JUL 2023 - 31 JUL 2023	UOADEV	EMPLOYEES PROVIDENT FUND BOARD ("EPF	-189	265258	10.912
04 AUG 2023 - 04 AUG 2023	SNTORIA	DATUK CHU BOON TIONG [DIR/CEO]	2,139	2139	0.349			BOARD") [SSH]			
27 JUL 2023 - 28 JUL 2023	SPRITZER	DATIN CHUA SHOK TIM @ CHUA SIOK HOON [SSH]	350	162378	50.858	27 JUL 2023 - 27 JUL 2023	UOADEV	EMPLOYEES PROVIDENT FUND BOARD ("EPF BOARD") [SSH]	-217	265447	10.92
27 JUL 2023 - 28 JUL 2023	SPRITZER	DATO LIM A HENG @ LIM KOK CHEONG [DIR/CEO]	350	162378	50.858	01 4110 2022 01 4110 2022	LITOPIT		.1	20760	7 175
27 JUL 2023 - 28 JUL 2023	SPRITZER	DATO LIM A HENG @ LIM KOK CHEONG [SSH]	350	162378	50.858	01 AUG 2023 - 01 AUG 2023	UTDPLT	EMPLOYEES PROVIDENT FUND BOARD [SSH]	-1	29760	7.175
27 JUL 2023 - 28 JUL 2023	SPRITZER	LANGIT MAKMUR SDN. BHD. [SSH]	350	101106	31.667	31 JUL 2023 - 31 JUL 2023	UTDPLT	EMPLOYEES PROVIDENT FUND BOARD [SSH]	-290	29761	7.175
27 JUL 2023 - 28 JUL 2023	SPRITZER	MR LAM SANG [DIR/CEO]	130	2347	0.735	28 JUL 2023 - 31 JUL 2023	UTDPLT	DATO' MOHAMAD NASIR BIN AB. LATIF [DIR/CEO]	10	95	0.023
27 JUL 2023 - 28 JUL 2023	SPRITZER	UNIKAMPAR CREDIT AND LEASING SDN. BHD. [SSH]	350	135324	42.384	26 JUL 2023 - 26 JUL 2023	UTDPLT	EMPLOYEES PROVIDENT FUND BOARD [SSH]	-20	30051	7.245
27 JUL 2023 - 28 JUL 2023	SPRITZER	UNIYELEE SDN. BHD. [SSH]	350	135324	42.384	28 JUL 2023 - 28 JUL 2023	UWC	EMPLOYEES PROVIDENT FUND BOARD [SSH]	191	77469	7.032
	SPRITZER		350	101106	31.667	27 JUL 2023 - 27 JUL 2023	UWC	EMPLOYEES PROVIDENT FUND BOARD [SSH]	47	77278	7.015
27 JUL 2023 - 28 JUL 2023		YEE LEE CORPORATION BHD. [SSH]				26 JUL 2023 - 26 JUL 2023	UWC	EMPLOYEES PROVIDENT FUND BOARD [SSH]	28	77231	7.01
27 JUL 2023 - 28 JUL 2023	SPRITZER	YEE LEE ORGANIZATION BHD. [SSH]	350	135324	42.384	01 AUG 2023 - 01 AUG 2023	WEG-	MR KEH WEE KIET [DIR/CEO]	-150	41600	30.253
27 JUL 2023 - 28 JUL 2023	SPRITZER	YELETA HOLDINGS SDN. BHD. [SSH]	350	135324	42.384		MANS-WC				
27 JUL 2023 - 28 JUL 2023	SPRITZER	YOUNG WEI HOLDINGS SDN. BHD. [SSH]	350	135324	42.384	31 JUL 2023 - 31 JUL 2023	WEG- MANS-WC	MR KEH WEE KIET [DIR/CEO]	-1,200	41750	30.362
02 AUG 2023 - 02 AUG 2023	SPSETIA	KUMPULAN WANG PERSARAAN (DIPERBADANKAN) [SSH]	570	406384	9.96	02 4110 2000 - 00 1110 2000			0.000	1010466	20.465
	SDIDGE		44	100	0.052	03 AUG 2023 - 03 AUG 2023	WIDAD	TAN SRI MUHAMMAD IKMAL OPAT BIN ABDULLAH [SSH]	2,389	1213460	39.465
04 AUG 2023 - 04 AUG 2023	SRIDGE	MR TAN WIN SEN [DIR/CEO]	44	109	0.052	02 AUG 2023 - 02 AUG 2023	WIDAD	TAN SRI MUHAMMAD IKMAL OPAT BIN ABDULLAH	-4,000	1211071	39.387
31 JUL 2023 - 31 JUL 2023	SSB8	TAN SRI DATUK SERI GAN YU CHAI [DIR/CEO]	-2,259	1233889	54.294			[SSH]			
31 JUL 2023 - 31 JUL 2023	SSB8	TAN SRI DATUK SERI GAN YU CHAI [SSH]	-2,259	1233889	54.294	01 AUG 2023 - 01 AUG 2023	WIDAD	TAN SRI MUHAMMAD IKMAL OPAT BIN ABDULLAH [SSH]	6,823	1215071	39.898
28 JUL 2023 - 28 JUL 2023	SUCCESS	MISS TAN CHUNG CHIAH [DIR/CEO]	1,298	6172	2.69	21 111 2022 01 111 2025	MIDAD		0.202	1000040	20 (74
01 AUG 2023 - 01 AUG 2023	SUNCON	EMPLOYEES PROVIDENT FUND BOARD [SSH]	88	125178	9.709	31 JUL 2023 - 31 JUL 2023	WIDAD	TAN SRI MUHAMMAD IKMAL OPAT BIN ABDULLAH [SSH]	-9,393	1208248	39.674
01 AUG 2023 - 01 AUG 2023	SUNWAY	EMPLOYEES PROVIDENT FUND BOARD [SSH]	-450	428572	8.65	28 JUL 2023 - 28 JUL 2023	WIDAD	TAN SRI MUHAMMAD IKMAL OPAT BIN ABDULLAH	3,765	1217641	40.072
31 JUL 2023 - 31 JUL 2023	SUNWAY	EMPLOYEES PROVIDENT FUND BOARD [SSH]	-181	429082	8.66			[SSH]			
28 JUL 2023 - 28 JUL 2023	SUNWAY	EMPLOYEES PROVIDENT FUND BOARD [SSH]	680	429263	8.66	04 AUG 2023 - 04 AUG 2023	XL	DATO' KHOO YIK CHOU [DIR/CEO]	956	1252	0.515
02 AUG 2023 - 02 AUG 2023	SWIFT	MR LOO HOOI KEAT [DIR/CEO]	100	349893	39.725	31 JUL 2023 - 31 JUL 2023	XL	DATO' KHOO YIK CHOU [DIR/CEO]	296	296	0.122
02 AUG 2023 - 02 AUG 2023	SWIFT	MR LOO HOOI KEAT [SSH]			39.725	31 JUL 2023 - 31 JUL 2023	YINSON	EMPLOYEES PROVIDENT FUND BOARD [SSH]	130	472801	16.266
			100	349893		01 AUG 2023 - 01 AUG 2023	YINSON	KUMPULAN WANG PERSARAAN	-35	190497	6.553
01 AUG 2023 - 01 AUG 2023	SWIFT	MR LOO YONG HUI [DIR/CEO]	675	325671	36.977			(DIPERBADANKAN) [SSH]			
02 AUG 2023 - 02 AUG 2023	SWSCAP	DR LOH YEE FEEI [DIR/CEO]	500	7015	2.55	28 JUL 2023 - 28 JUL 2023	YINSON	EMPLOYEES PROVIDENT FUND BOARD [SSH]	255	472671	16.262

n in Insider Activity is extracted from ne information in inside Activity is extracted from www.snarenvestor.com/fundamental/insider_trades. The information on this page is provided as a service to readers. It does not constitute financial advice and/or any investment recommendations. We assume no liability for damages resulting from or arising out of the use of such information. Whilst every effort is made to ensure accuracy, the information presented is not the official record of shareholder filings. Readers are advised to read the original filings on the Bursa Malaysia website at www.bursamalaysia.com



al/insider_trades. The info



INVESTOR RELATIONS

On 25 July 2023, **CapitaLand Malaysia Trust (CLMT)** announced its second quarter results ended 30 June 2023 and approved the 1H 2023 Income Distribution. It has also been determined that the Distribution Reinvestment



FRIDAY AUGUST 11 2023 Invest | 46

Plan shall apply to the 1H 2023 Income Distribution, which allows Unitholders to reinvest their 1H 2023 Income Distribution in new CLMT Units, where the gross electable portion will be the entire 1.19 sen per CLMT Unit (of which 1.14 sen per CLMT Unit is taxable and 0.05 sen per CLMT Unit is non-taxable in the hands of CLMT Unitholders) of the 1H 2023 Income Distribution.

The DRP provides the Unitholders the option to reinvest the entire Electable Portion or part of the Electable Portion in new CLMT Units. If the Unitholder elects not to participate in the DRP, then the Electable Portion will be paid wholly in cash.

The Board of Directors of CapitaLand Malaysia Mall REIT Management wishes to announce that the issue price of the new CapitaLand Malaysia Trust Units to be issued pursuant to the DRP applicable to the 1H 2023 Income Distribution has been fixed today at RM0.4767 per new CLMT Unit, based on the 5-market day volume weighted average market price of CLMT Units up to and including 4 August 2023 of RM0.5300, being the last trading day immediately prior to the Price Fixing Date. The Issue Price was fixed after:

deducting the 1H 2023 Income Distribution of RM0.0119 per CLMT Unit; and applying a discount of RM0.0414 which is a 8.0% discount to the ex-distribution 5-market day VWAMP of RM0.5181 per CLMT Unit. The entitlement date for the 1H 2023 Income Distribution and the DRP have been fixed on 21 August 2023. Barring any unforeseen circumstances, the new CLMT Units arising from the exercise of the DRP will be listed on the Main Market of Bursa Malaysia Securities Berhad on 26 September 2023.

INVESTOR RELATIONS

MR D.I.Y. Group Berhad

(MRDIY) continues its growth trajectory, reporting steady progression on all key metrics in 2QFY2023 when compared to the corresponding period in 2022. The Group delivered RM1.1 billion in revenue in



2QFY2023, a 4.9% increase compared to 2QFY2022, primarily attributed to positive contributions from new stores. In tandem with this, total transactions rose 13.1% y-o-y to 40.9 million transactions in 2QFY2023. Gross profit margin for 2QFY2023 rose a significant 5.3 percentage points y-o-y to 46.3%. This notable improvement is due to a significant decline in freight costs, which has normalised to pre-pandemic levels, as well as the impact of the price adjustment exercise carried out in FY2022. GP increased 18.5% y-o-y to RM509.0 million, primarily driven by the increase in revenue and higher GP margin. Profit before tax for the period rose 9.8% y-o-y to RM201.3 million, partially offset by higher operating expenses, particularly from higher employee cost incurred following a 25% increase in the minimum wage rate, which came into effect on 1st May 2022. Consequently, net earnings margin increased 0.8 percentage points to 13.7% compared to 12.9%.



Optimax Holdings Berhad

(OPTIMAX), has obtained the license from the Ministry of Health Malaysia to offer plastic surgery and aesthetic



services at its Optimax Ipoh Specialist Centre. These new services will complement and enhance the Group's current offerings, enabling Optimax to leverage on its facilities and team effectively. This strategic integration aligns with Optimax's business expansion strategy.

FRIDAY AUGUST 11 2023 Invest | 47

INVESTOR RELATIONS

FRIDAY AUGUST 11 2023 Invest |48



Maxis Berhad's (MAXIS) Media Release for 2Q2023 Financial Results for the Quarter Ended 30 June 2023. Maxis delivered healthy financial performance for the second quarter ended 30 June 2023. Service revenue (excluding wholesale voice) increased 3.2% year-on-year and earning were maintained amidst a challenging operating environment, with higher Profit After Tax at RM329 million. The Company declared an interim dividend of 4 sen net per share for the quarter.

With a focus on fixed-mobile convergence and ambition to grow market share, Maxis continued to see encouraging growth across its consumer and enterprise businesses. Postpaid revenue increased, driven by higher subscriptions. Home Connectivity saw another quarter of double-digit growth, with total connections now crossing the 700k mark. Maxis' Enterprise business continued its upward momentum, delivering a revenue growth of 3.4% year-on-year.

Upcoming PO												
NAME OF COMPANY	OFFER OPENING	PERIOD CLOSING	ISSUE PRICE (Per Ordinary Share)	LISTING SOUGHT	DATE OF LISTING							
KGW GROUP BERHAD	30 Jun 2023	18 Jul 2023	RM0.21	ACE MARKET	1 Aug 2023							
GLOSTREXT BERHAD	27 Jul 2023	02 Aug 2023	RM0.19	ACE MARKET	15 Aug 2023							

Disclaimer: The information in the Investor Relations page is extracted from individual companies' announcements in www.bursamalaysia.com. The information on this page is provided as a service to readers. We assume no liability for damages resulting from or arising out of the use of such information. Whilst every effort is made to ensure accuracy, the information presented has been simplified for your reading pleasure. Readers are advised to read the original and complete filings on the Bursa Malaysia website at <a href="https://www.bursamalaysia.com/market_information/announcements/company_announcements/comp

CAREER WITH US



SHARE INVESTOR®

ShareInvestor Malaysia is a technology company with offices in the region. The company's services include Online Investor Relations and Corporate Website Design services to public listed companies (B2B); Subscription (SAAS) and Investor Education to retail investors (B2C) and publishing Inve\$t weekly. More information about the company can be found at <u>www.shareinvestor.com.my</u>. We are looking for a suitably experienced, matured and dynamic candidate to join our Malaysia operations.

WE'RE HIRING!

Job Responsibilities:

Reporting to the Group Managing Director - Investor Relations, you will be responsible for:

- the full sales cycle from initial client contact to presentation, contract negotiation and closing of sales.
- identifying and acquiring new clients.
- managing existing client accounts and maintain excellent relationships for contract renewals and to up-sell new business solutions.
- meeting and exceeding Quarterly & Annual sales targets and KPIs.
- coordinating internal resources for service delivery and clients' satisfaction to ensure quality of service fulfilment.
- working as part of a dynamic sales team where high performance will be highly rewarded.

Position:

SALES MANAGER Investor Relations Division



Job Requirements:

- Minimum 3-5 years of working experience in sales with strengths in writing, pitching, negotiating & closing sales.
- Degree/Diploma in any discipline.
- Knowledge in Investor Relations (IR) and/or Public Relations (PR) will be an advantage.
- Independent and career-minded.
- Results oriented and performance driven.
- Possess good interpersonal and communication skills.

Compensation scheme:

- Hybrid working arrangement: Work from home option on certain day/s of each week (but subject to change by management).
- Attractive basic salary and incentive scheme plus entertainment, travelling & mobile phone allowance.
- Annual performance review with opportunity for career advancement.
- Opportunity to collaborate with colleagues from other ASEAN countries and cultures.

If you are interested, please send your updated resume, current and expected salary, and a recent photograph via email to <u>hr.my@shareinvestor.com</u> before **30th August 2023**.