

A Weekly e-Publication by SHAREINVESTOR.com



- O3 LEADERBOARD
- 05 SHARIAH HOT STOCKS
- 06 COMPANY SPOTLIGHT
- O8 SHARIAH MOMENTUM UP STOCKS
- 10 NON SHARIAH HOT STOCKS
- 12 UP TRENDING STOCKS

- 14 GROWTH STOCKS
- 16 DIVIDEND STOCKS
- 17 BROKERS' CALL
- 18 LONG COMPANIES
- 20 SPECIAL FEATURE
 GAMUDA LAND
- 24 MARKET SENTIMENTS

- 28 REGIONAL MARKETS
- 29 BEHIND THE ACTION
- 34 FROM THE OBSERVER
- 38 INSIDER ACTIVITY
- 41 INVESTOR RELATIONS
- 44 CAREERS AT SHAREINVESTOR





Invest with Knowledge

CORPORATE

Managing Director (Malaysia) & Publisher **Edward Stanislaus**

edward@shareinvestor.com

SALES & MARKETING

Director Elizabeth Tan

elizabeth.tan@shareinvestor.com

Online IR Manager Letticia Wong

letticia.wong@shareinvestor.com

Advertising & Sponsorship Sales Manager

Sharon Lee

sharon.lee@shareinvestor.com

MARKET DATA ANALYTICS

(marketdata.my@shareinvestor.com)

Account Manager Heidee Ahmad

heidee.ahmad@shareinvestor.com

Coordinator

Watie Nordin

watie.nordin@shareinvestor.com

MARKET DATA ANALYTICS & EDITORIAL

Market Data & Media Coordinator Silas Emmanuel Joseph

silas.joseph@shareinvestor.com

MARKET DATA ANALYTICS & EDITORIAL

Market Data Analyst Nickson Aw

nickson.aw@shareinvestor.com

MARKETING COMMUNICATIONS

Marcomm Manager Danny Ng

CREATIVE & DESIGN

Andric See Manager Asst. Manager Ivy Yap Web Developer Nurul Atigah Aiman Jasmin Izwan Rusli

IT APPS

Project Manager Amir Yusoff Sr. Software Engineer | Mohd. Qasem Software Engineer Lian Kok Keong

FINANCE, ADMIN & HR

| Shireen Goh Manager Sn. Accounts Executive | Jessie Ho | Ng Jin Yng Accounts Assistant

SHAREINVESTOR HOLDINGS

Chairman | Patrick Daniel **Group CEO** | Christopher Lee **Group COO** | Lim Dau Hee **Group CFO** | Teo Siew May



GIVE A MAN A FISH AND YOU FEED HIM FOR A DAY; TEACH A MAN TO FISH AND

YOU FEED HIM FOR A LIFETIME ShareInvestor Malaysia Sdn. Bhd. (200001023956) (526564-M)

(Formerly known as SI Portal.com Sdn. Bhd.) Unit No. DF2-07-03A. Level 7,

Persoft Tower, 6B Persiaran Tropicana, 47410 Petaling Jaya, Selangor Darul Ehsan. Hotline : 603 7803 1791


: 011 6343 8939 Mobile : 603 7803 1792 Fax

Website: www.ShareInvestor.com.my

www.ShareInvestorHoldings.com www.Facebook.com/ShareInvestorMalaysia

ADVERTISEMENT ENQUIRY

bulthaup takes care of the details so that you can enjoy a harmonious environment.





XTRA

XTRA FURNITURE SDN BHD The Gardens Mall, Mid Valley City 2nd flr unit 236 + 237 kitchen@xtrafurniture.com xtrafurniture.com/bulthaup fb.com/bulthaupmalaysia

www.shareinvestor.com - market data at your fingertips



ShareInvestor WebPro (www.shareinvestor.com/my) Prices > Stock Prices > Bursa > click Stocks tab

- 1. mouse over Ranking > select Top Active > all Shariah stocks are denoted with an [S] > mouse over Column Layout > select Edit Customs > select Name > select Volume > select Last Done Price > Mouse Over Column Layout > select Custom
- 2. mouse over Ranking > select Top Turnover > all Shariah stocks are denoted with an [S] > mouse over Column Layout > select Edit Customs > select Name > select Last Done Price > select Value > Mouse Over Column Layout > select Custom
- 3. mouse over Ranking > select Top Gainers (Over 5 Trading Days) > mouse over Column Layout > select Edit Customs > select Name > select Last Done Price > select 5 Days Change > select 5 Days % Change > Mouse Over Column Layout > select Custom
- 4. mouse over Ranking > select Top Losers (Over 5 Trading
- 5. mouse over Ranking > select Top % Gainers (Over 5 Trading Days)
- 6. mouse over Ranking > select Top % Losers (Over 5 Trading Days)

Shariah Top Actives (as at Yesterday)

Name	Price (RM)	Volume
MMAG [S]	0.045	1,671,058
BINTAI [S]	0.105	446,755
TOPGLOV [S]	1.000	431,055
DNEX [S]	0.765	377,562
HIBISCS [S]	0.850	358,899
MYEG [S]	0.775	335,413
WIDAD [S]	0.380	315,800
ATAIMS [S]	0.300	312,038
CYPARK [S]	0.355	309,992
SEDANIA [S]	0.430	268,480

Shariah Top Turnover (as at Yesterday)

Name	Price (RM)	Value (RM)
PCHEM [S]	8.720	86,066,682
TOPGLOV [S]	1.000	42,838,659
IHH [S]	6.470	38,777,430
INARI [S]	2.700	32,139,602
HIBISCS [S]	0.850	30,466,784
DNEX [S]	0.765	28,647,482
PMETAL [S]	4.390	26,349,854
MYEG [S]	0.775	25,897,512
TENAGA [S]	7.980	21,784,481
HARTA [S]	2.720	21,278,249

Top Gainers (over 5 Trading days as at Yesterday)

Name	Price (RM)	Change (RM)
MPI	30.440	+2.880
PETDAG	23.000	+1.160
VITROX	7.470	+0.860
KLK	21.560	+0.820
UTDPLT	14.640	+0.760
CARLSBG	22.680	+0.740
CHINHIN	3.900	+0.700
PCHEM	8.720	+0.690
BKAWAN	22.600	+0.640
AEONCR	14.160	+0.620

Top % Gainers (over 5 Trading days as at Yesterday)

Name	Price (RM)	Change (%)
AGES	0.465	+52.46
ANZO	0.015	+50.00
CAP	0.015	+50.00
МСОМ	0.100	+42.86
CGB	0.945	+37.55
DGB	0.020	+33.33
CNASIA	0.335	+31.37
UCREST	0.110	+29.41
NETX	0.090	+28.57
TOPBLDS	0.045	+28.57

Top Losers (over 5 Trading days as at Yesterday)

Name	Price (RM)	Change (RM)
CARZO	1.260	-0.560
DLADY	32.600	-0.500
F&N	20.820	-0.480
HARISON	5.440	-0.330
NSOP	3.510	-0.280
BAT	10.520	-0.260
DSR	0.900	-0.170
BIPORT	5.200	-0.150
омн	1.890	-0.150
APM	1.890	-0.130

Top % Losers (over 5 Trading days as at Yesterday)

Name	Price (RM)	Change (%)			
EAH	0.005	-50.00			
VSOLAR	0.005	-50.00			
CARZO	1.260	-30.77			
DOLMITE	0.015	-25.00			
KHEESAN	0.090	-21.74			
JOE	0.020	-20.00			
BARAKAH	0.025	-16.67			
ВТМ	0.100	-16.67			
DSR	0.900	-15.89			
ORGABIO	0.265	-13.11			

Disclaimer: The information on this page is provided as a service to readers. It does not constitute financial advice and/or any investment recommendations. Past performance is not indicative of future

BUSINESS DISTRICT

CAPEX SUBSIDY 5%GRR TENANTS

up to RM100k*

up to 3 years*

READY

ROI opportunities*

Unlock Your Deals Now





Price & Volume Distribution Charts (as at Yesterday)

Technical Analysis

DEFINITION: Shariah compliant stocks with Technical Analysis showing 5-days & 10-days Moving Average Price below Yesterday's Close over past 3 days and with Volume Spike.

CHART GUIDE: Volume Distribution Chart is a statistical interpretation of the current sentiment on each stock in graphical format. The highest bar categorized as >150k is likely to be traded by institutions or super dealers, while the lowest bar categorized as <15k usually represents retail investors. "Buy Up" refers to more buyers snatching up the lots queued at selling price. "Sell Down" refers to sellers selling their shares to the buying queue





ShareInvestor WebPro > Screener > Market Screener (FA &

TA)>select BURSA>add criteria

- Technical Analysis Conditions tab select (i) Moving Average Below Close (ii) Volume Spike
- Fundamental Analysis Conditions tab >select (iii) Revenue
 Prices & Other Conditions tab > select (iv) Is Shariah Compliant Technical Analysis Conditions tab select (v) Moving Average
- Technical Analysis Conditions tab select (vii) Moving Average

B. Conditions (Criteria Filters)

- 1. Moving Average Below Close select (MA) type (5) below close price for type (3) days
- 2. Volume Spike Volume type (1) greater than type (5) days average
- 3. Revenue ("000) select (more than) type (1) for the past select (1) financial year(s)
- 4. Is Shariah Compliant select Yes
- 5. Moving Average Below Close select (MA) type (10) below close price for type (3) days
- Last Done Price select (more than) type (0.3)
- 7. Moving Average Below Close select (EMA) type (5) below close price for type (3) days
- > click Save Template > Create New Template type (Shariah Hot Stocks) > click Create
- > click Save Template as > select Shariah Hot Stocks >
- > Sort By: Select (Vol) Select (Desc)
- > Mouse over stock name > Charts > click C2 Charts or Volume Distribution

DATASONIC GROUP BERHAD (5216)

C² Chart



Analysis



INARI AMERTRON BERHAD (0166)

C² Chart





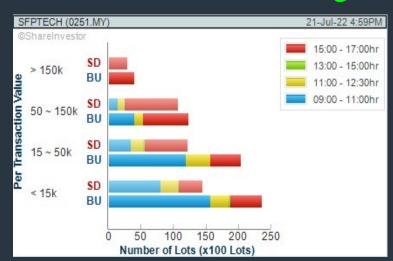


SFP TECH HOLDINGS BERHAD (0251)

C² Chart



Analysis



Disclaimer: The information on this page is provided as a service to readers. It does not constitute financial advice and/or any investment recommendations. Past performance is not indicative of future

FRIDAY JUL 22, 2022 Invest

COMPANY BACKGROUND

Mestron Holdings Berhad operates through two segments - Manufacturing and Trading. Its manufacturing segment is involved in the manufacture of steel poles comprising standard street lighting poles, decorative light poles and specialty poles. Its trading segment covers various outdoor lighting poles including street lighting poles, decorative poles, camera poles, mid-hinge collapsible poles, telecommunication monopoles, high mast poles, traffic poles, mining and oil & gas light poles.





Financial Analysis







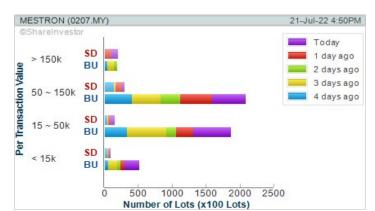
WebPro 9-Days Free Trial Registration (worth RM9) Sign Up Now



Key Statistics with Total Shareholder Returns

Total Shareholder Return Period +0.005 +1.49 % Short Term Return 10 Days 20 Days +6.25 % -0.015 4.23 % +0.235 +225.71 % +170.87 %

ارزاران ارزاران برزاران المرزاران المرزارات المرزارات المرزارات المرزارات المرزارات المرزارات المرزارات المرزا



Disclaimer: The information on this page is provided as a service to readers. It does not constitute financial advice and/or any investment recommendations. Past performance is not indicative of future results. We assume no liability for damages resulting from or arising out of the use of such information. It would be best if you did your own research to make your personal investment decisions wisely or consult a licenced investment advisor.

100%

↓ Deposit

BEAHEAD WITHKDI



KDI SAVE

ONE OF THE HIGHEST **RETURNS IN TOWN**



KDI INVEST


ACCESS INVESTMENT OPPORTUNITIES WITH GLOBAL ETFs



KDI SAVE

| KDI INVEST

ZERO MANAGEMENT
FEES*
*T&C APPLY





SCAN THE QR CODE **TO SIGN UP TODAY**

WWW.DIGITALINVESTING.COM.MY

Kenanga.

digital investing

Invest

Price & Volume Distribution Charts (as at Yesterday)

Technical Analysis

DEFINITION: Shariah compliant stocks with Technical Analysis showing Bullish Momentum and Price Uptrend. The share price closed at the highest price yesterday. The typical price was higher than the previous day's typical price.

CHART GUIDE: Volume Distribution Chart is a statistical interpretation of the current sentiment on each stock in graphical format. The highest bar categorized as >150k is likely to be traded by institutions or super dealers, while the lowest bar categorized as <15k usually represents retail investors. "Buy Up" refers to more buyers snatching up the lots queued at selling price. "Sell Down" refers to sellers selling their shares to the buying queue.

SHAREINVESTOR WEBPR Step-by-step

ShareInvestor WebPro > Screener > Market Screener (FA &

TA)>select BURSA>add criteria

A. Criteria

- > click Add Criteria
- Fundamental Analysis Conditions tab >select (i) Revenue
 Technical Analysis Conditions tab select (ii) Average Volume
- Prices & Other Conditions tab > select (iii) Last Done Price
 Prices & Other Conditions tab > select (iv) Is Shariah Compliant
- Technical Analysis Conditions tab select (v) RSI Overbought
- Technical Analysis Conditions tab select (v) RSI Overbought
 Technical Analysis Conditions tab select (vi) Moving Average
- Technical Analysis Conditions tab select (vii) CCI Overbought
- **B. Conditions (Criteria Filters)**
- Revenue ("000) select (more than) type (1) for the past select (1) financial year(s)
- 2. Average Volume type (1) days average volume greater than type
- 3. Last Done Price select (more than) type (0.3)
- 4. Is Shariah Compliant select Yes
- 5. RSI Overbought select RSI 1 above 99 for 1 days
- Moving Average Below Close select (MA) type (10) below close price for type (1) days
- 7. CCI Overbought select CCI (2) above (0) for (1) days
- > click Save Template > Create New Template type (Shariah Momentum Up Stocks) > click Create
- > click Save Template as > select Shariah Momentum
 Up Stocks > click Save
- > click Screen Now (may take a few minutes)

Sort By: Select (Vol) Select (Desc)

Mouse over stock name > Charts > click C² Charts tab or Volume Distribution

Analysis 🕦

DAGANG NEXCHANGE BERHAD (4456)

C² Chart





WIDAD GROUP BERHAD (0162)

C² Chart







ATAIMS BERHAD (8176)

C² Chart







Disclaimer: The information on this page is provided as a service to readers. It does not constitute financial advice and/or any investment recommendations. Past performance is not indicative of future results. We assume no liability for damages resulting from or arising out of the use of such information. It would be best if you did your own research to make your personal investment decisions wisely or consult a licenced investment advisor.



















Price & Volume Distribution Charts (as at Yesterday)

Technical Analysis

DEFINITION: Stocks with Technical Analysis showing 5-days & 10-days Moving Average Price below Close over past 1 days and with Volume Spike

CHART GUIDE: Volume Distribution Chart is a statistical interpretation of the current sentiment on each stock in graphical format. The highest bar categorized as >150k is likely to be traded by institutions or super dealers, while the lowest bar categorized as <15k usually represents retail investors. "Buy Up" refers to more buyers snatching up the lots queued at selling price. "Sell Down" refers to sellers selling their shares to the buying queue.



ShareInvestor WebPro > Screener > Market Screener (FA & TA) > select BURSA > add criteria

- > click Add Criteria
- Technical Analysis Conditions tab select (i) Moving Average Below Close (ii) Volume Spike
- · Fundamental Ánalysis Conditions tab >select (iii) Revenue
- · Prices & Other Conditions tab > select (iv) Is Shariah Compliant Technical Analysis Conditions tab select (v) Moving Average Below Close
- · Prices & Other Conditions tab > select (vi) Last Done Price
- · Technical Analysis Conditions tab select (vii) Moving Average

B. Conditions (Criteria Filters)

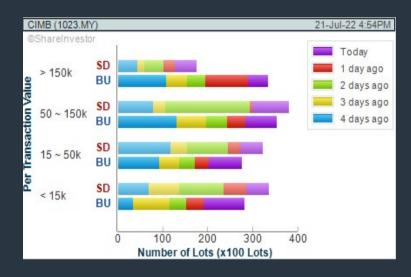
- . Moving Average Below Close select (MA) type (5) below close price for type (3) days
- 2. Volume Spike Volume type (1) greater than type (5) days average
- 3. Revenue ("000) select (more than) type (1) for the past select (1) financial year(s)
- 4. Is Shariah Compliant select NO
- 5. Moving Average Below Close select (MA) type (10) below close
- 6. Last Done Price select (more than) type (0.3)
 7. Moving Average Below Close select (EMA) type (5) below close
- > click Save Template > Create New Template type (Non-Shariah Hot Stocks) > click Create
- click Save Template as > select Non-Shariah Hot Stocks > click Save
- Sort By: Select (Vol.) Select (Desc.)
- Mouse over stock name > Charts > click C2 Charts tab

CIMB GROUP HOLDINGS BERHAD (1023)

C² Chart



Analysis

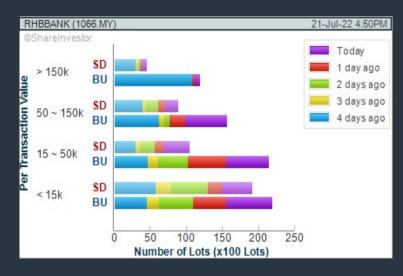


RHB BANK BERHAD (1066)

C² Chart





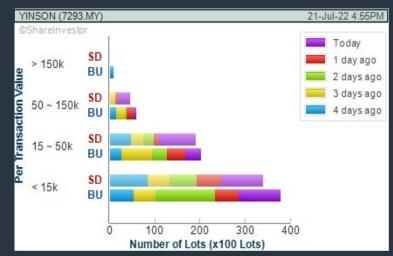


YINSON HOLDINGS BERHAD (7293)

C² Chart







Disclaimer: The information on this page is provided as a service to readers. It does not constitute financial advice and/or any investment recommendations. Past performance is not indicative of future



Smiley Grid

Are you struggling to analyse financial information? Do you find financial data overwhelming?

Worry not, introducing our NEW feature, Smiley Grid

Smiley Grid makes the Factsheet fast and easy to understand.

It is a shortcut where key financial data have now been interpreted for you, and presented in easy-to-understand, colour coded icons.











With just a glance, you can easily identify strong or weak areas of a particular counter.

We do the analysis so you can make faster decisions.



Sign up for our 9 Days Free Trial and give it a try

9-Days FREE TRIAL WORTH (RM 9)



Price & Volume Distribution Charts (Over 5 trading days as at Yesterday)

Technical Analysis

DEFINITION: Stocks with Technical Analysis showing Bullish Momentum and Price Uptrend

CHART GUIDE: Volume Distribution Chart is a statistical interpretation of the current sentiment on each stock in graphical format. The highest bar categorized as >150k is likely to be traded by institutions or super dealers, while the lowest bar categorized as <15k usually represents retail investors. "Buy Up" refers to more buyers snatching up the lots queued at selling price. "Sell Down" refers to sellers selling their shares to the buying queue.



ShareInvestor WebPro > Screener > Market Screener (FA & TA) >

select BURSA > add criteria

- > click Add Criteria
- Fundamental Analysis Conditions tab >select (i) Revenue
- · Technical Analysis Conditions tab select (ii) Moving Average
- Technical Analysis Conditions tab select (iii) Average Volume
- Prices & Other Conditions tab > select (iv) Last Done Price Technical Analysis Conditions tab select (v) Moving Average
- Technical Analysis Conditions tab select (v) Moving Average

B. Conditions

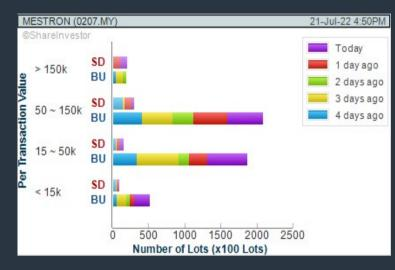
- 1. Revenue select (more than) type (1) for the past select (1) financial
- 2. Moving Average Below Close select (MA) type (20) below close price for type (1) days
- 3. Average Volume type (5) days average volume type (10000) lots 4. Last Done Price - select (more than) type (0.3)
- 5. Moving Average Below Close select (MA) type (10) below close
- 6. Moving Average Bullish Crossover select (MA) type (5) crossed above select (MA) type (10)
- > click Save Template > Create New Template type (Non-Shariah Up-Trending Stocks) > click Create Click Save Template As > select Non-Shariah Up Trending
- > click Screen Now (may take a few minutes) Sort By: Select (Vol) Select (Desc)
- Mouse over stock name > Charts > click C2 Charts tab

MESTRON HOLDINGS BERHAD (0207)

C² Chart







PETRONAS CHEMICALS GROUP BERHAD (5183)

C² Chart





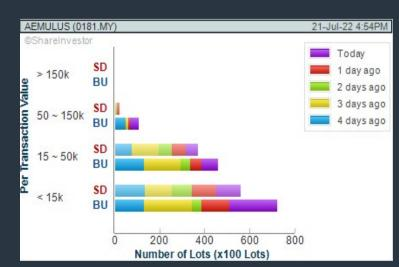


AEMULUS HOLDINGS BERHAD (0181)

C² Chart







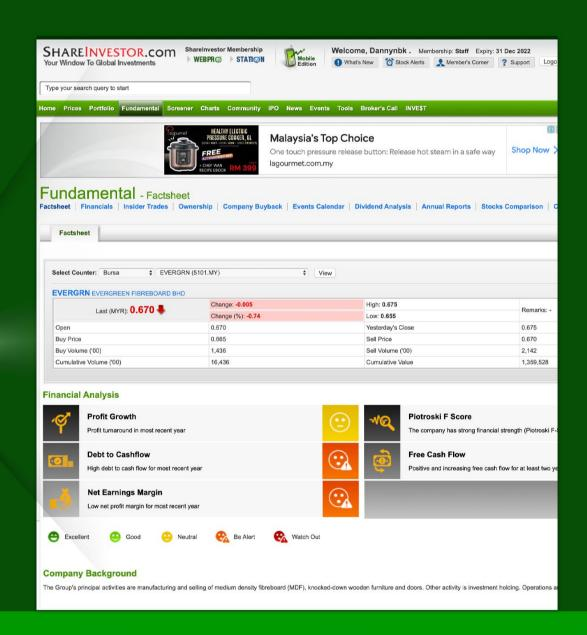
Disclaimer: The information on this page is provided as a service to readers. It does not constitute financial advice and/or any investment recommendations. Past performance is not indicative of future results. We assume no liability for damages resulting from or arising out of the use of such information. It would be best if you did your own research to make your personal investment decisions

COMPANY ANALYSIS AT YOUR FINGERTIPS

Click the Analysis buttons to access the Factsheets of any company featured on the Hot Stocks, Momentum-Up, Up-Trending, Growth and Dividend Stocks pages.

Invest with knowledge





Company Background Candlestick Chart

Current Price

Key Statistics

Peer Comparison Total Shareholder Returns

Price Movements IPO performance

Financial Reports Historical Price Data

Latest News

More



Analysis





Price & Total Shareholder Return (as at Yesterday)

Fundamental Analysis

DEFINITION: Company revenue is growing and making good quality of earnings with positive Free Cash Flow.

CHART GUIDE: Total Shareholder Return (TSR) combines share price appreciation and distributions paid to show the total return to the shareholder expressed as a percentage.



ShareInvestor WebPro > Screener > Market Screener (FA & TA) > select BURSA > add criteria

- A.Criteria
- Fundamental Analysis Conditions tab >select (i) Free Cash Flow, (ii) Revenue Growth, (iii) Gross Profit (Earnings) Margin, (iv) Quality of Earnings, (v) Total Shareholder Returns,
- > click Add Criteria
- Fundamental Analysis Conditions tab >select (vi) Total Shareholder Returns
- > click Add Criteria

B.Conditions (Criteria Filters)

- 1.Free Cash Flow select (more than) type (1) for the past select (1) financial year(s)
- Revenue Growth select (more than) type (1) for the past select (1) financial year(s)
- 3.Gross Profit (Earnings) Margin select (more than) type (30) % for the past select (1) financial year(s)
- 4. Quality of Earnings select (more than) type (1) for the past select
- (1) financial year(s)

 5.Total Shareholder Return – select (more than) type (5) % for the nast select (3) financial year(s)
- past select (3) financial year(s)
 6.Total Shareholder Return - select (more than) type (5) % for the past select (5) financial year(s)
- > click Save Template > Create New Template type (Growth Companies) > click Create
- > click Save Template as > select Growth Companies > click Save
- > click Screen Now (may take a few minutes)
- > Sort By: Select (Revenue Growth) Select (Desc)
- > Mouse over stock name > Factsheet > looking for Total Shareholder Return

PETRONAS CHEMICALS GROUP BERHAD (5183)

C² Char





PCHEM (5183.MY)						
Period		Dividend Received	Capital Appreciation	Total Shareholder Return		
	5 Days	-	+0.840	+10.66 %		
Short Term Return	10 Days		+0.070	+0.81 %		
	20 Days	-	-0.580	-6.24 %		
	3 Months		-1.580	-15,34 %		
Medium Term Return	6 Months	0.230	-0.260	-0.33 %		
	1 Year	0.560	+0.766	+16.67 %		
	2 Years	0.680	+2.584	+53.19 %		
Long Term Return	3 Years	0.860	+1.309	+29.27 %		
	5 Years	1.450	+1.813	+47.24 %		
Annualised Return	Annualised	-		+8.05 %		

TA ANN HOLDINGS BERHAD (5012)

C² Char





Period		Dividend Received	Capital Appreciation	Total Shareholder Retur	n
	5 Days	-	-0.040		-1.0
Short Term Return	10 Days	-	+0.030		+0.8
	20 Days	-	-0.600	_	-14.0
	3 Months	0.100	-2.370		-37.5
Medium Term Return	6 Months	0.150	+0.310	_	+13.6
	1 Year	0.450	+0.970		+52.5
	2 Years	0.600	+0.940		+56.4
Long Term Return	3 Years	0.650	+1.410		+91.1
	5 Years	0.800	+0.140		+26.6
Annualised Return	Annualised	v	2	•	+4.8

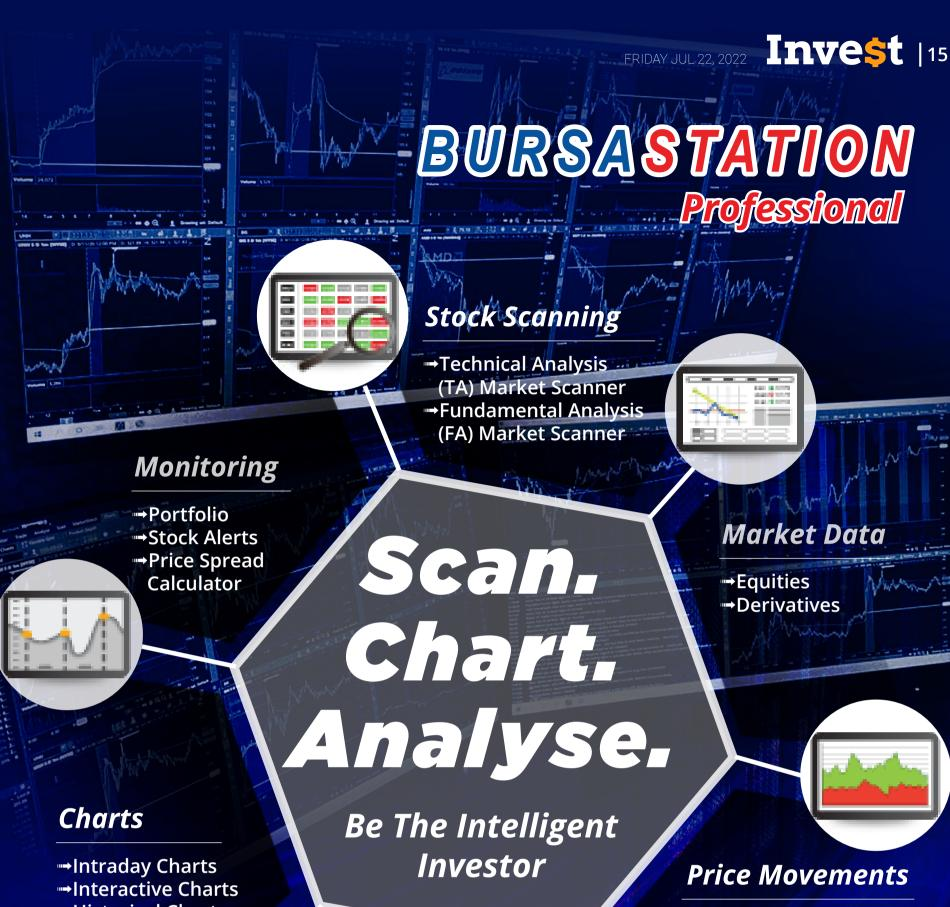
MENANG CORPORATION (M) BERHAD (1694) C² Chart





MENANG (1694.MY)				
Period		Dividend Received	Capital Appreciation	Total Shareholder Return
	5 Days	-	-	-
Short Term Return	10 Days		-0.010	-1.89 %
	20 Days	-	+0.065	+14.29 %
	3 Months	-	-0.050	-8.77 %
Medium Term Return	6 Months	5.0	+0.025	+5.05 %
	1 Year	-	+0.081	+18.45 %
	2 Years	-	+0.100	+23.81 %
Long Term Return	3 Years	-	+0.170	+48.57 %
	5 Years	-	+0.079	+17.91 %
Annualised Return	Annualised	-	-	+3.35 %

Disclaimer: The information on this page is provided as a service to readers. It does not constitute financial advice and/or any investment recommendations. Past performance is not indicative of future results. We assume no liability for damages resulting from or arising out of the use of such information. It would be best if you did your own research to make your personal investment decisions wisely or capsult a ligography of the property and investment advicer.



- → Historical Charts
- → Volume Distribution Charts



Fundamentals

- **→** Factsheets
- **→** Financials
- Insider Trades



- **→**Streaming Prices
- **→**Time & Sales
- → Trade Summary Matrix
- **→Quote Movements**
- →5 Levels Market Depth
- **→**Historical Price Download

Brought to you as a collaborative effort by ShareInvestor and Bursa Malaysia, **BursaStation Professional** is designed with you, the user, in mind, as a user-friendly yet full of powerful features that will appeal to investors/traders who need instant access to fundamental, technical, and trading data, anytime, anywhere. **BursaStation Professional** is a state-of-the-art Stock Market Tracker with Charting Software that places in your hands the power to make better investment decisions.

CLICK HERE TO START YOUR 14-DAYS FREE TRIAL



Price & Total Shareholder Return (as at Yesterday)

Fundamental Analysis

DEFINITION: Company is paying out dividend with low or moderate leverage.

CHART GUIDE: Total Shareholder Return (TSR) combines share price appreciation and distributions paid to show the total return to the shareholder expressed as a percentage.





ShareInvestor WebPro > Screener > Market Screener (FA & TA) > select BURSA > add criteria

A. Criteria

> click Add Criteria

holder Returns

- Fundamental Analysis Conditions tab >select (i) Dividend Yield Fundamental Analysis Conditions tab >select (ii) Dividend Payout
- (Historical) Fundamental Analysis Conditions tab >select (iii) Total Debt To
- Fundamental Analysis Conditions tab >select (iv) Total Share-
- holder Returns Fundamental Analysis Conditions tab >select (v) Total Share-
- Fundamental Analysis Conditions tab / >select (vi) CAGR of Dividend Per Share
- Fundamental Analysis Conditions tab >select (vii) CAGR of Dividend Per Share

B. Conditions (Criteria Filters)

- 1. Dividend Yield select (more than) type (1) % for the past select (1)
- 2. Dividend Payout (Historical) select (between) type (0.5) to type (1) times for the past select (1) financial year(s)
- 3. Total Debt to Equity select (less than) type (1) for the past select
- 4. Total Shareholder Return - select (more than) type (5) % for the past select (3) financial year(s)
- 5. Total Shareholder Return - select (more than) type (5) % for the past select (5) financial year(s)
- (30) % for the past select (5) financial year(s)
 7. CAGR of Dividend Per Share - select (more than)
- type (1) % for the past select (5) financial year(s)
- > click Save Template > Create New Template type (Dividend Companies) > click Create
- > click Save Template as > select Dividend Companies >
- > click Screen Now (may take a few minutes)
- > Sort By: Select (Dividend Yield) Select (Desc)
- > Mouse over stock name > Factsheet > looking for
- Total Shareholder Return

FORMOSA PROSONIC INDUSTRIES (9172)

C² Chart



Analysis

FPI (9172.MY)	FPI (9172.MY)					
Period		Dividend Received	Capital Appreciation	Total Shareholder Return		
	5 Days	-				
Short Term Return	10 Days		-0.140	-1.00 %		
	20 Days	-	-0.500	-3.48 %		
	3 Months	0.850	-2.224	-8.63 %		
Medium Term Return	6 Months	0.850	-0.050	+5.74 %		
	1 Year	1.150	+0.385	+11.37 %		
	2 Years	2.000	+1.135	+24.60 %		
Long Term Return	3 Years	3.350	+1.786	+42.47 %		
	5 Years	6.250	+2.399	+75.33 %		
Annualised Return	Annualised	-	-	+11.89 %		

UCHI TECHNOLOGIES BERHAD (7100)

C² Chart





UCHITEC (710	UCHITEC (7100.MY)					
Period		Dividend Received	Capital Appreciation	Total Shareholder Return		
	5 Days	21	-0.010		-0.37 %	
Short Term Return	10 Days		-0.080		-2.91 %	
	20 Days	-	-0.180	l l	-6.32 %	
	3 Months	-	-0.740		-21.70 %	
Medium Term Return	6 Months	0.200	-0.930		-20.28 %	
	1 Year	0.200	+0.070		+10.38 %	
	2 Years	0.340	+1.240	•	110.49 %	
Long Term Return	3 Years	0.450	+0.960	•	+82.46 %	
	5 Years	0.630	+1.630	+	217.31 %	
Annualised Return	Annualised	-		-	+25.98 %	

ORIENTAL HOLDINGS BERHAD (4006)

C² Chart






ORIENT (4006.MY)					
Period		Dividend Received	Capital Appreciation	Total Shareholder Return	
	5 Days	-	v		
Short Term Return	10 Days	F	+0.010	+0.34 %	
	20 Days	0.110	-0.070	+1.32 %	
	3 Months	0.110	-0.130	-0.65 %	
Medium Term Return	6 Months	0.110	-0.100	+0.33 %	
	1 Year	0.200	-0.090	+3.61 %	
	2 Years	0.370	+0.430	+31.62 %	
Long Term Return	3 Years	0.530	+0.110	+22.46 %	
	5 Years	0.920	+1.259	+128.10 %	
Annualised Return	Annualised	-	-	+17.93 %	

Disclaimer: The information on this page is provided as a service to readers. It does not constitute financial advice and/or any investment recommendations. Past performance is not indicative of future

BROKERS' CALL

FRIDAY JUL 22, 2022 Invest | 17

Week: 15 July - 21 July 2022



APEX	. See More	Call	Target Price	Release Date
Digi.Com Berhad (6947)		BUY	RM3.87	15 Jul 2022
AMINVESTMENT BANK	See More	Call	Target Price	Release Date
RHB Bank Berhad (1066)		BUY	RM7.40	15 Jul 2022
Capital A Berhad (5099)		HOLD	RM0.60	18 Jul 2022
MBM Resources Bhd (5983)		BUY	RM5.00	19 Jul 2022
Tenaga Nasional Bhd (5347)		BUY	RM11.80	20 Jul 2022
BIMB SECURITIES SDN BHD	See More	Call	Target Price	Release Date
Hibiscus Petroleum Bhd (5199)		BUY	RM1.17	19 Jul 2022
CGS CIMB	See More	Call	Target Price	Release Date
Genting Malaysia Berhad (4715)		ADD	RM3.30	15 Jul 2022
Affin Bank Berhad (5185)		ADD	RM2.17	19 Jul 2022
KENANGA	See More	Call	Target Price	Release Date
Digi.Com Berhad (6947)		OUTPERFORM	RM4.25	18 Jul 2022
Nova Wellness Group Berhad (0201)		OUTPERFORM	RM1.09	19 Jul 2022
Malaysia Smelting Corporation (5916)		ADD	RM3.13	20 Jul 2022
Pharmaniaga Berhad (7081)		MARKET PERFORM	RM0.64	21 Jul 2022
MIDF	See More	Call	Target Price	Release Date
Malaysian Resources Corporation Berhad	(1651)	BUY	RM0.44	18 Jul 2022
Sunway Real Estate Investment Trust (517	76)	BUY	RM1.68	19 Jul 2022
Datasonic Group Berhad (5216)		BUY	RM0.57	20 Jul 2022
UOB KAYHIAN	See More	Call	Target Price	Release Date
GHL Systems Berhad (0021)		BUY	RM1.70	18 Jul 2022
Petronas Dagangan Bhd (5681)		BUY	RM26.32	19 Jul 2022
Deleum Berhad (5132)		BUY	RM0.755	20 Jul 2022

FRIDAY JUL 22, 2022

DEFINITION: Top 10 stocks with Technical Analysis plus Pattern Matching by 60 pre-defined indicators by the system showing a higher probability of bullish sentiment on the share price.



ShareInvestor WebPro > Screener > Predefined TA Screens > select market BURSA > Most Long Signals > click Scan Results or mouse over each company



SMRT HOLDINGS BERHAD

Price updated at 21 Jul 2022 16:50

Volume: **3,347** Change: -0.005 Last: **0.115** Change (%): -4.17 Range: **0.110 - 0.120**

TA Scanner Results based on historical data up to 21 Jul 2022

Condition	Signal	Explanation
Bollinger Band: Bullish Short Term Volatility Breakout and Trending	Long	1. Close price above upper bollinger band(33,1). 2. Volume above average volume(10). 3. Average volume(10) is above 300,000.
Bollinger Band: High Above Upper Bollinger Band	Neutral	 High above upper bollinger band(20,2). Average volume(5) is above 100,000.
DM: Bullish Directional Movement	Long	-DI(14) crossed below +DI(14)
Donchian Channels: High Above Upper Donchian Channels	Long	High crossed above the upper Donchian Channel (14,4)
MA: Medium Term Bullish Moving Average Crossover	Long	MA(25) crossed above MA(50) within the last 1 day.
MA: Short Term Bearish Moving Average Crossover	Short	MA(10) crossed below MA(15) within the last 1 day.
MACD: Bullish MACD Crossover	Long	1. MACD(12,26) diff line crossed above the MACD(12,26) signal line. 2. MACD Histogram(12,26) is above 0.
Parabolic SAR: Bearish Parabolic SAR Reversal	Neutral	Parabolic SAR 1 day ago above close price day ago for the last 5 days. Parabolic SAR below close price
Volume: Volume Spike	Long	1. Volume is more than 500% above average volume(10). 2. Volume above 200000. 3. Close price above 0.10



TAMBUN INDAH LAND BERHAD (5191.MY)

TAMBUN

Price updated at 21 Jul 2022 16:55

Last: 0.895 Change:	Change: -	Volume: 8,868
Last: 0.093	Change (%): -	Range: 0.890 - 0.925

TA Scanner Results based on historical data up to 21 Jul 2022

Condition	Signal	Explanation
Bollinger Band: Bullish Long Term Volatility Breakout and Trending	Long	 Close price above upper bollinger band(33,1). Volume above average volume(50). Average volume(50) is above 300,000.
Bollinger Band: High Above Upper Bollinger Band	Neutral	1. High above upper bollinger band(20,2). 2. Average volume(5) is above 100,000.
DM: Bullish Directional Movement	Long	-DI(14) crossed below +DI(14)
Donchian Channels: High Above Upper Donchian Channels	Long	High crossed above the upper Donchian Channel (14,4)
Parabolic SAR: Bearish Parabolic SAR Reversal	Neutral	Parabolic SAR 1 day ago above close price 1 day ago for the last 5 days. Parabolic SAR below close price
RSI: Short Term RSI 50 Bullish Crossover	Long	1. RSI(20) crossed above 50 within the last 1 day and RSI(20) 1 day ago below 50 for the last 5 days. 2. Volume above average volume(125). 3. Average volume(5) is above 100,000.
Volume: Volume Spike	Long	1. Volume is more than 500% above average volume(10). 2. Volume above 200000. 3. Close price above 0.10
Williams %R: Bearish Williams %R	Short	1. Williams %R(26) between 0 and -20. 2. Average volume(5) is above 100,000.

Disclaimer: The information on this page is provided as a service to readers. It does not constitute financial advice and/or any investment recommendations. Past performance is not indicative of future results. We assume no liability for damages resulting from or arising out of the use of such information. It would be best if you did your own research to make your personal investment decisions wisely or consult a licenced investment advisor.

KUMPULAN JETSON BERHAD (9083.MY)

JETSON

Price updated at 21 Jul 2022 16:58

Change: -0.005 Volume: **123,231** Last: 0.250 Range: **0.240 - 0.260** Change (%): -1.96

TA Scanner Results based on historical data up to 21 Jul 2022

Condition	Signal	Explanation
DM: Bullish Directional Movement	Long	-DI(14) crossed below +DI(14)
MA: Bullish Price Crossover	Long	Close price crossed above MA(40) within the last 1 day. Previous day close price is below the MA(10) for the last 5 days
MA: Long Term Bullish Moving Average Crossover	Long	MA(50) crossed above MA(200) within the last 1 day.
RSI: Short Term RSI 50 Bullish Crossover	Long	1. RSI(20) crossed above 50 within the last 1 day and RSI(20) 1 day ago below 50 for the last 5 days. 2. Volume above average volume(125). 3. Average volume(5) is above 100,000.



SKB SHUTTERS CORPORATION BERHAD (7115.MY)

SKBSHUT

Price updated at 21 Jul 2022 16:48

Last: 0.305	Change: -0.005	Volume: 1,623
Last: 0.303	Change (%): -1.61	Range: 0.300 - 0.315

TA Scanner Results based on historical data up to 21 Jul 2022

Condition	Signal	Explanation
Candlestick: Bullish Engulfing	Long	Bullish: Engulfing
DM: Bullish Directional Movement	Long	-DI(14) crossed below +DI(14)
MACD: Bullish MACD Crossover	Long	1. MACD(12,26) diff line crossed above the MACD(12,26) signal line. 2. MACD Histogram(12,26) is above 0.
Stochastic: Fast Stochastic Buy Signal	Long	1. Fast Stochastic(15,5) %K crossed above 20. 2. Fast Stochastic(15,5) %K 1 day ago was below 20 for the last 5 days. 3. Average volume(30) is above 50000

IBRACO BERHAD (5084.MY)

IBRACO

Price updated at 21 Jul 2022 16:50

Last: 0.550	Change: +0.010	Volume: 106
Last: U.33U	Change (%): +1.85	Range: 0.520 - 0.550

TA Scanner Results based on historical data up to 21 Jul 2022

'		
Condition	Signal	Explanation
Bollinger Band: Bullish Lower Bollinger Band Support	Long	 Low 1 day ago below lower bollinger band(20,2). Close above close 1 day ago. Average volume(5) is above 100,000.
Candlestick: Bullish Harami	Long	Bullish: Harami
MACD: Bullish MACD Crossover	Long	1. MACD(12,26) diff line crossed above the MACD(12,26) signal line. 2. MACD Histogram(12,26) is above 0.
Volume: Volume Spike	Long	Volume is more than 500% above average volume(10). Volume above 200000. Close price above 0.10





BINTAI KINDEN CORPORATION BERHAD (6998.MY)

BINTAI

Price updated at 21 Jul 2022 16:59

Volume: **446,755** Change: -0.015 Last: **0.105** Range: **0.105 - 0.125** Change (%): -12.50

TA Scanner Results based on historical data up to 21 Jul 2022

Condition	Signal	Explanation
Bollinger Band: Bullish Long Term Volatility Breakout and Trending	Long	 Close price above upper bollinger band(33,1). Volume above average volume(50). Average volume(50) is above 300,000.
Bollinger Band: Bullish Short Term Volatility Breakout and Trending	Long	1. Close price above upper bollinger band(33,1). 2. Volume above average volume(10). 3. Average volume(10) is above 300,000.
Bollinger Band: High Above Upper Bollinger Band	Neutral	1. High above upper bollinger band(20,2). 2. Average volume(5) is above 100,000.
Chaikin Volatility: Increasing Chaikin Volatility	Neutral	Chaikin Volatility(10,10) has been increasing for 5 days
DM: Bullish Directional Movement	Long	-DI(14) crossed below +DI(14)
Donchian Channels: High Above Upper Donchian Channels	Long	High crossed above the upper Donchian Channel(14,4)
Parabolic SAR: Bearish Parabolic SAR Reversal	Neutral	Parabolic SAR 1 day ago above close price 1 day ago for the last 5 days. Parabolic SAR below close price
Price: New 52 Week Low	Short	Stock reach a new 52 week low. Average volume(30) is above 50000.
RSI: Short Term RSI 50 Bullish Crossover	Long	1. RSI(20) crossed above 50 within the last 1 day and RSI(20) 1 day ago below 50 for the last 5 days. 2. Volume above average volume(125). 3. Average volume(5) is above 100,000.
Volume: Volume Spike	Long	1. Volume is more than 500% above average volume(10). 2. Volume above 200000. 3. Close price above 0.10



JAG BERHAD (0024.MY)

JAG

Price updated at 21 Jul 2022 16:57

Last: 0.365	Change: +0.010	Volume: 76,547
Last: 0.303	Change (%): +2.82	Range: 0.350 - 0.365

TA Scanner Results based on historical data up to 21 Jul 2022

Condition	Signal	Explanation
Accumulation Distribution: Bullish Accumulation Distribution	Long	Accumulation distribution increasing for the last 7 days
Bollinger Band: Bullish Lower Bollinger Band Support	Long	 Low 1 day ago below lower bollinger band(20,2). Close above close 1 day ago. Average volume(5) is above 100,000.
Bollinger Band: High Above Upper Bollinger Band	Neutral	High above upper bollinger band(20,2). Average volume(5) is above 100,000.
DM: Bullish Directional Movement	Long	-DI(14) crossed below +DI(14)
Volume: 10 Days large value Buy Up trade	Long	1. 150K value Buy Up greater than Sell Down by 20% for 10 days. 2. 50K-100K value Buy Up greater than Sell Down by 20% for 10 days. 3. Average volume(10) is above 1000000
Volume: Consecutive Days Of Decreasing Average Volume	Short	Average Volume(20) has been decreasing over the last 2 week. Average volume(20) is above 50000
Williams %R: Bearish Williams %R	Short	1. Williams %R(26) between 0 and -20. 2. Average volume(5) is above 100,000.

Disclaimer: The information on this page is provided as a service to readers. It does not constitute financial advice and/or any investment recommendations. Past performance is not indicative of future results. We assume no liability for damages resulting from or arising out of the use of such information. It would be best if you did your own research to make your personal investment decisions wisely or consult a licenced investment advisor.



FRONTKN

Price updated at 21 Jul 2022 16:59

Last: 2.460	Change: +0.060	Volume: 43,036	
Last: 2.400	Change (%): +2.50	Range: 2.390 - 2.500	

TA Scanner Results based on historical data up to 21 Jul 2022

The death of the date based of this torroat data ap to 21 our 2022					
Condition	Signal	Explanation			
MA: Short Term Bullish Moving Average Crossover	Long	MA(10) crossed above MA(15) within the last 1 day.			
Price: Consecutive Days Gains	Long	Close price has been increasing over the last 5 days. Average volume(5) above 100,000.			
Volume: 10 Days large value Buy Up trade	Long	1. 150K value Buy Up greater than Sell Down by 20% for 10 days. 2. 50K-100K value Buy Up greater than Sell Down by 20% for 10 days. 3. Average volume(10) is above 1000000			
Volume: 5 Days large value Buy Up trade	Long	1. 150K value Buy Up greater than Sell Down by 20% for 5 days. 2. 50K-100K value Buy Up greater than Sell Down by 20% for 5 days. 3. Average volume(10) is above 1000000			



EVD BERHAD (0174.MY)

EVD

Price updated at 21 Jul 2022 16:34

0 100	Change: -	Volume: 3,205
Last: 0.190	Change (%): -	Range: 0.190 - 0.200

TA Scanner Results based on historical data up to 21 Jul 2022

Condition	Signal	Explanation
Bollinger Band: Bullish Lower Bollinger Band Support	Long	 Low 1 day ago below lower bollinger band(20,2). Close above close 1 day ago. Average volume(5) is above 100,000.
DM: Bullish Directional Movement	Long	-DI(14) crossed below +DI(14)
Stochastic: Fast Stochastic Buy Signal	Long	1. Fast Stochastic(15,5) %K crossed above 20. 2. Fast Stochastic(15,5) %K 1 day ago was below 20 for the last 5 days. 3. Average volume(30) is above 50000
Volume: Consecutive Days Of Increasing Average Volume	Long	Average Volume(20) has been increasing over the last 2 weeks. Average volume(20) is above 100000

SYCAL VENTURES BERHAD (9717.MY)

SYCAL

Price updated at 21 Jul 2022 16:50

Last: 0.180	Change: -0.030	Volume: 312	
Last: U. 10U	Change (%): -14.29	Range: 0.175 - 0.210	

TA Scanner Results based on historical data up to 21 Jul 2022

Condition	Signal	Explanation
DM: Bullish Directional Movement	Long	-DI(14) crossed below +DI(14)
Donchian Channels: High Above Upper Donchian Channels	Long	High crossed above the upper Donchian Channel (14,4)
MA: Short Term Bullish Moving Average Crossover	Long	MA(10) crossed above MA(15) within the last 1 day.
MACD: Bullish MACD Crossover	Long	MACD(12,26) diff line crossed above the MACD(12,26) signal line. MACD Histogram(12,26) is above 0.



GAMUDA LAND'S BUSINESS DISTRICT CAMPAIGN,



TOO GOOD TO MISS

amuda Land recently unveiled a goodwill initiative to spur business growth postpandemic, while assisting business owners and

investors to purchase a prime unit in one of its five key development in Klang Valley.

The Business District Campaign is a commercial assistance programme targeted at business owners and investors who are interested in purchasing commercial units to run their operations or for investment gains.

The campaign will run from July 1, 2022 until October 31, 2022.

Its framework is designed to help business owners stimulate their operations by offering assistance to alleviate capital expenditure. Meanwhile, investors are privy to stable returns on investment, eliminating occupancy concerns.

Business owners who purchase a Gamuda Land property will receive subsidy of up to RM100,000*, which can be used to finance their capital expenditure needs. The campaign also gives investors, who purchase for yield gains, a 5% Guaranteed Rental Return (GRR) for a period of up to 3 years* and ready tenants.



Gamuda Land commercial properties currently boast a take-up rate of more than 50%, driven by its prime location, reputation for quality and focus on sustainable built environment and the environment, social, governance (ESG) emphasis.

To host this programme, Gamuda Land earmarked five of its prime projects, showcasing the hallmark Gamuda touch - a perfectly integrated development of residential, leisure and commercial, promoting a balanced lifestyle of work-live-play.



The participating projects in this campaign are Townsquare, Gamuda Cove located at Southern Klang Valley; Gardens Square, Gamuda Gardens at Sungai Buloh; Quayside Shoppes, twentyfive.7 in Kota Kemuning; Lifestyle






Shops at HighPark Suites, Petaling Jaya and The Robertson strategically located at Kuala Lumpur City Centre.

Quality remains at the heart of all Gamuda Land's development, but its urge to be a better custodian of the planet drives the convergence of sustainability features in all its projects.

Donning an urgent climate lens, the prime developer has formulated the Gamuda Green Plan 2025 to roll out its aspiration to achieve 30% carbon reduction in its operations, by 2025.

One of its flagship green initiatives, Townsquare in Gamuda Cove is designed to be the commercial and leisure centre of the township. It assimilates the township's residential precincts, businesses and retail outlets, resulting in everything a mere 10-minute walk or cycle away.



Putting to practice its carbon reduction goal, Townsquare is car-free -its pedestrian-friendly streets create a conducive walk-about environment for visitors to take in the airs about town, with open al-fresco avenues emphasising social engagement and reducing carbon footprints.

These carbon reduction strategies have also been explored in Gamuda Gardens at Sungai Buloh, where biodiversity audits reveal an increase in bird species in the township's Central Park.

Leveraging on Gamuda Land's sustainability initiatives, twentyfive.7 in Kota Kemuning place ease of access as it main agenda, reducing carbon emissions as everything the community needs is within walking distance. From F&B, grocery stores, pharmacies, to necessities, are readily available in the Quayside Mall, a stone's throw from the homes in the area

Taking its environmental responsibility and resource-efficiency a step further, Gamuda Land's Lifestyle Shops at HighPark Suites in Petaling Jaya, and The Robertson at KL City Centre have successfully fulfilled the criteria to be rated as Green Building Index (GBI) development.

The Green Building Index evaluates the environmental design and performance of the buildings based on the six key criteria of Energy Efficiency, Indoor Environment Quality, Sustainable Site Planning & Management, Materials & Resources, Water Efficiency, and Innovation.

Engaging in Gamuda Land's development puts business operations at the centre of an interconnected ecosystem, with impressive infrastructure and state-of-the-art properties.

Moreover, a key edge businesses gain is the support provided by Gamuda Land which offers the opportunity for a ready-to-market catchment amid a green, prospering environment. The key advantage of having a business set-up in any of Gamuda Land's commercial properties is exposure to economically thriving locations, providing businesses a consumer base with strong disposable income.



Take the appropriate steps to future-proof your business now, click on this link to find out more. https://glonlinedeals. gamudaland.com.my/ en/businessdistrict.

*Terms and conditions apply. Limited units.

BURSA POSTS LARGEST YTD ON-MONTH DROP IN LISTED FIRMS MARKET CAP

ccording to Bursa Malaysia's research arm Bursa Digital Research, the total market capitalisation (market cap) of companies listed on the bourse was lower at RM1.648 trillion as at end June 2022 compared to RM1.774 trillion a month earlier amid lingering concerns on a potential recession in the US and global monetary policy tightening or interest rate hikes to fight inflation. At RM1.648 trillion as at end June 2022, Bursa-listed companies' market cap had fallen RM126 billion from RM1.774 trillion a month earlier to post the largest year-to-date (YTD) on-month drop in Bursa-listed firms' market cap so far in 2022. Fear over recession in the US market and tightening monetary policy continued to linger over market sentiment. In June, trading on the local bourse was weaker as monthly ADV (average daily traded value) moderated to RM1.9 billion (May: RM2.39 billion). Trading momentum was lowered across all investor segments, with the

largest decline in the foreign ADV. Local institutions became net buyers of local equities in June 2022 after selling for the past five months. In June, local institutional inflow (into local equities) amounted to +658 million. Meanwhile, foreign investors were net sellers of local equities with a net outflow of RM1.28 billion in June 2022. However, they remained as net purchasers up to June (2022) with +RM6.08 billion. Research data shows that so far in 2022, Bursa-listed companies' market cap had fallen on-month in January, March, May and June. In January 2022, the figure fell RM58 billion from a month earlier while the March figure dropped RM11 billion. In May, Bursa-listed companies' market cap was down RM52 billion from a month earlier. At the bourse's 12:30pm break on Tuesday, its share price settled down one sen or 0.16% at RM6.24 with 41,600 shares traded. At RM6.24, Bursa has a market cap of about RM5.05 billion based on the group's 809.3 million outstanding shares. Bursa has scheduled to release its financial results for the second quarter ended June 30, 2022 on July 28, 2022.

BUDGET 2023 TO FOCUS ON SUSTAINABLE SUBSIDIES, BOOSTING COUNTRY'S RESILIENCE – TENGKU ZAFRUL

According to Finance Minister Tengku Datuk Seri Zafrul Abdul Aziz, Budget 2023 will focus on a more sustainable subsidy management, strengthening the country's resilience against future shocks and fiscal consolidation. This is in view of increasing inflationary pressures, especially on commodity and food prices. Budget 2023 will take into consideration sustainability-related initiatives as the world grapples with challenges involving geopolitical uncertainties and climate change. This was in a written parliamentary reply to Datuk Seri Saifuddin Nasution Ismail (PH-Kulim-Bandar Bharu), who wanted to know how the policies, strategies and approach in drafting Budget 2023 differ from past budgets. He continued that economic reform efforts will also be given priority to enhance business competitiveness and the value chain. In line with the post-Covid-19 economic recovery momentum, Budget 2023 will also continue to focus on the people's well-being agenda, especially in terms of income and social protection. The inclusivity

agenda, in line with the Shared Prosperity Vision 2030's objectives, will be emphasised as well, to ensure a fair and equitable wealth distribution. Throughout the Budget 2023 preparation process, the government is committed to holding stakeholder engagement sessions especially to gain public views and feedback in line with the priorities set. The theme of Budget 2023 is "Strengthening Recovery, Facilitating Reforms Towards Sustainable Socio-Economic Resilience of Keluarga Malaysia".

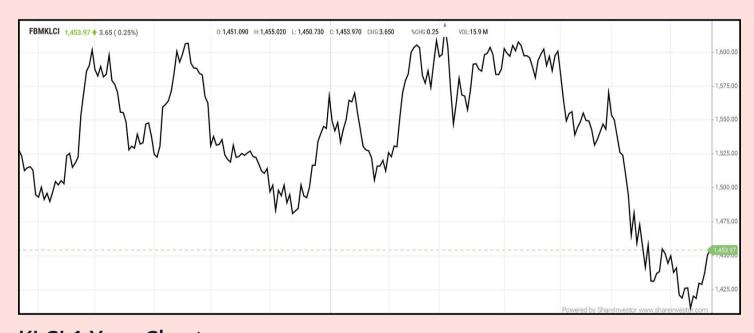
PETROCHEMICAL INDUSTRY TO SEE FASTER GROWTH -**MPA**

According to the Malaysian Petrochemicals Association (MPA) president Akbar Md Thayoob, the country's petrochemical industry is poised to grow at a faster rate in future, considering petrochemical is an important element for the world to move towards energy efficiency and net zero emission. The industry is expected to record an average compound annual growth rate of 5% to 6%, which is higher than the country's gross domestic product (GDP), despite numerous external economic uncertainties like the Russia-Ukraine conflict. Petrochemicals will always be growing at above the GDP rate and some industries will be growing much faster than the others but on average, overall, it is an important growth engine for the country. He was speaking at the press conference on the upcoming Oil and Gas Asia 2022 conference. While noting that petrochemicals offer solutions that many are not familiar with, he dismissed the notion that the industry is on a downcycle and reiterated that it is stabilising after the Covid-19 pandemic. However, there is a lot of uncertainty still, moving forward. The cycle in today's era is no longer the same as the last time, where every 10 years, you see a very clear trend. Now, there are blips in between and it's no longer like before, where one can simply say that we are riding up. He observed that the petrochemical industry in Malaysia is also moving from commodities-based towards specialties, with many companies also going into merger and acquisitions to accelerate the acquisition of knowledge and capability towards offering the kind of solutions they

can bring to the market. Citing Petronas' downstream unit, Petronas Chemical Bhd, which recently purchased Swedish company Perstorp Holdining AB, he said this is very important for the state oil company to leapfrog and acquire such capability and bring that over throughout the region and replicate it.

EYE ON THE MARKETS

This week, on Friday (22July), the Ringgit opened at 4.4530 against the USD from 4.4460 on Monday (18July). Meanwhile, the Ringgit was 3.2016 to the Sing Dollar on Friday (22July). On Monday (18July), the FBM KLCI opened at 1420.89 As at Friday (22July) 10:00am, the FBM KLCI is up 33.08 points for the week at 1453.97. Over in US, the overnight Dow Jones Industrial Average closed up 162.06 points (+0.51%) to 32,036.90 whilst the NASDAQ added 161.96 points (+1.36%) to 12,059.61.



KLCI 1 Year Chart



Invest |28

Over 5 trading days



- ShareInvestor WebPro (www.shareinvestor.com/my)
- Price > Stock Prices
 Select Market: NASDAQ / NYSE / IDX / SET / HKEX / SGX (One bourse at a time)
 select Stocks Tab

4. select Ranking Top Gainers or Top Losers (Over 5 Trading Days)
5. Mouse over Column Layout > select Edit Customs > select Name > select Last Done Price > select 5 Days Change > select 52 Weeks High > select 52 Weeks Low > Mouse Over Column Layout > select Custom

NASDAQ (USD)

Top Gainers						
Name	Last Done	Change Over 5 Days	52 Weeks High	52 Weeks Low		
MERCADOLIBRE INC	789.200	+133.510	1,970.130	600.685		
BOOKING HOLDINGS INC	1,829.410	+130.820	2,715.660	1,669.340		
TESLA INC	815.120	+100.180	1,243.490	620.570		
MICROSTRATEGY	289.710	+85.120	891.380	134.090		
ASML HOLDING NV EURO.09 NY REGISTRY SHS 2012	542.270	+66.640	895.930	412.670		

Top Losers						
Name	Last Done	Change Over 5 Days	52 Weeks High	52 Weeks Low		
GORILLA TECHNOLOGY GROUP INC	12.850	-20.580	51.000	14.200		
ATRION CORP	630.390	-17.210	805.620	585.271		
POOL CORPORATION	356.570	-12.440	582.265	324.140		
UNITED THERAPEUTICS CORP	226.200	-10.930	245.480	158.380		
ULTRAGENYX PHARMACEUTICAL INC	54.220	-10.350	104.380	45.200		

NYSE (USD)

rop Gainers					
Name	Last Done	Change Over 5 Days	52 Weeks High	52 Weeks Low	
BERKSHIRE HATHAWAY INC	430,900.000	+12550.990	544,389.260	396,500.000	
NVR INC	4,552.680	+191.150	5,982.445	3,576.010	
TEXAS PACIFIC LAND CORPORATION	1,754.340	+104.340	1,818.670	946.290	
METTLER-TOLEDO INTERNATIONAL INC	1,240.290	+102.070	1,714.750	1,082.780	
CABLE ONE INC	1,452.320	+75.290	2,136.135	1,049.810	

Top Losers					
Name	Last Done	Change Over 5 Days	52 Weeks High	52 Weeks Low	
AUTOZONE INC	2,138.750	-76.280	2,267.400	1,503.300	
BIO RAD LABORATORIES INC	484.360	-13.500	818.600	465.000	
INTERNATIONAL BUS MACH CORP	127.150	-11.910	146.000	114.560	
CIGNA CORPORATION	266.350	-7.760	282.330	191.740	
JOHNSON & JOHNSON	171.310	-6.920	186.690	155.720	

IDX (Rupiah)

rop damers					
Name	Last Done	Change Over 5 Days	52 Weeks High	52 Weeks Low	
PRATAMA ABADI NUSA INDUSTRI TBK.	12,000.000	+3600.000	12,400.000	171.00	
PIONEERINDO GOURMET INTERNA- TIONAL TBK.	5,450.000	+2550.000	8,375.000	2,730.000	
RODA VIVATEX TBK	9,400.000	+1400.000	9,400.000	6,500.000	
INDOSTERLING TECHNOMEDIA TBK.	8,850.000	+1350.000	10,200.000	2,960.000	
BANK JAGO TBK.	9,650.000	+975.000	19,500.000	6,600.000	
INDOSTERLING TECHNOMEDIA TBK.	8,850.000	+1350.000	10,200.000	2,960.00	

	TOP LOSERS					
Name		Last Done	Change Over 5 Days	52 Weeks High	52 Weeks Low	
BAYAN RI	ESOURCES TBK.	66,225.000	-6,125.000	85,000.000	13,700.000	
DCI INDO	NESIA TBK.	40,000.000	-1,625.000	59,000.000	31,975.000	
WARAN S ENERGY	SERI I SUMBER GLOBAL TBK.	306.000	-1,494.000	2,110.000	11.000	
INTI BAN	GUN SEJAHTERA TBK.	8,950.000	-1,400.000	10,900.000	3,420.000	
INDO KOF	RDSA TBK.	10,500.000	-925.000	13,750.000	5,500.000	

SET (Thai Baht)

Top Gainers								
Name	Last Done Change Over 5 Days		52 Weeks High	52 Weeks Low				
DELTA	369.000	+42.000	790.000	287.000				
ABFTH	1,195.000	+15.000	1,329.000	1,180.000				
JMT	73.000	+7.000	88.250	39.322				
BBIK	65.500	+6.500	90.000	27.500				
JTS	113.000	+5.500	594.000	39.250				

TOP LOSEIS								
Name	me Last Done		52 Weeks High	52 Weeks Low				
FE	175.500	-22.500	246.000	158.500				
вн	179.000	-9.000	191.000	116.500				
TOPP	157.000	-9.000	210.000	157.000				
TFMAMA	193.000	-7.000	218.000	190.000				
GYT	177.500	-4.500	238.000	173.000				

HKEX (HKD)

Top daniers								
Name	Last Done	Change Over 5 Days	52 Weeks High	52 Weeks Low				
ORIENT OVERSEAS INT	256.400	+29.600	284.800	111.300				
BILIBILI INC	203.000	+13.400	919.000	125.000				
NETEASE INC	152.800	+12.200	188.900	108.300				
ANGELALIGN TECHNOLOGY INC	152.900	+10.700	461.000	100.000				
YUM CHINA HOLDINGS INC	369.600	+10.400	516.500	281.000				

Top Losers									
Name	ame Last Done		52 Weeks High	52 Weeks Low					
XPENG INC	102.600	-13.100	220.000	71.850					
NOAH HOLDINGS PRIVATE WEALTH AND AS	273.000	-12.000	286.400	268.800					
LI AUTO INC	139.200	-11.600	165.300	67.300					
NIO INC	155.100	-10.400	199.200	100.800					
PHARMARON BEIJING CO LTD	69.400	-9.350	91.950	29.788					

SGX (SGD)

Top Gainers								
Name	me Last Done		52 Weeks High	52 Weeks Low				
JMH USD	55.040	+3.400	63.280	49.980				
UOB	27.100	+1.050	33.330	25.280				
JARDINE C&C	27.430	+0.880	32.000	18.930				
DBS	30.670	+0.870	37.490	29.180				
VENTURE	17.090	+0.420	19.700	16.240				

Top Losers								
Name	Last Done	Change Over 5 Days	52 Weeks High	52 Weeks Low				
NIO Inc. USD OV	19.880	-1.180	25.350	14.200				
UOI	6.730	-0.320	7.170	6.545				
AZEUS	6.750	-0.250	10.060	2.540				
KHONG GUAN	1.350	-0.210	1.590	1.350				
THEHOURGLASS	2.100	-0.210	2.580	1.390				

Disclaimer: The information on this page is provided as a service to readers. It does not constitute financial advice and/or any investment recommendations. Past performance is not indicative of future results. We assume no liability for damages resulting from or arising out of the use of such information. It would be best if you did your own research to make your personal investment decisions wisely or consult a licenced investment advisor.

TIMETO TIGHTEN OUR BELTS



Pankaj C Kumar

Pankaj is a former **CIO** and Head of Research, presently focused on economic, market and corporate analyses. The views expressed here are entirely the writer's own.

hile Malaysia has dismissed any notion that the country is anywhere near bankruptcy, the country's finances remain tight due to an increase in subsidies. According to the Minister of Finance, Malaysia is set to generate an additional RM20bil in tax revenue, thanks largely to the higher crude oil and crude palm oil prices as well as higher direct and indirect taxes due to improved economic activity. Despite the increase in revenue, Malaysia may not be able to meet the 2022 budget deficit targets due to a surge in subsidies, and hence the government has issued a directive to cut operating expenditure for the rest of the year by approximately RM5-6bil.

Meanwhile, the Asian Development Bank (ADB) has slashed Developing Asia's forecast GDP growth to 4.6% for this year from 5.2% previously as it cut China's outlook by a full percentage point to 4% from 5% earlier.

ECONOMY

Out of the US, the preliminary July University of Michigan Consumer Sentiment Index rose to 51.1 from 50 last month. US June Retail Sales beat expectations with a gain of 1.0% m-o-m against the 0.8% forecasted. Meanwhile, data released this week showed some cracks in the US housing market. Although the US Housing Starts came in below expectations at a 1.56mil annualized rate against the market's estimates of 1.58mil, Building Permits was surprisingly better, rising to 1.69mil against a forecast of 1.65mil. However, both data were lower than the preceding month's print of 1.59mil and 1.7mil respectively. Similarly, Existing Home Sales data for June too was weak, as it fell by 5.4% m-o-m and 14.2% y-o-y to an annualized rate of 5.12mil and below market expectations of a 5.36mil print.

Out of China, the 2Q GDP growth, which came in at just 0.4% y-o-y, was a third of what the market was expecting while other monthly economic data was a mixed picture. The June Industrial Output increased by 3.9% y-o-y, missing the market forecast of a 4% gain but Retail Sales were surprisingly strong, rising by 3.1% y-o-y against the consensus estimate of a mere 0.3% increase. Meanwhile Fixed Asset Investments for the first six months of 2022 improved by 6.1% y-o-y. In other news, the People's Bank of China (PBoC) left both the 1-year Loan Prime Rate (LPR) and the 5-year LPR unchanged at 3.7% and 4.45% respectively.

UK inflation rates hit a fresh 40-year record high as June Consumer Price Index surged 9.4% y-o-y, while the core inflation rate jumped 5.8% y-o-y. The European Central Bank (ECB) finally had a lift-off with a higher-than-expected 50bps move against market expectations and earlier guidance by the ECB itself for a 25bps move. Across the causeway, Singapore's June Non-Oil Domestic Exports slowed down to register a growth of just 9% y-o-y against the preceding month's pace of 12%, mainly due to slower growth in electronics exports. Over in Indonesia, the central bank, Bank Indonesia, left key rates unchanged at 3.50% to support economic growth.

Locally, Malaysia's exports hit a fresh record high as June exports leapfrogged 38.8% y-o-y to hit RM146.2bil while imports surged 49.3% y-o-y to reach RM124.2bil. However, as imports growth outpaced exports, the June trade surplus declined by 0.8% y-o-y to RM21.9bil. For the first six months of 2022, Malaysia's total exports jumped 26.1% to RM739.1bil, while imports increased 30.9% to RM616.0bil, resulting in a total trade surplus of RM123.1bil, up 6.7% y-o-y from RM115.bil recorded in the first six months of 2021. Meanwhile, to boost homeownership, the government announced a 100% stamp duty exemption for first-time homeowners of properties priced RM500,000 and below for properties purchased between June 1, 2022, and December 2023, while for properties priced above RM500,000 to RM1mil, a stamp duty exemption of 50% will be given.

In other news, the Plantation Industries and Commodities Minister revealed that the plantation sector lost approximately RM10.5bil in revenue in the first five months of 2022 due to insufficient manpower to harvest fresh fruit bunches. From the automotive sector, the Malaysian Automotive Association (MAA) has raised its Total Industry Volume (TIV) forecast by 5% to 630,000 units from 600,000 estimated earlier to take into consideration the strong demand growth in the 1H of 2022. For the first six months period of the year, new car sales jumped 33% y-o-y to 331,386 units

CORPORATE

In contract news, Southern Cable Group won a RM293.8mil contract from Tenaga Nasional for the supply of power cables for one year, with an option to extend for another year, while Gadang will undertake RM680mil worth of subcontract works for the Rapid Transit System Link (RTS) in Johor Bahru awarded by Adil Permata Sdn. Bhd.

EQUITY

Global markets were generally firmer the past week as commodity prices continue to weaken while the 2Q earnings season that has kicked off in the US still managed to pull some surprises on the upside. Other than a 0.9% and 0.3% drop in the Hang Seng Index and the Shanghai Stock Exchange Composite Index respectively, most global markets were higher with gains of between 0.1% to as much as 5.8% on the NASDAQ Composite Index. The KLCI closed the week on a firmer note as well and in line with the global equity market rebound. The 30-stock benchmark index closed the week 30.26 pts or 2.1% higher at 1,450.32 pts.

For the week ended July 20, foreigners returned as net buyers with an inflow of RM142.5mil, while local institutional and retailers turned net sellers with an outflow of RM63.6mil and RM42.2mil respectively.

EYE ON WEEK AHEAD

Later today, the Department of Statistics will be releasing the headline and core inflation data for June, which may see a further pick-up from the preceding month's prints of 2.8% and 2.4% y-o-y increase respectively. Meanwhile, Bank Negara will also be issuing a statement later today on Malaysia's International Reserves position as at 15 July 2022. In other economic data outside Malaysia, the S&P Global Flash Eurozone Composite Purchasing Managers' Index (PMI) for July is due today as well.

Next week, on Tuesday, July 26, the US Conference Board's Consumer Confidence Index for July is expected to be released, which is expected to show a lower reading of 98.5 against 98.7 in June, while New Home Sales data is also due on the same day will likely see a slight dip to 675,000.

Meanwhile, the International Monetary Fund (IMF) too will be in the news as it is expected to slash global GDP growth to below 3% from the April forecast of 3.6% when it releases the latest World Economic Outlook report.

The next day, the US Durable Goods Order for June will likely show a slight contraction of 0.2% m-o-m while Pending Home Sales data for June will likely see a 3.7% contraction on a m-o-m basis. On the same day, the Federal Open Market Committee (FOMC) meeting will see the US Fed Fund Rate raised by 75bps to between 2.25%-2.5% from the current rate of 1.5%-1.75%. The tone of the FOMC on future rate hikes will also be delivered right after the rate hike decision, which will likely set the pace for market expectations for the next FOMC meeting in September. On Thursday, July 28, the US Bureau of Economic Analysis will be releasing the preliminary US 2Q GDP data, which the market expects to see a GDP growth of 0.9% y-o-y, reversing the 1.6% y-o-y contraction seen in the 1Q of 2022.

Pankaj is a former CIO and Head of Research, presently focused on economic, market and corporate analyses. The views expressed here are entirely the writer's own.



Learn how to identify Hot Stocks using Technical Analysis (TA) and Fundamental Analysis (FA)

> SIGN UP FOR Invest Now IT'S FREE

> > **Click here**

Scan me



Via email, every Friday.

Get market moving news and analyses. Regular columns include Behind The Action and From The Observer

Leaderboard · Shariah Hot Stocks · Shariah Momentum Up Stocks · Non Shariah Hot Stocks · Up Trending Stocks · Growth Stocks · Dividend Stocks



MITIGATING THE SLIPPERY PATH OF PALM OIL PRICE SWINGS



Devanesan Evanson

Chief Executive Officer, Minority Shareholders Watch Group

s with the glove and technology stocks rallies in recent times, history has been proven right yet again with regard to the meteoric rise of plantation stocks' prices: progressive rises will be followed by regressive falls. Whether a minority shareholder is smiling or not depends on when he bought into the stock and when he sold the stock. The danger is when retail investors enter close to the peak and as such suffer huge downside (or become a longterm shareholder). When asked why they did not enter earlier, the reply will most probably be that they were 'monitoring' the stock. And when the fear of missing out kicked in, they would have finally decided to buy the stock near its peak.



Analysis paralysis has been a weakness for many minority shareholders. Then again, 'fools rush in where angels fear to tread'. Somewhere in between lies the right time to buy a stock and the right time to sell a stock. Hardly ever will a shareholder be able to buy a stock at its absolute low and sell it at its absolute high - though we always hope for this.

To recap, crude palm oil (CPO) prices have fallen by about 50% from its peak of about RM8,000/metric tonne (MT) in early March to about RM4,000 per MT currently (as in Bursa Malaysia CPO futures contract for spot month September 2022) due to wide-ranging factors:

- · Rising palm oil exports from Indonesia (following Jakarta's move to flush out palm oil inventories accumulated since March 2022)
- Improved supply visibility on major vegetable oils
- Rising stockpile in Malaysia on higher output and lower exports
- · Easing concerns on labour shortage in Malaysia
- Seasonal uptrend in the palm oil output cycle; and
- Recent aggressive interest rate hikes by the US Fed which have dampened overall market sentiment

The rally originating from geopolitical concerns over the disruption of global edible oil supply, which stemmed from the Russia-Ukraine conflict, has been short-lived. Another external event that triggered the CPO price rally was the imposition of an export ban on palm oil by Indonesia – the world's largest palm oil producer – to curtail its domestic price hike of cooking oil in early April 2022. However, the export ban was lifted barely two months later, leading to the plantation stock price rally fizzling out as CPO prices eased to RM5,105/MT in June and eventually to RM4,157/MT on 8 July. The sharp plunge in CPO prices after 10 June was attributed to the replacement of the export ban with the Domestic Market Obligation (DMO) by the Indonesian government. The DMO requires firms to supply a portion of their



products to the domestic market via the government's bulk cooking oil programme and links DMO volumes to their export permits and quotas/ rights. Indonesia later said it has issued export permits for a total of 2.44 million MT of palm oil from May till 5 July.

Given the excess stockpile, Indonesia's palm producers will need to entice buyers by lowering CPO prices - causing local and international CPO prices to fall significantly in recent weeks. On the same note, most research houses expect Malaysia's palm oil stockpile to rise due to competition from Indonesia palm oil - as such, the CPO price outlook in Malaysia will mirror closely developments in Indonesia. More recently, the Malaysian Palm Oil Board's (MPOB) June 2022 stockpile hit a seven-month high of 1.66 million MT on higher palm oil output and lower exports which was partly offset by higher domestic consumption. With bloated inventories in Indonesia, analysts expect Malaysia's palm oil to lose market share to Indonesia in the coming months, resulting in a gradual pick up in MPOB's inventory. As such, CPO prices would probably remain under pressure in the second half of 2022.

While Indonesia's move to flush out pavlm oil inventories will likely suppress near-term CPO prices, some are of the view that the recent severe CPO price decline is overdone. This is given that the supply prospects of major vegetable oil remain uncertain while demand prospects have turned more favourable on the back of improved CPO price competitiveness following the recent correction.

EXTERNAL FACTORS OVERWHELM FUNDAMENTALS

Against the declining CPO prices, analysts have mixed opinions of what the future holds for Bursa Malaysia-listed planters. It is a case of the blue sky turning cloudy overnight. There is no denial that minority shareholders who bought into plantation counters near their peak could easily be staring at a paper loss of around 30%, if not more. In all frankness, this misfortune has little to do with greed but with how one reads the market for the commodity. It also depends on how one

rides through the volatile commodities market whose prospects differ from one commodity to another. This is surely a tricky 'mind game' considering that there is no guarantee that even the most seasoned or learned investor can walk away unscathed from the short-lived plantation stock rally. Above all else, it must be acknowledged that most plantation counters are backed with fundamentals.

Nevertheless, oil palm planters are price takers. They have no control over pricing. The best they can do is to keep costs low and raise their yields and productivity. In essence, with rising concerns of inflation and recession spooking the entire capital market ecosystem, what is certain is that planters will have to brace for higher cost structure and possibly more subdued CPO prices moving forward.

This article appeared in the The Observer, a weekly newsletter published by The Minority Shareholders Watch Group (MSWG) and reproduced here with their permission. Do follow MSWG's Twitter account at @MSWGMalaysia and share your thought on their tweets from time to time.





C² Chart is WebPro's new feature-packed technical analysis tool for the modern stock investor





Over 100 Indicators

Select your preferred indicators to best suit your technical strategies



Drawing Tools

Multiple drawing tools to easily identify chart patterns



Events Indicators

Key events can be pinned onto your charts for a better overview



Compare Tool

Conveniently compare multiple stock prices at the same time



Historical Data

Extract price data from over 30 years



Over 10 Chart Styles

Various charts to suit your preferred style



No App Needed

Access your charts from any computer or mobile



Easy Zoom

Intuitive zooming function on charts



DEFINITION: Insider Activity shows the trades made by substantial shareholders or directors of the company. Purchases by the directors and company share buyback may indicate the share price is undervalued and brings confidence to the price trend of the share price.



ShareInvestor WebPro > Fundamental > Insider Trades > click Search tab > Select Bursa > click Stock name > scroll up and leave at <Select Counter> Type Date Range for Announcement Date > click Search

Notice Period is 10 July 2022 – 16 July 2022							
Effective Change Date Stock Name Buyer/ Seller Name [Classification]			Bought / (Sold) ['000]	After 1	No. of Shares After Trade ['000]		
			Total	Total	% Held		
08 Jul 2022 - 08 Jul 2022	ABMB	EMPLOYEES PROVIDENT FUND BOARD [SSH]	-494	171,796	11.097		
07 Jul 2022 - 07 Jul 2022	ABMB	EMPLOYEES PROVIDENT FUND BOARD [SSH]	-415	172,290	11.129		
06 Jul 2022 - 06 Jul 2022	ABMB	EMPLOYEES PROVIDENT FUND BOARD [SSH]	-543	172,705	11.156		
12 Jul 2022 - 12 Jul 2022	AHEALTH	MR KEE KIRK CHUEN [DIR/CEO]	30	198,088	41.505		
12 Jul 2022 - 12 Jul 2022	AHEALTH	MR KEE KIRK CHUEN [SSH]	30	198,088	41.505		
08 Jul 2022 - 08 Jul 2022	AHEALTH	DR KEE KIRK CHIN [DIR/CEO]	152	202,291	42.386		
08 Jul 2022 - 08 Jul 2022	AHEALTH	DR KEE KIRK CHIN [SSH]	152	202,291	42.386		
08 Jul 2022 - 08 Jul 2022	AHEALTH	MR KEE KIRK CHUEN [DIR/CEO]	152	198,058	41.499		
08 Jul 2022 - 08 Jul 2022	AHEALTH	MR KEE KIRK CHUEN [SSH]	152	198,058	41.499		
08 Jul 2022 - 08 Jul 2022	AHEALTH	MR KEE TAH PENG @ HEE TECK PENG [SSH]	152	197,150	41.309		
08 Jul 2022 - 08 Jul 2022	AHEALTH	DR KEE LOO [SSH]	152	197,150	41.309		
08 Jul 2022 - 08 Jul 2022	AHEALTH	MADAM YANG LIEW FANG [SSH]	152	197,150	41.309		
08 Jul 2022 - 08 Jul 2022	AHEALTH	APEX HOLDINGS (PTE) LTD [SSH]	152	197,150	41.31		
08 Jul 2022 - 08 Jul 2022	AHEALTH	XEPA HOLDINGS PTE LTD [SSH]	152	197,150	41.309		
08 Jul 2022 - 08 Jul 2022	AHEALTH	XEPA HOLDINGS SDN. BHD. [SSH]	152	194,559	40.767		
08 Jul 2022 - 08 Jul 2022	AHEALTH	MR ROBERT DOBSON MILLNER [DIR/CEO]	44	294	0.062		
13 Jul 2022 - 13 Jul 2022	AIRPORT	KUMPULAN WANG PERSARAAN (DIPERBADANKAN) [SSH]	252	94,605	5.702		
12 Jul 2022 - 12 Jul 2022	AIRPORT	KUMPULAN WANG PERSARAAN (DIPERBADANKAN) [SSH]	187	94,352	5.687		
07 Jul 2022 - 07 Jul 2022	ALLIANZ	EMPLOYEES PROVIDENT FUND BOARD [SSH]	0.2	12,199	6.855		
06 Jul 2022 - 06 Jul 2022	ALLIANZ	EMPLOYEES PROVIDENT FUND BOARD [SSH]	0.8	12,199	6.855		
12 Jul 2022 - 12 Jul 2022	AMBANK	EMPLOYEES PROVIDENT FUND BOARD [SSH]	500	321,810	9.72		
08 Jul 2022 - 08 Jul 2022	AMBANK	EMPLOYEES PROVIDENT FUND BOARD [SSH]	113	321,310	9.705		
07 Jul 2022 - 07 Jul 2022	AMBANK	EMPLOYEES PROVIDENT FUND BOARD [SSH]	782	321,197	9.701		
06 Jul 2022 - 06 Jul 2022	AMBANK	EMPLOYEES PROVIDENT FUND BOARD [SSH]	1,659	320,414	9.678		
07 Jul 2022 - 07 Jul 2022	AMEDIA	MR TAN CHIA HONG @ GAN CHIA HONG [DIR/CEO]	982	57,806	18.569		
07 Jul 2022 - 07 Jul 2022	AMEDIA	WISE NET RESOURCES HOLDING (M) SDN BHD [SSH]	790	16,405	5.27		
07 Jul 2022 - 12 Jul 2022	ANCOMNY	DATO' SIEW KA WEI [DIR/CEO]	308	184,457	21.502		
07 Jul 2022 - 12 Jul 2022	ANCOMNY	DATO' SIEW KA WEI [SSH]	308	184,457	21.502		
07 Jul 2022 - 12 Jul 2022	ANCOMNY	MR LEE CHEUN WEI [SSH]	185	51,565	6.011		
07 Jul 2022 - 12 Jul 2022	ANCOMNY	MR LEE CHEUN WEI [DIR/CEO]	185	51,565	6.011		
23 Jun 2022 - 23 Jun 2022	APM	DATO TAN HENG CHEW [DIR/CEO]	-2,000	104,308	53.356		
23 Jun 2022 - 23 Jun 2022	APM	DATO TAN HENG CHEW [SSH]	-2,000	98,705	50.49		
12 Jul 2022 - 12 Jul 2022	AXIATA	EMPLOYEES PROVIDENT FUND BOARD [SSH]	-478	1,545,481	16.841		
07 Jul 2022 - 07 Jul 2022	AXIATA	EMPLOYEES PROVIDENT FUND BOARD [SSH]	-500	1,545,959	16.846		
07 Jul 2022 - 07 Jul 2022	BAUTO	DATO' AMER HAMZAH BIN AHMAD [SSH]	50	172,917	14.878		
07 Jul 2022 - 07 Jul 2022	BAUTO	DATO' SRI YEOH CHOON SAN [DIR/CEO]	50	172,004	14.8		
07 Jul 2022 - 07 Jul 2022	BAUTO	DATO' SRI YEOH CHOON SAN [SSH]	50	172,004	14.8		
07 Jul 2022 - 07 Jul 2022	BAUTO	DATO' LEE KOK CHUAN [DIR/CEO]	54	171,999	14.799		
07 Jul 2022 - 07 Jul 2022	BAUTO	DATO' LEE KOK CHUAN [SSH]	54	171,999	14.799		
07 Jul 2022 - 07 Jul 2022	BAUTO	DYNAMIC MILESTONE SDN BHD [SSH]	50	168,473	14.496		
12 Jul 2022 - 13 Jul 2022	BESHOM	MADAM TAN KENG SONG [SSH]	60	79,096	26.357		
12 Jul 2022 - 13 Jul 2022	BESHOM	MR TAN KENG KANG [DIR/CEO]	68	78,360	26.111		
12 Jul 2022 - 13 Jul 2022	BESHOM	MADAM PHAN VAN DENH [SSH]	68	78,360	26.111		
12 Jul 2022 - 13 Jul 2022	BESHOM	MR TAN KENG KANG [SSH]	68	78,360	26.111		
12 Jul 2022 - 13 Jul 2022	BESHOM	AKINTAN SDN BHD [SSH]	60	25,246	8.412		
12 Jul 2022 - 12 Jul 2022	вімв	EMPLOYEES PROVIDENT FUND BOARD [SSH]	-5	293,022	13.596		
08 Jul 2022 - 08 Jul 2022	вімв	EMPLOYEES PROVIDENT FUND BOARD [SSH]	-334	293,027	13.596		
07 Jul 2022 - 07 Jul 2022	ВІМВ	EMPLOYEES PROVIDENT FUND BOARD [SSH]	469	293,361	13.611		
06 Jul 2022 - 06 Jul 2022	вімв	EMPLOYEES PROVIDENT FUND BOARD [SSH]	500	292,892	13.59		
12 Jul 2022 - 13 Jul 2022	BIOHLDG	MR HON TIAN [DIR/CEO]	-9,335	129,528	9.4		
12 Jul 2022 - 13 Jul 2022	BIOHLDG	MR HON TIAN [SSH]	-9,335	129,528	9.4		
14 Jul 2022 - 14 Jul 2022	BORNOIL	DATUK JOSEPH LEE YOK MIN @ AMBROSE [DIR/CEO]	50	1,430,407	17.184		
06 Jul 2022 - 07 Jul 2022	CAREPLS	MADAM YEW YEE PENG [DIR/CEO]	-2,050	6,005	1.048		
08 Jul 2022 - 08 Jul 2022	СННВ	TAN SRI LEE KIM TIONG @ LEE KIM YEW [SSH]	5,000	189,465	63.635		
08 Jul 2022 - 08 Jul 2022	СННВ	TAN SRI LEE KIM TIONG @ LEE KIM YEW [DIR/CEO]	5,000	189,465	63.635		
08 Jul 2022 - 08 Jul 2022	СННВ	GOLDEN TOUCH INVESTMENT BANK LTD [SSH]	5,000	17,934	6.026		
08 Jul 2022 - 08 Jul 2022	СННВ	GOLDEN TOUCH INVESTMENT BANK LTD [DIR/CEO]	5,000	17,934	6.026		
05 Jul 2022 - 05 Jul 2022	CHHB-WB	TAN SRI LEE KIM TIONG @ LEE KIM YEW [SSH]	-2,871	81,998	63.893		
05 Jul 2022 - 05 Jul 2022	CHHB-WB	TAN SRI LEE KIM TIONG @ LEE KIM YEW [DIR/CEO]	-2,871	81,998	63.893		
05 Jul 2022 - 05 Jul 2022	CHHB-WB	COUNTRY HEIGHTS INTERNATIONAL SDN BHD [SSH]	-2,871	14,993	11.683		
05 Jul 2022 - 05 Jul 2022	CHHB-WB	COUNTRY HEIGHTS INTERNATIONAL SDN BHD [DIR/CEO]	-2,871	14,993	11.683		
13 Jul 2022 - 13 Jul 2022	CIHLDG	DATO' SUKUMARAN S/O RAMASAMY [DIR/CEO]	14	3,607	2.227		
13 Jul 2022 - 13 Jul 2022	CIHLDG	DATO' SUKUMARAN S/O RAMASAMY [DIR/CEO]	20	3,593	2.218 16.25		
08 Jul 2022 - 08 Jul 2022	CIMB	EMPLOYEES PROVIDENT FUND BOARD [SSH]	-5,000	1,702,561			

Notice Period is 10 July 2	022 – 16 July	2022				
Effective Change Date	Stock Name	Buyer/ Seller Name [Classification]	Bought / (Sold) ['000]	No. of Shares After Trade ['000]		
		1		Total	% Held	
07 Jul 2022 - 07 Jul 2022	CIMB	EMPLOYEES PROVIDENT FUND BOARD [SSH]	-6,000	1,707,561	16.3	
07 Jul 2022 - 07 Jul 2022	CIMB	KUMPULAN WANG PERSARAAN (DIPERBADANKAN) [SSH]	1,000	712,097	6.8	
06 Jul 2022 - 06 Jul 2022	CIMB	EMPLOYEES PROVIDENT FUND BOARD [SSH]	-2,846	1,713,561	16.36	
05 Jul 2022 - 05 Jul 2022	CIMB	EMPLOYEES PROVIDENT FUND BOARD [SSH]	-4,000	1,716,406	16.39	
07 Jul 2022 - 07 Jul 2022	CITAGLB	DATO' SRI TENGKU UZIR BIN TENGKU DATO' UBAIDILLAH [DIR/CEO]	-2,500	36,359	3.425	
13 Jul 2022 - 13 Jul 2022	CJCEN	MR YEAP KHOO SOON EDWIN [DIR/CEO]	201	3,772	0.648	
08 Jul 2022 - 08 Jul 2022	CLMT	EMPLOYEES PROVIDENT FUND BOARD [SSH]	-13	291,840	13.541	
07 Jul 2022 - 07 Jul 2022	CYPARK	TAN SRI RAZALI BIN ISMAIL [DIR/CEO]	-3,200	17,135	2.91	
12 Jul 2022 - 12 Jul 2022	DATAPRP	DATO MOHD RIZAL BIN MOHD JAAFAR [DIR/CEO]	100	2,300	0.341	
07 Jul 2022 - 07 Jul 2022	DATAPRP	DATO MOHD RIZAL BIN MOHD JAAFAR [DIR/CEO]	100	2,200	0.326	
08 Jul 2022 - 08 Jul 2022	DAYANG	URUSHARTA JAMAAH SDN. BHD. [SSH]	-500	91,217	7.879	
07 Jul 2022 - 07 Jul 2022	DAYANG	URUSHARTA JAMAAH SDN. BHD. [SSH]	-460 450	91,717	7.922 7.962	
06 Jul 2022 - 06 Jul 2022 07 Jul 2022 - 07 Jul 2022	DFX	URUSHARTA JAMAAH SDN. BHD. [SSH] DATO' DR TAN SENG CHUAN [DIR/CEO]	201	92,177	1.301	
08 Jul 2022 - 08 Jul 2022	DFX	MISS WAN MAI GAN [DIR/CEO]	300	500	0.067	
07 Jul 2022 - 08 Jul 2022	DFX	INSAS TECHNOLOGY BERHAD [SSH]	475	196,496	26.349	
07 Jul 2022 - 08 Jul 2022	DFX	INSAS BERHAD [SSH]	475	196,496	26.349	
07 Jul 2022 - 08 Jul 2022	DFX	DATO' SRI THONG KOK KHEE [SSH]	475	196,496	26.349	
07 Jul 2022 - 07 Jul 2022	DIGI	EMPLOYEE PROVIDENT FUND BOARD [SSH]	-223	1,157,301	14.885	
08 Jul 2022 - 08 Jul 2022	DLADY	CITIGROUP NOMINEES (TEMPATAN) SDN BHD EMPLOYEES PROVIDENT FUND BOARD [SSH]	-2	7,092	11.082	
08 Jul 2022 - 08 Jul 2022	DLADY	AMANAHRAYA TRUSTEES BERHAD - AMANAH SAHAM BUMIPUTERA [SSH]	2	4,878	7.622	
07 Jul 2022 - 07 Jul 2022	DLADY	AMANAHRAYA TRUSTEES BERHAD - AMANAH SAHAM BUMIPUTERA [SSH]	6	4,876	7.618	
15 Jul 2022 - 15 Jul 2022	DNEX	ENCIK MOHD ISA BIN ISMAIL [SSH]	5,000	468,550	14.846	
15 Jul 2022 - 15 Jul 2022	DNEX	ANNEDJMA CAPITAL SDN. BHD. [SSH]	5,000	468,500	14.843	
15 Jul 2022 - 15 Jul 2022	DNEX	ENCIK ZAINAL 'ABIDIN BIN ABD JALIL [DIR/CEO]	5,000	17,136	0.543	
12 Jul 2022 - 12 Jul 2022	DPHARMA	EMPLOYEES PROVIDENT FUND BOARD [SSH]	30	89,526	9.402	
08 Jul 2022 - 08 Jul 2022	DPHARMA	EMPLOYEES PROVIDENT FUND BOARD [SSH]	208	89,496	9.398	
07 Jul 2022 - 07 Jul 2022	DPHARMA	EMPLOYEES PROVIDENT FUND BOARD [SSH]	20	89,288	9.376	
07 Jul 2022 - 07 Jul 2022	DRBHCOM	EMPLOYEES PROVIDENT FUND BOARD [SSH]	-100	209,568	10.84	
14 Jul 2022 - 14 Jul 2022	DSONIC	DATUK HAJI ABU HANIFAH BIN NOORDIN [SSH]	1,550	183,854	6.419	
13 Jul 2022 - 13 Jul 2022	DSONIC	DATUK HAJI ABU HANIFAH BIN NOORDIN [SSH]	4,118	182,304	6.365	
12 Jul 2022 - 12 Jul 2022	DSONIC	DATUK HAJI ABU HANIFAH BIN NOORDIN [SSH]	5,000	178,186	6.221	
06 Jul 2022 - 06 Jul 2022	DSONIC	URUSHARTA JAMAAH SDN. BHD. [SSH]	-760	264,921	9.249	
12 Jul 2022 - 12 Jul 2022	EG	DATO' KANG PANG KIANG [DIR/CEO]	918	58,049	14.552	
12 Jul 2022 - 12 Jul 2022	EG	DATO' KANG PANG KIANG [SSH]	918	58,049	14.552	
08 Jul 2022 - 08 Jul 2022	FAJAR	DATUK SERI LAU KUAN KAM [DIR/CEO]	290	34,883	4.703	
12 Jul 2022 - 12 Jul 2022	FFB	EMPLOYEES PROVIDENT FUND BOARD [SSH] FEDERAL LAND DEVELOPMENT AUTHORITY (FELDA) [SSH]	38	103,756	5.584	
05 Jul 2022 - 08 Jul 2022 13 Jul 2022 - 13 Jul 2022	FPGROUP	MR LEE CHUN WAH [DIR/CEO]	4,000	2,921,772	80.089 40.095	
13 Jul 2022 - 13 Jul 2022	FPGROUP	MR LEE CHUN WAH [SSH]			40.095	
13 Jul 2022 - 13 Jul 2022 13 Jul 2022 - 13 Jul 2022	FPGROUP	CHAN BEE CHENG [DIR/CEO]	200	217,180 1,620	0.299	
12 Jul 2022 - 13 Jul 2022	FPGROUP	DATO' ONG CHOON HENG [DIR/CEO]	757	188,232	34.75	
12 Jul 2022 - 13 Jul 2022	FPGROUP	DATO' ONG CHOON HENG [SSH]	757	188,232	34.75	
07 Jul 2022 - 07 Jul 2022	FPGROUP	DATO' ONG CHOON HENG [SSH]	69	187,475	34.697	
07 Jul 2022 - 07 Jul 2022	FPGROUP	DATO' ONG CHOON HENG [DIR/CEO]	69	187,475	34.697	
12 Jul 2022 - 12 Jul 2022	GAMUDA	KUMPULAN WANG PERSARAAN (DIPERBADANKAN) [KWAP] [SSH]	-40	205,673	8.05	
08 Jul 2022 - 08 Jul 2022	GCAP	MR LEE POH HIN [SSH]	113	31,842	9.929	
04 Mar 2022 - 04 Mar 2022	GREATEC	PUAN MARIAMAH BINTI DAUD [DIR/CEO]	10	885	0.07	
15 Jul 2022 - 15 Jul 2022	HARBOUR	DATU IR. HAJI MOHIDDEN BIN HAJI ISHAK [DIR/CEO]	5	5	0.001	
07 Jul 2022 - 07 Jul 2022	HARTA	EMPLOYEES PROVIDENT FUND BOARD [SSH]	-368	254,711	7.431	
06 Jul 2022 - 06 Jul 2022	HARTA	EMPLOYEES PROVIDENT FUND BOARD [SSH]	-1,000	255,079	7.442	
14 Jul 2022 - 14 Jul 2022	HEXTAR	DATO' ONG CHOO MENG [DIR/CEO]	2,924	865,973	66.531	
14 Jul 2022 - 14 Jul 2022	HEXTAR	DATO' ONG CHOO MENG [SSH]	2,924	865,973	66.531	
14 Jul 2022 - 14 Jul 2022	HEXTAR	DATO' ONG SOON HO [DIR/CEO]	8,790	765,842	58.838	
14 Jul 2022 - 14 Jul 2022	HEXTAR	HEXTAR HOLDINGS SDN. BHD. [SSH]	8,790	765,842	58.838	
14 Jul 2022 - 14 Jul 2022	HEXTAR	DATO' ONG SOON HO [SSH]	8,790	765,842	58.838	
13 Jul 2022 - 13 Jul 2022	HEXTAR	DATO' ONG CHOO MENG [DIR/CEO]	3,132	863,050	66.306	
13 Jul 2022 - 13 Jul 2022	HEXTAR	DATO' ONG CHOO MENG [SSH]	3,132	863,050	66.306	
13 Jul 2022 - 13 Jul 2022	HEXTAR	DATO' ONG SOON HO [DIR/CEO]	12,232	757,051	58.162	
13 Jul 2022 - 13 Jul 2022	HEXTAR	HEXTAR HOLDINGS SDN. BHD. [SSH]	12,232	757,051	58.162	
13 Jul 2022 - 13 Jul 2022	HEXTAR	DATO' ONG SOON HO [SSH]	12,232	757,051	58.162	

Disclaimer: The Information in Insider Activity is extracted from www.shareinvestor.com/fundamental/insider_trades. The information on this page is provided as a service to readers. It does not constitute financial advice and/or any investment recommendations. We assume no liability for damages resulting from or arising out of the use of such information. Whilst every effort is made to ensure accuracy, the information presented is not the official record of shareholder filings. Readers are advised to read the original filings on the Bursa Malaysia website at www.bursamalaysia.com



ABSOLUTE SAPPHIRE





	202 4511					N					
Notice Period is 10 July 2	.022 - 16 July	/ 2022	Bought	No. of S	hares	Notice Period is 10 July 2	022 - 16 July	y 2022	Bought	No. of S	hares
			/ (Sold)	After T					/ (Sold)	After T	
Effective Change Date	Stock Name	Buyer/ Seller Name [Classification]	['000]	['00	0]	Effective Change Date	Stock Name	Buyer/ Seller Name [Classification]	['000]	['00	0]
	, ruine		Total	Total	%		- Tunic		Total	Total	%
					Held						Held
08 Jul 2022 - 12 Jul 2022	HEXTAR	DATO' ONG CHOO MENG [DIR/CEO]	12,829	859,918	66.066	12 Jul 2022 - 12 Jul 2022	MAXIS	EMPLOYEES PROVIDENT FUND BOARD ('EPF BOARD') [SSH]	-420	928,889	11.863
08 Jul 2022 - 12 Jul 2022	HEXTAR	DATO' ONG CHOO MENG [SSH]	12,829	859,918	66.066	07 Jul 2022 - 07 Jul 2022	MAXIS	EMPLOYEES PROVIDENT FUND BOARD ('EPF BOARD') [SSH]	-503	929,309	11.868
08 Jul 2022 - 12 Jul 2022	HEXTAR	DATO' ONG SOON HO [DIR/CEO]	22,204	744,820	57.223	08 Jul 2022 - 08 Jul 2022	MAYBANK	EMPLOYEES PROVIDENT FUND BOARD [SSH]	-288	1,639,711	13.698
08 Jul 2022 - 12 Jul 2022	HEXTAR	DATO' ONG SOON HO [SSH]	22,204	744,820	57.223	08 Jul 2022 - 08 Jul 2022	MAYBANK	AMANAHRAYA TRUSTEES BERHAD - AMANAH SAHAM BUMIPUTERA [SSH]	795	3,989,627	33.33
08 Jul 2022 - 12 Jul 2022	HEXTAR	HEXTAR HOLDINGS SDN. BHD. [SSH]	22,204	744,820	57.223	07 Jul 2022 - 07 Jul 2022	MAYBANK	EMPLOYEES PROVIDENT FUND BOARD [SSH]	-2,161	1,639,999	13.701
08 Jul 2022 - 08 Jul 2022	HLBANK	EMPLOYEES PROVIDENT FUND BOARD [SSH]	-60	209,146	10.023	07 Jul 2022 - 07 Jul 2022	MAYBANK	AMANAHRAYA TRUSTEES BERHAD - AMANAH SAHAM	4,521	3,988,832	33.324
07 Jul 2022 - 07 Jul 2022	HLBANK	EMPLOYEES PROVIDENT FUND BOARD [SSH]	376	209,206	10.026	07 Jul 2022 - 07 Jul 2022	IVIATDAINK	BUMIPUTERA [SSH]	4,521	3,900,032	33.324
06 Jul 2022 - 06 Jul 2022	HLBANK	EMPLOYEES PROVIDENT FUND BOARD [SSH]	127	208,829	10.008	06 Jul 2022 - 06 Jul 2022	MAYBANK	EMPLOYEES PROVIDENT FUND BOARD [SSH]	-3,000	1,642,159	13.719
08 Jul 2022 - 08 Jul 2022	HONGSENG	DATO SERI TEOH HAI HIN [SSH]	-19,800	650,633	12.736	07 Jul 2022 - 07 Jul 2022	MBMR	EMPLOYEES PROVIDENT FUND BOARD [SSH]	115	39,179	10.023
08 Jul 2022 - 08 Jul 2022	HONGSENG	DATO SERI TEOH HAI HIN [DIR/CEO]	-19,800	650,633	12.736	13 Jul 2022 - 13 Jul 2022	MEGASUN	DATO' SRI LIANG CHEE FONG [DIR/CEO]	240	111,617	18.854
08 Jul 2022 - 08 Jul 2022	HONGSENG	HONG SENG FRONTIER SDN. BHD. [SSH]	-19,800	307,233	6.014	13 Jul 2022 - 13 Jul 2022	MEGASUN	DATO' SRI LIANG CHEE FONG [SSH]	240	111,617	18.854
08 Jul 2022 - 08 Jul 2022	HTPADU	DATO' SRI MOHD HILMEY BIN MOHD TAIB [DIR/CEO]	7	17,952	17.734	13 Jul 2022 - 13 Jul 2022	MEGASUN	DATO' YOW MOOI SIN [SSH]	160	77,000	13.007
08 Jul 2022 - 08 Jul 2022	HTPADU	PADUJADE CORPORATION SDN BHD [SSH]	7	14,111	13.94	13 Jul 2022 - 13 Jul 2022	MEGASUN	DATO' YOW MOOI SIN [DIR/CEO]	160	77,000	13.007
07 Jul 2022 - 07 Jul 2022	HTPADU	DATO' SRI MOHD HILMEY BIN MOHD TAIB [DIR/CEO]	4	17,945	17.727						
07 Jul 2022 - 07 Jul 2022	HTPADU	PADUJADE CORPORATION SDN BHD [SSH]	4	14,104	13.933	08 Jul 2022 - 12 Jul 2022	MESB	DATUK WONG SAK KUAN [DIR/CEO]	83	693	2.029
						07 Jul 2022 - 08 Jul 2022	MFCB	DATO' KOH HONG SUN [DIR/CEO]	15	923	0.098
05 Jul 2022 - 08 Jul 2022	ICON	DATO' SRI HADIAN BIN HASHIM [DIR/CEO]	2,000	85,266	3.152	13 Jul 2022 - 13 Jul 2022	MGRC	BINTAI KINDEN CORPORATION BERHAD [SSH]	100	6,450	5.193
12 Jul 2022 - 12 Jul 2022	IGBB	IGB BERHAD [SSH]	18	3,277	0.362	13 Jul 2022 - 13 Jul 2022	MGRC	BINTAI TRADING SDN BHD [SSH]	100	6,450	5.193
30 Jun 2022 - 07 Jul 2022	IGBB	TAN CHIN NAM SDN BHD [SSH]	51	439,375	48.703	13 Jul 2022 - 13 Jul 2022	MGRC	ENCIK NOOR AZRI BIN DATO' SRI NOOR AZERAI [DIR/CEO]	100	320	0.258
08 Jul 2022 - 08 Jul 2022	IHH	EMPLOYEES PROVIDENT FUND BOARD [SSH]	-418	857,150	9.735	12 Jul 2022 - 12 Jul 2022	MGRC	ENCIK NOOR AZRI BIN DATO' SRI NOOR AZERAI [DIR/CEO]	100	220	0.177
07 Jul 2022 - 07 Jul 2022	IHH	EMPLOYEES PROVIDENT FUND BOARD [SSH]	-987	857,568	9.74	12 Jul 2022 - 12 Jul 2022	MISC	EMPLOYEES PROVIDENT FUND BOARD [SSH]	280	570,660	12.78
06 Jul 2022 - 06 Jul 2022	IHH	EMPLOYEES PROVIDENT FUND BOARD [SSH]	-156	858,555	9.751	12 Jul 2022 - 12 Jul 2022	MISC	KUMPULAN WANG PERSARAAN (DIPERBADANKAN) (KWAP)	450	236,645	5.3
08 Jul 2022 - 08 Jul 2022	IJM	EMPLOYEES PROVIDENT FUND BOARD [SSH]	-8,825	601,083	17.05			[SSH]			
08 Jul 2022 - 08 Jul 2022	IJM	URUSHARTA JAMAAH SDN BHD [SSH]	-461	215,688	6.118	07 Jul 2022 - 07 Jul 2022	MISC	EMPLOYEES PROVIDENT FUND BOARD [SSH]	500	570,079	12.77
06 Jul 2022 - 06 Jul 2022	IJM	URUSHARTA JAMAAH SDN BHD [SSH]	-257	216,149	6.13	06 Jul 2022 - 06 Jul 2022	MISC	EMPLOYEES PROVIDENT FUND BOARD [SSH]	441	569,579	12.76
14 Jul 2022 - 14 Jul 2022	INARI	MR LAU KEAN CHEONG [DIR/CEO]	200	39,714	1.071	08 Jul 2022 - 08 Jul 2022	MSNIAGA	SHAPADU CAPITAL SDN. BHD. [SSH]	10	16,191	26.81
13 Jul 2022 - 13 Jul 2022	INARI	KUMPULAN WANG PERSARAAN (DIPERBADANKAN) [SSH]	1,000	345,454	9.317	13 Jul 2022 - 13 Jul 2022	MTRONIC	CITA REALITI SDN BHD [SSH]	5,000	292,802	19.309
08 Jul 2022 - 08 Jul 2022	INARI	EMPLOYEES PROVIDENT FUND BOARD [SSH]	133	314,485	8.481	13 Jul 2022 - 13 Jul 2022	MTRONIC	SANICHI TECHNOLOGY BERHAD [SSH]	193,667	198,167	13.068
08 Jul 2022 - 08 Jul 2022	INARI	KUMPULAN WANG PERSARAAN (DIPERBADANKAN) [SSH]	-50	344,454	9.29	13 Jul 2022 - 13 Jul 2022	MTRONIC	BC MEDICARE SDN BHD [SSH]	101,000	101,000	6.66
06 Jul 2022 - 06 Jul 2022	INARI	EMPLOYEES PROVIDENT FUND BOARD [SSH]	624	314,352	8.478	13 Jul 2022 - 13 Jul 2022	MTRONIC	BCM ALLIANCE BERHAD [SSH]	101,000	101,000	6.66
13 Jul 2022 - 13 Jul 2022	JADEM	DATO SRI CHONG WEI CHUAN [SSH]	-5,015	30,750	9.374	06 Jul 2022 - 06 Jul 2022	MTRONIC	CITA REALITI SDN BHD [SSH]	284,667	287,802	18.979
			-			06 Jul 2022 - 06 Jul 2022	MTRONIC	BUMI RESOURCES HUB (M) SDN BHD [SSH]	84,333	84,333	5.561
13 Jul 2022 - 13 Jul 2022	JADEM	X INFINITY HOLDING SDN BHD [SSH]	-5,015	28,000	8.536	14 Jul 2022 - 14 Jul 2022	MUDAJYA	MR LEE ENG LEONG [DIR/CEO]	500	1,500	0.12
13 Jul 2022 - 13 Jul 2022	JADEM	X INFINITY GROUP BERHAD [SSH]	-5,015	28,000	8.536	08 Jul 2022 - 08 Jul 2022	NCT	DATO' SRI YAP NGAN CHOY [SSH]	180	589,090	55.327
12 Jul 2022 - 12 Jul 2022	JADEM	DATO SRI CHONG WEI CHUAN [SSH]	367	35,765	10.903	08 Jul 2022 - 08 Jul 2022	NCT	DATO' SRI YAP NGAN CHOY [DIR/CEO]	180	589,090	55.327
12 Jul 2022 - 12 Jul 2022	JADEM	X INFINITY GROUP BERHAD [SSH]	367	33,015	10.065	08 Jul 2022 - 08 Jul 2022	NESTLE	EMPLOYEES PROVIDENT FUND BOARD [SSH]	-8	21,897	9.338
12 Jul 2022 - 12 Jul 2022	JADEM	X INFINITY HOLDING SDN BHD [SSH]	367	33,015	10.065					-	
06 Jul 2022 - 08 Jul 2022	JADEM	DATO SRI CHONG WEI CHUAN [SSH]	-3,035	35,398	10.791	07 Jul 2022 - 07 Jul 2022	NESTLE	EMPLOYEES PROVIDENT FUND BOARD [SSH]	-3	21,904	9.341
06 Jul 2022 - 08 Jul 2022	JADEM	X INFINITY HOLDING SDN BHD [SSH]	-1,835	32,648	9.953	12 Jul 2022 - 14 Jul 2022	NGGB	DATO' GAN KONG HIOK [SSH]	375	152,407	19.797
06 Jul 2022 - 08 Jul 2022	JADEM	X INFINITY GROUP BERHAD [SSH]	-1,835	32,648	9.953	12 Jul 2022 - 13 Jul 2022	NIHSIN	ENCIK SOFIYAN BIN YAHYA [DIR/CEO]	446	15,368	2.9
06 Jul 2022 - 06 Jul 2022	JADEM	DATO KHOO YIK CHOU [DIR/CEO]	3,700	12,038	3.67	08 Jul 2022 - 08 Jul 2022	NIHSIN	ENCIK SOFIYAN BIN YAHYA [DIR/CEO]	554	14,922	2.816
05 Jul 2022 - 05 Jul 2022	JADEM	DATO SRI CHONG WEI CHUAN [SSH]	4,170	38,432	11.716	08 Jul 2022 - 12 Jul 2022	NOTION	MR CHOO WING HONG [SSH]	154	38,904	7.544
05 Jul 2022 - 05 Jul 2022	JADEM	X INFINITY HOLDING SDN BHD [SSH]	4,170	34,482	10.512	08 Jul 2022 - 12 Jul 2022	NOTION	MR CHOO WING HONG [DIR/CEO]	154	38,904	7.544
05 Jul 2022 - 05 Jul 2022	JADEM	X INFINITY GROUP BERHAD [SSH]	4,170	34,482	10.512	13 Jul 2022 - 14 Jul 2022	NPC	DATO' LOO PANG KEE [DIR/CEO]	2,216	56,018	47.935
01 Jul 2022 - 04 Jul 2022	JADEM	DATO SRI CHONG WEI CHUAN [SSH]	2,678	34,262	10.445	13 Jul 2022 - 14 Jul 2022	NPC	DATO' LOO PANG KEE [SSH]	2,216	56,018	47.935
01 Jul 2022 - 04 Jul 2022	JADEM	X INFINITY GROUP BERHAD [SSH]	678	30,312	9.241	13 Jul 2022 - 14 Jul 2022	NPC	MADAM WONG SIEW YING [DIR/CEO]	-2,216	2,866	2.452
						08 Jul 2022 - 08 Jul 2022	оск	MR OOI CHIN KHOON [SSH]	190	368,360	34.932
01 Jul 2022 - 04 Jul 2022	JADEM	X INFINITY HOLDING SDN BHD [SSH]	678	30,312	9.241	08 Jul 2022 - 08 Jul 2022	оск	MR OOI CHIN KHOON [DIR/CEO]	190	368,360	34.932
08 Jul 2022 - 08 Jul 2022	KKB	DATO SRI KHO KAK BENG [DIR/CEO]	27	117,660	40.751	08 Jul 2022 - 08 Jul 2022	оск	ALIRAN ARMADA SDN BHD [SSH]	190	366,895	34.793
08 Jul 2022 - 08 Jul 2022	KKB	DATO SRI KHO KAK BENG [SSH]	27	117,172	40.582	07 Jul 2022 - 08 Jul 2022	OCNCASH	MR TAN SIEW CHIN [SSH]	40	138,097	52.952
08 Jul 2022 - 08 Jul 2022	KKB	MADAM KHO POH LIN [DIR/CEO]	27	113,332	39.252	07 Jul 2022 - 08 Jul 2022	OCNCASH	MISS CHEN LEE CHEW [SSH]	40	138,097	52.952
08 Jul 2022 - 08 Jul 2022	KKB	MR KHO POK TONG [SSH]	27	112,938	39.116				40		52.952
08 Jul 2022 - 08 Jul 2022	KKB	MR KHO POK TONG [DIR/CEO]	27	112,938	39.116	07 Jul 2022 - 08 Jul 2022	OCNCASH	MR TAN SIEW CHIN [DIR/CEO]		138,097	
08 Jul 2022 - 08 Jul 2022	KKB	MADAM KHO POH LIN [SSH]	27	112,732	39.044	07 Jul 2022 - 07 Jul 2022	ORGABIO	DATIN LAI YOU MOOI [SSH]	109	154,346	62.27
08 Jul 2022 - 08 Jul 2022	ККВ	DATIN SRI LIEW MOI FAH [SSH]	27	112,409	38.933	07 Jul 2022 - 07 Jul 2022	ORGABIO	DATO' EAN YONG TIN SIN [DIR/CEO]	109	154,346	62.27
08 Jul 2022 - 08 Jul 2022	KKB	MADAM KHO POH JOO [SSH]	27	112,305	38.897	07 Jul 2022 - 07 Jul 2022	ORGABIO	DATO' EAN YONG TIN SIN [SSH]	109	154,346	62.27
08 Jul 2022 - 08 Jul 2022	KKB	KHO KAK BENG HOLDING COMPANY SDN. BHD. [SSH]	27	112,113	38.83	07 Jul 2022 - 07 Jul 2022	ORGABIO	MR EAN YONG HIEN CHAL [SSH]	109	154,346	62.27
08 Jul 2022 - 08 Jul 2022	KLK	EMPLOYEES PROVIDENT FUND BOARD [SSH]	3	116,296	10.787	07 Jul 2022 - 07 Jul 2022	ORGABIO	MR EAN YONG HIEN VOON [DIR/CEO]	109	154,346	62.27
07 Jul 2022 - 07 Jul 2022	KLK	EMPLOYEES PROVIDENT FUND BOARD [SSH]	57	116,293	10.786	07 Jul 2022 - 07 Jul 2022	ORGABIO	MR EAN YONG HIEN VOON [SSH]	109	154,346	62.27
06 Jul 2022 - 06 Jul 2022	KLK	EMPLOYEES PROVIDENT FUND BOARD [SSH]	1,271	116,236	10.781	07 Jul 2022 - 07 Jul 2022	ORGABIO	MISS EAN YONG SIK SIEW [SSH]	109	154,346	62.27
15 Jul 2022 - 15 Jul 2022	KOSSAN	TAN SRI DATO' LIM KUANG SIA [SSH]	555	1,238,340	48.531	07 Jul 2022 - 07 Jul 2022	ORGABIO	MR EAN YONG HAN KHIAN [SSH]	109	154,346	62.27
						07 Jul 2022 - 07 Jul 2022	ORGABIO	MR EAN YONG HEN LOEN [DIR/CEO]	109	154,346	62.27
15 Jul 2022 - 15 Jul 2022	KOSSAN	TAN SRI DATO' LIM KUANG SIA [DIR/CEO]	555	1,238,340	48.531	07 Jul 2022 - 07 Jul 2022	ORGABIO	MR EAN YONG HEN LOEN [SSH]	109	154,346	62.27
15 Jul 2022 - 15 Jul 2022	KOSSAN	MR LIM KUANG WANG [SSH]	755	1,229,982	48.204	13 Jul 2022 - 13 Jul 2022	PA	DATUK SERI LAU KUAN KAM [DIR/CEO]	700	62,805	4.843
15 Jul 2022 - 15 Jul 2022	KOSSAN	MR LIM LENG BUNG [SSH]	555	1,228,812	48.158	12 Jul 2022 - 12 Jul 2022	PA	DATUK SERI LAU KUAN KAM [DIR/CEO]	300	62,105	4.791
15 Jul 2022 - 15 Jul 2022	KOSSAN	MR LIM KUANG YONG [SSH]	555	1,228,743	48.156	08 Jul 2022 - 08 Jul 2022	PA	DATUK SERI LAU KUAN KAM [DIR/CEO]	3,000	61,805	4.768
15 Jul 2022 - 15 Jul 2022	KOSSAN	KOSSAN HOLDINGS (M) SDN BHD [SSH]	555	1,228,143	48.132		PBBANK				15.23
15 Jul 2022 - 15 Jul 2022	KOSSAN	ESTATE OF LATE MR LIM KWAN HWA [SSH]	555	1,228,143	48.132	08 Jul 2022 - 08 Jul 2022		EMPLOYEES PROVIDENT FUND BOARD [SSH]	1,300	2,956,582	
13 Jul 2022 - 13 Jul 2022	KOSSAN	KOSSAN HOLDINGS (M) SDN BHD [SSH]	1,433	1,227,588	48.11	07 Jul 2022 - 07 Jul 2022	PBBANK	EMPLOYEES PROVIDENT FUND BOARD [SSH]	2,200	2,955,282	15.23
14 Jul 2022 - 14 Jul 2022	KOSSAN	MR LIM KUANG WANG [SSH]	163	1,229,217	48.174	06 Jul 2022 - 06 Jul 2022	PBBANK	EMPLOYEES PROVIDENT FUND BOARD [SSH]	-2,054	2,953,082	15.21
13 Jul 2022 - 13 Jul 2022	KOSSAN	TAN SRI DATO' LIM KUANG SIA [SSH]	1,433	1,237,775	48.509	12 Jul 2022 - 12 Jul 2022	PCHEM	EMPLOYEES PROVIDENT FUND BOARD ("EPF BOARD") [SSH]	1,142	643,121	8.039
13 Jul 2022 - 13 Jul 2022	KOSSAN	TAN SRI DATO' LIM KUANG SIA [DIR/CEO]	1,433	1,237,775	48.509	08 Jul 2022 - 08 Jul 2022	PCHEM	EMPLOYEES PROVIDENT FUND BOARD ("EPF BOARD") [SSH]	269	641,979	8.025
13 Jul 2022 - 13 Jul 2022	KOSSAN	MR LIM KUANG WANG [SSH]	1,433	1,229,054	48.168	07 Jul 2022 - 07 Jul 2022	PCHEM	EMPLOYEES PROVIDENT FUND BOARD ("EPF BOARD") [SSH]	1,640	641,710	8.021
13 Jul 2022 - 13 Jul 2022	KOSSAN	MR LIM LENG BUNG [SSH]	1,433	1,228,248	48.136	06 Jul 2022 - 06 Jul 2022	PCHEM	EMPLOYEES PROVIDENT FUND BOARD ("EPF BOARD") [SSH]	416	640,070	8.001
13 Jul 2022 - 13 Jul 2022	KOSSAN	MR LIM KUANG YONG [SSH]	1,433	1,228,178	48.134	13 Jul 2022 - 13 Jul 2022	PELIKAN	MR LOO HOOI KEAT [DIR/CEO]	65	101,902	16.893
13 Jul 2022 - 13 Jul 2022	KOSSAN	KOSSAN HOLDINGS (M) SDN BHD [SSH]	1,433	1,227,578	48.11	13 Jul 2022 - 13 Jul 2022	PELIKAN	MR LOO HOOI KEAT [SSH]	65	101,763	16.87
13 Jul 2022 - 13 Jul 2022	KOSSAN	ESTATE OF LATE MR LIM KWAN HWA [SSH]	1,433	1,227,578	48.11	08 Jul 2022 - 08 Jul 2022	PELIKAN	MR LOO HOOI KEAT [DIR/CEO]	50	101,837	16.883
						08 Jul 2022 - 08 Jul 2022	PELIKAN	MR LOO HOOI KEAT [SSH]	50	101,698	16.86
07 Jul 2022 - 07 Jul 2022	KOSSAN	EMPLOYEES PROVIDENT FUND BOARD [SSH]	-616	154,531	6.056	12 Jul 2022 - 12 Jul 2022	PENTA	EMPLOYEES PROVIDENT FUND BOARD [SSH]	-600	55,166	7.755
12 Jul 2022 - 12 Jul 2022	KRETAM	DATUK LIM NYUK SANG @ FREDDY LIM [SSH]	-5,350	1,543,251	66.67	07 Jul 2022 - 07 Jul 2022	PETGAS	EMPLOYEES PROVIDENT FUND BOARD [SSH]	20	277,104	14.004
12 Jul 2022 - 12 Jul 2022	KRETAM	DATUK LIM NYUK SANG @ FREDDY LIM [DIR/CEO]	-5,350	1,543,251	66.67						
12 Jul 2022 - 13 Jul 2022	KSENG	MR HO CHUNG KAIN (HE CHONGJING) [DIR/CEO]	80	720	0.2	13 Jul 2022 - 13 Jul 2022	PLB	DATO' SERI ONG CHOO HOON [DIR/CEO]	5,000	81,496	72.509
12 Jul 2022 - 12 Jul 2022	LBS	TAN SRI DATO' SRI LIM HOCK SAN JP [DIR/CEO]	4	597,615	38.323	13 Jul 2022 - 13 Jul 2022	PLB	DATO' SERI ONG CHOO HOON [SSH]	5,000	81,496	72.509
12 Jul 2022 - 12 Jul 2022	LBS	TAN SRI DATO' SRI LIM HOCK SAN JP [SSH]	4	592,862	38.019	12 Jul 2022 - 12 Jul 2022	POHKONG	MR YEO SENG CHONG [SSH]	250	26,225	6.391
06 Jul 2022 - 06 Jul 2022	LBS	TAN SRI DATO' SRI LIM HOCK SAN JP [DIR/CEO]	20	597,611	38.322	12 Jul 2022 - 12 Jul 2022	POHKONG	MADAM LIM MEE HWA [SSH]	250	26,225	6.391
06 Jul 2022 - 06 Jul 2022	LBS	TAN SRI DATO' SRI LIM HOCK SAN JP [SSH]	20	592,858	38.017	12 Jul 2022 - 12 Jul 2022	POHKONG	YEOMAN CAPITAL MANAGEMENT PTE LTD [SSH]	250	21,975	5.355
12 Jul 2022 - 12 Jul 2022	MAGNI	TAN SRI DATO' SERI TAN KOK PING [DIR/CEO]	8,402	102,750	23.7	12 Jul 2022 - 12 Jul 2022	POHKONG	YEOMAN 3-RIGHTS VALUE ASIA FUND VCC [SSH]	250	21,000	5.118
						12 Jul 2022 - 12 Jul 2022	POHKONG	MADAM LIM MEE HWA [SSH]	250	25,975	6.33
08 Jul 2022 - 08 Jul 2022	MAGNI	MR TAN POAY SENG [DIR/CEO]	1.050	106,088	24.48	12 Jul 2022 - 12 Jul 2022	POHKONG	MR YEO SENG CHONG [SSH]	250	25,975	6.329
07 Jul 2022 - 07 Jul 2022	MATANG	MALAYSIAN CHINESE ASSOCIATION [SSH]	1,050	409,676	17.147	12 Jul 2022 - 12 Jul 2022	POHKONG	YEOMAN CAPITAL MANAGEMENT PTE LTD [SSH]	250	21,725	5.294
08 Jul 2022 - 08 Jul 2022	MATRIX	EMPLOYEES PROVIDENT FUND BOARD [SSH]	-210	68,701	8.235	08 Jul 2022 - 08 Jul 2022	PPB	EMPLOYEES PROVIDENT FUND BOARD [SSH]	62	162,365	11.413
07 Jul 2022 - 07 Jul 2022	MATRIX	EMPLOYEES PROVIDENT FUND BOARD [SSH]	-120	68,911	8.26		PPB	EMPLOYEES PROVIDENT FUND BOARD [SSH] EMPLOYEES PROVIDENT FUND BOARD [SSH]	1		
06 Jul 2022 - 06 Jul 2022	MATRIX	EMPLOYEES PROVIDENT FUND BOARD [SSH]	-217	69,031	8.275	07 Jul 2022 - 07 Jul 2022	11.0	EUN EO LEGO I MONIDEINT FOIND BOAKD [99H]	'	162,303	11.409



Notice Period is 10 July 2	022 - 16 July	, 2022			
Effective Change Date	Stock Name	Buyer/ Seller Name [Classification]	Bought / (Sold) ['000]	No. of S After T ['00	rade 0]
	1	Т		Total	% Held
06 Jul 2022 - 06 Jul 2022	PPB	EMPLOYEES PROVIDENT FUND BOARD [SSH]	1	162,302	11.409
15 Jul 2022 - 15 Jul 2022	PTRANS	DATIN SRI LIM SOW KENG [SSH]	380	216,922	31.069
15 Jul 2022 - 15 Jul 2022	PTRANS	DATO' SRI CHEONG KONG FITT [SSH]	380	216,922	31.068
15 Jul 2022 - 15 Jul 2022	PTRANS	DATO' SRI CHEONG KONG FITT [DIR/CEO]	380	216,922	31.068
15 Jul 2022 - 15 Jul 2022	PWROOT	MR WONG TAK KEONG [SSH]	98	11,298	23.27
15 Jul 2022 - 15 Jul 2022	PWROOT	MR WONG TAK KEONG [DIR/CEO]	98	11,298	23.27
14 Jul 2022 - 14 Jul 2022	PWROOT	MR WONG TAK KEONG [SSH]	66	11,199	23.068
14 Jul 2022 - 14 Jul 2022	PWROOT	MR WONG TAK KEONG [DIR/CEO]	66	11,199	23.068
13 Jul 2022 - 13 Jul 2022	PWROOT	MR WONG TAK KEONG [DIR/CEO]	742	11,133	22.931
13 Jul 2022 - 13 Jul 2022	PWROOT	MR WONG TAK KEONG [SSH]	742	11,133	22.931
12 Jul 2022 - 12 Jul 2022	PWROOT	MR WONG TAK KEONG [SSH]	35	10,390	21.401
12 Jul 2022 - 12 Jul 2022	PWROOT	MR WONG TAK KEONG [DIR/CEO]	35	10,390	21.401
08 Jul 2022 - 08 Jul 2022	QL	EMPLOYEES PROVIDENT FUND BOARD [SSH]	-85	162,268	6.668
07 Jul 2022 - 07 Jul 2022	QL	EMPLOYEES PROVIDENT FUND BOARD [SSH]	-438	162,353	6.671
06 Jul 2022 - 06 Jul 2022	QL	EMPLOYEES PROVIDENT FUND BOARD [SSH]	-161	162,792	6.689
07 Jul 2022 - 07 Jul 2022	RCECAP	TAN SRI AZMAN HASHIM [SSH]	33	427,115	58.335
07 Jul 2022 - 07 Jul 2022	RCECAP	AMCORP GROUP BERHAD [SSH]	33	391,719	53.501
07 Jul 2022 - 07 Jul 2022	RCECAP	CEMPAKA EMPAYAR SDN BHD [SSH]	33	391,719	53.501
07 Jul 2022 - 07 Jul 2022	RCECAP	CEMPAKA EMPAYAR SDN BHD [SSH]	33	391,719	53.501
13 Jul 2022 - 13 Jul 2022	RHBBANK	KUMPULAN WANG PERSARAAN (DIPERBADANKAN) [SSH]	-327	226,586	5.379
08 Jul 2022 - 08 Jul 2022	RHBBANK	EMPLOYEES PROVIDENT FUND BOARD [SSH]	840	1,792,137	42.548
07 Jul 2022 - 07 Jul 2022	RHBBANK	EMPLOYEES PROVIDENT FUND BOARD [SSH]	2,000	1,791,297	42.528
08 Jul 2022 - 08 Jul 2022	RHBBANK	KUMPULAN WANG PERSARAAN (DIPERBADANKAN) [SSH]	220	226,913	5.387
06 Jul 2022 - 06 Jul 2022	RHBBANK	EMPLOYEES PROVIDENT FUND BOARD [SSH]	958	1,789,297	42.48
14 Jul 2022 - 14 Jul 2022	SCIB	ENCIK NOOR AZRI BIN DATO' SRI NOOR AZERAI [DIR/CEO]	1,000	2,200	0.378
12 Jul 2022 - 14 Jul 2022	SCIENTX	MR LIM PENG JIN [DIR/CEO]	1,459	882,652	56.908
12 Jul 2022 - 14 Jul 2022	SCIENTX	MR LIM PENG JIN [SSH]	1,459	882,560	56.902
12 Jul 2022 - 14 Jul 2022	SCIENTX	MR LIM PENG CHEONG [DIR/CEO]	1,489	836,327	53.922
12 Jul 2022 - 14 Jul 2022	SCIENTX	MR LIM PENG CHEONG [SSH]	1,489	830,310	53.534
12 Jul 2022 - 14 Jul 2022	SCIENTX	SCIENTEX INFINITY SDN BHD [SSH]	1,459	698,500	45.035
07 Jul 2022 - 08 Jul 2022	SCIENTX	MR LIM PENG JIN [DIR/CEO]	386	881,193	56.814
07 Jul 2022 - 08 Jul 2022	SCIENTX	MR LIM PENG JIN [SSH]	386	881,101	56.808
07 Jul 2022 - 08 Jul 2022	SCIENTX	MR LIM PENG CHEONG [DIR/CEO]	386	834,839	53.826
07 Jul 2022 - 08 Jul 2022	SCIENTX	MR LIM PENG CHEONG [SSH]	386	828,821	53.438
07 Jul 2022 - 08 Jul 2022	SCIENTX	SCIENTEX INFINITY SDN BHD [SSH]	386	697,042	44.941
12 Jul 2022 - 12 Jul 2022	SDRED	MR LOONG CHING HONG [DIR/CEO]	48	2,642	0.62
08 Jul 2022 - 12 Jul 2022	SENFONG	MR E TAK BIN [DIR/CEO]	1,000	40,409	7.787
08 Jul 2022 - 12 Jul 2022	SENFONG	MR E TAK BIN [SSH]	1,000	40,409	7.787
06 Jul 2022 - 07 Jul 2022	SENFONG	MR E TAK BIN [SSH]	3,600	39,409	7.594
06 Jul 2022 - 07 Jul 2022	SENFONG	MR E TAK BIN [DIR/CEO]	3,600	39,409	7.594
06 Jul 2022 - 07 Jul 2022	SENFONG	MR NG AH BAH @ KOK YEE [DIR/CEO]	20	320	0.062
06 Jul 2022 - 07 Jul 2022	SENFONG	MR CHONG YEAW KIONG [DIR/CEO]	-20	280	0.054
08 Jul 2022 - 08 Jul 2022	SIME	AMANAHRAYA TRUSTEES BERHAD - AMANAH SAHAM BUMIPUTERA [SSH]	160	2,735,000	40.162
08 Jul 2022 - 08 Jul 2022	SIME	KUMPULAN WANG PERSARAAN (DIPERBADANKAN) [SSH]	750	520,300	7.64
07 Jul 2022 - 07 Jul 2022	SIME	AMANAHRAYA TRUSTEES BERHAD - AMANAH SAHAM BUMIPUTERA [SSH]	3,840	2,734,840	40.16
07 Jul 2022 - 07 Jul 2022	SIME	PERMODALAN NASIONAL BERHAD [SSH]	-1,840	418,359	6.143
07 Jul 2022 - 07 Jul 2022	SIME	YAYASAN PELABURAN BUMIPUTRA [SSH]	-1,840	418,359	6.143
08 Jul 2022 - 08 Jul 2022	SIMEPLT	KUMPULAN WANG PERSARAAN (DIPERBADANKAN) [SSH]	1,000	458,440	6.629
14 Jul 2022 - 14 Jul 2022	SKPRES	KUMPULAN WANG PERSARAAN (DIPERBADANKAN) [SSH]	-412	140,668	9.003
08 Jul 2022 - 08 Jul 2022	SKPRES	KUMPULAN WANG PERSARAAN (DIPERBADANKAN) [SSH]	-393	141,080	9.03
13 Jul 2022 - 13 Jul 2022	SNC	DATO' SRI (DR) SOW CHIN CHUAN [SSH]	1,282	21,843	9.427
13 Jul 2022 - 13 Jul 2022	SNC	MR EDMUND SOW YONG MING [SSH]	1,282	21,843	9.426
13 Jul 2022 - 13 Jul 2022	SNC	MR EUGENE SOW CHUAN SHENG [SSH]	1,282	21,843	9.426
13 Jul 2022 - 13 Jul 2022	SNC	MR ERIC SOW YONG SHING [SSH]	1,282	21,843	9.426
13 Jul 2022 - 13 Jul 2022	SNC	MR EDWARD SOW YUEN SENG [SSH]	1,282	21,843	9.426
13 Jul 2022 - 13 Jul 2022	SNC	MISS EMILY SOW MEI CHET [SSH]	1,282	21,843	9.426
13 Jul 2022 - 13 Jul 2022	SNC	DATIN SRI CHU KIM GUEK [SSH]	1,282	21,843	9.426
14 Jul 2022 - 15 Jul 2022	SNTORIA	TWL CAPITAL BERHAD [SSH]	-6,480	44,144	7.916
12 Jul 2022 - 12 Jul 2022	SNTORIA	TWL CAPITAL BERHAD [SSH]	8,220	50,624	9.078
08 Jul 2022 - 08 Jul 2022	SNTORIA	TWL CAPITAL BERHAD [SSH]	3,021	42,404	7.604
08 Jul 2022 - 08 Jul 2022	SNTORIA	MISS TAN LEE CHIN [DIR/CEO]	168	17,050	3.057

	,	2022			
Effective Change Date	Stock Name	Buyer/ Seller Name [Classification]	Bought / (Sold) ['000]	No. of S After T ['00	rade 0]
			Total	Total	% Held
14 Jul 2022 - 15 Jul 2022	SOLID	MR KER MIN CHOO [SSH]	200	109,738	21.129
13 Jul 2022 - 13 Jul 2022	SPRITZER	SPRITZER BHD [SSH]	5	138	0.066
08 Jul 2022 - 14 Jul 2022	STRAITS	RITHAUDDIN HUSSEIN JAMALATIFF BIN JAMALUDDIN [SSH]	883	68,550	7.593
12 Jul 2022 - 12 Jul 2022	SUNREIT	EMPLOYEES PROVIDENT FUND BOARD [SSH]	228	520,749	15.21
08 Jul 2022 - 08 Jul 2022	SUNREIT	EMPLOYEES PROVIDENT FUND BOARD [SSH]	-33	520,521	15.2
07 Jul 2022 - 07 Jul 2022	SUNREIT	EMPLOYEES PROVIDENT FUND BOARD [SSH]	-1,394	520,554	15.2
06 Jul 2022 - 06 Jul 2022	SUNREIT	EMPLOYEES PROVIDENT FUND BOARD [SSH]	-36	521,948	15.24
08 Jul 2022 - 13 Jul 2022	SWIFT	MR LOO HOOI KEAT [SSH]	60	341,862	38.516
08 Jul 2022 - 13 Jul 2022	SWIFT	MR LOO HOOI KEAT [DIR/CEO]	60	341,862	38.516
13 Jul 2022 - 13 Jul 2022	SYSCORP	SHIN YANG SHIPPING CORPORATION BERHAD [SSH]	20	51,715	0.431
07 Jul 2022 - 07 Jul 2022	T7GLOBAL	DATUK SERI DR. NIK NORZRUL THANI BIN N. HASSAN THANI [SSH]	27,350	50,121	6.776
07 Jul 2022 - 07 Jul 2022	T7GLOBAL	DATUK SERI DR. NIK NORZRUL THANI BIN N. HASSAN THANI [DIR/CEO]	27,350	50,121	6.776
07 Jul 2022 - 07 Jul 2022	T7GLOBAL	ABYSSINA RESOURCES (M) SDN. BHD. [SSH]	27,350	49,121	6.641
08 Jul 2022 - 08 Jul 2022	TAKAFUL	EMPLOYEES PROVIDENT FUND BOARD [SSH]	-50	94,837	11.326
07 Jul 2022 - 07 Jul 2022	TAKAFUL	EMPLOYEES PROVIDENT FUND BOARD [SSH]	9	94,887	11.332
06 Jul 2022 - 06 Jul 2022	TAKAFUL	EMPLOYEES PROVIDENT FUND BOARD [SSH]	94	94,878	11.331
06 Jul 2022 - 06 Jul 2022	TCHONG	DATO' (DR) KHOR SWEE WAH @ KOH BEE LENG [DIR/CEO]	1	322,918	49.518
06 Jul 2022 - 06 Jul 2022	TCHONG	DATO' TAN HENG CHEW [DIR/CEO]	1	322,918	49.519
06 Jul 2022 - 06 Jul 2022	TCHONG	DATO' TAN HENG CHEW [SSH]	1	308,337	47.283
12 Jul 2022 - 12 Jul 2022	TECHBND	MADAM TAN SIEW GEAK [DIR/CEO]	110	110	0.021
08 Jul 2022 - 08 Jul 2022	TIMECOM	EMPLOYEES PROVIDENT FUND BOARD [SSH]	-929	196,649	10.772
12 Jul 2022 - 12 Jul 2022	TIMECOM	KUMPULAN WANG PERSARAAN (DIPERBADANKAN) ("KWAP") [SSH]	523	97,054	5.317
07 Jul 2022 - 07 Jul 2022	TIMECOM	EMPLOYEES PROVIDENT FUND BOARD [SSH]	-670	197,578	10.823
12 Jul 2022 - 12 Jul 2022	ТМ	KUMPULAN WANG PERSARAAN (DIPERBADANKAN) [SSH]	8	397,693	10.539
13 Jul 2022 - 13 Jul 2022	TOYOVEN	MR LIM GUAN LEE [SSH]	-100	11,597	9.853
13 Jul 2022 - 13 Jul 2022	TOYOVEN	MR LIM GUAN LEE [DIR/CEO]	-100	11,597	9.853
13 Jul 2022 - 13 Jul 2022	TSH	TAN AIK PEN [SSH]	500	280,649	20.334
13 Jul 2022 - 13 Jul 2022	TSH	TAN AIK PEN [DIR/CEO]	500	280,649	20.334
12 Jul 2022 - 12 Jul 2022	TSH	TAN AIK PEN [SSH]	500	280,149	20.298
12 Jul 2022 - 12 Jul 2022	TSH	TAN AIK PEN [DIR/CEO]	500	280,149	20.298
08 Jul 2022 - 08 Jul 2022	TSH	TAN AIK PEN [SSH]	500	279,649	20.262
12 Jul 2022 - 12 Jul 2022	TWL	MISS TAN LEE CHIN [SSH]	105,474	872,483	24.576
12 Jul 2022 - 12 Jul 2022	TWL	TAN WEI LIAN [DIR/CEO]	105,474	872,483	24.576
12 Jul 2022 - 12 Jul 2022	TWL	DATO' TAN WEI LIAN [SSH]	105,474	872,483	24.576
12 Jul 2022 - 12 Jul 2022	TWL	DATIN SEK CHIAN NEE [DIR/CEO]	105,474	872,483	24.576
12 Jul 2022 - 12 Jul 2022	TWL	TWL CAPITAL BERHAD [SSH]	105,474	872,483	24.576
12 Jul 2022 - 12 Jul 2022	TWL	MISS TAN LEE CHIN [DIR/CEO]	105,474	872,483	24.576
12 Jul 2022 - 12 Jul 2022	TWL	DATIN SEK CHIAN NEE [SSH]	105,474	872,483	24.576
08 Jul 2022 - 08 Jul 2022	UTDPLT	EMPLOYEES PROVIDENT FUND BOARD [SSH]	22	38,353	9.246
07 Jul 2022 - 07 Jul 2022	UTDPLT	EMPLOYEES PROVIDENT FUND BOARD [SSH]	70	38,330	9.241
12 Jul 2022 - 13 Jul 2022	UZMA	DATO' CHE NAZAHATUHISAMUDIN BIN CHE HARON [DIR/CEO]	175	4,344	1.234
08 Jul 2022 - 08 Jul 2022	UZMA	DATO' CHE NAZAHATUHISAMUDIN BIN CHE HARON [DIR/CEO]	100	4,169	1.184
07 Jul 2022 - 07 Jul 2022	VERSATL	MR LOH TECK WAH [DIR/CEO]	439	3,376	1.205
08 Jul 2022 - 08 Jul 2022	WIDAD	TAN SRI MUHAMMAD IKMAL OPAT BIN ABDULLAH [SSH]	9,048	1,405,871	51.076
07 Jul 2022 - 07 Jul 2022	WILLOW	MR WONG AH CHIEW [DIR/CEO]	1,416	274,894	56.693
07 Jul 2022 - 07 Jul 2022	WILLOW	MR WONG AH CHIEW [SSH]	1,416	274,894	56.693
07 Jul 2022 - 07 Jul 2022	WILLOW	MR SIMON WONG CHU KEONG [SSH]	1,416	269,021	55.481
07 Jul 2022 - 07 Jul 2022	WILLOW	MR SIMON WONG CHU KEONG [DIR/CEO]	1,416	269,021	55.481
14 Jul 2022 - 14 Jul 2022	WPRTS	KUMPULAN WANG PERSARAAN (DIPERBADANKAN) [SSH]	171	226,172	6.633
12 Jul 2022 - 12 Jul 2022	WPRTS	EMPLOYEES PROVIDENT FUND BOARD [SSH]	606	268,217	7.866
08 Jul 2022 - 08 Jul 2022	WPRTS	EMPLOYEES PROVIDENT FUND BOARD [SSH]	500	267,611	7.848
12 Jul 2022 - 12 Jul 2022	WPRTS	KUMPULAN WANG PERSARAAN (DIPERBADANKAN) [SSH]	500	226,002	6.628
06 Jul 2022 - 06 Jul 2022	WPRTS	EMPLOYEES PROVIDENT FUND BOARD [SSH]	116	267,111	7.833
08 Jul 2022 - 12 Jul 2022	WTK	MR WONG KIE CHIE [SSH]	874	164,242	35.062
07 Jul 2022 - 08 Jul 2022	YB	GUNUNG RESOURCES SDN BHD [SSH]	-7,300	17,150	5.904
12 Jul 2022 - 12 Jul 2022	YINSON	EMPLOYEES PROVIDENT FUND BOARD [SSH]	382	481,263	16.456
08 Jul 2022 - 08 Jul 2022	YINSON	EMPLOYEES PROVIDENT FUND BOARD [SSH]	349	480,881	16.44
12 Jul 2022 - 12 Jul 2022	YSPSAH	DATO' DR LEE FANG HSIN [SSH]	100	68,109	48.299
12 Jul 2022 - 12 Jul 2022					
	YSPSAH	DATO' DR LEE FANG HSIN [DIR/CEO]	100	68,109	48.299
12 Jul 2022 - 12 Jul 2022	YSPSAH YSPSAH	DATO' DR LEE FANG HSIN [DIR/CEO] DATO' DR LEE FANG HSIN [DIR/CEO]	150	68,109 68,009	48.299

Disclaimer: The Information in Insider Activity is extracted from www.shareinvestor.com/fundamental/insider_trades. The information on this page is provided as a service to readers. It does not constitute financial advice and/or any investment recommendations. We assume no liability for damages resulting from or arising out of the use of such information. Whilst every effort is made to ensure accuracy, the information presented is not the official record of shareholder filings. Readers are advised to read the original filings on the Bursa Malaysia website at www.bursamalaysia.com







Stock Markets Data At Your Fingertips

Powerful browser-based market analytics platform. Access from anywhere

click here to start your. 9 Day free trial

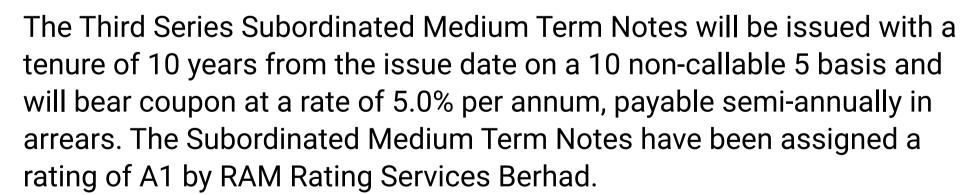





AFFIN BANK BERHAD

Affin Bank Berhad (AFFIN) is pleased to announce that the Bank, had today completed the private placement of RM500.0 million of its Subordinated Medium Term Notes under the





The Bank intends to use the net proceeds of the private placement for general banking, working capital requirements and business purposes of Affin Bank Berhad. The issuance of the Third Series Subordinated Medium Term Notes will further enhance the Bank's Total Capital Ratio by more than 140 basis points.





DIGI.COM BERHAD

Digi.com Berhad (DIGI) today announced its FY2022 second quarter results, delivering a steady quarter on the back of improved network performance, catering to customers' increasing digitalisation needs. Digi

continued investments



in strengthening its network quality and availability, with CAPEX amounting to RM175 million, or CAPEX-to-total revenue ratio of 11.4% in the quarter under review. This supported the company's commitment to deliver high-speed connectivity and improved quality of experience to its customers, as demand for data continued to surge.

Digi also expanded its 4G LTE and LTE-A network coverage, which now serves 95% and 78% of populated areas nationwide respectively, alongside an extensive fibre network of 10,346KM across the nation. Digi's stronger network quality, coupled with improved efficiencies and focused execution of its business strategies generated healthy subscriber base growth in its core segments.



NAIM HOLDINGS BERHAD

NAIM Holdings Berhad (NAIM) is pleased to announce that its subsidiary, Peranan Makmur Sdn. Bhd. had on 18 July 2022 entered into a Memorandum of Understanding with Sarawak Metro Sdn. Bhd. with intention to collaborate for the proposed construction of the Autonomous Rapid Transit station adjacent to the Peranan Makmur Sdn Bhd's development at Kuching Paragon @ Sapphire on the Park, subject to the State Government of Sarawak's approval.



On behalf of the Board of Gamuda Berhad (GAMUDA), RHB **Investment Bank Berhad** wishes to announce that



Bursa Securities had vide its letter dated 20 July 2022, approved the listing and quotation of up to 50,000,000 new Gamuda Shares to be issued pursuant to the Dividend Reinvestment Plan Application on the Main Market of Bursa Securities, subject to the following conditions:

- i) Gamuda Berhad and RHB Investment Bank must fully comply with the relevant provisions under the Main Market Listing Requirements of Bursa Securities pertaining to the implementation of the Dividend Reinvestment Plan Application;
- ii) Gamuda Berhad and RHB Investment Bank to inform Bursa Securities upon the completion of the Dividend Reinvestment Plan Application;
- iii) RHB Investment Bank to furnish Bursa Securities with a written confirmation of its compliance with the terms and conditions of Bursa Securities' approval once the Dividend Reinvestment Plan Application is completed; and
- iv) Payment of additional listing fee, if any, based on the final issue price together with a copy of the details of the computation of the amount of listing fees payable.



26th July 2022

UMEDIC GROUP BERHAD

(ACE MARKET)

5th Aug 2022

UNIQUE FIRE HOLDINGS BERHAD (ACE MARKET)

ShareInvestor is a technology based company with a focus on Internet media and we have operations in Malaysia, Singapore and Thailand.

We are the market leader in providing a combination of market data, analysis and news on various platforms to traders and investors.

Our websites include www.shareinvestor.com and www.bursastation.com. More information about our products and services can be found at www.shareinvestorholdings.com

We're looking for Drupal Developers who will be in charge of front-end development and back-end/module development. This role requires expertise in PHP, HTML, CSS, JS, and an eye for design aesthetics. The candidates should be familiar and have a passion working with content management systems.

Interested candidates are encouraged to apply with full resume, present and expected salary and a recent photograph.

Please send these to hr.my@shareinvestor.com for processing. ShareInvestor regrets that only shortlisted candidates shall be notified.

Drupal Developers (2 vacancies)

Job Responsibilities:

- Active participation in all UI / UX decisions
- Contribute actively to the continuous development and maintenance of development projects
- Enhance Drupal development quality
- Provide solutions to issues and suggestions for improvements.
- Designing and implementing new features to the system
- Ensuring optimal performance

Required Skills:

- At least 3 years of Drupal Theming and Front-End Development experience
- Proficient in PHP, HTML5/XHTML, CSS, Javascript, jQuery, AJAX, XML, Json
- Good Diploma/Degree in Computer Science/Computer Engineering.
- Experience working with Drupal's main modules, such as CTools, Views, Rules, Webform, and so on
- Ability to create custom Drupal modules
- Strong troubleshooting skills to fix bugs

Benefits:

- Career & growth opportunities
- Interesting projects
- Medical Insurance
- Incentives

vacancy

Job Responsibilities

- Conceptualise and create visual artwork for inhouse publications, promotional posters, web banners, social media posts, infographics, and other marketing collaterals
- Understand creative directions and objectives
- Experienced in desktop publishing
- Meticulous with housekeeping and good organisational skills to manage design assets

Required Skills

- Diploma / Degree in Advertising/Visual Communications, Graphic Design or equivalent
- Minimum 2 years of Designer experience
- Highly proficient with Adobe CC apps (Adobe InDesign, Illustrator, Photoshop, etc) and Microsoft Office software
- Proven experience in graphic design with a strong portfolio
- Video production and web design experience will be an advantage

CAREER WITH US

FRIDAY JUL 22, 2022 **Inveșt** | 45

ShareInvestor is a technology based company with a focus on Internet media and we have operations in Malaysia, Singapore and Thailand.

We are the market leader in providing a combination of market data, analysis and news on various platforms to traders and investors.

Our websites include <u>www.shareinvestor.com</u> and <u>www.bursastation.com</u>. More information about our products and services can be found at <u>www.shareinvestorholdings.com</u>

We're looking for Drupal Developers who will be in charge of front-end development and back-end/module development. This role requires expertise in PHP, HTML, CSS, JS, and an eye for design aesthetics. The candidates should be familiar and have a passion working with content management systems.

Interested candidates are encouraged to apply with full resume, present and expected salary and a recent photograph.

Please send these to hr.my@shareinvestor.com for processing. ShareInvestor regrets that only shortlisted candidates shall be notified.

Ruby on Rails Developer (1 vacancy)

Responsibilities:

- Develop quality web-based software modules on schedule with a focus on Ruby and Ruby on Rails applications.
- Explore and utilize the latest web-based technologies.
- Document design specifications, logic concepts and module description.
- Maintain and enhance existing web-based applications.

Requirements:

- Experience in web-based programming/scripting is essential. Candidate must be able to explain clearly technical aspects of his/her past experiences and projects.
- Passion for programming and desire to learn new languages like Go.
- Good Diploma/Degree in Computer Science/Computer Engineering.
- Able to work well in a team and be able to follow documentation and coding standards.
- Knowledge in any of the following would be an added advantage
 - Ruby and Ruby on Rails Framework
 - Javascript and jQuery library
 - Go
 - Perl

Application Developer (C++/STL) (1 vacancy)

Responsibilities:

- Deliver quality software modules on schedule.
- Document design specifications, conceptions, module description.
- Maintain and enhance existing applications.

Requirements:

- Passion for programming and desire to learn.
- Good Diploma/Degree in Computer Science/Computer Engineering.
- Skills in C++ is essential.
- Experience with Visual Studio, networking stack and Golang would be an advantage.
- Proactive, resourceful and self-motivated with strong analytical skills.
- Good interpersonal, written and communication skills.
- Able to work with little supervision.