

A Weekly e-Publication by SHAREINVESTOR.com

**ISSUE** 

FRIDAY 30 SEPTEMBER

# COPING WITHHHHHHHHHHHHHHHHHHHHHHHHHHHHHHHH

Minority Shareholders Watch Group (page 28)

- 03 LEADERBOARD
- 05 SHARIAH HOT STOCKS
- 06 COMPANY SPOTLIGHT
- 08 SHARIAH MOMENTUM UP STOCKS
- **10 UP TRENDING STOCKS**

- 12 VALUE STOCKS
- 14 GROWTH STOCKS
- 16 DIVIDEND STOCKS
- 17 BROKERS' CALL
- 18 LONG COMPANIES
- 20 MARKET SENTIMENTS

**27 REGIONAL MARKETS** 

Scan/Click QR to Register

Via email, every Friday

- 28 FROM THE OBSERVER
- 31 INSIDER ACTIVITY
- 35 INVESTOR RELATIONS
- 37 CAREERS AT SHAREINVESTOR



Invest with Knowledge

#### **MARKET DATA ANALYTICS & EDITORIAL**

Market Data Analyst Nickson Aw nickson.aw@shareinvestor.com

#### **MARKETING COMMUNICATIONS**

Marcomm Manager Danny Ng danny.ng@shareinvestor.com Marcomm Executive Farah Azwani farah.azwani@shareinvestor.com

#### **CREATIVE & DESIGN**

Manager	1	Andric See
Asst. Manager	1	Ivy Yap
Web Developer	I	Nurul Atiqah
		Aiman Jasmin
		Izwan Rusli

#### **IT APPS**

Project Manager Sr. Software Engineer Software Engineer

#### **FINANCE, ADMIN & HR**

Manager Sn. Accounts Executive | Jessie Ho Accounts Assistant

SHAREINVESTOR HOLDINGS

Chairman Group CEO Group COO

Group CFO

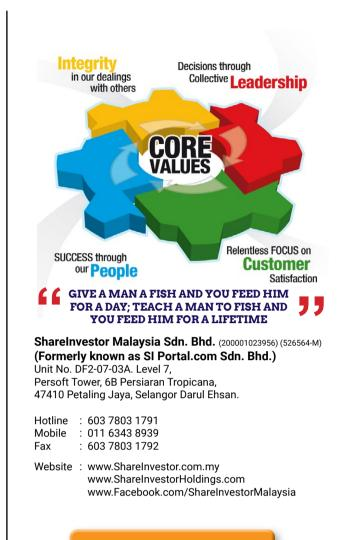
٠

÷

| Patrick Daniel Christopher Lee Lim Dau Hee Teo Siew May

| Shireen Goh

| Ng Jin Yng



**ADVERTISEMENT ENOUIRY** 



**MINORITY SHAREHOLDERS WATCH GROUP** 

Shareholder Activism and Protection of Minority Interest

# **Retail Investors Webinar**

Join this webinar to hear from MSWG Corporate Monitoring team on the insights for IPO investing and shareholders activism



# Lim Cian Yai

Date: 3rd October 2022 (Monday)

Time: 8.00 pm - 9.00 pm



Click to Registe

**CORPORATE** 

Director

Elizabeth Tan

**Online IR** 

Manager Letticia Wong

Manager

Sharon Lee

Account Manager

Heidee Ahmad

Coordinator

Watie Nordin

**& EDITORIAL** 

**Edward Stanislaus** 

edward@shareinvestor.com

**SALES & MARKETING** 

elizabeth.tan@shareinvestor.com

letticia.wong@shareinvestor.com

sharon.lee@shareinvestor.com

**MARKET DATA ANALYTICS** 

(marketdata.my@shareinvestor.com)

heidee.ahmad@shareinvestor.com

watie.nordin@shareinvestor.com

Silas Emmanuel Joseph

silas.joseph@shareinvestor.com

**MARKET DATA ANALYTICS** 

Market Data & Media Coordinator

**Advertising & Sponsorship Sales** 

Managing Director (Malaysia) & Publisher

Ooi Beng Hooi Things to look for in IPO investing

Basic understanding of IPO What to look for in an IPO Prospectus Tips for investing in IPO

> Shareholders' rights & what it means to minority shareholders

- Know your rights and exercise it ٠
- Common minority shareholders protection mechanisms ٠
- Minority shareholders remedies (statutory derivative ٠ action, oppression remedy, just & equitable winding up)
- How to be an informed minority shareholder ٠

Amir Yusoff Mohd. Qasem | Lian Kok Keong

# **LEADERBOARD**

3

#### www.shareinvestor.com - market data at your fingertips



#### ShareInvestor WebPro (www.shareinvestor.com/my) Prices > Stock Prices > Bursa > click Stocks tab

- mouse over Ranking > select Top Active > all Shariah stocks are denoted with an [S] > mouse over Column Layout > select Edit Customs > select Name > select Volume > select Last Done Price > Mouse Over Column Layout > select Custom
- mouse over Ranking > select Top Turnover > all Shariah stocks are denoted with an [S] > mouse over Column Layout > select Edit Customs > select Name > select Last Done Price > select Value > Mouse Over Column Layout > select Custom

#### Shariah Top Actives (as at Yesterday)

Name	Price (RM)	Volume
TOPGLOV [S]	0.585	1,385,801
VELESTO [S]	0.110	615,467
NWP [S]	0.245	507,063
MYEG [S]	0.855	368,161
SNS [S]	0.270	354,311
CNERGEN [S]	1.040	321,270
SAPNRG [S]	0.035	299,915
TAFI [S]	0.480	262,582
HHHCORP [S]	0.135	245,314
AIMFLEX [S]	0.150	226,277

#### **Top Gainers** (over 5 Trading days as at Yesterday)

Name	Price (RM)	Change (RM)
NESTLE	131.900	+3.500
CFM	1.930	+0.640
HEIM	23.820	+0.500
EUROSP	1.160	+0.340
РРВ	16.200	+0.320
HEXTECH	4.230	+0.180
MULPHA	2.280	+0.180
BLDPLNT	8.910	+0.160
RVIEW	3.500	+0.150
АРВ	1.180	+0.120

#### Top Losers (over 5 Trading days as at Yesterday)

Name	Price (RM)	Change (RM)
BKAWAN	20.000	-1.460
KLK	20.780	-1.200
PANAMY	22.880	-1.000
LPI	12.400	-0.600
HARISON	6.310	-0.590
GENP	5.650	-0.570
TENAGA	8.250	-0.530
HLFG	18.440	-0.460
TAANN	3.200	-0.450
TEXCHEM	2.890	-0.430

- mouse over Ranking > select Top Gainers (Over 5 Trading Days) > mouse over Column Layout > select Edit Customs
   select Name > select Last Done Price > select 5 Days Change > select 5 Days % Change > Mouse Over Column Layout > select Custom
- 4. mouse over Ranking > select Top Losers (Over 5 Trading Days)
- 5. mouse over Ranking > select Top % Gainers (Over 5 Trading Days)
- 6. mouse over Ranking > select Top % Losers (Over 5 Trading Days)

Name	Price (RM)	Value (RM)
PCHEM [S]	8.390	103,706,685
TOPGLOV [S]	0.585	79,888,778
PMETAL [S]	4.000	37,841,873
CNERGEN [S]	1.040	34,726,300
HARTA [S]	1.580	33,763,966
MYEG [S]	0.855	31,379,167
IHH [S]	5.920	29,805,680
TM [S]	5.570	28,430,917
SFPTECH [S]	1.740	25,819,758
TENAGA [S]	8.250	23,834,363

#### **Shariah Top Turnover** (as at Yesterday)

#### Top % Gainers (over 5 Trading days as at Yesterday)

Name	Price (RM)	Change (%)
САР	0.010	+100.00
РНВ	0.010	+100.00
VSOLAR	0.010	+100.00
SCOMIES	0.045	+80.00
COMPUGT	0.015	+50.00
MLAB	0.015	+50.00
CFM	1.930	+49.61
EUROSP	1.160	+41.46
IMPIANA	0.020	+33.33
MTRONIC	0.020	+33.33

Top % Losers	over 5 Trading days as at Y	(esterday)

Name	Price (RM)	Change (%)
IVORY	0.065	-35.00
ANZO	0.010	-33.33
GOCEAN	0.010	-33.33
SANICHI	0.020	-33.33
SERBADK	0.020	-33.33
KEYASIC	0.025	-28.57
XOXTECH	0.025	-28.57
DBHD	0.470	-25.40
DOLMITE	0.015	-25.00
DOLPHIN	0.015	-25.00

Disclaimer: The information on this page is provided as a service to readers. It does not constitute financial advice and/or any investment recommendations. Past performance is not indicative of future results. We assume no liability for damages resulting from or arising out of the use of such information. It would be best if you did your own research to make your personal investment decisions wisely or consult a licenced investment advisor.



Purnell Asia Tel.: +65.9817.3378 Email: sales.sg@purnellwatches.com @ Purnell\_Official www.purnellwatches.com

PURNELL



# **SHARIAH HOT STOCKS**

#### Price & Volume Distribution Charts (as at Yesterday)

DEFINITION: Shariah compliant stocks with Technical Analysis showing 5-days & 10-days Moving Average Price below Yesterday's Close over past 3 days and with Volume Spike.

CHART GUIDE: Volume Distribution Chart is a statistical interpretation of the current sentiment on each stock in graphical format. The highest bar categorized as >150k is likely to be traded by institutions or super dealers, while the lowest bar categorized as <15k usually represents retail investors. "Buy Up" refers to more buyers snatching up the lots queued at selling price. "Sell Down" refers to sellers selling their shares to the buying queue

**B.** Conditions (Criteria Filters)

4. Is Shariah Compliant - select Yes

for type (3) days

financial year(s)

price for type (3) days

price for type (3) days

1. Moving Average Below Close - select (MA) type (5) below close price

2. Volume Spike - Volume type (1) greater than type (5) days average

3. Revenue ("000) - select (more than) type (1) for the past select (1)

5. Moving Average Below Close - select (MA) type (10) below close

7. Moving Average Below Close - select (EMA) type (5) below close

WIDAD (0162.MY)

SD

BU

SD

BU

SD

BU

SD

BU

0

ShareInvestor

50~150k

15~50k

< 15k

> 150k

Transaction Value

Per

Last Done Price - select (more than) type (0.3)



#### A. Criteria > click Add Criteria

• Technical Analysis Conditions tab select (i) Moving Average Below Close (ii) Volume Spike

ShareInvestor WebPro > Screener > Market Screener (FA &

- Fundamental Analysis Conditions tab >select (iii) Revenue
  Prices & Other Conditions tab > select (iv) Is Shariah Compliant Technical Analysis Conditions tab select (v) Moving Average
- Below Close
- Technical Analysis Conditions tab select (vii) Moving Average Below Close

#### **TAFI INDUSTRIES BERHAD (7211)**

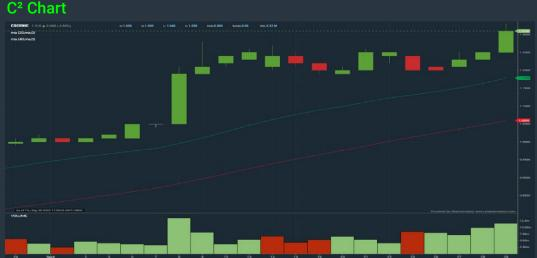
TA)>select BURSA>add criteria

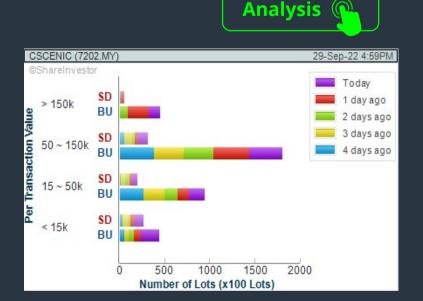


#### TAFI (7211.MY) 29-Sep-22 4:59PM Today SD 1 day ago > 150k BU Transaction Value 2 days ago 3 days ago SD 50~150k 4 days ago BU SD 15~50k BU Per SD < 15k BU 200 400 600 800 1200 0 Number of Lots (x100 Lots)



**CLASSIC SCENIC BERHAD (7202)** 





2000

Number of Lots (x100 Lots)

4000

6000



#### > click Save Template > Create New Template type (Shariah Hot Stocks) > click Create

Invest

- > click Save Template as > select Shariah Hot Stocks >
- > Sort By: Select (Vol) Select (Desc) > Mouse over stock name > Charts > click C<sup>2</sup> Charts or Volume Distribution

Analysis

Analysis

29-Sep-22 4:55PM

Today

1 day ago

2 days ago 3 days ago

4 days ago

**Technical Analysis** 

Disclaimer: The information on this page is provided as a service to readers. It does not constitute financial advice and/or any investment recommendations. Past performance is not indicative of future



5

# **COMPANY SPOTLIGHT**

#### **COMPANY BACKGROUND**

**Tafi Industries Berhad** is principally involved in the manufacturing and trading of furniture for local and export markets and has diversified into property development and construction related businesses.

Under the Furniture segment, the company serves both offices and homes utilising wood-based panel system. The products include cabinets, pedestal, home furniture, accommodation furniture, partitions and office chairs. TAFI's furniture products are exported to markets in USA, UK, Europe, Middle East and New Zealand. In 2020, the company ventured





into property development via its maiden mixed-development property project at Habu, Cameron Highlands, Pahang, Malaysia.

A FI TAFI INDUSTRIES BHD				
Last (MYR): 0.480 👚	Change: +0.010	High: 0.510	Remarks: -	
Last (MYR): 0.460	Change (%): +2.13	Low: 0.470	Remarks	
Open	0.480	Yesterday's Close	0.470	
Buy Price	0.475	Sell Price	0.480	
Buy Volume ('00)	7,394	Sell Volume ('00)	51	
umulative Volume ('00)	262,582	Cumulative Value	12,959,153	
ancial Analysis				
Revenue Growth		Profit Growth		6
Increasing revenue in last 3 consecut	ive years	Profit turnaround in most re	cent year	G
Current Ratio		Debt to Cashflow		$\odot$
The company is well-positioned to com between 1.5 to 10) for 3 consecutive y	ver its short-term obligations with its current assets (ratio years	The company has negative	cash flow from operations in most recent year	Ċ
Free Cash Flow		Return on Equity (R	OE)	6
Negative free cash flow for two years	or more		year over the past 38 months.	
	423 OH-0-8749 KOH-0-230 VOL-1/91M	Historical Financials Profit & Loss (MYR '000)		
				lide Profit & L
		* Norm	Profit & Loss	
nag				lide Profit & Lo
			Profit & Loss	
		60k 60k 60k 60k 60k 60k 60k 60k	Profit & Loss	1 Jun 2022
		60k 60k 60k 60k 60k 60k 60k 60k	Profit & Loss	I Jun 2022 ngs) Margin
		60k 60k 60k 60k 60k 60k 60k 60k	Profit & Loss	1 Jun 2022
		60k 60k 60k 60k 60k 60k 60k 60k	Profit & Loss	I Jun 2022 ngs) Margin
		60k 60k 60k 60k 60k 60k 60k 60k	Profit & Loss	I Jun 2022 ngs) Margin
	Shareholder Returns	60k 60k 60k 60k 60k 60k 60k 60k	Profit & Loss	I Jun 2022 ngs) Margin



Disclaimer: The information on this page is provided as a service to readers. It does not constitute financial advice and/or any investment recommendations. Past performance is not indicative of future results. We assume no liability for damages resulting from or arising out of the use of such information. It would be best if you did your own research to make your personal investment decisions wisely or consult a licenced investment advisor.

RIDAY SEPT 30, 2022



Invest 17 Fimm

# RESESSION 17-18 October 2022 fimmac.fimm.com.my

The **FIMM Annual Convention**, or better known as **FIMMAC**, is FIMM's flagship event where Unit Trust Scheme (UTS) and Private Retirement Scheme (PRS) Consultants, members of the investment management industry and the public come together to share, learn and discuss impactful topics across the entire fund management industry.

Virtual FIMMAC & IES 2022 is themed "**RE:SET**". Premised on "the Great Reset" called by the World Economic Forum in 2020 in response to the economic difficulties brought about by the COVID-19 pandemic, FIMMAC 2022 will examine ways on how we can RE:SET our future, ourselves, and our industry in the best, most efficient, and most sustainable way.

Additionally, FIMMAC 2022 will bring back the **Industry Education Series**, also known as IES, to share and educate participants on the importance of investing and why it is essential to do so safely. These sessions are open not only to the general public, but they will also be beneficial to Consultants who have just joined the industry within the past year.

## Why Attend?



Listen and engage with industry experts



Learn about investing in UTS and PRS by engaging with various product distributors



Enrich your knowledge by learning from industry leaders



Find out more on what it takes to be a UTS or PRS Consultant



Receive first-hand views about the industry outlook



Stand a chance to win cash prizes daily



Participate in games and quizzes to test your knowledge on the basics of investing



Earn CPD points

#### Who Should Attend?

- 🔺 Unit Trust Scheme Consultants
- Private Retirement Scheme Consultants
- 🛉 Investment Managers

- 🛉 Providers of Financial Services
- 📘 Investors
- 🛉 Public

#### For more information visit fimmac.fimm.com.my



 $\searrow$ 

# **SHARIAH MOMENTUM UP STOCKS**

#### Price & Volume Distribution Charts (as at Yesterday)

DEFINITION: Shariah compliant stocks with Technical Analysis showing Bullish Momentum and Price Uptrend. The share price closed at the highest price yesterday. The typical price was higher than the previous day's typical price.

CHART GUIDE: Volume Distribution Chart is a statistical interpretation of the current sentiment on each stock in graphical format. The highest bar categorized as >150k is likely to be traded by institutions or super dealers, while the lowest bar categorized as <15k usually represents retail investors. "Buy Up" refers to more buyers snatching up the lots queued at selling price. "Sell Down" refers to sellers selling their shares to the buying queue.



#### ShareInvestor WebPro > Screener > Market Screener (FA & TA)>select BURSA>add criteria A. Criteria

> click Add Criteria Fundamental Analysis Conditions tab >select (i) Revenue Technical Analysis Conditions tab select (ii) Average Volume

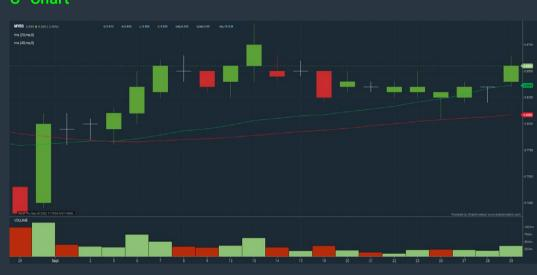
- Prices & Other Conditions tab > select (iii) Last Done Price Prices & Other Conditions tab > select (iv) Is Shariah Compliant
- Technical Analysis Conditions tab select (v) RSI Overbought Technical Analysis Conditions tab select (vi) Moving Average
- Below Close Technical Analysis Conditions tab select (vii) CCI Overbought
- **B. Conditions (Criteria Filters)**
- 1. Revenue ("000) select (more than) type (1) for the past select (1) financial year(s) 2. Average Volume - type (1) days average volume greater than type
- 3. Last Done Price select (more than) type (0.3)
- 4. Is Shariah Compliant select Yes 5. RSI Overbought select RSI 1 above 99 for 1 days
- 6. Moving Average Below Close select (MA) type (10) below close price for type (1) days
- 7. CCI Overbought select CCI (2) above (0) for (1) days
- > click Save Template > Create New Template type (Shariah Momentum Up Stocks) > click Create
- click Save Template as > select Shariah Momentum
- Up Stocks > click Save > click Screen Now (may take a few minutes)
- Sort By: Select (Vol) Select (Desc)
- or Volume Distribution

Analysis

Analysis

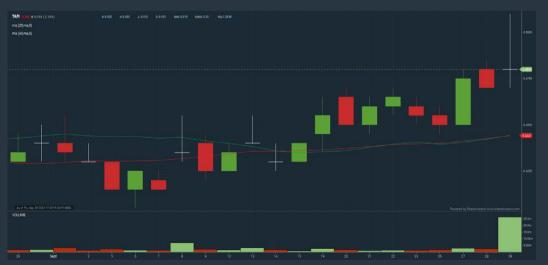
Analysis

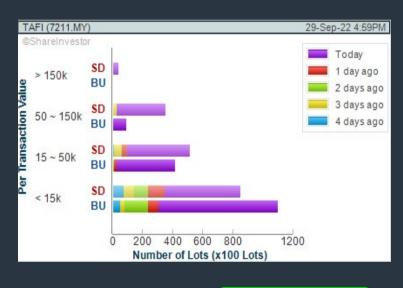
#### MY E.G. SERVICES BERHAD (0138) C<sup>2</sup> Chart





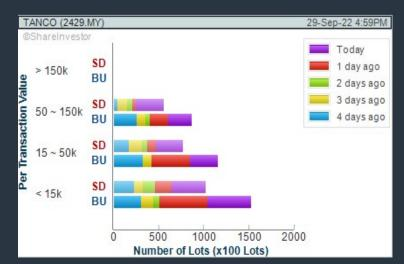
#### **TAFI INDUSTRIES BERHAD (7211)** C<sup>2</sup> Chart





#### **TANCO HOLDINGS BERHAD (2429)** C<sup>2</sup> Chart





Disclaimer: The information on this page is provided as a service to readers. It does not constitute financial advice and/or any investment recommendations. Past performance is not indicative of future

**Technical Analysis** 

8

Invest

# SHARE INVESSION

Invest

22 August 2022 – 30 September 2022

# ENJOY

when you Subscribe, Renew or Extend

Coupon Code MYMERDEKA22



Valid for 12 months subscriptions only

# **UP TRENDING STOCKS**

FRIDAY SEPT 30, 2022

# Invest |10

**Technical Analysis** 

#### Price & Volume Distribution Charts (Over 5 trading days as at Yesterday)

DEFINITION: Stocks with Technical Analysis showing Bullish Momentum and Price Uptrend

**CHART GUIDE:** Volume Distribution Chart is a statistical interpretation of the current sentiment on each stock in graphical format. The highest bar categorized as >150k is likely to be traded by institutions or super dealers, while the lowest bar categorized as <15k usually represents retail investors. "Buy Up" refers to more buyers snatching up the lots queued at selling price. "Sell Down" refers to sellers selling their shares to the buying queue.



#### ShareInvestor WebPro > Screener > Market Screener (FA & TA) > select BURSA > add criteria A. Criteria > click Add Criteria

Fundamental Analysis Conditions tab >select (i) Revenue
Technical Analysis Conditions tab select (ii) Moving Average Below Close
Technical Analysis Conditions tab select (iii) Average Volume
Prices & Other Conditions tab > select (iv) Last Done Price
Technical Analysis Conditions tab select (v) Moving Average Below Close
Technical Analysis Conditions tab select (v) Moving Average

- **B. Conditions** 1. Revenue - select (more than) type (1) for the past select (1) financial year(s) 2. Moving Average Below Close - select (MA) type (20) below close
- 2. Average Volume type (5) days average volume type (10000) lots 4. Last Done Price - select (more than) type (0.3)
- 5. Moving Average Below Close select (MA) type (10) below close price for type (1) days

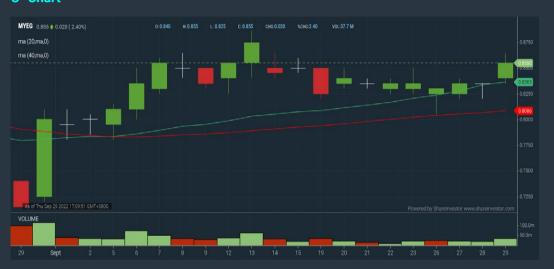
6. Moving Average Bullish Crossover - select (MA) type (5) crossed above select (MA) type (10)

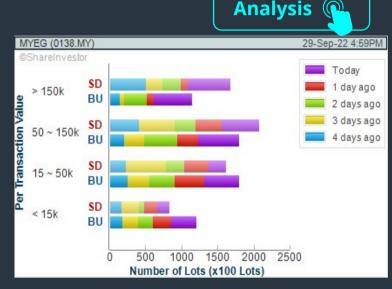
> click Save Template > Create New Template type (Non-Shariah Up-Trending Stocks) > click Create Click Save Template As > select Non-Shariah Up Trending Stocks > click Save

- > click Screen Now (may take a few minutes) Sort By: Select (Vol) Select (Desc)
- Mouse over stock name > Charts > click C<sup>2</sup> Charts tab or Volume Distribution

#### MY E.G. SERVICES BERHAD (0138) C<sup>2</sup> Chart

**Bullish Crossover** 

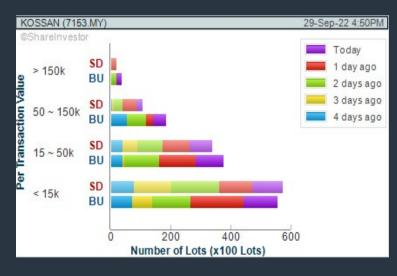




#### **KOSSAN RUBBER INDUSTRIES BERHAD (7153)**

C<sup>2</sup> Chart



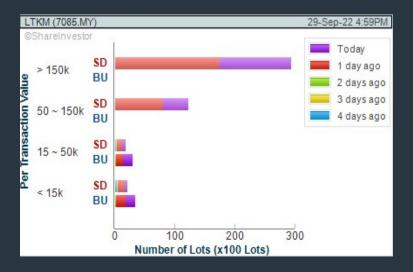


#### LTKM BERHAD (7085) C<sup>2</sup> Chart





Analysis



Disclaimer: The information on this page is provided as a service to readers. It does not constitute financial advice and/or any investment recommendations. Past performance is not indicative of future results. We assume no liability for damages resulting from or arising out of the use of such information. It would be best if you did your own research to make your personal investment decisions wisely or consult a licenced investment advisor.







# Color is the essence of light, and light is the essence of life.

Felipe Pantone



# Archibald Anniversary Limited Edition

Pelle Frau<sup>®</sup> Impact Less leather



**X-TRA FURNITURE SDN BHD** 

The Gardens Mall, Mid Valley City, Lot S-236 & 237, 2nd floor, Lingkaran Syed Putra, 59200 Kuala Lumpur +603 2282 9088 | living@xtrafurniture.com www.xtrafurniture.com



Archibald | designed by Jean-Marie Massaud

poltronafrau.com

# VALUE STOCKS

#### Price & Total Shareholder Return (as at Yesterday)

DEFINITION: Share price of a company trading at a lower price as compared to its fundamentals (FA) such as financial performance and dividend, allowing it to be attractive to value investors.

CHART GUIDE: Total Shareholder Return (TSR) combines share price appreciation and dividend distributions paid to show the total return to the shareholder expressed as a percentage.



#### ShareInvestor WebPro > Screener > Market Screener (FA & TA) > select BURSA > add criteria A. Criteria

> click Add Criteria · Fundamental Analysis Conditions tab (i) Price Earnings Ratio · Fundamental Analysis Conditions tab >select (ii) CAGR of Net Earn-

• Fundamental Analysis Conditions tab >select (iii) Net Debt To Equity • Fundamental Analysis Conditions tab >select (iv) Return On Equity

#### B. Conditions

- 1. Price Earnings Ratio select (less than) type (15) times now 2. CAGR of Net Earnings - select (more than) type (10) % for the
- past type (3) financial year(s)
- 3. Net Debt To Equity select (less than) type (1) for the past
- select (1) financial year(s) 4. Return On Equity (ROE) - select (more than) type (10) % for the

3A (0012.MY

AGES (7145.MY)

past select (1) financial year(s)

> click Save Template > Create New Template type (Value Stock) > click Create > click Save Template as > select Value Companies >

- click Save > click Screen Now (may take a few minutes)
- > Mouse over stock name > Factsheet > looking for
- Total Shareholder Return

Analysis

**THREE-A RESOURCES BERHAD (0012)** C<sup>2</sup> Chart



#### **AGESON BERHAD (7145)**

#### C<sup>2</sup> Chart



#### **ANCOM NYLEX BERHAD (4758)**

C<sup>2</sup> Chart



Period		Dividend Capital Received Appreciation		Total Shareholder Return	
	5 Days	-	-0.025	-	4
Short Term Return	10 Days	-	-0.030	-	4
	20 Days		0.020		4
	3 Months		+0.015	-	
Medium Term Return	6 Months		0.055	_	4
	1 Year	0.030	0.078	_	4
	2 Years	0.052	+0.071		+1
Long Term Return	3 Years	0.072	+0.061		+1
	5 Years	0.110	-0.236		-1
Annualised Return	Annualised	- 21	-	-	4

 $( \bigcap)$ Analysis

Period		Dividend Capital Received Appreciation	Total Shareholder Return		
	5 Days		+0.005	1	+1.5
Short Term Return	10 Days		-0.015	1	-4.36
	20 Days		-0.160	-	-32.6
	3 Months		+0.130		+65.0
Medium Term Return	6 Months		-0.033		-9.09
Term Return	1 Year	- 6	-0.759		-69.7
	2 Years	-	-1.486		-81.8
Long Term Return	3 Years		-1.340		-80.2
	5 Years	-	-1.776		-84.3
Annualised Return	Annualised		-		-30.9



Period		Dividend Capital Received Appreciation		Total Shareholder Return	
	5 Days	-	-0.025	1	-2.55 %
Short Term Return	10 Days		+0.030		+3.24 %
	20 Days	-	+0.025		+2.69 %
	3 Months		+0.060	1	+6.70 %
Medium Term Return	6 Months		-0.275		-22.36 %
	1 Year		10 275		+40.44 9
	2 Years	-	+0.707		+285.08
Long Term Return	3 Years		+0.805		+536.67
	5 Years	-	+0.749		+363.59
Annualised Return	Annualised	-	-		+35.90 %

Disclaimer: The information on this page is provided as a service to readers. It does not constitute financial advice and/or any investment recommendations. Past performance is not indicative of future

**Fundamental Analysis** 

Invest |12

OFF

# SHARE INVESTOR STATION

# HAR<br/>HAR<br/>DALAYSIAHAR<br/>DALAYSIAHAR<br/>DALAYSIAHAR<br/>DALAYSIAHAR<br/>DALAYSIAHAR<br/>DALAYSIAHAR<br/>DALAYSIAHAR<br/>DALAYSIAHAR<br/>DALAYSIAHAR<br/>DALAYSIAHAR<br/>DALAYSIAHAR<br/>DALAYSIAHAR<br/>DALAYSIAHAR<br/>DALAYSIAHAR<br/>DALAYSIAHAR<br/>DALAYSIAHAR<br/>DALAYSIAHAR<br/>DALAYSIAHAR<br/>DALAYSIAHAR<br/>DALAYSIAHAR<br/>DALAYSIAHAR<br/>DALAYSIAHAR<br/>DALAYSIAHAR<br/>DALAYSIAHAR<br/>DALAYSIAHAR<br/>DALAYSIAHAR<br/>DALAYSIAHAR<br/>DALAYSIAHAR<br/>DALAYSIAHAR<br/>DALAYSIAHAR<br/>DALAYSIAHAR<br/>DALAYSIAHAR<br/>DALAYSIAHAR<br/>DALAYSIAHAR<br/>DALAYSIAHAR<br/>DALAYSIAHAR<br/>DALAYSIAHAR<br/>DALAYSIAHAR<br/>DALAYSIAHAR<br/>DALAYSIAHAR<br/>DALAYSIAHAR<br/>DALAYSIAHAR<br/>DALAYSIAHAR<br/>DALAYSIAHAR<br/>DALAYSIAHAR<br/>DALAYSIAHAR<br/>DALAYSIAHAR<br/>DALAYSIAHAR<br/>DALAYSIAHAR<br/>DALAYSIAHAR<br/>DALAYSIAHAR<br/>DALAYSIAHAR<br/>DALAYSIAHAR<br/>DALAYSIAHAR<br/>DALAYSIAHAR<br/>DALAYSIAHAR<br/>DALAYSIAHAR<br/>DALAYSIAHAR<br/>DALAYSIAHAR<br/>DALAYSIA

22 August 2022 – 30 September 2022

# when you Subscribe, Renew or Extend

Coupon Code MYMERDEKA22

ENJOY



Valid for 12 months subscriptions only

# **GROWTH STOCKS**

#### Price & Total Shareholder Return (as at Yesterday)

**DEFINITION:** Company revenue is growing and making good quality of earnings with positive Free Cash Flow.

CHART GUIDE: Total Shareholder Return (TSR) combines share price appreciation and distributions paid to show the total return to the shareholder expressed as a percentage.



#### ShareInvestor WebPro > Screener > Market Screener (FA & TA) > select BURSA > add criteria

- A.Criteria 1.Fundamental Analysis Conditions tab >select (i) Free Cash Flow, (ii) Revenue Growth, (iii) Gross Profit (Earnings) Margin, (iv) Quality of Earnings, (v) Total Shareholder Returns,
- > click Add Criteria 2. Fundamental Analysis Conditions tab >select (vi) Total Share-
- holder Returns > click Add Criteria
- **B.Conditions (Criteria Filters)**
- 1.Free Cash Flow select (more than) type (1) for the past select (1) financial year(s) 2.Revenue Growth - select (more than) type (1) for the past select (1)
- financial year(s) 3.Gross Profit (Earnings) Margin - select (more than) type (30) % for
- the past select (1) financial year(s) 4. Quality of Earnings - select (more than) type (1) for the past select (1) financial year(s) 5.Total Shareholder Return - - select (more than) type (5) % for the
- past select (3) financial year(s) 6.Total Shareholder Return – select (more than) type (5) % for the
- past select (5) financial year(s)

> click Save Template > Create New Template type (Growth Companies) > click Create

> click Save Template as > select Growth Companies > click Save

Invest |14

**Fundamental Analysis** 

> click Screen Now (may take a few minutes) > Sort By: Select (Revenue Growth) Select (Desc) > Mouse over stock name > Factsheet > looking for **Total Shareholder Return** 



# **DAGANG NEXCHANGE BERHAD (4456)**



# **INNOPRISE PLANTATIONS BERHAD (6262)**

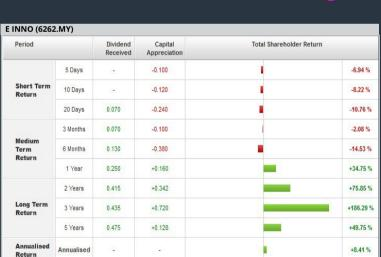


# **TA ANN HOLDINGS BERHAD (5012)**





Period		Dividend Received	Capital Appreciation	Total Shareholder Return		
	5 Days	0.50	-0.050	1	-6.21 %	
Short Term Return	10 Days		-0.070	1	-8.48 %	
	20 Days	040	-0.105		-12.21 %	
Medium Term Return	3 Months	-	-0.035		-4.43 %	
	6 Months	0.006	-0.265		-25.39 %	
	1 Year	0.006	-0.030	1	-3.06 %	
	2 Years	0.006	+0.580		+334.86 9	
Long Term Return	3 Years	0.006	+0.485		+181.85 9	
	5 Years	0.011	+0.285	-	+62.98 %	
Annualised Return	Annualised	12	2		+10.26 %	



Period		Dividend Received	Capital Appreciation	Total Shareholder F	leturn
	5 Days	10	-0.440	-	-12.09 %
Short Term Return	10 Days		-0.480	-	-13.04 9
	20 Days	0.150	-0.790	-	-16.04 9
Medium Term Return	3 Months	0.150	-0.920	-	-18.69 9
	6 Months	0.250	-1.900	-	-32.35 %
Keturn	1 Year	0.500	+0.310		+28.03
	2 Years	0.750	+0.580		+50.76
Long Term Return	3 Years	0.800	+1.000		+81.82
	5 Years	0.900	-0.400		+13.89
Annualised Return	Annualised	12	2		+2.64 %



Analysis

Disclaimer: The information on this page is provided as a service to readers. It does not constitute financial advice and/or any investment recommendations. Past performance is not indicative of future

# Stock Scanning

Technical Analysis

 (TA) Market Scanner
 Fundamental Analysis
 (FA) Market Scanner

## Monitoring

→Portfolio
 →Stock Alerts
 →Price Spread
 Calculator

#### Market Data

Professional

Invest |15

FRIDAY SEPT 30, 2022

**BURSASTATION** 

→Equities
→Derivatives

## Charts

 →Intraday Charts
 →Interactive Charts
 →Historical Charts
 →Volume Distribution Charts Be The Intelligent Investor

Analyse.

Scan.

Chart.

#### **Fundamentals**

→Factsheets
 →Financials
 →Insider Trades





- →Streaming Prices
- →Time & Sales
- →Trade Summary Matrix
- →Quote Movements
- →5 Levels Market Depth
- Historical Price Download

Brought to you as a collaborative effort by ShareInvestor and Bursa Malaysia, **BursaStation Professional** is designed with you, the user, in mind, as a user-friendly yet full of powerful features that will appeal to investors/traders who need instant access to fundamental, technical, and trading data, anytime, anywhere. **BursaStation Professional** is a state-of-the-art Stock Market Tracker with Charting Software that places in your hands the power to make better investment decisions.

# CLICK HERE TO START YOUR 14-DAYS FREE TRIAL

# **DIVIDEND STOCKS**

#### Price & Total Shareholder Return (as at Yesterday)

**DEFINITION:** Company is paying out dividend with low or moderate leverage.

**CHART GUIDE:** Total Shareholder Return (TSR) combines share price appreciation and distributions paid to show the total return to the shareholder expressed as a percentage.



TUTORIAL VIDEO

Invest |16

**Fundamental Analysis** 



#### ShareInvestor WebPro > Screener > Market Screener (FA & TA) > select BURSA > add criteria A. Criteria > click Add Criteria

- Fundamental Analysis Conditions tab >select (i) Dividend Yield
  Fundamental Analysis Conditions tab >select (ii) Dividend Payout
- (Historical) Fundamental Analysis Conditions tab >select (iii) Total Debt To
- Equity
- Fundamental Analysis Conditions tab >select (iv) Total Shareholder Returns
- Fundamental Analysis Conditions tab >select (v) Total Share-
- holder Returns
  Fundamental Analysis Conditions tab / >select (vi) CAGR of
- Dividend Per Share
- Fundamental Analysis Conditions tab >select (vii) CAGR of Dividend Per Share
   B. Conditions (Criteria Filters)
- Dividend Yield select (more than) type (1) % for the past select (1) financial year(s)
   Dividend Payout (Historical) select (between) type (0.5) to type (1)
- times for the past select (1) financial year(s) 3. Total Debt to Equity – select (less than) type (1) for the past select
- (1) financial year(s) 4. Total Shareholder Return - – select (more than) type (5) % for the
- past select (3) financial year(s) 5. Total Shareholder Return - – select (more than) type (5) % for the past select (5) financial year(s)

UTDPLT (2089.MY)

- Dividend Per Share – select (less than) typ r the past select (5) financial year(s)
- (30) % for the past select (5) financial year(s)
  7. CAGR of Dividend Per Share - select (more than) type (1) % for the past select (5) financial year(s)
- > click Save Template > Create New Template type (Dividend Companies) > click Create
   > click Save Template as > select Dividend Companies > slick Save
- > click Save
   > click Screen Now (may take a few minutes)
- Sort By: Select (Dividend Yield) Select (Desc)
   Mouse over stock name > Factsheet > looking for
- Mouse over stock name > Factsneet > looking to Total Shareholder Return



# ORIENTAL HOLDINGS BERHAD (4006)



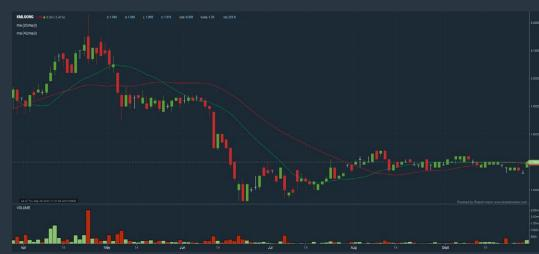
# UNITED PLANTATIONS BERHAD (2089)

C<sup>2</sup> Chart



#### **KIM LOONG RESOURCES BERHAD (5027)**

C<sup>2</sup> Chart



Period		Dividend Capital Received Appreciation		Total Shareholder Return		
	5 Days		-0.380	-	-5.41 %	
Short Term Return	10 Days		-0.380		-5.41 9	
	20 Days		-0.510		-7.13 9	
	3 Months	-	-0.120		-1.78 9	
Medium Term Return	6 Months	0.100	+0.530	-	+10.31	
Return	1 Year	0.400	+1.500		+36.96	
	2 Years	0.600	+1.529		+41.66	
Long Term Return	3 Years	0.900	+0.316		+19.23	
	5 Years	1.700	+0.647		+39.16	
Annualised Return	Annualised	121	2		+6.83	

Analysis

Period		Dividend Capital Received Appreciation		Total Shareholder Return		
	5 Days		-0.340	1	-2.31 %	
Short Term Return	10 Days	-	-0.520		-3.49 %	
	20 Days	-	-0.440		-2.97 %	
	3 Months	-	+0.340		+2.43 %	
Medium Term Return	6 Months	0.850	-0.499		+2.36 %	
Return	1 Year	1.150	+0.845	-	+14.76 %	
	2 Years	2.000	+0.436		+17.49 %	
Long Term Return	3 Years	3.350	+2.907		+54.63 9	
	5 Years	6.250	+2.761		+77.69 %	
Annualised Return	Annualised	12	2	-	+12.18 9	



Disclaimer: The information on this page is provided as a service to readers. It does not constitute financial advice and/or any investment recommendations. Past performance is not indicative of future results. We assume no liability for damages resulting from or arising out of the use of such information. It would be best if you did your own research to make your personal investment decisions wisely or consult a licenced investment advisor



# **BROKERS' CALL**

FRIDAY SEPT 30, 2022 Invest | 17

Week:23 September - 29 September 2022

More Brokers' Call

AMINVESTMENT BANK	See More	Call	Target Price	Release Date
IHH Healthcare Berhad (5225)		BUY	RM6.89	26 Sep 2022
Paramount Corporation Berhad (1724)		HOLD	RM0.74	27 Sep 2022
V.S. Industry Berhad (6963)		BUY	RM1.27	28 Sep 2022
BIMB SECURITIES SDN BHD	See More	Call	Target Price	Release Date
Kumpulan Perangsang Selangor Berhad	(5843)	BUY	RM1.04	23 Sep 2022
Sapura Energy Berhad (5218)		BUY	RM0.12	27 Sep 2022
CGS CIMB	See More	Call	Target Price	Release Date
Ramssol Group Berhad (0236)		ADD	RM0.55	23 Sep 2022
Engtex Group Berhad (5056)		ADD	RM0.75	27 Sep 2022
KENANGA	See More	Call	Target Price	Release Date
Sime Darby Berhad (4197)		OUTPERFORM	RM2.60	26 Sep 2022
Astro Malaysia Holdings Berhad (6399)		MARKET PERFORM	RM0.90	27 Sep 2022
MyNews Holdings Berhad (5275)		OUTPERFORM	RM0.52	28 Sep 2022
Kumpulan Perangsang Selangor Berhad	(5843)	OUTPERFORM	RM0.77	29 Sep 2022
MALACCA SECURITIES SDN		Call	Target Price	Release Date
	See More			
Kim Loong Resources Berhad (5027)		BUY	RM1.89	29 Sep 2022
MIDF	See More	Call	Target Price	Release Date
	See More			
Ranhill Utilities Berhad (5272)		BUY	RM0.67	26 Sep 2022
Astro Malaysia Holdings Berhad (6399)		BUY	RM1.03	27 Sep 2022
Scientex Packaging (Ayer Keroh) Berhad	(8125)	BUY	RM2.83	29 Sep 2022
UOB KAYHIAN	See More	Call	Target Price	Release Date
Karex Berhad (5247)		BUY	RM0.43	26 Sep 2022
Awanbiru Technology Berhad (5204)		BUY	RM0.575	27 Sep 2022
FM Global Logistics Holdings Berhad (7)	210)	BUY	RM0.75	28 Sep 2022

Disclaimer: Inve\$t does not accept any liability whatsoever for any direct, indirect or consequential losses (including loss of profit) or damages that may arise from the use of information or opinions in this publication. The information and opinions in Inve\$t are not to be considered as an offer to sell or buy any of the securities discussed. Opinions expressed are subject to change without notice. The Brokers may, from time to time, have interests or positions in the securities mentioned. For the full report on each item listed on this page, please visit <a href="https://www.shareinvestor.com/my/brokers\_call">https://www.shareinvestor.com/my/brokers\_call</a>.

## LONG COMPANIES

**DEFINITION:** Top 10 stocks with Technical Analysis plus Pattern Matching by 60 pre-defined indicators by the system showing a higher probability of bullish sentiment on the share price.

#### COCOALAND HOLDINGS BERHAD (7205.MY)

#### COCOLND

Price updated at 29 Sep 2022 16:53

Last: <b>1.480</b>	Change: -	0.010		Volume: <b>4,344</b>		
Last: <b>1.400</b>	Change (%)	- <b>0.67</b>	•	Range: <b>1.480 - 1.480</b>		
TA Scanner Resu	lts based on	historical	data up	to 29 Sep 2022		
Conditio	on	Signal		Explanation		
Bollinger Band: Bullish Long Term Volatility Breakout and Trending		Long	<ol> <li>Close price above upper bollinger band(33,1).</li> <li>Volume above average volume(50).</li> <li>Average volume(50) is above 300,000.</li> </ol>			
Bollinger Band: Bullish Short Term Volatility Breakout and Trending		Long	<ol> <li>Close price above upper bollinger band(33,1).</li> <li>Volume above average volume(10).</li> <li>Average volume(10) is above 300,000.</li> </ol>			
Bollinger Band: High Above Upper Bollinger Band		Neutral		<ol> <li>High above upper bollinger band(20,2).</li> <li>Average volume(5) is above 100,000.</li> </ol>		
MA: Short Term Bullish Moving Average Crossover		Long	MA(10) crossed above MA(15) within the last 1 day.			
MACD: Bullish MACD Crossover		Long	<ol> <li>MACD(12,26) diff line crossed above th MACD(12,26) signal line.</li> <li>MACD Histogram(12,26) is above 0.</li> </ol>			
Parabolic SAR: Bearish Parabolic SAR Reversal		Neutral	<ol> <li>Parabolic SAR 1 day ago above close price 1 day ago for the last 5 days.</li> <li>Parabolic SAR below close price</li> </ol>			
Price: New 52 Week High		Long	<ol> <li>Stock reach a new 52 week high.</li> <li>Average volume(30) is above 50000.</li> </ol>			
Stochastic: Fast Stochastic Buy Signal		Long	<ol> <li>Fast Stochastic(15,5) %K crossed ab 20.</li> <li>Fast Stochastic(15,5) %K 1 day ago v below 20 for the last 5 days.</li> <li>Average volume(30) is above 50000</li> </ol>			
Volume: Volume Spike		Long	<ol> <li>Average volume(30) is above 50000</li> <li>Volume is more than 500% above average volume(10).</li> <li>Volume above 200000.</li> <li>Close price above 0.10</li> </ol>			

#### AVILLION BERHAD (8885.MY)

#### AVI

Price updated at 29 Sep 2022 16:59

Last: <b>0.090</b>	Change: -0.010	Volume: <b>9,494</b>
Last: <b>0.090</b>	Change (%): -10.00	Range: <b>0.090 - 0.100</b>
TA Scanner Resu	Its based on historical data	up to 29 Sep 2022

Condition	Signal	Explanation
Bollinger Band: Bullish Lower Bollinger Band Support	Long	<ol> <li>Low 1 day ago below lower bollinger band(20,2).</li> <li>Close above close 1 day ago.</li> <li>Average volume(5) is above 100,000.</li> </ol>
Bollinger Band: High Above Upper Bollinger Band	Neutral	<ol> <li>High above upper bollinger band(20,2).</li> <li>Average volume(5) is above 100,000.</li> </ol>
Chaikin Volatility: Increasing Chaikin Volatility	Neutral	Chaikin Volatility(10,10) has been increasing for 5 days
DM: Bullish Directional Movement	Long	-DI(14) crossed below +DI(14)
Donchian Channels: High Above Upper Donchian Channels	Long	High crossed above the upper Donchian Channel(14,4)
MA: Short Term Bullish Moving Average Crossover	Long	MA(10) crossed above MA(15) within the last 1 day.
MACD: Bullish MACD Crossover	Long	<ol> <li>MACD(12,26) diff line crossed above the MACD(12,26) signal line.</li> <li>MACD Histogram(12,26) is above 0.</li> </ol>
Parabolic SAR: Bearish Parabolic SAR Reversal	Neutral	<ol> <li>Parabolic SAR 1 day ago above close price 1 day ago for the last 5 days.</li> <li>Parabolic SAR below close price</li> </ol>
RSI: Short Term RSI 50 Bullish Crossover	Long	<ol> <li>RSI(20) crossed above 50 within the last</li> <li>day and RSI(20) 1 day ago below 50 for</li> <li>the last 5 days. 2. Volume above average</li> <li>volume(125).</li> <li>Average volume(5) is above 100,000.</li> </ol>

**Disclaimer:** The information on this page is provided as a service to readers. It does not constitute financial advice and/or any investment recommendations. Past performance is not indicative of future results. We assume no liability for damages resulting from or arising out of the use of such information. It would be best if you did your own research to make your personal investment decisions wisely or consult a licenced investment advisor.



ShareInvestor WebPro > Screener > Predefined TA Screens > select market BURSA > Most Long Signals > click Scan Results or mouse over each company

#### MYNEWS HOLDINGS BERHAD (5275.MY)

#### **MYNEWS**

Price undeted at 70 Sen 7077 1	16.57
Price updated at 29 Sep 2022 1	10.07

0 450	Change: -0.005	Volume: <b>6,031</b>
Last: <b>0.450</b>	Change (%): -1.10	Range: <b>0.445 - 0.470</b>

TA Scanner Results based on historical data up to 29 Sep 2022

Condition	Signal	Explanation
Bollinger Band: Bullish Lower Bollinger Band Support	Long	<ol> <li>Low 1 day ago below lower bollinger band(20,2).</li> <li>Close above close 1 day ago.</li> <li>Average volume(5) is above 100,000.</li> </ol>
Candlestick: Bearish Shooting Star	Short	Bearish: Shooting Star
DM: Bullish Directional Movement	Long	-DI(14) crossed below +DI(14)
MA: Bullish Price Crossover	Long	<ol> <li>Close price crossed above MA(40) within the last 1 day.</li> <li>Previous day close price is below the MA(10) for the last 5 days</li> </ol>
RSI: Short Term RSI 50 Bullish Crossover	Long	<ol> <li>RSI(20) crossed above 50 within the last</li> <li>day and RSI(20) 1 day ago below 50 for</li> <li>the last 5 days. 2. Volume above average</li> <li>volume(125).</li> <li>Average volume(5) is above 100,000.</li> </ol>

## AXIS REITS (5106.MY)

#### **AXREIT**

Price	updated	at 29	Sep	2022	16:50

	Change: -0.010	Volume: <b>5,377</b>			
	Change (%): -0.54	Range: <b>1.820 - 1.850</b>			
TA Scanner Results based on historical data up to 29 Sep 2022					

Condition	Signal	Explanation
Bollinger Band: Bullish Lower Bollinger Band Support	Long	<ol> <li>Low 1 day ago below lower bollinger band(20,2).</li> <li>Close above close 1 day ago.</li> <li>Average volume(5) is above 100,000.</li> </ol>
Bollinger Band: Low Below Lower Bollinger Band	Neutral	<ol> <li>Low below lower bollinger band(20,2).</li> <li>Average volume(5) is above 100,000.</li> </ol>
Candlestick: Bullish Engulfing	Long	Bullish: Engulfing
Volume: 10 Days large value Buy Up trade	Long	<ol> <li>1. 150K value Buy Up greater than Sell Down by 20% for 10 days.</li> <li>2. 50K-100K value Buy Up greater than Sell Down by 20% for 10 days.</li> <li>3. Average volume(10) is above 1000000</li> </ol>
Volume: 5 Days large value Buy Up trade	Long	<ol> <li>1. 150K value Buy Up greater than Sell Down by 20% for 5 days.</li> <li>2. 50K-100K value Buy Up greater than Sell Down by 20% for 5 days.</li> <li>3. Average volume(10) is above 1000000</li> </ol>

#### OMESTI BERHAD (9008.MY)

#### OMESTI

Price updated at :	29 Sep 2022 16:50
	Changes -0 015

	Change: -	0.015		Volume: <b>17,019</b>	
Last: 0.350 Change (%)		): <b>-4.11</b>		Range: <b>0.350 - 0.380</b>	
TA Scanner Resu	lts based or	historical	data up	to 29 Sep 2022	
Conditio	'n	Signal		Explanation	
Bollinger Band: Bullish Lower Bollinger Band Support		Long	<ol> <li>Low 1 day ago below lower bollinger band(20,2).</li> <li>Close above close 1 day ago.</li> <li>Average volume(5) is above 100,000.</li> </ol>		
Candlestick: Bullish Harami		Long	Bullish: I	Bullish: Harami	
DM: Bullish Directional Movement		Long	-DI(14) crossed below +DI(14)		
MA: Short Term Bearish Moving Average Crossover		Short	MA(10) crossed below MA(15) within the last 1 day.		
MACD: Bullish MACD Crossover Long		MACD(1	0(12,26) diff line crossed above the 2,26) signal line. 0 Histogram(12,26) is above 0.		



#### LONG COMPANIES



#### REVENUE GROUP BERHAD (0200.MY) MĨ

#### **REVENUE**

Price updated at 29 Sep 2022 16:59

0 020	Change:	+0.020	)	Volume: <b>11,861</b>	
Last: 0.930 Change (		(%): <b>+2.</b>	20	Range: 0.915 - 0.93	80
TA Scanner Results based on historical data up to 29 Sep 2022					
Condition				Evaluation	

Condition	Signal	Explanation
CCI: Bullish CCI Oversold And Reversing	Long	<ol> <li>CCI(26) below -100 and CCI(26) 1 day ago decreasing for the last 3 days.</li> <li>CCI(26) above CCI(26) 1 day ago</li> </ol>
MA: Short Term Bearish Moving Average Crossover	Short	MA(10) crossed below MA(15) within the last 1 day.
Price: New 52 Week Low	Short	<ol> <li>Stock reach a new 52 week low.</li> <li>Average volume(30) is above 50000.</li> </ol>
Volume: 10 Days large value Buy Up trade	Long	<ol> <li>1. 150K value Buy Up greater than Sell Down by 20% for 10 days.</li> <li>2. 50K-100K value Buy Up greater than Sell Down by 20% for 10 days.</li> <li>3. Average volume(10) is above 1000000</li> </ol>
Volume: 5 Days large value Buy Up trade	Long	<ol> <li>1. 150K value Buy Up greater than Sell Down by 20% for 5 days.</li> <li>2. 50K-100K value Buy Up greater than Sell Down by 20% for 5 days.</li> <li>3. Average volume(10) is above 1000000</li> </ol>
Williams %R: Bullish Williams %R	Long	1. Williams %R(26) between -80 and -100. 2. Average volume(5) is above 100,000.

#### PERTAMA DIGITAL BERHAD (8532.MY) Mĩ

#### **PERTAMA**

Price updated at 29 Sep 2022 16:57

Last: <b>1.510</b>	Change: <b>+0.040</b>	Volume: <b>70,905</b>
Last: <b>1.310</b>	Change (%): +2.72	Range: <b>1.470 - 1.530</b>

TA Scanner Results based on historical data up to 29 Sep 2022

· ·			
Condition	Signal	Explanation	
Candlestick: Indecision Doji	Neutral	Indecision: Doji	
Donchian Channels: High Above Upper Donchian Channels	Long	High crossed above the upper Donchian Channel(14,4)	
Price: New 52 Week High	Long	<ol> <li>Stock reach a new 52 week high.</li> <li>Average volume(30) is above 50000.</li> </ol>	
Volume: 10 Days large value Buy Up trade	Long	<ol> <li>1. 150K value Buy Up greater than Sell Down by 20% for 10 days.</li> <li>2. 50K-100K value Buy Up greater than Sell Down by 20% for 10 days.</li> <li>3. Average volume(10) is above 1000000</li> </ol>	
Volume: 5 Days large value Buy Up trade	Long	<ol> <li>1. 150K value Buy Up greater than Sell Down by 20% for 5 days.</li> <li>2. 50K-100K value Buy Up greater than Sell Down by 20% for 5 days.</li> <li>3. Average volume(10) is above 1000000</li> </ol>	
Williams %R: Bearish Williams %R	Short	<ol> <li>Williams %R(26) between 0 and -20.</li> <li>Average volume(5) is above 100,000.</li> </ol>	

#### ENCORP BERHAD (6076.MY) **M**

#### **ENCORP**

Price updated at 29 Sep 2022 16:54

	Change: -	Volume: <b>469</b>
Last: <b>0.210</b>	Change (%): -	Range: <b>0.210 - 0.215</b>

TA Scanner Results based on historical data up to 29 Sep 2022

Condition	Signal	Explanation
Bollinger Band: Low Below Lower Bollinger Band	Neutral	<ol> <li>Low below lower bollinger band(20,2).</li> <li>Average volume(5) is above 100,000.</li> </ol>
CCI: Bullish CCI Oversold And Reversing	Long	<ol> <li>CCI(26) below -100 and CCI(26) 1 day ago decreasing for the last 3 days.</li> <li>CCI(26) above CCI(26) 1 day ago</li> </ol>
Candlestick: Bullish Hammer	Long	Bullish: Hammer

#### COMPUTER FORMS (M) BERHAD (8044.MY) MĨ

#### **CFM**

Price updated at 29 Sep 2022 16:59						
		+0.44(	0	Volume: <b>94,514</b>		
Last: <b>1.930</b>	Change	(%): <b>+29</b>	9.53	Range: 1.480 - 1.930		
TA Scanner Resu	lts based	on historia	cal data	up to 29 Sep 2022		
Condition	I	Signal		Explanation		
Accumulation Distribution: Bullish Accumulation Distribution		Long	Accum last 7 d	ulation distribution increasing for the lays		
Bollinger Band: Higl Upper Bollinger Bar		Neutral		<ol> <li>High above upper bollinger band(20,2).</li> <li>Average volume(5) is above 100,000.</li> </ol>		
Chaikin Volatility: Increasing Chaikin Volatility		Neutral	Chaikin Volatility(10,10) has been increasing for 5 days			
DM: Bullish Directio Movement	nal	Long	-DI(14)	crossed below +DI(14)		
MACD: Overbought		Short	month 2. MAC	D Histogram(12,26,9) reached a new 6 high. D Histogram(12,26,9) has been above e last 3 weeks.		
Price: Consecutive Days Gains		Long	<ol> <li>Close price has been increasing over the last 5 days.</li> <li>Average volume(5) above 100,000.</li> </ol>			
Price: New 52 Week High		Long		k reach a new 52 week high. age volume(30) is above 50000.		
Williams %R: Bearish Williams %R		Short		ams %R(26) between 0 and -20. age volume(5) is above 100,000.		

#### IJM CORPORATION BERHAD (3336.MY) Mĩ

#### **IJM**

Price updated at 29 Sep 2022 16:50				
1 ( 10	Change: -			Volume: <b>18,587</b>
Last: <b>1.610</b>	Change (%	5): -	Range: 1.590 - 1.61	
TA Scanner Resu	ts based or	n historica	l data up	o to 29 Sep 2022
Conditio	n	Signal		Explanation
Bollinger Band: Bullish Lower L Bollinger Band Support		Long	band(20) 2. Close	1 day ago below lower bollinger 0,2). e above close 1 day ago. age volume(5) is above 100,000.
•	Bollinger Band: Low Below Lower Bollinger Band			pelow lower bollinger band(20,2). age volume(5) is above 100,000.
CCI: Bullish CCI Oversold And Reversing		Long	ago deci	26) below -100 and CCI(26) 1 day creasing for the last 3 days. 26) above CCI(26) 1 day ago
Candlestick: Bullish Harami Long		Long	Bullish: H	Harami
Williams %R: Bullish Williams Lo %R		Long		ms %R(26) between -80 and -100. age volume(5) is above 100,000.

Disclaimer: The information on this page is provided as a service to readers. It does not constitute financial advice and/or any investment recommendations. Past performance is not indicative of future results. We assume no liability for damages resulting from or arising out of the use of such information. It would be best if you did your own research to make your personal investment decisions wisely or consult a licenced investment advisor.

Condition	Signal	Explanation
MA: Medium Term Bearish Moving Average Crossover	Short	MA(25) crossed below MA(50) within the last 1 day.
MACD: Oversold	Long	<ol> <li>MACD Histogram(12,26,9) reached a new 6 month low.</li> <li>MACD Histogram(12,26,9) has been below 0 for the last 3 weeks.</li> </ol>
Price: New 52 Week Low	Short	<ol> <li>Stock reach a new 52 week low.</li> <li>Average volume(30) is above 50000.</li> </ol>
Williams %R: Bullish Williams %R	Long	1. Williams %R(26) between -80 and -100. 2. Average volume(5) is above 100,000.

FRIDAY SEPT 30, 2022 Invest | 20

# BURSA MALAYSIA ENHANCES REPORTING FRAMEWORK

A coording to Bursa Malaysia chief executive officer Datuk Muhamad Umar Swift, Bursa Malaysia has enhanced sustainability reporting in the Main Market Listing Requirements (Main LR) and the ACE Market Listing Requirements (ACE LR) in efforts to drive sustainability practices and disclosures of listed issuers. The exchange has enhanced the sustainability reporting requirements in the LR to ensure continued relevance and to propel listed issuers to adopt international best practices on issues like climate change. The enhancements are a clear and unequivocal signal of the bourse's ambition to be the leading exchange for environmental, social and governance (ESG) in the region.

The high bar set for all the listed issuers is underpinned by a multiyear, phased implementation approach to ensure a successful rollout. By embracing these enhancements, listed issuers would boost their overall resilience, competitiveness and, in turn, appeal as attractive investments.

Main Market listed issuers would now be required to include the following disclosures in their sustainability statements:

- (i) a common set of prescribed sustainability matters and indicators that are deemed material for all listed issuers,
- (ii) climate change-related disclosures that are aligned with Task Force on climate-related financial disclosures (TCFD) recommendations,
- (iii) at least three financial years' data for each reported indicator, corresponding targets (if any) as well as a summary of such data and corresponding performance target(s) in a prescribed format, and
- (iv) a statement on whether the Sustainability Statement has been reviewed internally by internal auditors or independently assured.

The requirements for ACE Market listed corporations have also been strengthened to align with those of the Main Market. In addition, ACE Market listed corporations are now required to disclose a basic plan to transition towards a low carbon economy, with regards to climate change reporting. This not only facilitates ACE Market listed corporations in considering climate change-related risks and opportunities but also takes into account their maturity in this space.

The enhanced sustainability reporting requirements for Main Market listed issuers will be implemented in a phased manner, beginning with the disclosure of the common sustainability matters for the financial year ending (FYE) on or after Dec 31, 2023, and culminating with the TCFD-aligned disclosures for FYE on or after Dec 31, 2025. Similarly, ACE Market listed corporations will adopt the enhanced sustainability disclosures on a staggered basis, with disclosures of the prescribed sustainability information taking effect for FYE on or after Dec 31, 2024, and concluding with disclosures of the basic transition plan for FYE on or after Dec 31, 2026.

Bursa Malaysia had launched a sustainability reporting framework in 2015 where listed issuers are required to disclose a narrative statement of the management of material economic, environmental and social risks and opportunities in their annual reports.

# FOREIGN INVESTORS POST LARGEST WEEKLY NET SALE VALUE OF MALAYSIAN STOCKS YTD - CGS-CIMB

According to CGS-CIMB analyst Ivy Ng Lee Fang, foreign investors had last week posted their highest weekly net sale value of Bursa Malaysia-listed stocks year-to-date (YTD) at RM565 million, possibly due to the weak ringgit and global recession concerns at a time when world central banks are pursuing aggressive interest rate hikes to fight inflation. Last week (ended Sept 23, 2022), they were net sellers in the healthcare and financial services sectors, with Malayan Banking Bhd (Maybank), Top Glove Corp Bhd and Press Metal Aluminium Holdings Bhd as their top three net sell stocks.

Foreign investors were the only net sellers of Malaysian equities last week when market sentiment was dented by Top Glove's Sept 20, 2022 announcement of its first quarterly loss since listing. The bestperforming Bursa indices last week were the transport, construction and REIT sectors. The KLCI fell 2.9% w-o-w (week-on-week) due to concerns over more aggressive rate hikes. Local institutional investors recorded their highest weekly net buy YTD of RM336 mil. Local retail investors turned second-largest net buyers last week. They net bought RM218 mil of equities, which represent a 12% w-o-w rise in their net buy.

Among individual stocks, Maybank was the largest net buy stock for local institutional investors and largest net sell stock for foreign institutional investors. Top Glove was the largest net buy stock for retail and nominee investors but the second-largest net sell stock for foreign institutional investors. CIMB Group Holdings Bhd was the largest net buy stock for foreign institutional investors, but the largest net sell stock for local institutional investors. Top Glove, Hartalega and Maybank were the top three regulated short-selling targets last week. The top three short-sell sectors in terms of value were healthcare, technology, and financial services sectors.

# WORLD BANK LOWERS 2023 GROWTH TARGET FOR M'SIA BUT UPGRADES GROWTH FOR THIS YEAR TO 6.4%

According to World Bank lead economist for Malaysia Apurva Sanghi, the World Bank has lowered its 2023 growth target for Malaysia to 4.2% from 4.5% earlier and warned that significant headwinds will continue to persist. As an open economy, Malaysia faces the brunt of global supply disruptions. But upon zooming out, the disruptions are not as bad as compared to, for example, the West. He was speaking at an online briefing session held in conjunction with the release of the World Bank's East Asia and Pacific Economic update report.

The Asian region in general has suffered from fewer disruptions and Malaysia's status as a commodity, semiconductor as well as electrical and electronic products producer and exporter, has held it in good stead. Having said that, there will be significant headwinds and downsides in 2023 and beyond. On the global front, overall stagflation and recessionary pressures as well as the ongoing Russia-Ukraine tensions will have an adverse effect on Malaysia's demand for exports. On the regional front, the slowdown in China due to its continuing zero-Covid policy, which is hampering its growth, will also impact Malaysia. China is Malaysia's largest direct trading partner, so anything that happens in China will affect the economy here.

On the domestic front, there are the issues of rising inflation, particularly food inflation, and a sluggish labour market where there is a shortage of workers. One thing he hasn't spoken of about the domestic front is the shrinking fiscal space, the persistently declining revenues for almost 10 years - these are issues that need to be tackled on the domestic front.

The World Bank also announced it had upgraded its forecast for Malaysia's economic growth for this year to 6.4% from an earlier 5.5%. The higher figure is premised largely on the fact that the local economy had performed above expectations in the first half of this year, driven by

a high second-quarter growth. Positive momentum is expected to spill over into the second half of this year with growth for the remaining of the year boosted by a low-base effect.

On the ringgit, the bulk of Malaysia's trade is denominated in US dollars. While 83% of Malaysia's exports and 80% of its imports are invoiced in US dollars, a "measly" 5.4% (exports) and 4.5% (imports) are denominated in ringgit. It does speak of the power of the US dollar, so a depreciating ringgit against the US dollar is a concern. What can be done? Bank Negara is doing what it can but basically the strength of the currency will depend on how well the economy will perform and how well Malaysia can keep its focus on its fundamentals and structural reforms. There's no quick and easy fix.

Notably, the ringgit and other regional currencies have been seeing huge falls against the greenback as the US Federal Reserve continues to aggressively raise interest rates, causing investors looking for higher returns to shift their monies from this part of the world to the United States. The ringgit has fallen to its lowest in more than 20 years against the US dollar, trading at around RM4.60 against US\$1.

# CONSUMER STOCKS LIKELY TO REMAIN STEADY – KENANGA RESEARCH

According to Kenanga Research, the top line of listed consumer stocks is expected to remain resilient for the remainder of 2022, underpinned by the recovery of the labour market, year-end festive sales and a gradual pick-up in tourism. Earnings of consumer-based firms are anticipated to remain steady despite inflationary pressures. The research house is of the opinion that the M40 group will continue to maintain spending on the back of a healthy household balance sheet. The Bottom 40 group, however, will struggle due to depleted pandemic handouts and fund withdrawals.

It expects retail players to be able to defend their margins on a combination of better product mix and operational efficiency, coupled

with the absence of major supply disruptions, especially from China. However, the same cannot be said for food and beverage (F&B) producers, who have not raised product prices sufficiently to offset higher input costs. Some F&B players are reluctant to jack-up prices for fear of demand destruction, which would result in consumers downtrading or switching to cheaper alternatives. This could also lead to a market share loss for the F&B players.

FRIDAY SEPT 30, 2022 Invest | 25

F&B producers face renewed economic challenges, such as elevated input and logistics costs arising from inflationary pressures. Ongoing geo-political tensions are stoking further inflationary pressures as energy prices surge amid volatile supply. Despite the gradual softening of commodity prices in the last few months, global trends are starting to indicate otherwise. Global indicators show a reversed trend well into 2023, posing risks to earnings and indicating that pre-pandemic level margins are still a long way off, especially for F&B producers.

On the local front, the research house notes that consumer consumption has been softening. Citing the Malaysian Institute of Economic Research, it said the country's consumer sentiment index fell 23 points to the 86-mark during the second quarter of 2022. This was below the consumer optimism threshold. Rising prices and subdued expectations for employment and finances, sentiment appears to be softening. Year-to-date growth of total distributive trade sales as of July is hovering around the 20% mark.

Based on its in-house forecast of 15% for the full year, growth is expected to taper off going forward as interest rate hikes and inflationary pressure squeeze consumption. It is projecting consumption to soften from August onwards due to tighter financial conditions following Bank Negara's back-to-back rate hikes. On top of that, the rising cost of living and impending global recessionary pressures due to China's persistent zero-Covid policy and Europe's worsening energy crisis may also lead to a decline in consumer spending. It expects growth in private consumption as the economy reopens, but overall growth is expected to normalise significantly. It cited Retail Group Malaysia (RGM), which is upbeat about the outlook of the local retail sector. Owing to the firm recovery of the Malaysian retail

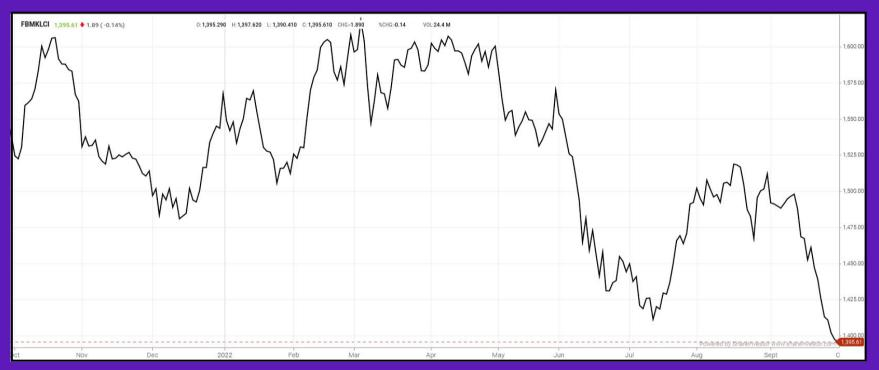
FRIDAY SEPT 30, 2022 Invest | 26

industry since the beginning of this year, RGM has revised its growth target for the retail industry to 32% year-on-year from 13% previously.

Note From Publisher: There were no stocks that met our Criteria & Conditions under the Non-Shariah Hot Stocks.

# **EYE ON THE MARKETS**

This week, on Friday (30Sept), the Ringgit opened at 4.6375 against the USD from 4.5890 on Monday (26Sept). Meanwhile, the Ringgit was 3.2378to the Sing Dollar on Friday (30Sept). On Monday (26Sept), the FBM KLCI opened at 1423.83. As at Friday (30Sept) 10:00am, the FBM KLCI is down 28.02points for the week at 1395.81. Over in US, the overnight Dow Jones Industrial Average closed down 458.13 points (-1.54%) to 29,225.61 whilst the NASDAQ shed 314.13 points (-2.84%) to 10,737.51.



# **KLCI 1 Year Chart**





The advanced analytics software designed for today's active traders

Fully Customisable . Powerful Charting . Multiple Platform Access . High Speed Updates . Price Movements . Screener (FA & TA)

> click here to start your 18 days free trial

1 11

# **REGIONAL MARKETS**

Invest |27

52 Weeks Low

> 891.315 1,082.780 324.228 559.700 345.900

## **Over 5 trading days**



1. Price > Stock Prices
 2. Select Market: NASDAQ / NYSE / IDX / SET / HKEX / SGX (One bourse at a time)
 3. select Stocks Tab

ShareInvestor WebPro (www.shareinvestor.com/my)

 select Ranking Top Gainers or Top Losers (Over 5 Trading Days)
 Mouse over Column Layout > select Edit Customs > select Name > select Last Done Price > select 5 Days Change > select 52 Weeks High > select 52 Weeks Low > Mouse Over Column Layout > select Custom

NASDAQ (USD)													
	Top Gainers					Top Losers							
Name	lame Last Done Change Over 5 Days High 52 Weeks Low				Name	Last Done	Change Over 5 Days	52 Weeks High	52 Weeks Low				
BIOGEN INC	264.280	+66.500	290.760	187.160		EQUINIX INC	561.390	-47.870	853.420	567.510			
PROTHENA CORP PLC	59.470	+29.430	77.150	21.060		SOLAREDGE TECHNOLOGIES INC	235.560	-35.380	389.710	200.860			
ATRION CORP	565.000	+19.570	805.620	542.100		FIRST CITIZENS BANCSHARES INC NRTH	790.760	-26.580	947.710	598.010			
MICROSTRATEGY	211.820	+19.500	891.380	134.090		CREDIT ACCEPTANCE CORPORATION	441.140	-26.310	703.265	440.070			
OREILLY AUTOMOTIVE INC NEW	711.760	+18.200	750.880	562.900		HINGHAM INSTITUTION FOR SAVINGS	254.250	-24.740	432.190	262.200			

				NYS	E (USD)							
	Top Gain	ners			Top Losers							
Name	Last Done Change 52 Weeks 52 Weeks Name Days		Name	Last Done	Change Over 5 Days	52 Weeks High						
BERKSHIRE HATHAWAY INC	406,700.000	+1324.990	544,389.260	395,202.250	CABLE ONE INC	897.410	-65.120	1,875.000				
AUTOZONE INC	2,159.020	+62.180	2,362.240	1,634.340	METTLER-TOLEDO INTERNATIONAL	1,096.880	-38.650	1,714.750				
RBC BEARINGS INC.	210.740	+59.740	217.760	146.140								
WHITE MOUNTAINS INSURANCE	1 000 000	04.070	1 000 100		LOCKHEED MARTIN CORP	389.790	-32.290	479.990				
GROUP	1,288.920	+36.070	1,393.480	978.505	BLACKROCK INC	563.920	-27.470	973.160				
ELI LILLY AND COMPANY	330.010	+19.140	341.700	224.220	NORTHROP GRUMMAN CORP	470.480	-25.980	515.490				

IDX (Rupiah)													
	Top Gain	ers			Top Losers								
Name	Last Done	Change Over 5 Days	52 Weeks High	52 Weeks Low	Name	Last Done	Change Over 5 Days	52 Weeks High	52 Weeks Low				
BATAVIA PROSPERINDO INTERNASI- ONAL TBK.	11,500.000	+2200.000	11,500.000	4,650.000	INDO TAMBANGRAYA MEGAH TBK.	41,500.000	-2,275.000	45,250.000	19,025.000				
TELEFAST INDONESIA TBK.	5,500.000	+1050.000	6,100.000	2,620.000	UNITED TRACTORS TBK.	33,125.000	-1,975.000	36,200.000	21,250.000				
PIONEERINDO GOURMET INTERNA-	5,100.000	+970.000	8.375.000	2,730.000	DCI INDONESIA TBK.	36,700.000	-1,275.000	51,200.000	31,975.000				
TIONAL TBK.	5,100.000	+970.000	8,375.000	2,730.000	INDOSTERLING TECHNOMEDIA	5.550.000	-1.250.000	10.200.000	2,960.000				
GUDANG GARAM TBK.	23,225.000	+725.000	36,050.000	22,100.000	ТВК.	3,550.000	1,230.000	10,200.000	2,900.000				
NFC INDONESIA TBK.	12,000.000	+450.000	12,825.000	4,460.000	SUPREME CABLE MANUFACTURING & COMMERCE TBK.	8,000.000	-1,000.000	11,175.000	8,000.000				

SET (Thai Baht)													
	Top Gainers					Top Losers							
Name	Last Done	Change Over 5 Days	52 Weeks High	52 Weeks Low	Name	Last Done	Change Over 5 Days	52 Weeks High	52 Weeks Low				
DELTA	660.000	+24.000	694.000	287.000	INSURE	303.000	-45.000	700.000	22.000				
NSI	173.500	+8.500	186.000	78.500	PTTEP	161.000	-12.500	178.500	113.000				
TNL	28.750	+6.050	30.250	15.600	AEONTS	165.000	-11.000	209.000	152.000				
ВСТ	60.250	+3.500	68.500	44.750	BBIK	106.000	-10.500	126.500	32.000				
PRAKIT	13.400	+3.100	15.800	8.600	CBG	84.750	-8.500	126.500	84.750				

				HKE	X (HKD)
	Top Gainers				
Name	Last Done	Change Over 5 Days	52 Weeks High	52 Weeks Low	Name
TRIP COM GROUP LTD	212.400	+15.700	261.200	123.300	ANGELALIGN TE
SHANGHAI BIO-HEART BIOLOGICAL TECHN	57.600	+5.450	75.550	18.320	NOAH HOLDING
MEITUAN	170.200	+5.300	298.000	103.500	AS
HYGEIA HEALTHCARE HLDGS CO LTD	46.950	+4.000	76.750	16.200	NIO INC
ASYMCHEM LABORATORIES (TIANJIN) CO	93.500	+3.500	277.143	84.050	BYD COMPANY L
	50.000		2/7.110	01.000	TENCENT HOLDI

	Top Losers			
Name	Last Done	Change Over 5 Days	52 Weeks High	52 Weeks Low
ANGELALIGN TECHNOLOGY INC	72.950	-37.150	376.000	71.800
NOAH HOLDINGS PRIVATE WEALTH AND AS	213.000	-27.000	307.800	213.000
NIO INC	130.900	-15.200	199.200	100.800
BYD COMPANY LIMITED	200.800	-14.200	333.000	165.000
TENCENT HOLDINGS LIMITED	270.600	-12.400	499.720	268.200

	SGX (SGD)													
	Top Gainers					Top Losers								
Name	Last Done	Change Over 5 Days	52 Weeks 52 Weeks High Low		Name	Name Over 5		Change Over 5 Days	52 Weeks High	52 Weeks Low				
JB FOODS	0.505	+0.055	0.665	0.500	JMH USD		51.500	-5.500	62.100	49.500				
SING INV & FIN	1.500	+0.030	1.620	1.410	NIO INC. USD OV		16.720	-2.180	25.350	14.200				
HOR KEW	0.290	+0.025	0.295	0.205	JARDINE C&C		34.900	-1.760	36.850	19.150				
BAKER TECHNOLOGY	0.490	+0.020	0.515	0.370	UOB		26.130	-1.400	33.330	25.470				
COLEX	0.230	+0.020	0.266	0.143	PACIFICRADIANCE		0.060	-0.980	1.040	0.060				

Disclaimer: The information on this page is provided as a service to readers. It does not constitute financial advice and/or any investment recommendations. Past performance is not indicative of future results. We assume no liability for damages resulting from or arising out of the use of such information. It would be best if you did your own research to make your personal investment decisions wisely or consult a licenced investment advisor.

# COPING WITH HIGH INTEREST RATE ENVIRONMENT



Devanesan Evanson

Chief Executive Officer, Minority Shareholders Watch Group n 21 September, the Federal Reserve raised the benchmark interest rate by another 75 basis points (bps) to a range of 3% - 3.25%. The benchmark interest rate is now at its highest level since 2008. The hikes that started in March this year – from a level of near-zero – represent the most aggressive monetary tightening measure since Fed started using the overnight funds rate as its principal policy tool in 1990.

After announcing the 75bps hike on Wednesday, Fed's chairman Jerome Powell said the inflation level hasn't fallen as much as the central bank had expected it would by this point. The US Consumer Price Index (CPI) remained high, though eased marginally to 8.3% in August from 8.5% in July. Powell stressed that the Federal Open Market Committee (FOMC) is strongly

# FROM THE OBSERVER

resolved to bring inflation down to 2%. Projections from the meeting indicated that the Fed expects to raise rates by at least 125bps in its two remaining meetings this year.

FRIDAY SEPT 30, 2022 Invest | 29

Furthermore, Fed officials signalled the intention of continuing to hike rates until the benchmark rate hits a "terminal rate" of 4.6% in 2023. Terminal rate is a point at which policymakers think they can stop hiking interest rate. The Fed's last forecast had that terminal rate at 3.8% next year. As rate hike concerns persist, the near-term outlook for ringgit against the US dollar is likely to remain bleak. As of 22 September, the local currency fell to 4.5665/5700 against the greenback, the lowest level in decades.

# **OPR HIKE PROSPECT**

At domestic front, the Bank Negara Malaysia (BNM) had raised its overnight policy rate (OPR) by another 25 bps to 2.5% on 9 September. Economists are mixed in opinion if another round of OPR hike is on the cards when the central bank's Monetary Policy Committee (MPC) sits for its final 2022 meeting on 2 - 3 November. For now, what is certain is that BNM would ensure that monetary policy remains accommodative and supportive of economic growth.

For instance, Maybank Investment Bank maintains its house view of OPR reaching 2.75% end of this year and 3.00% early next year. On the other hand, CGS-CIMB economist Nazmi Idrus expects no OPR hike during the next MPC meeting in Nov, keeping rate at 2.5% towards end-2022. He projects two 25bps rate hikes in 2023, bringing the OPR to 3.00%.

The central bank stresses that any adjustments to the monetary policy settings would be done in a "measured and gradual manner", ensuring that monetary policy remains accommodative to support a sustainable economic growth in an environment of price stability. BNM's statement and stance implies the continuation of the 25bps hike quantum in future hikes. Overall, banking stocks are deemed clear winners from the OPR upcycle as net interest margin (NIM) is expected to widen. However,

# FROM THE OBSERVER

sectors which would be at the losing end are likely to be real estate investment trusts (REITs) (due to narrowed spread between dividend yield and Malaysian Government Securities) and property whereby rate hikes would increase monthly mortgage instalments.

FRIDAY SEPT 30, 2022 Invest | 30

# **NEAR-TERM WEAKNESS**

Market conditions are likely to stay cautious in the near term as weakness is likely to permeate to Bursa Malaysia stocks. Economists believe that with inflation numbers remain heightened, short-term global interest rates are likely to be lifted to a level that could sap demand and may also lead to a slower external demand for Malaysian exporters as well as slowing the recovery process. These concerns are likely to keep investors wary over the near term with the benchmark FBMKLCI index seeing further near-term weakness as a result.

In a broader sense, business sectors – whether small medium enterprises (SMEs), PLCs or multinationals (MNCs) – are affected in a more intense and direct way from an interest rate spike. Businesses borrow money from banks to expand their operations. When it becomes more costly to borrow, there is a need to curb or revise their expansion plans, possibly limiting their growth prospects. Depending on the business model, this might even lead to budget cuts which ultimately lead to freeze on hiring or limited allocation for expansion.

In addition, businesses would face rising cost of doing business due to cost-push effect from rate hikes. When businesses pass on the cost to consumers, households are left with less disposable income. At the same time, they are subject to higher borrowing costs and thus put off the plan to purchase large-ticket items. To make ends meet, households would have to rebalance their spending by prioritising spending on 'staple necessities' while cutting back on leisure-driven needs.

The drop in consumption and spending would eventually erode aggregate demand and consequently affect business prospects. All in all, no one would be spared in a rising interest rate environment.

TION: Insider Activity shows the trades made by substantial shareholders or directors of the company. Purchases by the directors and company share buyback may indicate the share price is undervalued and brings confidence to the price trend of the share price.



ShareInvestor WebPro > Fundamental > Insider Trades > click Search tab > Select Bursa > click Stock name > scroll up and leave at <Select Counter> Type Date Range for Announcement Date > click Search

Invest |31

Notice Period is 18 Septer	mber – 24 S	eptember 2022				Notice Period is 18 Septe	ember – 24 S	September 2022			
Effective Change Date	Stock	Buyer/ Seller Name [Classification]	Bought / (Sold) ['000]	Sold) After Trade		Effective Change Date	Stock	Buyer/ Seller Name [Classification]	Bought / (Sold) ['000]	No. of S After T ['00	Trade
Lifective change bate	Name		Total	Total	%		Name		Total	Total	%
					Held	22 Sep 2022 - 22 Sep 2022	BAUTO	KUMPULAN WANG PERSARAAN (DIPERBADANKAN) [SSH]	-121	59,196	<b>Held</b> 5.096
21 Sep 2022 - 22 Sep 2022	3A	MR TEO KWEE HOCK [SSH]	-2,938	42,723	8.736		BAUTO	PRUDENTIAL PLC [SSH]	-77	63,377	5.456
19 Sep 2022 - 20 Sep 2022	3A	MR TEO KWEE HOCK [SSH]	-3,709	45,661	9.337	20 Sep 2022 - 20 Sep 2022					
14 Sep 2022 - 14 Sep 2022	3A	MR TEO KWEE HOCK [SSH]	-159	49,370	10.096	19 Sep 2022 - 19 Sep 2022	BAUTO	LEMBAGA TABUNG HAJI [SSH]	-200	58,748	5.058
20 Sep 2022 - 20 Sep 2022	ABMB	EMPLOYEES PROVIDENT FUND BOARD [SSH]	-728	153,797	9.935	15 Sep 2022 - 15 Sep 2022	BAUTO	LEMBAGA TABUNG HAJI [SSH]	-100	58,948	5.075
19 Sep 2022 - 19 Sep 2022	ABMB	EMPLOYEES PROVIDENT FUND BOARD [SSH]	-500	154,525	9.982	19 Sep 2022 - 19 Sep 2022	BESHOM	MR TAN KENG KANG [SSH]	66,659	77,141	25.705
15 Sep 2022 - 15 Sep 2022	ABMB	EMPLOYEES PROVIDENT FUND BOARD [SSH]	-398	155,025	10.014	19 Sep 2022 - 19 Sep 2022	BESHOM	MADAM PHAN VAN DENH [SSH]	66,659	77,141	25.705
14 Sep 2022 - 14 Sep 2022	ABMB	EMPLOYEES PROVIDENT FUND BOARD [SSH]	-165	155,423	10.04	19 Sep 2022 - 19 Sep 2022	BESHOM	MR TAN KENG KANG [DIR/CEO]	66,659	77,141	25.705
13 Sep 2022 - 13 Sep 2022	ABMB	EMPLOYEES PROVIDENT FUND BOARD [SSH]	-768	155,588	10.05	19 Sep 2022 - 19 Sep 2022	BESHOM	TAN KAI HEE FAMILY HOLDINGS SDN BHD [SSH]	63,118	63,118	21.032
19 Sep 2022 - 21 Sep 2022	ADVENTA	MISS KWEK SIEW LENG [DIR/CEO]	181	346	0.226	20 Sep 2022 - 20 Sep 2022	BIMB	EMPLOYEES PROVIDENT FUND BOARD [SSH]	44	297,422	13.8
14 Sep 2022 - 14 Sep 2022	AEONCR	ABERDEEN ASSET MANAGEMENT PLC [SSH]	-25	13,059	5.115	19 Sep 2022 - 19 Sep 2022	BIMB	EMPLOYEES PROVIDENT FUND BOARD [SSH]	100	297,377	13.798
14 Sep 2022 - 14 Sep 2022	AEONCR	ABRDN PLC (FORMERLY KNOWN AS STANDARD LIFE ABER-	-25	13,059	5.115	14 Sep 2022 - 14 Sep 2022	BIMB	EMPLOYEES PROVIDENT FUND BOARD [SSH]	159	297,278	13.793
		DEEN PLC) [SSH]	ļ!			13 Sep 2022 - 13 Sep 2022	BIMB	EMPLOYEES PROVIDENT FUND BOARD [SSH]	161	297,119	13.786
14 Sep 2022 - 14 Sep 2022	AHEALTH	DR KEE KIRK CHIN [DIR/CEO]	29	202,460	42.397	20 Sep 2022 - 20 Sep 2022	BIOHLDG	MR HON TIAN KOK @ WILLIAM [DIR/CEO]	-68,000	50,350	3.65
14 Sep 2022 - 14 Sep 2022	AHEALTH	DR KEE KIRK CHIN [SSH]	29	202,460	42.397	21 Sep 2022 - 22 Sep 2022	BJCORP	TAN SRI DATO' SERI VINCENT TAN CHEE YIOUN [DIR/CEO]	1,510	1,961,571	35.395
14 Sep 2022 - 14 Sep 2022	AHEALTH	MR KEE KIRK CHUEN [DIR/CEO]	29	198,117	41.487	21 Sep 2022 - 22 Sep 2022	BJCORP	TAN SRI DATO' SERI VINCENT TAN CHEE YIOUN [SSH]	1,510	1,934,302	34.903
14 Sep 2022 - 14 Sep 2022	AHEALTH	MR KEE KIRK CHUEN [SSH]	29	198,117	41.487	19 Sep 2022 - 20 Sep 2022	BJCORP	TAN SRI DATO' SERI VINCENT TAN CHEE YIOUN [DIR/CEO]	1,059	1,960,061	35.368
14 Sep 2022 - 14 Sep 2022	AHEALTH	XEPA HOLDINGS PTE LTD [SSH]	29	197,179	41.291	19 Sep 2022 - 20 Sep 2022	BJCORP	TAN SRI DATO' SERI VINCENT TAN CHEE YIOUN [SSH]	1,059	1,932,792	34.876
14 Sep 2022 - 14 Sep 2022	AHEALTH	MR KEE TAH PENG @ HEE TECK PENG [SSH]	29	197,179	41.291	15 Sep 2022 - 15 Sep 2022	BJCORP	TAN SRI DATO' SERI VINCENT TAN CHEE YIOUN [DIR/CEO]	50	1,959,002	35.349
14 Sep 2022 - 14 Sep 2022	AHEALTH	DR KEE LOO [SSH]	29	197,179	41.291	15 Sep 2022 - 15 Sep 2022	BJCORP	TAN SRI DATO' SERI VINCENT TAN CHEE YIOUN [SKI]	50	1,931,733	34.857
14 Sep 2022 - 14 Sep 2022	AHEALTH	MADAM YANG LIEW FANG [SSH]	29	197,179	41.291						
14 Sep 2022 - 14 Sep 2022	AHEALTH	APEX HOLDINGS (PTE) LTD [SSH]	29	197,179	41.292	21 Sep 2022 - 21 Sep 2022	BJFOOD	TAN SRI DATO' SERI VINCENT TAN CHEE YIOUN [SSH]	-6,663	978,763	55.793
14 Sep 2022 - 14 Sep 2022	AHEALTH	XEPA HOLDINGS SDN. BHD. [SSH]	29	194,588	40.748	21 Sep 2022 - 21 Sep 2022	BONIA	MR CHIANG SANG SEM [DIR/CEO]	120	145,092	72.186
20 Sep 2022 - 20 Sep 2022	AIRPORT	KUMPULAN WANG PERSARAAN (DIPERBADANKAN) [SSH]	145	100,133	6.035	21 Sep 2022 - 21 Sep 2022	BONIA	MR CHIANG SANG SEM [SSH]	120	133,330	66.334
14 Sep 2022 - 14 Sep 2022	AIRPORT	EMPLOYEES PROVIDENT FUND BOARD [SSH]	123	258,383	15.573	15 Sep 2022 - 15 Sep 2022	BONIA	MR CHIANG SANG SEM [DIR/CEO]	100	144,972	72.127
	AIRPORT		475	99,988	6.026	15 Sep 2022 - 15 Sep 2022	BONIA	MR CHIANG SANG SEM [SSH]	100	133,210	66.275
15 Sep 2022 - 15 Sep 2022		KUMPULAN WANG PERSARAAN (DIPERBADANKAN) [SSH]				22 Sep 2022 - 22 Sep 2022	BORNOIL	JANE BINTI RANJAH [SSH]	22,170	538,826	5.834
19 Sep 2022 - 19 Sep 2022	ALLIANZ	EMPLOYEES PROVIDENT FUND BOARD [SSH]	2	12,657	7.112	22 Sep 2022 - 22 Sep 2022	BORNOIL	MT 23 RESOURCES LTD [SSH]	22,170	538,826	5.834
14 Sep 2022 - 14 Sep 2022	ALLIANZ	EMPLOYEES PROVIDENT FUND BOARD [SSH]	9	12,654	7.111	22 Sep 2022 - 22 Sep 2022	BORNOIL	AA DAMAI SENTRAL SDN BHD [SSH]	22,170	538,826	5.834
13 Sep 2022 - 13 Sep 2022	ALLIANZ	EMPLOYEES PROVIDENT FUND BOARD [SSH]	22	12,645	7.106	22 Sep 2022 - 22 Sep 2022	BORNOIL	DATO AWANG BIN AHMAD @ AWANG ARIFFIN [SSH]	22,170	538,826	5.834
20 Sep 2022 - 20 Sep 2022	AMBANK	EMPLOYEES PROVIDENT FUND BOARD [SSH]	-22	355,782	10.743	21 Sep 2022 - 21 Sep 2022	BORNOIL	DATUK JOSEPH LEE YOK MIN @ AMBROSE [DIR/CEO]	2,100	1,490,147	16.134
19 Sep 2022 - 19 Sep 2022	AMBANK	EMPLOYEES PROVIDENT FUND BOARD [SSH]	1,856	355,804	10.744	20 Sep 2022 - 20 Sep 2022	BORNOIL	DATUK JOSEPH LEE YOK MIN @ AMBROSE [DIR/CEO]	45,320	1,488,047	16.111
15 Sep 2022 - 15 Sep 2022	AMBANK	EMPLOYEES PROVIDENT FUND BOARD [SSH]	-3,000	353,947	10.688	19 Sep 2022 - 19 Sep 2022	BORNOIL	DATUK JOSEPH LEE YOK MIN @ AMBROSE [DIR/CEO]	5,070	1,442,727	15.621
14 Sep 2022 - 14 Sep 2022	AMBANK	EMPLOYEES PROVIDENT FUND BOARD [SSH]	-2,000	356,947	10.778	20 Sep 2022 - 20 Sep 2022	BURSA	EMPLOYEES PROVIDENT FUND BOARD [SSH]	31	79,530	9.827
13 Sep 2022 - 13 Sep 2022	AMBANK	EMPLOYEES PROVIDENT FUND BOARD [SSH]	-2,000	358,947	10.839	19 Sep 2022 - 19 Sep 2022	BURSA	EMPLOYEES PROVIDENT FUND BOARD [SSH]	25	79,498	9.823
14 Sep 2022 - 15 Sep 2022	AME	MR LIM YOOK KIM [SSH]	349	120,434	18.798	22 Sep 2022 - 22 Sep 2022	ССК	MR LAU LIONG KII [DIR/CEO]	-1,978	56,043	9.017
14 Sep 2022 - 15 Sep 2022	AME	MR LIM YOOK KIM [DIR/CEO]	349	120,434	18.798	15 Sep 2022 - 15 Sep 2022	CFM	TAN SRI DATUK SERI MAZLAN BIN LAZIM [DIR/CEO]	57	986	0.42
14 Sep 2022 - 15 Sep 2022	AME	MR LEE CHAI [DIR/CEO]	449	119,282	18.619	14 Sep 2022 - 14 Sep 2022	CHINHIN	DATUK SERI CHIAU BENG TEIK JP [SSH]	1,300	928,008	52.448
14 Sep 2022 - 15 Sep 2022	AME	MR LEE CHAI [SSH]	449	119,282	18.619	14 Sep 2022 - 14 Sep 2022	CHINHIN	DATUK SERI CHIAU BENG TEIK JP [DIR/CEO]	1,300	928,008	52.448
14 Sep 2022 - 15 Sep 2022	AME	MR KANG AH CHEE [DIR/CEO]	349	117,972	18.414					-	
14 Sep 2022 - 15 Sep 2022	AME	MR KANG AH CHEE [SSH]	349	117,972	18.414	21 Sep 2022 - 21 Sep 2022	CIMB	KUMPULAN WANG PERSARAAN (DIPERBADANKAN) [SSH]	472	707,913	6.76
14 Sep 2022 - 15 Sep 2022	AME	MR LEE SAI BOON [SSH]	349	43,068	6.722	19 Sep 2022 - 19 Sep 2022	CIMB	EMPLOYEES PROVIDENT FUND BOARD [SSH]	-9,000	1,535,373	14.66
14 Sep 2022 - 15 Sep 2022	AME	MR LEE SAI BOON [DIR/CEO]	349	43,068	6.722	15 Sep 2022 - 15 Sep 2022	CIMB	EMPLOYEES PROVIDENT FUND BOARD [SSH]	1,469	2,544,373	14.74
	AMEREIT					19 Sep 2022 - 19 Sep 2022	CIMB	KUMPULAN WANG PERSARAAN (DIPERBADANKAN) [SSH]	-1,763	707,441	6.76
21 Sep 2022 - 21 Sep 2022			1,826	29,101	5.6	15 Sep 2022 - 15 Sep 2022	CIMB	KUMPULAN WANG PERSARAAN (DIPERBADANKAN) [SSH]	150	709,203	6.78
21 Sep 2022 - 21 Sep 2022	AMEREIT	MITSUI SUMITOMO INSURANCE COMPANY LIMITED [SSH]	1,826	29,101	5.6	14 Sep 2022 - 14 Sep 2022	CIMB	EMPLOYEES PROVIDENT FUND BOARD [SSH]	-2,351	1,539,235	14.7
21 Sep 2022 - 21 Sep 2022	AMEREIT	DAVOS INVESTMENT HOLDINGS PRIVATE LIMITED [SSH]	1,826	29,101	5.6	13 Sep 2022 - 13 Sep 2022	CIMB	EMPLOYEES PROVIDENT FUND BOARD [SSH]	-3,892	1,541,586	14.72
21 Sep 2022 - 21 Sep 2022	AMEREIT	TAN SRI QUEK LENG CHAN [SSH]	1,826	29,101	5.6	21 Sep 2022 - 21 Sep 2022	CITAGLB	MR CHEN KHAI VOON [SSH]	-29,670	108,000	9.928
20 Sep 2022 - 20 Sep 2022	AMEREIT	MR LEE CHAI [SSH]	80	291,915	56.14	20 Sep 2022 - 20 Sep 2022	CITAGLB	DATO' TENGKU ZUBIR BIN TENGKU DATO' UBAIDILLAH [DIR/	-700	2,073	0.191
20 Sep 2022 - 20 Sep 2022	AMEREIT	MR LEE CHAI [SSH]	291,835	291,834	56.12	15.0			00.107	100.100	10.00
20 Sep 2022 - 20 Sep 2022	AMEREIT	MR LIM YOOK KIM [SSH]	290,067	290,067	55.78	15 Sep 2022 - 15 Sep 2022	CITAGLB	KDYMM YDP AGONG AL-SULTAN ABDULLAH RI'AYATUDDIN AL-MUSTAFA BILLAH SHAH [SSH]	32,100	132,119	12.444
20 Sep 2022 - 20 Sep 2022	AMEREIT	MR KANG AH CHEE [SSH]	289,712	289,712	55.71	15 Sep 2022 - 15 Sep 2022	CITAGLB	DATO' SRI TENGKU UZIR BIN TENGKU DATO' UBAIDILLAH	-32,100	4,259	0.401
20 Sep 2022 - 20 Sep 2022	AMEREIT	MR LEE SAI BOON [SSH]	274,044	274,044	52.7			[DIR/CEO]			
20 Sep 2022 - 20 Sep 2022	AMEREIT	AME DEVELOPMENT SDN BHD [SSH]	265,200	265,200	51	14 Sep 2022 - 14 Sep 2022	CITAGLB	MISS CHEN SIEW CHONG @ CHIN SIEW CHONG [SSH]	59,894	59,894	5.641
20 Sep 2022 - 20 Sep 2022	AMEREIT	AME ELITE CONSORTIUM BERHAD [SSH]	265,200	265,200	51	14 Sep 2022 - 15 Sep 2022	CITA- GLB-WA	DATO' SRI TENGKU UZIR BIN TENGKU DATO' UBAIDILLAH	-2,550	61,414	33.515
15 Sep 2022 - 19 Sep 2022	ANCOMNY	DATO SIEW KA WEI [DIR/CEO]	25	190,157	21.807	20 Sep 2022 - 20 Sec 2022			-100	214	0.401
15 Sep 2022 - 19 Sep 2022	ANCOMNY	DATO' SIEW KA WEI [SSH]	25	190,157	21.807	20 Sep 2022 - 20 Sep 2022	CITA- GLB-WB	DATO' TENGKU ZUBIR BIN TENGKU DATO' UBAIDILLAH [DIR/ CEO]	-100	314	0.491
20 Sep 2022 - 20 Sep 2022	ASTRO	EMPLOYEES PROVIDENT FUND BOARD ("EPF") [SSH]	-1,410	325,928	6.25	20 Sep 2022 - 22 Sep 2022	CNOUHUA	MR CHIN KUAN HAOK @ CHEN KOH FOOK [SSH]	2,336	80,389	12.034
19 Sep 2022 - 19 Sep 2022	ASTRO	EMPLOYEES PROVIDENT FUND BOARD ("EPF") [SSH]	-281	326,838	6.268	19 Sep 2022 - 19 Sep 2022	CNOUHUA	MR CHIN KUAN HAOK @ CHEN KOH FOOK [SSH]	323	78,053	11.685
15 Sep 2022 - 15 Sep 2022	ASTRO	EMPLOYEES PROVIDENT FUND BOARD ("EPF") [SSH]	-1,415	327,118	6.273	20 Sep 2022 - 21 Sep 2022	CRG	DATO' SRI CHIANG FONG YEE [DIR/CEO]	401	276,230	34.287
			-1,415			20 Sep 2022 - 21 Sep 2022	CRG	DATO' SRI CHIANG FONG YEE [SSH]	401	252,061	31.287
14 Sep 2022 - 14 Sep 2022	ASTRO	EMPLOYEES PROVIDENT FUND BOARD ("EPF") [SSH]		328,534	6.3	30 Jun 2022 - 30 Jun 2022	CRG	DATO SRI CHIANG FONG YEE [35H] DATO' SRI CHIANG FONG YEE [DIR/CEO]	1,662	275,017	34.136
13 Sep 2022 - 13 Sep 2022	ASTRO	EMPLOYEES PROVIDENT FUND BOARD ("EPF") [SSH]	-270	328,642	6.302						
20 Sep 2022 - 20 Sep 2022	AXREIT	EMPLOYEES PROVIDENT FUND BOARD [SSH]	-500	264,587	16.123	30 Jun 2022 - 30 Jun 2022	CRG	DATO' SRI CHIANG FONG YEE [SSH]	1,662	201,377	24.996
19 Sep 2022 - 19 Sep 2022	AXREIT	EMPLOYEES PROVIDENT FUND BOARD [SSH]	-480	265,087	16.153	22 Sep 2022 - 22 Sep 2022	CYPARK	MR CHUNG CHEE YANG [SSH]	1,162	50,262	8.536
20 Sep 2022 - 20 Sep 2022	BAHVEST	DATUK LO FUI MING [SSH]	760	201,032	16.22	21 Sep 2022 - 21 Sep 2022	CYPARK	MR CHUNG CHEE YANG [SSH]	1,400	49,100	8.339
20 Sep 2022 - 20 Sep 2022	BAHVEST	DATUK LO FUI MING [DIR/CEO]	760	201,032	16.22	20 Sep 2022 - 20 Sep 2022	CYPARK	MR CHUNG CHEE YANG [SSH]	516	47,700	8.101
Disclaimer: The Information	in Insider Ac	tivity is extracted from <u>www.shareinvestor.com/fundame</u>	ental/insider	<u>trades</u> . Th	e informatio	on on this page is provided as a se e to ensure accuracy, the informati	ervice to read	ers. It does not constitute financial advice and/or any inv	estment red	commendat	lions. We

1

1



1 3 1





YouTube

FRIDAY SEPT 30, 2022 Invest | 32

No. of Shares After Trade [′000] Total % Held

0.962

9.447

8.962 9.42

66.939

66.939

66.932

66.932

0.392

2.695

2.726

13.92 7.077

60.371

60.371

60.371

60.371

53.124

40.799

40.63

39.299

39.164

39.164

39.092 38.981

38.945

38.878

10.103

10.103

10.086 10.086

10.086

10.086

10.078

10.078

10.246

10.291

10.227

10.273

49.009

49.009

48.699

48.695 48.663

48.609

48.609

8.473

8.549 8.549

8.381

8.271

9.29

9.48

9.48

38.395

38.09 38.37

38.065

5.813

5.813

6.328

6.328

6.405 6.405

6.288

6.288 6.202

6.202

6.131

6.131

0.006

25.614

25.614

25.587

25.587

33.975

33.975

13.741

12.674

3.53 0.056

**Total** 35,714

350,752

332.764

349,752

3,685,794 3,685,794

3,685,397

3,685,397

3,614

8,843

8,893

210,501

89,245 170,386

170,386

170,386

170,386

149,932

117,797

117,309

113,468

113,075

113,075

112,868

112,546 112,442

112,250

182,390

182,390

182.090

182,090 182,081

182,081

181,933

181,933

110,472

110,949

110,260

110,052

110,758 1,250,515

1,250,515

1,242,618

1.242.514

1,241,708 1,240,318

1,240,318

10,982

11.080

11,080 10,862

10,720

10,708

10.922

10,922

598,322

593,569

598,223 593,470

26,505

26,505

28,857

28.857

29,206

29,206 28,675

28.675

28,283

28,283 27,958

27,958

19,210

19,210

19,190

19,190

425,137

425,137

171,950

158,602

44.170

707

30

Notice Period is 18 Septe	ember – 24 S	eptember 2022				Notice Period is 18 Septe	mber – 24 S	eptember 2022	
Effective Change Date	Stock Name	Buyer/ Seller Name [Classification]	Bought / (Sold) ['000]	No. of S After 1 ['00	rade	Effective Change Date	Stock Name	Buyer/ Seller Name [Classification]	Bought / (Sold) ['000]
			Total	Total	Held				Total
19 Sep 2022 - 19 Sep 2022 15 Sep 2022 - 15 Sep 2022	CYPARK	MR CHUNG CHEE YANG [SSH] MR CHUNG CHEE YANG [SSH]	500 10,184	47,184 46,684	8.013 7.928	21 Sep 2022 - 21 Sep 2022 20 Sep 2022 - 20 Sep 2022	INARI	MR LAU KEAN CHEONG [DIR/CEO] KUMPULAN WANG PERSARAAN (DIPERBADANKAN) [SSH]	-4,000 1,000
20 Sep 2022 - 20 Sep 2022	DAYANG	URUSHARTA JAMAAH SDN. BHD. [SSH]	-1,200	70,716	6.11	14 Sep 2022 - 14 Sep 2022	INARI	EMPLOYEES PROVIDENT FUND BOARD [SSH]	5
19 Sep 2022 - 19 Sep 2022	DAYANG	URUSHARTA JAMAAH SDN. BHD. [SSH]	-1,000	71,916	6.212	15 Sep 2022 - 15 Sep 2022	INARI	KUMPULAN WANG PERSARAAN (DIPERBADANKAN) [SSH]	1,000
15 Sep 2022 - 15 Sep 2022	DAYANG	URUSHARTA JAMAAH SDN. BHD. [SSH]	-1,000	72,916	6.298	20 Sep 2022 - 20 Sep 2022	IOIPG	MR LEE YEOW SENG [DIR/CEO]	397
14 Sep 2022 - 14 Sep 2022	DAYANG	URUSHARTA JAMAAH SDN. BHD. [SSH]	-1,000	73,916	6.384	20 Sep 2022 - 20 Sep 2022	IOIPG	MR LEE YEOW SENG [SSH]	397
13 Sep 2022 - 13 Sep 2022	DAYANG	URUSHARTA JAMAAH SDN. BHD. [SSH]	-1,000	74,916	6.471	19 Sep 2022 - 19 Sep 2022	IOIPG	MR LEE YEOW SENG [DIR/CEO]	35
15 Sep 2022 - 15 Sep 2022	DLADY	AMANAHRAYA TRUSTEES BERHAD - AMANAH SAHAM BUMIPUTERA [SSH]	1	5,024	7.85	19 Sep 2022 - 19 Sep 2022	IOIPG	MR LEE YEOW SENG [SSH]	35
14 Sep 2022 - 14 Sep 2022	DLADY	AMANAHRAYA TRUSTEES BERHAD - AMANAH SAHAM	1	5,023	7.849	15 Sep 2022 - 15 Sep 2022	IWCITY	MR LIM CHEN HERNG [DIR/CEO]	308
		BUMIPUTERA [SSH]				20 Sep 2022 - 20 Sep 2022	JADEM	DATO SRI CHONG WEI CHUAN [DIR/CEO]	-100
21 Sep 2022 - 21 Sep 2022	DPHARMA	YAYASAN PELABURAN BUMIPUTRA [SSH]	900	403,997	42.426	12 Sep 2022 - 12 Sep 2022	JADEM	DATO SRI CHONG WEI CHUAN [DIR/CEO]	-1,150
21 Sep 2022 - 21 Sep 2022	DPHARMA	PERMODALAN NASIONAL BERHAD [SSH]	900	403,997	42.426	19 Sep 2022 - 19 Sep 2022	KAREX	MADAM GOH AI NOI [SSH]	141
13 Sep 2022 - 13 Sep 2022	DPHARMA	EMPLOYEES PROVIDENT FUND BOARD [SSH]	156	91,971	9.658	15 Sep 2022 - 15 Sep 2022	KENANGA	TAN SRI DATO' PADUKA TENGKU NOOR ZAKIAH BINTI TENGKU ISMAIL [SSH]	100
14 Sep 2022 - 14 Sep 2022	DRBHCOM	EMPLOYEES PROVIDENT FUND BOARD [SSH]	-153	205,299	10.619	20 Sep 2022 - 20 Sep 2022	KERJAYA	EMPLOYEES PROVIDENT FUND BOARD [SSH]	93
13 Sep 2022 - 13 Sep 2022	DRBHCOM	EMPLOYEES PROVIDENT FUND BOARD [SSH]	-402	205,453	10.627	20 Sep 2022 - 21 Sep 2022	KFIMA	PUAN ROZANA ZETI BINTI BASIR [SSH]	102
14 Sep 2022 - 15 Sep 2022 14 Sep 2022 - 15 Sep 2022	DSONIC	ENCIK SAFIAN BIN MOHD YUNUS [DIR/CEO]	-1,550	432,681 432,681	15.106 15.106	20 Sep 2022 - 21 Sep 2022	KFIMA	PUAN ROZANA ZETI BINTI BASIR [DIR/CEO]	102
23 Sep 2022 - 23 Sep 2022	DSON-	ENCIK SAFIAN BIN MOHD YUNUS [SSH] DATO' WAN MOHD SAFIAIN BIN WAN HASAN [DIR/CEO]	20	432,001	0.003	20 Sep 2022 - 21 Sep 2022	KFIMA	DR ROSHAYATI BINTI BASIR [SSH]	102
20 060 2022 - 20 060 2022	IC-WA		20		0.000	20 Sep 2022 - 21 Sep 2022	KFIMA	DATIN ROZILAWATI BINTI HAJI BASIR [DIR/CEO]	102
09 Sep 2022 - 09 Sep 2022	ECOFIRS	MR TAN YOU TIONG [SSH]	200	162,894	13.931	20 Sep 2022 - 21 Sep 2022	KFIMA	BHR ENTERPRISE SDN BHD [SSH]	102
09 Sep 2022 - 09 Sep 2022	ECOFIRS	MADAM YEOH SIOK CHOO [SSH]	200	79,894	6.833	14 Sep 2022 - 19 Sep 2022	ККВ	DATO SRI KHO KAK BENG [DIR/CEO]	33
20 Sep 2022 - 20 Sep 2022	ECONBHD	EMPLOYEES PROVIDENT FUND BOARD [SSH]	87	120,265	8.484	14 Sep 2022 - 19 Sep 2022	ККВ	DATO SRI KHO KAK BENG [SSH]	33
19 Sep 2022 - 19 Sep 2022	ECONBHD	EMPLOYEES PROVIDENT FUND BOARD [SSH]	838	120,178	8.478	14 Sep 2022 - 19 Sep 2022	ККВ	MADAM KHO POH LIN [DIR/CEO]	33
15 Sep 2022 - 15 Sep 2022	ECONBHD	EMPLOYEES PROVIDENT FUND BOARD [SSH]	125	119,340	8.419	14 Sep 2022 - 19 Sep 2022	ККВ	MR KHO POK TONG [DIR/CEO]	33
14 Sep 2022 - 14 Sep 2022	ECONBHD	EMPLOYEES PROVIDENT FUND BOARD [SSH]	37	119,214	8.41	14 Sep 2022 - 19 Sep 2022	ККВ	MR KHO POK TONG [SSH]	33
13 Sep 2022 - 13 Sep 2022	ECONBHD	EMPLOYEES PROVIDENT FUND BOARD [SSH]	-269	119,178	8.408	14 Sep 2022 - 19 Sep 2022	ККВ	MADAM KHO POH LIN [SSH]	33 33
22 Sep 2022 - 22 Sep 2022	ENGKAH	MR EWE ENG KAH [SSH]	5	55,673	47.14	14 Sep 2022 - 19 Sep 2022		DATIN SRI LIEW MOI FAH [SSH]	
22 Sep 2022 - 22 Sep 2022	ENGKAH	MR EWE ENG KAH [DIR/CEO]	5	55,673	47.14	14 Sep 2022 - 19 Sep 2022	ккв ккв	MADAM KHO POH JOO [SSH]	33 33
22 Sep 2022 - 22 Sep 2022	ENGKAH F&N	MADAM NEOH LAY HWA [SSH]	5 14	55,673	47.14 13.262	14 Sep 2022 - 19 Sep 2022 20 Sep 2022 - 20 Sep 2022	KLCC	KHO KAK BENG HOLDING COMPANY SDN. BHD. [SSH] EMPLOYEES PROVIDENT FUND BOARD [SSH]	300
20 Sep 2022 - 20 Sep 2022 15 Sep 2022 - 15 Sep 2022	F&N	EMPLOYEES PROVIDENT FUND BOARD [SSH] EMPLOYEES PROVIDENT FUND BOARD [SSH]	41	48,643 48,629	13.258	20 Sep 2022 - 20 Sep 2022	KLCC	EMPLOYEES PROVIDENT FUND BOARD [SSH]	300
14 Sep 2022 - 14 Sep 2022	F&N	EMPLOYEES PROVIDENT FUND BOARD [SSH]	40	48,588	13.247	19 Sep 2022 - 19 Sep 2022	KLCC	EMPLOYEES PROVIDENT FUND BOARD [SSH]	10
21 Sep 2022 - 21 Sep 2022	FAJAR	DATUK SERI LAU KUAN KAM [DIR/CEO]	190	35,451	4.78	19 Sep 2022 - 19 Sep 2022	KLCC	EMPLOYEES PROVIDENT FUND BOARD [SSH]	10
19 Sep 2022 - 19 Sep 2022	FAJAR	DATUK SERI LAU KUAN KAM [DIR/CEO]	100	35,261	4.754	14 Sep 2022 - 14 Sep 2022	KLCC	EMPLOYEES PROVIDENT FUND BOARD [SSH]	148
23 Sep 2022 - 23 Sep 2022	FFB	MR LOI TUAN EE [SSH]	508	835,806	44.985	14 Sep 2022 - 14 Sep 2022	KLCC	EMPLOYEES PROVIDENT FUND BOARD [SSH]	148
23 Sep 2022 - 23 Sep 2022	FFB	MR LOI TUAN EE [DIR/CEO]	508	835,806	44.985	13 Sep 2022 - 13 Sep 2022	KLCC	EMPLOYEES PROVIDENT FUND BOARD [SSH]	280
19 Sep 2022 - 19 Sep 2022	FFB	EMPLOYEES PROVIDENT FUND BOARD [SSH]	42	116,964	6.295	13 Sep 2022 - 13 Sep 2022	KLCC	EMPLOYEES PROVIDENT FUND BOARD [SSH]	280
15 Sep 2022 - 15 Sep 2022	FFB	EMPLOYEES PROVIDENT FUND BOARD [SSH]	344	116,922	6.293	20 Sep 2022 - 20 Sep 2022	KLK	EMPLOYEES PROVIDENT FUND BOARD [SSH]	-477
14 Sep 2022 - 14 Sep 2022	FFB	EMPLOYEES PROVIDENT FUND BOARD [SSH]	600	116,579	6.275	19 Sep 2022 - 19 Sep 2022	KLK	EMPLOYEES PROVIDENT FUND BOARD [SSH]	689
13 Sep 2022 - 13 Sep 2022	FFB	EMPLOYEES PROVIDENT FUND BOARD [SSH]	100	115,979	6.242	15 Sep 2022 - 15 Sep 2022	KLK	EMPLOYEES PROVIDENT FUND BOARD [SSH]	208
19 Sep 2022 - 21 Sep 2022	FIAMMA	MR NGO WEE BIN [SSH]	-10,000	48,388	9.519	14 Sep 2022 - 14 Sep 2022	KLK	EMPLOYEES PROVIDENT FUND BOARD [SSH]	-705
22 Sep 2022 - 22 Sep 2022	GAMUDA	KUMPULAN WANG PERSARAAN (DIPERBADANKAN) [KWAP]	-2,045	191,017	7.37	13 Sep 2022 - 13 Sep 2022	KLK	EMPLOYEES PROVIDENT FUND BOARD [SSH]	-565
20 Sep 2022 - 20 Sep 2022	GAMUDA	[SSH] EMPLOYEES PROVIDENT FUND BOARD (EPF BOARD) [SSH]	-111	371,957	14.36	15 Sep 2022 - 15 Sep 2022	KOSSAN	TAN SRI DATO' LIM KUANG SIA [SSH]	1,000
21 Sep 2022 - 21 Sep 2022	GAMUDA	KUMPULAN WANG PERSARAAN (DIPERBADANKAN) [KWAP]	-105	193,061	7.45	15 Sep 2022 - 15 Sep 2022	KOSSAN	TAN SRI DATO' LIM KUANG SIA [DIR/CEO]	1,000
	GAMODA	[SSH]	100	150,001	7.40	15 Sep 2022 - 15 Sep 2022	KOSSAN	MR LIM KUANG WANG [SSH]	1,000
19 Sep 2022 - 19 Sep 2022	GAMUDA	EMPLOYEES PROVIDENT FUND BOARD (EPF BOARD) [SSH]	591	372,068	14.36	15 Sep 2022 - 15 Sep 2022	KOSSAN	MR LIM KUANG YONG [SSH]	1,000
20 Sep 2022 - 20 Sep 2022	GAMUDA	KUMPULAN WANG PERSARAAN (DIPERBADANKAN) [KWAP] [SSH]	-1,062	193,166	7.46	15 Sep 2022 - 15 Sep 2022	KOSSAN	MR LIM LENG BUNG [SSH]	1,000
15 Sep 2022 - 15 Sep 2022	GAMUDA	EMPLOYEES PROVIDENT FUND BOARD (EPF BOARD) [SSH]	796	371,477	14.34	15 Sep 2022 - 15 Sep 2022	KOSSAN	KOSSAN HOLDINGS (M) SDN BHD [SSH]	1,000
19 Sep 2022 - 19 Sep 2022	GAMUDA	KUMPULAN WANG PERSARAAN (DIPERBADANKAN) [KWAP]	-2,725	194,228	7.5	15 Sep 2022 - 15 Sep 2022	KOSSAN	ESTATE OF LATE MR LIM KWAN HWA [SSH]	1,000
		[SSH]				22 Sep 2022 - 22 Sep 2022 21 Sep 2022 - 22 Sep 2022	KSSC KSSC	DR LIM PANG KIAM [SSH] MR YAP CHEE KHENG [SSH]	120 158
14 Sep 2022 - 14 Sep 2022	GAMUDA	EMPLOYEES PROVIDENT FUND BOARD (EPF BOARD) [SSH]	869	370,680	14.31	21 Sep 2022 - 22 Sep 2022 21 Sep 2022 - 22 Sep 2022	KSSC	MR YAP CHEE KHENG [JIR/CEO]	158
15 Sep 2022 - 15 Sep 2022	GAMUDA	KUMPULAN WANG PERSARAAN (DIPERBADANKAN) [KWAP] [SSH]	-2,000	196,953	7.6	20 Sep 2022 - 21 Sep 2022	KSSC	DR LIM PANG KIAM [SSH]	142
13 Sep 2022 - 13 Sep 2022	GAMUDA	EMPLOYEES PROVIDENT FUND BOARD (EPF BOARD) [SSH]	885	369,812	14.27	19 Sep 2022 - 19 Sep 2022	KSSC	DR LIM PANG KIAM [SSH]	12
20 Sep 2022 - 20 Sep 2022	GASMSIA	LEMBAGA TABUNG HAJI [SSH]	-300	91,536	7.129	15 Sep 2022 - 15 Sep 2022	KSSC	DR LIM PANG KIAM [SSH]	106
15 Sep 2022 - 15 Sep 2022	GASMSIA	LEMBAGA TABUNG HAJI [SSH]	-500	91,836	7.153	14 Sep 2022 - 15 Sep 2022	KSSC	MR YAP CHEE KHENG [DIR/CEO]	60
22 Sep 2022 - 22 Sep 2022	GCAP	MR LEE POH HIN [SSH]	55	32,514	10.138	14 Sep 2022 - 15 Sep 2022	KSSC	MR YAP CHEE KHENG [SSH]	60
19 Sep 2022 - 19 Sep 2022	GHLSYS	MR LOH WEE HIAN [DIR/CEO]	10,540	112,704	9.874	19 Sep 2022 - 20 Sep 2022	LBS	TAN SRI DATO' SRI LIM HOCK SAN JP [DIR/CEO]	99
19 Sep 2022 - 19 Sep 2022	GHLSYS	MR LOH WEE HIAN [SSH]	10,540	112,704	9.874	19 Sep 2022 - 20 Sep 2022	LBS	TAN SRI DATO' SRI LIM HOCK SAN JP [SSH]	99
22 Sep 2022 - 23 Sep 2022	GTRONIC	MR NG KWENG CHONG [DIR/CEO]	8	39,670	5.92	15 Sep 2022 - 15 Sep 2022	LBS	TAN SRI DATO' SRI LIM HOCK SAN JP [DIR/CEO]	40
19 Sep 2022 - 21 Sep 2022	GTRONIC	MR NG KWENG CHONG [DIR/CEO]	12	39,662	5.92	15 Sep 2022 - 15 Sep 2022	LBS	TAN SRI DATO' SRI LIM HOCK SAN JP [SSH]	40
20 Sep 2022 - 20 Sep 2022	GUH	DATUK SERI KENNETH H'NG BAK TEE [DIR/CEO]	400	3,341	1.193	21 Sep 2022 - 21 Sep 2022	LGMS	UBS AG [SSH]	-2,352
15 Sep 2022 - 15 Sep 2022	GUH	DATUK SERI KENNETH H'NG BAK TEE [DIR/CEO]	361	2,941	1.05	21 Sep 2022 - 21 Sep 2022	LGMS	UBS GROUP AG [SSH]	-2,352
21 Sep 2022 - 21 Sep 2022	HCK-WA	TAN SRI HII CHII KOK [DIR/CEO]	-12,000	82,738	46.27	20 Sep 2022 - 20 Sep 2022	LGMS	UBS GROUP AG [SSH]	-349
19 Sep 2022 - 19 Sep 2022	HEXTAR	MADAM LEE CHOOI KENG [DIR/CEO]	-93	1,397	0.109	20 Sep 2022 - 20 Sep 2022	LGMS	UBS AG [SSH]	-349
20 Sep 2022 - 20 Sep 2022	HLBANK	EMPLOYEES PROVIDENT FUND BOARD [SSH]	21	217,158	10.407	19 Sep 2022 - 19 Sep 2022	LGMS	UBS GROUP AG [SSH]	530
19 Sep 2022 - 19 Sep 2022		EMPLOYEES PROVIDENT FUND BOARD [SSH]	-219	217,137	10.406	19 Sep 2022 - 19 Sep 2022	LGMS	UBS AG [SSH]	530
15 Sep 2022 - 15 Sep 2022		EMPLOYEES PROVIDENT FUND BOARD [SSH]	-402	217,356	10.417	15 Sep 2022 - 15 Sep 2022	LGMS	UBS AG [SSH]	392
14 Sep 2022 - 14 Sep 2022 13 Sep 2022 - 13 Sep 2022	HLBANK	EMPLOYEES PROVIDENT FUND BOARD [SSH] EMPLOYEES PROVIDENT FUND BOARD [SSH]	-108 -720	217,757 217,865	10.436 10.441	15 Sep 2022 - 15 Sep 2022	LGMS	UBS GROUP AG [SSH]	392
13 Sep 2022 - 13 Sep 2022 19 Sep 2022 - 19 Sep 2022	IBHD-PA	TAN SRI LIM KIM HONG [SSH]	20	602,226	83.592	14 Sep 2022 - 14 Sep 2022	LGMS	UBS GROUP AG [SSH]	325
19 Sep 2022 - 19 Sep 2022 19 Sep 2022 - 19 Sep 2022	IBHD-PA	TAN SRI LIM KIM HONG [SSH]	20	602,226	83.592	14 Sep 2022 - 14 Sep 2022	LGMS	UBS AG [SSH]	325
19 Sep 2022 - 19 Sep 2022	IGBREIT	EMPLOYEES PROVIDENT FUND BOARD ("EPF BOARD") [SSH]	344	413,197	11.532	13 Sep 2022 - 13 Sep 2022	LGMS	UBS GROUP AG [SSH]	-269
15 Sep 2022 - 15 Sep 2022	IGBREIT	EMPLOYEES PROVIDENT FUND BOARD ("EPF BOARD") [SSH]	150	412,853	11.522	13 Sep 2022 - 13 Sep 2022	LGMS		-269
14 Sep 2022 - 14 Sep 2022	IGBREIT	EMPLOYEES PROVIDENT FUND BOARD ("EPF BOARD") [SSH]	575	412,704	11.518	21 Sep 2022 - 21 Sep 2022		PUAN NAZLI BINTI MOHD KHIR JOHARI [DIR/CEO]	-30
13 Sep 2022 - 13 Sep 2022	IGBREIT	EMPLOYEES PROVIDENT FUND BOARD ("EPF BOARD") [SSH]	579	412,129	11.502	21 Sep 2022 - 21 Sep 2022	MALPAC	MR LIM HONG LIANG [DIR/CEO]	20
20 Sep 2022 - 20 Sep 2022	інн	EMPLOYEES PROVIDENT FUND BOARD [SSH]	2,482	849,900	9.651	21 Sep 2022 - 21 Sep 2022	MALPAC	MR LIM HONG LIANG [SSH]	20 35
19 Sep 2022 - 19 Sep 2022	інн	EMPLOYEES PROVIDENT FUND BOARD [SSH]	474	847,418	9.623	19 Sep 2022 - 19 Sep 2022 19 Sep 2022 - 19 Sep 2022	MALPAC	MR LIM HONG LIANG [SSH] MR LIM HONG LIANG [DIR/CEO]	35
15 Sep 2022 - 15 Sep 2022	інн	EMPLOYEES PROVIDENT FUND BOARD [SSH]	-89	846,944	9.618	21 Sep 2022 - 21 Sep 2022	MATRIX	DATO' SERI LEE TIAN HOCK [DIR/CEO]	88,720
14 Sep 2022 - 14 Sep 2022	інн	EMPLOYEES PROVIDENT FUND BOARD [SSH]	851	847,034	9.619	21 Sep 2022 - 21 Sep 2022 21 Sep 2022 - 21 Sep 2022	MATRIX	DATO SERI LEE TIAN HOCK [DIA/GEO]	88,720
13 Sep 2022 - 13 Sep 2022	інн	EMPLOYEES PROVIDENT FUND BOARD [SSH]	2,932	846,182	9.609	21 Sep 2022 - 21 Sep 2022	MATRIX	DATIN SERI YONG CHOU LIAN [SSH]	55,977
20 Sep 2022 - 20 Sep 2022	IJM	URUSHARTA JAMAAH SDN BHD [SSH]	36	216,177	6.135	21 Sep 2022 - 21 Sep 2022	MATRIX	SHINING TERM SDN BHD [SSH]	37,500
19 Sep 2022 - 19 Sep 2022	IJM	URUSHARTA JAMAAH SDN BHD [SSH]	4	216,141	6.133	21 Sep 2022 - 21 Sep 2022	MATRIX	HO KONG SOON [DIR/CEO]	13,081
15 Sep 2022 - 15 Sep 2022	IJM	URUSHARTA JAMAAH SDN BHD [SSH]	4	216,137	6.133	21 Sep 2022 - 21 Sep 2022	MATRIX	DATO' HON CHOON KIM [DIR/CEO]	104

Disclaimer: The Information in Insider Activity is extracted from www.shareinvestor.com/fundamental/insider trades. The information on this page is provided as a service to readers. It does not constitute financial advice and/or any investment recommendations. We assume no liability for damages resulting from or arising out of the use of such information. Whilst every effort is made to ensure accuracy, the information presented is not the official record of shareholder filings. Readers are advised to read the original filings on the Bursa Malaysia website at www.bursamalaysia.com

Notice Period is 18 September – 24 September 2022

Notice Period is 18 September – 24 September 2022

Invest |33

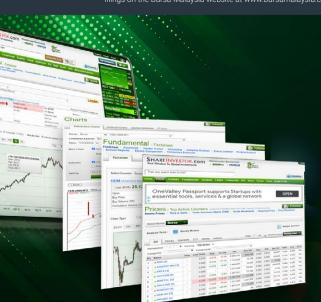
Effective Change Date	Stock Name	eptember 2022 Buyer/ Seller Name [Classification]	Bought / (Sold) ['000]	No. of Shares After Trade		Notice Period is 18 Septe	Stock Name	Buyer/ Seller Name [Classification]	Bought / (Sold) ['000]	No. of S After T ['00	Гrade
	e		Total	Total	% Held		isanie		Total	Total	% Held
21 Sep 2022 - 21 Sep 2022	MAYBANK	AMANAHRAYA TRUSTEES BERHAD - AMANAH SAHAM BUMIPUTERA [SSH]	3,184	3,885,803	32.463	13 Sep 2022 - 15 Sep 2022 09 Sep 2022 - 09 Sep 2022	PELIKAN PESTECH	MR LOO HOOI KEAT [SSH] MR LIM AH HOCK [DIR/CEO]	470 -123	103,369 324,247	17.137 32.933
20 Sep 2022 - 20 Sep 2022	MAYBANK	EMPLOYEES PROVIDENT FUND BOARD [SSH]	-6,000	1,536,743	12.838	09 Sep 2022 - 09 Sep 2022	PESTECH	MR LIM AH HOCK [SH]	-123	324,247	32.933
20 Sep 2022 - 20 Sep 2022	MAYBANK	AMANAHRAYA TRUSTEES BERHAD - AMANAH SAHAM BUMIPUTERA [SSH]	6,250	3,882,619	32.436	22 Sep 2022 - 22 Sep 2022	PETGAS	KUMPULAN WANG PERSARAAN (DIPERBADANKAN) [SSH]	-10,000	197,267	9.969
19 Sep 2022 - 19 Sep 2022 15 Sep 2022 - 15 Sep 2022	MAYBANK MAYBANK	EMPLOYEES PROVIDENT FUND BOARD [SSH] EMPLOYEES PROVIDENT FUND BOARD [SSH]	1,804 -4,000	1,542,743 1,540,939	12.888 12.873	20 Sep 2022 - 20 Sep 2022 19 Sep 2022 - 19 Sep 2022	PETGAS	EMPLOYEES PROVIDENT FUND BOARD [SSH] EMPLOYEES PROVIDENT FUND BOARD [SSH]	-155 103	276,320 276,476	13.965 13.972
14 Sep 2022 - 14 Sep 2022	MAYBANK	EMPLOYEES PROVIDENT FUND BOARD [SSH]	-4,153	1,544,939	12.907	14 Sep 2022 - 14 Sep 2022	PETGAS	EMPLOYEES PROVIDENT FUND BOARD [SSH]	700	276,372	13.967
13 Sep 2022 - 13 Sep 2022	MAYBANK	EMPLOYEES PROVIDENT FUND BOARD [SSH]	-2,494	1,549,091	12.941	13 Sep 2022 - 13 Sep 2022	PETGAS	EMPLOYEES PROVIDENT FUND BOARD [SSH]	221	275,672	13.932
20 Sep 2022 - 20 Sep 2022 19 Sep 2022 - 19 Sep 2022	MBMR MBMR	EMPLOYEES PROVIDENT FUND BOARD [SSH] EMPLOYEES PROVIDENT FUND BOARD [SSH]	-36 -15	38,960 38,996	9.967 9.976	15 Sep 2022 - 15 Sep 2022 20 Sep 2022 - 20 Sep 2022	PGB PPB	MR KONG TECK FONG [SSH] EMPLOYEES PROVIDENT FUND BOARD [SSH]	900 -618	171,950 151,256	28.453 10.632
15 Sep 2022 - 15 Sep 2022	MBMR	EMPLOYEES PROVIDENT FUND BOARD [SSH]	-39	39,011	9.98	19 Sep 2022 - 19 Sep 2022	РРВ	EMPLOYEES PROVIDENT FUND BOARD [SSH]	-312	151,874	10.676
14 Sep 2022 - 14 Sep 2022	MBMR	EMPLOYEES PROVIDENT FUND BOARD [SSH]	4	39,049	9.99	15 Sep 2022 - 15 Sep 2022	РРВ	EMPLOYEES PROVIDENT FUND BOARD [SSH]	-554	152,186	10.698
13 Sep 2022 - 13 Sep 2022 12 Sep 2022 - 12 Sep 2022	MBMR	EMPLOYEES PROVIDENT FUND BOARD [SSH] EMPLOYEES PROVIDENT FUND BOARD [SSH]	-12 22	39,045 39,057	9.989 9.992	14 Sep 2022 - 14 Sep 2022 13 Sep 2022 - 13 Sep 2022	PPB PPB	EMPLOYEES PROVIDENT FUND BOARD [SSH] EMPLOYEES PROVIDENT FUND BOARD [SSH]	-392 -730	152,740 153,132	10.737 10.764
21 Sep 2022 - 21 Sep 2022	MFLOUR	MR TEH WEE CHYE [SSH]	1,625	187,782	18.41	25 Aug 2022 - 26 Aug 2022	PTRANS	DATIN SRI LIM SOW KENG [SSH]	-33,673	216,922	31.029
21 Sep 2022 - 21 Sep 2022	MFLOUR	MR TEH WEE CHYE [DIR/CEO]	1,625	187,782	18.41	20 Sep 2022 - 20 Sep 2022	QL	EMPLOYEES PROVIDENT FUND BOARD [SSH]	-2,502	133,381	5.481
21 Sep 2022 - 21 Sep 2022 21 Sep 2022 - 21 Sep 2022	MFLOUR	MR TEH WEE CHYE [DIR/CEO] MR TEH WEE CHYE [DIR/CEO]	500 1,225	49,287 36,891	45.02 26.99	13 Sep 2022 - 13 Sep 2022 21 Sep 2022 - 21 Sep 2022	QL RCECAP	EMPLOYEES PROVIDENT FUND BOARD [SSH] TAN SRI AZMAN HASHIM [SSH]	-998 19	135,883 428,338	5.584 58.486
21 Sep 2022 - 21 Sep 2022	MISC	KUMPULAN WANG PERSARAAN (DIPERBADANKAN) (KWAP)	14	240,161	5.38	21 Sep 2022 - 21 Sep 2022	RCECAP	CLEAR GOAL SDN BHD [SSH]	19	392,942	53.653
19 Sep 2022 - 19 Sep 2022	MISC	[SSH] EMPLOYEES PROVIDENT FUND BOARD [SSH]	500	569,633	12.76	21 Sep 2022 - 21 Sep 2022	RCECAP	AMCORP GROUP BERHAD [SSH]	19	392,942	53.653
15 Sep 2022 - 15 Sep 2022	MISC	EMPLOYEES PROVIDENT FUND BOARD [SSH]	-2	569,133	12.75	21 Sep 2022 - 21 Sep 2022 19 Sep 2022 - 19 Sep 2022	RCECAP	CEMPAKA EMPAYAR SDN BHD [SSH] TAN SRI AZMAN HASHIM [SSH]	19 57	392,942 428,319	53.653 58.483
13 Sep 2022 - 13 Sep 2022	MISC	EMPLOYEES PROVIDENT FUND BOARD [SSH]	-422	569,135	12.75	19 Sep 2022 - 19 Sep 2022	RCECAP	CEMPAKA EMPAYAR SDN BHD [SSH]	57	392,923	53.65
19 Sep 2022 - 19 Sep 2022 19 Sep 2022 - 19 Sep 2022	MRDIY MRDIY	CREADOR II LLC [SSH] HYPTIS LIMITED [SSH]	-124,500 -124,500	694,454 694,454	7.367 7.367	19 Sep 2022 - 19 Sep 2022	RCECAP	CLEAR GOAL SDN BHD [SSH]	57	392,923	53.65
19 Sep 2022 - 19 Sep 2022	MRDIY	CREADOR III L.P. [SSH]	-124,500	694,454	7.367	19 Sep 2022 - 19 Sep 2022 15 Sep 2022 - 15 Sep 2022	RCECAP	AMCORP GROUP BERHAD [SSH] TAN SRI AZMAN HASHIM [SSH]	57 25	392,923 428,262	53.65 58.476
13 Sep 2022 - 13 Sep 2022	MTRONIC	SANICHI TECHNOLOGY BERHAD [SSH]	-84,000	114,167	7.457	15 Sep 2022 - 15 Sep 2022	RCECAP	CLEAR GOAL SDN BHD [SSH]	25	392,866	53.642
15 Sep 2022 - 19 Sep 2022 15 Sep 2022 - 19 Sep 2022	MUDA MUDA	DATUK WIRA LIM CHIUN CHEONG [DIR/CEO] TAN SRI LIM GUAN TEIK [DIR/CEO]	37 37	129,343 129,343	42.401	15 Sep 2022 - 15 Sep 2022	RCECAP	CEMPAKA EMPAYAR SDN BHD [SSH]	25	392,866	53.642
15 Sep 2022 - 19 Sep 2022	MUDA	PUAN SRI TEOW SOOK INN @ TEO AH KIANG [SSH]	37	129,343	42.4	15 Sep 2022 - 15 Sep 2022 20 Sep 2022 - 20 Sep 2022	RCECAP	AMCORP GROUP BERHAD [SSH] ENCIK NOR AZZAM BIN ABDUL JALIL [DIR/CEO]	25 -10	392,866 120	53.642 0.025
15 Sep 2022 - 19 Sep 2022	MUDA	TAN SRI LIM GUAN TEIK [SSH]	37	129,343	42.4	20 Sep 2022 - 20 Sep 2022	RHBBANK	EMPLOYEES PROVIDENT FUND BOARD [SSH]	-344	1,755,422	41.676
15 Sep 2022 - 19 Sep 2022 21 Sep 2022 - 21 Sep 2022	MUDA MYEG	DATUK WIRA LIM CHIUN CHEONG [SSH] MR WONG THEAN SOON [DIR/CEO]	37 19,392	129,343 2,325,572	42.401 31.23	21 Sep 2022 - 21 Sep 2022	RHBBANK	KUMPULAN WANG PERSARAAN (DIPERBADANKAN) [SSH]	500	223,350	5.303
21 Sep 2022 - 21 Sep 2022	MYEG	MR WONG THEAN SOON [SSH]	19,392	2,325,572	31.23	19 Sep 2022 - 19 Sep 2022 19 Sep 2022 - 19 Sep 2022	RHBBANK RHBBANK	EMPLOYEES PROVIDENT FUND BOARD [SSH] KUMPULAN WANG PERSARAAN (DIPERBADANKAN) [SSH]	-2,305 500	1,755,766 222,850	41.684 5.291
20 Sep 2022 - 20 Sep 2022	MYEG	EMPLOYEES PROVIDENT FUND BOARD [SSH]	600	457,430	6.143	14 Sep 2022 - 14 Sep 2022	RHBBANK	EMPLOYEES PROVIDENT FUND BOARD [SSH]	-1,297	1,758,070	41.739
15 Sep 2022 - 15 Sep 2022 20 Sep 2022 - 20 Sep 2022	MYEG MYEG	EMPLOYEES PROVIDENT FUND BOARD [SSH] ASIA INTERNET HOLDINGS SDN. BHD. [SSH]	868 -34,000	456,830 1,329,474	6.191 18.021	15 Sep 2022 - 15 Sep 2022	RHBBANK	KUMPULAN WANG PERSARAAN (DIPERBADANKAN) [SSH]	-1,000	222,350	5.279
13 Sep 2022 - 13 Sep 2022	MYEG	EMPLOYEES PROVIDENT FUND BOARD [SSH]	4,424	455,962	6.178	13 Sep 2022 - 13 Sep 2022 21 Sep 2022 - 21 Sep 2022	RHBBANK SAPIND	EMPLOYEES PROVIDENT FUND BOARD [SSH] MR KOH KOK HOOI [SSH]	-1,012 1	1,759,367 5,308	41.77 7.293
21 Sep 2022 - 21 Sep 2022	MYNEWS	ABERDEEN ASSET MANAGEMENT PLC [SSH]	-599	34,396	5.042	20 Sep 2022 - 20 Sep 2022	SAPIND	MR KOH KOK HOOI [55H]	4	5,307	7.293
21 Sep 2022 - 21 Sep 2022	MYNEWS	ABRDN PLC (FORMERLY KNOWN AS STANDARD LIFE ABER- DEEN PLC) [SSH]	-599	34,396	5.042	22 Sep 2022 - 22 Sep 2022	SCGBHD	MR TUNG ENG HAI [SSH]	100	287,624	35.954
21 Sep 2022 - 21 Sep 2022	MYNEWS	ABRDN PLC (FORMERLY KNOWN AS STANDARD LIFE ABER- DEEN PLC) [SSH]	-599	34,396	5.042	22 Sep 2022 - 22 Sep 2022	SCGBHD SCGBHD	MR TUNG ENG HAI [DIR/CEO]	100	287,624 287,624	35.954 35.953
21 Sep 2022 - 21 Sep 2022	MYNEWS	MR DANG TAI HOCK [DIR/CEO]	300	399,152	58.514	09 Aug 2022 - 22 Sep 2022 23 Sep 2022 - 23 Sep 2022	SCIB	MADAM OOI GAIK BEE [SSH] ENCIK NOOR AZRI BIN DATO' SRI NOOR AZERAI [DIR/CEO]	2,100 100	2,400	0.412
21 Sep 2022 - 21 Sep 2022 21 Sep 2022 - 21 Sep 2022	MYNEWS MYNEWS	MR DANG TAI WEN [SSH] MR DANG TAI LUK [SSH]	300 300	399,152 399,152	58.513 58.513	21 Sep 2022 - 21 Sep 2022	SEG	SMARTUNI 1 LTD [SSH]	-13,800	842,460	68.753
21 Sep 2022 - 21 Sep 2022 21 Sep 2022 - 21 Sep 2022	MYNEWS	MR DANG TAI HOCK [SSH]	300	399,152	58.514	21 Sep 2022 - 21 Sep 2022 21 Sep 2022 - 21 Sep 2022	SEG SEG	NAVIS CAPITAL PARTNERS LIMITED [SSH] TAN SRI HII CHII KOK @ HII CHEE KOK [DIR/CEO]	-13,800 -13,800	842,460 842,460	68.753 68.753
21 Sep 2022 - 21 Sep 2022	MYNEWS	MR DANG TAI LUK [DIR/CEO]	300	399,152	58.513	21 Sep 2022 - 21 Sep 2022 21 Sep 2022 - 21 Sep 2022	SEG	DATO' SRI NICHOLAS RUPERT HEYLETT BLOY [SSH]	-13,800	842,460	68.753
19 Sep 2022 - 19 Sep 2022 19 Sep 2022 - 19 Sep 2022	MYNEWS MYNEWS	MR DANG TAI HOCK [DIR/CEO] MR DANG TAI WEN [SSH]	353 353	398,852 398,852	58.47 58.47	21 Sep 2022 - 21 Sep 2022	SEG	NAVIS GP INVESTMENT HOLDCO LTD [SSH]	-13,800	842,460	68.753
19 Sep 2022 - 19 Sep 2022	MYNEWS	MR DANG TAI LUK [SSH]	353	398,852	58.47	21 Sep 2022 - 21 Sep 2022 21 Sep 2022 - 21 Sep 2022	SEG SEG	PINNACLE HERITAGE SOLUTIONS SDN BHD [SSH] TAN SRI HII CHII KOK @ HII CHEE KOK [SSH]	-13,800	842,460 842,460	68.753 68.753
19 Sep 2022 - 19 Sep 2022	MYNEWS	MR DANG TAI LUK [DIR/CEO]	353	398,852	58.47	21 Sep 2022 - 21 Sep 2022	SEG	RODNEY CHADWICK MUSE [SSH]	-13,800	842,460	68.753
19 Sep 2022 - 19 Sep 2022	MYNEWS NESTLE	MR DANG TAI HOCK [SSH]	353 14	398,852 21,055	58.47 8.979	21 Sep 2022 - 21 Sep 2022	SEG	HAL TRUST [SSH]	-13,800	842,460	68.753
20 Sep 2022 - 20 Sep 2022 19 Sep 2022 - 19 Sep 2022	NESTLE	EMPLOYEES PROVIDENT FUND BOARD [SSH] EMPLOYEES PROVIDENT FUND BOARD [SSH]	14	21,055	8.979	21 Sep 2022 - 21 Sep 2022	SEG	NAVIS ASIA FUND VI G.P. LTD [SSH]	-13,800	842,460	68.753
15 Sep 2022 - 15 Sep 2022	NESTLE	EMPLOYEES PROVIDENT FUND BOARD [SSH]	99	21,029	8.967	21 Sep 2022 - 21 Sep 2022 21 Sep 2022 - 21 Sep 2022	SEG SEG	HAL INVESTMENTS (ASIA) LTD [SSH] DATO' SRI NICHOLAS RUPERT HEYLETT BLOY [DIR/CEO]	-13,800 -13,800	842,460 842,460	68.753 68.753
14 Sep 2022 - 14 Sep 2022	NESTLE	EMPLOYEES PROVIDENT FUND BOARD [SSH]	34	20,929	8.925	21 Sep 2022 - 21 Sep 2022	SEG	HAL HOLDING N.V. [SSH]	-13,800	842,460	68.753
13 Sep 2022 - 13 Sep 2022 19 Sep 2022 - 19 Sep 2022	NESTLE NGGB	EMPLOYEES PROVIDENT FUND BOARD [SSH] DATO' GAN KONG HIOK [SSH]	-19 -1,200	20,896 154,404	8.911 19.7	21 Sep 2022 - 21 Sep 2022	SEG SERNKOU	RICHARD ELLETSON FOYSTON [SSH]	-13,800 1,780	842,460	68.753 29.725
20 Sep 2022 - 21 Sep 2022	NWP	DATO' SRI KEE SOON LING [SSH]	1,390	44,822	8.106	19 Sep 2022 - 19 Sep 2022 19 Sep 2022 - 19 Sep 2022	SERNKOU	MR LOW PENG SIAN @ CHUA PENG SIAN [SSH] MR LOW PENG SIAN @ CHUA PENG SIAN [DIR/CEO]	1,780	259,251 259,251	29.725
14 Sep 2022 - 15 Sep 2022 21 Sep 2022 - 21 Sep 2022	NWP ORNA	DATO' SRI KEE SOON LING [SSH] MR SAI AH SAI [SSH]	8,670 15	43,432 24,476	8.058 33.008	20 Sep 2022 - 20 Sep 2022	SHANG	ABRDN PLC (FORMERLY KNOWN AS STANDARD LIFE ABER- DEEN PLC) [SSH]	-33	32,731	7.439
21 Sep 2022 - 21 Sep 2022 21 Sep 2022 - 21 Sep 2022	ORNA	MR SAI AH SAI [SSH] MR SAI AH SAI [DIR/CEO]	15	24,476	33.008	20 Sep 2022 - 20 Sep 2022	SHANG	ABERDEEN ASSET MANAGEMENT PLC [SSH]	-33	32,731	7.439
21 Sep 2022 - 21 Sep 2022	ORNA	MR SAI HAN SIONG [SSH]	15	23,306	31.43	20 Sep 2022 - 20 Sep 2022	SHANG	ABRDN ASIA LIMITED (FORMERLY KNOWN AS ABERDEEN STANDARD INVESTMENTS (ASIA) LIMITED) [SSH]	-25	26,230	5.961
21 Sep 2022 - 21 Sep 2022 21 Sep 2022 - 21 Sep 2022	ORNA ORNA	MR SAI HAN SIONG [DIR/CEO] MR SAI CHIN HOCK [SSH]	15 15	23,306 22,709	31.43 30.625	15 Sep 2022 - 15 Sep 2022	SHANG	ABRDN PLC (FORMERLY KNOWN AS STANDARD LIFE ABER- DEEN PLC) [SSH]	-8	32,764	7.446
21 Sep 2022 - 21 Sep 2022 21 Sep 2022 - 21 Sep 2022	ORNA	INTISARI DELIMA SDN. BHD. [SSH]	15	22,709	30.625	15 Sep 2022 - 15 Sep 2022	SHANG	ABERDEEN ASSET MANAGEMENT PLC [SSH]	-8	32,764	7.446
21 Sep 2022 - 21 Sep 2022	ORNA	MR SAI CHIN HOCK [DIR/CEO]	15	22,709	30.625	14 Sep 2022 - 14 Sep 2022	SHANG	ABERDEEN ASSET MANAGEMENT PLC [SSH]	-30	32,773	7.448
21 Sep 2022 - 21 Sep 2022 21 Sep 2022 - 21 Sep 2022	PA PA	DATUK SERI LAU KUAN KAM [SSH] DATUK SERI LAU KUAN KAM [DIR/CEO]	200 200	88,281 88,281	6.381 6.381	14 Sep 2022 - 14 Sep 2022	SHANG	ABRDN PLC (FORMERLY KNOWN AS STANDARD LIFE ABER- DEEN PLC) [SSH]	-30	32,773	7.448
19 Sep 2022 - 21 Sep 2022	PA	DATUK SERI LAU KUAN KAM [SSH]	300	88,081	6.374	14 Sep 2022 - 14 Sep 2022	SHANG	ABRDN ASIA LIMITED (FORMERLY KNOWN AS ABERDEEN STANDARD INVESTMENTS (ASIA) LIMITED) [SSH]	-22	26,255	5.967
19 Sep 2022 - 19 Sep 2022	PA	DATUK SERI LAU KUAN KAM [DIR/CEO]	300	88,081	6.374	15 Sep 2022 - 15 Sep 2022	SIAB	DATO DR CHANG LIK SEAN [SSH]	-1,000	55,084	11.25
20 Sep 2022 - 20 Sep 2022 19 Sep 2022 - 19 Sep 2022	PBBANK PBBANK	EMPLOYEES PROVIDENT FUND BOARD [SSH] EMPLOYEES PROVIDENT FUND BOARD [SSH]	-2,660 -272	2,885,890 2,888,550	14.87 14.88	22 Sep 2022 - 22 Sep 2022 20 Sep 2022 - 20 Sep 2022	SIME	KUMPULAN WANG PERSARAAN (DIPERBADANKAN) [SSH] EMPLOYEES PROVIDENT FUND BOARD [SSH]	200 2,762	528,779 662,942	7.764 9.735
15 Sep 2022 - 15 Sep 2022	PBBANK	EMPLOYEES PROVIDENT FUND BOARD [SSH]	-272	2,888,550	14.88	19 Sep 2022 - 20 Sep 2022	SIME	EMPLOYEES PROVIDENT FUND BOARD [SSH]	588	660,180	9.735
14 Sep 2022 - 14 Sep 2022	PBBANK	EMPLOYEES PROVIDENT FUND BOARD [SSH]	-4,928	2,893,798	14.91	15 Sep 2022 - 15 Sep 2022	SIME	EMPLOYEES PROVIDENT FUND BOARD [SSH]	3,000	659,591	9.686
13 Sep 2022 - 13 Sep 2022	PBBANK PCHEM	EMPLOYEES PROVIDENT FUND BOARD [SSH] EMPLOYEES PROVIDENT FUND BOARD ("EPF BOARD") [SSH]	-7,058 -2,150	2,898,725 686,909	14.93 8.586	19 Sep 2022 - 19 Sep 2022	SIME	KUMPULAN WANG PERSARAAN (DIPERBADANKAN) [SSH]	400 -15	528,579 2,697,052	7.761 39.605
20 Sep 2022 - 20 Sep 2022 19 Sep 2022 - 19 Sep 2022	PCHEM	EMPLOYEES PROVIDENT FUND BOARD ("EPF BOARD") [SSH]	-2,150 1,227	689,059	8.586	14 Sep 2022 - 14 Sep 2022		BUMIPUTERA [SSH]		2,697,052	
15 Sep 2022 - 15 Sep 2022	PCHEM	EMPLOYEES PROVIDENT FUND BOARD ("EPF BOARD") [SSH]	1,908	687,832	8.598	14 Sep 2022 - 14 Sep 2022 13 Sep 2022 - 13 Sep 2022	SIME	EMPLOYEES PROVIDENT FUND BOARD [SSH] EMPLOYEES PROVIDENT FUND BOARD [SSH]	3,000 -45	656,591 617,421	9.642 9.078
14 Sep 2022 - 14 Sep 2022	PCHEM	EMPLOYEES PROVIDENT FUND BOARD ("EPF BOARD") [SSH]	3,250	685,924	8.574	20 Sep 2022 - 20 Sep 2022	SKPRES	KUMPULAN WANG PERSARAAN (DIPERBADANKAN) [SSH]	-45	131,590	8.422
13 Sep 2022 - 13 Sep 2022 19 Sep 2022 - 21 Sep 2022	PCHEM PELIKAN	EMPLOYEES PROVIDENT FUND BOARD ("EPF BOARD") [SSH] MR LOO HOOI KEAT [DIR/CEO]	-872 310	682,674 103,818	8.533 17.211	19 Sep 2022 - 19 Sep 2022	SKPRES	KUMPULAN WANG PERSARAAN (DIPERBADANKAN) [SSH]	-1,000	132,590	8.486
19 Sep 2022 - 21 Sep 2022	PELIKAN	MR LOO HOOI KEAT [SSH]	310	103,679	17.188	15 Sep 2022 - 15 Sep 2022 13 Sep 2022 - 13 Sep 2022	SKPRES SKPRES	KUMPULAN WANG PERSARAAN (DIPERBADANKAN) [SSH] EMPLOYEES PROVIDENT FUND BOARD [SSH]	-500 1,045	133,590 83,116	8.55 5.32
13 Sep 2022 - 15 Sep 2022	PELIKAN	MR LOO HOOI KEAT [DIR/CEO]	470	103,508	17.16	ion on this page is provided as a se			.,040	00,110	5.52

Disclaimer: The Information in Insider Activity is extracted from <u>www.shareinvestor.com/fundamental/insider trades</u>. The information on this page is provided as a service to readers. It does not constitute financial advice and/or any investment recommendations. We assume no liability for damages resulting from or arising out of the use of such information. Whilst every effort is made to ensure accuracy, the information presented is not the official record of shareholder filings. Readers are advised to read the original filings on the Bursa Malaysia website at www.bursamalaysia.com

Invest |34

	Notice Period is 18 September – 24 September 2022					Notice Period is 18 September – 24 Se						
body <th>Effective Change Date</th> <th></th> <th>Buyer/ Seller Name [Classification]</th> <th>/ (Sold)</th> <th>After T</th> <th>rade 0]</th> <th></th> <th></th> <th>Buyer/ Seller Name [Classification]</th> <th>/ (Sold)</th> <th>After T</th> <th>Trade 00]</th>	Effective Change Date		Buyer/ Seller Name [Classification]	/ (Sold)	After T	rade 0]			Buyer/ Seller Name [Classification]	/ (Sold)	After T	Trade 00]
				Total	Total					Total	Total	
	21 Sep 2022 - 21 Sep 2022	SMILE	DATO DR. WONG RUEN YUAN [DIR/CEO]	90	134,849	53.852	19 Sep 2022 - 19 Sep 2022	TOPGLOV	TAN SRI DR LIM WEE CHAI [SSH]	1,300	2,894,835	36.153
												36.153
												34.903
111												
Name <td>15 Sep 2022 - 15 Sep 2022</td> <td>SUNCON</td> <td>EMPLOYEES PROVIDENT FUND BOARD [SSH]</td> <td>34</td> <td>119,667</td> <td>9.281</td> <td>22 Sep 2022 - 22 Sep 2022</td> <td>тѕн</td> <td>TAN AIK PEN [SSH]</td> <td>500</td> <td>304,799</td> <td>22.084</td>	15 Sep 2022 - 15 Sep 2022	SUNCON	EMPLOYEES PROVIDENT FUND BOARD [SSH]	34	119,667	9.281	22 Sep 2022 - 22 Sep 2022	тѕн	TAN AIK PEN [SSH]	500	304,799	22.084
Name <td>14 Sep 2022 - 14 Sep 2022</td> <td>SUNCON</td> <td>EMPLOYEES PROVIDENT FUND BOARD [SSH]</td> <td>100</td> <td>119,634</td> <td>9.279</td> <td>22 Sep 2022 - 22 Sep 2022</td> <td>тѕн</td> <td>TAN AIK PEN [DIR/CEO]</td> <td>500</td> <td>304,799</td> <td>22.084</td>	14 Sep 2022 - 14 Sep 2022	SUNCON	EMPLOYEES PROVIDENT FUND BOARD [SSH]	100	119,634	9.279	22 Sep 2022 - 22 Sep 2022	тѕн	TAN AIK PEN [DIR/CEO]	500	304,799	22.084
9000000000000000000000000000000000000	13 Sep 2022 - 13 Sep 2022	SUNCON	EMPLOYEES PROVIDENT FUND BOARD [SSH]	15	119,534	9.271	21 Sep 2022 - 21 Sep 2022	TSH	TAN AIK PEN [SSH]	500	304,299	22.048
Name	20 Sep 2022 - 20 Sep 2022						21 Sep 2022 - 21 Sep 2022					22.048
111<												22.012
Netw<												
Netwo												
Networds												
Name <td></td>												
Name<												
1000		T7GLOBAL	TAN SRI DATUK SERI TAN KEAN SOON [SSH]	392	143,684	19.425		UCHITEC	MR TAN BOON HOE [DIR/CEO]	-100	380	0.084
NomeNomeNomeNomeNomeNomeNomeNomeNo <td>21 Sep 2022 - 22 Sep 2022</td> <td>T7GLOBAL</td> <td>TAN SRI DATUK SERI TAN KEAN SOON [DIR/CEO]</td> <td>392</td> <td>143,684</td> <td>19.425</td> <td>15 Sep 2022 - 15 Sep 2022</td> <td>UCHITEC</td> <td>PRUDENTIAL PLC [SSH]</td> <td>300</td> <td>23,041</td> <td>5.08</td>	21 Sep 2022 - 22 Sep 2022	T7GLOBAL	TAN SRI DATUK SERI TAN KEAN SOON [DIR/CEO]	392	143,684	19.425	15 Sep 2022 - 15 Sep 2022	UCHITEC	PRUDENTIAL PLC [SSH]	300	23,041	5.08
Name	19 Sep 2022 - 20 Sep 2022	T7GLOBAL	TAN SRI DATUK SERI TAN KEAN SOON [DIR/CEO]	1,429	143,291	19.372	14 Sep 2022 - 14 Sep 2022	UCHITEC	PRUDENTIAL PLC [SSH]	96	22,741	5.01
Number	19 Sep 2022 - 20 Sep 2022	T7GLOBAL	TAN SRI DATUK SERI TAN KEAN SOON [SSH]	1,429	143,291	19.372	20 Sep 2022 - 20 Sep 2022	UMW	EMPLOYEES PROVIDENT FUND BOARD [SSH]	33	146,027	12.499
19         10         10         10         10         10         10         100	22 Sep 2022 - 22 Sep 2022	TAANN	DATO WONG KUO HEA [DIR/CEO]	20	131,877	29.94	19 Sep 2022 - 19 Sep 2022	UMW	EMPLOYEES PROVIDENT FUND BOARD [SSH]	37	145,994	12.496
1919         1919 </td <td>22 Sep 2022 - 22 Sep 2022</td> <td></td> <td>DATO WONG KUO HEA [SSH]</td> <td></td> <td></td> <td></td> <td></td> <td></td> <td></td> <td></td> <td></td> <td>12.505</td>	22 Sep 2022 - 22 Sep 2022		DATO WONG KUO HEA [SSH]									12.505
bit         bit<         bit<         bit<         bit												12.497
матраль         <				-								
морма         морма мала мала мала мала мала мала мала м												
Image: state												
Index     Index    Index    <												
Image: Marcine strain strai		TAFI										
1942         1943         1944 <t< td=""><td>19 Sep 2022 - 19 Sep 2022</td><td>TAKAFUL</td><td>EMPLOYEES PROVIDENT FUND BOARD [SSH]</td><td>500</td><td>100,142</td><td>11.96</td><td>20 Sep 2022 - 21 Sep 2022</td><td>VERSATL</td><td>LIM AH CHUAN [SSH]</td><td>1,536</td><td>102,739</td><td>36.679</td></t<>	19 Sep 2022 - 19 Sep 2022	TAKAFUL	EMPLOYEES PROVIDENT FUND BOARD [SSH]	500	100,142	11.96	20 Sep 2022 - 21 Sep 2022	VERSATL	LIM AH CHUAN [SSH]	1,536	102,739	36.679
199219931994	14 Sep 2022 - 14 Sep 2022	TAKAFUL	EMPLOYEES PROVIDENT FUND BOARD [SSH]	500	99,642	11.9	20 Sep 2022 - 21 Sep 2022	VERSATL	NSK TRADING SDN BHD [SSH]	1,536	102,739	36.679
1         1	13 Sep 2022 - 13 Sep 2022	TAKAFUL	EMPLOYEES PROVIDENT FUND BOARD [SSH]	370	99,142	11.841	20 Sep 2022 - 21 Sep 2022	VERSATL	LIM CHOU BU [SSH]	1,536	102,739	36.679
Image of the sector	19 Sep 2022 - 21 Sep 2022	TGUAN	DATO' ANG POON KHIM [DIR/CEO]	-35	3,933	1.011	20 Sep 2022 - 21 Sep 2022	VERSATL	LIM AH CHAI [SSH]	1,536	102,739	36.679
1010000000000000000000000000000000000	22 Sep 2022 - 22 Sep 2022	TIMECOM		-311	100,952	5.497	19 Sep 2022 - 19 Sep 2022	VITROX		-50	13,009	1.377
12         12	20 Sep 2022 - 20 Sep 2022	TIMECOM	EMPLOYEES PROVIDENT FUND BOARD [SSH]	94	166,149	9.047						
Instant         <	21 Sep 2022 - 21 Sep 2022	TIMECOM		-289	101,264	5.514						
Nucle <th< td=""><td>19 Sep 2022 - 19 Sep 2022</td><td>TIMECOM</td><td></td><td>-129</td><td>166.056</td><td>9.042</td><td></td><td></td><td></td><td></td><td></td><td></td></th<>	19 Sep 2022 - 19 Sep 2022	TIMECOM		-129	166.056	9.042						
Indep         Indep<         Indep<         Indep<         Indep<         Indep<         Indep<         Indep<         Indep<												51.796
Image and set in the												45.905
Barbon         Burbon         Burbon         Barbon         Barbon<							19 Sep 2022 - 20 Sep 2022	WIDAD	TAN SRI MUHAMMAD IKMAL OPAT BIN ABDULLAH [SSH]	-8,780	1,421,103	51.629
Index							19 Sep 2022 - 19 Sep 2022	WILLOW	MR WONG AH CHIEW [SSH]	10	275,004	56.715
2 Sap 2022 - 2 Sap 20231 MitMIMPLIAN WANG PERSARAN (DIPERBADANKAN)[SM]2 No8 Mode1 Mode9 Mode	15 Sep 2022 - 15 Sep 2022	TIMECOM		-117	101,519	5.528	19 Sep 2022 - 19 Sep 2022	WILLOW	MR WONG AH CHIEW [DIR/CEO]	10	275,004	56.715
NoProprint Provident Fund board (PEP Board District)SeeSeeProprint Proprint P	13 Sep 2022 - 13 Sep 2022	TIMECOM	EMPLOYEES PROVIDENT FUND BOARD [SSH]	-2,444	170,498	9.283	22 Sep 2022 - 22 Sep 2022	WPRTS	KUMPULAN WANG PERSARAAN (DIPERBADANKAN) [SSH]	376	234,087	6.865
14 sp 2022 - 13 sp 20221M MUMPLAN WAND PERSARAN (DIPERBADANKAN)SM4M4M8M1M M1M Porport Picture Pi												
19 Sep 2022 19 Sep 20221MEMPLOYEE PROVIDENT FUND BOARD (EPF BOAND)SHM1M66.221M15 Sep 2022 15 Sep 202VMRTSEMPLOYEE PROVIDENT FUND BOARD (EPF BOAND)SHM2.502.5015 Sep 2022 15 Sep 20221MEMPLOYEE PROVIDENT FUND BOARD (EPF BOAND)SHM1.0103.6001.01019 Sep 2022 14 Sep 202VMRTSEMPLOYEE SROUDENT FUND BOARD (SMML)SHM5.7002.33.636.32.716 Sep 2022 15 Sep 20221MEMPLOYEE PROVIDENT FUND BOARD (EPF BOAND)SHM1.0103.6001.6001.50.71.58.72.59.702.2VMRTSEMPLOYEE SROUDENT FUND BOARD (SMML)SHM1.0103.60.71.58.71.58.702.2 14 Sep 202.1VMRTSEMPLOYEE SROUDENT FUND BOARD (SMML)SHM1.0103.60.71.58.72.59.702.2 14 Sep 202.1VMRTSEMPLOYEE SROUDENT FUND BOARD (SMML)SHM1.0103.60.71.58.72.58.702.2 14 Sep 202.1VMRTSEMPLOYEE SROUDENT FUND BOARD (SMML)SHM1.0103.60.71.58.702.2 14 Sep 202.1VMRTSEMPLOYEE SROUDENT FUND BOARD (SMML)SHM1.0103.60.71.58.702.2 14 Sep 202.1VMRTSEMPLOYEE SROUDENT FUND BOARD (SMML)SHM1.0103.60.71.58.702.2 14 Sep 202.1VMRTSMADM THEOH MODITENC (DMRCADANAND)SHM1.0103.60.73.60.710 Sep 202.2 13 Sep 202.1 Sep 202.1MICHMILL												
OrderMatherMumulana managenesManagenes <td></td>												
15 sep 2022 15 sep 2021MMelVYEE PROVIDENT FUND BOARD (FF BOARD) (SM)10160.0010.00												
19 Sep 2022 $1$ Sep 202 $1$ Sep 2022 $1$ Sep 202 $1$ Se												
14 Sep 2022 $+ 4$ Sep 2022TMEMPLOYEE PROVIDENT FUND BOARD (EPF BOARD) (SM)1.6167.101.8407.840<												
13 Sep 2022-13 Sep 2022       1M       EMPLOYEE PROVIDENT FUND BOARD (EPF BOARD) (SMH)       37.4       695.25       18.36       20 Sep 2022-20 Sep 202       VINSON       KUMPULAN WANG PERSARAN (DIPERBADANKAN) (SMH)       3.24       21.58.0       7.44         20 Sep 2022-13 Sep 2022       10 GLOV       PUAN SRI TONG SEW BEE (SMH)       3.00       2.89.33       36.14       19 Sep 2022-19 Sep 2022       VINSON       KUMPULAN WANG PERSARAN (DIPERBADANKAN) (SMH)       -16.30       216.30       7.44         20 Sep 2022-21 Sep 2022       TOPGLOV       TAN SRI DR LIM WEE CHAI [DIP.CEQ]       3.00       2.898.13       36.14       19 Sep 2022-21 Sep 2022       VINSON       KUMPULAN WANG PERSARAN (DIPERBADANKAN) (SMH)       -16.30       2.16.30       7.44         20 Sep 2022-13 Sep 2022       TOPGLOV       TAN SRI DR LIM WEE CHAI [DIP.CEQ]       3.00       2.898.13       36.14       19 Sep 2022-21 Sep 2022       VISON       KUMPULAN WANG PERSARAN (DIPERBADANKAN) (SMH)       7.14       2.62.03       7.48         20 Sep 2022-13 Sep 2022       TOPGLOV       TAN SRI DR LIM WEE CHAI [DIP.CEQ]       3.00       2.897.93       3.61.2       19 Sep 2022-21 Sep 2022       VISON       DATK IR MICHAEL HIJ ES ING [SMH]       7.14       5.63.4       7.44         20 Sep 2022-13 Sep 202       TOPGLOV       MILM IN FING ISMISING IN COLON IN SINSHI       3.00												
1000000000000000000000000000000000000	15 Sep 2022 - 15 Sep 2022	тм	KUMPULAN WANG PERSARAAN (DIPERBADANKAN) [SSH]	-1,254	389,750	10.29	22 Sep 2022 - 22 Sep 2022	YINSON	KUMPULAN WANG PERSARAAN (DIPERBADANKAN) [SSH]	208	216,014	7.439
20 Sep 2022 $-21$ Sep 202270 FGLOV70 SRDR LIM WEE CHAI (SSH)3.00<	13 Sep 2022 - 13 Sep 2022	тм	EMPLOYEE PROVIDENT FUND BOARD (EPF BOARD) [SSH]	372	695,253	18.356	20 Sep 2022 - 20 Sep 2022	YINSON	KUMPULAN WANG PERSARAAN (DIPERBADANKAN) [SSH]	-324	215,806	7.431
Normal 20 Sep 2022 - 21 Sep 2022Normal PolicieName PolicieName PolicieName PolicieName PolicieName 	20 Sep 2022 - 21 Sep 2022	TOPGLOV	PUAN SRI TONG SIEW BEE [SSH]	3,300	2,898,135	36.194	19 Sep 2022 - 19 Sep 2022	YINSON	KUMPULAN WANG PERSARAAN (DIPERBADANKAN) [SSH]	-163	216,130	7.442
No.         No. <td>20 Sep 2022 - 21 Sep 2022</td> <td>TOPGLOV</td> <td>TAN SRI DR LIM WEE CHAI [SSH]</td> <td>3,300</td> <td>2,898,135</td> <td>36.194</td> <td>15 Sep 2022 - 15 Sep 2022</td> <td></td> <td>KUMPULAN WANG PERSARAAN (DIPERBADANKAN) [SSH]</td> <td></td> <td></td> <td></td>	20 Sep 2022 - 21 Sep 2022	TOPGLOV	TAN SRI DR LIM WEE CHAI [SSH]	3,300	2,898,135	36.194	15 Sep 2022 - 15 Sep 2022		KUMPULAN WANG PERSARAAN (DIPERBADANKAN) [SSH]			
20 Sep 2022 - 21 Sep 202         70 FGL0V         MR LIM HOO ISN [SSH]         3.00         2.897.93         3.612         2.1 Sep 2022 - 21 Sep 202         NPSAH         DATO DR LEE FANG HISI [DIR/CED]         100         6.82.14         4.8.74           20 Sep 2022 - 21 Sep 2022         TOFGL0V         MR LIM JIN FENG [SSH]         3.000         2.790.03         3.4.94         1.5.9222 - 21.5 Sep 2022         NPSAH         DATO DR LEE FANG HISI [DIR/CED]         10.5         6.8.2.14         4.8.74           20 Sep 2022 - 21 Sep 202         TOFL0V         TOFL0V         DATO DR LEE FANG HISI [DIR/CED]         10.5         6.8.2.14         4.8.74           20 Sep 2022 - 21 Sep 2024         TOFL0V         TOFL0V         DATO DR LEE FANG HISI [DIR/CED]         10.5         6.8.2.14         6.8.2.1												
No.         No. <td></td>												
20 Sep 2022 - 20 Sep 2022         TOPGLOV         DR NG GET PING [DIR/CE0]         200         540         0.007         19 Sep 2022 - 21 Sep 2022         VTL         DATO 'YEOH SOO MIN [DIR/CE0]         360         60,341												
	20 Sep 2022 - 20 Sep 2022 19 Sep 2022 - 19 Sep 2022	TOPGLOV	TAN SRI DR LIM WEE CHAI [DIR/CEO]	1,300	2,894,835	36.153	1.5 SOP 2022 - 21 SCP 2022			0.00	00,041	3.301

Disclaimer: The Information in Insider Activity is extracted from www.shareinvestor.com/fundamental/insider\_trades. The information on this page is provided as a service to readers. It does not constitute financial advice and/or any investment recommendations. We assume no liability for damages resulting from or arising out of the use of such information. Whilst every effort is made to ensure accuracy, the information presented is not the official record of shareholder filings. Readers are advised to read the original filings on the Bursa Malaysia website at www.bursamalaysia.com







Powerful browser-based market analytics platform. Access from anywhere

click here to start your 9 Day free trial

# **INVESTOR RELATIONS**

FRIDAY SEPT 30, 2022 Invest | 35

# MALAYSIAN GENOMICS RESOURCE CENTRE BERHAD

The Board of Directors is pleased to announce that Malaysian Genomics Resource Centre Berhad **(MGRC)**, has executed a Letter of Intent with Universiti Malaysia Sabah and Rinani Genotec Sdn Bhd for the proposed collaboration on research and development in the field of genetics,



and regenerative and alternative medicines for the mutual benefits of the Parties, subject to the terms and conditions of the Letter of Intent.

Under the Letter of Intent, MGRC, which owns a high-throughput sequencing lab, advanced microarray facility, and new state-of-the-art cell processing lab, as well as Genotec, which specializes in biomedical treatments using stem cells, will assist in strengthening the teaching and research activities of the undergraduate programme at UMS' Faculty of Science and Natural Resources. This cooperation will enable the exchange of research resources and ideas to enhance the quality of research at UMS, as well as create opportunities for students from the Faculty of Science and Natural Resources to serve their internship period at MGRC or Genotec.



# PT RESOURCES HOLDINGS BERHAD

PT Resources Holdings Berhad (**PTRB**) sees a strong start to the FY2023 as the Company posts 55.6% growth in revenue, 63.6% increase in Profit Before Tax as

Disclaimer: The information in the Investor Relations page is extracted from individual companies' announcements in www.bursamalaysia.com. The information on this page is provided as a service to readers. We assume no liability for damages resulting from or arising out of the use of such information. Whilst every effort is made to ensure accuracy, the information presented has been simplified for your reading pleasure. Readers are advised to read the original and complete filings on the Bursa Malaysia website at <a href="https://www.bursamalaysia.com/market\_information/announcements/company\_announcements/comp

# **INVESTOR RELATIONS**

compared to the corresponding quarter. The Company opens at RM0.37 in its debut on the ACE Market of Bursa Malaysia Securities Berhad on 27 September 2022.

PT Resources Holdings Berhad, an investment holding company with its subsidiaries principally involved in the processing and trading of frozen seafood products as well as retail trading of meat and non-meat products, recorded a revenue of RM115.3 million for its first quarter ended 31 July 2022, an increase of 55.6% from RM74.1 million recorded in the corresponding quarter ended 31 July 2021. The growth in the Group's revenue was mainly driven by the increase in domestic demand amidst a more positive outlook upon transition to the COVID-19 endemic phase by the Malaysian Government effective 1 April 2022. The higher revenue, in turn, translated to an increase in the Group's overall profitability.



# SALCON BERHAD

Salcon Berhad (SALCON) is pleased to announce that Salcon Engineering Berhad, a

FRIDAY SEPT 30, 2022 Invest | 36

wholly-owned subsidiary of the Company, had accepted the Letter of Acceptance dated 21 September 2022 issued by Pengurusan Aset Air Berhad for the following project:-

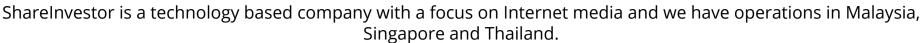
Proposed Development of Langat 2 Water Treatment Plant and Water Reticulation System in Selangor Darul Ehsan/ Wilayah Persekutuan Kuala Lumpur

Pakej 3 – Cadangan Reka dan Bina Sistem Pelupusan Enapcemar Untuk Loji Rawatan Air Langat 2.

Upcoming PO					
NAME OF COMPANY	OFFER OPENING	PERIOD CLOSING	ISSUE PRICE (Per Ordinary Share)	LISTING SOUGHT	DATE OF LISTING
COSMOS TECHNOLOGY INTERNATIONAL BERHAD	14 Sept 2022	22 Sept 2022	RM0.35	ACE MARKET	6 Oct 2022
SUNVIEW GROUP BERHAD	23 Sept 2022	30 Sep 2022	RM0.29	ACE MARKET	17 Oct 2022

Disclaimer: The information in the Investor Relations page is extracted from individual companies' announcements in www.bursamalaysia.com. The information on this page is provided as a service to readers. We assume no liability for damages resulting from or arising out of the use of such information. Whilst every effort is made to ensure accuracy, the information presented has been simplified for your reading pleasure. Readers are advised to read the original and complete filings on the Bursa Malaysia website at <a href="https://www.bursamalaysia.com/market\_information/announcements/company\_announcements/comp

# **CAREER WITH US**



We are the market leader in providing a combination of market data, analysis and news on various platforms to traders and investors.

Our websites include <u>www.shareinvestor.com</u> and <u>www.bursastation.com</u>. More information about our products and services can be found at <u>www.shareinvestorholdings.com</u>

#### We're looking for Drupal Developers who will be in charge of front-end development and backend/module development. This role requires expertise in PHP, HTML, CSS, JS, and an eye for design aesthetics. The candidates should be familiar and have a passion working with content management systems.

Interested candidates are encouraged to apply with full resume, present and expected salary and a recent photograph. Please send these to <u>hr.my@shareinvestor.com</u> for processing. ShareInvestor regrets that only shortlisted candidates shall be notified.

# Drupal Developers (2 vacancies)

#### Job Responsibilities:

- Active participation in all UI / UX decisions
- Contribute actively to the continuous development and maintenance of development projects
- Enhance Drupal development quality
- Provide solutions to issues and suggestions for improvements.
- Designing and implementing new features to the system
- Ensuring optimal performance

#### **Required Skills:**

- At least 3 years of Drupal Theming and Front-End Development experience
- Proficient in PHP, HTML5/XHTML, CSS, Javascript, jQuery, AJAX, XML, Json
- Good Diploma/Degree in Computer Science/Computer Engineering.
- Experience working with Drupal's main modules, such as CTools, Views, Rules, Webform, and so on
- Ability to create custom Drupal modules
- Strong troubleshooting skills to fix bugs

#### **Benefits:**

- Career & growth opportunities
- Interesting projects
- Medical Insurance
- Incentives

Ruby on Rails Developer (1 vacancy)

#### Job Responsibilities:

- Develop quality web-based software modules on schedule with a focus on Ruby and Ruby on Rails applications.
- Explore and utilize the latest web-based technologies.
- Document design specifications, logic concepts and module description.
- Maintain and enhance existing web-based applications.

#### **Required Skills:**

- Experience in web-based programming/scripting is essential. Candidate must be able to explain clearly technical aspects of his/her past experiences and projects.
- Passion for programming and desire to learn new languages like Go.
- Good Diploma/Degree in Computer Science/Computer Engineering.
- Able to work well in a team and be able to follow documentation and coding standards.
- Knowledge in any of the following would be an added advantage
  - Ruby and Ruby on Rails Framework
  - Javascript and jQuery library
  - Go
  - Perl

# **CAREER WITH US**

FRIDAY SEPT 30, 2022 Invest | 38

# Application Developer (C++/STL) (1 vacancy)

#### Job Responsibilities

- Deliver quality software modules on schedule.
- Document design specifications, conceptions, module description.
- Maintain and enhance existing applications.

#### **Required Skills:**

- Passion for programming and desire to learn.
- Good Diploma/Degree in Computer Science/Computer Engineering.
- Skills in C++ is essential.
- Experience with Visual Studio, networking stack and Golang would be an advantage.
- Proactive, resourceful and self-motivated with strong analytical skills.
- Good interpersonal, written and communication skills.
- Able to work with little supervision.

# Graphic Designer (1 vacancy)

#### Job Responsibilities

- Conceptualise and create visual artwork for inhouse publications, promotional posters, web banners, social media posts, infographics, and other marketing collaterals
- Understand creative directions and objectives
- Experienced in desktop publishing
- Meticulous with housekeeping and good organisational skills to manage design assets

#### **Required Skills**

- Diploma / Degree in Advertising/Visual Communications, Graphic Design or equivalent
- Minimum 2 years of Designer experience
- Highly proficient with Adobe CC apps (Adobe InDesign, Illustrator, Photoshop, etc) and Microsoft Office software
- Proven experience in graphic design with a strong portfolio
- Video production and web design experience will be an advantage

# Marketing Executive (1 vacancy)



#### Job Responsibilities

- Assist MarCom Manager in all marketing undertakings
- Coordinating with all relevant parties to ensure timely delivery of projects
- Manage social media assets and digital marketing campaigns
- · Execution of online & on-ground events

#### **Required Skills**

- Graduate with Degree/Diploma in any Marketing disciplines.
- Minimum 1 year experience
- Excellent command of English and BM, both written and spoken.
- Familiar with digital platforms. (Google, Facebook, YouTube, LinkedIn, Instagram, WhatsApp and Telegram).

Interested candidates are encouraged to apply with full resume, present and expected salary and a recent photograph. Please send these to <u>hr.my@shareinvestor.com</u> for processing. ShareInvestor regrets that only shortlisted candidates shall be notified.