


MEET





SARAWAK

Assalamualaikum Greetings

After 48 years of being involved in changing the landscape of Malaysia, Cahya Mata is now expanding our presence into the global arena.

Our new logo encompasses our focus in becoming a growing multinational corporation. Designed in a three-dimension chrome set on a bold black base, our logo represents our drive to constantly innovate, contribute to environmental betterment and continuous improvement in governance. We are powered by our people determined to deliver excellence and care for our environment, societies and stakeholders.

As our look changes, our principles and values continue to evolve bolder, stronger and more transparent. With our professionals working together at the heart of Cahya Mata, we are focused on sharing and contributing our knowledge and skills to build a better future for all.



www.cahyamata.com







Roland Bala MANAGING DIRECTOR HEINEKEN MALAYSIA BERHAD

Equipped with its future-proof EverGreen strate

HEINEKEN Malaysia looks forward to delivering greater performance in years to come as it invests behind its brand.

CONTENTS

- 03 LEADERBOARD
- 05 SHARIAH HOT STOCKS
- 06 **COMPANY SPOTLIGHT**
- 80 SHARIAH MOMENTUM UP STOCKS
- 10 NON SHARIAH HOT STOCKS
- 12 **VALUE STOCKS**
- 14 **GROWTH STOCKS**

- **DIVIDEND STOCKS** 15
- 16 **BROKERS' CALL**
- 17 LONG COMPANIES
- **CEO Suite Roland Bala** 19 **Managing Director** Heineken Malaysia Berhad
- 25 MARKET SENTIMENTS
- 29 **REGIONAL MARKETS**
- 30 FROM THE OBSERVER

- **INSIDER ACTIVITY** 33
- 37 INVESTOR RELATIONS
- 44 CAREERS AT **SHAREINVESTOR**

ISSUE FRIDAY 14 OCTOBER 2022



CORPORATE

Managing Director (Malaysia) & Publisher **Edward Stanislaus** edward@shareinvestor.com

SALES & MARKETING

Director Elizabeth Tan elizabeth.tan@shareinvestor.com

Online IR, Ads & Sponsorship Sales Manager Letticia Wong letticia.wong@shareinvestor.com Sharon Lee sharon.lee@shareinvestor.com

MARKET DATA ANALYTICS

(marketdata.my@shareinvestor.com) Account Manager Heidee Ahmad heidee.ahmad@shareinvestor.com

Coordinator Watie Nordin watie.nordin@shareinvestor.com

MARKET DATA ANALYTICS & EDITORIAL

Market Data & Media Coordinator Silas Emmanuel Joseph

Market Data Analyst Nickson Aw Balqis Binti Mohd Azman

MARKETING COMMUNICATIONS

Marcomm Manager

Danny Ng danny.ng@shareinvestor.com

Marcomm Executive Farah Azwani farah.azwani@shareinvestor.com

CREATIVE & DESIGN

Manager Asst. Manager Web Developer | Andric See | Ivy Yap | Nurul Atiqah Aiman Jasmin Izwan Rusli

Amir Yusoff

| Patrick Daniel

| Lim Dau Hee

| Teo Siew May

| Christopher Lee

IT APPS

Project Manager Sr. Software Engineer | Mohd. Qasem Software Engineer

| Lian Kok Keong

FINANCE, ADMIN & HR

Manager | Shireen Goh Sn. Accounts Executive | Jessie Ho Accounts Assistant | Ng Jin Yng

SHAREINVESTOR HOLDINGS

Chairman Group CEO Group COO Group CFO



🕻 🛛 GIVE A MAN A FISH AND YOU FEED HIM FOR A DAY; TEACH A MAN TO FISH AND YOU FEED HIM FOR A LIFETIME

ShareInvestor Malavsia Sdn. Bhd.

(200001023956) (526564-M) Unit No. DF2-07-03A. Level 7, Persoft Tower, 6B Persiaran Tropicana, 47410 Petaling Jaya, Selangor Darul Ehsan.

Hotline: 603 7803 1791 Mobile : 011 6343 8939

Website : www.ShareInvestor.com.my www.ShareInvestorHoldings.com www.Facebook.com/ShareInvestorMalavsia

ADVERTISEMENT ENQUIRY

LEADERBOARD

3

www.shareinvestor.com - market data at your fingertips



ShareInvestor WebPro (www.shareinvestor.com/my) Prices > Stock Prices > Bursa > click Stocks tab

- mouse over Ranking > select Top Active > all Shariah stocks are denoted with an [S] > mouse over Column Layout > select Edit Customs > select Name > select Volume > select Last Done Price > Mouse Over Column Layout > select Custom
- mouse over Ranking > select Top Turnover > all Shariah stocks are denoted with an [S] > mouse over Column Layout > select Edit Customs > select Name > select Last Done Price > select Value > Mouse Over Column Layout > select Custom

Shariah Top Actives (as at Yesterday)

Name	Price (RM)	Volume
TOPGLOV [S]	0.690	1,300,575
MYEG [S]	0.790	858,058
CITAGLB [S]	0.270	722,429
SUPERMX [S]	0.775	369,798
CAREPLS [S]	0.315	342,451
HARTA [S]	1.840	335,172
ASB [S]	0.065	267,435
NWP [S]	0.235	265,309
HEXIND [S]	0.515	242,815
VINVEST [S]	0.200	237,811

Top Gainers (over 5 Trading days as at Yesterday)

Name	Price (RM)	Change (RM)
HEXTECH	5.600	+0.730
RAPID	14.500	+0.520
PARAGON	1.740	+0.260
KESM	6.690	+0.180
ARTRONIQ	0.700	+0.120
KAWAN	2.280	+0.110
KOTRA	4.350	+0.110
PADINI	3.280	+0.110
CHINTEK	8.640	+0.100
KLUANG	4.000	+0.100

Top Losers (over 5 Trading days as at Yesterday)

Name	Price (RM)	Change (RM)
MPI	25.460	-3.060
F&N	20.760	-1.040
PETDAG	19.900	-0.980
DLADY	30.300	-0.700
NESTLE	129.800	-0.700
KLK	20.020	-0.680
CARLSBG	22.000	-0.620
PANAMY	22.380	-0.600
UWC	3.480	-0.540
CFM	1.170	-0.500

- mouse over Ranking > select Top Gainers (Over 5 Trading Days) > mouse over Column Layout > select Edit Customs
 select Name > select Last Done Price > select 5 Days Change > select 5 Days % Change > Mouse Over Column Layout > select Custom
- 4. mouse over Ranking > select Top Losers (Over 5 Trading Days)
- 5. mouse over Ranking > select Top % Gainers (Over 5 Trading Days)
- 6. mouse over Ranking > select Top % Losers (Over 5 Trading Days)

Name	Price (RM)	Value (RM)
TOPGLOV [S]	0.690	88,751,138
MYEG [S]	0.790	71,626,164
HARTA [S]	1.840	61,284,255
PCHEM [S]	8.450	50,783,310
PMETAL [S]	4.190	47,216,277
TM [S]	5.200	44,290,612
GAMUDA [S]	3.950	36,950,383
IHH [S]	5.600	30,472,316
SUPERMX [S]	0.775	28,479,612
PPB [S]	15.700	23,730,740

Shariah Top Turnover (as at Yesterday)

Top % Gainers (over 5 Trading days as at Yesterday)

Name	Price (RM)	Change (%)
AEM	0.020	+100.00
NEXGRAM	0.010	+100.00
ANZO	0.015	+50.00
PICORP	0.120	+50.00
IMPIANA	0.020	+33.33
MCLEAN	0.185	+32.14
SRIDGE	0.180	+28.57
ARTRONIQ	0.700	+20.69
SMI	0.350	+20.69
MERIDIAN	0.030	+20.00

Τοι	o %	Losers	over 5	Trading	days as	s at Ye	esterdav)

Name	Price (RM)	Change (%)			
DOLMITE	0.005	-50.00			
MNC	0.005	-50.00			
COMPUGT	0.010	-33.33			
DGB	0.010	-33.33			
MLAB	0.010	-33.33			
KANGER	0.035	-30.00			
CFM	1.170	-29.94			
AXTERIA	0.105	-25.00			
DOLPHIN	0.015	-25.00			
EDUSPEC	0.015	-25.00			

Disclaimer: The information on this page is provided as a service to readers. It does not constitute financial advice and/or any investment recommendations. Past performance is not indicative of future results. We assume no liability for damages resulting from or arising out of the use of such information. It would be best if you did your own research to make your personal investment decisions wisely or consult a licenced investment advisor.









SHARIAH HOT STOCKS

Price & Volume Distribution Charts (as at Yesterday)

DEFINITION: Shariah compliant stocks with Technical Analysis showing 5-days & 10-days Moving Average Price below Yesterday's Close over past 3 days and with Volume Spike.

CHART GUIDE: Volume Distribution Chart is a statistical interpretation of the current sentiment on each stock in graphical format. The highest bar categorized as >150k is likely to be traded by institutions or super dealers, while the lowest bar categorized as <15k usually represents retail investors. "Buy Up" refers to more buyers snatching up the lots queued at selling price. "Sell Down" refers to sellers selling their shares to the buying queue



A. Criteria > click Add Criteria

TA)>select BURSA>add criteria

• Technical Analysis Conditions tab select (i) Moving Average Below Close (ii) Volume Spike

ShareInvestor WebPro > Screener > Market Screener (FA &

- Fundamental Analysis Conditions tab >select (iii) Revenue
 Prices & Other Conditions tab > select (iv) Is Shariah Compliant Technical Analysis Conditions tab select (v) Moving Average
- Below Close
- Technical Analysis Conditions tab select (vii) Moving Average **Below Close**

B. Conditions (Criteria Filters) 1. Moving Average Below Close - select (MA) type (5) below close price

- for type (3) days
- 2. Volume Spike Volume type (1) greater than type (5) days average 3. Revenue ("000) - select (more than) type (1) for the past select (1)
- financial year(s) 4. Is Shariah Compliant - select Yes
- 5. Moving Average Below Close select (MA) type (10) below close price for type (3) days
- Last Done Price select (more than) type (0.3) 7. Moving Average Below Close - select (EMA) type (5) below close price for type (3) days

Technical Analysis



5



> click Save Template > Create New Template type (Shariah Hot Stocks) > click Create

Invest

- > click Save Template as > select Shariah Hot Stocks >
- > Sort By: Select (Vol) Select (Desc) > Mouse over stock name > Charts > click C² Charts or Volume Distribution

Analysis

WIDAD GROUP BERHAD (0162)



WIDAD (0162.MY) 13-Oct-22 4:58PM Today SD 1 day ago > 150k BU Transaction Value 2 days ago 3 days ago SD 50~150k 4 days ago BU SD $15 \sim 50k$ BU Per 7 SD < 15k BU 1000 2000 3000 4000 0 Number of Lots (x100 Lots)

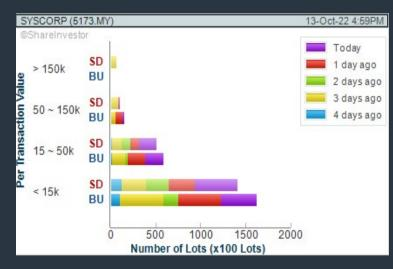
SHIN YANG SHIPPING CORP BERHAD (5173)

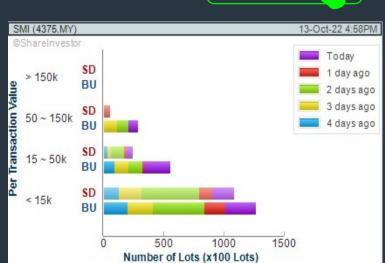




SOUTH MALAYSIA INDUSTRIES BERHAD (4375)











Analysis

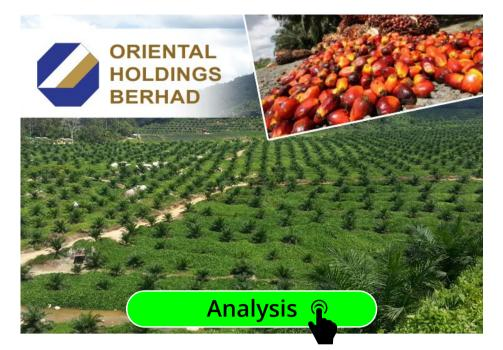
COMPANY SPOTLIGHT

FRIDAY OCT 14, 2022 **Inveșt** 6

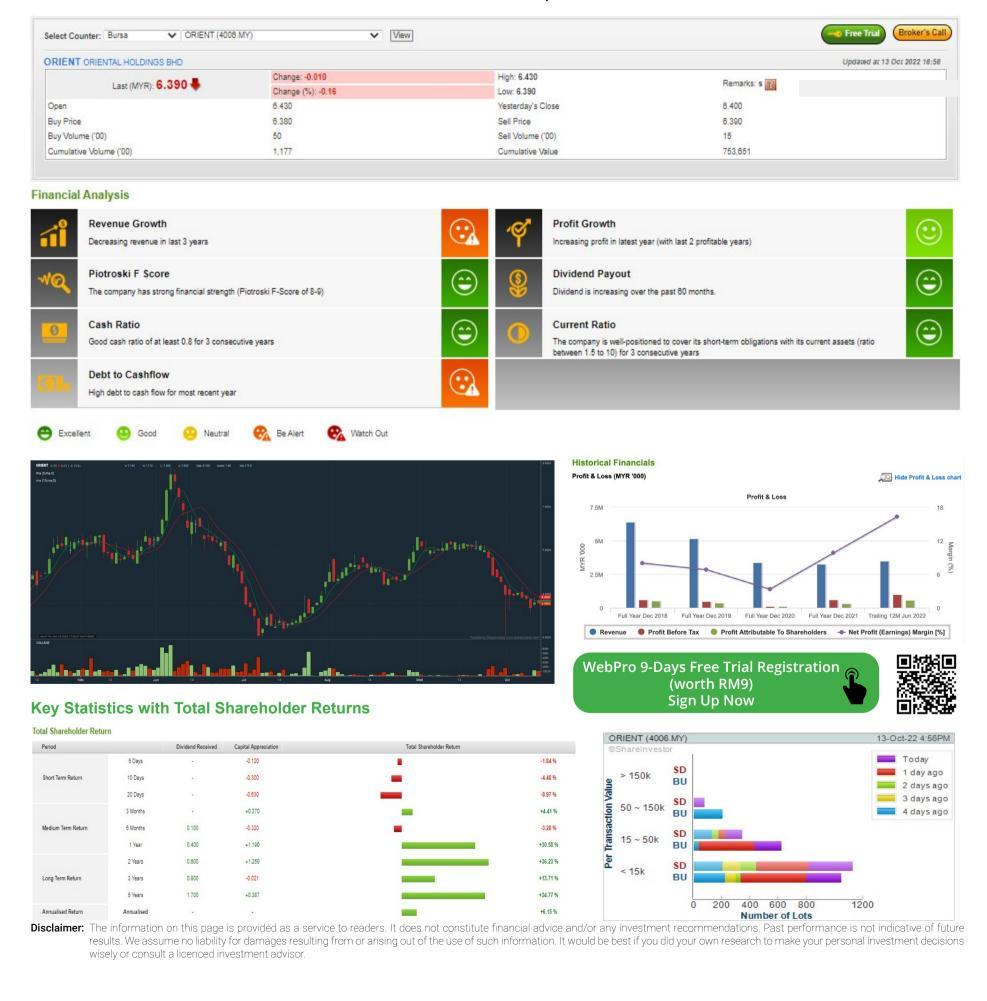
COMPANY BACKGROUND

Oriental Holdings Berhad established on 24 December 1963, is an investment holding company which is involved in 7 different segments. Their segments include Automotive and Related Products, Plastic Products, Hotels and Resorts, Plantation, Investment Properties & Trading of Building Material Products and Healthcare.

Their business spans across the Asia Pacific region, in countries such as Malaysia, Singapore, Indonesia, Brunei, Australia, New Zealand, United



Kingdom, Mauritius, Thailand, The People's Republic of China and Vietnam.



PhillipCapital Your Partner In Finance

Trade shares as low as

Open Account Now!

Promotion Period : 1 Oct - 31 Dec 2022 *T&C apply Open an account to receive

 $(\overset{\star}{}^{\star}_{\star} \overset{\star}{}^{\star}$

Touch 'n Go Reload Pin

For more information, you may visit www.phillip.com.my

Kota Kinabalu

Alor Setar 04-7317088 pcas@phillipcapital.com.my

pcjb@phillipcapital.com.my

Johor Bahru

07-5572188

Kluang 07-771 7922 pcklu@phillipcapital.com.my

088-335343 pckb@phillipcapital.com.my

Kuching 082-247633 com.my pckc@phillipcapital.com.my Penang 04-2020038 pcpg@phillipcapital.com.my

Sibu 084-377933 pcsibu@phillipcapital.com.my

Kota Damansara 03-92122820 pcsb_enquiry@phillipcapital.com.my Kuantan 09-566 0800 pcktn@phillipcapital.com.my Malacca 06-2250018 pcmk@phillipcapital.com.my

Risk Disclaimer : The content of the advertisement is intended to provide general information only and does not constitute investment advice, recommendation, offer, and/or solicitation to buy or sell any investment product nor does it take into account your specific needs, investment objectives and/or financial situation. All investments involves certain degree of risks and may not be suitable to all investors. The risk of loss can be substantial and you could lose in excess of your initial funds. You are advised to read and understand the governing Terms and Conditions and the Risk Disclosure Statement including any supplemental thereof carefully before Investing. You may wish to conduct your own risk assessment and, where necessary, seek professional advice from a registered representative. Securities Commission Malaysia has not reviewed the content of this advertisement/promotional material and takes no responsibilities for the contents and expressly disclaims all liability arising from this marketing/promotional material.

SHARIAH MOMENTUM UP STOCKS

Price & Volume Distribution Charts (as at Yesterday)

DEFINITION: Shariah compliant stocks with Technical Analysis showing Bullish Momentum and Price Uptrend. The share price closed at the highest price yesterday. The typical price was higher than the previous day's typical price.

CHART GUIDE: Volume Distribution Chart is a statistical interpretation of the current sentiment on each stock in graphical format. The highest bar categorized as >150k is likely to be traded by institutions or super dealers, while the lowest bar categorized as <15k usually represents retail investors. "Buy Up" refers to more buyers snatching up the lots queued at selling price. "Sell Down" refers to sellers selling their shares to the buying queue.



ShareInvestor WebPro > Screener > Market Screener (FA & TA)>select BURSA>add criteria A. Criteria

- > click Add Criteria Fundamental Analysis Conditions tab >select (i) Revenue Technical Analysis Conditions tab select (ii) Average Volume
- Prices & Other Conditions tab > select (iii) Last Done Price Prices & Other Conditions tab > select (iii) Is Shariah Compliant
- Technical Analysis Conditions tab select (v) RSI Overbought Technical Analysis Conditions tab select (vi) Moving Average
- Below Close Technical Analysis Conditions tab select (vii) CCI Overbought

B. Conditions (Criteria Filters)

- 1. Revenue ("000) select (more than) type (1) for the past select (1) financial year(s)
- 2. Average Volume type (1) days average volume greater than type (10000) lots
- 3. Last Done Price select (more than) type (0.3)
- 4. Is Shariah Compliant select Yes 5. RSI Overbought select RSI 1 above 99 for 1 days
- 6. Moving Average Below Close select (MA) type (10) below close price for type (1) days
- 7. CCI Overbought select CCI (2) above (0) for (1) days
- > click Save Template > Create New Template type
- (Shariah Momentum Up Stocks) > click Create click Save Template as > select Shariah Momentum

Invest

Technical Analysis

8

- Up Stocks > click Save click Screen Now (may take a few minutes)
- Sort By: Select (Vol) Select (Desc) Mouse over stock name > Charts > click C² Charts tab
- or Volume Distribution

Analysis

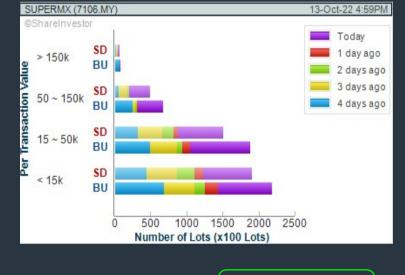
TOP GLOVE CORPORATION BERHAD (7113)





SUPERMAX CORPORATION BERHAD (7106) C² Chart

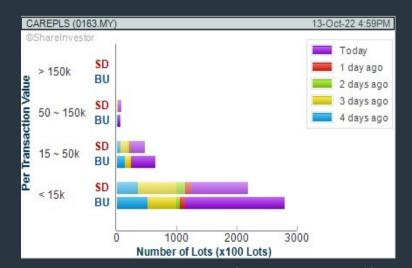




CAREPLUS GROUP BERHAD (0163)

C² Chart





Disclaimer: The information on this page is provided as a service to readers. It does not constitute financial advice and/or any investment recommendations. Past performance is not indicative of future



Analysis

FRIDAY OCT 14, 2022 Invest



3rd ANNUAL MALAYSIAN REIT FORUM 2022

M-REITs & The Road Ahead

9 SCAN HERE TO BOOK YOUR SEAT NOW!

Azhar Mohd Zabidi TUESDAY, 18 OCTOBER 2022, 8:30 AM PAVILION HOTEL KUALA LUMPUR The Malaysian REIT Managers Association (MRMA) is excited to bring back Malaysia's much awaited REIT forum in 2022, which we invite the CEOs and various industry experts to tackle interesting topics! Here's what you can expect from this exciting event! Overview of Malaysia's Economic Landscape in 2023 Suhaimi Ilias The Impact of a Global Recession on the Southeast Asian Economies ESG and what it means for REITs Maybank Meet the M-REITs: C-suite management of various REITs sharing insights **Investment Bank Berhad** and views on their current and future outlook Networking Session – Meet and engage with the M-REITs' CEO By attending this forum, participants will have better understanding of the M-REIT landscape and find out what's in store. Join us now to meet and engage with the CEOs of M-REITs and various industry experts to tackle these questions! Mark your calendar! 10 CPE Points for eligible participants **Douglas McWilliams** Tickets are available at RM500 per seat **Centre for Economics & Business Research (CEBR)** Register at https://mrma.my/forum 2022 APINA KOK STEPHEN HAGGER ESTHER AN PHANG OY CHENG DATO PHILIP HO Chairman, Malaysian REIT ONG PANG YEN RAJA AMIR SHAH RAJA AZWA Chief Sustainability Officer City Development Limited Singapore Partner, Climate Change and Sustainability Services rnst & Young Consulting Sdn Bhd Executive Director, Head of Sustainability Services Chief Executive Officer Credit Suisse (Malaysia) utive Director of Chairm Office, Sunway Group gers Association (MRM xecutive Officer of Pav Chief Executive Officer HSBC Amanah Malaysia Berhad FOO GEE JEN ANTONY BARRAGRY YM RAJA NAZIRIN SHAH BIN RAJA MOHAMAD SHARIFAH BINTI BAKAR ALI DEREK TEH WAN WEI HAFIDZ ATRASH KOSAI MD. SHAH BIN MAHMOOD NOORBAIZURA BINTI Chief Executive Officer KLCC REIT Management Sdn Bhd d, Strategic Business Market Development UEM Edgenta Berhad Chief Executive Officer Chief Executive Officer IGB REIT Management Sdn Bhd Sentral REIT Management Sdn **BIN MOHD ZIHIM** HERMEYNEY Chairman CBRE-WTW Chief Executive Officer laburan Hartanah Nasional Chief Executive Officer GLM REIT Management Sdn Chief Executive Officer, AmREIT Managers Sdn Bhd





Knight

KPMG

TOWERreit



PAVILION

REAL ESTATE INVESTMENT TRUST

HSBC

OCBC Bank



PLATINUM SPONSORS

AmFIRST



Maybank

AXIS

Investment Bank



Cap/taLand

CHAN WAI LEO Chief Executive Officer I REIT Managers Sdn Bhd

HENRY BUTCHER MALAYSIA







GBREIT

AMY WONG

AMANAHRAYA = REIT





PREVINDRAN SINGHE

SHARIZAN BIN ROSELY

Director, Senior Equities Analyst, CCS-CIMB Securities

GOLD SPONSORS ရာ SUNWAY REIT

SUPPORTED BY



SENTRAL REIT



🕞 СІМВ

SHAREINVESTOR"





10 CPE POINTS AWARDED FOR THIS FORUM • REGISTER AT HTTPS://MRMA.MY/FORUM2022

apha

C UOA

REAL ESTATE INVESTMENT TRUS

PNB

SILVER SPONSORS

Bursa Malaysia Berhad

NON SHARIAH HOT STOCK

Price & Volume Distribution Charts (as at Yesterday)

DEFINITION: Stocks with Technical Analysis showing 5-days & 10-days Moving Average Price below Close over past 1 days and with Volume Spike

CHART GUIDE: Volume Distribution Chart is a statistical interpretation of the current sentiment on each stock in graphical format. The highest bar categorized as >150k is likely to be traded by institutions or super dealers, while the lowest bar categorized as <15k usually represents retail investors. "Buy Up" refers to more buyers snatching up the lots queued at selling price. "Sell Down" refers to sellers selling their shares to the buying queue.



select BURSA > add criteria A. Criteria

> click Add Criteria

 Technical Analysis Conditions tab select (i) Moving Average Below Close (ii) Volume Spike • Fundamental Ánalysis Conditions tab >select (iii) Revenue Prices & Other Conditions tab > select (iv) Is Shariah Compliant Technical Analysis Conditions tab select (v) Moving Average **Below Close** • Prices & Other Conditions tab > select (vi) Last Done Price

ShareInvestor WebPro > Screener > Market Screener (FA & TA) >

 Technical Analysis Conditions tab select (vii) Moving Average Below Close

B. Conditions (Criteria Filters) . Moving Average Below Close - select (MA) type (5) below close price

- for type (3) days
- 2. Volume Spike Volume type (1) greater than type (5) days average 3. Revenue ("000) - select (more than) type (1) for the past select (1) financial year(s)
- 4. Is Shariah Compliant select NO 5. Moving Average Below Close - select (MA) type (10) below close
- 6. Last Done Price select (more than) type (0.3) 7. Moving Average Below Close select (EMA) type (5) below close price for type (1) days

15~50k

HEXCARE (7803.MY)

< 15k

Per

BU

SD

BU

ō

> click Save Template > Create New Template type (Non-Shariah Hot Stocks) > click Create

Invest |10

Technical Analysis

- click Save Template as > select Non-Shariah Hot Stocks > click Save
- Sort By: Select (Vol) Select (Desc)
- Mouse over stock name > Charts > click C² Charts tab or Volume Distribution

CIMB GROUP HOLDINGS BERHAD (1023) C² Chart



HEXTAR HEALTHCARE BERHAD (7803)

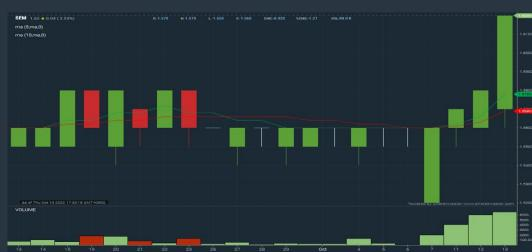
C² Chart

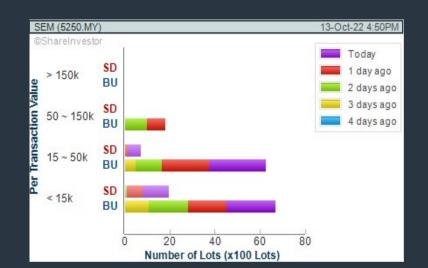


ShareInvestor Today SD 1 day ago > 150k BU **Transaction Value** 2 days ago 3 days ago SD 50~150k BU 4 days ago SD 15~50k BU Per SD < 15k BU 1500 0 500 1000 Number of Lots (x100 Lots)


7-ELEVEN MALAYSIA HOLDINGS BERHAD (5250)

C² Chart









Analysis

Analysis

13-Oct-22 4:59PM







Color is the essence of light, and light is the essence of life.

Felipe Pantone



Archibald Anniversary Limited Edition

Pelle Frau[®] Impact Less leather



X-TRA FURNITURE SDN BHD

The Gardens Mall, Mid Valley City, Lot S-236 & 237, 2nd floor, Lingkaran Syed Putra, 59200 Kuala Lumpur +603 2282 9088 | living@xtrafurniture.com www.xtrafurniture.com



VALUE STOCKS

Price & Total Shareholder Return (as at Yesterday)

DEFINITION: Share price of a company trading at a lower price as compared to its fundamentals (FA) such as financial performance and dividend, allowing it to be attractive to value investors.

CHART GUIDE: Total Shareholder Return (TSR) combines share price appreciation and dividend distributions paid to show the total return to the shareholder expressed as a percentage.



ShareInvestor WebPro > Screener > Market Screener (FA & TA) > select BURSA > add criteria A. Criteria

> click Add Criteria
 > Fundamental Analysis Conditions tab (i) Price Earnings Ratio
 <u>Fundamental Analysis Conditions tab >select (ii) CAGR of Net Earn-</u>

ings • Fundamental Analysis Conditions tab >select (iii) Net Debt To Equity • Fundamental Analysis Conditions tab >select (iv) Return On Equity (ROE)

B. Conditions

- 1. Price Earnings Ratio select (less than) type (15) times now 2. CAGR of Net Earnings select (more than) type (10) % for the
- past type (3) financial year(s)
- 3. Net Debt To Equity select (less than) type (1) for the past
- select (1) financial year(s) 4. Return On Equity (ROE) – select (more than) type (10) % for the past select (1) financial year(s)

3A (0012.MY)

or the past > click Screen Now (may take a few minutes) > Mouse over stock name > Factsheet > looking for

click Save

Total Shareholder Return > Mouse over stock name > Charts > click C2 Charts tab

Analysis

> click Save Template as > select Value Companies >

THREE-A RESOURCES BERHAD (0012) C² Chart



AGESON BERHAD (7145)

C² Chart



ANCOM NYLEX BERHAD (4758)

C² Chart





Analysis

Period		Dividend Received	Capital Appreciation	Total Shareholder Ret	Total Shareholder Return	
	5 Days		-0.065		-19.40 %	
Short Term Return	10 Days		-0.105		-28.00 %	
	20 Days		-0.075		-21.74 %	
Medium Term Return	3 Months	-	-0.050	-	-15.62 9	
	6 Months		-0.069	-	-20.35 %	
	1 Year	12	-0.965		-78.14 %	
	2 Years	121	-1.618		-85.70 %	
Long Term Return	3 Years		-1.255		-82.30 %	
	5 Years	87	-2.272		-89.38 %	
Annualised Return	Annualised	1020	2	_	-36.14 %	



Period		Dividend Capital Received Appreciation		Total Shareholder Return	
	5 Days	7	+0.020		+2.11 %
Short Term Return	10 Days	7			100
	20 Days	-	+0.045	1	+4.86 %
Medium Term Return	3 Months	-	+0.120	6 1 0	+14.12 9
	6 Months	-	-0.267		-21.58 %
ite sur il	1 Year	-	+0.153		+18.73 9
	2 Years	-	+0.722		+291.13
Long Term Return	3 Years	2	+0.814		+521.79
	5 Years	1	+0.767		+377.83
Annualised Return	Annualised	-	-		+36.73

Disclaimer: The information on this page is provided as a service to readers. It does not constitute financial advice and/or any investment recommendations. Past performance is not indicative of future results. We assume no liability for damages resulting from or arising out of the use of such information. It would be best if you did your own research to make your personal investment decisions wisely or consult a licenced investment advisor.



Invest |12

Fundamental Analysis

Stock Scanning

Technical Analysis

 (TA) Market Scanner
 Fundamental Analysis
 (FA) Market Scanner

Monitoring

→Portfolio
 →Stock Alerts
 →Price Spread
 Calculator

Market Data

Professional

Invest |13

FRIDAY OCT 14, 2022

BURSASTATION

➡Equities➡Derivatives

Charts

 →Intraday Charts
 →Interactive Charts
 →Historical Charts
 →Volume Distribution Charts Be The Intelligent Investor

Analyse.

Scan.

Chart.

Fundamentals

→Factsheets
 →Financials
 →Insider Trades





- →Streaming Prices
- →Time & Sales
- →Trade Summary Matrix
- →Quote Movements
- →5 Levels Market Depth
- Historical Price Download

Brought to you as a collaborative effort by ShareInvestor and Bursa Malaysia, **BursaStation Professional** is designed with you, the user, in mind, as a user-friendly yet full of powerful features that will appeal to investors/traders who need instant access to fundamental, technical, and trading data, anytime, anywhere. **BursaStation Professional** is a state-of-the-art Stock Market Tracker with Charting Software that places in your hands the power to make better investment decisions.

CLICK HERE TO START YOUR 14-DAYS FREE TRIAL

<u>GROWTH STOCKS</u>

A.Criteria

Price & Total Shareholder Return (as at Yesterday)

DEFINITION: Company revenue is growing and making good quality of earnings with positive Free Cash Flow.

CHART GUIDE: Total Shareholder Return (TSR) combines share price appreciation and distributions paid to show the total return to the shareholder expressed as a percentage.

SHAREINVESTOR WEBPR step-by-step GUIDE

ma (5,ma.0) ma (10,ma.0)

ShareInvestor WebPro > Screener > Market Screener (FA & TA) > select BURSA > add criteria 1.Fundamental Analysis Conditions tab >select (i) Free Cash Flow,

- (ii) Revenue Growth, (iii) Gross Profit (Earnings) Margin, (iv) Quality of Earnings, (v) Total Shareholder Returns, > click Add Criteria
- 2. Fundamental Analysis Conditions tab >select (vi) Total Shareholder Returns > click Add Criteria

DAGANG NEXCHANGE BERHAD (4456)

B.Conditions (Criteria Filters)

- 1.Free Cash Flow select (more than) type (1) for the past select (1) financial year(s) 2.Revenue Growth - select (more than) type (1) for the past select (1)
- financial year(s) 3.Gross Profit (Earnings) Margin - select (more than) type (30) % for the past select (1) financial year(s)
- 4. Quality of Earnings select (more than) type (1) for the past select (1) financial year(s) 5.Total Shareholder Return - – select (more than) type (5) % for the
- past select (3) financial year(s)
- 6. Total Shareholder Return - select (more than) type (5) % for the
- past select (5) financial year(s)

> click Save Template > Create New Template type (Growth Companies) > click Create

- > click Save Template as > select Growth Companies > click Save
- > click Screen Now (may take a few minutes) > Sort By: Select (Revenue Growth) Select (Desc) > Mouse over stock name > Factsheet > looking for **Total Shareholder Return**

Analysis

	وبالمراجل المراجع	
4		0.000

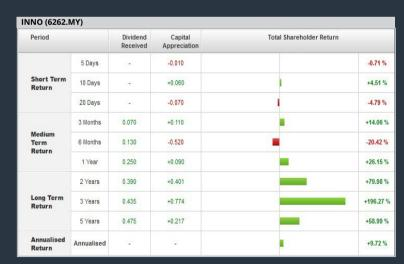
INNOPRISE PLANTATIONS BERHAD (6262)



TA ANN HOLDINGS BERHAD (5012)



Period		Dividend Received	Capital Appreciation	Total Shareholder Return	
	5 Days		-0.055	1	-7.01 %
Short Term Return	10 Days	1276	-0.040	1	-5.19 %
	20 Days		-0.095		-11.52 %
Medium Term Return	3 Months		+0.005		+0.69 %
	6 Months		-0.340		-31.78 %
	1 Year	0.006	-0.020		-1.87 %
Long Term Return	2 Years	0.006	+0.540		+287.37 %
	3 Years	0.006	+0.455	_	+167.64 %
	5 Years	0.011	+0.255	-	+56.00 %
Annualised Return	Annualised	222	2		+9.30 %



TAANN (5012.MY) Total Shareholder Return Period Dividend Capital 5 Days -0.030 -0.90 % hort Term 10 Days +8.88 % +0.270 20 Days -0.370 -10.05 % 3 Months 0.150 -0,400 -6.74 % 6 Months 0.250 -2.680 -40.57 % +15.11 % 1 Year 0.500 +48.72 % 0.750 +0.580 2 Years 3 Years Long Term Return 0.800 +1.030 +80.26 % +14.09 % 5 Years 0.900 -0.380 +2.67 % 1 Annualised Return

Disclaimer: The information on this page is provided as a service to readers. It does not constitute financial advice and/or any investment recommendations. Past performance is not indicative of future

Fundamental Analysis



Analysis



DIVIDEND STOCKS

Price & Total Shareholder Return (as at Yesterday)

DEFINITION: Company is paying out dividend with low or moderate leverage.

CHART GUIDE: Total Shareholder Return (TSR) combines share price appreciation and distributions paid to show the total return to the shareholder expressed as a percentage.



ShareInvestor WebPro > Screener > Market Screener (FA & TA) > select BURSA > add criteria

- Fundamental Analysis Conditions tab >select (i) Dividend Yield
- Fundamental Analysis Conditions tab >select (ii) Dividend Payout (Historical)
- Fundamental Analysis Conditions tab >select (iii) Total Debt To
- Fundamental Analysis Conditions tab >select (iv) Total Share-
- holder Returns Fundamental Analysis Conditions tab >select (v) Total Share-
- holder Returns
- Fundamental Analysis Conditions tab / >select (vi) CAGR of Dividend Per Share
- Fundamental Analysis Conditions tab >select (vii) CAGR of Dividend Per Share
- **B. Conditions (Criteria Filters)**
- 1. Dividend Yield select (more than) type (1) % for the past select (1) 2. Dividend Payout (Historical) - select (between) type (0.5) to type (1)
- times for the past select (1) financial year(s) 3. Total Debt to Equity - select (less than) type (1) for the past select (1) financial year(s)
- 4. Total Shareholder Return - select (more than) type (5) % for the
- past select (3) financial year(s) 5. Total Shareholder Return - - select (more than) type (5) % for the past select (5) financial year(s)

Invest |15

Fundamental Analysis

TUTORIAL VIDEO



- (30) % for the past select (5) financial year(s) 7. CAGR of Dividend Per Share – select (more than) type (1) % for the past select (5) financial year(s)
- > click Save Template > Create New Template type (Dividend Companies) > click Create > click Save Template as > select Dividend Companies >
 - click Screen Now (may take a few minutes)
 - > Sort By: Select (Dividend Yield) Select (Desc) > Mouse over stock name > Factsheet > looking for
 - Total Shareholder Return



ORIENTAL HOLDINGS BERHAD (4006)



UNITED PLANTATIONS BERHAD (2089)

C² Chart



MATRIX CONCEPTS HOLDINGS BERHAD (5236) C² Chart



Period		Dividend Capital Received Appreciation		Total Shareholder Return	
	5 Days	0.0	-0.120		-1.84 %
Short Term Return	10 Days		-0.300		-4.48 %
	20 Days		-0.630	-	-8.97 %
Medium Term	3 Months	3 2 3	+0.270	-	+4.41 9
	6 Months	0.100	-0.320		-3.28 9
Return	1 Year	0.400	+1.190		+30.58
	2 Years	0.600	+1.259		+36.23
Long Term Return	3 Years	0.900	-0.021	_	+13.71
	5 Years	1.700	+0.387		+34.77
Annualised Return	Annualised		2	-	+6.15

Analysis

Analysis 🕥

Period		Dividend Received	Capital Appreciation	Total Shareholde	r Return
	5 Days		-0.360	1	-2.52 %
Short Term Return	10 Days		-0.400	1	-2.80 %
	20 Days		-0.980		-6.59 %
Medium Term Return	3 Months	5 4 3	-0.060		-0.43 %
	6 Months	0.850	-2.204		-8.41 %
	1 Year	1.150	-0.208	-	+6.68 %
	2 Years	2.000	+0.014		+14.50
Long Term Return	3 Years	3.350	+2.447		+50.62
	5 Years	6.250	+2.385		+74.99
Annualised Return	Annualised		2		+11.84

Period		Dividend Received	Capital Appreciation	Total Shareholder Re	turn
	5 Days	100	+0.020		+1.42 %
Short Term Return	10 Days	35	-0.080		-5.30 %
	20 Days		-0.143		-9.09 %
	3 Months	0.030	+0.050		+5.80 %
Medium Term Return	6 Months	0.068	-0.117	1	-3.17 %
Return	1 Year	0.135	+0.050	-	+13.41 9
	2 Years	0.275	+0.317	_	+53.19 9
Long Term Return	3 Years	0.380	+0.177		+44.45 %
	5 Years	0.640	-0.055		+39.39 %
Annualised Return	Annualised	121	2		+6.87 %

Disclaimer: The information on this page is provided as a service to readers. It does not constitute financial advice and/or any investment recommendations. Past performance is not indicative of future



BROKERS' CALL

Week: 07 October - 13 October 2022

FRIDAY OCT 14, 2022 Invest | 16

More Brokers' Call

AMINVESTMENT BANK See Mor	e Call	Target Price	Release Date
Top Glove Corporation Berhad (7113)	HOLD	RM0.60	7 Oct 2022
Bintulu Port Holdings Berhad (5032)	BUY	RM6.05	11 Oct 2022
Maxis Berhad (6012)	HOLD	RM3.90	12 Oct 2022
BIMB SECURITIES SDN BHD See Mor	e Call	Target Price	Release Date
Cocoaland Holdings Berhad (7205)	SELL	RM1.22	10 Oct 2022
Malaysia Marine And Heavy Engineering Holding Berhad (5186)	s BUY	RM0.65	12 Oct 2022
CGS CIMB See Mor	e Call	Target Price	Release Date
Telekom Malaysia Berhad (4863)	ADD	RM7.30	7 Oct 2022
KENANGA See Mor	e Call	Target Price	Release Date
KESM Industries Berhad (9334)	MARKET PERFORM	RM6.65	12 Oct 2022
AEON Co. (M) Berhad (6599)	OUTPERFORM	RM1.95	13 Oct 2022
Alliance Bank Malaysia Berhad (2488)	OUTPERFORM	RM4.20	13 Oct 2022
Alliance Bank Malaysia Berhad (2488)	OUTPERFORM	RM4.20	13 Oct 2022
Alliance Bank Malaysia Berhad (2488) MIDF See Mor		RM4.20 Target Price	13 Oct 2022 Release Date
MIDF See Mor	e Call	Target Price	Release Date
MIDF See Mor CIMB Group Holdings Berhad (1023)	e Call BUY	Target Price RM6.16	Release Date 7 Oct 2022
MIDF See Mor CIMB Group Holdings Berhad (1023) Spritzer Berhad (7103)	e Call BUY BUY BUY	Target Price RM6.16 RM2.54	Release Date 7 Oct 2022 7 Oct 2022
MIDF See Mor CIMB Group Holdings Berhad (1023) Spritzer Berhad (7103) Pintaras Jaya Berhad (9598) Malaysia Marine And Heavy Engineering Holding	e Call BUY BUY BUY	Target Price RM6.16 RM2.54 RM2.82	Release Date 7 Oct 2022 7 Oct 2022 12 Oct 2022
MIDF See Mor CIMB Group Holdings Berhad (1023) Spritzer Berhad (7103) Pintaras Jaya Berhad (9598) Malaysia Marine And Heavy Engineering Holding	e Call BUY BUY BUY S BUY	Target Price RM6.16 RM2.54 RM2.82	Release Date 7 Oct 2022 7 Oct 2022 12 Oct 2022
MIDF See Mor CIMB Group Holdings Berhad (1023) Spritzer Berhad (7103) Pintaras Jaya Berhad (9598) Malaysia Marine And Heavy Engineering Holding Berhad (5186)	e Call BUY BUY BUY S BUY	Target Price RM6.16 RM2.54 RM2.82 RM0.54	Release Date 7 Oct 2022 7 Oct 2022 12 Oct 2022 12 Oct 2022
MIDF See Mor CIMB Group Holdings Berhad (1023) Spritzer Berhad (7103) Pintaras Jaya Berhad (9598) Malaysia Marine And Heavy Engineering Holding Berhad (5186)	e Call BUY BUY BUY S BUY	Target Price RM6.16 RM2.54 RM2.82 RM0.54 Target Price	Release Date 7 Oct 2022 7 Oct 2022 12 Oct 2022 12 Oct 2022 Release Date
MIDF See Mor CIMB Group Holdings Berhad (1023) Spritzer Berhad (7103) Pintaras Jaya Berhad (9598) Malaysia Marine And Heavy Engineering Holding Berhad (5186) UOB KAYHIAN See Mor Prolexus Berhad (8966)	e Call BUY BUY BUY BUY e Call e Call	Target Price RM6.16 RM2.54 RM2.82 RM0.54 Target Price RM0.61	Release Date 7 Oct 2022 7 Oct 2022 12 Oct 2022 12 Oct 2022 Release Date 7 Oct 2022
MIDF See Mor CIMB Group Holdings Berhad (1023) Spritzer Berhad (7103) Pintaras Jaya Berhad (9598) Malaysia Marine And Heavy Engineering Holding Berhad (5186) UOB KAYHIAN See Mor Prolexus Berhad (8966) TMC Life Sciences Berhad (0101)	e Call BUY	Target Price RM6.16 RM2.54 RM2.82 RM0.54 Target Price RM0.61 RM0.695	Release Date 7 Oct 2022 7 Oct 2022 12 Oct 2022 12 Oct 2022 12 Oct 2022 7 Oct 2022 11 Oct 2022 11 Oct 2022

Disclaimer: Inve\$t does not accept any liability whatsoever for any direct, indirect or consequential losses (including loss of profit) or damages that may arise from the use of information or opinions in this publication. The information and opinions in Inve\$t are not to be considered as an offer to sell or buy any of the securities discussed. Opinions expressed are subject to change without notice. The Brokers may, from time to time, have interests or positions in the securities mentioned. For the full report on each item listed on this page , please visit https://www.shareinvestor.com/my/brokers_call.

LONG COMPANIES

FRIDAY OCT 14, 2022



SHAREINVESTOR WEBPR step-by-step GUIDE

ShareInvestor WebPro > Screener > Predefined TA Screens > select market BURSA > Most Long Signals > click Scan Results or mouse over each company

IMPIANA HOTELS BERHAD (7243.MY)

system showing a higher probability of bullish sentiment on the share price.

DEFINITION: Top 10 stocks with Technical Analysis plus Pattern Matching by 60 pre-defined indicators by the

IMPIANA

Price updated at 13 Oct 2022 16:50

Last: 0.020	Change: -	0.005		Volume: 36,072
Last: U.UZU	Change (%): -20.0)0	Range: 0.020 - 0.025
TA Scanner Resu	n historical	data up	to 13 Oct 2022	
Conditio	on	Signal		Explanation
Bollinger Band: Bulli Term Volatility Brea Trending		Long	band(33 2. Volun	price above upper bollinger ,1). ne above average volume(50). ge volume(50) is above 300,000.
Bollinger Band: Bulli Term Volatility Brea Trending		Long	band(33 2. Volun	price above upper bollinger ;1). ne above average volume(10). ge volume(10) is above 300,000.
Bollinger Band: High Upper Bollinger Ban		Neutral		above upper bollinger band(20,2). ge volume(5) is above 100,000.
DM: Bullish Directio Movement	nal	Long	-DI(14) o	crossed below +DI(14)
Donchian Channels: Upper Donchian Cha	0	Long	High cro Channel	ossed above the upper Donchian (14,4)
MA: Short Term Bul Average Crossover	lish Moving	Long	MA(10) last 1 da	crossed above MA(15) within the ay.
MACD: Bullish MAC	D Crossover	Long	MACD(1	D(12,26) diff line crossed above the 2,26) signal line. D Histogram(12,26) is above 0.
Parabolic SAR: Bear SAR Reversal	ish Parabolic	Neutral	price 1 c	olic SAR 1 day ago above close lay ago for the last 5 days. olic SAR below close price

KEJURUTERAAN ASASTERA BERHAD (0193.MY)

KAB

Price updated at 13 Oct 2022 16:59

Last: 0.410 Change (%): +3.80 Range: 0.390 - 0.410

TA Scanner Results based on historical data up to 13 Oct 2022

Condition	Signal	Explanation
Bollinger Band: Bullish Lower Bollinger Band Support	Long	1. Low 1 day ago below lower bollinger band(20,2). 2. Close above close 1 day ago. 3. Average volume(5) is above 100,000.
Bollinger Band: Low Below Lower Bollinger Band	Neutral	 Low below lower bollinger band(20,2). Average volume(5) is above 100,000.
CCI: Bullish CCI Oversold And Reversing	Long	 CCI(26) below -100 and CCI(26) 1 day ago decreasing for the last 3 days. CCI(26) above CCI(26) 1 day ago
MA: Short Term Bearish Moving Average Crossover	Short	MA(10) crossed below MA(15) within the last 1 day.
Volume: 10 Days large value Buy Up trade	Long	 1. 150K value Buy Up greater than Sell Down by 20% for 10 days. 2. 50K-100K value Buy Up greater than Sell Down by 20% for 10 days. 3. Average volume(10) is above 1000000
Volume: 5 Days large value Buy Up trade	Long	 1. 150K value Buy Up greater than Sell Down by 20% for 5 days. 2. 50K-100K value Buy Up greater than Sell Down by 20% for 5 days. 3. Average volume(10) is above 1000000
Volume: Consecutive Days Of Increasing Average Volume	Long	 Average Volume(20) has been increasing over the last 2 weeks. Average volume(20) is above 100000

Disclaimer: The information on this page is provided as a service to readers. It does not constitute financial advice and/or any investment recommendations. Past performance is not indicative of future results. We assume no liability for damages resulting from or arising out of the use of such information. It would be best if you did your own research to make your personal investment decisions wisely or consult a licenced investment advisor.

GAMUDA BERHAD (5398.MY)

GAMUDA

Price updated at	Price updated at 13 Oct 2022 16:58				
Last: 3.950	Change: -0.040			Volume: 93,408	
Last: 3.930	Change (%	5): -1.00)	Range: 3.940 - 4.000	
TA Scanner Resu	lts based or	n historica	l data up	to 13 Oct 2022	
Conditio	n	Signal		Explanation	
Bollinger Band: Bulli Term Volatility Break Trending		Long	band(33, 2. Volum	price above upper bollinger 1). e above average volume(50). ge volume(50) is above 300,000.	
Bollinger Band: Bullish Short Term Volatility Breakout and Trending		Long	band(33, 2. Volum	price above upper bollinger 1). e above average volume(10). je volume(10) is above 300,000.	
MACD: Bullish MACD Crossover		Long	MACD(12	(12,26) diff line crossed above the 2,26) signal line. Histogram(12,26) is above 0.	
Volume: 10 Days lar Up trade	ge value Buy	Long	by 20% fo 2. 50K-10 Down by	value Buy Up greater than Sell Down or 10 days.)0K value Buy Up greater than Sell 20% for 10 days. je volume(10) is above 1000000	
Volume: Consecutiv Increasing Average		Long	over the l	je Volume(20) has been increasing last 2 weeks. je volume(20) is above 100000	

ALLIANCE BANK MALAYSIA BERHAD (2488.MY)

ABMB

Price updated at 13 Oct 2022 16:56

Last: 3.620	Change: -	Volume: 8,407
Last: 3.020	Change (%): -	Range: 3.600 - 3.620

TA Scanner Results based on historical data up to 13 Oct 2022

		– –
Condition	Signal	Explanation
Bollinger Band: High Above Upper Bollinger Band	Neutral	 High above upper bollinger band(20,2). Average volume(5) is above 100,000.
Candlestick: Indecision Doji	Neutral	Indecision: Doji
DM: Bullish Directional Movement	Long	-DI(14) crossed below +DI(14)
Donchian Channels: High Above Upper Donchian Channels	Long	High crossed above the upper Donchian Channel(14,4)
MA: Short Term Bullish Moving Average Crossover	Long	MA(10) crossed above MA(15) within the last 1 day.
Volume: 5 Days large value Buy Up trade	Long	 1. 150K value Buy Up greater than Sell Down by 20% for 5 days. 2. 50K-100K value Buy Up greater than Sell Down by 20% for 5 days. 3. Average volume(10) is above 1000000

MESTRON HOLDINGS BERHAD (0207.MY)

MESTRON

Price updated at 13 Oct 2022 16:58

	Last: 0.390 Change: - Change (%): -			Volume: 137,950
Last: 0.390				Range: 0.390 - 0.395
TA Scanner Resu	lts based on	historical	data up	to 13 Oct 2022
Conditio	on	Signal		Explanation
MACD: Bullish MAC	D Crossover	Long	MACD(1	D(12,26) diff line crossed above the 12,26) signal line. D Histogram(12,26) is above 0.
Price: New 52 Week High		Long	 Stock reach a new 52 week high. Average volume(30) is above 50000. 	
Volume: 10 Days lar Up trade	ge value Buy	Long	Down by 2. 50K-1 Down by	value Buy Up greater than Sell y 20% for 10 days. 00K value Buy Up greater than Sell y 20% for 10 days. ge volume(10) is above 1000000
Volume: 5 Days larg Up trade	e value Buy	Long	Down by 2. 50K-1 Down by	value Buy Up greater than Sell y 20% for 5 days. 00K value Buy Up greater than Sell y 20% for 5 days. ge volume(10) is above 1000000

LONG COMPANIES



SCICOM (MSC) BERHAD (0099.MY) M

SCICOM

Price updated at 13 Oct 2022 16:57

0 070	Change: +0.005	Volume: 3,318
Last: 0.970	Change (%): +0.52	Range: 0.960 - 0.975

TA Scanner Results based on historical data up to 13 Oct 2022

Condition	Signal	Explanation
Bollinger Band: Bullish Lower Bollinger Band Support	Long	 Low 1 day ago below lower bollinger band(20,2). Close above close 1 day ago. Average volume(5) is above 100,000.
Bollinger Band: Low Below Lower Bollinger Band	Neutral	 Low below lower bollinger band(20,2). Average volume(5) is above 100,000.
Candlestick: Bullish Harami	Long	Bullish: Harami
MACD: Oversold	Long	 MACD Histogram(12,26,9) reached a new 6 month low. MACD Histogram(12,26,9) has been below 0 for the last 3 weeks.
Price: New 52 Week Low	Short	1. Stock reach a new 52 week low. 2. Average volume(30) is above 50000.
Williams %R: Bullish Williams %R	Long	1. Williams %R(26) between -80 and -100. 2. Average volume(5) is above 100,000.

HENG HUAT RESOURCES GROUP BERHAD (0175.MY) MÍ

HHGROUP

Price undated at 13 Oct 2022 16.59

Price updated at	+0.010)	Volume: 44,901		
Last: 0.425		(%): +2.		Range: 0.415 - 0.440	
TA Scanner Resu				up to 13 Oct 2022	
Condition	I	Signal		Explanation	
Bollinger Band: Bullish Long Term Volatility Breakout and Trending		Long	 Close price above upper bollinger band(33,1). Volume above average volume(50). Average volume(50) is above 300,000. 		
Bollinger Band: Bullish Short Term Volatility Breakout and Trending		Long	 Close price above upper bollinger band(33,1). Volume above average volume(10). Average volume(10) is above 300,000. 		
Bollinger Band: High Above Upper Bollinger Band		Neutral	 High above upper bollinger band(20,2). Average volume(5) is above 100,000. 		
Donchian Channels: High Above Upper Donchian Channels		Long	High crossed above the upper Donchian Channel(14,4)		
MA: Short Term Bea Moving Average Cro		Short	MA(10) 1 day.	crossed below MA(15) within the last	
MACD: Bullish MAC Crossover	D	Long	MACD(1	D(12,26) diff line crossed above the 2,26) signal line. D Histogram(12,26) is above 0.	
Price: New 52 Week High		Long		reach a new 52 week high. ge volume(30) is above 50000.	
Williams %R: Bearis Williams %R	h	Short		ms %R(26) between 0 and -20. ge volume(5) is above 100,000.	

IOI CORPORATION BERHAD MĨ (1961.MY)

IOICORP

Price updated at 13 Oct 2022 16:56 Volume: 21,445 Change: -0.020 Last: 3.660 Range: 3.590 - 3.690 Change (%): -0.54 TA Scanner Results based on historical data up to 13 Oct 2022 Condition Signal Explanation Bollinger Band: Low Below Neutral "1. Low below lower bollinger band(20,2). 2. Average volume(5) is above 100,000. Lower Bollinger Band CCI: Bullish CCI Oversold And 1. CCI(26) below -100 and CCI(26) 1 day ago Long decreasing for the last 3 days. Reversing

2. CCI(26) above CCI(26) 1 day ago

MICROLINK SOLUTIONS BERHAD (0126.MY) M

MICROLN

Price updated at	13 Oct 2022 1	6:59

Last: 0.650	Change:	+0.02	0	Volume: 36,573					
	Change	(%): +3 .	17	Range: 0.625 - 0.660					
TA Scanner Resu	TA Scanner Results based on historical data up to 13 Oct 2022								
Condition		Signal		Explanation					
Donchian Channels: High Above Upper Donchian Channels		Long	High crossed above the upper Donchian Channel(14,4)						
Volume: 10 Days large value Buy Up trade		Long	 1. 150K value Buy Up greater than Sell Down by 20% for 10 days. 2. 50K-100K value Buy Up greater than Sell Down by 20% for 10 days. 3. Average volume(10) is above 1000000 						
Volume: 5 Days large value Buy Up trade		Long	 1. 150K value Buy Up greater than Sell Do by 20% for 5 days. 2. 50K-100K value Buy Up greater than Se Down by 20% for 5 days. 3. Average volume(10) is above 1000000 						
Volume: Consecutiv Increasing Average		Long	over the	age Volume(20) has been increasing e last 2 weeks. age volume(20) is above 100000					

HONG LEONG CAPITAL BERHAD (5274.MY) **Y**

HLCAP

Last: 6.250	Change:	+0.050)	Volume: 11,920			
Last: 0.230	Change	(%): +0.	81	Range: 6.110 - 6.250			
TA Scanner Results based on historical data up to 13 Oct 2022							
Condition		Signal	Explanation				
Bollinger Band: Bullish Lower Bollinger Band Support		Long	 Low 1 day ago below lower bollinger band(20,2). Close above close 1 day ago. Average volume(5) is above 100,000. 				
Bollinger Band: Low Below Lower Bollinger Band		Neutral	 Low below lower bollinger band(20,2). Average volume(5) is above 100,000. 				
MA: Short Term Bullish Moving Average Crossover		Long	MA(10) crossed above MA(15) within the 1 day.				
MACD: Bearish MACD		Short	1. MACD(12	2,26) diff line crossed below the			

Crossover	Short	MACD(12,26) diff line crossed below the MACD(12,26) signal line. 2. MACD Histogram(12,26) is below 0.
Volume: 10 Days large value Buy Up trade	Long	 1. 150K value Buy Up greater than Sell Down by 20% for 10 days. 2. 50K-100K value Buy Up greater than Sell Down by 20% for 10 days. 3. Average volume(10) is above 1000000
Volume: 5 Days large value Buy Up trade	Long	 1. 150K value Buy Up greater than Sell Down by 20% for 5 days. 2. 50K-100K value Buy Up greater than Sell Down by 20% for 5 days. 3. Average volume(10) is above 1000000

Disclaimer: The information on this page is provided as a service to readers. It does not constitute financial advice and/or any investment recommendations. Past performance is not indicative of future results. We assume no liability for damages resulting from or arising out of the use of such information. It would be best if you did your own research to make your personal investment decisions wisely or consult a licenced investment advisor.

Condition	Signal	Explanation
Volume: 10 Days large value Buy Up trade	Long	 1. 150K value Buy Up greater than Sell Down by 20% for 10 days. 2. 50K-100K value Buy Up greater than Sell Down by 20% for 10 days. 3. Average volume(10) is above 1000000
Volume: 5 Days large value Buy Up trade	Long	 1. 150K value Buy Up greater than Sell Down by 20% for 5 days. 2. 50K-100K value Buy Up greater than Sell Down by 20% for 5 days. 3. Average volume(10) is above 1000000
Williams %R: Bullish Williams %R	Long	1. Williams %R(26) between -80 and -100. 2. Average volume(5) is above 100,000.

CEO Suite

FRIDAY OCT 14, 2022 Inveșt | 19

Rising post-pandemic: HOW HEINEKEN BEAT THE ODDS



Equipped with its future-proof EverGreen strategy, HEINEKEN Malaysia looks forward to delivering greater performance in years to come as it invests behind its brand. he ability to differentiate pretty much translates to survival given today's hyper-competitive environment - so say Jack Trout and Steve Rivkin co-authors of 'Differentiate or Die.' But it's crucial to focus on the right positioning to create a distinct advantage.

Thus, raises the question: Did HEINEKEN Malaysia get it right?

Competing as one of Muslim-majority Malaysia's two brewers, HEINEKEN Malaysia logged in net profit of RM199.5 million in first half of this year, 68% higher than it chalked pre-pandemic in 2019. This feat was achieved on the back of a 50% revenue jump to RM1.3 billion against RM897.2 million in the corresponding period of 2021. Revenue was 29% higher than its pre-pandemic results.



WE HAD TO TAKE BOLD MOVES TO SUSTAIN OUR BUSINESS. WE HAD TO RIGHT-SIZE THE COST BASE AND ADAPT TO THE NEW MARKET REALITIES

Whether driven by the beer's inelastic demand, or pentup demand from a two-year lockdown drove on-trade sales, Heineken certainly did something right in positioning its brands – HEINEKEN®, Tiger and a new premium wheat beer, Edelweiss. After all, it did clinch three awards at the Putra Brand Awards with Tiger Beer winning the most prestigious Platinum Award, while HEINEKEN® and Guinness bagged Gold and Silver respectively.

Roland Bala, HEINEKEN Malaysia's Managing Director attributes the brewer's success to its team who work hard at connecting with consumers while delivering premium, world-class experiences.

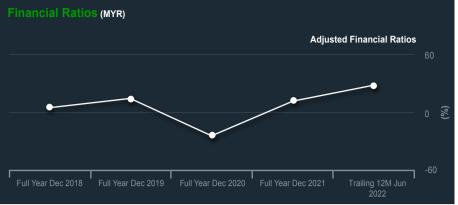
"We also had to take bold moves to sustain our business. We had to right-size the cost base and

CEO Suite

6-month Price Chart



5 years Revenue Growth Chart



Total Shareholder Return

Period		Dividend Received	Capital Appreciation	Total Shareholder Return			
	5 Days	-	+0.340	() () () () () () () () () ()	+1.45 %		
Short Term Return	10 Days	1.71	+0.040		+0.17 %		
20	20 Days	200	-0.100	l	-0.42 %		
	3 Months	200	+1.160	-	+5.11 %		
Medium Term Return	6 Months	0.660	-0.160		+2.08 %		
	1 Year	0.810	+0.520		+5.70 %		
	2 Years	1.980	+4.580		+34.06 %		
Long Term Return	3 Years	1.980	-1.360		+2.46 %		
	5 Years	4.240	+5.160		+50.32 %		
Annualised Return	Annualised	-	-		+8.49 %		

adapt to the new market realities. We reinvested into profitable growth, strengthened the bottom line, as well as invested in e-commerce channels and digital campaigns," explained HEINEKEN's first Malaysian MD.

He told Inve\$t that several initiatives had to be implemented to accelerate business activities, and improve operational efficiency in order to protect profitability and preserve cash.

For starters, HEINEKEN Malaysia tightened revenue management by ensuring effective promotions, sales mix and pricing were implemented. It also put in place cost saving measures, which included revision of commercial and marketing spend, while optimising capital management by leveraging on available borrowing facilities to ensure ongoing liquidity of the Group.

HEINEKEN Malaysia also stepped up efforts on digitalisation by accelerating e-commerce channels and digital campaigns, while it extended support for key stakeholders to restart their respective

CEO Suite

businesses. During the lockdown for instance, HEINEKEN Malaysia used the metaverse to replicate the experience of street food and added a feature to order food and beer delivered at home.

"We also supported our business partners and key stakeholders mostly in the on-trade business as well as the communities around us affected by income or job loss," said Roland.

He added that this led to marked improvement in HEINEKEN Malaysia's topline from better revenue management and logistics agility.

HEINEKEN Malaysia is a popular counter among retail investors for its favourable dividend policy. Based on the performance reported in the first half of 2022, HEINEKEN Malaysia declared a single tier interim dividend of 40sen per stock for the financial year ending 31 December 2022 to be paid on 11 November 2022 (Six months ended 30 June 2021: 15sen).

Bold moves to futureproof the business


Towards end 2020, Heineken introduced its EverGreen strategy, a global multiyear strategy to future-proof the business as it transforms and adapts to the fast-changing world. The strategy priorities included its premiumisation positioning, a continued investment focus on its brands, as well as driving efficiency through cost and value to enable reinvestments into its brands and business.

Moving forward, Roland expressed caution over continued pressure from global supply chain disruptions, rising input costs, weakening ringgit,



FRIDAY OCT 14, 2022 Invest | 22

AS OF JUNE THIS YEAR, CARBON EMISSIONS ARE DOWN 19% IN PRODUCTION AGAINST 2018 AND EFFORTS ARE ON TRACK TO ACHIEVE 86% REDUCTION BY 2025



I AM CONFIDENT THAT OUR TEAM WILL REMAIN AGILE IN RESPONDING TO THE VOLATILE BUSINESS ENVIRONMENT AND THE NEW MARKET REALITY, WITH A FOCUS TO DELIVER SUSTAINABLE GROWTH and rising inflation that will impact consumer purchasing power.

"Nevertheless, I am confident that our team will remain agile in responding to the volatile business environment and the new market reality, with a focus to deliver sustainable growth," he added.

Early August, the brewer raised its beer price by 6%-8%, off- and on-trade, in response to the rising input costs, however the impact on demand was minimal.

It's not just the can that's green

Abetted by its guiding credo 'Brew a Better World,' HEINEKEN Malaysia is driving its sustainability agenda on creating a positive impact where it operates by taking on a responsibility towards people, planet and performance. The brewer was recently awarded 'Company of the Year for Environmental Sustainability

& Social Initiatives' and the 'Long-Standing Excellence in Sustainability Award' for its initiatives in Environmental and Social sustainability areas at the Sustainability & CSR Malaysia Awards 2022.

In championing the environmental factors, HEINEKEN Malaysia's focus extends to its full value chain. While steadfast in its commitment to reach zero-carbon emissions in production by 2030, it is also working to mirror the results through its entire value chain by 2040.

CEO Suite

"Of course, this does not happen overnight as we need the collective efforts of all stakeholders including our business partners, and our suppliers," explained Roland.

By the end of the year, it estimates that 75% of electricity consumption at its Sungei Way Brewery will be from renewable sources. Efforts are also underway to install solar photovoltaic panels in 2023, and explore ways to decarbonise its thermal energy use for greater energy efficiency in future. As of June this year, carbon emissions are down 19% in production against 2018 and efforts are on track to achieve 86% reduction by 2025.

Other efforts to stay green include recycling and upcycling 100% of its by-products and production waste and reducing water consumption in production, maximise water circularity and fully balance water used in its products.

WE ARE PROUD TO BE RANKED NUMBER TWO OUT OF 312 COMPANIES ON BURSA MALAYSIA BENCHMARKED IN THE BOARD DIVERSITY INDEX 2021 AND HAVE A 55:45 MALE TO FEMALE RATIO IN THE MIDDLE TO SENIOR MANAGEMENT POSITIONS

In achieving its Environmental, Social and Governance (ESG)

agenda, HEINEKEN Malaysia's talent pipeline looks at the diversity, equity, and inclusion (DE&I) mix. It also strives to achieve gender balance in the workplace.

"We are proud to be ranked number two out of 312 companies on Bursa Malaysia benchmarked in the Board Diversity Index 2021 and have a 55:45 male to female ratio in the middle to senior management positions," Roland revealed.

As of 13 October market close, Heineken's share price is RM23.60.

FBM KLCI SEEN HITTING 1,580 POINTS BY YEAR-END -RAKUTEN

A coording to Rakuten Trade head of research Kenny Yee Shen Pin, the FBM KLCI is expected to hit 1,580 points by year-end. The possibility of the US Federal Reserve lowering interest rate hikes will provide some stability for the regional and local bourses. He anticipates FBM KLCI to possibly touch 1,580 points by the end of 2022, premised on a very reasonable 13 times calendar year 2022 (CY22) price-to-earnings (PE) ratio. The banking and telecommunication sectors would support the momentum. This is also premised on the much improved earnings growth for CY23, at 6.8%. This is in view of better corporate performance, especially from the banking sector.

Speaking at a briefing titled "A 'wow' Budget", he said the construction sector will also likely play a significant role to improve the economy from the present slowdown. At the moment, corporate earnings are on a downtrend, with growth revised from 4.3% to about 1%. This was attributed to the cut in profit estimates for the manufacturing and

MARKET SENTIMENTS

utilities sectors. The manufacturing sector, particularly glove, saw an almost 90% slash in earnings. The banking sector is expected to have a 15% to 16% growth next year, in view of the current high interest-rate environment.

FRIDAY OCT 14, 2022 Invest | 26

The FBM KLCI is now trading at a PE of 11.5 times, below its five-year historical average of 18.4 times or a 40% discount. Regional valuations are also trading below their respective historical average. Although Budget 2023 holds no legality now given the Parliament's dissolution on Monday, until the new government tables a new one, the budget covered the whole spectrum of the country's population.

In the last two or three budgets, there has been a lack of an injection of funds into the country's main engine, which is the construction sector. This is crucial as the construction sector has the highest multiplier effect in terms of economic growth. Although its contribution to gross domestic product is not high, the construction sector has more than 100 linkages into other segments of the economy, from the upstream to downstream players. Therefore, it acts as a wealth creator for many industries.

Market volatilities, primarily from the United States, remain a persistent headwind for Bursa's performance. Commodities like crude palm oil (CPO) and crude oil have experienced wild gyrations. The price of CPO fell by about 47% to RM3,800 from a high of RM7,200, while Brent crude oil declined by more than 20% to US\$96 (RM448.5) per barrel from US\$130 (RM607.3) per barrel.

Although foreign shareholding of shares is low, it is on an improving trend, backed by foreign net inflows which are currently at RM6.5bil. Foreign shareholding in the equity market as of September 2022 was at 12.4%. Following consecutive declines in 2020 and 2021, foreign shareholding actually touched the lowest at the end of 2021, at 11.35%. However, the situation has improved, underpinned by foreign net inflows so far this year. The Fed is expected to be less aggressive with interest rate hikes next year. This will likely strengthen the ringgit against the US dollar in the second half of 2023. He is of the belief that Bank Negara will implement another 25-basis-point hike in interest rates in order to

MARKET SENTIMENTS

stop the ringgit from weakening further. While regional market volatility remains high, Malaysia's volatility is below its peers as the local bourse is a captive market. A large portion of the shares are held domestically and foreign shareholding is still at a low level. Hence volatility in the country is on a low side compared with regional peers.

FRIDAY OCT 14, 2022 Invest | 27

IMF UPS MALAYSIA'S 2022 GROWTH FORECAST TO 5.4%, CUTS 2023 PROJECTION TO 4.4%, WARNS OF GLOBAL RECESSION

According to the International Monetary Fund (IMF) in its World Economic Outlook Report October 2022 released on Wednesday (Oct 12), it has raised its gross domestic product (GDP) growth forecast for Malaysia in 2022 to 5.4% from 5.1%. At the same time, the fund cautioned that for the global economy in 2023, worse is to come. It also projected that Malaysia would grow at 4.4% next year, lower than its initial forecast of 4.7% in July. The revision upwards for 2022 comes less than three months after the IMF in July cut its projected 2022 growth for Malaysia to 5.1% from 5.6%. The IMF's projection is lower than Malaysia's official forecast growth of 6.5%-7.0%.

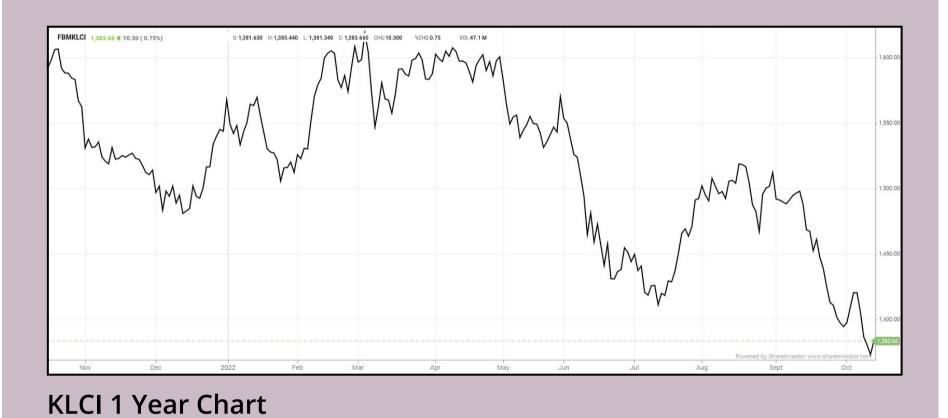
The IMF also downgraded 2023 global economic growth to 2.7% from 2.9% in its July forecast, with a 25% probability that world GDP would fall below 2%. It cautioned that more than a third of the global economy would contract this year, and in 2023, the three largest economies — the US, EU and China — would continue to stall. In short, the worst is yet to come, and for many people, 2023 will feel like a recession. The global economy continues to face steep challenges, due to lingering effects from the Russian-Ukraine war, persistent and broadening inflation pressures and economic slowdown in China.

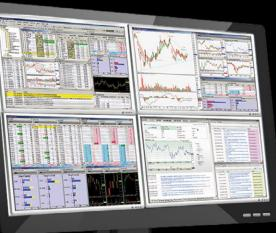
IMF foresees that global inflation may escalate to 8.8% this year, from 4.7% in 2021, before tapering to 6.5% in 2023 and 4.1% by 2024. Upside inflation surprises have been most widespread among advanced economies, with greater variability in emerging markets. As storm clouds gather, policymakers need to keep a steady hand. The fund also highlighted that the sharp appreciation of the US dollar adds

price pressure to emerging markets, which are already facing a very challenging external environment as capital flows have not recovered and many low-income economies remain in debt distress. The 2022 shocks will re-open economic wounds that were only partially healed following the pandemic.

EYE ON THE MARKETS

This week, on Friday (14Oct), the Ringgit opened at 4.6945 against the USD from 4.6660 on Tuesday (11Oct). Meanwhile, the Ringgit was 3.2982 to the Sing Dollar on Friday (14Oct). On Tuesday (11Oct), the FBM KLCI opened at 1400.58. As at Friday (14Oct) 10:00am, the FBM KLCI is down 17.33 points for the week at 1383.25. Over in US, the overnight Dow Jones Industrial Average closed up 827.87 points (+2.83%) to 30,038.72 whilst the NASDAQ gained 232.05 points (+2.23%) to 10,649.15.



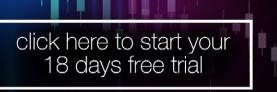




The advanced analytics software designed for today's active traders

Fully Customisable . Powerful Charting . Multiple Platform Access . High Speed Updates . Price Movements . Screener (FA & TA)

FRIDAY OCT 14, 2022 Invest | 28



REGIONAL MARKETS

Invest |29

Over 5 trading days



Price > Stock Prices
 Select Market: NASDAQ / NYSE / IDX / SET / HKEX / SGX (One bourse at a time)
 select Stocks Tab

ShareInvestor WebPro (www.shareinvestor.com/my)

 select Ranking Top Gainers or Top Losers (Over 5 Trading Days)
 Mouse over Column Layout > select Edit Customs > select Name Done Price > select 5 Da

Change > select 52 Weeks High	select 52 Weeks Low	> Mouse Over Column Lavout	> select Custom
onunge - select oz weeks mign		 Wouse over oblammedyout 	

NASDAQ (USD)										
Top Gainers						Top Losers				
Name	Last Done	Change Over 5 Days	52 Weeks High	52 Weeks Low	Name	Last Done	Change Over 5 Days	52 Weeks High	52 Weeks Low	
AMGEN INC	251.660	+20.720	258.450	198.640	MERCADOLIBRE INC	822.060	-107.120	1,711.020	600.685	
REGENERON PHARMACEUTICALS INC	752.560	+20.700	754.670	538.010	MONOLITHIC POWER SYSTEM INC	331.960	-63.390	580.000	323.370	
DICE THERAPEUTICS INC	42.230	+20.170	45.990	12.635	LAM RESEARCH CORP	340.610	-56.990	731.849	322.310	
COCA-COLA CONSOLIDATED INC	457.000	+17.280	656.110	390.000	KLA CORPORATION	278.540	-48.950	457.120	276.620	
BEIGENE LTD SPON ADS EACH REPR 13 ORD SHS	151.890	+17.020	392.300	118.180	ZSCALER INC	145.130	-37.790	376.110	125.120	

				NYSE	E (USD)
Name	Last Done	Change Over 5 Days	52 Weeks High	52 Weeks Low	Name
BERKSHIRE HATHAWAY INC	415,222.000	+9212.020	544,389.260	393,012.250	NVR INC
AUTOZONE INC	2,282.760	+108.760	2,362.240	1,685.980	METTLER-TOLEDO IN
TEXAS PACIFIC LAND CORPORATION	2,097.950	+73.410	2,076.120	946.290	
CHIPOTLE MEXICAN GRILL	1,558.240	+51.250	1,895.990	1,196.280	SERVICENOW INC
BOSTON BEER CO INC	371.020	+28.570	547.710	287.000	BIO RAD LABORATOF

Top Losers								
Name	Last Done Over 5 Days		52 Weeks High	52 Weeks Low				
NVR INC	4,037.080	-274.050	5,982.445	3,576.010				
METTLER-TOLEDO INTERNATIONAL INC	1,131.630	-71.550	1,714.750	1,081.670				
SERVICENOW INC	361.900	-56.530	707.600	365.935				
BIO RAD LABORATORIES INC	397.280	-53.170	784.400	395.260				
TYLER TECHNOLOGIES INC	324.750	-41.250	557.550	300.850				

IDX (Rupiah)									
	Top Gain	ers			Top Losers				
Name	Last Done	Change Over 5 Days	52 Weeks High	52 Weeks Low	Name	Last Done	Change Over 5 Days	52 Weeks High	52 Weeks Low
BAYAN RESOURCES TBK.	72,925.000	+5625.000	85,000.000	23,500.000	INDOINTERNET TBK.	19,400.000	-2,225.000	25,625.000	18,300.000
DIAN SWASTATIKA SENTOSA TBK	38,850.000	+850.000	56,400.000	24,850.000	BANK JAGO TBK.	5,400.000	-1,550.000	19,500.000	5,400.000
BANK DANAMON INDONESIA TBK.	3,010.000	+420.000	3,050.000	2,270.000	INDO KORDSA TBK.	8,300.000	-1,050.000	13,750.000	6,350.000
CHAMP RESTO INDONESIA TBK.	2,250.000	+335.000	2,310.000	635.000	INDO TAMBANGRAYA MEGAH TBK.	42,500.000	-800.000	45,250.000	19,025.000
BANK BISNIS INTERNASIONAL TBK.	4,600.000	+280.000	6,000.000	58.087	INDOSTERLING TECHNOMEDIA	5,100.000	-700.000	10,200.000	2,960.000

	SET (Thai Baht)												
	Top Gainers						Top Losers						
Name	Last Done	Change Over 5 Days	52 Weeks High	52 Weeks Low	Name		Last Done	Change Over 5 Days	52 Weeks High	52 Weeks Low			
INSURE	225.000	+9.000	700.000	22.000		DELTA	640.000	-26.000	708.000	287.000			
OHTL	426.000	+8.000	468.000	316.000		SCC	308.000	-13.000	402.000	308.000			
NSI	187.500	+7.000	190.500	79.500		JTS	52.000	-8.000	594.000	50.500			
ТНС	68.750	+2.750	99.500	32.750		HANA	33.500	-5.750	96.250	33.250			
JWD	18.500	+2.400	24.400	12.500		ADVANC	184.500	-5.500	242.000	183.500			

HKEX (HKD)													
	Top Gainers					Top Losers							
Name	Last Done	Change Over 5 Days	52 Weeks High	52 Weeks Low	Name Last Done Over			52 Weeks High	52 Weeks Low				
BEIGENE LTD	87.900	+3.050	239.600	73.800	TRIP COM GROUP LTD	187.400	-53.400	261.200	123.300				
CONFIDENCE INTELLIGENCE HOLDINGS LT	38.000	+1.650	39.000	17.020	YUM CHINA HOLDINGS INC	345.200	-41.000	478.200	281.000				
CHONGQING HONGJIU FRUIT CO LTD	38.500	+1.500	43.600	30.050	BILIBILI INC	92.400	-37.300	710.000	92.100				
BEIJING ENTERPRISE HLDGS	23.500	+0.950	31.150	21.300	TENCENT HOLDINGS LIMITED	246.200	-31.600	499.720	246.200				
CHINA RESOURCES POWER HLDGS CO	13.420	+0.940	28.850	11.860	MEITUAN	146.000	-31.100	298.000	103.500				

SGX (SGD)													
	Top Gainers					Top Losers							
Name	Last Done	Change Over 5 Days	52 Weeks High	52 Weeks Low	Name	Last Done	Change Over 5 Days	52 Weeks High	52 Weeks Low				
GOLDEN ENERGY	0.925	+0.090	0.945	0.275	NIO INC. USD OV	12.620	-3.380	25.350	12.560				
SING INV & FIN	1.500	+0.060	1.620	1.410	JARDINE C&C	32.470	-2.810	36.850	20.120				
KODA	0.500	+0.050	0.861	0.445	JMH USD	50.270	-2.430	62.100	49.500				
YZJ SHIPBLDG SGD	1.150	+0.050	1.270	0.537	DBS	32.630	-0.960	37.490	29.450				
DATAPULSE TECH	0.135	+0.045	0.174	0.071	AEM SGD	3.250	-0.870	5.370	3.150				

Disclaimer: The information on this page is provided as a service to readers. It does not constitute financial advice and/or any investment recommendations. Past performance is not indicative of future results. We assume no liability for damages resulting from or arising out of the use of such information. It would be best if you did your own research to make your personal investment decisions wisely or consult a licenced investment advisor.

FROM THE OBSERVER

OUR OBSERVATIONS OF THE AGMS WE ATTENDED



Devanesan Evanson

Chief Executive Officer, Minority Shareholders Watch Group his week, The Observer will shed some light on our observations from our attendance at hundreds of meetings every year.

THE RETURN OF PHYSICAL MEETINGS

For the past two years, the COVID-19 pandemic has led to various lockdowns throughout Malaysia. The pandemic had resulted in many PLCs conducting their general meetings virtually. This has led to seasoned shareholders missing the aura and ambience of the physical meeting – with the door gifts and hospitality – and the ability to articulate their thoughts energetically to the board of directors face-to-face. With the nationwide movement control orders (MCOs) to curb the spread of COVID-19 finally ending on 3 January 2022, PLCs have restarted to resume physical meetings after a long hiatus of close to two years.

FROM THE OBSERVER

One of the very few PLCs that held their physical annual general meeting (AGM) post-MCO was a Penang-based poultry player. Its AGM, held in March 2022, saw a turnout of 18 shareholders with everyone wearing their mask and keeping their physical distance. All its directors were present at the meeting with a foreign director attending virtually from Jakarta. The presence of the foreign director was visibly shown to shareholders via a live video call throughout the session.

FRIDAY OCT 14, 2022 **Invest** | 31

Then recently, a major gloves producer resumed its practice of holding physical AGM after a two-year hiatus. The Company, which is the largest producer of nitrile gloves in the world had been on the radar of investors even as the glove industry is mired with issues of excess capacity and falling average selling prices. As such, the AGM was timely and pertinent for shareholders and investors. The AGM was wellattended by shareholders with the presence of about 200 participants. Among the key concerns voiced by the shareholders is the future of the Company as the industry that the Company is operating in is facing a lot of headwinds. Overall, the Chairman of the Company handled the AGM well by responding to all the questions posed and presenting a good overview of the navigation of the Company. Besides, directors were seen mingling and making small talk with shareholders before the commencement of the meeting. This added some personal touch and colour to the otherwise rather formal meeting.

THE PECULIAR CASE OF ABSENTING CHAIRMAN

While many PLCs and directors could not wait longer to reconnect with shareholders physically after two years, we have encountered a peculiar case of a company's chairman being absent from AGMs for years. A company's board, led by the chairman, is mandated to set strategic direction for the organization and provide governance oversight on various matters. This depicts the crucial roles being played by a chairman in a listed company. Therefore, the presence of the Chairman at AGMs, which is usually chaired by the Chairman, is essential.

The executive chairman of a listed company, which was mainly involved in the trading of duty-free and non-dutiable merchandise, was absent from AGMs for the past seven years, based on the extract of the company's minutes of meetings and our internal records. We are baffled by his persistent absence from AGMs as a general meeting is usually

FROM THE OBSERVER

scheduled well ahead and the availability of directors' attendance is sought before fixing the date of an AGM. However, when it came to board meetings, the Chairman recorded full attendance for the past 5 years. Hopefully, the executive chairman will be present at the company's AGM moving forward. The wait is too long for shareholders to see him at AGM. The leader of the board is expected to attend AGMs - this is a reasonable expectation.

INTERACTION DURING VIRTUAL MEETINGS

As the COVID-19 pandemic wanes, the return of physical AGMs is welcomed by shareholders. However, at the same time, a vast majority of shareholders also favour the option of remote participation. Virtual meeting provides greater flexibility and engagement opportunities for all shareholders regardless of their location. On the flip side, many shareholders found virtual meetings less engaging and less interactive. Based on our observations, insufficient time allocated for Q&A sessions and unsatisfactory answers provided by the Board are the two common issues noted with virtual meetings. Such issues are almost never encountered with physical AGMs. In September, a PLC involved in the business of toner manufacturing announced a five minute break during its AGM to compile questions from shareholders. However, the board did not even answer any question after the short interval. Instead, the chairperson explained that they would answer the questions via email as well as publish them on the company's website. The chairperson then ended the Q&A session and proceeded to the voting session.

Similarly, a property developer also requested a two-minute break to collate questions raised by shareholders. Based on our experience, such a pause in between is rather "unusual".

Generally, an AGM is conducted continuously without breaks in between till the meeting is adjourned for the voting session. The pause may give the impression that the Board is cherry picking questions instead of responding to all posted questions during the meeting.

Both physical and virtual AGMs have their respective advantages and disadvantages. The hybrid AGM bridges both these types of AGMs and offers the best of both worlds. In the absence of hybrid AGMs, we are inclined to prefer a physical AGM.



DEFINITION: Insider Activity shows the trades made by substantial shareholders or directors of the company. Purchases by the directors and company share buyback may indicate the share price is undervalued and brings confidence to the price trend of the share price.



ShareInvestor WebPro > Fundamental > Insider Trades > click Search tab > Select Bursa > click Stock name > scroll up and leave at <Select Counter> Type Date Range for Announcement Date > click Search

Invest |33

Notice Period is 02 Octob	per –08 Octo	ber 2022					Notice Period is 02 Octol	ber -
Effective Change Date	Stock Name	Buyer/ Seller Name [Classification]	Bought / (Sold) ['000]	No. of S After T ['00	rade 0]		Effective Change Date	Sto Na
			Total	Total	% Held			
04 Oct 2022 - 05 Oct 2022	3A	MR TEO KWEE HOCK [SSH]	-229	40,796	8.342		04 Oct 2022 - 04 Oct 2022	AS
30 Sep 2022 - 03 Oct 2022	3A	MR TEO KWEE HOCK [SSH]	165	41,025	8.389		04 Oct 2022 - 04 Oct 2022	AS
04 Oct 2022 - 04 Oct 2022	ABMB	EMPLOYEES PROVIDENT FUND BOARD [SSH]	1,500	158,012	10.207		04 Oct 2022 - 04 Oct 2022	AS
03 Oct 2022 - 03 Oct 2022	ABMB	EMPLOYEES PROVIDENT FUND BOARD [SSH]	1,500	156,512	10.11		30 Sep 2022 - 30 Sep 2022 29 Sep 2022 - 29 Sep 2022	AS AS
30 Sep 2022 - 30 Sep 2022	ABMB	EMPLOYEES PROVIDENT FUND BOARD [SSH]	-149	155,012	10.013		30 Sep 2022 - 30 Sep 2022	AT
29 Sep 2022 - 29 Sep 2022	ABMB	EMPLOYEES PROVIDENT FUND BOARD [SSH]	259	155,162	10.023		29 Sep 2022 - 30 Sep 2022	AT
28 Sep 2022 - 28 Sep 2022	ABMB	EMPLOYEES PROVIDENT FUND BOARD [SSH]	1,355	154,902	10.006		04 Oct 2022 - 04 Oct 2022	AX
03 Oct 2022 - 03 Oct 2022	AEMULUS	MR FRIISCOR HO CHII SSU [DIR/CEO]	12	6,842	1.024		30 Sep 2022 - 30 Sep 2022	AX
03 Oct 2022 - 03 Oct 2022	AEON	EMPLOYEES PROVIDENT FUND BOARD [SSH]	1,000	147,987	10.54		29 Sep 2022 - 29 Sep 2022	AX
28 Sep 2022 - 28 Sep 2022 05 Oct 2022 - 05 Oct 2022	AEON	EMPLOYEES PROVIDENT FUND BOARD [SSH]	504 309	146,987 100,674	10.469 6.067		06 Oct 2022 - 06 Oct 2022	BA
03 Oct 2022 - 03 Oct 2022	AIRPORT	KUMPULAN WANG PERSARAAN (DIPERBADANKAN) [SSH] EMPLOYEES PROVIDENT FUND BOARD [SSH]	140	259,573	15.645		06 Oct 2022 - 06 Oct 2022	BA
30 Sep 2022 - 30 Sep 2022	AIRPORT	EMPLOYEES PROVIDENT FUND BOARD [35h]	450	259,433	15.636		04 Oct 2022 - 04 Oct 2022	BA
30 Sep 2022 - 30 Sep 2022	AIRPORT	KUMPULAN WANG PERSARAAN (DIPERBADANKAN) [SSH]	233	100,366	6.049		03 Oct 2022 - 03 Oct 2022	BA
28 Sep 2022 - 28 Sep 2022	AIRPORT	EMPLOYEES PROVIDENT FUND BOARD [SSH]	200	258,983	15.609		03 Oct 2022 - 03 Oct 2022	BA
04 Oct 2022 - 04 Oct 2022	ALLIANZ	EMPLOYEES PROVIDENT FUND BOARD [SSH]	5	12,930	7.266		03 Oct 2022 - 03 Oct 2022	BA
03 Oct 2022 - 03 Oct 2022	ALLIANZ	EMPLOYEES PROVIDENT FUND BOARD [SSH]	20	12,926	7.263		03 Oct 2022 - 03 Oct 2022	BA
30 Sep 2022 - 30 Sep 2022	ALLIANZ	EMPLOYEES PROVIDENT FUND BOARD [SSH]	109	12,906	7.252		03 Oct 2022 - 03 Oct 2022	BA
29 Sep 2022 - 29 Sep 2022	ALLIANZ	EMPLOYEES PROVIDENT FUND BOARD [SSH]	34	12,797	7.191		03 Oct 2022 - 03 Oct 2022	BA
28 Sep 2022 - 28 Sep 2022	ALLIANZ	EMPLOYEES PROVIDENT FUND BOARD [SSH]	14	12,764	7.172		03 Oct 2022 - 03 Oct 2022	BA
04 Oct 2022 - 04 Oct 2022	AMBANK	EMPLOYEES PROVIDENT FUND BOARD [SSH]	1,300	363,943	10.989		03 Oct 2022 - 03 Oct 2022	BA
03 Oct 2022 - 03 Oct 2022	AMBANK	EMPLOYEES PROVIDENT FUND BOARD [SSH]	1,500	362,643	10.95		30 Sep 2022 - 30 Sep 2022	BA
30 Sep 2022 - 30 Sep 2022	AMBANK	EMPLOYEES PROVIDENT FUND BOARD [SSH]	190	361,143	10.905		29 Sep 2022 - 29 Sep 2022	BA
29 Sep 2022 - 29 Sep 2022	AMBANK	EMPLOYEES PROVIDENT FUND BOARD [SSH]	-464	360,953	10.899		29 Sep 2022 - 29 Sep 2022	BA
28 Sep 2022 - 28 Sep 2022	AMBANK	EMPLOYEES PROVIDENT FUND BOARD [SSH]	774	361,416	10.913		28 Sep 2022 - 28 Sep 2022 04 Oct 2022 - 04 Oct 2022	BA
06 Oct 2022 - 06 Oct 2022	AME	MR LIM YOOK KIM [DIR/CEO]	1,050	122,784	19.165		03 Oct 2022 - 03 Oct 2022	BIN
06 Oct 2022 - 06 Oct 2022	AME	MR LIM YOOK KIM [SSH]	1,050	122,784	19.165		30 Sep 2022 - 30 Sep 2022	BIN
06 Oct 2022 - 06 Oct 2022	AME	MR LEE CHAI [SSH]	1,050	121,882	19.024		29 Sep 2022 - 29 Sep 2022	BIN
06 Oct 2022 - 06 Oct 2022	AME	MR LEE CHAI [DIR/CEO]	1,050	121,882	19.024		28 Sep 2022 - 28 Sep 2022	BIN
06 Oct 2022 - 06 Oct 2022	AME	MR KANG AH CHEE [DIR/CEO]	1,050	120,222	18.765		21 Jul 2022 - 21 Jul 2022	BIN
06 Oct 2022 - 06 Oct 2022	AME	MR KANG AH CHEE [SSH]	1,050	120,222	18.765		21 Jul 2022 - 21 Jul 2022	BIN
06 Oct 2022 - 06 Oct 2022	AME	MR LEE SAI BOON [SSH]	1,050	45,318	7.073		06 Oct 2022 - 06 Oct 2022	BIN
06 Oct 2022 - 06 Oct 2022	AME	MR LEE SAI BOON [DIR/CEO]	1,050	45,318	7.073		03 Oct 2022 - 03 Oct 2022	BIN
05 Oct 2022 - 05 Oct 2022 05 Oct 2022 - 05 Oct 2022	AME	MR LIM YOOK KIM [SSH] MR LIM YOOK KIM [DIR/CEO]	950 950	121,734 121,734	19.001 19.001		03 Oct 2022 - 04 Oct 2022	BJ
05 Oct 2022 - 05 Oct 2022	AME	MR LEW YOOK KIM [DIR/CEO]	950	121,734	18.86		03 Oct 2022 - 04 Oct 2022	BJ
05 Oct 2022 - 05 Oct 2022	AME	MR LEE CHAI [DIR/CEO]	950	120,832	18.86		29 Sep 2022 - 30 Sep 2022	BJ
05 Oct 2022 - 05 Oct 2022	AME	MR KANG AH CHEE [DIR/CEO]	850	119,172	18.601		29 Sep 2022 - 30 Sep 2022	BJ
05 Oct 2022 - 05 Oct 2022	AME	MR KANG AH CHEE [SSH]	850	119,172	18.601		29 Sep 2022 - 30 Sep 2022	BJ
05 Oct 2022 - 05 Oct 2022	AME	MR LEE SAI BOON [DIR/CEO]	850	44,268	6.909		30 Sep 2022 - 30 Sep 2022	BO
05 Oct 2022 - 05 Oct 2022	AME	MR LEE SAI BOON [SSH]	850	44,268	6.909		30 Sep 2022 - 30 Sep 2022	BO
04 Oct 2022 - 04 Oct 2022	AME	MR LIM YOOK KIM [DIR/CEO]	100	120,784	18.853		30 Sep 2022 - 30 Sep 2022	BO
04 Oct 2022 - 04 Oct 2022	AME	MR LIM YOOK KIM [SSH]	100	120,784	18.853		07 Oct 2022 - 07 Oct 2022	BO
04 Oct 2022 - 04 Oct 2022	AME	MR LEE CHAI [DIR/CEO]	100	119,882	18.712		06 Oct 2022 - 06 Oct 2022	BO
04 Oct 2022 - 04 Oct 2022	AME	MR LEE CHAI [SSH]	100	119,882	18.712		06 Oct 2022 - 06 Oct 2022	BO
04 Oct 2022 - 04 Oct 2022	AME	MR KANG AH CHEE [SSH]	100	118,322	18.469		06 Oct 2022 - 06 Oct 2022 06 Oct 2022 - 06 Oct 2022	BO
04 Oct 2022 - 04 Oct 2022	AME	MR KANG AH CHEE [DIR/CEO]	100	118,322	18.469		06 Oct 2022 - 06 Oct 2022	BO
04 Oct 2022 - 04 Oct 2022	AME	MR LEE SAI BOON [SSH]	100	43,418	6.777		04 Oct 2022 - 04 Oct 2022	BU
04 Oct 2022 - 04 Oct 2022	AME	MR LEE SAI BOON [DIR/CEO]	100	43,418	6.777		05 Oct 2022 - 05 Oct 2022	BU
30 Sep 2022 - 30 Sep 2022	AME	MR LIM YOOK KIM [DIR/CEO]	150	120,684	18.837		05 Oct 2022 - 05 Oct 2022	СВ
30 Sep 2022 - 30 Sep 2022	AME	MR LIM YOOK KIM [SSH]	150	120,684	18.837		05 Oct 2022 - 05 Oct 2022	СВ
30 Sep 2022 - 30 Sep 2022	AME	MR LEE CHAI [DIR/CEO]	400 400	119,782	18.697 18.697		30 Sep 2022 - 04 Oct 2022	СВ
30 Sep 2022 - 30 Sep 2022 30 Sep 2022 - 30 Sep 2022	AME	MR LEE CHAI [SSH] MR KANG AH CHEE [SSH]	150	119,782 118,222	18.453		30 Sep 2022 - 04 Oct 2022	СВ
30 Sep 2022 - 30 Sep 2022	AME	MR KANG AH CHEE [35H] MR KANG AH CHEE [DIR/CEO]	150	118,222	18.453		05 Oct 2022 - 05 Oct 2022	CF
30 Sep 2022 - 30 Sep 2022	AME	MR LEE SAI BOON [SSH]	150	43,318	6.761		04 Oct 2022 - 04 Oct 2022	CF
30 Sep 2022 - 30 Sep 2022	AME	MR LEE SAI BOON [DIR/CEO]	150	43,318	6.761		30 Sep 2022 - 30 Sep 2022	CF
03 Oct 2022 - 05 Oct 2022	ANCOMNY	DATO' SIEW KA WEI [SSH]	60	194,308	22.113		29 Sep 2022 - 29 Sep 2022	CF
03 Oct 2022 - 05 Oct 2022	ANCOMNY	DATO' SIEW KA WEI [DIR/CEO]	60	194,308	22.113		03 Oct 2022 - 03 Oct 2022	CG
28 Sep 2022 - 30 Sep 2022	ANCOMNY	DATO SIEW KA WEI [DIR/CEO]	58	194,248	22.111		03 Oct 2022 - 03 Oct 2022	CG
28 Sep 2022 - 30 Sep 2022	ANCOMNY	DATO' SIEW KA WEI [SSH]	58	194,248	22.111		03 Oct 2022 - 05 Oct 2022	СН
28 Sep 2022 - 28 Sep 2022	ANCOMNY	DATO SIEW KA WEI [DIR/CEO]	4,000	34,361	24.335		03 Oct 2022 - 05 Oct 2022	СН
04 Oct 2022 - 04 Oct 2022	АРВ	MR LIM HONG LIANG [SSH]	3,500	10,583	9.55		03 Oct 2022 - 05 Oct 2022	СН
03 Oct 2022 - 03 Oct 2022	АРМ	DATO' TAN HENG CHEW [DIR/CEO]	44	104,419	53.414		03 Oct 2022 - 05 Oct 2022	СН
03 Oct 2022 - 03 Oct 2022	APM	DATO' TAN HENG CHEW [SSH]	44	96,415	49.319		03 Oct 2022 - 05 Oct 2022	СН
		tivity is extracted from <u>www.shareinvestor.com/fundame</u>						
assume no liabi	lity for dama	ges resulting from or arising out of the use of such infor	nation. Wh	list every eff	ort is ma	de to e	ensure accuracy, the informat	tion p

PartnerPartnerPartnerPartnerPartnerPartnerDerNotNotNotNotDerNotNotNotNotNotDerNotNotNotNotNotNotDerNotNotNotNotNotNotNotDerNotNotNotNotNotNotNotDerNotNotNotNotNotNotNotDerNotNotNotNotNotNotNotDerNotNotNotNotNotNotNotDerNotNotNotNotNotNotNotDerNotNotNotNotNotNotNotDerNotNotNotNotNotNotNotDerNotNotNotNotNotNotNotDerNotNotNotNotNotNotNotDerNotNotNotNotNotNotNotDerNotNotNotNotNotNotNotDerNotNotNotNotNotNotNotDerNotNotNotNotNotNotNotDerNotNotNotNotNotNotNotDerNotNotNotNotNotNotDerN	Notice Period is 02 Octob	er –08 Octo	ber 2022						
000	Effective Change Date								
Add accord actionSignalDistrict instructionSignal <td></td> <td></td> <td></td> <td>Total</td> <td>Total</td> <td></td>				Total	Total				
ubbu	04 Oct 2022 - 04 Oct 2022	ASTRA	DATIN WONG MUH RONG [DIR/CEO]	2,000	41,702	15.323			
Bab.Bab.Bab.Bab.CMICONESTRONODENT FUND BAM.FUNDBab.	04 Oct 2022 - 04 Oct 2022	ASTRA	DATIN WONG MUH RONG [SSH]	2,000	41,702	15.323			
P3 besideASTOEMPCOYES PROVEMY TURD PARAPT [PS B34]ALION </td <td>04 Oct 2022 - 04 Oct 2022</td> <td>ASTRO</td> <td>EMPLOYEES PROVIDENT FUND BOARD ("EPF") [SSH]</td> <td>-53</td> <td>329,840</td> <td>6.325</td>	04 Oct 2022 - 04 Oct 2022	ASTRO	EMPLOYEES PROVIDENT FUND BOARD ("EPF") [SSH]	-53	329,840	6.325			
BaseATE-HDATO FINA LINGUY GENER (DIRVICE)II.II.II.IIII.III.IIIIIIIIIIIIII.III <td>30 Sep 2022 - 30 Sep 2022</td> <td>ASTRO</td> <td>EMPLOYEES PROVIDENT FUND BOARD ("EPF") [SSH]</td> <td>10,500</td> <td>329,893</td> <td>6.326</td>	30 Sep 2022 - 30 Sep 2022	ASTRO	EMPLOYEES PROVIDENT FUND BOARD ("EPF") [SSH]	10,500	329,893	6.326			
P3 page 220 b a p 2022ARIUMIRCMAN KAM TUCK [S84]S1B 25, 17, 17B ob 220 b a p 2022AKETEMPLOYES PROVIDENT FLAD BOARD [S94]128, 28416, 14B ob 220 b 2022AKETEMPLOYES PROVIDENT FLAD BOARD [S94]128, 28416, 14B ob 220 b 2022AKETEMPLOYES PROVIDENT FLAD BOARD [S94]12026, 20017, 20016, 20017,	29 Sep 2022 - 29 Sep 2022	ASTRO	EMPLOYEES PROVIDENT FUND BOARD ("EPF") [SSH]	-1,000	319,393	6.125			
AddAddedAd	30 Sep 2022 - 30 Sep 2022	ATECH	DATO' FNG MEOW CHENG [DIR/CEO]	10	190	0.053			
Bab part 21 sole sole sole sole sole sole sole sole	29 Sep 2022 - 30 Sep 2022	ATRIUM	MR CHAN KAM TUCK [SSH]	35	43,577	17.747			
P3 baseP3 baseP4 base <t< td=""><td>04 Oct 2022 - 04 Oct 2022</td><td>AXREIT</td><td>EMPLOYEES PROVIDENT FUND BOARD [SSH]</td><td>1</td><td>265,262</td><td>16.164</td></t<>	04 Oct 2022 - 04 Oct 2022	AXREIT	EMPLOYEES PROVIDENT FUND BOARD [SSH]	1	265,262	16.164			
B0 c1222: 60 c1222.B4/T0KAMPULAN WAND PERSARAAM (DIFERBADANCAM) (SM)90.60,000.61,	30 Sep 2022 - 30 Sep 2022	AXREIT	EMPLOYEES PROVIDENT FUND BOARD [SSH]	-470	263,966	16.085			
bit doct 2022MATTONLEMBAGA TABLING HALL [ISSH]1009.0.409.0.400 <td>29 Sep 2022 - 29 Sep 2022</td> <td>AXREIT</td> <td>EMPLOYEES PROVIDENT FUND BOARD [SSH]</td> <td>-150</td> <td>264,436</td> <td>16.114</td>	29 Sep 2022 - 29 Sep 2022	AXREIT	EMPLOYEES PROVIDENT FUND BOARD [SSH]	-150	264,436	16.114			
44 0ct 2022 0.4 0 ct 202264.0T0EMPLOYEES PROVIDENT FUND BOARD [SSI]1.2119.40,10917.57260 ct 2022 0.5 0 ct 202264.0T0RUBCHTLA CESSI10064.17051917.67760 ct 2022 0.5 0 ct 202264.0T0DATO SIN YEON CHOON SAN [ISSI]5017.2541.8.8960 ct 2022 0.5 0 ct 202264.0T0DATO SIN YEON CHOON SAN [ISSI]5017.2541.8.8960 ct 2022 0.5 0 ct 202264.0T0DATO SIN YEON CHOON SAN [ISSI]5017.2341.8.8960 ct 2022 0.5 0 ct 202264.0T0DATO SIN YEON CHOON SAN [ISSI]5017.2341.8.8960 ct 2022 0.5 0 ct 202264.0T0DATO EE KOK CHUAN [ISSI]5017.2341.8.8960 ct 2022 0.5 0 ct 202264.0T0DATO EE KOK CHUAN [ISSI]5010.6221.7.1550 sep 2022 2.98 sep 20264.0T0PMUACMEES PROVIDENT FUND BOARD [ISSI]5020.65.981.7.1528 sep 2022 2.98 sep 20264.0T0EMUCYEES PROVIDENT FUND BOARD [ISSI]5020.69.981.8.8929 sep 2022 2.98 sep 202264.0T0EMUCYEES PROVIDENT FUND BOARD [ISSI]5020.69.981.8.8929 sep 2022 2.98 sep 202264.0T0EMUCYEES PROVIDENT FUND BOARD [ISSI]513.5829.8.921.8.8920 sep 2022 2.98 sep 202264.0T0EMUCYEES PROVIDENT FUND BOARD [ISSI]573.1.8.91.8.8921 sep 2022 3.98 sep 202264.0T0EMUCYEES PROVIDENT FUND BOARD [ISSI]573.1.8.91.8.8921 sep 2022 3.98 sep 20264.0T0EMUC	06 Oct 2022 - 06 Oct 2022	BAUTO	KUMPULAN WANG PERSARAAN (DIPERBADANKAN) [SSH]	993	60,088	5.173			
B) AU202 - 03 Oct 2022.B/UTOEMPLOYEES PROVIDENT FUND BOARD [SSPI]4-45.205.3077.77B) OCT 2022.B/UTOD/UTO SIN YEON CHOON SAN [SSPI]5017.23414.83B) OCT 2022.D/UTOD/UTO SIN YEON CHOON SAN [SSPI]5017.23414.83B) OCT 2022.D/UTOD/UTO SIN YEON CHOON SAN [SSPI]5017.23414.83B) OCT 2022.D/UTOD/UTO ELEKOK CHUAN [SSPI]5017.23414.83B) OCT 2022.D/UTOD/UTO ELEKOK CHUAN [SSPI]5017.23414.83B) OCT 2022.D/UTOD/UTO ELEKOK CHUAN [SSPI]5016.62.21.57.34B) SP 2022.B/UTOD/UTO ELEKOK CHUAN [SSPI]70020.57.51.57.34B) SP 2022.B/UTOEMPLOYEES PROVOENT FUND BOARD [SSPI]70020.57.51.57.34B) SP 2022.B/UTOEMPLOYEES PROVOENT FUND BOARD [SSPI]50020.66.51.88.9B) SP 2022.B/UTOEMPLOYEES PROVOENT FUND BOARD [SSPI]45020.65.51.88.9B) SP 2022.B/UTOEMPLOYEES PROVOENT FUND BOARD [SSPI]45020.65.51.88.9B) SP 2022.B/UTOEMPLOYEES PROVOENT FUND BOARD [SSPI]4512.89.021.89.051.88.9B) SP 2022.B/UTOEMPLOYEES PROVOENT FUND BOARD [SSPI]4512.89.021.89.051.88.9B) SP 2022.B/UTOEMPLOYEES PROVOENT FUND BOARD [SSPI]4512.89.021.89.051.89.05B) SP 2022.B/UTOEMPLOYEES PROVOENT FUND BOARD [SSPI	06 Oct 2022 - 06 Oct 2022	BAUTO	LEMBAGA TABUNG HAJI [SSH]	-100	58,648	5.049			
B) BBAUTOPRUDENTIAL PLC [SSI4]10044.1075.11B) OC 2022-00.00BAUTODATO SIN YEOH CHOON SAN (ESN)5017.2341.4397C) OC 2022-00.00ADTO SIN YEOH CHOON SAN (ESN)5017.2341.4388C) OC 2022-00.00DATO ESN YEOH CHOON SAN (ESN)5017.2341.4388C) OC 2022-00.00DATO EE KOK CHAMA [ISN/CEG]5017.2341.4388C) OC 2022-00.00DATO EE KOK CHAMA [ISN/CEG]5015.2441.4388C) OC 2022-00.00DATO EE KOK CHAMA [ISN/CEG]501.6482.21.551S) Sep 2022-2Sep 2022-2Se	04 Oct 2022 - 04 Oct 2022	BAUTO	EMPLOYEES PROVIDENT FUND BOARD [SSH]	-1,221	204,109	17.572			
B) C12022-03 0ct 2022B/UT0D/CT 2/MER HAM2ZH BIN ANNAD [SsH]SiF17.23414.381D) C12022-03 0ct 2022B/UT0D/CT SIN YGD HOOD SAN [SsH]Si17.23414.381D) C12022-03 0ct 2022B/UT0D/CT CIE K/K CHUAN [DIR/CEQ]Si17.23414.381D) C12022-03 0ct 2022B/UT0D/CT CIE K/K CHUAN [DIR/CEQ]Si17.23414.381D) C12022-03 0ct 2022B/UT0D/CT CIE K/K CHUAN [DIR/CEQ]Si17.23414.381D) C12022-03 0ct 2022B/UT0D/CM/CEE SPROVIDENT FUND BOARD [SsH]Si20.040.0017.171D) C12022-03 0ct 2022B/UT0P/MOVEES PROVIDENT FUND BOARD [SsH]Si20.040.0017.171D) C12022-03 0ct 2022B/UT0P/MOVEES PROVIDENT FUND BOARD [SsH]Si29.922213.83D) C12022-03 0ct 2022B/MDE/MOVEES PROVIDENT FUND BOARD [SsH]Si29.922213.83D) C12022-03 0ct 2022B/MDE/MOVEES PROVIDENT FUND BOARD [SsH]45.029.636213.87D) C12022-03 0ct 2022B/MDE/MOVEES PROVIDENT FUND BOARD [SsH]45.029.636213.87D) C12022-04 0ct 2022B/MDE/MOVEES PROVIDENT FUND BOARD [SsH]45.029.636213.87D) C12022-05 0ct 2022B/MDE/MOVEES PROVIDENT FUND BOARD [SsH]45.031.8636.92D) C12022-05 0ct 2022B/MDE/MOVEES PROVIDENT FUND BOARD [SsH]45.031.8636.92D) C12022-05 0ct 2022B/MDE/MOVEES PROVIDENT FUND BOARD [SsH]50.013.	03 Oct 2022 - 03 Oct 2022	BAUTO	EMPLOYEES PROVIDENT FUND BOARD [SSH]	-445	205,330	17.677			
B) B-LU 2000 C-1000 C-1000 S-1000 S	03 Oct 2022 - 03 Oct 2022	BAUTO	PRUDENTIAL PLC [SSH]	100	64,107	5.519			
NoDATO SRIVEOH CHOON SAN [DIVCEO]50172,341.48.8003 Oct 2022 0.0 CU202BAUTODATO LEE KOK CHAM [DIVCEO]50172,3401.48.8003 Oct 2022 0.0 CU202BAUTODATO LEE KOK CHAM [DIVCEO]50172,3401.48.8003 Oct 2022 0.0 Sep 2022BAUTOEMPLOYEES PROVIDENT FIND BOARD [SsH]700127,3401.45.9138 Sep 2022 30 Sep 2022BAUTOEMPLOYEES PROVIDENT FIND BOARD [SsH]300206,5401.77.1028 Sep 2022 30 Sep 2022BAUTOPRULENTAL PLC [SsH]500206,5401.88.9104 Oct 2022 - 00 Act 2022BAUTOEMPLOYEES PROVIDENT FIND BOARD [SsH]400206,2601.88.9105 Cu2 202 - 00 Act 2022BIMBEMPLOYEES PROVIDENT FIND BOARD [SSH]450296,2621.88.9205 Sep 2022 - 30 Sep 2022BIMBEMPLOYEES PROVIDENT FIND BOARD [SSH]450296,2621.88.9228 Sep 2022 - 30 Sep 2022BIMBEMPLOYEES PROVIDENT FIND BOARD [SSH]47.1431.4298.0421 Ju202 - 21 Ju202 - 31 Ju202BIMACEMPLOYEES PROVIDENT FIND BOARD [SSH]47.1431.4298.0421 Ju202 - 21 Ju202 - 31 Sep 2002BINACEMPLOYEES PROVIDENT FIND BOARD [SSH]47.1431.4298.0421 Ju202 - 21 Ju202 - 31 Sep 2002BINACEMPLOYEES PROVIDENT FIND BOARD [SSH]47.1431.4298.0421 Ju202 - 21 Ju202 - 31 Sep 2002BINACEMPLOYEES PROVIDENT FIND BOARD [SSH]47.1431.4208.0421 Ju202 - 21 Ju202 - 31 Sep 2002BINACEMPLOYEES P	03 Oct 2022 - 03 Oct 2022	BAUTO	DATO' AMER HAMZAH BIN AHMAD [SSH]	50	173,267	14.917			
NoDATO SRIVEOH CHOON SAN [DIVCEO]50172,341.48.8003 Oct 2022 0.0 CU202BAUTODATO LEE KOK CHAM [DIVCEO]50172,3401.48.8003 Oct 2022 0.0 CU202BAUTODATO LEE KOK CHAM [DIVCEO]50172,3401.48.8003 Oct 2022 0.0 Sep 2022BAUTOEMPLOYEES PROVIDENT FIND BOARD [SsH]700127,3401.45.9138 Sep 2022 30 Sep 2022BAUTOEMPLOYEES PROVIDENT FIND BOARD [SsH]300206,5401.77.1028 Sep 2022 30 Sep 2022BAUTOPRULENTAL PLC [SsH]500206,5401.88.9104 Oct 2022 - 00 Act 2022BAUTOEMPLOYEES PROVIDENT FIND BOARD [SsH]400206,2601.88.9105 Cu2 202 - 00 Act 2022BIMBEMPLOYEES PROVIDENT FIND BOARD [SSH]450296,2621.88.9205 Sep 2022 - 30 Sep 2022BIMBEMPLOYEES PROVIDENT FIND BOARD [SSH]450296,2621.88.9228 Sep 2022 - 30 Sep 2022BIMBEMPLOYEES PROVIDENT FIND BOARD [SSH]47.1431.4298.0421 Ju202 - 21 Ju202 - 31 Ju202BIMACEMPLOYEES PROVIDENT FIND BOARD [SSH]47.1431.4298.0421 Ju202 - 21 Ju202 - 31 Sep 2002BINACEMPLOYEES PROVIDENT FIND BOARD [SSH]47.1431.4298.0421 Ju202 - 21 Ju202 - 31 Sep 2002BINACEMPLOYEES PROVIDENT FIND BOARD [SSH]47.1431.4298.0421 Ju202 - 21 Ju202 - 31 Sep 2002BINACEMPLOYEES PROVIDENT FIND BOARD [SSH]47.1431.4208.0421 Ju202 - 21 Ju202 - 31 Sep 2002BINACEMPLOYEES P					172,354	14.838			
NoDATOY LEE KOK CHUAN [DIR/CEO]Sol17,2,441.4.83803 Oct 2022 - 03 Oct 2022BAUTODATOY LEE KOK CHUAN [SNH]Sol172,441.4.83803 Oct 2022 - 03 Oct 2022BAUTODATOY LEE KOK CHUAN [SNH]Sol1.5.43405 Bega 2022 - 30 Sep 2022BAUTOEMPLOYEES PROVIDENT FUND BOARD [SNH]4502.65.751.7.71529 sep 2022 - 29 Sep 2022BAUTOEMPLOYEES PROVIDENT FUND BOARD [SNH]4502.65.961.7.8129 sep 2022 - 20 Sep 2022BAUTOEMPLOYEES PROVIDENT FUND BOARD [SNH]5002.65.961.7.8120 oct 2020 - 40 Oct 2022BIMBEMPLOYEES PROVIDENT FUND BOARD [SNH]4512.66.961.8.8720 oct 2020 - 40 oct 2022BIMBEMPLOYEES PROVIDENT FUND BOARD [SNH]4512.66.961.8.8720 sep 2022 - 29 Sep 2022BIMBEMPLOYEES PROVIDENT FUND BOARD [SNH]4512.66.961.8.8720 sep 2022 - 29 Sep 2022BIMBEMPLOYEES PROVIDENT FUND BOARD [SNH]4.612.66.961.8.8721 Ju2022 - 10 oct 2020BIMCEMPLOYEES PROVIDENT FUND BOARD [SNH]4.711.4.870.67.1621 Ju2022 - 10 oct 2020 - 60 cot 2020BIMCENCIN MORA ZRI IN BOAR ZARE INFORM CARLES1.6.9.11.6.9.11.6.9.121 Ju2022 - 10 oct 2020 - 60 cot 2020BINCENCIN MORA ZRI IN BOAR ZARE INFORM CARLES3.7.81.6.9.11.6.9.11.6.9.120 oct 2020 - 60 cot 2020 - 60 c	03 Oct 2022 - 03 Oct 2022					14.838			
BAUT2022-03 Oct 2022BAUT30DATO LEE KOK CHUAN [SNH]50172,34014.838B3 Oct 2022-03 Oct 2022BAUT30PUNAMIC MILESTONE SDN BHD [SNH]5016,8521.534B3 Sep 2022-29 Sep 2022BAUT0PUNCYES PROVIDENT FUND BOARD [SNH]45026,5641.76128 Sep 2022-29 Sep 2022BAUT0PUNCYES PROVIDENT FUND BOARD [SNH]450206,9641.72128 Sep 2022-29 Sep 2022BAUT0PUNCYES PROVIDENT FUND BOARD [SNH]350299,2223.923201,001.326299,2221.328299,2221.328299,2221.328299,2223.936299,2221.328299,2223.936299,2221.328299,2223.936299,2223.936299,2223.936299,2223.936298,9221.386298,9221.386298,9221.386298,9221.386298,9221.386298,9221.386298,9221.386298,9221.386298,9221.386298,9221.386298,9221.386 <td></td> <td></td> <td></td> <td></td> <td></td> <td></td>									
No <td></td> <td></td> <td></td> <td></td> <td></td> <td></td>									
30 Bay 2022 - 30 By 2022BAUTOEMPLOYEES PROVIDENT FUND BOARD [SM]-770020.77577.7129 Say 2022 - 20 Say 2022BAUTOEMPLOYEES PROVIDENT FUND BOARD [SM]-45006.06.007.8229 Say 2022 - 20 Say 2022BAUTOEMPLOYEES PROVIDENT FUND BOARD [SM]-500020.5907.8204 Oct 2022 - 04 Oct 2022BIMBEMPLOYEES PROVIDENT FUND BOARD [SM]351029.82021.88305 oct 2022 - 04 Oct 2022BIMBEMPLOYEES PROVIDENT FUND BOARD [SM]45029.89,2023.8929 Say 2022 - 20 Say 2022BIMBEMPLOYEES PROVIDENT FUND BOARD [SM]45129.89,2023.8929 Say 2022 - 20 Say 2022BIMBEMPLOYEES PROVIDENT FUND BOARD [SM]4513.14.201.84.2021 Ju 2022 - 13 oct 202BINAENCINCHOR AZE IBIN DATO SMINORA ZERAL [DIR/CEO]5001.04.001.84.2021 Ju 2022 - 10 oct 2022BINAENCIN NORA ZERAL [DIR/CEO]5001.80.001.83.2020 oct 2022 - 04 Oct 2022BINAENCIN NORA ZERAL [DIR/CEO]5001.80.001.83.2020 oct 2022 - 04 Oct 2022BINAENCIN NORA ZERAL [DIR/CEO]5001.80.001.83.2020 oct 2022 - 04 Oct 2022BINAENCIN NORA ZERAL [DIR/CEO]5001.80.001.83.2020 oct 2022 - 04 Oct 2022BINAENCIN NORA ZERAL [DIR/CEO]5001.80.001.83.2020 oct 2022 - 04 Oct 2022BINAMICH NON SANG SEM [DIR/CEO]5001.80.001.80.2020 oct 2022 - 05 oct 2022BINAMICH NON SANG SE									
P3 By 2022 - 29 Sep 2022BAUTOEMPLOYEES PROVIDENT FUND BOARD [SSH]45320,645.477.7129 Sep 2022 - 28 Sep 2022BAUTOPRUDENTIAL PLC [SNI]20046.0075.1028 Sep 2022 - 28 Sep 2022BAUTOEMPLOYEES PROVIDENT FUND BOARD [SSH]-50020.92213.8800 cn 2022 - 00 cn 2022BIMBEMPLOYEES PROVIDENT FUND BOARD [SSH]45029.82813.8803 Sep 2022 - 28 Sep 2022BIMBEMPLOYEES PROVIDENT FUND BOARD [SSH]45029.82613.86729 Sep 2022 - 28 Sep 2022BIMBEMPLOYEES PROVIDENT FUND BOARD [SSH]45131.20213.86221 Ju 2022 - 1 Ju 2022BIMACENCIN CHES PROVIDENT FUND BOARD [SSH]45131.20213.86221 Ju 2022 - 21 Ju 2022BIMACENCIN KIA BOLI LANAM BILA BD RAZAK [SSH]5.71413.20213.60220 cn 2022 - 00 cn 2022BINACENCIN MORA ZER BIN NORA ZERAL [DIR/CCD]50011.90013.8130 cn 2022 - 00 cn 2022BICORPTAN SRI DATO'SERI VINCENT TAN CHEE YOUN [DIR/CCD]39.2113.82636.21230 cn 2022 - 00 cn 2022BICORPTAN SRI DATO'SERI VINCENT TAN CHEE YOUN [SNH]39.2213.82636.2230 sep 2022BICORPTAN SRI DATO'SERI VINCENT TAN CHEE YOUN [SNH]39.2213.82636.2230 sep 2022BICORPTAN SRI DATO'SERI VINCENT TAN CHEE YOUN [SNH]39.2213.82636.2230 sep 2022BINACMCHIANG SANG SEM [SNH]48.0013.8146.7730 sep 2022 - 30 Sep 2022BINAC <td< td=""><td></td><td></td><td></td><td></td><td></td><td></td></td<>									
Page 2022 - 29 Sep 2022 BAUTO PRUDENTIAL PLC [SSH] 200 64.007 5.11 28 Sep 2022 - 28 Sep 2022 BAUTO EMPLOYEES PROVIDENT FUND BOARD [SSH] 335 299-928 13.88 00 Cl 2022 - 00 Cl 2022 BIMB EMPLOYEES PROVIDENT FUND BOARD [SSH] 45 298.89 13.88 00 Sep 2022 - 30 Sep 2022 BIMB EMPLOYEES PROVIDENT FUND BOARD [SSH] 45 298.50 13.857 28 Sep 2022 - 28 Sep 2022 BIMB EMPLOYEES PROVIDENT FUND BOARD [SSH] 46 298.50 13.857 21 Jul 2022 - 13 Jul 2022 BINACOM ENCIK INK ABDUL HAXIM BIN ABD FAZAK [SSH] -571.4 31.429 8.044 05 Cl 2022 - 26 OL 2022 BINCOM ENCIK NORA ZERA IBIN ADO'S SRI NORA ZERA IDIR/CEO] 500 11.900 1.487.00 05 Cl 2022 - 26 OL 2022 BICORP TAN SRI DATO'S SRI VINCENT TAN CHEE YOUN [DIR/CEO] -371.88 1.897.68 3.599 05 Cl 2022 - 26 OL 2022 BICORP TAN SRI DATO'S SRI VINCENT TAN CHEE YOUN [DIR/CEO] -371.88 1.897.68 3.599 05 QU 202 - 30 Sep 2022 BICORP TAN SRI DATO'S SRI VINCENT TAN CHEE YOUN [DIR/CEO]									
28 Bep 2022 - 28 Sep 2022BAUTOEMPLOYEES PROVIDENT FUND BOARD [SSH]5001200, 201, 20210 Oct 2022 - 00 Oct 2022BIMBEMPLOYEES PROVIDENT FUND BOARD [SSH]315292, 22310 Stop 2022 - 00 Sep 2022BIMBEMPLOYEES PROVIDENT FUND BOARD [SSH]416298, 20320 Sep 2022 - 28 Sep 2022BIMBEMPLOYEES PROVIDENT FUND BOARD [SSH]416298, 20321 Sup 2022 - 28 Sep 2022BIMBEMPLOYEES PROVIDENT FUND BOARD [SSH]450298, 20321 Ju 2022 - 21 Ju 2022BINACOMENCIK INK BOUL HAKIM BIN ADD RAZK [SSH]5,71431, 20421 Ju 2022 - 21 Ju 2022BINACOMENCIK INK BOUL HAKIM BIN ADD RAZK [SSH]5,71431, 20421 Ju 2022 - 21 Ju 2022BINACOMENCIK INGOR SOLEHUDON BIN YAHYA [SSH]5,71431, 20430 Oct 2022 - 06 Oct 2022BINATENCIK NORD AZRI BIN NORA ZERAJ [DIR/CEO]50011, 90013, 91030 Oct 2022 - 04 Oct 2022BLOCPTAN SRI DATO SERI VINCENT TAN CHEE YOUN [DIR/CEO]-39, 20113, 24, 20330 Sep 2022 - 30 Sep 2022BLOCPTAN SRI DATO SERI VINCENT TAN CHEE YOUN [SSH]-39, 20113, 24, 20330 Sep 2022 - 30 Sep 2022BLOCPTAN SRI DATO SERI VINCENT TAN CHEE YOUN [SSH]-31, 20113, 21430 Sep 2022 - 30 Sep 2022BLOCPTAN SRI DATO SERI VINCENT TAN CHEE YOUN [SSH]-31, 20113, 21430 Sep 2022 - 30 Sep 2022BLOCPTAN SRI DATO SERI VINCENT TAN CHEE YOUN [SSH]-31, 20113, 21430 Sep 2022 - 30 Sep 2022BLOCPADATO SERI VINCENT TAN CHEE YOUN [SSH]<									
Hol c2 c22 - 04 Oct 2022BIMBEMPLOYEES PROVIDENT FUND BOARD [SSH]33.529.202213.88130 Sep 2022 - 03 Oct 2022BIMBEMPLOYEES PROVIDENT FUND BOARD [SSH]19.229.88813.88230 Sep 2022 - 30 Sep 2022BIMBEMPLOYEES PROVIDENT FUND BOARD [SSH]45.29.66.013.89223 Sep 2022 - 23 Sep 2022BIMBEMPLOYEES PROVIDENT FUND BOARD [SSH]48.29.62.213.42221 Ju 2022 - 21 Jul 2022BINACOMENCIK NIK ABDUL HAXIM BIN ABD ACAK [SSH]45.7131.4298.04021 Ju 2022 - 21 Jul 2022BINACOMENCIK NOR AZRI BIN NOR AZERA [DIR/CEO]50.0112.4001.45305 Oct 2022 - 00 oct 2022BINTAIENCIK NOR AZRI BIN NOR AZERA [DIR/CEO]50.0113.90013.93705 Oct 2022 - 00 oct 2022BLOCRPTAN SRI DATO SERI VINCENT TAN CHE YOUN [DIR/CEO]39.22715.847.8334.7229 Sep 2022 - 30 Sep 2022BLOCRPTAN SRI DATO SERI VINCENT TAN CHE YOUN [DIR/CEO]39.22715.86.94834.8930 Sep 2022 - 30 Sep 2022BLOCRPTAN SRI DATO SERI VINCENT TAN CHE YOUN [DIR/CEO]39.22715.86.94834.8930 Sep 2022 - 30 Sep 2022BONAMR CHIANG SANG SEM [DIR/CEO]39.22715.86.94834.8930 Sep 2022 - 30 Sep 2022BONAMR CHIANG SANG SEM [DIR/CEO]3050.22857.7030 Sep 2022 - 30 Sep 2022BONADATO SERI VINCENT TAN CHE YOUN [SH]39.8050.66.2657.7030 Sep 2022 - 30 Sep 2022BONAMR CHIANG SANG SEM [DIR/CEO]3050.228 </td <td></td> <td></td> <td></td> <td></td> <td></td> <td></td>									
BindEMPLOYEES PROVIDENT FUND BOARD [SSH]193296,80813.86030 sep 2022 - 00 sep 2022BIMBEMPLOYEES PROVIDENT FUND BOARD [SSH]45296,60513.85729 sep 2022 - 20 sep 2022BIMBEMPLOYEES PROVIDENT FUND BOARD [SSH]46298,2131.84221 Jul 2022 - 21 Jul 2022BIMACENCIK NIK ABOUL HAKIM BIN ABD RAZAK [SSH]5,71431.4298.04421 Jul 2022 - 21 Jul 2022BINACOMENCIK NIK ABOUL HAKIM BIN ABD RAZAK [SSH]5,71431.4298.04420 oct 2022 - 00 oct 2022BINATAENCIK NORA AZIB IN NORA AZEBAI [DIR/CEO]50011.9001.63030 oct 2022 - 00 oct 2022BLOCRPTAN SRI DATO SERI VINCENT TAN CHEE YOUN [DIR/CEO]37.1881.859,7963.55930 oct 2022 - 00 oct 2022BLOCRPTAN SRI DATO SERI VINCENT TAN CHEE YOUN [DIR/CEO]39.2371.924,2534.72235 sep 2022 - 30 sep 2022BLOCRPTAN SRI DATO SERI VINCENT TAN CHEE YOUN [DIR/CEO]39.2371.924,2534.72330 sep 2022 - 30 sep 2022BUCORPTAN SRI DATO SERI VINCENT TAN CHEE YOUN [SSH]3.9186.67730 sep 2022 - 30 sep 2022BONAMR CHANG SANG SEM [SH]48813.8186.67730 sep 2022 - 30 sep 2022BONAMR CHANG SANG SEM [SH]48001.534,1471.64130 sep 2022 - 30 sep 2022BONAMR CHANG SANG SEM [SH]48001.534,1471.64130 sep 2022 - 30 sep 2022BONAMR CHANG SANG SEM [SH]48001.534,1471.64130 sep 2022 - 30 sep 2022 <t< td=""><td></td><td></td><td></td><td></td><td></td><td></td></t<>									
Bin									
29 Sep 2022 - 29 Sep 2022BIMBEMPLOYEES PROVIDENT FUND BOARD [SSH]32629,660013,81728 Sep 2022 - 21 Jul 2022BIMAEMPLOYEES PROVIDENT FUND BOARD [SSH]4829,82513,42021 Jul 2022 - 21 Jul 2022BINACOMENCIK NIK ABDUL HAKIM BIN ADR AZAK [SSH]-5,71431,4208,09421 Jul 2022 - 21 Jul 2022BINACENCIK NIK ABDUL HAKIM BIN ADR AZKA[SSH]-5,71414,2001,63160 cul 2022 - 60 cd 2022BINTAIENCIK NOR AZEII BIN NOR AZERAI [DIR/CE0]50011,2001,35560 cul 2022 - 60 cd 2022BLCORTAN SRI DATO SERI VINCENT TAN CHEE VIOUN [IS/CE0]-3,7181,857,0553,55790 cul 2022 - 60 dc 2022BLCORTAN SRI DATO SERI VINCENT TAN CHEE VIOUN [IS/CE0]-39,2271,869,843,53790 cul 2022 - 60 dc 2022BLCORTAN SRI DATO SERI VINCENT TAN CHEE VIOUN [IS/H]-39,2371,869,843,53790 sep 2022 - 30 Sep 2022BLCORTAN SRI DATO SERI VINCENT TAN CHEE VIOUN [IS/H]-81,9096,2645,48390 sep 2022 - 30 Sep 2022BONIAMR CHIANG SANG SEM [DIR/CE0]3021,62,022,67290 sep 2022 - 30 Sep 2022BONIADATO SRI CHIANG SANG SEM [DIR/CE0]4081,531,471,6190 sep 2022 - 30 Sep 2022BONIAMR CHIANG SANG SEM [SIH]4883,65,773,5625,67290 sep 2022 - 30 Sep 2022BONIADATU KJOSEPH LEE YOK MIN @AMBROSE [DIR/CE0]4001,531,471,6190 sep 2022 - 60 set 2022BORNOLJATU KJOSEPH LEE YOK MIN @AMBROSE									
28 Sep 2022 - 28 Sep 2022BIMBEMPLOYEES PROVIDENT FUND BOARD [SSH]48296,32513.48221 Jul 2022 - 21 Jul 2022BINACOMENCIK NIK ABDUL HAKIM BIN ABD RAZAK [SSH]-5,71431.4298.09421 Jul 2022 - 01 Jul 2022BINACOMENCIK MOD SOLEHUDDIN BIN VAHYA [SSH]5,71431.4298.09406 0ct 2022 - 03 0ct 2022BINTAIENCIK MOD ROSLEHUDDIN BIN VAHYA [SSH]5,71431.4298.09405 0ct 2022 - 04 0ct 2022BLCORPTAN SRI DATO 'SERI VINCENT TAN CHEE YIOUN [DIR/CEO]5001.3553.55903 0ct 2022 - 04 0ct 2022BLCORPTAN SRI DATO 'SERI VINCENT TAN CHEE YIOUN [SSH]-39,2371.92,4233.75929 sep 2022 - 30 Sep 2022BLCORPTAN SRI DATO 'SERI VINCENT TAN CHEE YIOUN [SSH]-39,2371.92,4233.72229 sep 2022 - 30 Sep 2022BLFOORTAN SRI DATO 'SERI VINCENT TAN CHEE YIOUN [SSH]-39,2371.92,4233.72229 sep 2022 - 30 Sep 2022BLFOORTAN SRI DATO 'SERI VINCENT TAN CHEE YIOUN [SSH]-39,2371.92,4233.74630 Sep 2022 - 30 Sep 2022BONIAMC HIANG SANG SEM [DIR/CEO]5181.45,6497.46330 Sep 2022 - 30 Sep 2022BONIADATO 'SRI CHIANG FONG SENG [DIR/CEO]9001.53,1471.6606 0ct 2022 - 06 0ct 2022BORNIADATU 'SRI CHIANG FONG SENG [DIR/CEO]9001.53,1471.6606 0ct 2022 - 06 0ct 2022BORNIAADAMAI SENTRAL SON BHD [SSH]-9.8005.60,6205.7704 0ct 2022 - 06 0ct 2022BORNIAADAMAI SENTRAL SON BHD [
21JU 2022BINACOMENCIK NIK ABDUL HAKIM BIN ABD RAZAK [SSH]5,71431,4298,09421JUI 202221JUI 2022BINACOMENCIK MOHD SOLEHUDDIN BIN YAHYA [SSH]5,71431,4298,0946060602022BINTAIENCIK MOR AZRI BIN DATO SRI NOOR AZERAI [DIR/CEO]50012,4001,4533060612022BICORPTAN SRI DATO SERI VINCENT TAN CHEE YOUN [DIR/CEO]37,1881,887,063,5199060622022BLCORPTAN SRI DATO SERI VINCENT TAN CHEE YOUN [DIR/CEO]39,2371,924,25334,7229090202230 Sep 2022BLCORPTAN SRI DATO SERI VINCENT TAN CHEE YOUN [DIR/CEO]39,2371,996,98434,239292922230 Sep 2022BONAMR CHIANG SANG SEM [DIR/CEO]518145,6497,4633092922230 Sep 2022BONIAMR CHIANG SANG SEM [ShI]488133,1486,577309292230 Sep 2022BONIAMR CHIANG SANG SEM [ShI]4801,53,1471,666001202040473,1481,45,0491,43,1491,43,1491,43,1496002227,00021,53,140J,513,56,001,53,1471,666002227,0002021,54,1441,44,1491,44,1491,44,1496002227,0002021,54,1441,44,1491,46,1491,46,149 <t< td=""><td></td><td></td><td></td><td></td><td></td><td></td></t<>									
1 Jul 2022. 1 Jul 2022.BINACOMENCIK MOHD SOLEHUDDIN BIN YAHYA [SSH]5,71431,4298,09406 Oct 2022. 06 Oct 2022BINTAIENCIK NOOR AZRI BIN DATO' SRI NOOR AZERAI [DIR/CEO]50012,4001,45303 Oct 2022. 04 Oct 2022BJCORPTAN SRI DATO' SRI VINCENT TAN CHEE YIOUN [DIR/CEO]37,1881,887,0663,54703 Oct 2022. 04 Oct 2022BJCORPTAN SRI DATO' SERI VINCENT TAN CHEE YIOUN [DIR/CEO]39,2371,826,3763,472229 Sep 2022. 03 Sep 2022BJCORPTAN SRI DATO' SERI VINCENT TAN CHEE YIOUN [DIR/CEO]39,2371,896,9443,42329 Sep 2022. 30 Sep 2022BJCORPTAN SRI DATO' SERI VINCENT TAN CHEE YIOUN [DIR/CEO]39,2371,896,9443,43330 Sep 2022. 30 Sep 2022BONIAMR CHIANG SANG SEM [DIR/CEO]306,0232,99730 Sep 2022. 30 Sep 2022BONIAMR CHIANG SANG SEM [DIR/CEO]306,0232,99730 Sep 2022. 30 Sep 2022BONIADATO' SRI CHIANG FONG SENG [DIR/CEO]48813,3186,57707 Oct 2022. 07 Oct 2022BONIADATUK JOSEPH LEE YOK MIN@ AMBROSE [DIR/CEO]40,0001,534,0471,6606 Oct 2022. 06 Oct 2022BORNOILAADAMAI SENTRAL SDN BHI [SSH]9,80056,6265,47906 Oct 2022. 06 Oct 2022BORNOILADTO VANAG BINT HANJA@ AMANG ARIFIN [SSH]9,80056,6265,47906 Oct 2022. 06 Oct 2022BORNOILJANE BINT RANJAH [SSH]9,80056,6265,47906 Oct 2022. 06 Oct 2022BORNOILDATUK LIM CHAI BENG [DIR/CEO]1									
60 oct 2022 - 06 oct 2022 BINTAI ENCIK NOOR AZRI BIN DATO 'SRI NOOR AZERAI [DIR/CEO] 500 12,400 1,453 03 oct 2022 - 03 oct 2022 BINTAI ENCIK NOOR AZRI BIN NOOR AZERAI [DIR/CEO] 500 11,900 1,395 03 oct 2022 - 04 oct 2022 BJCORP TAN SRI DATO 'SERI VINCENT TAN CHEE YIOUN [SIN-I] 37,188 1,887,065 34,559 29 Sep 2022 - 30 Sep 2022 BJCORP TAN SRI DATO SERI VINCENT TAN CHEE YIOUN [SIN-I] 39,237 1,924,256 34,722 29 Sep 2022 - 30 Sep 2022 BJCORP TAN SRI DATO SERI VINCENT TAN CHEE YIOUN [SIN-I] 392,37 1,924,256 34,723 29 Sep 2022 - 30 Sep 2022 BJCORP TAN SRI DATO SERI VINCENT TAN CHEE YIOUN [SIN-I] 392,37 1,924,956 34,223 29 Sep 2022 - 30 Sep 2022 BONIA MR CHIANG SANG SEM [DIR/CEO] 30,41 145,649 72,463 30 Sep 2022 - 30 Sep 2022 BONIA MR CHIANG SANG SEM [DIR/CEO] 30 6,022 2,970 07 oct 2022 - 07 oct 2022 BORNOIL DATK JOSEPH LEE YOK MIN @ AMBROSE [DIR/CEO] 30,301 1,33,414 16,61 06 oct 2022 - 06 oct 2022 BORNOIL									
03 Oct 2022 - 03 Oct 2022BINTAIENCIK NOOR AZRI BIN NOOR AZERAI [DIR/CEO]50011,9001,39503 Oct 2022 - 04 Oct 2022BJCORPTAN SRI DATO SERI VINCENT TAN CHEE YIOUN [DIR/CEO]37,1881,887,06534,55929 Sep 2022 - 30 Sep 2022BJCORPTAN SRI DATO SERI VINCENT TAN CHEE YIOUN [DIR/CEO]39,2371,982,62834,22229 Sep 2022 - 30 Sep 2022BJCORPTAN SRI DATO SERI VINCENT TAN CHEE YIOUN [SRH]39,2371,896,98434,2330 Sep 2022 - 30 Sep 2022BJCORPTAN SRI DATO SERI VINCENT TAN CHEE YIOUN [SRH]319962,64454,3830 Sep 2022 - 30 Sep 2022BONIAMR CHIANG SANG SEM [DIR/CEO]306,0232,99730 Sep 2022 - 30 Sep 2022BONIAMR CHIANG SANG SEM [DIR/CEO]306,0232,99730 Sep 2022 - 30 Sep 2022BONIADATO SRI CHANG FONG SENG [DIR/CEO]306,0232,99730 Sep 2022 - 00 Crt 2022BORNOILDATUK JOSEPH LEE YOK MIN @AMBROSE [DIR/CEO]9001,534,04716,61106 Oct 2022 - 06 Oct 2022BORNOILAAD AMAI SENTRAL, SON BHD [SSH]9,800506,0265,47906 Oct 2022 - 06 Oct 2022BORNOILAAD AMAI SENTRAL, SON BHD [SSH]9,800506,0265,47906 Oct 2022 - 06 Oct 2022BORNOILJANE BHNT RANJAH [SSH]9,800506,0265,47906 Oct 2022 - 06 Oct 2022BORNOILJANE BHNT RANJAH [SSH]9,800506,0265,47906 Oct 2022 - 06 Oct 2022BORNOILJANE BHNT RANJAH [SSH]9,800506,0265,479									
03 Oct 2022 - 04 Oct 2022BJCORPTAN SRI DATO'SERI VINCENT TAN CHEE VIOUN [DIR/CE0]37.1881.887.06834.05103 Oct 2022 - 04 Oct 2022BJCORPTAN SRI DATO'SERI VINCENT TAN CHEE VIOUN [SIH]-37.1881.859.70635.59129 Sep 2022 - 30 Sep 2022BJCORPTAN SRI DATO'SERI VINCENT TAN CHEE VIOUN [DIR/CE0]-99.2371.924.25334.72229 Sep 2022 - 30 Sep 2022BJCORPTAN SRI DATO'SERI VINCENT TAN CHEE VIOUN [SIH]-99.2371.896.98442.3230 Sep 2022 - 30 Sep 2022BONIAMR CHIANG SANG SEN VINCENT TAN CHEE VIOUN [SIH]-81996.20454.89330 Sep 2022 - 30 Sep 2022BONIAMR CHIANG SANG SEN [SIN]488133.81866.57730 Sep 2022 - 30 Sep 2022BONIADATO'SRI CHIANG FONG SENG [DIR/CE0]9001.534.04716.43105 Oct 2022 - 03 Oct 2022BORNOILDATUK JOSEPH LEE YOK MIN @ AMBROSE [DIR/CE0]9001.533.14716.6606 Oct 2022 - 06 Oct 2022BORNOILDATUK JOSEPH LEE YOK MIN @ AMBROSE [DIR/CE0]9.80050.60265.47906 Oct 2022 - 06 Oct 2022BORNOILDATU MAS BENTRAL SDN BHD [SIH]-9.80050.60265.47904 Oct 2022 - 06 Oct 2022BORNOILJANE BINTI RANJAH [SISH]-9.80050.60265.47904 Oct 2022 - 06 Oct 2022BORNOILJANE BINTI RANJAH [SISH]-9.80050.60265.47904 Oct 2022 - 06 Oct 2022BURSAKUMPULAN WANG PERSARAN (DIPERBADANKAN [SISH]-1.2388.95105 Oct 2022 - 06 Oct 2022BURSAKUMPULAN WANG PERSARAN (D			• • • •						
00 OC 12022 - 04 OC1 2022BJCORPTAN SRI DATO'SERI VINCENT TAN CHEE YIOUN [SH-H]-37.1881.85.979633.55929 Sep 2022 - 30 Sep 2022BJCORPTAN SRI DATO'SERI VINCENT TAN CHEE YIOUN [DIR/CE0]-39.2371.924.25334.72229 Sep 2022 - 30 Sep 2022BJCORPTAN SRI DATO'SERI VINCENT TAN CHEE YIOUN [SSH]-39.2371.896.94444.2330 Sep 2022 - 30 Sep 2022BONIAMR CHIANG SANG SEM [DIR/CE0]518145.64972.46330 Sep 2022 - 30 Sep 2022BONIAMR CHIANG SANG SEM [SH]488133.81866.57730 Sep 2022 - 30 Sep 2022BONIADATO'SRI CHIANG FONG SENG [DIR/CE0]306.0232.99707 Oct 2022 - 07 Oct 2022BONIADATU'S SHI CHIANG FONG SENG [DIR/CE0]3001.533.14716.6106 Oct 2022 - 06 Oct 2022BORNOILDATUK JOSEPH LEE YOK MIN @ AMBROSE [DIR/CE0]43.0001.533.14716.6706 Oct 2022 - 06 Oct 2022BORNOILDATUK JOSEPH LEE YOK MIN @ AMBROSE [DIR/CE0]43.00050.602.65.47906 Oct 2022 - 06 Oct 2022BORNOILDATU MANG BIN AHMAD @ AWANG ARIFIN [SH]-9.80050.602.65.47906 Oct 2022 - 06 Oct 2022BORNOILJANE BINTI RANJAH [SH]-9.80150.602.65.47906 Oct 2022 - 06 Oct 2022BORNOILJANE BINTI RANJAH [SH]-9.80050.602.65.47906 Oct 2022 - 06 Oct 2022BORNOILJANE BINTI RANJAH [SH]-9.80050.602.65.47906 Oct 2022 - 06 Oct 2022BORNOILJANE BINTI RANJAH [SH]-9.80050.602.6 </td <td></td> <td></td> <td></td> <td></td> <td></td> <td></td>									
29 Sep 2022 - 30 Sep 2022BJCORPTAN SRI DATO' SERI VINCENT TAN CHEE YIOUN [DIR/CEO]-99,2371,924,25334,72229 Sep 2022 - 30 Sep 2022BJCORPTAN SRI DATO' SERI VINCENT TAN CHEE YIOUN [SSH]-39,2371,896,98434.2330 Sep 2022 - 30 Sep 2022BONIAMR CHIANG SANG SEM [DIR/CEO]518145,6497.46330 Sep 2022 - 30 Sep 2022BONIAMR CHIANG SANG SEM [SSH]488133,81866.57730 Sep 2022 - 30 Sep 2022BONIAMR CHIANG SANG SEM [DIR/CEO]306.0232.997007 Ord 2022 - 03 Gep 2022BONIADATO' SRI CHIANG FONG SENG [DIR/CEO]9001,533,14716.6106 Oct 2022 - 06 Oct 2022BORNOILDATUK JOSEPH LEE YOK MIN @ AMBROSE [DIR/CEO]9001,533,14716.6106 Oct 2022 - 06 Oct 2022BORNOILAD ADMAI SENTRAL SDN BHD [SH]-9,800506,0265.47906 Oct 2022 - 06 Oct 2022BORNOILDATO AWANG BIN AHMAD @ AWANG ARIFFIN [SH]-9,800506,0265.47906 Oct 2022 - 06 Oct 2022BORNOILJANE BINTI RANJAH [SSH]-9,800506,0265.47906 Oct 2022 - 06 Oct 2022BORNOILJANE BINTI RANJAH [SSH]-9,800506,0265.47906 Oct 2022 - 06 Oct 2022BORNOILJANE BINTI RANJAH [SSH]-9,800506,0265.47906 Oct 2022 - 06 Oct 2022BURSAKUMPULAN WANG PERSARAN (DIPERBADANKAN) [SSH]-12388,94510.9905 Oct 2022 - 05 Oct 2022BURSAKUMPULAN WANG PERSARAN (DIPERBADANKAN) [SSH]100185,70838.555									
29 Sep 2022 - 30 Sep 2022 BJCORP TAN SRI DATO' SERI VINCENT TAN CHEE VIOUN [SSH] -99,237 1,896,984 34.23 29 Sep 2022 - 30 Sep 2022 BJFOOD TAN SRI DATO' SERI VINCENT TAN CHEE VIOUN [SSH] -619 962,964 54.893 30 Sep 2022 - 30 Sep 2022 BONIA MR CHIANG SANG SEM [DIR/CEO] 518 145,649 72.463 30 Sep 2022 - 30 Sep 2022 BONIA MR CHIANG SANG SEM [DIR/CEO] 30 6.023 2.997 07 Oct 2022 - 07 Oct 2022 BONIA DATO' SRI CHIANG FONG SENG [DIR/CEO] 900 1,534.047 16.431 06 Oct 2022 - 06 Oct 2022 BORNOIL DATUK JOSEPH LEE YOK MIN @ AMBROSE [DIR/CEO] 43.000 1,533.147 16.6 06 Oct 2022 - 06 Oct 2022 BORNOIL MT 23 RESOURCES LTD [SSH] -9,800 506,026 5.479 06 Oct 2022 - 06 Oct 2022 BORNOIL JATO BINT IRANJAH [SSH] -9,800 506,026 5.479 06 Oct 2022 - 06 Oct 2022 BORNOIL JATO BINT IRANJAH [SSH] -9,800 506,026 5.479 06 Oct 2022 - 06 Oct 2022 BORNOIL JATO BINT IRANJAH [SSH] -9,800 506,026 </td <td></td> <td></td> <td></td> <td></td> <td></td> <td></td>									
29 Sep 2022 - 30 Sep 2022BJFOODTAN SRI DATO' SERI VINCENT TAN CHE YIOUN [SSH]-819962.96454.89330 Sep 2022 - 30 Sep 2022BONIAMC CHIANG SANG SEM [DIR/CEO]518145.64972.46330 Sep 2022 - 30 Sep 2022BONIAMC CHIANG SANG SEM [SSH]488133.81866.57730 Sep 2022 - 30 Sep 2022BONIADATO' SRI CHIANG FONG SENG [DIR/CEO]901.534.04716.43106 Oct 2022 - 07 Oct 2022BORNOILDATUK JOSEPH LEE YOK MIN @ AMBROSE [DIR/CEO]90.001.534.04716.6706 Oct 2022 - 06 Oct 2022BORNOILADAMAI SENTRAL SON BHD [SSH]-9.800506.0265.47906 Oct 2022 - 06 Oct 2022BORNOILADAMAI SENTRAL SON BHD [SSH]-9.800506.0265.47906 Oct 2022 - 06 Oct 2022BORNOILJANE BINTI RANJAH [SSH]-9.800506.0265.47906 Oct 2022 - 06 Oct 2022BORNOILJANE BINTI RANJAH [SSH]-9.800506.0265.47906 Oct 2022 - 06 Oct 2022BORNOILJANE BINTI RANJAH [SSH]-9.800506.0265.47906 Oct 2022 - 06 Oct 2022BORNOILJANE BINTI RANJAH [SSH]-9.800506.0265.47906 Oct 2022 - 06 Oct 2022BORNOILJANE BINTI RANJAH [SSH]-9.800506.0265.47906 Oct 2022 - 06 Oct 2022BORNOILJANE BINTI RANJAH [SSH]-9.800506.0265.47906 Oct 2022 - 06 Oct 2022BORNOILDATUK LIM CHAI BENG [DIR/CEO]10.01.8013.85705 Oct 2022 - 05 Oct 2022CBIPDATUK LIM CHAI B									
30 Sep 2022 - 30 Sep 2022BONIAMR CHIANG SANG SEM [DIR/CEO]518145.64972.46330 Sep 2022 - 30 Sep 2022BONIAMR CHIANG SANG SEM [SSH]488133.81866.57730 Sep 2022 - 30 Sep 2022BONIADATO' SRI CHIANG FONG SENG [DIR/CEO]306.0232.99707 Oct 2022 - 07 Oct 2022BORNOILDATUK JOSEPH LEE YOK MIN @ AMBROSE [DIR/CEO]9001.534.04716.43106 Oct 2022 - 06 Oct 2022BORNOILATUK JOSEPH LEE YOK MIN @ AMBROSE [DIR/CEO]43,0001.533.14716.606 Oct 2022 - 06 Oct 2022BORNOILATA DAMAI SENTRAL SDN BHD [SSH]-9.800506.0265.47906 Oct 2022 - 06 Oct 2022BORNOILDATO AWANG BIN AHMAD @ AWANG ARIFFIN [SSH]-9.800506.0265.47906 Oct 2022 - 06 Oct 2022BORNOILJANE BINTI RANJAH [SSH]-9.800506.0265.47906 Oct 2022 - 06 Oct 2022BORNOILJANE BINTI RANJAH [SSH]-9.800506.0265.47906 Oct 2022 - 06 Oct 2022BURSAKUMPULAN WANG PERSARAAN (DIPERBADANKAN) [SSH]1307.97.039.84805 Oct 2022 - 05 Oct 2022BURSAKUMPULAN WANG PERSARAAN (DIPERBADANKAN) [SSH]1.12388.9553.85705 Oct 2022 - 05 Oct 2022CBIPDATUK LIM CHAI BENG [DIR/CEO]10185.71838.85505 Oct 2022 - 05 Oct 2022CFMTAN SRI DATUK SERI (DR) MAZLAN BIN LAZIM [DIR/CEO]1.1361.46405 Oct 2022 - 05 Oct 2022CFMDATUK LIM CHAI BENG [DIR/CEO]1.1361.64505 Oct 2022 - 05 Oct 2022 <td></td> <td></td> <td></td> <td></td> <td></td> <td></td>									
30 Sep 2022 - 30 Sep 2022BONIAMR CHIANG SANG SEM [SSH]488133,81866.57730 Sep 2022 - 30 Sep 2022BONIADATO' SRI CHIANG FONG SENG [DIR/CEO]306.0232.97707 Oct 2022 - 07 Oct 2022BORNOILDATUK JOSEPH LEE YOK MIN @ AMBROSE [DIR/CEO]9001.534,04716.43106 Oct 2022 - 06 Oct 2022BORNOILDATUK JOSEPH LEE YOK MIN @ AMBROSE [DIR/CEO]43.0001.533,14716.606 Oct 2022 - 06 Oct 2022BORNOILAA DAMAI SENTRAL SDN BHD [SSH]-9.800506.0265.47906 Oct 2022 - 06 Oct 2022BORNOILDATO AWANG BIN AHMAD @ AWANG ARIFFIN [SSH]-9.800506.0265.47906 Oct 2022 - 06 Oct 2022BORNOILJANE BINTI RANJAH [SSH]-9.800506.0265.47906 Oct 2022 - 06 Oct 2022BORNOILJANE BINTI RANJAH [SSH]-9.800506.0265.47906 Oct 2022 - 06 Oct 2022BORNOILJANE BINTI RANJAH [SSH]-9.800506.0265.47906 Oct 2022 - 05 Oct 2022BURSAKUMPULAN WANG PERSARAN (DIPERBADANKAN) [SSH]12388.94510.9905 Oct 2022 - 05 Oct 2022CBIPDATUK LIM CHAI BENG [SIR/CEO]10185.71838.85705 Oct 2022 - 05 Oct 2022CBIPDATUK LIM CHAI BENG [SSH]1,10185.70838.85505 Oct 2022 - 05 Oct 2022CBIPDATUK LIM CHAI BENG [DIR/CEO]1,10185.70838.85505 Oct 2022 - 04 Oct 2022CFMTAN SRI DATUK SERI (OR) MAZLAN BIN LAZIM [DIR/CEO]1,1366.445 <trr<tr>05 Oct 2022 - 04 Oct 2022</trr<tr>									
OS Sep 2022 - 30 Sep 2022 BONIA DATO' SRI CHIANG FONG SENG [DIR/CEO] 30 6.023 2.997 07 Oct 2022 - 07 Oct 2022 BORNOIL DATUK JOSEPH LEE YOK MIN @ AMBROSE [DIR/CEO] 900 1.534,047 16.431 06 Oct 2022 - 06 Oct 2022 BORNOIL DATUK JOSEPH LEE YOK MIN @ AMBROSE [DIR/CEO] 43.000 1.533,147 16.6 06 Oct 2022 - 06 Oct 2022 BORNOIL A DAMAI SENTRAL SON BHD [SSH] -9.800 506,026 5.479 06 Oct 2022 - 06 Oct 2022 BORNOIL DATO AWANG BIN AHMAD @ AWANG ARIFFIN [SSH] -9.800 506,026 5.479 06 Oct 2022 - 06 Oct 2022 BORNOIL JANE BINTI RANJAH [SSH] -9.800 506,026 5.479 06 Oct 2022 - 06 Oct 2022 BORNOIL JANE BINTI RANJAH [SSH] -9.800 506,026 5.479 06 Oct 2022 - 06 Oct 2022 BORNOIL JANE BINTI RANJAH [SSH] -9.800 506,026 5.479 06 Oct 2022 - 06 Oct 2022 BORNOIL JANE BINTI RANJAH [SSH] -9.800 506,026 5.479 06 Oct 2022 - 06 Oct 2022 BURSA KUMPULAN WANG PERSARAN (DIPERBADANKAN) [SSH] 120 5									
O7 Oct 2022 - 07 Oct 2022BORNOILDATUK JOSEPH LEE YOK MIN @ AMBROSE [DIR/CEO]9001,534,04716.43106 Oct 2022 - 06 Oct 2022BORNOILDATUK JOSEPH LEE YOK MIN @ AMBROSE [DIR/CEO]43,0001,533,14716.606 Oct 2022 - 06 Oct 2022BORNOILAA DAMAI SENTRAL SDN BHD [SSH]-9,800506.0255.47906 Oct 2022 - 06 Oct 2022BORNOILMT 23 RESOURCES LTD [SSH]-9,800506.0255.47906 Oct 2022 - 06 Oct 2022BORNOILDATO AWANG BIN AHMAD @ AWANG ARIFFIN [SSH]-9,800506.0255.47906 Oct 2022 - 06 Oct 2022BORNOILJANE BINTI RANJAH [SSH]-9,800506.0255.47906 Oct 2022 - 06 Oct 2022BORNOILJANE BINTI RANJAH [SSH]-9,800506.0255.47906 Oct 2022 - 06 Oct 2022BURSAEMPLOYEES PROVIDENT FUND BOARD [SSH]13979,7039.84805 Oct 2022 - 05 Oct 2022BURSAKUMPULAN WANG PERSARAAN (DIPERBADANKAN) [SSH]-12388,94510.9905 Oct 2022 - 05 Oct 2022CBIPDATUK LIM CHAI BENG [DIR/CEO]10185,71838.85730 Sep 2022 - 04 Oct 2022CBIPDATUK LIM CHAI BENG [DIR/CEO]1,109185,70838.85530 Sep 2022 - 04 Oct 2022CFMTAN SRI DATUK SERI (DR) MAZLAN BIN LAZIM [DIR/CEO]1001,36.6677.94330 Sep 2022 - 05 Oct 2022CFMTAN SRI DATUK SERI (DR) MAZLAN BIN LAZIM [DIR/CEO]1001,0860.46229 Sep 2022 - 29 Sep 2022CFMTAN SRI DATUK SERI (DR) MAZLAN BIN LAZIM [DIR/CEO]10.5015,778									
06 Oct 2022 - 06 Oct 2022BORNOILDATUK JOSEPH LEE YOK MIN @ AMBROSE [DIR/CEO]43,0001,533,14716.606 Oct 2022 - 06 Oct 2022BORNOILAA DAMAI SENTRAL SDN BHD [SSH]-9,800506,0265.47906 Oct 2022 - 06 Oct 2022BORNOILMT 23 RESOURCES LTD [SSH]-9,800506,0265.47906 Oct 2022 - 06 Oct 2022BORNOILDATO AWANG BIN AHMAD @ AWANG ARIFFIN [SSH]-9,800506,0265.47906 Oct 2022 - 06 Oct 2022BORNOILJANE BINTI RANJAH [SSH]-9,800506,0265.47906 Oct 2022 - 06 Oct 2022BORNOILJANE BINTI RANJAH [SSH]-9,800506,0265.47906 Oct 2022 - 06 Oct 2022BORNOILJANE BINTI RANJAH [SSH]-9,800506,0265.47906 Oct 2022 - 06 Oct 2022BURSAEMPLOYEES PROVIDENT FUND BOARD [SSH]13979,7039.84805 Oct 2022 - 05 Oct 2022BURSAKUMPULAN WANG PERSARAAN (DIPERBADANKAN) [SSH]-12388,94510.9905 Oct 2022 - 05 Oct 2022CBIPDATUK LIM CHAI BENG [DIR/CEO]10185,71838.85705 Oct 2022 - 04 Oct 2022CBIPDATUK LIM CHAI BENG [DIR/CEO]1,109185,70838.85505 Oct 2022 - 05 Oct 2022CFMTAN SRI DATUK SERI (DR) MAZLAN BIN LAZIM [DIR/CEO]1,1360.43504 Oct 2022 - 04 Oct 2022CFMTAN SRI DATUK SERI (DR) MAZLAN BIN LAZIM [DIR/CEO]10.01,0860.46229 Sep 2022 - 29 Sep 2022CFMTAN SRI DATUK SERI (DR) MAZLAN BIN LAZIM [DIR/CEO]10.01,0860.46229 Se									
06 Oct 2022 - 06 Oct 2022BORNOILAA DAMAI SENTRAL SDN BHD [SSH]-9,800506,0265.47906 Oct 2022 - 06 Oct 2022BORNOILMT 23 RESOURCES LTD [SSH]-9,800506,0265.47906 Oct 2022 - 06 Oct 2022BORNOILDATO AWANG BIN AHMAD @ AWANG ARIFFIN [SSH]-9,800506,0265.47906 Oct 2022 - 06 Oct 2022BORNOILJANE BINTI RANJAH [SSH]-9,800506,0265.47906 Oct 2022 - 06 Oct 2022BURSAEMPLOYEES PROVIDENT FIND BOARD [SSH]13979,7039.84805 Oct 2022 - 05 Oct 2022BURSAKUMPULAN WANG PERSARAAN (DIPERBADANKAN) [SSH]-12388,94510.9905 Oct 2022 - 05 Oct 2022CBIPDATUK LIM CHAI BENG [SSH]10185,71838.85705 Oct 2022 - 04 Oct 2022CBIPDATUK LIM CHAI BENG [SSH]1,109185,70838.85530 Sep 2022 - 04 Oct 2022CBIPDATUK LIM CHAI BENG [SSH]1,109185,70838.85530 Sep 2022 - 04 Oct 2022CBIPDATUK LIM CHAI BENG [DIR/CEO]1,109185,70838.85530 Sep 2022 - 04 Oct 2022CFMTAN SRI DATUK SERI (DR) MAZLAN BIN LAZIM [DIR/CEO]501,1360.43530 Sep 2022 - 04 Oct 2022CFMTAN SRI DATUK SERI (DR) MAZLAN BIN LAZIM [DIR/CEO]10.01,0860.46229 Sep 2022 - 29 Sep 2022CFMCTAN SRI DATUK SERI (DR) MAZLAN BIN LAZIM [DIR/CEO]10.01,0860.46229 Sep 2022 - 29 Sep 2022CFMCITA REALITI SDN. BHD [SSH]1,05015,77812.46703 Oct 2022 - 05 Oct 2									
06 Oct 2022 - 06 Oct 2022BORNOILMT 23 RESOURCES LTD [SSH]-9,800506,0265.47906 Oct 2022 - 06 Oct 2022BORNOILDATO AWANG BIN AHMAD @ AWANG ARIFFIN [SSH]-9,800506,0265.47906 Oct 2022 - 06 Oct 2022BORNOILJANE BINTI RANJAH [SSH]-9,800506,0265.47904 Oct 2022 - 04 Oct 2022BURSAEMPLOYEES PROVIDENT FUND BOARD [SSH]13979,7039.84805 Oct 2022 - 05 Oct 2022BURSAKUMPULAN WANG PERSARAAN (DIPERBADANKAN) [SSH]-12388,94510.9905 Oct 2022 - 05 Oct 2022CBIPDATUK LIM CHAI BENG [SSH]10185,71838.85705 Oct 2022 - 04 Oct 2022CBIPDATUK LIM CHAI BENG [SSH]1,109185,70838.85705 Oct 2022 - 05 Oct 2022CBIPDATUK LIM CHAI BENG [SSH]1,109185,70838.85705 Oct 2022 - 04 Oct 2022CBIPDATUK LIM CHAI BENG [DIR/CEO]1,109185,70838.85705 Oct 2022 - 04 Oct 2022CBIPDATUK LIM CHAI BENG [DIR/CEO]1,109185,70838.85705 Oct 2022 - 05 Oct 2022CFMDATUK LIM CHAI BENG [DIR/CEO]1,109185,70838.85705 Oct 2022 - 05 Oct 2022CFMDATUK LIM CHAI BENG [DIR/CEO]1,001,3166.45205 Oct 2022 - 05 Oct 2022CFMTAN SRI DATUK SERI (DR) MAZLAN BIN LAZIM [DIR/CEO]101,8667.94304 Oct 2022 - 04 Oct 2022CFMCITA REALITI SDN. BHD [SSH]1,05015,77812.46703 Oct 2022 - 05 Oct 2022CGBMR LEE CHEE VUI [DI									
06 Oct 2022 - 06 Oct 2022BORNOILDATO AWANG BIN AHMAD @ AWANG ARIFFIN [SSH]-9,800506,0265,47906 Oct 2022 - 06 Oct 2022BORNOILJANE BINTI RANJAH [SSH]-9,800506,0265,47904 Oct 2022 - 04 Oct 2022BURSAEMPLOYEES PROVIDENT FUND BOARD [SSH]13979,7039,84805 Oct 2022 - 05 Oct 2022BURSAKUMPULAN WANG PERSARAAN (DIPERBADANKAN) [SSH]-12388,94510.9905 Oct 2022 - 05 Oct 2022CBIPDATUK LIM CHAI BENG [SSH]10185,71838,85705 Oct 2022 - 05 Oct 2022CBIPDATUK LIM CHAI BENG [SSH]1,109185,70838,85705 Oct 2022 - 04 Oct 2022CBIPDATUK LIM CHAI BENG [SSH]1,109185,70838,85705 Oct 2022 - 04 Oct 2022CBIPDATUK LIM CHAI BENG [DIR/CEO]1,109185,70838,85505 Oct 2022 - 04 Oct 2022CBIPDATUK LIM CHAI BENG [DIR/CEO]1,109185,70838,85505 Oct 2022 - 05 Oct 2022CFMDATUK LIM CHAI BENG [DIR/CEO]1,109185,70838,85505 Oct 2022 - 05 Oct 2022CFMDATUK LIM CHAI BENG [DIR/CEO]1,001,31664,85505 Oct 2022 - 05 Oct 2022CFMDATO'S RI DATUK SERI (DR) MAZLAN BIN LAZIM [DIR/CEO]101,0864,64220 Sep 2022 - 20 Sep 2022CFMCTA REALTI SDN. BHD [SSH]1,05015,77812,46703 Oct 2022 - 05 Oct 2022CGBMR LEE CHEE VUI [DIR/CEO]1,05015,77812,46703 Oct 2022 - 05 Oct 2022CHGPDIVINE INVENTIONS SDN									
06 Oct 2022 - 06 Oct 2022BORNOILJANE BINTI RANJAH [SSH]-9,800506,0265,47904 Oct 2022 - 04 Oct 2022BURSAEMPLOYEES PROVIDENT FUND BOARD [SSH]13979,7039,84805 Oct 2022 - 05 Oct 2022BURSAKUMPULAN WANG PERSARAAN (DIPERBADANKAN) [SSH]-12388,94510.9905 Oct 2022 - 05 Oct 2022CBIPDATUK LIM CHAI BENG [SSH]10185,71838.85705 Oct 2022 - 05 Oct 2022CBIPDATUK LIM CHAI BENG [DIR/CEO]10185,71838.85705 Oct 2022 - 04 Oct 2022CBIPDATUK LIM CHAI BENG [DIR/CEO]1,109185,70838.85530 Sep 2022 - 04 Oct 2022CBIPDATUK LIM CHAI BENG [DIR/CEO]1,109185,70838.85505 Oct 2022 - 05 Oct 2022CBIPDATUK LIM CHAI BENG [DIR/CEO]501,1360.43505 Oct 2022 - 05 Oct 2022CFMTAN SRI DATUK SERI (DR) MAZLAN BIN LAZIM [DIR/CEO]501,1360.43504 Oct 2022 - 04 Oct 2022CFMDATO' SRI DATUK SERI (DR) MAZLAN BIN LAZIM [DIR/CEO]1001,0860.46229 Sep 2022 - 29 Sep 2022CFMCITA REALITI SDN. BHD [SSH]1,05015,77812.46703 Oct 2022 - 05 Oct 2022CGBMR LEE CHEE VUI [DIR/CEO]1,05015,77812.46703 Oct 2022 - 05 Oct 2022CGBMR LEE CHEE VUI [DIR/CEO]1,05015,77812.46703 Oct 2022 - 05 Oct 2022CGBMR LEE CHEE VUI [DIR/CEO]1,05015,77812.46703 Oct 2022 - 05 Oct 2022CHGPDIVINE INVENTIONS SDN BHD [SS									
04 Oct 2022 - 04 Oct 2022BURSAEMPLOYEES PROVIDENT FUND BOARD [SSH]13979,7039.84805 Oct 2022 - 05 Oct 2022BURSAKUMPULAN WANG PERSARAAN (DIPERBADANKAN) [SSH]-12388,94510.9905 Oct 2022 - 05 Oct 2022CBIPDATUK LIM CHAI BENG [SSH]10185,71838.85705 Oct 2022 - 05 Oct 2022CBIPDATUK LIM CHAI BENG [DIR/CEO]10185,71838.85730 Sep 2022 - 04 Oct 2022CBIPDATUK LIM CHAI BENG [SSH]1,109185,70838.85530 Sep 2022 - 04 Oct 2022CBIPDATUK LIM CHAI BENG [SIP/CEO]1,109185,70838.85530 Sep 2022 - 04 Oct 2022CBIPDATUK LIM CHAI BENG [DIR/CEO]1,109185,70838.85530 Sep 2022 - 04 Oct 2022CFMDATUK LIM CHAI BENG [DIR/CEO]501,1360.43530 Sep 2022 - 05 Oct 2022CFMDATO' SRI DATUK SERI (DR) MAZLAN BIN LAZIM [DIR/CEO]101,8673.86530 Sep 2022 - 30 Sep 2022CFMTAN SRI DATUK SERI (DR) MAZLAN BIN LAZIM [DIR/CEO]10.061,0864.46229 Sep 2022 - 29 Sep 2022CFMCITA REALTI SDN. BHD [SSH]1,05015,77812.46703 Oct 2022 - 03 Oct 2022CGBMR LEE CHEE VUI [DIR/CEO]1,05015,77812.46703 Oct 2022 - 05 Oct 2022CGBMR LEE CHEE VUI [DIR/CEO]1,05015,77812.46703 Oct 2022 - 05 Oct 2022CHGPDATIN SERI WONG MEE LENG [SSH]1,325292,57262.00803 Oct 2022 - 05 Oct 2022CHGPPCHIN HIN REALTY SDN BH			· · ·						
DS Oct 2022 - 05 Oct 2022BURSAKUMPULAN WANG PERSARAAN (DIPERBADANKAN) [SSH]-12388,94510.9905 Oct 2022 - 05 Oct 2022CBIPDATUK LIM CHAI BENG [SSH]10185,71838.85705 Oct 2022 - 04 Oct 2022CBIPDATUK LIM CHAI BENG [DIR/CEO]10185,70838.85730 Sep 2022 - 04 Oct 2022CBIPDATUK LIM CHAI BENG [DIR/CEO]1,109185,70838.85730 Sep 2022 - 04 Oct 2022CBIPDATUK LIM CHAI BENG [DIR/CEO]1,109185,70838.85730 Sep 2022 - 04 Oct 2022CBIPDATUK LIM CHAI BENG [DIR/CEO]1,109185,70838.85730 Sep 2022 - 04 Oct 2022CFMDATUK LIM CHAI BENG [DIR/CEO]501,1360.43530 Sep 2022 - 04 Oct 2022CFMDATO' SRI DATUK SERI (DR) MAZLAN BIN LAZIM [DIR/CEO]10.01,85.006.648730 Sep 2022 - 30 Sep 2022CFMTAN SRI DATUK SERI (DR) MAZLAN BIN LAZIM [DIR/CEO]10.01,0604.46229 Sep 2022 - 29 Sep 2022CFMCITA REALTI SDN. BHD [SSH]1,05015,77812.46730 Act 2022 - 03 Oct 2022CGBMR LEE CHEE VUI [DIR/CEO]1,05015,77812.46730 Act 2022 - 05 Oct 2022CHGPDIVINE INVENTIONS SDN BHD [SSH]13,235292,57262.00830 Act 2022 - 05 Oct 2022CHGPDATIN SERI WONG MEE LENG [SSH]13,235292,57262.00830 Act 2022 - 05 Oct 2022CHGPPP CHIN HIN REALTY SDN BHD [SSH]13,235292,57262.00830 Act 2022 - 05 Oct 2022CHGPCHIN									
OS OCT 2022 - 05 OCT 2022CBIPDATUK LIM CHAI BENG [SSH]10185,71838.85705 OCT 2022 - 05 OCT 2022CBIPDATUK LIM CHAI BENG [DIR/CEO]10185,71838.85730 Sep 2022 - 04 OCT 2022CBIPDATUK LIM CHAI BENG [DIR/CEO]1,109185,70838.85530 Sep 2022 - 04 OCT 2022CBIPDATUK LIM CHAI BENG [DIR/CEO]1,109185,70838.85530 Sep 2022 - 04 OCT 2022CBIPDATUK LIM CHAI BENG [DIR/CEO]1,109185,70838.85505 OCT 2022 - 05 OCT 2022CFMTAN SRI DATUK SERI (DR) MAZLAN BIN LAZIM [DIR/CEO]501,1360.43504 OCT 2022 - 04 OCT 2022CFMDATO' SRI DR PANG CHOW HUAT [SSH]200133,58656.84530 Sep 2022 - 30 Sep 2022CFMTAN SRI DATUK SERI (DR) MAZLAN BIN LAZIM [DIR/CEO]1001,0860.46229 Sep 2022 - 29 Sep 2022CFMCITA REALITI SDN. BHD. [SSH]1,45518,6677.94303 OCT 2022 - 03 OCT 2022CGBMR LEE CHEE VUI [SH]1,05015,77812.46703 OCT 2022 - 05 OCT 2022CGBMR LEE CHEE VUI [DIR/CEO]1,05015,77812.46703 OCT 2022 - 05 OCT 2022CHGPDATIN SERI WONG MEE LENG [SSH]13,235292,57262.00803 OCT 2022 - 05 OCT 2022CHGPPCHIN HIN REALTY SDN BHD [SSH]13,235292,57262.00803 OCT 2022 - 05 OCT 2022CHGPCHIN HIN GROUP BERHAD [SSH]13,235292,57262.00803 OCT 2022 - 05 OCT 2022CHGPCHIN HIN REALTY SDN BHD [SSH]<									
OS OCT 2022 - 05 OCT 2022CBIPDATUK LIM CHAI BENG [DIR/CE0]10185,71838.85730 Sep 2022 - 04 OCT 2022CBIPDATUK LIM CHAI BENG [SSH]1,109185,70838.85530 Sep 2022 - 04 OCT 2022CBIPDATUK LIM CHAI BENG [DIR/CE0]1,109185,70838.85530 Sep 2022 - 04 OCT 2022CFMDATUK LIM CHAI BENG [DIR/CE0]501,109185,70838.85505 OCT 2022 - 05 OCT 2022CFMTAN SRI DATUK SERI (DR) MAZLAN BIN LAZIM [DIR/CE0]501,1360.43504 OCT 2022 - 04 OCT 2022CFMDATO' SRI DR PANG CHOW HUAT [SSH]2001,35656.84530 Sep 2022 - 30 Sep 2022CFMTAN SRI DATUK SERI (DR) MAZLAN BIN LAZIM [DIR/CE0]1001,0860.46229 Sep 2022 - 29 Sep 2022CFMCITA REALTI SDN. BHD. [SSH]1,45518,6677.94303 OCT 2022 - 03 OCT 2022CGBMR LEE CHEE VUI [DIR/CE0]1,05015,77812.46703 OCT 2022 - 05 OCT 2022CGBMR LEE CHEE VUI [DIR/CE0]1,05015,77812.46703 OCT 2022 - 05 OCT 2022CHGPDIVINE INVENTIONS SDN BHD [SSH]1,325292,57262.00803 OCT 2022 - 05 OCT 2022CHGPPP CHIN HIN REALTY SDN BHD [SSH]13,255292,57262.00803 OCT 2022 - 05 OCT 2022CHGPCHIN HIN GROUP BERHAD [SSH]13,255292,57262.00803 OCT 2022 - 05 OCT 2022CHGPCHIN HIN GROUP BERHAD [SSH]13,255292,57262.00803 OCT 2022 - 05 OCT 2022CHGPCHIN HIN GROUP BERH	05 Oct 2022 - 05 Oct 2022	BURSA	KUMPULAN WANG PERSARAAN (DIPERBADANKAN) [SSH]	-123	88,945	10.99			
30 Sep 2022 - 04 Oct 2022CBIPDATUK LIM CHAI BENG [SSH]1,109185,70838.85530 Sep 2022 - 04 Oct 2022CBIPDATUK LIM CHAI BENG [DIR/CEO]1,109185,70838.85505 Oct 2022 - 05 Oct 2022CFMTAN SRI DATUK SERI (DR) MAZLAN BIN LAZIM [DIR/CEO]501,1360.43504 Oct 2022 - 04 Oct 2022CFMDATO' SRI DR PANG CHOW HUAT [SSH]200133,58656.84530 Sep 2022 - 30 Sep 2022CFMTAN SRI DATUK SERI (DR) MAZLAN BIN LAZIM [DIR/CEO]1001,0860.46229 Sep 2022 - 29 Sep 2022CFMCITA REALITI SDN. BHD. [SSH]1,45518,6677.94303 Oct 2022 - 03 Oct 2022CGBMR LEE CHEE VUI [SH]1,05015,77812.46703 Oct 2022 - 05 Oct 2022CHGPDIVINE INVENTIONS SDN BHD [SSH]13,235292,57262.00803 Oct 2022 - 05 Oct 2022CHGPPP CHIN HIN REALTY SDN BHD [SSH]13,235292,57262.00803 Oct 2022 - 05 Oct 2022CHGPCHIN HIN GROUP BERHAD [SSH]13,235292,57262.00803 Oct 2022 - 05 Oct 2022CHGPCHIN HIN REALTY SDN BHD [SSH]13,235292,57262.00803 Oct 2022 - 05 Oct 2022CHGPCHIN HIN GROUP BERHAD [SSH]13,235292,57262.00803 Oct 2022 - 05 Oct 2022CHGPCHIN HIN GROUP BERHAD [SSH]13,235292,57262.008	05 Oct 2022 - 05 Oct 2022	CBIP	DATUK LIM CHAI BENG [SSH]	10	185,718	38.857			
30 Sep 2022 - 04 Oct 2022CBIPDATUK LIM CHAI BENG [DIR/CE0]1,109185,70838.85505 Oct 2022 - 05 Oct 2022CFMTAN SRI DATUK SERI (DR) MAZLAN BIN LAZIM [DIR/CE0]501,1360,43504 Oct 2022 - 04 Oct 2022CFMDATO' SRI DR PANG CHOW HUAT [SSH]200133,58656.84530 Sep 2022 - 30 Sep 2022CFMTAN SRI DATUK SERI (DR) MAZLAN BIN LAZIM [DIR/CE0]1001,0860.46229 Sep 2022 - 29 Sep 2022CFMCITA REALITI SDN. BHD. [SSH]1,45518,6677.94303 Oct 2022 - 03 Oct 2022CGBMR LEE CHEE VUI [SH]1,05015,77812.46703 Oct 2022 - 05 Oct 2022CHGPDIVINE INVENTIONS SDN BHD [SSH]13,235292,57262.00803 Oct 2022 - 05 Oct 2022CHGPPP CHIN HIN REALTY SDN BHD [SSH]13,235292,57262.00803 Oct 2022 - 05 Oct 2022CHGPCHIN HIN GROUP BERHAD [SSH]13,235292,57262.00803 Oct 2022 - 05 Oct 2022CHGPCHIN HIN REALTY SDN BHD [SSH]13,235292,57262.00803 Oct 2022 - 05 Oct 2022CHGPCHIN HIN GROUP BERHAD [SSH]13,235292,57262.008									
O5 Oct 2022 - 05 Oct 2022 CFM TAN SRI DATUK SERI (DR) MAZLAN BIN LAZIM [DIR/CEO] 50 1.136 0.435 04 Oct 2022 - 04 Oct 2022 CFM DATO' SRI DR PANG CHOW HUAT [SSH] 200 133,586 56.845 30 Sep 2022 - 30 Sep 2022 CFM TAN SRI DATUK SERI (DR) MAZLAN BIN LAZIM [DIR/CEO] 100 1,086 0.462 29 Sep 2022 - 29 Sep 2022 CFM CITA REALITI SDN. BHD. [SSH] 1,455 18,667 7.943 03 Oct 2022 - 03 Oct 2022 CGB MR LEE CHEE VUI [SH] 1,050 15,778 12.467 03 Oct 2022 - 05 Oct 2022 CHGP DIVINE INVENTIONS SON BHD [SSH] 13,235 292,572 62.008 03 Oct 2022 - 05 Oct 2022 CHGP DATIN SERI WONG MEE LENG [SSH] 13,235 292,572 62.008 03 Oct 2022 - 05 Oct 2022 CHGP PP CHIN HIN REALTY SDN BHD [SSH] 13,235 292,572 62.008 03 Oct 2022 - 05 Oct 2022 CHGP GHIN HIN GROUP BERHAD [SSH] 13,235 292,572 62.008 03 Oct 2022 - 05 Oct 2022 CHGP GHIN HIN GROUP BERHAD [SSH] 13,235 292,572 62.008	30 Sep 2022 - 04 Oct 2022	CBIP	DATUK LIM CHAI BENG [SSH]	1,109	185,708	38.855			
04 Oct 2022 - 04 Oct 2022 CFM DATO' SRI DR PANG CHOW HUAT [SSH] 200 133,586 56.845 30 Sep 2022 - 30 Sep 2022 CFM TAN SRI DATUK SERI (DR) MAZLAN BIN LAZIM [DIR/CEO] 100 1,066 0.462 29 Sep 2022 - 29 Sep 2022 CFM CITA REALITI SDN. BHD. [SSH] 1,455 18,667 7.943 03 Oct 2022 - 03 Oct 2022 CGB MR LEE CHEE VUI [SH] 1,050 15,778 12.467 03 Oct 2022 - 05 Oct 2022 CGB MR LEE CHEE VUI [DIR/CEO] 13,235 292,572 62.008 03 Oct 2022 - 05 Oct 2022 CHGP DIVINE INVENTIONS SON BHD [SSH] 13,235 292,572 62.008 03 Oct 2022 - 05 Oct 2022 CHGP PP CHIN HIN REALTY SON BHD [SSH] 13,235 292,572 62.008 03 Oct 2022 - 05 Oct 2022 CHGP CHIN HIN GROUP BERHAD [SSH] 13,235 292,572 62.008 03 Oct 2022 - 05 Oct 2022 CHGP CHIN HIN GROUP BERHAD [SSH] 13,235 292,572 62.008	30 Sep 2022 - 04 Oct 2022	CBIP	DATUK LIM CHAI BENG [DIR/CEO]	1,109	185,708	38.855			
30 Sep 2022 - 30 Sep 2022 CFM TAN SRI DATUK SERI (DR) MAZLAN BIN LAZIM [DIR/CEO] 100 1.086 0.462 29 Sep 2022 - 29 Sep 2022 CFM CITA REALITI SDN. BHD. [SSH] 1,455 18,667 7.943 03 Oct 2022 - 03 Oct 2022 CGB MR LEE CHEE VUI [SSH] 1,050 15,778 12.467 03 Oct 2022 - 03 Oct 2022 CGB MR LEE CHEE VUI [DIR/CEO] 1,050 15,778 12.467 03 Oct 2022 - 05 Oct 2022 CHGP DIVINE INVENTIONS SDN BHD [SSH] 13,235 292,572 62.008 03 Oct 2022 - 05 Oct 2022 CHGP DATIN SERI WONG MEE LENG [SSH] 13,235 292,572 62.008 03 Oct 2022 - 05 Oct 2022 CHGP PP CHIN HIN REALTY SDN BHD [SSH] 13,235 292,572 62.008 03 Oct 2022 - 05 Oct 2022 CHGP CHIN HIN GROUP BERHAD [SSH] 13,235 292,572 62.008 03 Oct 2022 - 05 Oct 2022 CHGP CHIN HIN GROUP BERHAD [SSH] 13,235 292,572 62.008	05 Oct 2022 - 05 Oct 2022	CFM	TAN SRI DATUK SERI (DR) MAZLAN BIN LAZIM [DIR/CEO]	50	1,136	0.435			
29 Sep 2022 - 29 Sep 2022 CFM CITA REALITI SDN. BHD. [SSH] 1,455 18,667 7,943 03 0ct 2022 - 03 0ct 2022 CGB MR LEE CHEE VUI [SSH] 1,050 15,778 12,467 03 0ct 2022 - 03 0ct 2022 CGB MR LEE CHEE VUI [DIR/CEO] 1,050 15,778 12,467 03 0ct 2022 - 05 0ct 2022 CHGP DIVINE INVENTIONS SDN BHD [SSH] 13,235 292,572 62.008 03 0ct 2022 - 05 0ct 2022 CHGP DATIN SERI WONG MEE LENG [SSH] 13,235 292,572 62.008 03 0ct 2022 - 05 0ct 2022 CHGP PP CHIN HIN REALTY SDN BHD [SSH] 13,235 292,572 62.008 03 0ct 2022 - 05 0ct 2022 CHGP CHIN HIN GROUP BERHAD [SSH] 13,235 292,572 62.008 03 0ct 2022 - 05 0ct 2022 CHGP CHIN HIN GROUP BERHAD [SSH] 13,235 292,572 62.008	04 Oct 2022 - 04 Oct 2022	CFM	DATO' SRI DR PANG CHOW HUAT [SSH]	200	133,586	56.845			
03 Oct 2022 - 03 Oct 2022 CGB MR LEE CHEE VUI [SSH] 1,050 15,778 12.467 03 Oct 2022 - 03 Oct 2022 CGB MR LEE CHEE VUI [DIR/CEO] 1,050 15,778 12.467 03 Oct 2022 - 03 Oct 2022 CGB MR LEE CHEE VUI [DIR/CEO] 1,050 15,778 12.467 03 Oct 2022 - 05 Oct 2022 CHGP DIVINE INVENTIONS SDN BHD [SSH] 13,235 292,572 62.008 03 Oct 2022 - 05 Oct 2022 CHGP DATIN SERI WONG MEE LENG [SSH] 13,235 292,572 62.008 03 Oct 2022 - 05 Oct 2022 CHGP PP CHIN HIN REALTY SDN BHD [SSH] 13,235 292,572 62.008 03 Oct 2022 - 05 Oct 2022 CHGP CHIN HIN GROUP BERHAD [SSH] 13,235 292,572 62.008	30 Sep 2022 - 30 Sep 2022	CFM	TAN SRI DATUK SERI (DR) MAZLAN BIN LAZIM [DIR/CEO]	100	1,086	0.462			
03 Oct 2022 - 03 Oct 2022 CGB MR LEE CHEE VUI [DIR/CEO] 1,050 15,778 12.467 03 Oct 2022 - 05 Oct 2022 CHGP DIVINE INVENTIONS SDN BHD [SSH] 13,235 292,572 62.008 03 Oct 2022 - 05 Oct 2022 CHGP DATIN SERI WONG MEE LENG [SSH] 13,235 292,572 62.008 03 Oct 2022 - 05 Oct 2022 CHGP PP CHIN HIN REALTY SDN BHD [SSH] 13,235 292,572 62.008 03 Oct 2022 - 05 Oct 2022 CHGP CHIN HIN GROUP BERHAD [SSH] 13,235 292,572 62.008	29 Sep 2022 - 29 Sep 2022	CFM	CITA REALITI SDN. BHD. [SSH]	1,455	18,667	7.943			
03 Oct 2022 - 05 Oct 2022 CHGP DIVINE INVENTIONS SDN BHD [SSH] 13,235 292,572 62.008 03 Oct 2022 - 05 Oct 2022 CHGP DATIN SERI WONG MEE LENG [SSH] 13,235 292,572 62.008 03 Oct 2022 - 05 Oct 2022 CHGP PP CHIN HIN REALTY SDN BHD [SSH] 13,235 292,572 62.008 03 Oct 2022 - 05 Oct 2022 CHGP CHIN HIN GROUP BERHAD [SSH] 13,235 292,572 62.008	03 Oct 2022 - 03 Oct 2022	CGB	MR LEE CHEE VUI [SSH]	1,050	15,778	12.467			
03 Oct 2022 - 05 Oct 2022 CHGP DATIN SERI WONG MEE LENG [SSH] 13,235 292,572 62.008 03 Oct 2022 - 05 Oct 2022 CHGP PP CHIN HIN REALTY SDN BHD [SSH] 13,235 292,572 62.008 03 Oct 2022 - 05 Oct 2022 CHGP CHIN HIN GROUP BERHAD [SSH] 13,235 292,572 62.008	03 Oct 2022 - 03 Oct 2022	CGB	MR LEE CHEE VUI [DIR/CEO]	1,050	15,778	12.467			
03 Oct 2022 - 05 Oct 2022 CHGP PP CHIN HIN REALTY SDN BHD [SSH] 13,235 292,572 62.008 03 Oct 2022 - 05 Oct 2022 CHGP CHIN HIN GROUP BERHAD [SSH] 13,235 292,572 62.008	03 Oct 2022 - 05 Oct 2022	CHGP	DIVINE INVENTIONS SDN BHD [SSH]	13,235	292,572	62.008			
03 Oct 2022 - 05 Oct 2022 CHGP CHIN HIN GROUP BERHAD [SSH] 13,235 292,572 62.008	03 Oct 2022 - 05 Oct 2022	CHGP	DATIN SERI WONG MEE LENG [SSH]	13,235	292,572	62.008			
	03 Oct 2022 - 05 Oct 2022	CHGP	PP CHIN HIN REALTY SDN BHD [SSH]	13,235	292,572	62.008			
03 Oct 2022 - 05 Oct 2022 CHGP MR CHIAU HAW CHOON [SSH] 13,235 292,572 62.008	03 Oct 2022 - 05 Oct 2022	CHGP	CHIN HIN GROUP BERHAD [SSH]	13,235	292,572	62.008			
	03 Oct 2022 - 05 Oct 2022	CHGP	MR CHIAU HAW CHOON [SSH]	13,235	292,572	62.008			

PURNELL

filings on the Bursa Malaysia website at www.bursamalaysia.com

6.17





55 G RAU

ce to readers. It does not constitute financial advice and/or any investment recommendations. We presented is not the official record of shareholder filings. Readers are advised to read the original

PURNELL ASIA TEL.: +65.9817.3378

STORE STORE

A.332

1963

WWW.PURNELLWATCHES.COM

FRIDAY OCT 14, 2022 Invest | 34

Notice Period is 02 Octobe	er –08 Octo	ber 2022				Notice Period is 02 Octob	ber –08 Octo	ober 2022			
	Stock		Bought / (Sold)	No. of S After T	rade		Stock		Bought / (Sold)	No. of S	Trade
	Name	Buyer/ Seller Name [Classification]	['000] Total	['00 Total	%	Effective Change Date	Name	Buyer/ Seller Name [Classification]	['000] Total	['00 Total	%
03 Oct 2022 - 05 Oct 2022	CHGP	DATUK SERI CHIAU BENG TEIK [SSH]	13,235	292,572	Held 62.008	06 Oct 2022 - 06 Oct 2022	GAMUDA	KUMPULAN WANG PERSARAAN (DIPERBADANKAN) [KWAP]	-3,487	180,916	Held 6.98
	CHGP	MR CHIAU HAW CHOON [DIR/CEO]	13,235	292,572	62.008			[SSH]			
03 Oct 2022 - 05 Oct 2022	CHGP	DATUK SERI CHIAU BENG TEIK [DIR/CEO]	13,235	292,572	62.008	04 Oct 2022 - 04 Oct 2022	GAMUDA	EMPLOYEES PROVIDENT FUND BOARD (EPF BOARD) [SSH]	-3,329	357,506	13.8
19 Sep 2022 - 23 Sep 2022	CHGP	DATO' GOH BOON KOON [SSH]	-2,000	39,386	8.367	05 Oct 2022 - 05 Oct 2022	GAMUDA	KUMPULAN WANG PERSARAAN (DIPERBADANKAN) [KWAP] [SSH]	-2,767	184,404	7.12
	CHGP	DATIN LEE TEOH KEE [SSH]	-2,000	36,736	7.804	03 Oct 2022 - 03 Oct 2022	GAMUDA	EMPLOYEES PROVIDENT FUND BOARD (EPF BOARD) [SSH]	-4,008	360,834	13.93
	CHGP	BKNT RESOURCES SDN BHD [SSH] MR GOH BOON LEONG [SSH]	-2,000	36,736 36,736	7.804	04 Oct 2022 - 04 Oct 2022	GAMUDA	KUMPULAN WANG PERSARAAN (DIPERBADANKAN) [KWAP] [SSH]	-1,073	187,171	7.22
	CHINHIN	DATUK SERI CHIAU BENG TEIK JP [SSH]	840	935,848	52.89	30 Sep 2022 - 30 Sep 2022	GAMUDA	EMPLOYEES PROVIDENT FUND BOARD (EPF BOARD) [SSH]	-1,062	364,843	14.08
03 Oct 2022 - 03 Oct 2022	CHINHIN	DATUK SERI CHIAU BENG TEIK JP [DIR/CEO]	840	935,848	52.89	03 Oct 2022 - 03 Oct 2022	GAMUDA	KUMPULAN WANG PERSARAAN (DIPERBADANKAN) [KWAP] [SSH]	-1,272	188,243	7.27
	CHINHIN	MR CHIAU HAW CHOON [DIR/CEO]	840	751,663	42.481	29 Sep 2022 - 29 Sep 2022	GAMUDA	EMPLOYEES PROVIDENT FUND BOARD (EPF BOARD) [SSH]	-1,000	365,905	14.12
	CHINHIN	MR CHIAU HAW CHOON [SSH]	840	751,663	42.481	30 Sep 2022 - 30 Sep 2022	GAMUDA	KUMPULAN WANG PERSARAAN (DIPERBADANKAN) [KWAP] [SSH]	-754	189,506	7.31
	CHINHIN	PP CHIN HIN REALTY SDN BHD [SSH] DATIN SERI WONG MEE LENG [SSH]	840 840	648,475 648,475	36.649 36.649	28 Sep 2022 - 28 Sep 2022	GAMUDA	EMPLOYEES PROVIDENT FUND BOARD (EPF BOARD) [SSH]	-1,000	366,905	14.16
	CHINHIN	DIVINE INVENTIONS SDN BHD [SSH]	840	648,475	36.649	30 Sep 2022 - 30 Sep 2022	GBGAQRS	EMPLOYEES PROVIDENT FUND BOARD [SSH]	75	29,859	5.501
29 Sep 2022 - 29 Sep 2022	CHOOBEE	MR YEO SENG CHONG [SSH]	38	11,588	5.909	06 Oct 2022 - 06 Oct 2022	GCB-WB	MR HIA CHENG [DIR/CEO]	2,500	2,500	4.758
	CHOOBEE	MADAM LIM MEE HWA [SSH]	38	11,588	5.909	06 Oct 2022 - 06 Oct 2022 06 Oct 2022 - 06 Oct 2022	GCB-WB GFM	MR TAY HOW SIK @ TAY HOW SICK [DIR/CEO] MISS TEH SWEE SEE [SSH]	1,500 25,000	1,520 31,000	2.893 5.388
	CHOOBEE	YEOMAN CAPITAL MANAGEMENT PTE LTD [SSH] YEOMAN 3-RIGHTS VALUE ASIA FUND VCC [SSH]	38 38	10,350 10,125	5.278 5.163	06 Oct 2022 - 06 Oct 2022	HCK-WA	DATO' DIONG TAK CHONG @ TIONG TAK CHONG [DIR/CEO]	14,000	37,018	20.703
	CIMB	KUMPULAN WANG PERSARAAN (DIPERBADANKAN) [SSH]	-500	713,176	6.81	04 Oct 2022 - 04 Oct 2022	HLBANK	EMPLOYEES PROVIDENT FUND BOARD [SSH]	-446	198,667	9.521
	CIMB	EMPLOYEES PROVIDENT FUND BOARD [SSH]	3,333	1,502,420	14.34	03 Oct 2022 - 03 Oct 2022	HLBANK	EMPLOYEES PROVIDENT FUND BOARD [SSH]	131	199,113	9.542
05 Oct 2022 - 05 Oct 2022	CIMB	KUMPULAN WANG PERSARAAN (DIPERBADANKAN) [SSH]	-630	713,676	6.82	30 Sep 2022 - 30 Sep 2022	HLBANK	EMPLOYEES PROVIDENT FUND BOARD [SSH]	590	198,982	9.536
	CIMB	EMPLOYEES PROVIDENT FUND BOARD [SSH]	3,081	1,499,088	14.28	29 Sep 2022 - 29 Sep 2022		EMPLOYEES PROVIDENT FUND BOARD [SSH]	144 198	198,391	9.508
	CIMB	KUMPULAN WANG PERSARAAN (DIPERBADANKAN) [SSH] EMPLOYEES PROVIDENT FUND BOARD [SSH]	1,000	714,306 1,495,476	6.81 14.28	28 Sep 2022 - 28 Sep 2022 06 Oct 2022 - 06 Oct 2022	HLBANK	EMPLOYEES PROVIDENT FUND BOARD [SSH] MR ROYSTON LING ING DING [DIR/CEO]	4,000	198,247 124,290	9.501 2.898
	СІМВ	EMPLOYEES PROVIDENT FUND BOARD [SSH]	-17,000	1,495,476	14.28	06 Oct 2022 - 06 Oct 2022	HUBLINE	MISS KATRINA LING SHIEK NGEE [DIR/CEO]	4,000	124,290	2.897
	CIMB	KUMPULAN WANG PERSARAAN (DIPERBADANKAN) [SSH]	1,207	713,306	6.81	06 Oct 2022 - 06 Oct 2022	HUBLINE	MR DENNIS LING LI KUANG [DIR/CEO]	4,000	124,290	2.897
28 Sep 2022 - 28 Sep 2022	CIMB	EMPLOYEES PROVIDENT FUND BOARD [SSH]	9,300	1,515,389	14.47	03 Oct 2022 - 03 Oct 2022	IBHD	TAN SRI LIM KIM HONG [SSH]	955	784,913	69.042
	CITAGLB	DATO' MOHAN A/L C SINNATHAMBY [DIR/CEO]	10,000	10,000	0.915	03 Oct 2022 - 03 Oct 2022 03 Oct 2022 - 03 Oct 2022	IBHD IBHD	TAN SRI LIM KIM HONG [DIR/CEO] SUMUR VENTURES SDN BHD [SSH]	955 955	784,913 748,509	69.042 65.84
	CLMT	EMPLOYEES PROVIDENT FUND BOARD [SSH]	15 300	302,104 81,854	13.716 12.254	03 Oct 2022 - 03 Oct 2022	IBHD	SUMURVANG SDN BHD [SSH]	955	662,919	58.311
	CRG	MR CHIN KUAN HAOK @ CHEN KOH FOOK [SSH] DATO' SRI CHIANG FONG YEE [DIR/CEO]	514	276,744	34.35	30 Sep 2022 - 30 Sep 2022	IBHD	TAN SRI LIM KIM HONG [DIR/CEO]	45	783,958	68.958
03 Oct 2022 - 05 Oct 2022	CRG	DATO' SRI CHIANG FONG YEE [SSH]	514	252,574	31.35	30 Sep 2022 - 30 Sep 2022	IBHD	TAN SRI LIM KIM HONG [SSH]	45	783,958	68.958
04 Oct 2022 - 04 Oct 2022	CTOS	EMPLOYEES PROVIDENT FUND BOARD [SSH]	700	148,214	6.416	30 Sep 2022 - 30 Sep 2022	IBHD	SUMUR VENTURES SDN BHD [SSH]	45	747,554	65.756
	CTOS	EMPLOYEES PROVIDENT FUND BOARD [SSH]	113	147,514	6.386	30 Sep 2022 - 30 Sep 2022 04 Oct 2022 - 05 Oct 2022	IBHD IBHD-PA	SUMURWANG SDN BHD [SSH] TAN SRI LIM KIM HONG [SSH]	45 54	661,964 602,579	58.227 83.64
	CTOS	EMPLOYEES PROVIDENT FUND BOARD [SSH]	-300 -1,200	147,402 13,974	6.381 13.974	04 Oct 2022 - 05 Oct 2022	IBHD-PA	TAN SRI LIM KIM HONG [35H]	54	602,579	83.64
05 Oct 2022 - 05 Oct 2022 05 Oct 2022 - 05 Oct 2022	CYL	TAN SRI ABU TALIB BIN OTHMAN [SSH] TAN SRI ABU TALIB BIN OTHMAN [DIR/CEO]	-1,200	13,974	13.974	04 Oct 2022 - 05 Oct 2022	IBHD-PA	SUMUR VENTURES SDN BHD [SSH]	54	579,349	80.416
	CYL	TAN SRI ABU TALIB BIN OTHMAN [DIR/CEO]	-210	15,174	15.174	04 Oct 2022 - 05 Oct 2022	IBHD-PA	SUMURWANG SDN BHD [SSH]	54	511,022	70.932
04 Oct 2022 - 04 Oct 2022	CYL	TAN SRI ABU TALIB BIN OTHMAN [SSH]	-210	15,174	15.174	29 Sep 2022 - 30 Sep 2022	IBHD-PA	TAN SRI LIM KIM HONG [DIR/CEO]	160	602,525	83.633
	CYL	TAN SRI ABU TALIB BIN OTHMAN [DIR/CEO]	-110	15,384	15.384	29 Sep 2022 - 30 Sep 2022 29 Sep 2022 - 29 Sep 2022	IBHD-PA	TAN SRI LIM KIM HONG [SSH] EMPLOYEES PROVIDENT FUND BOARD ("EPF BOARD") [SSH]	160 -300	602,525 413,197	83.633 11.532
	CYL	TAN SRI ABU TALIB BIN OTHMAN [SSH] TAN SRI ABU TALIB BIN OTHMAN [DIR/CEO]	-110 -100	15,384 15,494	15.384 15.494	04 Oct 2022 - 29 Sep 2022	IGBREIT	EMPLOYEES PROVIDENT FUND BOARD (EPF BOARD) [SSH] EMPLOYEES PROVIDENT FUND BOARD [SSH]	-300	850,691	9.66
	CYL	TAN SRI ABU TALIB BIN OTHMAN [DIA/CEO]	-100	15,494	15.494	03 Oct 2022 - 03 Oct 2022	інн	EMPLOYEES PROVIDENT FUND BOARD [SSH]	984	852,445	9.68
	CYPARK	MR CHUNG CHEE YANG [SSH]	4,200	59,600	10.122	30 Sep 2022 - 30 Sep 2022	інн	EMPLOYEES PROVIDENT FUND BOARD [SSH]	-4,211	851,461	9.669
03 Oct 2022 - 03 Oct 2022	CYPARK	MR CHUNG CHEE YANG [SSH]	400	55,400	9.408	29 Sep 2022 - 29 Sep 2022	IHH	EMPLOYEES PROVIDENT FUND BOARD [SSH]	448	855,672	9.717
	DAYANG	URUSHARTA JAMAAH SDN. BHD. [SSH]	-1,000	58,200	5.027	28 Sep 2022 - 28 Sep 2022 04 Oct 2022 - 04 Oct 2022	IHH	EMPLOYEES PROVIDENT FUND BOARD [SSH]	179 0.2	855,224 216,818	9.712 6.157
	DAYANG DAYANG	URUSHARTA JAMAAH SDN. BHD. [SSH] URUSHARTA JAMAAH SDN. BHD. [SSH]	-2,516 -1,000	59,200 61,716	5.113 5.331	03 Oct 2022 - 03 Oct 2022	IJM	URUSHARTA JAMAAH SDN BHD [SSH]	525	216,818	6.157
	DAYANG	URUSHARTA JAMAAH SDN. BHD. [SSH]	-1,000	62,716	5.412	30 Sep 2022 - 30 Sep 2022	IJM	URUSHARTA JAMAAH SDN BHD [SSH]	33	216,293	6.142
28 Sep 2022 - 28 Sep 2022	DAYANG	URUSHARTA JAMAAH SDN. BHD. [SSH]	-1,000	63,716	5.503	06 Oct 2022 - 06 Oct 2022	INARI	KUMPULAN WANG PERSARAAN (DIPERBADANKAN) [SSH]	1,000	351,182	9.416
	DIALOG	EMPLOYEES PROVIDENT FUND BOARD [SSH]	1,446	800,358	14.18	04 Oct 2022 - 04 Oct 2022 05 Oct 2022 - 05 Oct 2022	INARI	EMPLOYEES PROVIDENT FUND BOARD [SSH] KUMPULAN WANG PERSARAAN (DIPERBADANKAN) [SSH]	577 -281	358,208 350,182	9.604 9.389
05 Oct 2022 - 05 Oct 2022	DLADY	AMANAHRAYA TRUSTEES BERHAD - AMANAH SAHAM BUMIPUTERA [SSH]	18	5,067	7.917	04 Oct 2022 - 04 Oct 2022	INARI	YAM TENGKU PUTERI SERI KEMALA TENGKU HAJJAH AISHAH	-122	200	0.005
03 Oct 2022 - 03 Oct 2022	DLADY	AMANAHRAYA TRUSTEES BERHAD - AMANAH SAHAM BUMIPUTERA [SSH]	2	5,049	7.889			BINTI ALMARHUM SULTAN HAJI AHMAD SHAH [DIR/CEO]	4.705	057.601	0.500
30 Sep 2022 - 30 Sep 2022	DLADY	AMANAHRAYA TRUSTEES BERHAD - AMANAH SAHAM	13	5,047	7.885	03 Oct 2022 - 03 Oct 2022 04 Oct 2022 - 04 Oct 2022	INARI	EMPLOYEES PROVIDENT FUND BOARD [SSH] MR FOO KOK SIEW [DIR/CEO]	4,785	357,631	9.588
20.5-5 2022 20.5-5 2022	DIADY		6	5.022	7.864	30 Sep 2022 - 30 Sep 2022	INARI	EMPLOYEES PROVIDENT FUND BOARD [SSH]	3,020	352,846	9.46
29 Sep 2022 - 29 Sep 2022	DLADY	AMANAHRAYA TRUSTEES BERHAD - AMANAH SAHAM BUMIPUTERA [SSH]	0	5,033	7.864	29 Sep 2022 - 29 Sep 2022	INARI	EMPLOYEES PROVIDENT FUND BOARD [SSH]	3,358	349,826	9.38
	DPHARMA	PERMODALAN NASIONAL BERHAD [SSH]	59	407,074	42.749	26 Sep 2022 - 26 Sep 2022	INARI	EMPLOYEES PROVIDENT FUND BOARD [SSH]	2,750	336,847	9.032
	DPHARMA DPHARMA	YAYASAN PELABURAN BUMIPUTRA [SSH]	59 38	407,074 91,763	42.749 9.636	28 Sep 2022 - 28 Sep 2022	INARI	EMPLOYEES PROVIDENT FUND BOARD [SSH]	9,000	346,468	9.29
	DPHARMA	EMPLOYEES PROVIDENT FUND BOARD [SSH] PERMODALAN NASIONAL BERHAD [SSH]	38 756	407,016	42.743	05 Oct 2022 - 05 Oct 2022 03 Oct 2022 - 03 Oct 2022	INNATURE	PRUDENTIAL PLC [SSH] PRUDENTIAL PLC [SSH]	-64 212	38,750 38,814	5.49 5.499
	DPHARMA	YAYASAN PELABURAN BUMIPUTRA [SSH]	756	407,016	42.743	30 Sep 2022 - 30 Sep 2022	INNATURE	PRUDENTIAL PLC [SSH]	275	38,602	5.469
	DPHARMA	PERMODALAN NASIONAL BERHAD [SSH]	663	406,260	42.664	29 Sep 2022 - 29 Sep 2022	INNATURE	PRUDENTIAL PLC [SSH]	500	38,327	5.43
	DPHARMA	YAYASAN PELABURAN BUMIPUTRA [SSH]	663	406,260	42.664	04 Oct 2022 - 04 Oct 2022	IOICORP	EMPLOYEES PROVIDENT FUND BOARD [SSH]	-1,540	645,735	10.394
	DSONIC	MR CHEW CHI HONG [DIR/CEO] MR CHEW CHI HONG [SSH]	-500 -500	144,592 144,592	5.062 5.062	03 Oct 2022 - 03 Oct 2022	IOICORP	EMPLOYEES PROVIDENT FUND BOARD [SSH] EMPLOYEES PROVIDENT FUND BOARD [SSH]	-673 330	647,275	10.419 10.43
	DSONIC	URUSHARTA JAMAAH SDN. BHD. [SSH]	-1,100	260,752	9.123	30 Sep 2022 - 30 Sep 2022 29 Sep 2022 - 29 Sep 2022	IOICORP	EMPLOYEES PROVIDENT FUND BOARD [SSH] EMPLOYEES PROVIDENT FUND BOARD [SSH]	-78	647,947 647,618	10.43
	DSONIC-WA	MR CHEW CHI HONG [DIR/CEO]	-5,320	12,283	0.91	28 Sep 2022 - 28 Sep 2022	IOICORP	EMPLOYEES PROVIDENT FUND BOARD [SSH]	138	647,695	10.426
05 Oct 2022 - 05 Oct 2022	ECOFIRS	DATO' TIONG KWING HEE [DIR/CEO]	1,500	80,612	6.894	04 Oct 2022 - 06 Oct 2022	IOIPG	MR LEE YEOW SENG [DIR/CEO]	244	3,686,640	66.955
	ECOFIRS	DATO' TIONG KWING HEE [SSH]	1,500	80,612	6.894	04 Oct 2022 - 06 Oct 2022	IOIPG	MR LEE YEOW SENG [SSH]	244	3,686,640	66.955
	ECOFIRS	DATO' TIONG KWING HEE [DIR/CEO] DATO' TIONG KWING HEE [SSH]	270 270	79,112 79,112	6.765 6.765	03 Oct 2022 - 03 Oct 2022	IOIPG	MR LEE YEOW SENG [SSH]	34 34	3,686,396	66.95
	ECONBHD	EMPLOYEES PROVIDENT FUND BOARD [SSH]	481	123,453	8.709	03 Oct 2022 - 03 Oct 2022 29 Sep 2022 - 30 Sep 2022	JHM	MR LEE YEOW SENG [DIR/CEO] MR CHEAH CHOON GHEE [DIR/CEO]	-4,000	3,686,396 69,271	66.95 12.423
	ECONBHD	EMPLOYEES PROVIDENT FUND BOARD [SSH]	94	122,972	8.675	29 Sep 2022 - 30 Sep 2022	JHM	MR CHEAH CHOON GHEE [SSH]	-4,000	69,271	12.423
2000 2000 2022	EIB	MR PAN KUM WAN [DIR/CEO]	200	164,234	48.304	29 Sep 2022 - 29 Sep 2022	JIANKUN	MADAM TEH HOOI TYUG [SSH]	25,000	25,000	8.507
	EIB	MR PAN KUM WAN [SSH]	200	164,234	48.304	30 Sep 2022 - 30 Sep 2022	KAREX	MADAM GOH AI NOI [SSH]	412	211,286	20.056
30 Sep 2022 - 30 Sep 2022 30 Sep 2022 - 30 Sep 2022	ENGTE	A REAL PROPERTY AND A REAL	20,000	43,187 23,187	9.935 5.334	05 Oct 2022 - 06 Oct 2022	KFIMA	PUAN ROZANA ZETI BINTI BASIR [SSH]	47	170,802	60.519
30 Sep 2022 - 30 Sep 2022 30 Sep 2022 - 30 Sep 2022 05 Oct 2022 - 05 Oct 2022	ENGTEX	NH HOLDINGS SDN. BHD. [SSH]	20.000		0.004	05 Oct 2022 - 06 Oct 2022	KFIMA	PUAN ROZANA ZETI BINTI BASIR [DIR/CEO]	47	170,802	60.519
30 Sep 2022 - 30 Sep 2022 30 Sep 2022 - 30 Sep 2022 05 Oct 2022 - 05 Oct 2022 30 Sep 2022 - 30 Sep 2022	ENGTEX ENGTEX EPMB	NH HOLDINGS SDN. BHD. [SSH] NH HOLDINGS SDN. BHD. [SSH] ENCIK HAMIDON BIN ABDULLAH [DIR/CEO]	20,000 -5,000	64,266	29.374	05 Oct 2022 - 06 Oct 2022	KFIMA	DATIN ROZILAWATI BINTI HAJI BASIR [DIR/CEO]	47		60.518
30 Sep 2022 - 30 Sep 2022 30 Sep 2022 - 30 Sep 2022 05 Oct 2022 - 05 Oct 2022 30 Sep 2022 - 30 Sep 2022 03 Oct 2022 - 03 Oct 2022	ENGTEX	NH HOLDINGS SDN. BHD. [SSH]			29.374 29.374	05 Oct 2022 - 06 Oct 2022 05 Oct 2022 - 06 Oct 2022	KFIMA KFIMA	DATIN ROZILAWATI BINTI HAJI BASIR [DIR/CEO] DR ROSHAYATI BINTI BASIR [SSH]	47 47	170,802 170,802	60.518 60.519
30 Sep 2022 - 30 Sep 2022 30 Sep 2022 - 30 Sep 2022 05 Oct 2022 - 05 Oct 2022 30 Sep 2022 - 30 Sep 2022 03 Oct 2022 - 03 Oct 2022 03 Oct 2022 - 03 Oct 2022	ENGTEX EPMB	NH HOLDINGS SDN. BHD. [SSH] ENCIK HAMIDON BIN ABDULLAH [DIR/CEO]	-5,000	64,266						170,802	
30 Sep 2022 - 30 Sep 2022 30 Sep 2022 - 30 Sep 2022 05 Oct 2022 - 05 Oct 2022 30 Sep 2022 - 30 Sep 2022 03 Oct 2022 - 03 Oct 2022 03 Oct 2022 - 04 Oct 2022	ENGTEX EPMB EPMB EPMB FFB	NH HOLDINGS SDN. BHD. [SSH] ENCIK HAMIDON BIN ABDULLAH [DIR/CEO] ENCIK HAMIDON BIN ABDULLAH [SSH] MUTUAL CONCEPT SDN. BHD. [SSH] EMPLOYEES PROVIDENT FUND BOARD [SSH]	-5,000 -5,000 -5,000 325	64,266 64,266 51,754 116,176	29.374 23.655 6.253	05 Oct 2022 - 06 Oct 2022	KFIMA	DR ROSHAYATI BINTI BASIR [SSH]	47	170,802	60.519
30 Sep 2022 - 30 Sep 2022 30 Sep 2022 - 30 Sep 2022 50 Sep 2022 - 05 Oct 2022 30 Sep 2022 - 30 Sep 2022 30 Sep 2022 - 03 Oct 2022 03 Oct 2022 - 04 Oct 2022 04 Oct 2022 - 03 Oct 2022 03 Oct 2022 - 03 Oct 2022	ENGTEX EPMB EPMB EPMB FFB FFB	NH HOLDINGS SDN. BHD. [SSH] ENCIK HAMIDON BIN ABDULLAH [DIR/CEO] ENCIK HAMIDON BIN ABDULLAH [SSH] MUTUAL CONCEPT SDN. BHD. [SSH] EMPLOYEES PROVIDENT FUND BOARD [SSH] EMPLOYEES PROVIDENT FUND BOARD [SSH]	-5,000 -5,000 -5,000 325 248	64,266 64,266 51,754 116,176 115,851	29.374 23.655 6.253 6.235	05 Oct 2022 - 06 Oct 2022 05 Oct 2022 - 06 Oct 2022 30 Sep 2022 - 03 Oct 2022 30 Sep 2022 - 03 Oct 2022	KFIMA KFIMA KFIMA KFIMA	DR ROSHAYATI BINTI BASIR [SSH] BHR ENTERPRISE SDN BHD [SSH] PUAN ROZANA ZETI BINTI BASIR [DIR/CEO] DATIN ROZILAWATI BINTI HAJI BASIR [DIR/CEO]	47 47 24 24	170,802 170,802 150,147 170,755 170,755	60.519 53.2 60.502 60.501
30 Sep 2022 - 30 Sep 2022 30 Sep 2022 - 30 Sep 2022 50 Set 2022 - 30 Sep 2022 30 Sep 2022 - 30 Sep 2022 30 Sep 2022 - 03 Oct 2022 03 Oct 2022 - 04 Oct 2022 04 Oct 2022 - 03 Oct 2022 03 Oct 2022 - 03 Oct 2022	ENGTEX EPMB EPMB EPMB FFB FFB FFB	NH HOLDINGS SDN. BHD. [SSH] ENCIK HAMIDON BIN ABDULLAH [DIR/CEO] ENCIK HAMIDON BIN ABDULLAH [SSH] MUTUAL CONCEPT SDN. BHD. [SSH] EMPLOYEES PROVIDENT FUND BOARD [SSH] EMPLOYEES PROVIDENT FUND BOARD [SSH] EMPLOYEES PROVIDENT FUND BOARD [SSH]	-5,000 -5,000 -5,000 325 248 -260	64,266 64,266 51,754 116,176 115,851 115,603	29.374 23.655 6.253 6.235 6.222	05 Oct 2022 - 06 Oct 2022 05 Oct 2022 - 06 Oct 2022 30 Sep 2022 - 03 Oct 2022 30 Sep 2022 - 03 Oct 2022 30 Sep 2022 - 03 Oct 2022	KFIMA KFIMA KFIMA KFIMA KFIMA	DR ROSHAYATI BINTI BASIR [SSH] BHR ENTERPRISE SDN BHD [SSH] PUAN ROZANA ZETI BINTI BASIR [DIR/CEO] DATIN ROZILAWATI BINTI HAJI BASIR [DIR/CEO] DR ROSHAYATI BINTI BASIR [SSH]	47 47 24 24 24 24	170,802 170,802 150,147 170,755 170,755 170,755	60.519 53.2 60.502 60.501 60.501
30 Sep 2022 - 30 Sep 2022 30 Sep 2022 - 30 Sep 2022 50 Set 2022 - 30 Sep 2022 30 Sep 2022 - 30 Sep 2022 30 Sep 2022 - 30 Sep 2022 30 Set 2022 - 03 Oct 2022 03 Oct 2022 - 04 Oct 2022 03 Oct 2022 - 03 Oct 2022	ENGTEX EPMB EPMB EPMB FFB FFB	NH HOLDINGS SDN. BHD. [SSH] ENCIK HAMIDON BIN ABDULLAH [DIR/CEO] ENCIK HAMIDON BIN ABDULLAH [SSH] MUTUAL CONCEPT SDN. BHD. [SSH] EMPLOYEES PROVIDENT FUND BOARD [SSH] EMPLOYEES PROVIDENT FUND BOARD [SSH]	-5,000 -5,000 -5,000 325 248	64,266 64,266 51,754 116,176 115,851	29.374 23.655 6.253 6.235	05 Oct 2022 - 06 Oct 2022 05 Oct 2022 - 06 Oct 2022 30 Sep 2022 - 03 Oct 2022 30 Sep 2022 - 03 Oct 2022	KFIMA KFIMA KFIMA KFIMA	DR ROSHAYATI BINTI BASIR [SSH] BHR ENTERPRISE SDN BHD [SSH] PUAN ROZANA ZETI BINTI BASIR [DIR/CEO] DATIN ROZILAWATI BINTI HAJI BASIR [DIR/CEO]	47 47 24 24	170,802 170,802 150,147 170,755 170,755	60.519 53.2 60.502 60.501

Disclaimer: The Information in Insider Activity is extracted from <u>www.shareinvestor.com/fundamental/insider trades</u>. The information on this page is provided as a service to readers. It does not constitute financial advice and/or any investment recommendations. We assume no liability for damages resulting from or arising out of the use of such information. Whilst every effort is made to ensure accuracy, the information presented is not the official record of shareholder filings. Readers are advised to read the original filings on the Bursa Malaysia website at www.bursamalaysia.com

FRIDAY OCT 14, 2022 Invest | 35

Effective Change Date	er –08 Octol Stock Name	Buyer/ Seller Name [Classification]	Bought / (Sold) ['000]	No. of S After T ['00	rade	Notice Period is 02 Octob	Stock Name	Buyer/ Seller Name (Classification)	Bought / (Sold) ['000]	No. of S After ['00	Trade
_	Name		Total	Total	% Held		Name		Total	Total	% Held
29 Sep 2022 - 03 Oct 2022	ККВ	DATO SRI KHO KAK BENG [SSH]	16	117,343	40.641	30 Sep 2022 - 30 Sep 2022	PARAMON	MR CHEW SUN TEONG [DIR/CEO]	-100	845	0.487
	ККВ	MADAM KHO POH LIN [DIR/CEO]	16	113,503	39.311	04 Oct 2022 - 04 Oct 2022	PBBANK	EMPLOYEES PROVIDENT FUND BOARD [SSH]	8,860	2,856,949	14.72
	KKB	MR KHO POK TONG [SSH]	16	113,109	39.175	03 Oct 2022 - 03 Oct 2022	PBBANK	EMPLOYEES PROVIDENT FUND BOARD [SSH]	4,170	2,848,089	14.67
	ККВ	MR KHO POK TONG [DIR/CEO] MADAM KHO POH LIN [SSH]	16 16	113,109 112,903	39.175 39.103	30 Sep 2022 - 30 Sep 2022 29 Sep 2022 - 29 Sep 2022	PBBANK	EMPLOYEES PROVIDENT FUND BOARD [SSH]	-1,500 -6,158	2,843,919 2,845,419	14.65
	ККВ	DATIN SRI LIEW MOI FAH [SSH]	16	112,580	38.992	29 Sep 2022 - 29 Sep 2022 28 Sep 2022 - 28 Sep 2022	PBBANK	EMPLOYEES PROVIDENT FUND BOARD [SSH]	5,782	2,851,577	14.69
	ККВ	MADAM KHO POH JOO [SSH]	16	112,476	38.956	04 Oct 2022 - 07 Oct 2022	PCCS	MISS SOH CHAK BOO [SSH]	-2,463	16,072	7.431
	ККВ	KHO KAK BENG HOLDING COMPANY SDN. BHD. [SSH]	16	112,284	38.889	04 Oct 2022 - 07 Oct 2022	PCCS	MR MOK PUAY KANG [SSH]	-2,463	15,670	7.245
03 Oct 2022 - 03 Oct 2022	KLCC	EMPLOYEES PROVIDENT FUND BOARD [SSH]	6	182,667	10.118	04 Oct 2022 - 07 Oct 2022	PCCS	FEDERLITE HOLDINGS SDN. BHD. [SSH]	-2,463	15,370	7.106
03 Oct 2022 - 03 Oct 2022	KLCC	EMPLOYEES PROVIDENT FUND BOARD [SSH]	6	182,667	10.118	04 Oct 2022 - 04 Oct 2022	PCHEM	EMPLOYEES PROVIDENT FUND BOARD ("EPF BOARD") [SSH]	-2,891	659,159	8.239
30 Sep 2022 - 30 Sep 2022	KLCC	EMPLOYEES PROVIDENT FUND BOARD [SSH]	267	182,661	10.118	03 Oct 2022 - 03 Oct 2022	PCHEM	EMPLOYEES PROVIDENT FUND BOARD ("EPF BOARD") [SSH]	408	662,050	8.276
30 Sep 2022 - 30 Sep 2022	KLCC	EMPLOYEES PROVIDENT FUND BOARD [SSH]	267	182,661	10.118	30 Sep 2022 - 30 Sep 2022	PCHEM	EMPLOYEES PROVIDENT FUND BOARD ("EPF BOARD") [SSH]	661,642	661,642	8.271
	KLCC	EMPLOYEES PROVIDENT FUND BOARD [SSH]	4	182,394	10.103	29 Sep 2022 - 29 Sep 2022	PCHEM	EMPLOYEES PROVIDENT FUND BOARD ("EPF BOARD") [SSH]	-2,095	661,364	8.267
	KLCC	EMPLOYEES PROVIDENT FUND BOARD [SSH]	4	182,394	10.103	28 Sep 2022 - 28 Sep 2022	PCHEM	EMPLOYEES PROVIDENT FUND BOARD ("EPF BOARD") [SSH]	3,178	663,459	8.293
	KLK KLK	EMPLOYEES PROVIDENT FUND BOARD [SSH] EMPLOYEES PROVIDENT FUND BOARD [SSH]	-161 154	112,297 112,458	10.416 10.431	03 Oct 2022 - 05 Oct 2022 03 Oct 2022 - 05 Oct 2022	PELIKAN	MR LOO HOOI KEAT [DIR/CEO] MR LOO HOOI KEAT [SSH]	865 865	106,362	17.633
	KLK	EMPLOYEES PROVIDENT FUND BOARD [SSH]	-20	112,305	10.416	29 Sep 2022 - 30 Sep 2022	PELIKAN	MR LOO HOOI KEAT [DIR/CEO]	1,050	105,497	17.489
	KLK	EMPLOYEES PROVIDENT FUND BOARD [SSH]	649	112,324	10.418	29 Sep 2022 - 30 Sep 2022	PELIKAN	MR LOO HOOI KEAT [SSH]	1,050	105,358	17.466
28 Sep 2022 - 28 Sep 2022	KLK	EMPLOYEES PROVIDENT FUND BOARD [SSH]	415	111,675	10.358	04 Oct 2022 - 04 Oct 2022	PETGAS	EMPLOYEES PROVIDENT FUND BOARD [SSH]	-36	284,210	14.363
05 Oct 2022 - 05 Oct 2022	KOSSAN	MR LIM KUANG WANG [SSH]	-100	1,243,018	48.715	05 Oct 2022 - 05 Oct 2022	PETGAS	KUMPULAN WANG PERSARAAN (DIPERBADANKAN) [SSH]	-47	197,220	9.967
29 Sep 2022 - 29 Sep 2022	KOSSAN	TAN SRI DATO' LIM KUANG SIA [SSH]	500	1,251,015	49.028	03 Oct 2022 - 03 Oct 2022	PETGAS	EMPLOYEES PROVIDENT FUND BOARD [SSH]	-1	284,246	14.365
29 Sep 2022 - 29 Sep 2022	KOSSAN	TAN SRI DATO' LIM KUANG SIA [DIR/CEO]	500	1,251,015	49.028	30 Sep 2022 - 30 Sep 2022	PETGAS	EMPLOYEES PROVIDENT FUND BOARD [SSH]	-305	284,247	14.365
	KOSSAN	MR LIM KUANG YONG [SSH]	500	1,243,436	48.731	29 Sep 2022 - 29 Sep 2022	PETGAS	EMPLOYEES PROVIDENT FUND BOARD [SSH]	-712	284,552	14.381
	KOSSAN	MR LIM KUANG WANG [SSH]	500	1,243,118	48.719	28 Sep 2022 - 28 Sep 2022	PETGAS	EMPLOYEES PROVIDENT FUND BOARD [SSH]	69	285,264	14.41
	KOSSAN KOSSAN	MR LIM LENG BUNG [SSH]	500 500	1,242,208 1,240,818	48.683 48.629	05 Oct 2022 - 05 Oct 2022 05 Oct 2022 - 05 Oct 2022	PMCORP PMCORP	TAN SRI DATO' KHOO KAY PENG [SSH]	-43,000 -43,000	428,146	55.49
	KOSSAN	KOSSAN HOLDINGS (M) SDN BHD [SSH] ESTATE OF LATE MR LIM KWAN HWA [SSH]	500	1,240,818	48.629	05 Oct 2022 - 05 Oct 2022 05 Oct 2022 - 05 Oct 2022	PMCORP	MALAYAN UNITED INDUSTRIES BERHAD [SSH] NORCROSS LIMITED [SSH]	-43,000	428,146	55.494
	KSSC	DR LIM PANG KIAM [SSH]	51	11,324	8.738	05 Oct 2022 - 05 Oct 2022	PMCORP	KKP HOLDINGS SDN BHD [SSH]	-43,000	428,146	55.495
	KSSC	MR KOH SENG LEE [SSH]	369	25,629	19.775	05 Oct 2022 - 05 Oct 2022	PMCORP	CHERUBIM INVESTMENT (HK) LIMITED [SSH]	-43,000	428,146	55.495
	KSSC	MR KOH SENG LEE [DIR/CEO]	369	25,629	19.775	05 Oct 2022 - 05 Oct 2022	PMCORP	SOO LAY HOLDINGS SDN BHD [SSH]	-43,000	428,146	55.495
30 Sep 2022 - 30 Sep 2022	KSSC	MR YAP CHEE KHENG [DIR/CEO]	180	11,926	9.202	05 Oct 2022 - 05 Oct 2022	PMCORP	CIMB COMMERCE TRUSTEE BERHAD [SSH]	-43,000	43,515	5.64
30 Sep 2022 - 30 Sep 2022	KSSC	MR YAP CHEE KHENG [SSH]	180	11,926	9.202	05 Oct 2022 - 05 Oct 2022	POHKONG	MADAM LIM MEE HWA [SSH]	277	27,275	6.647
	LKL	MR ANG KIAN YOU [SSH]	1,267	90,334	9.297	05 Oct 2022 - 05 Oct 2022	POHKONG	MR YEO SENG CHONG [SSH]	277	27,275	6.647
	LTKM	DATUK TAN KOK [DIR/CEO]	-15	104,509	73.025	05 Oct 2022 - 05 Oct 2022	POHKONG	YEOMAN CAPITAL MANAGEMENT PTE LTD [SSH]	277	23,025	5.611
		DATUK TAN KOK [SSH]	-15	104,509	73.025	05 Oct 2022 - 05 Oct 2022	POHKONG	YEOMAN 3-RIGHTS VALUE ASIA FUND VCC [SSH]	277	22,000	5.361
	LTKM	DATIN LIM HOOI TIN [DIR/CEO] DATIN LIM HOOI TIN [SSH]	-15 -15	101,651	71.028 71.028	04 Oct 2022 - 04 Oct 2022 04 Oct 2022 - 04 Oct 2022	POHKONG POHKONG	MADAM LIM MEE HWA [SSH] MR YEO SENG CHONG [SSH]	271 271	26,998	6.58 6.579
	LTKM	MISS TAN CHEE HUEY [DIR/CEO]	-15	4,350	3.039	04 Oct 2022 - 04 Oct 2022	POHKONG	YEOMAN CAPITAL MANAGEMENT PTE LTD [SSH]	271	26,998	5.543
	MATRIX	EMPLOYEES PROVIDENT FUND BOARD [SSH]	-65	102,128	8.161	04 Oct 2022 - 04 Oct 2022	POHKONG	YEOMAN 3-RIGHTS VALUE ASIA FUND VCC [SSH]	271	21,723	5.294
	MATRIX	EMPLOYEES PROVIDENT FUND BOARD [SSH]	-147	102,193	8.167	03 Oct 2022 - 03 Oct 2022	POHKONG	MADAM LIM MEE HWA [SSH]	77	26,727	6.514
04 Oct 2022 - 04 Oct 2022	MAYBANK	EMPLOYEES PROVIDENT FUND BOARD [SSH]	3,897	1,554,584	12.981	03 Oct 2022 - 03 Oct 2022	POHKONG	MR YEO SENG CHONG [SSH]	77	26,727	6.513
03 Oct 2022 - 03 Oct 2022	MAYBANK	EMPLOYEES PROVIDENT FUND BOARD [SSH]	445	1,550,687	12.948	03 Oct 2022 - 03 Oct 2022	POHKONG	YEOMAN CAPITAL MANAGEMENT PTE LTD [SSH]	77	22,477	5.477
04 Oct 2022 - 04 Oct 2022	MAYBANK	AMANAHRAYA TRUSTEES BERHAD - AMANAH SAHAM BUMIPUTERA [SSH]	612	3,897,482	32.543	03 Oct 2022 - 03 Oct 2022	POHKONG	YEOMAN 3-RIGHTS VALUE ASIA FUND VCC [SSH]	77	21,452	5.228
03 Oct 2022 - 03 Oct 2022	MAYBANK	AMANAHRAYA TRUSTEES BERHAD - AMANAH SAHAM	1,000	3,896,870	32.538	04 Oct 2022 - 04 Oct 2022	PPB	EMPLOYEES PROVIDENT FUND BOARD [SSH]	-652	146,502	10.298
		BUMIPUTERA [SSH]	.,	-,,		03 Oct 2022 - 03 Oct 2022	PPB	EMPLOYEES PROVIDENT FUND BOARD [SSH]	-51	147,154	10.344
30 Sep 2022 - 30 Sep 2022	MAYBANK	EMPLOYEES PROVIDENT FUND BOARD [SSH]	-1,385	1,550,242	12.944	30 Sep 2022 - 30 Sep 2022	PPB	EMPLOYEES PROVIDENT FUND BOARD [SSH]	-356	147,205	10.348
30 Sep 2022 - 30 Sep 2022	MAYBANK	AMANAHRAYA TRUSTEES BERHAD - AMANAH SAHAM BUMIPUTERA [SSH]	3,000	3,895,870	32.53	29 Sep 2022 - 29 Sep 2022 28 Sep 2022 - 28 Sep 2022	PPB PPB	EMPLOYEES PROVIDENT FUND BOARD [SSH] EMPLOYEES PROVIDENT FUND BOARD [SSH]	-454	147,561 148,015	10.373
29 Sep 2022 - 29 Sep 2022	MAYBANK	EMPLOYEES PROVIDENT FUND BOARD [SSH]	-2,631	1,551,626	12.956	03 Oct 2022 - 28 Sep 2022	PTRANS	DATIN SRI LIM SOW KENG [SSH]	7,982	216,922	31.029
29 Sep 2022 - 29 Sep 2022	MAYBANK	AMANAHRAYA TRUSTEES BERHAD - AMANAH SAHAM BUMIPUTERA [SSH]	3,000	3,892,870	32.505	30 Sep 2022 - 30 Sep 2022	PTRB	ENCIK MOHD ROFZAN BIN MOHD LATIFF [DIR/CEO]	-350	50	0.009
28 Sep 2022 - 28 Sep 2022	MAYBANK	EMPLOYEES PROVIDENT FUND BOARD [SSH]	837	1,554,257	12.978	03 Oct 2022 - 03 Oct 2022	QL	EMPLOYEES PROVIDENT FUND BOARD [SSH]	-31	128,678	5.287
	MBMR	EMPLOYEES PROVIDENT FUND BOARD [SSH]	23	38,615	9.879	29 Sep 2022 - 29 Sep 2022	QL	EMPLOYEES PROVIDENT FUND BOARD [SSH]	-70	128,709	5.289
04 Oct 2022 - 04 Oct 2022	MFCB	PROFESOR DATO' DR TAN HUI MENG [DIR/CEO]	8	3,309	0.35	05 Oct 2022 - 05 Oct 2022	RCECAP	TAN SRI AZMAN HASHIM [SSH]	170	429,195	58.603
30 Sep 2022 - 30 Sep 2022	МІ	MR OH KUANG ENG [DIR/CEO]	101,000	401,000	44.75	05 Oct 2022 - 05 Oct 2022	RCECAP	CLEAR GOAL SDN BHD [SSH]	170	393,799	53.77
30 Sep 2022 - 30 Sep 2022	МІ	MR OH KUANG ENG [SSH]	101,000	401,000	44.75	05 Oct 2022 - 05 Oct 2022	RCECAP	CEMPAKA EMPAYAR SDN BHD [SSH]	170	393,799	53.77
	МІ	MADAM YONG SHIAO VOON [SSH]	401,000	101,000	11.27	05 Oct 2022 - 05 Oct 2022	RCECAP	AMCORP GROUP BERHAD [SSH]	170	393,799	53.77
	MIECO	MR NG WEI PING [DIR/CEO]	11,500	11,500	1.15	03 Oct 2022 - 03 Oct 2022	RCECAP	TAN SRI AZMAN HASHIM [SSH]	265	429,025	58.58
	MISC	EMPLOYEES PROVIDENT FUND BOARD [SSH]	58	570,166	12.77	03 Oct 2022 - 03 Oct 2022 03 Oct 2022 - 03 Oct 2022	RCECAP	CEMPAKA EMPAYAR SDN BHD [SSH] CLEAR GOAL SDN BHD [SSH]	265 265	393,629 393,629	53.74
	MISC	EMPLOYEES PROVIDENT FUND BOARD [SSH]	66 25,000	570,025 25,033	12.77 1.635	03 Oct 2022 - 03 Oct 2022	RCECAP	AMCORP GROUP BERHAD [SSH]	265	393,629	53.74
	MYEG	DATO' KUA KHAI SHYUAN [DIR/CEO] KUMPULAN WANG PERSARAAN (DIPERBADANKAN) [SSH]	25,000	25,033 524,654	7.05	29 Sep 2022 - 29 Sep 2022	RCECAP	TAN SRI AZMAN HASHIM [SSH]	92	428,760	58.54
	MYEG	EMPLOYEES PROVIDENT FUND BOARD [SSH]	-665	461,840	6.205	29 Sep 2022 - 29 Sep 2022	RCECAP	AMCORP GROUP BERHAD [SSH]	92	393,364	53.71
	MYEG	KUMPULAN WANG PERSARAAN (DIPERBADANKAN) [SSH]	1,000	522,249	7.016	29 Sep 2022 - 29 Sep 2022	RCECAP	CEMPAKA EMPAYAR SDN BHD [SSH]	92	393,364	53.71
29 Sep 2022 - 29 Sep 2022	MYEG	EMPLOYEES PROVIDENT FUND BOARD [SSH]	-154	462,505	6.214	29 Sep 2022 - 29 Sep 2022	RCECAP	CLEAR GOAL SDN BHD [SSH]	92	393,364	53.71
03 Oct 2022 - 03 Oct 2022	NCT	DATO' SRI YAP NGAN CHOY [SSH]	1,881	601,137	56.458	06 Oct 2022 - 06 Oct 2022	RHBBANK	KUMPULAN WANG PERSARAAN (DIPERBADANKAN) [SSH]	341	225,517	5.354
	NCT	DATO' SRI YAP NGAN CHOY [DIR/CEO]	1,881	601,137	56.458	04 Oct 2022 - 04 Oct 2022	RHBBANK	EMPLOYEES PROVIDENT FUND BOARD [SSH]	3,000	1,729,953	41.07
	NCT	DATO' YAP FOOK CHOY [SSH]	1,881	599,218	56.278	05 Oct 2022 - 05 Oct 2022 03 Oct 2022 - 03 Oct 2022	RHBBANK	KUMPULAN WANG PERSARAAN (DIPERBADANKAN) [SSH] EMPLOYEES PROVIDENT FUND BOARD [SSH]	53 3,348	225,176 1,726,953	5.346 41
	NCT	DATO' YAP FOOK CHOY [DIR/CEO]	1,881	599,218	56.278	03 Oct 2022 - 03 Oct 2022 04 Oct 2022 - 04 Oct 2022	RHBBANK	EMPLOYEES PROVIDENT FUND BOARD [SSH] KUMPULAN WANG PERSARAAN (DIPERBADANKAN) [SSH]	242	225,123	5.345
	NCT	YBG YAP CONSOLIDATED SDN. BHD. [SSH] EMPLOYEES PROVIDENT FUND BOARD [SSH]	1,881 -33	594,431 20,942	55.828 8.93	30 Sep 2022 - 30 Sep 2022	RHBBANK	EMPLOYEES PROVIDENT FUND BOARD [SSH]	759	1,723,606	40.92
	NESTLE	EMPLOYEES PROVIDENT FUND BOARD [SSH]	-33	20,942	8.93	03 Oct 2022 - 03 Oct 2022	RHBBANK	KUMPULAN WANG PERSARAAN (DIPERBADANKAN) [SSH]	215	224,881	5.339
	NESTLE	EMPLOYEES PROVIDENT FUND BOARD [SSH]	9	20,975	8.945	29 Sep 2022 - 29 Sep 2022	RHBBANK	EMPLOYEES PROVIDENT FUND BOARD [SSH]	1,375	1,722,846	40.90
	NESTLE	EMPLOYEES PROVIDENT FUND BOARD [SSH]	-4	20,967	8.941	30 Sep 2022 - 30 Sep 2022	RHBBANK	KUMPULAN WANG PERSARAAN (DIPERBADANKAN) [SSH]	179	224,666	5.334
	NESTLE	EMPLOYEES PROVIDENT FUND BOARD [SSH]	-69	20,972	8.943	28 Sep 2022 - 28 Sep 2022	RHBBANK	EMPLOYEES PROVIDENT FUND BOARD [SSH]	4,473	1,721,472	40.87
29 Sep 2022 - 04 Oct 2022	NGGB	DATO' GAN KONG HIOK [SSH]	96	154,700	19.738	03 Oct 2022 - 03 Oct 2022	RL	MR THIEN CHIET CHAI [SSH]	500	101,590	34.97
	NIHSIN	MISS KHOO WUAN RU [DIR/CEO]	100	96,303	18.289	03 Oct 2022 - 03 Oct 2022	RL	MR THIEN CHIET CHAI [DIR/CEO]	500	101,590	34.97
	NIHSIN	MR KHOO CHEE KONG [SSH]	100	95,353	18.109	03 Oct 2022 - 03 Oct 2022	RL	DATO' WAN HASSAN BIN MOHD JAMIL [SSH]	500	91,859	31.62
	NIHSIN-PA	MR LER LEONG KEH [DIR/CEO]	763	4,063	0.656	03 Oct 2022 - 03 Oct 2022	RL	DATO' WAN HASSAN BIN MOHD JAMIL [DIR/CEO] ENCIK MAD HAIMI BIN ABU HASSAN [SSH]	500 500	91,859	31.62
		DATO' SRI KEE SOON LING [SSH]	-100	43,902	7.939	03 Oct 2022 - 03 Oct 2022 03 Oct 2022 - 03 Oct 2022	RL RL	ENCIK MAD HAIMI BIN ABU HASSAN [SSH] RESERVOIR LINK HOLDINGS SDN BHD [SSH]	500	85,301 82,675	29.36
	OCNCASH	MR TAN SIEW CHIN [SSH]	22	138,303	53.031	03 Oct 2022 - 03 Oct 2022 04 Oct 2022 - 04 Oct 2022	RL-WA	DATO' WAN HASSAN BIN MOHD JAMIL [DIR/CEO]	-7,866	1,298	1.822
	OCNCASH OCNCASH	MISS CHEN LEE CHEW [SSH] MR TAN SIEW CHIN [DIR/CEO]	22 22	138,303 138,303	53.031 53.031	04 Oct 2022 - 04 Oct 2022	RL-WA	MR THIEN CHIET CHAI [DIR/CEO]	-10,100	756	1.061
	OPCOM	DATO' ONG CHOO MENG [SSH]	5,273	49,618	17.778	05 Oct 2022 - 05 Oct 2022	SCIB	ENCIK NOOR AZRI BIN DATO' SRI NOOR AZERAI [DIR/CEO]	2,000	5,400	0.927
	PA	DATUK SERI LAU KUAN KAM [SSH]	100	88,681	6.406	05 Oct 2022 - 05 Oct 2022	SCIB	ENCIK NURAIMAN BIN SHAIFUL ANNUAR [DIR/CEO]	1,000	1,000	0.172
	PA	DATUK SERI LAU KUAN KAM [DIR/CEO]	100	88,681	6.406	05 Oct 2022 - 05 Oct 2022	SCIB	MR KU CHONG HONG [DIR/CEO]	60	60	0.01
	PA	DATUK SERI LAU KUAN KAM [SSH]	300	88,581	6.399	05 Oct 2022 - 05 Oct 2022	SCIB	ENCIK MOHD SHAKIR BIN SHAHIMI [DIR/CEO]	18	18	0.003
03 Oct 2022 - 03 Oct 2022			-			03 Oct 2022 - 03 Oct 2022	SCIB				
	PA	DATUK SERI LAU KUAN KAM [DIR/CEO]	300	88,581	6.399	06 Oct 2022 - 06 Oct 2022	SCICOM	ENCIK NOOR AZRI BIN NOOR AZERAI [DIR/CEO] DATO' SRI LEO SURESH ARIYANAYAKAM [DIR/CEO]	1,000 186	3,400 92,197	0.584 25.93

Disclaimer: The Information in Insider Activity is extracted from <u>www.shareinvestor.com/fundamental/insider_trades</u>. The information on this page is provided as a service to readers. It does not constitute financial advice and/or any investment recommendations. We assume no liability for damages resulting from or arising out of the use of such information. Whilst every effort is made to ensure accuracy, the information presented is not the official record of shareholder filings. Readers are advised to read the original filings on the Bursa Malaysia website at www.bursamalaysia.com

FRIDAY OCT 14, 2022 Invest | 36

Notice Period is 02 Octob	oer -08 Octo	DDer 2022				Notice Period is 02 Octol		DDer 2022			
			Bought	No. of S					Bought	No. of S	
Effective Change Date	Stock Name	Buyer/ Seller Name [Classification]	/ (Sold) ['000]	After 1 ['00		Effective Change Date	Stock Name	Buyer/ Seller Name [Classification]	/ (Sold) ['000]	After T ['000	
	Name		Total	Total	% Held		Name		Total	Total	% Held
06 Oct 2022 - 06 Oct 2022	SCICOM	DATO' SRI LEO SURESH ARIYANAYAKAM [SSH]	186	92,197	25.938	28 Sep 2022 - 28 Sep 2022	TIMECOM	EMPLOYEES PROVIDENT FUND BOARD [SSH]	-1,495	157,388	8.57
04 Oct 2022 - 04 Oct 2022	SCIENTX	TAN SRI DATO' MOHD SHERIFF BIN MOHD KASSIM [DIR/CEO]	-3	929	0.059	06 Oct 2022 - 06 Oct 2022	ТМ	KUMPULAN WANG PERSARAAN (DIPERBADANKAN) [SSH]	61	388,368	10.254
03 Oct 2022 - 05 Oct 2022	SCIENTX	MR LIM PENG JIN [DIR/CEO]	208	885,150	57.069	04 Oct 2022 - 04 Oct 2022	ТМ	EMPLOYEE PROVIDENT FUND BOARD (EPF BOARD) [SSH]	-2,062	642,155	16.954
03 Oct 2022 - 05 Oct 2022	SCIENTX	MR LIM PENG JIN [SSH]	208	885,059	57.063	05 Oct 2022 - 05 Oct 2022	тм	KUMPULAN WANG PERSARAAN (DIPERBADANKAN) [SSH]	199	388,307	10.252
03 Oct 2022 - 05 Oct 2022	SCIENTX	MR LIM PENG CHEONG [DIR/CEO]	208	838,826	54.083	03 Oct 2022 - 03 Oct 2022	ТМ	EMPLOYEE PROVIDENT FUND BOARD (EPF BOARD) [SSH]	369	644,217	17.008
03 Oct 2022 - 05 Oct 2022	SCIENTX	MR LIM PENG CHEONG [SSH]	208	832,808	53.695	30 Sep 2022 - 30 Sep 2022	тм	EMPLOYEE PROVIDENT FUND BOARD (EPF BOARD) [SSH]	-755	643,848	16.999
03 Oct 2022 - 05 Oct 2022	SCIENTX	SCIENTEX INFINITY SDN BHD [SSH]	208	700,855	45.187	29 Sep 2022 - 29 Sep 2022	ТМ	EMPLOYEE PROVIDENT FUND BOARD (EPF BOARD) [SSH]	-18,610	644,603	17.018
30 Sep 2022 - 30 Sep 2022	SCIENTX	MR LIM PENG JIN [DIR/CEO]	240 240	884,942	57.056 57.05	28 Sep 2022 - 28 Sep 2022	TM	EMPLOYEE PROVIDENT FUND BOARD (EPF BOARD) [SSH]	1,647	663,213	17.51
30 Sep 2022 - 30 Sep 2022 30 Sep 2022 - 30 Sep 2022	SCIENTX	MR LIM PENG JIN [SSH] MR LIM PENG CHEONG [DIR/CEO]	240	884,851 838,618	57.05	30 Sep 2022 - 04 Oct 2022	TOPGLOV	PUAN SRI TONG SIEW BEE [SSH]	4,000	2,909,035	36.33
30 Sep 2022 - 30 Sep 2022	SCIENTX	MR LIM PENG CHEONG [SH]	240	832,600	53.681	30 Sep 2022 - 03 Oct 2022	TOPGLOV	TAN SRI DR LIM WEE CHAI [SSH]	4,000	2,909,035	36.331
30 Sep 2022 - 30 Sep 2022	SCIENTX	SCIENTEX INFINITY SDN BHD [SSH]	240	700,647	45.174	30 Sep 2022 - 03 Oct 2022 30 Sep 2022 - 03 Oct 2022	TOPGLOV	TAN SRI DR LIM WEE CHAI [DIR/CEO] MR LIM HOOI SIN [DIR/CEO]	4,000	2,909,035 2,908,835	36.331 36.328
05 Oct 2022 - 05 Oct 2022	SERNKOU	MR LOW PENG SIAN @ CHUA PENG SIAN [DIR/CEO]	-2,700	90,970	45.662	30 Sep 2022 - 03 Oct 2022	TOPGLOV	MR LIM HOOI SIN [SSH]	4,000	2,908,835	36.328
03 Oct 2022 - 04 Oct 2022	SIME	EMPLOYEES PROVIDENT FUND BOARD [SSH]	-2,014	664,868	9.763	30 Sep 2022 - 03 Oct 2022	TOPGLOV	MR LIM JIN FENG [SSH]	4,000	2,808,973	35.08
03 Oct 2022 - 04 Oct 2022	SIME	AMANAHRAYA TRUSTEES BERHAD - AMANAH SAHAM	2,802	2,707,802	39.763	07 Oct 2022 - 07 Oct 2022	TSH	TAN AIK PEN [DIR/CEO]	500	310,299	22.483
30 Sep 2022 - 30 Sep 2022	SIME	BUMIPUTERA [SSH] EMPLOYEES PROVIDENT FUND BOARD [SSH]	-950	666,882	9.793	06 Oct 2022 - 06 Oct 2022	TSH	TAN AIK PEN [SSH]	500	309,799	22.446
03 Oct 2022 - 03 Oct 2022	SIME	KUMPULAN WANG PERSARAAN (DIPERBADANKAN) [SSH]	233	529,012	7.768	06 Oct 2022 - 06 Oct 2022	TSH	TAN AIK PEN [DIR/CEO]	500	309,799	22.446
29 Sep 2022 - 29 Sep 2022	SIME	EMPLOYEES PROVIDENT FUND BOARD [SSH]	-958	667,831	9.807	05 Oct 2022 - 05 Oct 2022	TSH	TAN AIK PEN [SSH]	500	309,299	22.41
28 Sep 2022 - 28 Sep 2022	SIME	EMPLOYEES PROVIDENT FUND BOARD [SSH]	-3,458	668,790	9.821	05 Oct 2022 - 05 Oct 2022	TSH	TAN AIK PEN [DIR/CEO]	500	309,299	22.41
05 Oct 2022 - 05 Oct 2022	SIMEPLT	KUMPULAN WANG PERSARAAN (DIPERBADANKAN) [SSH]	-185	458,141	6.625	04 Oct 2022 - 04 Oct 2022	TSH	TAN AIK PEN [SSH]	500	308,799	22.374
04 Oct 2022 - 04 Oct 2022	SIMEPROP	KUMPULAN WANG PERSARAAN (DIPERBADANKAN) [SSH]	-564	434,462	6.388	04 Oct 2022 - 04 Oct 2022	TSH	TAN AIK PEN [DIR/CEO]	500	308,799	22.374
30 Sep 2022 - 30 Sep 2022	SIMEPROP	EMPLOYEES PROVIDENT FUND BOARD [SSH]	3,667	626,268	9.209	03 Oct 2022 - 03 Oct 2022	TSH	TAN AIK PEN [SSH]	500	308,299	22.338
29 Sep 2022 - 29 Sep 2022	SIMEPROP	EMPLOYEES PROVIDENT FUND BOARD [SSH]	3,000	622,601	9.154	03 Oct 2022 - 03 Oct 2022	TSH	TAN AIK PEN [DIR/CEO]	500	308,299	22.338
29 Sep 2022 - 29 Sep 2022	SJC	MR ONG KAH HOE [DIR/CEO]	380	5,731	11.809	30 Sep 2022 - 30 Sep 2022	TSH	TAN AIK PEN [SSH]	500	307,799	22.301
29 Sep 2022 - 29 Sep 2022	SJC	MR ONG KAH HOE [SSH]	380	5,731	11.809	05 Oct 2022 - 05 Oct 2022	UCHITEC	PRUDENTIAL PLC [SSH]	100	23,115 23,015	5.1 5.07
05 Oct 2022 - 05 Oct 2022 03 Oct 2022 - 03 Oct 2022	SKPRES	KUMPULAN WANG PERSARAAN (DIPERBADANKAN) [SSH] KUMPULAN WANG PERSARAAN (DIPERBADANKAN) [SSH]	-454 170	130,469 130,923	8.351 8.38	29 Sep 2022 - 29 Sep 2022 29 Sep 2022 - 29 Sep 2022	ULICORP	PRUDENTIAL PLC [SSH] PRUDENTIAL PLC [SSH]	235	11,486	5.273
29 Sep 2022 - 29 Sep 2022	SKPRES	EMPLOYEES PROVIDENT FUND BOARD [SSH]	-270	82,846	5.303	29 Sep 2022 - 29 Sep 2022	ULICORP	EASTSPRING INVESTMENTS BERHAD [SSH]	235	11,486	5.273
30 Sep 2022 - 30 Sep 2022	SKPRES	KUMPULAN WANG PERSARAAN (DIPERBADANKAN) [SSH]	55	130,753	8.369	04 Oct 2022 - 05 Oct 2022	UMCCA	DATO' SRI TEE LIP SIN [DIR/CEO]	30	49,247	23.477
04 Oct 2022 - 04 Oct 2022	SNTORIA	TWL CAPITAL BERHAD [SSH]	2,000	28,820	5.168	04 Oct 2022 - 05 Oct 2022	UMCCA	MR TEE CHENG HUA [DIR/CEO]	30	43,455	20.716
06 Sep 2022 - 29 Sep 2022	SNTORIA	TWL CAPITAL BERHAD [SSH]	-7,775	28,920	5.186	04 Oct 2022 - 05 Oct 2022	UMCCA	PROSPER CAPITAL HOLDINGS SDN BHD [SSH]	30	25,036	11.935
30 Sep 2022 - 30 Sep 2022	SPSETIA	EMPLOYEES PROVIDENT FUND BOARD [SSH]	490	223,048	5.473	29 Sep 2022 - 03 Oct 2022	UMCCA	DATO' SRI TEE LIP SIN [DIR/CEO]	21	49,217	23.463
29 Sep 2022 - 29 Sep 2022	SPSETIA	EMPLOYEES PROVIDENT FUND BOARD [SSH]	500	222,558	5.461	29 Sep 2022 - 03 Oct 2022	UMCCA	MR TEE CHENG HUA [DIR/CEO]	21	43,425	20.702
07 Oct 2022 - 07 Oct 2022	SRIDGE	DATO' KHOO YIK CHOU [SSH]	24,000	28,896	14.734	29 Sep 2022 - 03 Oct 2022	UMCCA	PROSPER CAPITAL HOLDINGS SDN BHD [SSH]	21	25,006	11.921
07 Oct 2022 - 07 Oct 2022	SRIDGE	DATO' KHOO YIK CHOU [DIR/CEO]	24,000	28,896	14.734	03 Oct 2022 - 03 Oct 2022	UMW	EMPLOYEES PROVIDENT FUND BOARD [SSH]	-37	146,054	12.501
07 Oct 2022 - 07 Oct 2022	SRIDGE	DATO' MOHD SUHAIMI BIN ABDULLAH [DIR/CEO]	-24,000	26,799	13.664	03 Oct 2022 - 03 Oct 2022	UNIMECH	MR LIM JUN LIN [DIR/CEO]	166	1,857	1.258
07 Oct 2022 - 07 Oct 2022 28 Sep 2022 - 28 Sep 2022	SRIDGE	DATO' MOHD SUHAIMI BIN ABDULLAH [SSH] EMPLOYEES PROVIDENT FUND BOARD [SSH]	-24,000 188	26,799 119,545	13.664 9.272	06 Oct 2022 - 06 Oct 2022	UTDPLT	DATO' JEREMY DEREK CAMPBELL DIAMOND [DIR/CEO]	2	764	0.184
28 Sep 2022 - 28 Sep 2022	SWIFT	MR LOO HOOI KEAT [SSH]	5	342,067	38.625	04 Oct 2022 - 04 Oct 2022	UTDPLT	EMPLOYEES PROVIDENT FUND BOARD [SSH]	-142 133	36,370	8.768
28 Sep 2022 - 28 Sep 2022	SWIFT	MR LOO HOOI KEAT [DIR/CEO]	5	342,067	38.625	03 Oct 2022 - 03 Oct 2022 04 Oct 2022 - 04 Oct 2022	UTDPLT	EMPLOYEES PROVIDENT FUND BOARD [SSH] DATO' JEREMY DEREK CAMPBELL DIAMOND [DIR/CEO]	2	36,511 762	8.802 0.183
04 Oct 2022 - 04 Oct 2022	SWKPLNT	DATO WONG KUO HEA [DIR/CEO]	5	87,543	31.374	30 Sep 2022 - 30 Sep 2022	UTDPLT	EMPLOYEES PROVIDENT FUND BOARD [SSH]	-262	36,378	8.77
04 Oct 2022 - 04 Oct 2022	SWKPLNT	DATO WONG KUO HEA [SSH]	5	87,543	31.374	29 Sep 2022 - 29 Sep 2022	UTDPLT	EMPLOYEES PROVIDENT FUND BOARD [SSH]	-175	36,637	8.833
05 Oct 2022 - 05 Oct 2022	T7GLOBAL	TAN SRI DATUK SERI TAN KEAN SOON [SSH]	500	144,975	19.599	28 Sep 2022 - 28 Sep 2022	UTDPLT	EMPLOYEES PROVIDENT FUND BOARD [SSH]	-30	36,812	8.875
05 Oct 2022 - 05 Oct 2022	T7GLOBAL	TAN SRI DATUK SERI TAN KEAN SOON [DIR/CEO]	500	144,975	19.599	30 Sep 2022 - 30 Sep 2022	VS	EMPLOYEES PROVIDENT FUND BOARD [SSH]	317	208,298	5.429
05 Oct 2022 - 05 Oct 2022	TAFI	DATO' SRI ANDREW LIM ENG GUAN [DIR/CEO]	1,000	201,708	53.161	29 Sep 2022 - 29 Sep 2022	VS	EMPLOYEES PROVIDENT FUND BOARD [SSH]	826	207,981	5.42
05 Oct 2022 - 05 Oct 2022	TAFI	DATO' SRI ANDREW LIM ENG GUAN [SSH]	1,000	201,708	53.161	30 Sep 2022 - 30 Sep 2022	VS	KUMPULAN WANG PERSARAAAN [SSH]	88	330,989	8.627
05 Oct 2022 - 05 Oct 2022 05 Oct 2022 - 05 Oct 2022	TAFI TAFI	DATO' SRI WONG SZE CHIEN [DIR/CEO] DATO' SRI WONG SZE CHIEN [SSH]	1,000 1,000	200,124 200,124	52.744 52.744	03 Oct 2022 - 03 Oct 2022	WILLOW	MR WONG AH CHIEW [SSH]	100	275,104	56.747
05 Oct 2022 - 05 Oct 2022	TAFI	DATO SRI WONG SZE CHEN (SSH) DATO' SRI AZLAN BIN AZMI [DIR/CEO]	1,000	195,599	51.551	03 Oct 2022 - 03 Oct 2022	WILLOW	MR WONG AH CHIEW [DIR/CEO]	100	275,104	56.747
05 Oct 2022 - 05 Oct 2022	TAFI	DATO' SRI AZLAN BIN AZMI [SIN GEG]	1,000	195,599	51.551	06 Oct 2022 - 06 Oct 2022	WPRTS	KUMPULAN WANG PERSARAAN (DIPERBADANKAN) [SSH]	-173	235,865	6.917
05 Oct 2022 - 05 Oct 2022	TAFI	ARMANI SYNERGY SDN. BHD. [SSH]	1,000	195,434	51.508	05 Oct 2022 - 05 Oct 2022	WPRTS	KUMPULAN WANG PERSARAAN (DIPERBADANKAN) [SSH]	748	236,038	6.922
29 Sep 2022 - 30 Sep 2022	TAFI	DATO' SRI ANDREW LIM ENG GUAN [DIR/CEO]	1,301	200,708	52.897	03 Oct 2022 - 03 Oct 2022	WPRTS	EMPLOYEES PROVIDENT FUND BOARD [SSH]	438	294,245	8.629
29 Sep 2022 - 30 Sep 2022	TAFI	DATO' SRI ANDREW LIM ENG GUAN [SSH]	1,301	200,708	52.897	04 Oct 2022 - 04 Oct 2022 30 Sep 2022 - 30 Sep 2022	WPRTS WPRTS	KUMPULAN WANG PERSARAAN (DIPERBADANKAN) [SSH] EMPLOYEES PROVIDENT FUND BOARD [SSH]	41 805	235,290 293,807	6.9 8.616
29 Sep 2022 - 29 Sep 2022	TAFI	DATO' SRI WONG SZE CHIEN [DIR/CEO]	200	199,124	52.48	03 Oct 2022 - 30 Sep 2022	WPRTS	KUMPULAN WANG PERSARAAN (DIPERBADANKAN) [SSH]	184	293,807	6.899
29 Sep 2022 - 29 Sep 2022	TAFI	DATO' SRI WONG SZE CHIEN [SSH]	200	199,124	52.48	29 Sep 2022 - 29 Sep 2022	WPRTS	EMPLOYEES PROVIDENT FUND BOARD [SSH]	458	293,002	8.592
29 Sep 2022 - 29 Sep 2022	TAFI	DATO' SRI AZLAN BIN AZMI [SSH]	200	194,599	51.287	30 Sep 2022 - 30 Sep 2022	WPRTS	KUMPULAN WANG PERSARAAN (DIPERBADANKAN) [SSH]	209	235,064	6.893
29 Sep 2022 - 29 Sep 2022	TAFI	DATO' SRI AZLAN BIN AZMI [DIR/CEO]	200	194,599	51.287	28 Sep 2022 - 28 Sep 2022	WPRTS	EMPLOYEES PROVIDENT FUND BOARD [SSH]	480	292,545	8.579
29 Sep 2022 - 29 Sep 2022	TAFI	ARMANI SYNERGY SDN. BHD. [SSH]	200	194,434	51.244	06 Oct 2022 - 06 Oct 2022	YENHER	MADAM THEOH MOOI TENG [DIR/CEO]	40	1,860	0.62
28 Sep 2022 - 28 Sep 2022 29 Sep 2022 - 30 Sep 2022	TAFI TAFI-WA	ARMANI SYNERGY SDN. BHD. [SSH] DATO' SRI ANDREW LIM ENG GUAN [DIR/CEO]	210 1,100	194,234 20,291	51.191 32.745	05 Oct 2022 - 05 Oct 2022	YENHER	MADAM THEOH MOOI TENG [DIR/CEO]	29	1,820	0.607
29 Sep 2022 - 30 Sep 2022 29 Sep 2022 - 29 Sep 2022	TAFI-WA	DATO SRI ANDREW LIM ENG GUAN [DIR/CEO] DATO' SRI WONG SZE CHIEN [DIR/CEO]	650	19,841	32.745	30 Sep 2022 - 30 Sep 2022	YENHER	MR CHENG MOOH TAT [DIR/CEO]	5	157,505	52.502
04 Oct 2022 - 04 Oct 2022	TAKAFUL	EMPLOYEES PROVIDENT FUND BOARD [SSH]	75	102,008	12.183	30 Sep 2022 - 30 Sep 2022	YENHER	MADAM THEOH MOOI TENG [DIR/CEO]	5	1,791	0.597
03 Oct 2022 - 03 Oct 2022	TAKAFUL	EMPLOYEES PROVIDENT FUND BOARD [SSH]	500	101,933	12.174	06 Oct 2022 - 06 Oct 2022	YINSON	KUMPULAN WANG PERSARAAN (DIPERBADANKAN) [SSH]	-1,000	215,958	7.446
30 Sep 2022 - 30 Sep 2022	TAKAFUL	EMPLOYEES PROVIDENT FUND BOARD [SSH]	50	101,433	12.114	04 Oct 2022 - 04 Oct 2022	YINSON	EMPLOYEES PROVIDENT FUND BOARD [SSH]	-260	481,816	16.61
29 Sep 2022 - 29 Sep 2022	TAKAFUL	EMPLOYEES PROVIDENT FUND BOARD [SSH]	156	101,383	12.108	05 Oct 2022 - 05 Oct 2022	YINSON	KUMPULAN WANG PERSARAAN (DIPERBADANKAN) [SSH]	160	216,958	7.48
28 Sep 2022 - 28 Sep 2022	TAKAFUL	EMPLOYEES PROVIDENT FUND BOARD [SSH]	500	101,227	12.09	03 Oct 2022 - 03 Oct 2022	YINSON	EMPLOYEES PROVIDENT FUND BOARD [SSH]	-195	482,076	16.617
30 Sep 2022 - 30 Sep 2022	TENAGA	KUMPULAN WANG PERSARAAN (DIPERBADANKAN) [SSH]	100	418,615	7.28	30 Sep 2022 - 30 Sep 2022	YINSON	EMPLOYEES PROVIDENT FUND BOARD [SSH]	-289	482,271	16.624
04 Oct 2022 - 04 Oct 2022	TIMECOM	EMPLOYEES PROVIDENT FUND BOARD [SSH]	-3,014	147,383	8.025	29 Sep 2022 - 29 Sep 2022 28 Sep 2022 - 28 Sep 2022	YINSON YINSON	EMPLOYEES PROVIDENT FUND BOARD [SSH] EMPLOYEES PROVIDENT FUND BOARD [SSH]	-534	482,561 483,094	16.631 16.646
05 Oct 2022 - 05 Oct 2022	TIMECOM	KUMPULAN WANG PERSARAAN (DIPERBADANKAN) ("KWAP") [SSH]	-7	100,245	5.458	28 Sep 2022 - 28 Sep 2022 05 Oct 2022 - 05 Oct 2022	YSPSAH	DATO' DR LEE FANG HSIN [DIR/CEO]	150	483,094 68,364	48.48
03 Oct 2022 - 03 Oct 2022	TIMECOM	EMPLOYEES PROVIDENT FUND BOARD [SSH]	-3,405	150,397	8.189	05 Oct 2022 - 05 Oct 2022	YSPSAH	DATO DR LEE FANG HSIN [DIR/CEO]	150	68,364	48.48
30 Sep 2022 - 30 Sep 2022	TIMECOM	EMPLOYEES PROVIDENT FUND BOARD [SSH]	-2,933	153,802	8.374	30 Sep 2022 - 30 Sep 2022	YTL	EMPLOYEES PROVIDENT FUND BOARD [SSH]	10,234	642,595	5.861
29 Sep 2022 - 29 Sep 2022	TIMECOM	EMPLOYEES PROVIDENT FUND BOARD [SSH]	-653	156,736	8.534	29 Sep 2022 - 29 Sep 2022	YTL	EMPLOYEES PROVIDENT FUND BOARD [SSH]	3,000	632,361	5.768
30 Sep 2022 - 30 Sep 2022	TIMECOM	KUMPULAN WANG PERSARAAN (DIPERBADANKAN) ("KWAP")	-400	100,252	5.459	28 Sep 2022 - 28 Sep 2022	YTL	EMPLOYEES PROVIDENT FUND BOARD [SSH]	1,800	629,361	5.74
		[SSH]									

Disclaimer: The Information in Insider Activity is extracted from <u>www.shareinvestor.com/fundamental/insider_trades</u>. The information on this page is provided as a service to readers. It does not constitute financial advice and/or any investment recommendations. We assume no liability for damages resulting from or arising out of the use of such information. Whilst every effort is made to ensure accuracy, the information presented is not the official record of shareholder filings. Readers are advised to read the original filings on the Bursa Malaysia website at www.bursamalaysia.com

SHAREINVESTOR MARKET DATA PLATFORMS



Advanced Charting Software (8 Markets)



11111

BURSASTATION

Advanced Charting Software (Bursa Malaysia Only)

tilling a ma

ma

ms

ms

111.

1112

FRIDAY OCT 14, 2022 **Inveșt** | 37



AXIATA GROUP BERHAD

On behalf of the Board Axiata Group Berhad **(AXIATA)**, Maybank IB wishes to announce that the mandatory tender offer (MTO) period ended on 28 September 2022 and the settlement for the Link Net Shares purchased pursuant to the MTO was completed on 6 October 2022. As a result of the MTO, AII and XL, collectively hold an equity interest of 99.52% in Link Net as at 6 October 2022. All will work together with Link Net to explore various



options or proposals to fulfill the requirements of the Indonesian Stock Exchange (IDX).

The MTO Report containing details of the results of the MTO has been published on the IDX on 11 October 2022.



BONIA CORPORATION BERHAD

BONIA CORPORATION BERHAD

The Board of Directors of Bonia Corporation Berhad **(BONIA)** wishes

to inform that the Company will seek its shareholders' approvals for the proposed renewal of shareholders' mandate to enable Bonia Corporation Berhad to purchase up to 10% of its total number of issued shares at the forthcoming Thirty-First Annual General Meeting.

A Circular to Shareholders containing information of the proposal will be issued by the Company in due course.

Disclaimer: The information in the Investor Relations page is extracted from individual companies' announcements in www.bursamalaysia.com. The information on this page is provided as a service to readers. We assume no liability for damages resulting from or arising out of the use of such information. Whilst every effort is made to ensure accuracy, the information presented has been simplified for your reading pleasure. Readers are advised to read the original and complete filings on the Bursa Malaysia website at <u>https://www.bursamalaysia.com/market_information/announcements/company_announcement</u>



CAPITALAND MALAYSIA TRUST

CapitaLand Malaysia REIT Management Sdn. Bhd., the manager of CapitaLand Malaysia Trust **(CLMT)**, wishes to announce that it will release the unaudited financial results of CLMT for the third quarter ended 30 September 2022 after 5.00 p.m. on Wednesday, 26 October 2022.



DIGI.COM Berhad

On behalf of the Board of Directors of DIGI. COM Berhad **(DIGI)**, Kenanga Investment Bank Berhad wishes to announce that DigiTel, a wholly-owned subsidiary of Digi, had on 7 October 2022 entered into a conditional share



subscription agreement with DNB for the Proposed Subscription ("SSA").

This announcement is dated 7 October 2022.

ICON OFFSHORE BERHAD

On behalf of the Board of Icon Offshore Berhad **(ICON)**, KAF IB wishes to announce the following additional information in relation to Section 2.8 of the Announcement on the proposed disposal of Perisai Pacific 101, a Jack-Up Rig by Icon Caren (L) Inc, a wholly-owned subsidiary of Icon Fleet Sdn Bhd, which in turn is a wholly owned subsidiary of ICON for an indicative consideration of USD85 million to be satisfied entirely in cash.



ECOMATE HOLDINGS BERHAD

On behalf of the Board of Ecomate Holdings Berhad **(ECOMATE)**, M&A Securities is pleased

to announce that Bursa Securities had, vide its letter dated 13 October 2022, approved the listing of and quotation for up to 50,000,000 Special Issue Shares representing approximately up to 14.29% of the Company's existing issued shares, to be issued pursuant to the Proposed Special Issue on the ACE Market of Bursa Securities subject to the following conditions:

- (i) Ecomate and M&A Securities must full comply with the relevant provisions under the Listing Requirements pertaining to the implementation of the Proposed Special Issue.
- (ii) Ecomate and M&A Securities to inform Bursa Securities upon the completion of the Proposed Special Issue.
- (iii) Ecomate to furnish Bursa Securities with a written confirmation of its compliance with the terms and condition of Bursa Securities' approval once the Proposed Special Issue is completed.

Ecomate is required to ensure full compliance of all the requirements as provided under the Listing Requirements at all times.

TTODIIO MOBILIA HOLDINGS BERHAD

On behalf of the Board Mobilia Holdings Berhad **(MOBILIA)**, HLIB wishes to announce that the SC had, vide its letter dated 12 October 2022, approved the Proposed Transfer Listing under Section 214(1) of the Capital Markets and Services Act 2007 and under the Bumiputera equity requirement for public listed companies. Further, in compliance with Paragraph 2A.2 of Practice Note 22 of the Main Market Listing Requirements of Bursa Securities.

Disclaimer: The information in the Investor Relations page is extracted from individual companies' announcements in www.bursamalaysia.com. The information on this page is provided as a service to readers. We assume no liability for damages resulting from or arising out of the use of such information. Whilst every effort is made to ensure accuracy, the information presented has been simplified for your reading pleasure. Readers are advised to read the original and complete filings on the Bursa Malaysia website at https://www.bursamalaysia.com/market_information/announcements/company_announcement

Disclaimer:

FRIDAY OCT 14, 2022 Invest | 40



KEJURUTERAAN ASASTERA BERHAD

On behalf of Kejuruteraan Asastera Berhad **(KAB)**, Kenanga IB is pleased to announce that Bursa Securities had, vide its letter dated 11 October 2022, approved the listing of and quotation for up to 361,581,000 new ordinary shares to be issued pursuant to the Proposed Private Placement.

The approval granted by Bursa Securities is subject to the following conditions:

- (i) KAB and Kenanga IB must fully comply with the relevant provisions under the Listing Requirements pertaining to the implementation of the Proposed Private Placement;
- (ii) KAB and Kenanga IB are required to inform Bursa Securities upon the completion of the Proposed Private Placement;
- (iii) KAB / Kenanga IB is required to furnish Bursa Securities with a certified true copy of the resolution passed by the shareholders approving the Proposed Private Placement, prior to the listing of the new shares to be issued pursuant to the Proposed Private Placement;
- (iv) KAB and Kenanga IB are required to furnish Bursa Securities with a written confirmation of its compliance with the terms and conditions of Bursa Securities' approval once the Proposed Private Placement is completed;
- (v) Kenanga IB is required to furnish Bursa Securities with details of the placees in accordance with Paragraph 6.15 of the Listing Requirements for Bursa Securities' review, prior to the issuance / allotment of the new ordinary shares to be issued pursuant to the Proposed Private Placement; and

- FRIDAY OCT 14, 2022 Invest |41
- (vi) KAB is required to make quarterly updates via Bursa LINK (simultaneous with the submission of Quarterly Report) on the following:
 - (a) The status on each of the event, project or purpose for which the total proceeds raised from the Proposed Private Placement are utilised for, including but not limited to, the percentages of completion of projects / initiatives;
 - (b) Where relevant, details on where the balance of proceeds raised is being placed (pending utilisation). If it is parked with asset management company / fund manager, to disclose the name of the asset management company / fund manager;
 - (c) The summary of placement shares issued and allotted as follows:
 - Date of price fixing and issuance date of placement shares (each tranche);
 - (2) Quantity of placement shares issued and allotted;
 - (3) Issue price and basis in arriving at (each tranche); and
 - (4) Aggregate number of placement shares issued and allotted as at the end of each quarter.

MALAYAN BANKING BERHAD

On behalf of the Board of Malayan Banking Berhad (MAYBANK), Maybank IB wishes to announce that based on the valid dividend reinvestment forms received by Boardroom Share Registrars Sdn Bhd, the registrar for the 23rd DRP, Maybank will be issuing 77,876,862 new Maybank Shares pursuant to the 23rd DRP. The new Maybank Shares to be issued represent approximately 77.94% of the total number of 99,917,447 new Maybank Shares that would have been issued pursuant to the 23rd DRP had all the entitled shareholders of Maybank elected to reinvest the electable portion of their First Interim Dividend into new Maybank Shares.

FRIDAY OCT 14, 2022 **Inveșt** | 42



NAIM HOLDINGS BERHAD

Naim Holdings Berhad **(NAIM)** wishes to announce that its wholly-owned subsidiary, Naim Engineering Sdn. Bhd. has received a Letter of Acceptance dated 10 October 2022 for the award of the project known as the Proposed Construction of Wisma Melayu at Salak Land District (PROJECT) from Amanah Khairat Yayasan Budaya Melayu



Sarawak (AKYBMS). The contract is for a period of thirty (30) months commencing from 8 November 2022, (being the date of possession of site) at a contract sum of Ringgit Malaysia Seventy-Three Million only (RM73,000,000.00). The risks factors affecting the Project includes changes in economic, political, and regulatory environments and operational risks such as completion risk, fluctuation in prices of construction materials and shortage of materials and skilled labour which the Group would take appropriate measures to minimise. The Project is expected to contribute positively to the revenue and earnings of the Group over the duration of the contract. None of the directors and/or major shareholders of the Company and/or persons connected with them, has any interest, direct or indirect in the Project. NAIM will make the necessary announcement to Bursa Malaysia as and when there is any material development to the Project.

FRIDAY OCT 14, 2022 **Invest** | 43



SALCON BERHAD

Pursuant to Paragraph 8.23(2)(e) of the Main Market Listing Requirements of Bursa Malaysia Securities Berhad, Salcon Berhad

(SALCON) wishes to announce that its wholly-owned subsidiary, Kencana Kesuma Sdn. Bhd. (KKSB) has not provided any loan/advance to any party or received any loan/advance from any party in the ordinary course of its business as a licensed moneylender and therefore, there are no outstanding loans/advances for the financial quarter ended 30 September 2022.

Upcoming PO

NAME OF COMPANY	OFFER	PERIOD	ISSUE PRICE	LISTING	DATE OF
	OPENING	CLOSING	(Per Ordinary Share)	SOUGHT	LISTING
SUNVIEW GROUP BERHAD	23 Sept 2022	30 Sep 2022	RM0.29	ACE MARKET	17 Oct 2022
BETAMEK BERHAD	28 Sep 2022	07 Oct 2022	RM0.50	ACE MARKET	26 Oct 2022

Disclaimer: The information in the Investor Relations page is extracted from individual companies' announcements in www.bursamalaysia.com. The information on this page is provided as a service to readers. We assume no liability for damages resulting from or arising out of the use of such information. Whilst every effort is made to ensure accuracy, the information presented has been simplified for your reading pleasure. Readers are advised to read the original and complete filings on the Bursa Malaysia website at <u>https://www.bursamalaysia.com/market_information/announcements/company_announcement</u>

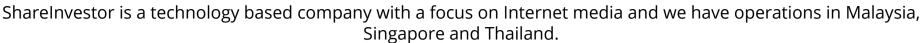
bulthaup takes care of the details so that you can enjoy a harmonious environment.

XTRA FURNITURE SDN BHD The Gardens Mall, Mid Valley City 2nd flr unit 236 + 237 kitchen@xtrafurniture.com xtrafurniture.com/bulthaup fb.com/bulthaupmalavsia



bulthaup

CAREER WITH US



We are the market leader in providing a combination of market data, analysis and news on various platforms to traders and investors.

Our websites include <u>www.shareinvestor.com</u> and <u>www.bursastation.com</u>. More information about our products and services can be found at <u>www.shareinvestorholdings.com</u>

We're looking for Drupal Developers who will be in charge of front-end development and backend/module development. This role requires expertise in PHP, HTML, CSS, JS, and an eye for design aesthetics. The candidates should be familiar and have a passion working with content management systems.

Interested candidates are encouraged to apply with full resume, present and expected salary and a recent photograph. Please send these to <u>hr.my@shareinvestor.com</u> for processing. ShareInvestor regrets that only shortlisted candidates shall be notified.

Drupal Developers (2 vacancies)

Job Responsibilities:

- Active participation in all UI / UX decisions
- Contribute actively to the continuous development and maintenance of development projects
- Enhance Drupal development quality
- Provide solutions to issues and suggestions for improvements.
- Designing and implementing new features to the system
- Ensuring optimal performance

Required Skills:

- At least 3 years of Drupal Theming and Front-End Development experience
- Proficient in PHP, HTML5/XHTML, CSS, Javascript, jQuery, AJAX, XML, Json
- Good Diploma/Degree in Computer Science/Computer Engineering.
- Experience working with Drupal's main modules, such as CTools, Views, Rules, Webform, and so on
- Ability to create custom Drupal modules
- Strong troubleshooting skills to fix bugs

Benefits:

- Career & growth opportunities
- Interesting projects
- Medical Insurance
- Incentives

Ruby on Rails Developer (1 vacancy)

Job Responsibilities:

- Develop quality web-based software modules on schedule with a focus on Ruby and Ruby on Rails applications.
- Explore and utilize the latest web-based technologies.
- Document design specifications, logic concepts and module description.
- Maintain and enhance existing web-based applications.

Required Skills:

- Experience in web-based programming/scripting is essential. Candidate must be able to explain clearly technical aspects of his/her past experiences and projects.
- Passion for programming and desire to learn new languages like Go.
- Good Diploma/Degree in Computer Science/Computer Engineering.
- Able to work well in a team and be able to follow documentation and coding standards.
- Knowledge in any of the following would be an added advantage
 - Ruby and Ruby on Rails Framework
 - Javascript and jQuery library
 - Go
 - Perl

CAREER WITH US

FRIDAY OCT 14, 2022 Invest |45

Application Developer (C++/STL) (1 vacancy)

Job Responsibilities

- Deliver quality software modules on schedule.
- Document design specifications, conceptions, module description.
- Maintain and enhance existing applications.

Required Skills:

- Passion for programming and desire to learn.
- Good Diploma/Degree in Computer Science/Computer Engineering.
- Skills in C++ is essential.
- Experience with Visual Studio, networking stack and Golang would be an advantage.
- Proactive, resourceful and self-motivated with strong analytical skills.
- Good interpersonal, written and communication skills.
- Able to work with little supervision.

Graphic Designer (1 vacancy)

Vacancy Filled

Job Responsibilities

- Conceptualise and create visual artwork for inhouse publications, promotional posters, web banners, social media posts, infographics, and other marketing collaterals
- Understand creative directions and objectives
- Experienced in desktop publishing
- Meticulous with housekeeping and good organisational skills to manage design assets

Required Skills

- Diploma / Degree in Advertising/Visual Communications, Graphic Design or equivalent
- Minimum 2 years of Designer experience
- Highly proficient with Adobe CC apps (Adobe InDesign, Illustrator, Photoshop, etc) and Microsoft Office software
- Proven experience in graphic design with a strong portfolio
- Video production and web design experience will be an advantage

Marketing Executive (1 vacancy)



Job Responsibilities

- Assist MarCom Manager in all marketing undertakings
- Coordinating with all relevant parties to ensure timely delivery of projects
- Manage social media assets and digital marketing campaigns
- · Execution of online & on-ground events

Required Skills

- Graduate with Degree/Diploma in any Marketing disciplines.
- Minimum 1 year experience
- Excellent command of English and BM, both written and spoken.
- Familiar with digital platforms. (Google, Facebook, YouTube, LinkedIn, Instagram, WhatsApp and Telegram).

Interested candidates are encouraged to apply with full resume, present and expected salary and a recent photograph. Please send these to <u>hr.my@shareinvestor.com</u> for processing. ShareInvestor regrets that only shortlisted candidates shall be notified.