



A free weekly e-Publication by SHAREINVESTOR.com

SHAREINVESTOR WEBPR

Smiley Grid

Are you struggling to analyse financial information? Do you find financial data overwhelming?

Worry not, introducing our NEW feature, Smiley Grid

Smiley Grid makes the Factsheet fast and easy to understand.

It is a shortcut where key financial data have now been interpreted for you, and presented in easy-to-understand, colour coded icons.





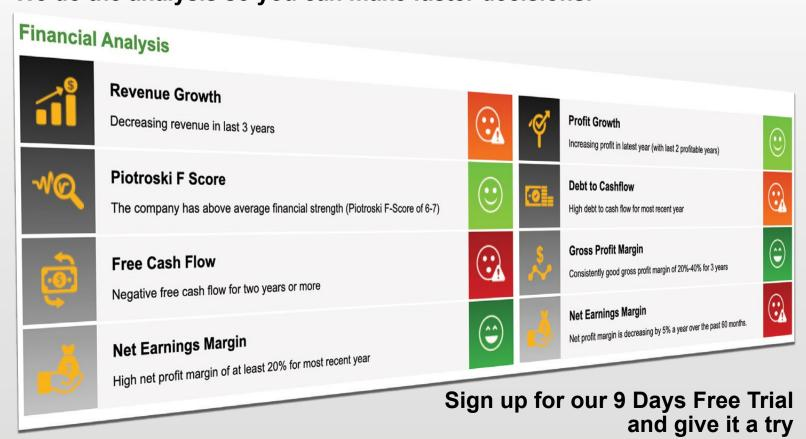






With just a glance, you can easily identify strong or weak areas of a particular counter.

We do the analysis so you can make faster decisions.



9-Days FREE TRIAL WORTH (RM 10)

Invest

FRIDAY 17 DECEMBER 2021

A free weekly e-Publication by SHAREINVESTOR.com




- O2 SC REVISES SPAC FRAMEWORK
- 04 LEADERBOARD
- 06 BEHIND THE ACTION
- 08 FROM THE OBSERVER
- 10 SHARIAH HOT STOCKS
- 12 SHARIAH MOMENTUM UP STOCKS
- 13 CAREERS AT SHAREINVESTOR
- 14 NON SHARIAH HOT STOCKS
- 15 UP TRENDING STOCKS
- 16 GROWTH STOCKS

- 17 DIVIDEND STOCKS
- 18 LONG COMPANIES
- 19 INSIDER ACTIVITY
- 23 investor relations
- 24 MIRA AWARDS
- 28 REGIONAL MARKETS



xtrafurniture.com





Invest with Knowledge

Corporate

Managing Director (Malaysia) | Edward Stanislaus & Publisher edward@shareinvestor.com

Sales & Marketing

Director

| Elizabeth Tan

elizabeth.tan@shareinvestor.com

Online IR

Manager

| Letticia Wong

letticia.wong@shareinvestor.com

Advertising & Sponsorship Sales

Manager

| Sharon Lee sharon.lee@shareinvestor.com

Market Data Analytics: (marketdata.my@shareinvestor.com)

Account Manager

| Heidee Ahmad heidee.ahmad@shareinvestor.com

Assistant Manager

| Foo Yong Jui yongjui.foo@shareinvestor.com

Coordinator | Watie Nordin

Market Data Analytics & Editorial

Market Data & Media Coordinator Market Data Analyst | Silas Emmanuel Joseph silas.joseph@shareinvestor.com

| Nickson Aw

nickson.aw@shareinvestor.com

Marketing Communications

Marcomm Manager

| Danny Ng

Creative & Design

Manager Asst. Manager Web Developer | Andric See | Ivy Yap | Nurul Atiqah

| Aiman Jasmin | Izwan Rusli | Hamed Bohloul

IT Apps

Project Manager Sr. Software Engineer Software Engineer

| Amir Yusoff | Mohd. Qasem | Lian Kok Keong

Finance, Admin & HR

Manager

Accounts Executive

| Shireen Goh | Jessie Ho

Shareinvestor Holdings

Chairman **Group CEO Group COO**

| Patrick Daniel | Christopher Lee | Lim Dau Hee | Teo Siew May

Group CFO in our dealings with others

Decisions through



GIVE A MAN A FISH AND YOU FEED HIM FOR A DAY; TEACH A MAN TO FISH AND YOU FEED HIM FOR A LIFETIME

ShareInvestor Malaysia Sdn. Bhd. (200001023956) (526564-M) (Formerly known as SI Portal.com Sdn. Bhd.)

Unit No. DF2-07-03A. Level 7, Persoft Tower, 6B Persiaran Tropicana, 47410 Petaling Jaya, Selangor Darul Ehsan.

Hotline : 603 7803 1791 Mobile : **011 6343 8939** 603 7803 1792

Website: www.ShareInvestor.com.my www.ShareInvestorHoldings.com www.Facebook.com/ShareInvestorMalaysia

ADVERTISEMENT ENQUIRY

SC revises SPAC framework

ccording to Securities Commission Malaysia (SC) chairman Datuk Syed Zaid Albar, SC is revising the Equity Guidelines in the enhanced Special Purpose Acquisition Company (SPAC) framework to facilitate greater access to fundraising in Malaysia, as part of its ongoing efforts to promote the development of the Malaysian capital market. The SC re-evaluated the SPAC framework to ensure that it remains relevant and capable of spurring interest in listings and deals involving SPACs, thereby providing issuers with greater access to the capital market.

To take effect on Jan 1, 2022, the revisions will, among others:

- · Enable business combinations via issuance of securities as consideration for the qualifying acquisition (QA). Currently, SPACs may only meet the QA requirement by way of cash acquisitions.
- Broaden the avenue for SPACs to obtain additional financing by allowing private placements for QA. In addition, the minimum amount of funds required to be raised by a SPAC through its initial public offering (IPO) has been reduced from RM150 million to RM100 million.
- Allow professionals with extensive experience in private equity and venture capital with asset sourcing and deal making experience to steer SPACs. This could potentially broaden the target asset universe and spur mergers and acquisitions by Malaysian corporations.
- To minimise the greenmail issue faced by SPACs, the threshold for shareholders' approval of the QA has been reduced from a special resolution of at least 75% majority to a simple majority approval by all shareholders present and voting.
- To reflect the inherent risks of investing in SPACs, the minimum IPO price has been raised from 50 sen to RM2 to ensure that it attracts investors who are able and willing to take on the unique risks associated with investing in SPACs.
- · To limit dilution to existing shareholders, new shares issued from the exercise of warrants will be restricted to not more than 50% of the total number of issued shares of the SPAC.

The framework for the listing of SPACs in Malaysia was first introduced in 2009 to promote private equity activities, spur corporate transformation and encourage mergers and acquisitions, all of which were intended to enhance the depth, breadth and competitiveness of the domestic capital market. The review of the SPAC framework is in line with the Capital Market Masterplan 3's aspiration to create a capital market that is relevant, efficient and diversified. While the Malaysian capital market has seen new development and innovation, the SC reminded investors that SPACs is an alternative capital market investment option that may carry higher investment risk when compared with shares of listed corporations with operating businesses. Investors should familiarise themselves with the nature of SPACs and consider whether the investment meets their objectives and risk profile.

Cagamas unveils Malaysia's first reverse mortgage scheme

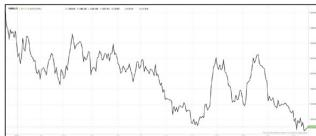
Cagamas Bhd launched a reverse mortgage financing solution scheme Skim Saraan Bercagar with an allocation of RM100 million to assist the elderly finance their retirement. Under the market-first scheme, retirees aged 55 and above will be able to borrow against the value of their fully-paid home to convert it into a steady monthly payout throughout their lifetime to supplement their retirement. Speaking at the launch, Finance Minister Tengku Datuk Seri Zafrul Tengku Aziz welcomed the scheme and stated the ministry looks to develop the right policies and structural reforms in the future to ensure the independence of the ageing population, and to create a more inclusive society. "We must realise that a healthy ageing population can participate in, and contribute to the nation's sustainable and productive growth. To that end, the Skim Saraan Bercagar is part of the country's broader efforts to provide a robust retirement plan that will allow senior citizens to continue leading a productive life in their golden years," he said. On the matter of retirement, the government and the EPF had embarked on three withdrawal schemes during the Covid-19 pandemic to alleviate the burden of the people, which saw a total withdrawal of RM101 billion by 7.4 million members. Following the withdrawals, 50% of members under the age of 55 have less than RM10,000 in their accounts, while 3.6 million members have less than RM1,000. As a result, nearly three-quarters of these members may not have sufficient funds to retire above the poverty line. The Skim Saraan Bercagar is a significant move as it broadens the financing options available to retirees, who can now unlock the equity value of their property and convert it into a fixed monthly income stream throughout their life.

According to Cagamas chairman Datuk Bakarudin Ishak, the scheme represents the agency's continuous efforts to address financial gaps in the marketplace. This comprehensive and integrated solution focuses on retirees who might be affected due to a lack of savings and aims to help them maintain their standard of living. For the pilot period, it has allocated RM100 million to assess the reception of Malaysians to the scheme. Should the scheme be received well by the market, Cagamas will increase the allocation according to the needs of the time. With the scheme, any sole or joint homeowner aged 55 years and above can apply for a reverse mortgage on their house of residence, in which they will be given a fixed monthly payment based on the projected value of their home and life expectancy for the rest of their life. Upon demise, the borrower's next of kin has the option of repaying the reverse mortgage or not. Should they choose not to do so, Cagamas will put the property for sale and any excess proceeds from the sale will be given to the borrower's estate or next of kin, while if the sales proceeds could not cover the loan amount, the estate and next of kin will not be liable for the amount. To execute the scheme, the EPF will lend their extensive branch network to Cagamas, acting as a point of contact for enquiries and submission for the public, while the Credit Counselling and Debt Management Agency will serve as an independent adviser to the applicants. The reverse mortgage solution will be made available to qualified homeowners in the greater Klang Valley in mid-January followed by the rest of the country. The agency stated the interest rate charges will be revealed when the scheme is made available to the public.

Note From Publisher: In today's issue of Inve\$t, we have special coverage on the Malaysia Investor Relations Awards 2021. Please turn to pages 24 to 27.

Eye On The Markets

This week, on Friday (17Dec), the Ringgit opened at 4.2135 against the USD from 4.2105 on Monday (13Dec). Meanwhile, the Ringgit was 3.0904 to the Sing Dollar on Friday (17Dec). On Monday (13Dec), the FBM KLCI opened at 1491.88. As at Friday (17Dec) 10:00am, the FBM KLCI is down 4.69 points for the week at 1487.19. Over in US, the overnight Dow Jones Industrial Average closed down 29.79 points (-0.08%) to 35,897.64 whilst the NASDAQ shed 385.10 points (-2.47%) to 15,180.40.




KLCI 1 Year Chart





StromWatch Asia
Tele : +65.9817.3378 Email: ll.stromasia@gmail.com









Leaderboard

www.shareinvestor.com - market data at your fingertips



ShareInvestor WebPro (www.shareinvestor.com/my)

- mouse over Ranking > select Top Active > all Shariah stocks are denoted with an [S] > mouse over Column Layout > select Edit Customs > select Name > select Volume > select Last Done Price > Mouse Over Column Layout > select Custom
- mouse over Ranking > select Top Turnover > all Shariah stocks are denoted with an [S] > mouse over Column Layout > select Edit Customs > select Name > select Last Done Price > select Value > Mouse Over Column Layout > select Custom
 mouse over Ranking > select Top Gainers (Over 5 Trading Days) > mouse over Column Layout > select Edit Customs > select Name
- > select Last Done Price > select 5 Days Change > select 5 Days % Change > Mouse Over Column Layout > select Custom

 4. mouse over Ranking > select Top Losers (Over 5 Trading Days)

 5. mouse over Ranking > select Top % Gainers (Over 5 Trading Days)
- 6. mouse over Ranking > select Top % Losers (Over 5 Trading Days)

Shariah Top Actives

Name	Price (RM)	Volume
ATAIMS [S]	0.680	3,119,134
ATECH [S]	1.700	1,870,413
PASUKGB [S]	0.025	558,643
SAUDEE [S]	0.060	525,522
SMTRACK [S]	0.100	374,210
KANGER [S]	0.020	354,681
MYEG [S]	1.030	338,110
DNEX [S]	0.755	324,524
MGRC [S]	0.790	292,936
DATAPRP [S]	1.020	281,625

Shariah Top Turnover

Name	Price (RM)	Value (RM)
ATECH [S]	1.700	309,445,245
ATAIMS [S]	0.680	221,154,428
IHH [S]	6.500	79,311,557
TOPGLOV [S]	2.040	49,830,191
PCHEM [S]	8.680	48,757,958
INARI [S]	3.980	38,331,692
TENAGA [S]	9.240	35,026,957
MYEG [S]	1.030	34,972,896
VS [S]	1.300	32,331,338
FRONTKN [S]	3.890	30,012,272

Top Gainers

Name	Price (RM)	Change (RM)
F&N	25.260	+1.060
HLBANK	18.780	+0.780
SAM	21.400	+0.620
MPI	48.660	+0.580
BKAWAN	21.900	+0.400
CHINHIN	2.300	+0.400
MISC	6.890	+0.370
LPI	14.200	+0.340
DLADY	33.300	+0.300
PETGAS	16.800	+0.300

Top % Gainers

Name	Price (RM)	Change (%)
DAYA	0.015	+50.00
ATAIMS	0.680	+34.65
EAH	0.020	+33.33
SENDAI	0.220	+33.33
NEXGRAM	0.020	+33.33
AVI	0.115	+27.78
FLEXI	0.380	+26.67
SCOMI	0.025	+25.00
KPOWER	0.530	+23.26
MIECO	0.500	+21.95

Top Losers

(over 5 Trading days as at Yesterday)

Name	Price (RM)	Change (RM)
PETDAG	19.440	-0.860
NESTLE	131.500	-0.800
GENETEC	37.880	-0.660
VITROX	19.660	-0.640
APOLLO	3.680	-0.480
HEIM	20.800	-0.440
HARTA	5.100	-0.420
RAPID	10.260	-0.400
TOPGLOV	2.040	-0.370
KOBAY	5.840	-0.360

Top % Losers

(over 5 Trading days as at Yesterday)

over 5 Trading days as at Testerady)				
Name	Price (RM)	Change (%)		
MACPIE	0.030	-53.85		
PERMAJU	0.040	-33.33		
PASUKGB	0.025	-28.57		
CAELY	0.360	-23.57		
TRIVE	0.035	-22.22		
TALAMT	0.020	-20.00		
XOXTECH	0.045	-18.18		
NICE	0.115	-17.86		
AMEDIA	0.150	-16.67		
BINTAI	0.250	-16.67		

Disclaimer: The information on this page is provided as a service to readers. It does not constitute financial advice and/or any investment recommendations. Past performance is not indicative of future results. We assume no liability for damages resulting from or arising out of the use of such information. It would be best if you did your own research to make your personal investment decisions wisely or consult a licenced investment advisor.

C² Chart is WebPro's new feature-packed technical analysis tool for the modern stock investor





Over 100 Indicators

Select your preferred indicators to best suit your technical strategies



Drawing Tools

Multiple drawing tools to easily identify chart patterns



Events Indicators

Key events can be pinned onto your charts for a better overview



Compare Tool

Conveniently compare multiple stock prices at the same time



Historical Data

Extract price data from over 30 years



Over 10 Chart Styles

Various charts to suit your preferred style



No App Needed

Access your charts from any computer or mobile



Easy Zoom

Intuitive zooming function on charts

FREE WEBINAR



SHOW ME THE MONEY

MARKET OUTLOOK 2022 Opportunities in the Recovery

8 JAN 2022 (Saturday) 9.30 a.m. - 12.30 p.m.

REGISTER HERE





Pankaj C Kumar Double-Down

Markets

Pressured by persistently high headline and core inflation readings and much-improving labour market conditions, the US Federal Reserve took decisive actions by raising the monthly pace of its bond purchase program to as much as US\$30bil per month, double the initial plan of US\$15bil per month. This will allow the Fed to end the taper program by March 2022, three months earlier than previous guidance. While the Fed has no plans for a lift-off just yet, indications are strong that based on the median estimates, the Fed now expects three rate hikes in 2022, followed by another three hikes in 2023, which will bring the Fed Fund Rate to between 1.50-1.75% from the current range of between 0.0-0.25%. Both the European Central Bank (ECB) and Bank of England (ECB) too met on Thursday and while the ECB left key rates unchanged, BoE raised benchmark rates by 15bps to 0.25% - the first G7 nation to do since the start of the pandemic.

Meanwhile, the US House voted in favour to raise the US debt ceiling by another US\$2.5 trillion, a move seen as enough to keep the government running for the next 12-14 months. This will push the current US government debt past the US\$30 trillion mark sometime in mid-2022. In other news, markets also took note of the US House's harsher stand towards China as it approved a bill to ban goods coming from China's Xinjiang region unless companies can prove that they have not been made with the use of forced labour.

Economy

Out of the US, the headline and core inflation reading for November topped estimates with a reading of 6.8% and 4.9%, much faster than the pace of 6.2% and 4.6% in the preceding month respectively. The headline inflation rate was also at the fastest pace seen in almost four decades, while core inflation rose to the highest in three decades. Meanwhile, The University of Michigan's preliminary Consumer Sentiment Index increased to 70.4 and well above the median estimate of 68.0. Clearly, the Omicron variant seems to have little impact on consumers as the holiday season is well underway.

In other news, the US Producer Price Index (PPI) for November surged 9.6% y-o-y, the highest on record and well above the market estimate of a 9.2% rise. Meanwhile, US Retail Sales came in below expectations with a m-o-m growth of just 0.3% against the market's forecast of a 0.8% gain. However, compared with a year ago, sales remain robust, rising by 18.2% y-o-y. Out of the UK, headline CPI and core inflation came in well above expectations with readings of 5.1% and 4.0% y-o-y. Meanwhile, indicators from IHS Markit showed that the Eurozone Flash Composite Purchasing Managers' Index (PMI) for December fell to a fresh 9-month low of 53.4 from 55.4 in the preceding month as both the December Flash Eurozone Services PMI and Manufacturing PMI dropped to 53.3 and 58.0 from 55.9 and 58.4 in November respectively.

Chinese economic data released this week signalled some near-term concerns as November Retail Sales and Industrial Output registered a growth of just 3.9% and 3.8% y-o-y respectively while Fixed Asset Investment for the period between Jan-Nov'2021 slowed down to just 5.2% y-o-y. Down south, Singapore tightened the rules of the game for property buyers with an increase in buyer stamp duty of between 5% and 15% across the board as well as a lower debt servicing ratio of 55% from 60% currently. Meanwhile, both the Indonesian and Philippines central banks left key benchmark rates unchanged at 3.5% and 2.0% respectively.

Locally, Malaysia's, data from the Department of Statistics (DOSM) showed October Industrial Production Index (IPI) rising by 5.5% y-o-y, as the Manufacturing Index surged 8% y-o-y. Although the Electricity Index too rose, up by 4.1% y-o-y, the Mining Index contracted by 3.5% y-o-y. Meanwhile, Manufacturing Sales surged 15.3% y-o-y to reach RM140.7bil in October, with three sub-categories showing double-digit gains. This includes Petroleum, Chemical, Rubber, and Plastic sector, which expanded by 27% y-o-y, followed by Electrical and Electronics, which grew by 16.9% y-o-y, and the Food, Beverage, and Tobacco sector, which jumped 11.8% y-o-y. Data for the October Wholesale and Retail trade released last Friday also showed promising prospects as growth accelerated to 4.4% and 5.1% y-o-y to RM55.8bil and RM46.5bil respectively. Even the Motor Vehicle sales were relatively strong, rising by 10.2% y-o-y to RM14.2bil.

In other news, the Malaysian Palm Oil Board's statistic for November showed a small m-o-m decline in the stockpile to 1.817 million metric tonnes (MT) from 1.835mil tonnes in the preceding month as production fell by 5.3% m-o-m to 1.635mil MT but exports rose by 3.3% m-o-m to 1.468mil MT.

Malaysia scored big in attracting a large Foreign Direct Investment (FDI) as Intel sealed the deal to invest some US\$7bil (RM29.6bil) over the next 10 years to expand its current capabilities in advanced semiconductor technology packaging in Penang.

Corporate

TSH Resources announced that its 90% owned subsidiary has entered into an exclusive negotiation to dispose of its North Kalimantan landbank measuring some 13,215 hectares for RM679m in cash. In quarterly reporting, Sapura Energy saw its 3Q bottomline improve with a smaller net loss of RM669.3mil, bringing its cumulative nine months' net loss to RM2.28bil. Meanwhile, Top Glove Corporation too was among the highlight of the week as its 1Q earnings dropped to RM185.7bil from RM2.36bil a year ago and RM607.9mil in the preceding quarter as the drop in average selling prices and lower sales volume impacted its performance.

Recently listed via the SPAC route in the US, Grab, inked its first major deal post listing with the acquisition of the Jaya Grocer supermarket

chain in a deal said to be worth between RM1.5bil and RM1.8bil. In contract news, Dialog won a RM360mil Engineering, Procurement, Construction, and Commissioning, (EPCC) contract from Petronas Gas for a new booster compressor and associated equipment and facilities located at Kluang while Taliworks won another RM602.4mil contract from Air Selangor for the Sg Rasau water treatment plant.

In other corporate news, Dato' Dr. Ir. Mohd Abdul Karim Abdullah, the Managing Director and CEO of Serba Dinamik Holdings, tendered his resignation as Non-Independent Non-Executive Chairman of KPower. In a related development, Serba Dinamik announced that it has defaulted on its US\$222.2mil Sukuk and this may impact the company financially in a significant manner. By triggering the default, the company is now designated as a PN17 company. However, it will not be classified as such just yet due to the Bursa's 18-month relief measure to assist companies impacted by the pandemic.

Meanwhile, Telekom Malaysia (TM) has signed a 10-year term sheet with Digital Nasional (DNB) valued at RM2bil in which TM will provide fibre connectivity services to DNB to support the government's efforts in rolling out 5G.

Equity

World equity markets closed the week on a mixed to easier note with losses ranging from 0.1% and 3.2% on the Hang Seng Index, while markets that rose saw gains ranging from as low as 0.1% on the Shanghai Composite Index to as high as 1.7% on the Bangkok's SET Index. Locally, the benchmark index closed broadly lower across the board as the KLCI lost 17.15 pts or 1.1% at 1,484.64 pts.

For the week ended December 15, both the retail and local institutions again emerged as net buyers in the market, but with a smaller net inflow of RM199.5mil and RM157.2mil respectively, as foreign selling pressure was sustained with an outflow of RM356.7mil.

Eye on Week Ahead

On Monday, the People's Bank of China (PBoC) meets to decide on key benchmark rates, and with the economy slowing down and rising pricing pressure, it would be interesting if the Chinese central bank is anywhere near moving the needle on rates. On Wednesday, December 22, the US Existing Home Sales for November is due. The next day, the headline and core Personal Consumption Expenditure (PCE) for November will be released, with the latter seen rising by 4.5% y-o-y. On the same day, a slew of monthly data is expected and this includes the November Durable Goods Order and New Home Sales data and the University of Michigan Consumer Sentiment Index for December, which is expected to come in at 69.7 against 70.4 in November.

Locally, no key economic data points are due except for the release of Malaysia's International Reserves position as at 15 December on Wednesday, 22 December.

Extraordinary moments happen on ordinary days. Let's set the stage for the extraordinary to happen every day.



XTRA

XTRA FURNITURE SDN BHD
The Gardens Mall, Mid Valley City
Lot S-201A & B (2nd flr centre escalator)
Lingkaran Syed Putra, 59200 Kuala Lumpur
Facebook @XTRAfurniture
Instagram @xtrafurnituremsia
www.malaysia.bulthaup.com





Devanesan Evanson Chief Executive Officer, Minority Shareholders Watch Group

Understanding the glove sector stock rally conundrum

The writing has been on the wall since late 2020 that glove counters would encounter softening market demand and selling prices after a meteoric rise in both demand and share price which commenced at the height of the COVID-19 pandemic (around mid-2020). Given the forward-looking nature of the stock market, it must be pointed out that there are two contradicting-yet-valid views among investors that are impacting the direction of glove stocks in current times:

- The first view is that with the advent of COVID-19 vaccines, the pandemic will be over, prompting demand for gloves to fall (hence, earnings of glove makers will revert to pre-pandemic levels); and
- The second view is that glove demand will stay high with increasing awareness over hygiene and health (demand for gloves will stay healthy in the post-COVID-19 pandemic era) especially with the advent of the new Omicron variant.

Recall that even if glove stocks are perceived to be nearing the tail-end of their super bull run, there can still be intermittent upsides with short-term catalysts. A good example will be the recent Omicron COVID-19 variant scare which sparked a glove stock rally. The emergence of Omicron has 'resuscitated' the languishing glove sector whereby the Big-Four glove counters which were already hovering near their 52-week lows found themselves back in the spotlight amid concerns that the Omicron variant had spread to North America, Europe, Australia and Asia. Interestingly, Macquarie Equities Research (MQ Research) believes that intensifying news flow on Omicron will likely bring incremental buyers to the glove sector, particularly as investors check out of potentially negatively affected sectors (travel, hospitality, consumer discretionary). MQ Research further expects potential Omicron news flow to spark glove share price rallies, thus setting a 'floor price' for gloves given the possibility of future newer variants arriving and igniting similar share price surges. This prompted the research house to raise its prospects of glove stocks due to (i) potential increased sales volume bump from Omicron; and (ii) heightened upside share price volatility from Omicron news.

However, given that glove makers under its radar are currently operating at sub-optimal utilisation rates (i.e. Top Glove Corp Bhd: 60-65%; Hartalega Holdings Bhd: 65-70%; Kossan Rubber Industries Bhd: 80%), MQ Research believes that another wave in COVID-19 infections would only result in higher sales volumes but not increased average selling prices (ASPs) given the ample available supply.

Alongside the two opposing views is a striking observation that has to do with the downsizing of glove stock holding by institutional investors such as the Employees Provident Fund (EPF), in recent times.

Frequent share disposals can be observed among the Big-Four glove makers particularly Top Glove Corp Bhd with EPF's interest down from 6.26% on 30 September to 6.04% on 1 December, Hartalega Holdings Bhd (1 December: 7.8%; 29 September: 8.29%) and Kossan Rubber Industries Bhd (1 December: 8.19%; 29 September: 8.59%). Although the EPF's decision to part ways with some of its glove stock holdings may befit its investment strategy or is the outcome of its internal research of the sector's overall outlook, there is no denying that this could trigger a herd mentality among other institutional investors or even minority shareholders who will perceive such action as an act of "losing faith" in the sector/counter. Doubtlessly, the bearish impression stemming from the disposal of a big chunk of stocks can be misconstrued as a selling signal of the related industry/sector.

An influx of supply and new players

On the other hand, buoyed by the glove sector's strong performance last year, many new players - both domestically and abroad - have entered the market to get a share of the pie. According to the Malaysian Rubber Glove Manufacturers Association (MARGMA), it will take three years before equilibrium between demand supply can be achieved. Inevitably, intensifying competition among both incumbent players and new entrants could further push the ASP downwards. MIDF Research earlier projected ASP to normalise by the first half of 2022 and return to the cost-plus basis model. It expected ASP to be around US\$60 per 1,000 pieces and US\$29.00/1,000 pieces for CY2021 and CY2022 respectively, as compared to the peak of US\$130.00 achieved in 1H 2021. Notwithstanding this, the research house estimated the ASPs to remain above pre-COVID-19 level owing to a structural change in glove usage globally due to the pandemic.

Currently, Malaysia accounts for 68% of the global glove supply, followed by Thailand (13-18%), China (10%), then Indonesia and Vietnam. Hartalega's CEO Kuan Mun Leong expects China to command 23% of global gloves supply while Malaysia sees its market share dropping to 60% by end-2022.

Below are some challenges that Malaysian glovemakers will encounter in the foreseeable future:

• Impending oversupply: Although a price war is

unlikely locally due to the existence of a pricing mechanism for glove prices, there are already signs of an international price war with industry players from China selling their gloves at a more attractive rate in Europe relative to their Malaysian counterparts to gain a larger market share. Therefore, analysts expected that the aggressive entry of new players into the glove sector could hurt margins moving forward.

- Transition to the endemic phase: Besides, established players are gradually recording lower bottom lines as the ASP of gloves normalise compared to the stronger earnings gained during the onset of the pandemic. This will be a challenge to the new entrants in the glove industry who have yet to see significant and consistent contributions from their new venture.
- Fluctuating interest in gloves: With the current rising global vaccination rates, ASPs would remain under pressure moving forward except for short-term interests.

Conclusion

With multiple factors in play, minority shareholders with indulgence in glove stocks must have ample understanding of what triggers stock sell-off or downgrading (both rating and target prices) of the glove sector or individual stock by research houses, for example. They must be able to look beyond analysts' reports and must be able to arrive at their valuation objectively. At the end of the day, every investor must formulate a methodology that they follow strictly when investing. Tweak your methodology as you become wiser but staying true to your methodology instils self-discipline. And your methodology must let you arrive at your intrinsic value which will play an important part in your informed decision making.

Some key metrics that should figure prominently in the minority shareholders investing methodology are:

- The cash flow and profit track record -Remember profit is an opinion, but cash is a fact.
- The prospective performance In the case of glove counters, this will require a forwardlooking view on the ASP of gloves given China's massive unloading of gloves in the international glove market. It is trite economic theory that super-profits only last short term. As more new players join the game, market supply will increase and then the market will gradually shift back to equilibrium.
- Economic moat Whether the company has a competitive advantage over its competitors.

This article appeared in the The Observer, a weekly newsletter published by The Minority Shareholders Watch Group (MSWG) and reproduced here with their permission. Do follow MSWG's Twitter account at @MSWGMalaysia and share your thought on their tweets from time to time.



Learn how to identify Hot Stocks derived using Technical Analysis (TA) and Fundamental Analysis (FA)

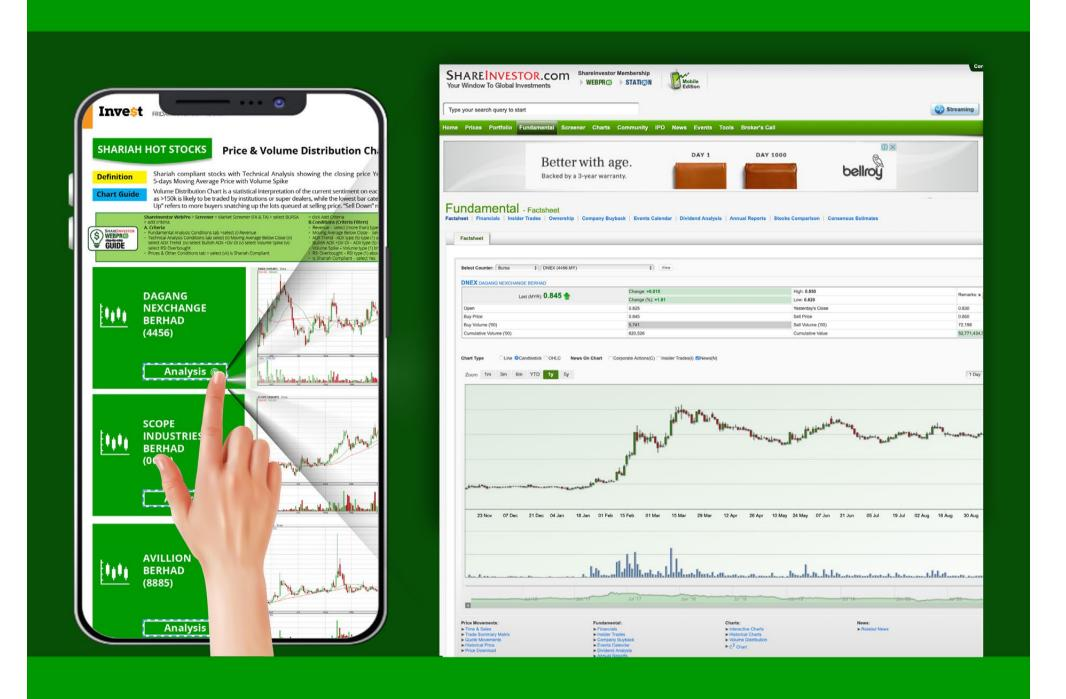




COMPANY ANALYSIS AT YOUR FINGERTIPS

Click the Analysis buttons to access the Factsheets of any company featured on the Hot Stocks, Momentum-Up, Up-Trending, Growth and Dividend Stocks pages.

Invest with knowledge



Company Background Candlestick Chart

Current Price

Key Statistics

Peer Comparison Total Shareholder Returns Price Movements IPO performance

Financial Reports Historical Price Data

Latest News

More





SHARIAH HOT STOCKS

Price & Volume Distribution Charts (as at Yesterday)

Technical Analysis

Definition

Shariah compliant stocks with Technical Analysis showing the closing price Yesterday is higher than previous closing price and 5-days Moving Average Price with Volume Spike

Volume Distribution Chart is a statistical interpretation of the current sentiment on each stock in graphical format. The highest bar categorized

as >150k is likely to be traded by institutions or super dealers, while the lowest bar categorized as <15k usually represents retail investors. "Buy





Chart Guide

WEBPR

GUIDE

Up" refers to more buyers snatching up the lots queued at selling price. "Sell Down" refers to sellers selling their shares to the buying queue ShareInvestor WebPro > Screener > Market Screener (FA & TA) > select BURSA

- Fundamental Analysis Conditions tab >select (i) Revenue
 Technical Analysis Conditions tab select (ii) Moving Average Below Close (iii)
 select ADX Trend (iv) select Bullish ADX +DI/-DI (v) select Volume Spike (vi)
 select RSI Overbought (iv) select ADX Trend (iv) select BSI Overbought (iv) select BSI Overbought (iv)
- Prices & Other Conditions tab > select (vii) Is Shariah Compliant
- B.Conditions (Criteria Filters)
- B.Conditions (Criteria Filters)

 Revenue select (more than) type (1) for the past select (1) financial year(s)

 Moving Average Below Close select (MA) type (5) below close price for type (1) days

 ADX Trend ADX type (5) type (1) above type (20) for type (1) days

 Bullish ADX +DI/-DI ADX type (5) type (1): +DI above -DI

 Volume Spike Volume type (1) times greater than type (5) days average

 RSI Overbought RSI type (1) above (99) for (1) days

- click Save Template > Create New Template type (Shariah Hot Stocks) > click Create
- > click Save Template as > select Shariah Hot Stocks > click Save > click Screen Now (may take a few minutes) > Sort By: Select (Vol) Select (Desc)
- > Mouse over stock name > Charts > click C2 Chart or Volume

SMTRACK BERHAD (0169)



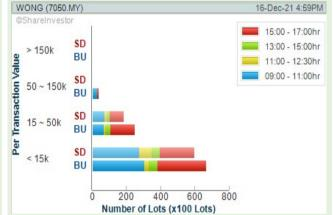




WONG **ENGINEERING CORPORATION** (7050)



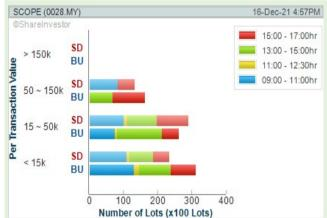




SCOPE INDUSTRIES BERHAD (0028)







HIAP TECK VENTURE BERHAD (5072)



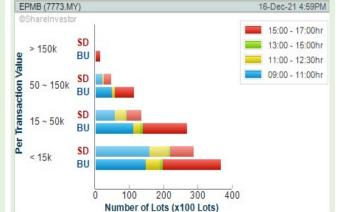




MANUFACTURING BERHAD (7773)











BursaStation Professional is a state-of-the-art Stock Market Tracker / Share Market Tracker cum Charting Software (Charting Tool) that places in your hands the power to make better investment decisions.

BursaStation is designed with you, the user, in mind, as a user-friendly yet full of powerful features that will appeal to investors/traders who need instant access to fundamental, technical, and trading data, via the Internet, anywhere, anytime.











Intraday Charts



Portfolio Management



World Indices



Bursa news



Financial; Results



Stock Alerts



Dynamic Data Exchange

SHARIAH MOMENTUM UP STOCKS

Price & Volume Distribution Charts (as at Yesterday)

Technical Analysis

Definition

Shariah compliant stocks with Technical Analysis showing Bullish Momentum and Price Uptrend. The share price closed at the highest price yesterday. Both the highest and lowest price were higher than the previous day's highest and lowest price.

Chart Guide

Volume Distribution Chart is a statistical interpretation of the current sentiment on each stock in graphical format. The highest bar categorized as >150k is likely to be traded by institutions or super dealers, while the lowest bar categorized as <15k usually represents retail investors. "Buy Up" refers to more buyers snatching up the lots queued at selling price. "Sell Down" refers to sellers selling their shares to the buying queue.





ShareInvestor WebPro > Screener > Market Screener (FA & TA) > select BURSA >

. Criteria
Fundamental Analysis Conditions tab: select (i)Revenue
Technical Analysis Conditions tab: select (ii) Stochastic Overbrought (iii) select
Bullish ADX +DI/-DI (iv) select Average Volume (v) select RSI Overbought
Prices & Other Conditions tab: select (vi) Last Done Price (vii) select Is Shariah

Revenue - select (more than) type (1) for the past select (1) financial year(s)

Stochastic Overbrought - FatSO type (1), type (1) above type (99) for type (1) days

Bullish ADX-DI/-DI - ADX Type (1), type (1): +DI above -DI

Average Volume - type (1) days average volume greater than type (1000) lots

RSI Overbought - RSI type (1) above (99) for (1) days

Last Done Price - select (more than) type (0.3)

> click Save Template > Create New Template type (Shariał Momentum Up Stocks) > click Create

> click Save Template as > select Shariah Momentum Up Stocks >

click Save > click Screen Now (may take a few minutes)

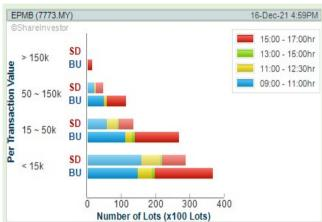
Sort By: Select (Vol) Select (Desc)
Mouse over stock name > Charts > click C² Chart or Volume

Distribution

EP **MANUFACTURING BERHAD** (7773)

Analysis





AEMULUS HOLDINGS BERHAD (0181)

Analysis 👊

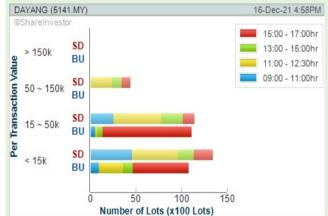




DAYANG ENTERPRISE HOLDINGS BERHAD (5141)

Analysis 🔑

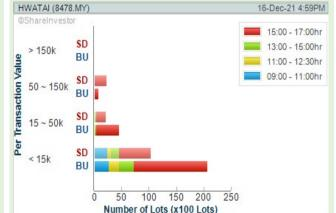




HWA TAI INDUSTRIES BERHAD (8478)

Analysis

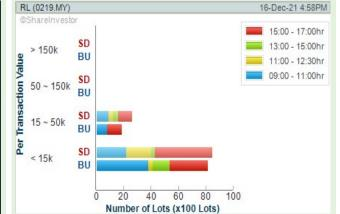




RESERVOIR LINK **ENERGY BERHAD** (0219)









ShareInvestor is a technology based company with a focus on Internet media and we have operations in Malaysia, Singapore and Thailand. We are the market leader in providing a combination of market data, analysis and news on various platforms to traders and investors.

> Our websites include <u>www.shareinvestor.com</u> and <u>www.bursastation.com</u>. More information about our products and services can be found at www.shareinvestorholdings.com

We are looking for Developers to join our team, in a challenging, yet fun and fulfilling environment. The successful applicants will leverage on the latest Internet technologies to help create financial applications and platforms for investors, listed companies and financial institutions. Fresh graduates are welcome to apply.

Interested candidates are encouraged to apply with full resume, present and expected salary and a recent photograph. Please send these to hr.my@shareinvestor.com for processing. ShareInvestor regrets that only shortlisted candidates shall be notified.

Ruby on Rails Developer

Application Developer (C++/STL)

Developer

Responsibilities:

- Develop quality web-based software modules on schedule with a focus on Ruby and Ruby on Rails applications.
- Explore and utilize the latest web-based technologies.
- Document design specifications, logic concepts and module description.
- Maintain and enhance existing web-based applications.

Requirements:

- Experience in web-based programming/scripting is essential. Candidate must be able to explain clearly technical aspects of his/her past experiences and projects.
- Passion for programming and desire to learn new languages like Go.
- Good Diploma/Degree in Computer Science/Computer Engineering.
- Able to work well in a team and be able to follow documentation and coding standards.
- Knowledge in any of the following would be an added advantage
 - Ruby and Ruby on Rails Framework
 - Javascript and jQuery library
 - Go
 - Perl

Responsibilities:

- Deliver quality software modules on schedule.
- Document design specifications, conceptions, module description.
- Maintain and enhance existing applications.

Requirements:

- Passion for programming and desire to learn.
- · Good Diploma/Degree in Computer Science/Computer Engineering.
- Skills in C++ is essential.
- Experience with Visual Studio, networking stack and Golang would be an advantage.
- · Proactive, resourceful and self-motivated with strong analytical skills.
- · Good interpersonal, written and communication skills.
- Able to work with little supervision.

Responsibilities:

- Develop web applications in PHP
- · Work with Front-End Developers for integration with visuals.
- Perform R&D work based on new ideas and concepts for future requirements and enhancement.
- Use JSON and REST API's for integration
- Advise and consult on technical queries on web development.
- Present ideas and concepts internally and be creative to propose and deliver solutions
- Provide support and maintenance for all related projects.
- Be actively involved in internal discussions, brainstorm-sessions, and other meetings.

Requirements:

- Bachelor's Degree/Diploma in Computer Science; Information Technology or equivalent.
- Minimum 3-5 years of experience working with at least one of the following PHP based frameworks: Symfony, WordPress
- Experience with AWS & Containerisation (Docker, GitLab, Podman) strongly preferred.
- Proven experience developing custom modules or framework extensions
- Very comfortable integrating with 3rd party APIs
- Strong skills in PHP, MySQL, BootStrap, HTML, CSS, Javascript/Jquery.
- Excellent communication skills to support healthy relationships with teammates and clients
- Good problem solving capabilities
- Able to showcase PHP projects which the candidate has implemented before.
- Familiar with secure coding practices

Price & Volume Distribution Charts

(Over 5 trading days as at Yesterday)

Technical Analysis

Definition

Non-Shariah compliant stocks with Technical Analysis showing the closing price Yesterday is higher than previous closing price and 5-days Moving Average Price with Volume Spike

Chart Guide

Volume Distribution Chart is a statistical interpretation of the current sentiment on each stock in graphical format. The highest bar categorized as >150k is likely to be traded by institutions or super dealers, while the lowest bar categorized as <15k usually represents retail investors. "Buy Up" refers to more buyers snatching up the lots queued at selling price. "Sell Down" refers to sellers selling their shares to the buying queue.





ShareInvestor WebPro > Screener > Market Screener (FA & TA) > select

NON SHARIAH HOT STOCK

- undamental Analysis Conditions tab >select (i) Revenue
- Technical Analysis Conditions tab select (ii) Moving Average Below Close (iii) select Volume Spike (iv) select RSI Overbought
 Price & Other Conditions tab > select (v) Is Shariah Compliant

- Revenue select (more than) type (1) for the past select (1) financial year(s)
 Revenue select (more than) type (1) for the past select (1) financial year(s)
 Moving Average Below Close select (MA) type (5) below close price for type (1) days
 Volume Spike Volume type (1) times greater than type (5) days average
 RSI Overbought - RSI type (1) above (99) for (1) days
 Is Shariah Compliant select No

- > click Save Template > Create New Template type (Non-Shariah Hot Stocks) > click Create > click Save Template as > select Non-Shariah Hot Stocks > click Save

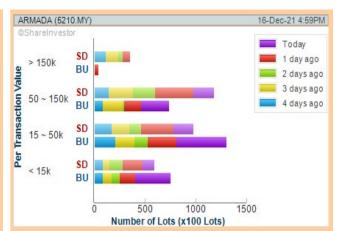
- > click Screen Now (may take a few minutes)
 > Sort By: Select (Vol) Select (Desc)
 > Mouse over stock name > Charts > click C² Chart tab or Volume

BUMI ARMADA BERHAD (5210)







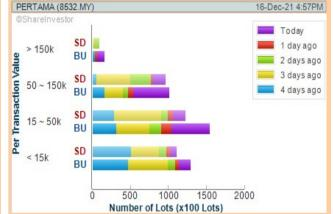


PERTAMA DIGITAL BERHAD (8532)

Analysis



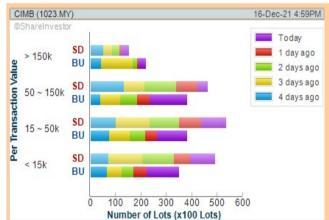




CIMB GROUP HOLDINGS BERHAD (1023)

Analysis





CN ASIA CORPORATION **BERHAD** (7986)

Analysis 🕦

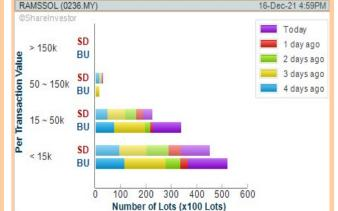




RAMSSOL GROUP BERHAD (0236)







UP TRENDING STOCKS

Price & Volume Distribution Charts (Over 5 trading days as at Yesterday)

Technical Analysis

Definition

Stocks with Technical Analysis showing Bullish Momentum and Price Uptrend.

Chart Guide

Volume Distribution Chart is a statistical interpretation of the current sentiment on each stock in graphical format. The highest bar categorized as >150k is likely to be traded by institutions or super dealers, while the lowest bar categorized as <15k usually represents retail investors. "Buy Up" refers to more buyers snatching up the lots queued at selling price. "Sell Down" refers to sellers selling their shares to the buying queue.





- **ShareInvestor WebPro > Screener >** Market Screener (FA & TA) > select BURSA > add criteria **A. Criteria**
- Fundamental Analysis Conditions tab >select (i) Revenue Technical Analysis Conditions tab (ii) select Moving Average Below Close (iii) select Average Volume (iv) select Bullish ADX +DI/-DI (v) select ADX Trend
- Prices & Other Conditions tab: select (vi) Last Done Price
- Click Add Criteria
 Technical Analysis Conditions tab (vii) select Moving Average Below Close
- > click Add Criteria

- B. Conditions

 Revenue select (more than) type (1) for the past select (1) financial year(s)

 Moving Average Below Close select (MA) type (20) below close price for type (1) days

 Average Volume type (5) days average volume type (1000) lots

 Last Done Price select (more than) type (0.3)

 Moving Average Below Close select (MA) type (40) below close price for type (1) days

 Bullish ADX ADX type (20) type (1): +DI above -DI

 ADX Trend ADX type (20), type (1) above type (20) for type (1) days

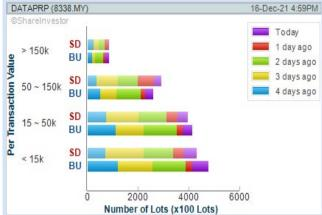
- > click Save Template > Create New Template type (Non-Shariah Up-Trending Stocks) > click Create
 Click Save Template As > select Non-Shariah Up Trending
 Stocks > click Save
 > click Screen Now (may take a few minutes)

- Sort By: Select (Vol) Select (Desc) Mouse over stock name > Charts > click C² Chart tab or Volume

DATAPREP HOLDINGS BERHAD (8338)



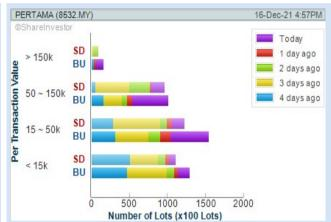




PERTAMA DIGITAL BERHAD (8532)

Analysis 🕦

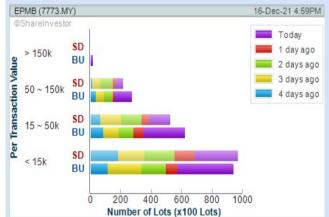




EP **MANUFACTURING BERHAD** (7773)

Analysis

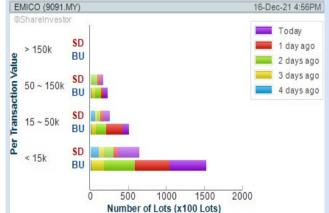




EMICO HOLDINGS BERHAD (9091)

Analysis

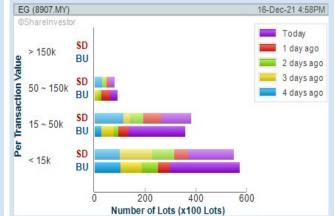




EG **INDUSTRIES BERHAD** (8907)







GROWTH STOCKS

Price & Total Shareholder Return (as at Yesterday)

Fundamental Analysis

Definition

A growth company is any company whose business generates significant positive cash flows or earnings which increase at significantly faster rates than the overall economy. A growth company tends to have very profitable reinvestment opportunities for its own retained earnings.

Chart Guide

Total Shareholder Return (TSR) combines share price appreciation and dividends paid to show the total return to the shareholder expressed as a percentage.





ShareInvestor WebPro > Screener > Market Screener (FA & TA) > select BURSA

A.Criteria

- Fundamental Analysis Conditions tab > select (i) Free Cash Flow, (ii) Revenue Growth, (iii) Gross Profit (Earnings) Margin, (iv) Quality of Earnings, (v) Total
- Shareholder Returns,
- Fundamental Analysis Conditions tab >select (vi) Total Shareholder Returns

- Free Cash Flow select (more than) type (1) for the past select (1) financial year(s)
 Revenue Growth select (more than) type (1) for the past select (1) financial year(s)
 Gross Profit (Earnings) Margin select (more than) type (30) % for the past select (1) financial
- year(s)
 Quality of Earnings select (more than) type (1) for the past select (1) financial year(s)
 Total Shareholder Return select (more than) type (5) % for the past select (3) financial year(s)
 Total Shareholder Return select (more than) type (5) % for the past select (5) financial year(s)

- > click Save Template > Create New Template type (Growth Companies) > click Create > click Save Template as > select Growth Companies > click

- Save

 > click Screen Now (may take a few minutes)

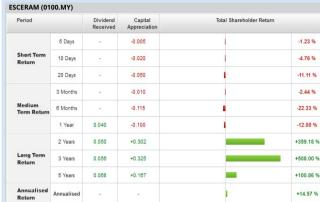
 > Sort By: Select (Revenue Growth) Select (Desc)

 > Mouse over stock name > Factsheet > looking for Total Shareholder Return

ES CERAMICS TECHNOLOGY BERHAD (0100)







MENANG CORPORATION (M) BERHAD (1694)





Period		Dividend Received	Capital Appreciation	Total Shareholder Re	turn
	5 Days		-0.049		-8.46 %
Short Term Return	10 Days	-	-0.044		-7.67 %
	20 Days		-0.049	-	-8.46 %
Medium Term Return	3 Months		+0.035		+7.07 %
	6 Months	- 1	+0.124		+30.54 %
	1 Year		+0.003		+0.57 %
	2 Years		+0.213		+67.19 %
Long Term Return	3 Years	-	+0.157		+42.09 %
	5 Years	-	+0.131		+32.83 %
Annualised Return	Annualised	- 1	100		+5.84 %

KOSSAN RUBBER INDUSTRIES BERHAD (7153)







ORIENTAL INTEREST BERHAD (5827)





Period		Dividend Received	Capital Appreciation	Total Shareholder Return	
	5 Days	0.035	-0.050	1	-1.50 %
Short Term Return	10 Days	0.035	-0.050	ı	-1.50 %
	20 Days	0.035	-0.110		-7.08 %
Medium Term Return	3 Months	0.035	+0.060	-	+10.67
	6 Months	0.035	+0.160		+24.68
	1 Year	0.035	+0.366		+68.66
	2 Years	0.115	+0.341		+74.88 9
Long Term Return	3 Years	0.195	+0.245		+62.41 9
	5 Years	0.335	+0.061		+44.54 9
Annualised Return	Annualised			•	+7.65 %

RIVERVIEW RUBBER ESTATES BERHAD (2542)





Period		Dividend Received	Capital Appreciation	Total Shareholder Return	
	5 Days	*0	+0.150		+4.69 %
Short Term Return	10 Days	-	+0.200	_	+6.35 %
	20 Days		+0.160	-	+5.02 %
3 Months Medium Term Return 6 Months 1 Year	3 Months	+8	+0.250	_	+8.06 %
	6 Months	0.040	+0.320		+11.88 9
	1 Year	0.140	+0.512		+22.97 9
	2 Years	0.160	+0.560		+25.81 9
Long Term Return	3 Years	0.200	+0.395		+20.14 9
	5 Years	0.480	-0.012		+13.92 9
Annualised Return	Annualised	-1			+2.64 9

DIVIDEND STOCKS

Price & Total Shareholder Return (as at Yesterday)

Fundamental Analysis

Definition

A dividend company is any company that pays out regular dividends. It is usually a well-established company with a track record of distributing earnings back to shareholders.

Chart Guide

Total Shareholder Return (TSR) combines share price appreciation and dividends paid to show the total return to the shareholder expressed as a percentage.







ShareInvestor WebPro > Screener > Market Screener (FA & TA) > select

- Fundamental Analysis Conditions tab > select (i) Dividend Yield, (ii) Dividend Payout, (iii) Total Debt To Equity, (iv) Total Shareholder Returns > click Add Criteria
- · Fundamental Analysis Conditions tab >select (v) Total Shareholder Returns
- Dividend Yield select (more than) type (5) % for the past select (1) financial year(s)
 Dividend Payout (Historical) select (more than) type (0.5) times for the past select (1)
- Total Debt To Equity select (less than) type (1) for the past select (1) financial year(s)
 Total Shareholder Return select (more than) type (5) % for the past select (3) financial
- year(s) Total Shareholder Return select (more than) type (5) % for the past select (5) financial
- > click Save Template > Create New Template type (Dividend Companies) > click Create > click Save Template as > select Dividend Companies >

click Save > click Screen Now (may take a few minutes) > Sort By: Select (Dividend Yield) Select (Desc) > Mouse over stock name > Factsheet > looking for Total Shareholder Return

TOP GLOVE CORPORATION BERHAD (7113)







ES **CERAMICS TECHNOLOGY BERHAD** (0100)





Period		Dividend Capital Received Appreciation		Total Shareholder Return	
	5 Days	-1	-0.005		-1.23 %
Short Term Return	10 Days		-0.020	ı	-4.76 %
	20 Days		-0.050		-11.11 %
Medium Term Return	3 Months		-0.010		-2.44 %
	6 Months	- 1	-0.115		-22.33 %
	1 Year	0.040	-0.100	1	-12.00 %
	2 Years	0.050	+0.302		+359.18 9
Long Term Return	3 Years	0.058	+0.325		+508.00 9
	5 Years	0.068	+0.187	_	+100.86 9
Annualised Return	Annualised			ı	+14.97 %

ZHULIAN CORPORATION **BERHAD** (5131)

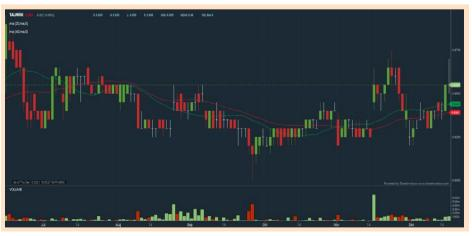




Period		Dividend Capital Received Appreciation		Total Shareholder Return	
	5 Days	*	+0.010		+0.54 %
Short Term Return	10 Days		+0.020		+1.09 %
	20 Days	2	-0.020	(-1.06 %
Medium Term Return	3 Months	0.030	+0.010	ı	+2.16 %
	6 Months	0.060	-0.020	1	+2.13 %
	1 Year	0.170	+0.304	_	+30.46 9
	2 Years	0.320	+0.477		+57.63 %
Long Term Return	3 Years	0.420	+0.730		+101.77
	5 Years	0.570	+0.704		+110.21 9
Annualised Return	Annualised			_	+16.02 9

TALIWORKS CORPORATION BERHAD (8524)





Period		Dividend Received	Capital Appreciation	Total Shareholder Return	
	5 Days		+0.025		+3.01
Short Term Return	10 Days	0	+0.025	•	+3.01
	20 Days	0.017	+0.005		+2.59
Medium Term Return	3 Months	0.017	+0.020	•	+4.43
	6 Months	0.033	-0.035		-0.22
	1 Year	0.066	+0.045		+13.70
	2 Years	0.144	-0.020	_	+14.17
Long Term Return	3 Years	0.192	+0.055		+30.88
	5 Years	0.332	-0.039		+32.77
Annualised Return	Annualised			_	+5.83

HEXZA CORPORATION BERHAD (3298)





Period		Dividend Received	Capital Appreciation	Total Shareholder R	eturn
	5 Days	•	-0.010	1	-0.97 %
Short Term Return	10 Days	0.150	-0.160	ı	-0.85 %
	20 Days	0.150	-0.180		-2.50 %
Medium Term Return	3 Months	0.150	-0.050		+9.35 9
	6 Months	0.150	-0.030	-	+11.43 9
	1 Year	0.150	-0.160		-0.85 %
	2 Years	0.225	+0.343		+83.90
Long Term Return	3 Years	0.275	+0.362		+96.81
	5 Years	0.325	+0.107		+47.32
Annualised Return	Annualised		050	-	+8.06 %



Long Companies



ShareInvestor WebPro > Screener > Predefined TA Screens > select market BURSA > Most Long Signals > click Scan Results or mouse over each company

Definition

Top 10 stocks with Technical Analysis plus Pattern Matching by 60 pre-defined indicators by the system showing a higher probability of bullish sentiment on the share price.



ATA IMS BERHAD (8176.MY)

ATAIMS

Price updated at 16 Dec 2021 16:59

. 0.690	Change: -0.015	Volume: 3,119,134
Last: 0.680	Change (%): -2.16	Range: 0.665 - 0.740

TA Scanner Results based on historical data up to 16 Dec 2021

Condition	Signal	Explanation
Price: Consecutive Days Gains+A9:C14	Long	Close price has been increasing over the last 5 days. Average volume(5) above 100,000.
Stochastic: Fast Stochastic Buy Signal	Long	1. Fast Stochastic(15,5) %K crossed above 20. 2. Fast Stochastic(15,5) %K 1 day ago was below 20 for the last 5 days. 3. Average volume(30) is above 50000
Volume: 10 Days large value Buy Up trade	Long	1. 150K value Buy Up greater than Sell Down by 20% for 10 days. 2. 50K-100K value Buy Up greater than Sell Down by 20% for 10 days. 3. Average volume(10) is above 1000000
Volume: 5 Days large value Buy Up trade	Long	1. 150K value Buy Up greater than Sell Down by 20% for 5 days. 2. 50K-100K value Buy Up greater than Sell Down by 20% for 5 days. 3. Average volume(10) is above 1000000
Volume: Consecutive Days Of Increasing Average Volume	Long	Average Volume(20) has been increasing over the last 2 weeks. Average volume(20) is above 100000
Williams %R: Bullish Williams %R	Long	1. Williams %R(26) between -80 and -100. 2. Average volume(5) is above 100,000.



MIECO CHIPBOARD BHD (5001.MY)

MIECO

Price updated at 16 Dec 2021 16:56

. 0 500	Change: +0.005	Volume: 34,311
Last: 0.500	Change (%): +1.01	Range: 0.475 - 0.525

TA Scanner Results based on historical data up to 16 Dec 2021

Condition	Signal	Explanation
Bollinger Band: Bullish Long Term Volatility Breakout and Trending	Long	Close price above upper bollinger band(33,1). Volume above average volume(50). Average volume(50) is above 300,000.
Bollinger Band: High Above Upper Bollinger Band	Neutral	High above upper bollinger band(20,2). Average volume(5) is above 100,000.
CCI: Bearish CCI Overbought And Reversing	Short	1. CCI(26) above 100 and CCI(26) 1 day ago increasing for the last 3 days. 2. CCI(26) below CCI(26) 1 day ago
DM: Bullish Directional Movement	Long	-DI(14) crossed below +DI(14)
Donchian Channels: High Above Upper Donchian Channels	Long	High crossed above the upper Donchian Channel(14,4)
Parabolic SAR: Bearish Parabolic SAR Reversal	Neutral	Parabolic SAR 1 day ago above close price 1 day ago for the last 5 days. Parabolic SAR below close price
RSI: Short Term RSI 50 Bullish Crossover	Long	RSI(20) crossed above 50 within the last 1 day and RSI(20) 1 day ago below 50 for the last 5 days. 2. Volume above average volume(125). Average volume(5) is above 100,000.
Volume: Consecutive Days Of Increasing Average Volume	Long	Average Volume(20) has been increasing over the last 2 weeks. Average volume(20) is above 100000
Williams %R: Bearish Williams %R	Short	1. Williams %R(26) between 0 and -20. 2. Average volume(5) is above 100,000.



VINVEST CAPITAL HOLDING BERHAD (0069.MY)

VINVEST

Price updated at 16 Dec 2021 16:50					
0 405	Change: -0.005	Volume: 171,292			
Last: 0.405	Change (%): -1.22	Range: 0.405 - 0.415			
TA Scanner Popults based on historical data up to 16 Dec 2021					

TA Scanner Results based on historical data up to 16 Dec 2021				
Condition	Signal	Explanation		
Historical Volatility: Decreasing Historical Volatility	Neutral	Historical Volatility(100,365) decreasing for the last 10 days		
MACD: Bullish MACD Crossover	Long	1. MACD(12,26) diff line crossed above the MACD(12,26) signal line. 2. MACD Histogram(12,26) is above 0.		
Volume: 10 Days large value Buy Up trade	Long	1. 150K value Buy Up greater than Sell Down by 20% for 10 days. 2. 50K-100K value Buy Up greater than Sell Down by 20% for 10 days. 3. Average volume(10) is above 1000000		
Volume: 5 Days large value Buy Up trade	Long	1. 150K value Buy Up greater than Sell Down by 20% for 5 days. 2. 50K-100K value Buy Up greater than Sell Down by 20% for 5 days. 3. Average volume(10) is above 1000000		
Williams %R: Bullish Williams %R	Long	1. Williams %R(26) between -80 and -100. 2. Average volume(5) is above 100,000.		



TOWER REITS (5111.MY)

TWRREIT

Price updated at 16 Dec 2021 15:56

Last: 0.585	\ F0F	Change: -	Volume: -
Last: L	J.585	Change (%): -	Range: 0.585 - 0.585

TA Scanner Results based on historical data up to 16 Dec 2021

Condition	Signal	Explanation
Bollinger Band: Low Below Lower Bollinger Band	Neutral	1. Low below lower bollinger band(20,2). 2. Average volume(5) is above 100,000.
Candlestick: Bullish Engulfing	Long	Bullish: Engulfing
Donchian Channels: High Above Upper Donchian Channels	Long	High crossed above the upper Donchian Channel(14,4)
MACD: Bullish MACD Crossover	Long	1. MACD(12,26) diff line crossed above the MACD(12,26) signal line. 2. MACD Histogram(12,26) is above 0.
Price: New 52 Week Low	Short	1. Stock reach a new 52 week low. 2. Average volume(30) is above 50000.
RSI: Short Term RSI 50 Bullish Crossover	Long	1. RSI(20) crossed above 50 within the last 1 day and RSI(20) 1 day ago below 50 for the last 5 days. 2. Volume above average volume(125). 3. Average volume(5) is above 100,000.



SIME DARBY PLANTATION **BERHAD (5285.MY)**

SIMEPLT

Price updated at 16 Dec 2021 16:59

Last: 3.560	Change: -0.050	Volume: 53,070
Last: 3.300	Change (%): -1.39	Range: 3.550 - 3.700

TA Scanner Results based on historical data up to 16 Dec 2021

Condition	Signal	Explanation
CCI: Bullish CCI Oversold And Reversing	Long	1. CCI(26) below -100 and CCI(26) 1 day ago decreasing for the last 3 days. 2. CCI(26) above CCI(26) 1 day ago
DM: Bearish Directional Movement	Short	-DI(14) crossed above +DI(14)
MACD: Bearish MACD Crossover	Short	MACD(12,26) diff line crossed below the MACD(12,26) signal line. MACD Histogram(12,26) is below 0.
Volume: 10 Days large value Buy Up trade	Long	1. 150K value Buy Up greater than Sell Down by 20% for 10 days. 2. 50K-100K value Buy Up greater than Sell Down by 20% for 10 days. 3. Average volume(10) is above 1000000
Volume: 5 Days large value Buy Up trade	Long	1. 150K value Buy Up greater than Sell Down by 20% for 5 days. 2. 50K-100K value Buy Up greater than Sell Down by 20% for 5 days. 3. Average volume(10) is above 1000000
Williams %R: Bullish Williams %R	Long	1. Williams %R(26) between -80 and -100. 2. Average volume(5) is above 100,000.



YTL POWER INTERNATIONAL BHD (6742.MY)

YTLPOWR

Price updated at 16 Dec 2021 16:59

. 0.630	Change: -0.005	Volume: 30,253
Last: 0.620	Change (%): -0.80	Range: 0.615 - 0.630

TA Scanner Results based on historical data up to 16 Dec 2021

Condition	Signal	Explanation
Candlestick: Bullish Engulfing	Long	Bullish: Engulfing
MACD: Bullish MACD Crossover	Long	MACD(12,26) diff line crossed above the MACD(12,26) signal line. MACD Histogram(12,26) is above 0.
Parabolic SAR: Bearish Parabolic SAR Reversal	Neutral	Parabolic SAR 1 day ago above close price 1 day ago for the last 5 days. Parabolic SAR below close price
Volume: 5 Days large value Buy Up trade	Long	1. 150K value Buy Up greater than Sell Down by 20% for 5 days. 2. 50K-100K value Buy Up greater than Sell Down by 20% for 5 days. 3. Average volume(10) is above 1000000
Volume: Consecutive Days Of Increasing Average Volume	Long	Average Volume(20) has been increasing over the last 2 weeks. Average volume(20) is above 100000

Disclaimer: The information on this page is provided as a service to readers. It does not constitute financial advice and/or any investment recommendations. Past performance is not indicative of future results. We assume no liability for damages resulting from or arising out of the use of such information. It would be best if you did your own research to make your personal investment decisions wisely or consult a licenced investment advisor.



ALLIANCE BANK MALAYSIA BERHAD (2488.MY)

Price updated at 16 Dec 2021 16:59

Last: 2.890	Change: +0.100	Volume: 24,226
Last: 2.090	Change (%): +3.58	Range: 2.790 - 2.900

TA Scanner Results based on historical data up to 16 Dec 2021

Condition	Signal	Explanation
Candlestick: Bullish Harami	Long	Bullish: Harami
Volume: 10 Days large value Buy Up trade	Long	1. 150K value Buy Up greater than Sell Down by 20% for 10 days. 2. 50K-100K value Buy Up greater than Sell Down by 20% for 10 days. 3. Average volume(10) is above 1000000
Volume: 5 Days large value Buy Up trade	Long	1. 150K value Buy Up greater than Sell Down by 20% for 5 days. 2. 50K-100K value Buy Up greater than Sell Down by 20% for 5 days. 3. Average volume(10) is above 1000000
Volume: Consecutive Days Of Increasing Average Volume	Long	Average Volume(20) has been increasing over the last 2 weeks. Average volume(20) is above 100000



EURO HOLDINGS BHD (7208.MY)

EURO

Price updated at 16 Dec 2021 16:58

Last: 0.485		Volume: 159,381
Last: 0.465	Change (%): -5.83	Range: 0.475 - 0.555

TA Scanner Results based on historical data up to 16 Dec 2021

Condition	Signal	Explanation
DM: Bullish Directional Movement	Long	-DI(14) crossed below +DI(14)
Donchian Channels: High Above Upper Donchian Channels	Long	High crossed above the upper Donchian Channel(14,4)
MA: Bullish Price Crossover	Long	Close price crossed above MA(40) within the last 1 day. Previous day close price is below the MA(10) for the last 5 days
MACD: Bullish MACD Crossover	Long	MACD(12,26) diff line crossed above the MACD(12,26) signal line. MACD Histogram(12,26) is above 0.
Williams %R: Bearish Williams %R	Short	1. Williams %R(26) between 0 and -20. 2. Average volume(5) is above 100,000.



PUNCAK NIAGA HOLDINGS BHD (6807.MY)

PUNCAK

Price updated at 16 Dec 2021 16:43

Last: 0.315	Change: -	Volume: 2,254		
Last: U.3 13	Change (%): -	Range: 0.310 - 0.315		

TA Scariner Results based of i	iistoricai uat	a up to 16 Dec 2021
Condition	Signal	Explanation
Candlestick: Bullish Engulfing	Long	Bullish: Engulfing
MACD: Bullish MACD Crossover	Long	1. MACD(12,26) diff line crossed above the MACD(12,26) signal line. 2. MACD Histogram(12,26) is above 0.
Stochastic: Fast Stochastic Buy Signal	Long	1. Fast Stochastic(15,5) %K crossed above 20. 2. Fast Stochastic(15,5) %K 1 day ago was below 20 for the last 5 days. 3. Average volume(30) is above 50000
Williams %R: Bullish Williams %R	Long	1. Williams %R(26) between -80 and -100. 2. Average volume(5) is above 100,000.



BTM RESOURCES BHD

Price updated at 16 Dec 2021 16:50

0 100	Change: +0.005	Volume: 2,873
Last: 0.190	Change (%): +2.70	Range: 0.185 - 0.195

TA Scanner Results based on historical data up to 16 Dec 2021

Condition	Signal	Explanation
DM: Bullish Directional Movement	Long	-DI(14) crossed below +DI(14)
MACD: Bullish MACD Crossover	Long	MACD(12,26) diff line crossed above the MACD(12,26) signal line. MACD Histogram(12,26) is above 0.
Parabolic SAR: Bearish Parabolic SAR Reversal	Neutral	Parabolic SAR 1 day ago above close price 1 day ago for the last 5 days. Parabolic SAR below close price
RSI: Short Term RSI 50 Bullish Crossover	Long	RSI(20) crossed above 50 within the last 1 day and RSI(20) 1 day ago below 50 for the last 5 days. 2. Volume above average volume(125). Average volume(5) is above 100,000.
Volume: Volume Spike	Long	1. Volume is more than 500% above average volume(10). 2. Volume above 200000. 3. Close price above 0.10

Insider Activity

Definition

Insider Activity shows the trades made by substantial shareholders or directors of the company. Purchases by the directors and company share buyback may indicate the share price is undervalued and brings confidence to the price trend of the share price.



ShareInvestor WebPro > Fundamental > Insider Trades > click Search tab > Select Bursa > **click Stock name** > scroll up and leave at <Select Counter> Type Date Range for Announcement Date > click Search

					res Afte
Effective Change Date	Stock Name	Buyer/ Seller Name [Classification]	/ (Sold) ['000]	Trade	
			Total	Total	% Held
06 Dec 2021 - 08 Dec 2021	3A	MR TEO KWEE HOCK [SSH]	-290	45,591	9.3
02 Dec 2021 - 02 Dec 2021 07 Dec 2021 - 07 Dec 2021	3A ABLEGLOB	MR TEO KWEE HOCK [SSH] MR NG KENG HOE (HUANG QINGHE) [DIR/CEO]	25	45,129 36,619	9.206
07 Dec 2021 - 07 Dec 2021	ABLEGLOB	MR NG KENG HOE (HUANG QINGHE) [SSH]	25	36,619	11.906
07 Dec 2021 - 07 Dec 2021	ABMB	EMPLOYEES PROVIDENT FUND BOARD [SSH]	-300	214,105	13.83
01 Dec 2021 - 01 Dec 2021	ABMB	EMPLOYEES PROVIDENT FUND BOARD [SSH]	-500	214,405	13.849
30 Nov 2021 - 30 Nov 2021	ABMB	EMPLOYEES PROVIDENT FUND BOARD [SSH]	-213	214,905	13.882
06 Dec 2021 - 06 Dec 2021	ACME	MR OOI KIAN CHUAN [SSH]	-3,300	53,006	17.224
06 Dec 2021 - 06 Dec 2021	ACME	MR TANG TIAM HOK [SSH]	-3,300	53,006	17.224
09 Dec 2021 - 09 Dec 2021	ADVCON	FOOK HUA HOLDINGS SDN. BHD. [SSH]	33,000	33,000	7.51
09 Dec 2021 - 09 Dec 2021	ADVCON	YAP YEE HUAT [SSH]	33,000	33,000	7.51
09 Dec 2021 - 09 Dec 2021	ADVCON	YAP HO HUAT [SSH]	33,000	33,000	7.51
09 Dec 2021 - 09 Dec 2021	ADVCON	YAP SOON HUAT [SSH]	33,000	33,000	7.51
09 Dec 2021 - 09 Dec 2021	ADVCON	YAP CHAI HUAT [SSH]	33,000	33,000	7.51
06 Dec 2021 - 07 Dec 2021	ADVPKG	MR PETER LING EE KONG [SSH]	8	2,008	10.508
06 Dec 2021 - 07 Dec 2021	ADVPKG	MR PETER LING EE KONG [DIR/CEO]	8	2,008	10.508
06 Dec 2021 - 07 Dec 2021	ADVPKG	MR ANDREW LING YEW CHUNG [DIR/CEO]	8	39	0.204
06 Dec 2021 - 06 Dec 2021	ADVPKG	MR PETER LING EE KONG [SSH]	3	2,000	10.466
02 Dec 2021 - 02 Dec 2021	ADVPKG	MR PETER LING EE KONG [DIR/CEO]	3	2,000	10.466
08 Dec 2021 - 08 Dec 2021	AEMULUS	MR YEOH CHEE KEONG [SSH]	-5,500	55,383	9.128
08 Dec 2021 - 08 Dec 2021	AEMULUS	MR YEOH CHEE KEONG [DIR/CEO]	-5,500	55,383	9.128
07 Dec 2021 - 08 Dec 2021	AEMULUS	MR NG SANG BENG [DIR/CEO]	-13,000	123,554	20.362
07 Dec 2021 - 08 Dec 2021	AEMULUS	MR NG SANG BENG [SSH]	-13,000	123,554	20.362
07 Dec 2021 - 08 Dec 2021	AEMULUS	AEMULUS VENTURE SDN BHD [SSH]	-4,000	36,953	6.09
07 Dec 2021 - 07 Dec 2021	AEMULUS	MR WONG SHEE KIAN [DIR/CEO]	-1,700	16,481	2.716
07 Dec 2021 - 07 Dec 2021	AEON	EMPLOYEES PROVIDENT FUND BOARD [SSH]	210	160,413	11.425
06 Dec 2021 - 06 Dec 2021	AEON	EMPLOYEES PROVIDENT FUND BOARD [SSH]	31	160,202	11.41
02 Dec 2021 - 02 Dec 2021	AEON	EMPLOYEES PROVIDENT FUND BOARD [SSH]	133	160,171	11.408
01 Dec 2021 - 01 Dec 2021	AEON	EMPLOYEES PROVIDENT FUND BOARD [SSH]	77	160,038	11.399
30 Nov 2021 - 30 Nov 2021	AEON	EMPLOYEES PROVIDENT FUND BOARD [SSH]	1,282	159,962	11.393
09 Dec 2021 - 09 Dec 2021	AIRPORT	KUMPULAN WANG PERSARAAN (DIPERBADANKAN) [SSH]	340	92,331	5.565
06 Dec 2021 - 06 Dec 2021	AIRPORT	EMPLOYEES PROVIDENT FUND BOARD [SSH]	14	254,590	15.344
02 Dec 2021 - 02 Dec 2021	AIRPORT	EMPLOYEES PROVIDENT FUND BOARD [SSH]	-150	254,576	15.343
06 Dec 2021 - 06 Dec 2021	AIRPORT	KUMPULAN WANG PERSARAAN (DIPERBADANKAN) [SSH]	292	91,991	5.544
01 Dec 2021 - 01 Dec 2021	AIRPORT	EMPLOYEES PROVIDENT FUND BOARD [SSH]	-150	254,726	15.352
30 Nov 2021 - 30 Nov 2021	AIRPORT	EMPLOYEES PROVIDENT FUND BOARD [SSH]	-150	254,876	15.361
09 Dec 2021 - 09 Dec 2021	AJIYA	YEO ANN SECK [DIR/CEO]	-546	43,382	14.87
09 Dec 2021 - 09 Dec 2021	AJIYA	MR YEO ANN SECK [SSH]	-546	43,382	14.87
07 Dec 2021 - 08 Dec 2021	ANCOM	MR LEE CHEUN WEI [SSH]	33	13,049	5.271
06 Dec 2021 - 08 Dec 2021	ANCOM	DATO SIEW KA WEI [DIR/CEO]	43	15,149	25.337
02 Dec 2021 - 02 Dec 2021	ANCOM	MR LEE CHEUN WEI [SSH]	20	13,016	5.272
02 Dec 2021 - 02 Dec 2021	ANNJOO	DATUK KAMARUDIN BIN MD ALI [DIR/CEO]	-30	50	0.009
02 Dec 2021 - 02 Dec 2021	APM	EMPLOYEES PROVIDENT FUND BOARD [SSH]	20	10,975	5.614
02 Dec 2021 - 02 Dec 2021	APM	DATO TAN HENG CHEW [DIR/CEO]	17	104,178	53.289
02 Dec 2021 - 02 Dec 2021	APM	DATO TAN HENG CHEW [SSH]	17	100,575	51.446
30 Nov 2021 - 30 Nov 2021	APM	EMPLOYEES PROVIDENT FUND BOARD [SSH]	5	10,955	5.604
02 Dec 2021 - 02 Dec 2021	ARANK	MR GAN CHOON SUN [DIR/CEO]	340	862	0.485
01 Dec 2021 - 01 Dec 2021	ARANK	MR GAN CHOON SUN [DIR/CEO]	340	1,200	16.706
01 Dec 2021 - 01 Dec 2021	AXIATA	EMPLOYEES PROVIDENT FUND BOARD [SSH]	-218	1,558,092	16.982
30 Nov 2021 - 30 Nov 2021	AXREIT	EMPLOYEES PROVIDENT FUND BOARD [SSH]	-500	225,294	15.575
09 Dec 2021 - 09 Dec 2021	BIG	MADAM LEE SHENG FUNG [SSH]	570	11,241	21.249
09 Dec 2021 - 09 Dec 2021	BIG	MADAM HOON NIN [SSH]	570	10,600	20.038
09 Dec 2021 - 09 Dec 2021	BIG	MADAM HOON NIN [SSH]	-485	10,030	18.961
09 Dec 2021 - 09 Dec 2021	BIG	PRISTINE CORPORATION SDN BHD [SSH]	570	8,859	16.746
07 Dec 2021 - 07 Dec 2021	BIMB	EMPLOYEES PROVIDENT FUND BOARD [SSH]	26	266,421	12.834
06 Dec 2021 - 06 Dec 2021	BIMB	EMPLOYEES PROVIDENT FUND BOARD [SSH]	164	266,395	12.833
02 Dec 2021 - 02 Dec 2021	BIMB	EMPLOYEES PROVIDENT FOND BOARD [SSH]	353	266,231	12.825
01 Dec 2021 - 01 Dec 2021	BIMB	EMPLOYEES PROVIDENT FUND BOARD [SSH]	1,111	265,878	12.808
30 Nov 2021 - 30 Nov 2021	BIMB	EMPLOYEES PROVIDENT FUND BOARD [SSH]	1,075	264,767	12.755
09 Dec 2021 - 09 Dec 2021	BINACOM	TAN SRI DATUK CHAM HAK LIM [DIR/CEO]	400	600	0.164
06 Dec 2021 - 06 Dec 2021	BJCORP	TAN SRI DATO' SERI VINCENT TAN CHEE YIOUN [DIR/CEO]	630	2,299,579	44.47
06 Dec 2021 - 06 Dec 2021 06 Dec 2021 - 06 Dec 2021	BJCORP	TAN SRI DATO' SERI VINCENT TAN CHEE YIOUN [DIR/CEO] TAN SRI DATO' SERI VINCENT TAN CHEE YIOUN [SSH]	630	2,299,579	44.47
					-
01 Dec 2021 - 01 Dec 2021	ВЈТОТО	TAN SRI DATO' SERI VINCENT TAN CHEE YIOUN [SSH]	454	669,073	49.86
01 Dec 2021 - 01 Dec 2021	ВЈТОТО	BERJAYA CORPORATION BERHAD [SSH]	329	653,583	48.706
01 Dec 2021 - 01 Dec 2021	ВЈТОТО	BERJAYA GROUP BERHAD [SSH]	329	619,717	46.183
01 Dec 2021 - 01 Dec 2021	ВЈТОТО	JUARA SEJATI SON BHD [SSH]	329	564,577	42.073
02 Dec 2021 - 02 Dec 2021	BOILERM	DR CHIA SONG KUN [SSH]	400	262,454	50.87
02 Dec 2021 - 02 Dec 2021	BOILERM	DR CHIA SONG KUN [DIR/CEO]	400	262,454	50.87
02 Dec 2021 - 02 Dec 2021	BOILERM	CBG (L) PTE LTD [SSH]	400	262,054	50.79
02 Dec 2021 - 02 Dec 2021	BOILERM	QL RESOURCES BERHAD [SSH] CBG (L) FOUNDATION (SSH)	400	262,054	50.79
02 Dec 2021 - 02 Dec 2021	BOILERM				50.79

02 Dec 2021 - 02 Dec 2021 BOILERM CBG (L) FOUNDATION [SSH]

			Bought	No. of Sha	res Aftei
Effective Change Date	Stock Name	Buyer/ Seller Name [Classification]	/ (Sold) ['000]	Trade	
			Total	Total	% Held
02 Dec 2021 - 02 Dec 2021 09 Dec 2021 - 09 Dec 2021	BONIA	QL GREEN RESOURCES SDN. BHD. [SSH]	139	262,054	50.79 72.348
09 Dec 2021 - 09 Dec 2021	BONIA	MR CHIANG SANG SEM [DIR/CEO] MR CHIANG SANG SEM [SSH]	89	145,416	65.766
09 Dec 2021 - 09 Dec 2021	BONIA	DATO' SRI CHIANG FONG TAT [DIR/CEO]	50	782	0.389
06 Dec 2021 - 08 Dec 2021	BONIA	MR CHIANG SANG SEM [DIR/CEO]	1,302	145,277	72.279
06 Dec 2021 - 08 Dec 2021	BONIA	MR CHIANG SANG SEM [SSH]	1,106	132,098	65.722
06 Dec 2021 - 08 Dec 2021	BONIA	DATO' SRI CHIANG FONG TAT [DIR/CEO]	147	733	0.364
10 Dec 2021 - 10 Dec 2021	BORNOIL	DATUK JOSEPH LEE YOK MIN @ AMBROSE [DIR/CEO]	300	164,989	2.258
09 Dec 2021 - 09 Dec 2021	BORNOIL	DATUK JOSEPH LEE YOK MIN @ AMBROSE [DIR/CEO]	500	164,689	2.264
08 Dec 2021 - 08 Dec 2021	BORNOIL	DATUK JOSEPH LEE YOK MIN @ AMBROSE [DIR/CEO]	150	164,189	2.257
07 Dec 2021 - 07 Dec 2021	BORNOIL	DATUK JOSEPH LEE YOK MIN @ AMBROSE [DIR/CEO]	100	164,039	2.258
06 Dec 2021 - 06 Dec 2021	BORNOIL	DATUK JOSEPH LEE YOK MIN @ AMBROSE [DIR/CEO]	100	163,939	2.257
07 Dec 2021 - 07 Dec 2021	BPURI	DATO' NEOH SOO KEAT [SSH]	6,000	110,381	6.929
07 Dec 2021 - 07 Dec 2021	BSTEAD	KUMPULAN WANG PERSARAAN (DIPERBADANKAN) [SSH]	-1,593	120,007	5.92
06 Dec 2021 - 06 Dec 2021	BSTEAD	KUMPULAN WANG PERSARAAN (DIPERBADANKAN) [SSH]	-580	121,600	6
06 Dec 2021 - 06 Dec 2021	BURSA	KUMPULAN WANG PERSARAAN (DIPERBADANKAN) [SSH]	18	90,807	11.221
02 Dec 2021 - 02 Dec 2021	CAELY	DATO' WIRA NG CHUN HAU [SSH]	305	66,587	25.865
02 Dec 2021 - 02 Dec 2021	CAELY	DATO' WIRA NG CHUN HAU [DIR/CEO]	305	66,587	25.865
02 Dec 2021 - 02 Dec 2021	CHGP	MR TAN CHEAN SUAN [SSH]	40	77,885	14.102
02 Dec 2021 - 02 Dec 2021 02 Dec 2021 - 02 Dec 2021	CHGP	DATUK SERI CHIAU BENG TEIK [SSH] MR CHIAU HAW CHOON [SSH]	4,500 4,500	242,300	55.117 55.117
02 Dec 2021 - 02 Dec 2021 02 Dec 2021 - 02 Dec 2021	CHGP	PP CHIN HIN REALTY SDN BHD [SSH]	4,500	242,300	55.117
02 Dec 2021 - 02 Dec 2021	CHGP	DATIN SERI WONG MEE LENG [SSH]	4,500	242,300	55.117
02 Dec 2021 - 02 Dec 2021 02 Dec 2021 - 02 Dec 2021	CHGP	DATIN SERI WONG MEE LENG [SSH] DATUK SERI CHIAU BENG TEIK [DIR/CEO]	4,500	242,300	55.117
02 Dec 2021 - 02 Dec 2021	CHGP	CHIN HIN GROUP BERHAD [SSH]	4,500	242,300	55.117
02 Dec 2021 - 02 Dec 2021	CHGP	MR CHIAU HAW CHOON [DIR/CEO]	4,500	242,300	55.117
02 Dec 2021 - 02 Dec 2021	CHGP	DIVINE INVENTIONS SDN BHD [SSH]	4,500	242,300	55.117
07 Dec 2021 - 07 Dec 2021	CIMB	EMPLOYEES PROVIDENT FUND BOARD [SSH]	604	1,537,132	15.04
06 Dec 2021 - 06 Dec 2021	CIMB	EMPLOYEES PROVIDENT FUND BOARD [SSH]	1,193	1,536,527	15.03
02 Dec 2021 - 02 Dec 2021	CIMB	EMPLOYEES PROVIDENT FUND BOARD [SSH]	4,653	1,535,334	15.02
06 Dec 2021 - 06 Dec 2021	CIMB	KUMPULAN WANG PERSARAAN (DIPERBADANKAN) [SSH]	-69	689,343	6.75
01 Dec 2021 - 01 Dec 2021	CIMB	EMPLOYEES PROVIDENT FUND BOARD [SSH]	3,722	1,530,681	14.98
02 Dec 2021 - 02 Dec 2021	CIMB	KUMPULAN WANG PERSARAAN (DIPERBADANKAN) [SSH]	-250	689,412	6.75
30 Nov 2021 - 30 Nov 2021	CIMB	EMPLOYEES PROVIDENT FUND BOARD [SSH]	5,321	1,526,959	14.94
08 Dec 2021 - 08 Dec 2021	CLOUD	MR ONG CHANG JEH [DIR/CEO]	-12,381	236,161	28.412
08 Dec 2021 - 08 Dec 2021	CLOUD	MR ONG CHANG JEH [SSH]	-12,381	236,161	28.412
06 Dec 2021 - 06 Dec 2021	COCOLND	MR LAU KIM CHEW [DIR/CEO]	-50	1,207	0.269
09 Dec 2021 - 09 Dec 2021	CRG	DATO' SRI CHIANG FONG YEE [DIR/CEO]	77	249,739	30.998
09 Dec 2021 - 09 Dec 2021	CRG	DATO' SRI CHIANG FONG YEE [SSH]	77	176,100	21.858
07 Dec 2021 - 08 Dec 2021	CRG	DATO' SRI CHIANG FONG YEE [DIR/CEO]	51	249,662	30.989
07 Dec 2021 - 08 Dec 2021	CRG	DATO' SRI CHIANG FONG YEE [SSH]	51	176,023	21.849
02 Dec 2021 - 06 Dec 2021	DATAPRP	ENCIK NOR ADHA BIN YAHYA [DIR/CEO]	100	1,404	0.21
01 Dec 2021 - 02 Dec 2021	DATAPRP	TAN SRI MUHAMMAD IKMAL OPAT BIN ABDULLAH [SSH]	-6,125	224,230	33.46
01 Dec 2021 - 02 Dec 2021	DATAPRP	WARDAH COMMUNICATION SDN BHD [SSH]	-6,125	223,930	33.42
01 Dec 2021 - 02 Dec 2021	DATAPRP	WIDAD BUSINESS GROUP SDN BHD [SSH]	-6,125	223,930	33.42
09 Dec 2021 - 09 Dec 2021	DBHD	JOHOR CORPORATION [SSH]	338	259,986	81.659
09 Dec 2021 - 09 Dec 2021	DBHD	JLAND GROUP SDN. BHD. (FORMERLY KNOWN AS ABSOLUTE AMBIENT SDN. BHD.) [SSH]	338	216,022	67.851
08 Dec 2021 - 08 Dec 2021	DBHD	JOHOR CORPORATION [SSH]	281	259,648	81.553
08 Dec 2021 - 08 Dec 2021	DBHD	JLAND GROUP SDN. BHD. (FORMERLY KNOWN AS ABSOLUTE AMBIENT SDN.	281	215,684	67.744
07.0 2024 - 07.0	DRUE	BHD.) [SSH]	165	250.255	04.000
07 Dec 2021 - 07 Dec 2021 07 Dec 2021 - 07 Dec 2021	DBHD	JOHOR CORPORATION [SSH]	165	259,367	81.465
07 Dec 2021 - 07 Dec 2021	DBHD	JLAND GROUP SDN. BHD. (FORMERLY KNOWN AS ABSOLUTE AMBIENT SDN. BHD.) [SSH]	165	215,403	67.656
06 Dec 2021 - 06 Dec 2021	DBHD	JOHOR CORPORATION [SSH]	714	259,202	81.413
	DBHD	JLAND GROUP SDN. BHD. (FORMERLY KNOWN AS ABSOLUTE AMBIENT SDN.	714	215,238	67.604
06 Dec 2021 - 06 Dec 2021	DBIID		714		
		BHD.) [SSH]		252 400	04.400
02 Dec 2021 - 02 Dec 2021	DBHD	BHD.) [SSH] JOHOR CORPORATION [SSH]	335	258,488	81.189
		BHD.) [SSH]		258,488 214,524	81.189 67.38
02 Dec 2021 - 02 Dec 2021	DBHD	BHD.) [SSH] JOHOR CORPORATION [SSH] JLAND GROUP SDN. BHD. (FORMERLY KNOWN AS ABSOLUTE AMBIENT SDN.	335		
02 Dec 2021 - 02 Dec 2021 02 Dec 2021 - 02 Dec 2021	DBHD DBHD	BHD.) [SSH] JOHOR CORPORATION [SSH] JLAND GROUP SDN. BHD. (FORMERLY KNOWN AS ABSOLUTE AMBIENT SDN. BHD.) [SSH]	335 335	214,524	67.38
02 Dec 2021 - 02 Dec 2021 02 Dec 2021 - 02 Dec 2021 07 Dec 2021 - 07 Dec 2021	DBHD DBHD DIALOG	BHD.) [SSH] JOHOR CORPORATION [SSH] JLAND GROUP SDN. BHD. (FORMERLY KNOWN AS ABSOLUTE AMBIENT SDN. BHD.) [SSH] EMPLOYEES PROVIDENT FUND BOARD [SSH]	335 335 941	214,524 720,083	67.38 12.76
02 Dec 2021 - 02 Dec 2021 02 Dec 2021 - 02 Dec 2021 07 Dec 2021 - 07 Dec 2021 06 Dec 2021 - 06 Dec 2021	DBHD DBHD DIALOG DIALOG	BHD.) [SSH] JOHOR CORPORATION [SSH] JLAND GROUP SDN. BHD. (FORMERLY KNOWN AS ABSOLUTE AMBIENT SDN. BHD.) [SSH] EMPLOYEES PROVIDENT FUND BOARD [SSH] EMPLOYEES PROVIDENT FUND BOARD [SSH]	335 335 941 1,500	214,524 720,083 719,142	67.38 12.76 12.74
02 Dec 2021 - 02 Dec 2021 02 Dec 2021 - 02 Dec 2021 07 Dec 2021 - 07 Dec 2021 06 Dec 2021 - 06 Dec 2021 02 Dec 2021 - 02 Dec 2021	DBHD DBHD DIALOG DIALOG DIALOG	BHD.) [SSH] JOHOR CORPORATION [SSH] JLAND GROUP SDN. BHD. (FORMERLY KNOWN AS ABSOLUTE AMBIENT SDN. BHD.) [SSH] EMPLOYEES PROVIDENT FUND BOARD [SSH] EMPLOYEES PROVIDENT FUND BOARD [SSH] EMPLOYEES PROVIDENT FUND BOARD [SSH]	335 335 941 1,500 536	214,524 720,083 719,142 717,642	67.38 12.76 12.74 12.72
02 Dec 2021 - 02 Dec 2021 02 Dec 2021 - 02 Dec 2021 07 Dec 2021 - 07 Dec 2021 06 Dec 2021 - 06 Dec 2021 02 Dec 2021 - 02 Dec 2021 01 Dec 2021 - 01 Dec 2021	DBHD DBHD DIALOG DIALOG DIALOG DIALOG	BHD.) [SSH] JOHOR CORPORATION [SSH] JIAND GROUP SDN. BHD. (FORMERLY KNOWN AS ABSOLUTE AMBIENT SDN. BHD.) [SSH] EMPLOYEES PROVIDENT FUND BOARD [SSH]	335 335 941 1,500 536 1,000	214,524 720,083 719,142 717,642 717,106	67.38 12.76 12.74 12.72 12.71 12.69
02 Dec 2021 - 02 Dec 2021 02 Dec 2021 - 02 Dec 2021 07 Dec 2021 - 07 Dec 2021 06 Dec 2021 - 06 Dec 2021 02 Dec 2021 - 02 Dec 2021 01 Dec 2021 - 01 Dec 2021 30 Nov 2021 - 30 Nov 2021	DBHD DBHD DIALOG DIALOG DIALOG DIALOG DIALOG DIALOG DIALOG	BHD,) [SSH] JOHOR CORPORATION [SSH] JLAND GROUP SDN. BHD. (FORMERLY KNOWN AS ABSOLUTE AMBIENT SDN. BHD.) [SSH] EMPLOYEES PROVIDENT FUND BOARD [SSH]	335 335 941 1,500 536 1,000	214,524 720,083 719,142 717,642 717,106 716,106	67.38 12.76 12.74 12.72 12.71 12.69 23.207
02 Dec 2021 - 02 Dec 2021 02 Dec 2021 - 02 Dec 2021 07 Dec 2021 - 07 Dec 2021 06 Dec 2021 - 06 Dec 2021 02 Dec 2021 - 02 Dec 2021 01 Dec 2021 - 01 Dec 2021 30 Nov 2021 - 30 Nov 2021 07 Dec 2021 - 07 Dec 2021	DBHD DIALOG DIALOG DIALOG DIALOG DIALOG DIALOG DIALOG DIALOG DIALOG	BHD.) [SSH] JOHOR CORPORATION [SSH] JLAND GROUP SDN. BHD. (FORMERLY KNOWN AS ABSOLUTE AMBIENT SDN. BHD.) [SSH] EMPLOYEES PROVIDENT FUND BOARD [SSH] AT SYSTEMATIZATION BERHAD [SSH]	335 335 941 1,500 536 1,000 1,000 751	720,083 719,142 717,642 717,106 716,106 81,951	67.38 12.76 12.74 12.72 12.71 12.69 23.207 43.465
02 Dec 2021 - 02 Dec 2021 02 Dec 2021 - 02 Dec 2021 07 Dec 2021 - 07 Dec 2021 06 Dec 2021 - 06 Dec 2021 02 Dec 2021 - 02 Dec 2021 01 Dec 2021 - 01 Dec 2021 30 Nov 2021 - 30 Nov 2021 07 Dec 2021 - 07 Dec 2021 08 Dec 2021 - 08 Dec 2021	DBHD DBHD DIALOG DIALOG DIALOG DIALOG DIALOG DIALOG DIALOG DIALOG DOUNCE DOLMITE	BHD.) [SSH] JOHOR CORPORATION [SSH] JLAND GROUP SDN. BHD. (FORMERLY KNOWN AS ABSOLUTE AMBIENT SDN. BHD.) [SSH] EMPLOYEES PROVIDENT FUND BOARD [SSH] AT SYSTEMATIZATION BERHAD [SSH] MR HUANG JEN SOONG [DIR/CEO]	335 335 941 1,500 536 1,000 1,000 751 698	214,524 720,083 719,142 717,642 717,106 716,106 81,951 256,783	67.38 12.76 12.74 12.72 12.71 12.69 23.207 43.465
02 Dec 2021 - 02 Dec 2021 02 Dec 2021 - 02 Dec 2021 07 Dec 2021 - 07 Dec 2021 06 Dec 2021 - 06 Dec 2021 02 Dec 2021 - 02 Dec 2021 01 Dec 2021 - 01 Dec 2021 30 Nov 2021 - 30 Nov 2021 07 Dec 2021 - 07 Dec 2021 08 Dec 2021 - 08 Dec 2021	DBHD DBHD DIALOG DIALOG DIALOG DIALOG DIALOG DIALOG DIALOG DIALOG DOLOG	BHD.) [SSH] JOHOR CORPORATION [SSH] JLAND GROUP SDN. BHD. (FORMERLY KNOWN AS ABSOLUTE AMBIENT SDN. BHD.) [SSH] EMPLOYEES PROVIDENT FUND BOARD [SSH] AT SYSTEMATIZATION BERHAD [SSH] MR HUANG JEN SOONG [DIR/CEO] MR HUANG JEN SOONG [SSH]	335 335 941 1,500 536 1,000 1,000 751 698 698	214,524 720,083 719,142 717,642 717,106 716,106 81,951 256,783 256,783	67.38 12.76 12.74 12.72 12.71
02 Dec 2021 - 02 Dec 2021 02 Dec 2021 - 02 Dec 2021 07 Dec 2021 - 07 Dec 2021 06 Dec 2021 - 06 Dec 2021 02 Dec 2021 - 02 Dec 2021 01 Dec 2021 - 01 Dec 2021 30 Nov 2021 - 30 Nov 2021 07 Dec 2021 - 07 Dec 2021 08 Dec 2021 - 08 Dec 2021 08 Dec 2021 - 08 Dec 2021 08 Dec 2021 - 08 Dec 2021	DBHD DBHD DIALOG DIALOG DIALOG DIALOG DIALOG DIALOG DIALOG DOLOG D	BHD.) [SSH] JOHOR CORPORATION [SSH] JLAND GROUP SDN. BHD. (FORMERLY KNOWN AS ABSOLUTE AMBIENT SDN. BHD.) [SSH] EMPLOYEES PROVIDENT FUND BOARD [SSH] AT SYSTEMATIZATION BERHAD [SSH] MR HUANG JEN SOONG [DIR/CEO] MR HUANG JEN SOONG [SSH] MADAM YAP KOON WAH [SSH]	335 335 941 1,500 536 1,000 1,000 751 698 698 698	214,524 720,083 719,142 717,642 717,106 716,106 81,951 256,783 256,783 151,164	67.38 12.76 12.74 12.72 12.71 12.69 23.207 43.465 43.465 25.587
02 Dec 2021 - 02 Dec 2021 02 Dec 2021 - 02 Dec 2021 07 Dec 2021 - 07 Dec 2021 06 Dec 2021 - 06 Dec 2021 02 Dec 2021 - 02 Dec 2021 01 Dec 2021 - 01 Dec 2021 30 Nov 2021 - 30 Nov 2021 07 Dec 2021 - 07 Dec 2021 08 Dec 2021 - 08 Dec 2021 08 Dec 2021 - 08 Dec 2021 08 Dec 2021 - 08 Dec 2021	DBHD DBHD DIALOG DIALOG DIALOG DIALOG DIALOG DIALOG DIALOG DOLALOG DOLMITE DOLMITE DOLMITE DOLMITE	BHD.) [SSH] JOHOR CORPORATION [SSH] JLAND GROUP SDN. BHD. (FORMERLY KNOWN AS ABSOLUTE AMBIENT SDN. BHD.) [SSH] EMPLOYEES PROVIDENT FUND BOARD [SSH] AT SYSTEMATIZATION BERHAD [SSH] MR HUANG JEN SOONG [DIR/CEO] MR HUANG JEN SOONG [SSH] MADAM YAP KOON WAH [SSH] BONG SIN CONSTRUCTION COMPANY SDN BERHAD [SSH]	335 335 941 1,500 536 1,000 1,000 751 698 698 698	214,524 720,083 719,142 717,642 717,106 716,106 81,951 256,783 256,783 151,164 150,764	67.38 12.76 12.74 12.72 12.71 12.69 23.207 43.465 43.465 25.587 25.519

Disclaimer: The Information in Insider Activity is extracted from www.shareinvestor.com/fundamental/insider.trades. The information on this page is provided as a service to readers. It does not constitute financial advice and/or any investment recommendations. We assume no liability for damages resulting from or arising out of the use of such information. Whilst every effort is made to ensure accuracy, the information presented is not the official record of shareholder filings. Readers are advised to read the original filings on the Bursa Malaysia





Effective Change Date	cember - 11 I	December 2021	Bought / (Sold)	No. of Sha	res Afte
Effective Change Date	Stock Name	Buyer/ Seller Name [Classification]	[000]	Trade	['000]
02 Dec 2021 - 02 Dec 2021	DPIH	MR FONG YOO KAW @ FONG YEE KOW [DIR/CEO]	Total 100	Total 700	% Held
07 Dec 2021 - 07 Dec 2021	DRBHCOM	EMPLOYEES PROVIDENT FUND BOARD [SSH]	-244	203,012	10.501
06 Dec 2021 - 06 Dec 2021 02 Dec 2021 - 02 Dec 2021	DRBHCOM	EMPLOYEES PROVIDENT FUND BOARD [SSH] EMPLOYEES PROVIDENT FUND BOARD [SSH]	500	203,301	10.516
01 Dec 2021 - 01 Dec 2021	DRBHCOM	EMPLOYEES PROVIDENT FUND BOARD [SSH]	480	202,301	10.464
30 Nov 2021 - 30 Nov 2021	DRBHCOM	EMPLOYEES PROVIDENT FUND BOARD [SSH] URUSHARTA JAMAAH SDN. BHD. [SSH]	368	201,821	10.44
07 Dec 2021 - 07 Dec 2021 02 Dec 2021 - 02 Dec 2021	DSONIC	MR CHEW BEN BEN [SSH]	-2,200	247,676 437,353	8.628 15.236
01 Dec 2021 - 02 Dec 2021	DSONIC	DATO' HAJI RAZALI BIN MOHD YUSOF [SSH]	-4,204	421,860	14.696
01 Dec 2021 - 03 Dec 2021 07 Dec 2021 - 08 Dec 2021	DSONIC	DATO' HAJI RAZALI BIN MOHD YUSOF [SSH] WONG SER YIAN [SSH]	-4,204 -10	421,860 26,698	14.696 5.05
06 Dec 2021 - 06 Dec 2021	DUFU	WU MAO-YUAN [DIR/CEO]	50	18,949	3.584
06 Dec 2021 - 08 Dec 2021	ECOFIRS	MR TAN YOU TIONG [SSH]	-5,000	209,294	18.96
06 Dec 2021 - 08 Dec 2021 06 Dec 2021 - 06 Dec 2021	ECOFIRS ECOFIRS	ASPIREWELL SDN BHD [SSH] DATO' TIONG KWING HEE [DIR/CEO]	-5,000 -50	105,000	9.512
06 Dec 2021 - 06 Dec 2021	ECOFIRS	DATO' TIONG KWING HEE [SSH]	-50	122,961	11.139
02 Dec 2021 - 02 Dec 2021 02 Dec 2021 - 02 Dec 2021	ECOFIRS ECOFIRS	DATO' TIONG KWING HEE [SSH] DATO' TIONG KWING HEE [DIR/CEO]	-212 -212	123,011	11.144
09 Dec 2021 - 09 Dec 2021	EIG	MR RODERICK CHIENG NGEE KAI [DIR/CEO]	15	164,151	69.21
09 Dec 2021 - 09 Dec 2021	EIG	MR RODERICK CHIENG NGEE KAI [SSH]	15	164,136	69.21
09 Dec 2021 - 09 Dec 2021 09 Dec 2021 - 09 Dec 2021	EIG	MR BRIAN CHIENG NGEE WEN [SSH] MR BRIAN CHIENG NGEE WEN [DIR/CEO]	15	163,649 163,649	68.99
09 Dec 2021 - 09 Dec 2021	EIG	MISS JANET CHIENG LING MIN [DIR/CEO]	15	161,771	68.2
09 Dec 2021 - 09 Dec 2021	EIG	MISS JANET CHIENG LING MIN [SSH]	15	161,756	68.2
09 Dec 2021 - 09 Dec 2021 09 Dec 2021 - 09 Dec 2021	EIG	MR CHIENG ING HUONG [DIR/CEO] MR CHIENG ING HUONG [SSH]	15	161,451 161,451	68.07
09 Dec 2021 - 09 Dec 2021	EIG	PROVIDENCE CAPITAL SDN BHD [SSH]	15	161,451	68.07
06 Dec 2021 - 06 Dec 2021	EIG	MR RODERICK CHIENG NGEE KAI [DIR/CEO]	40	164,136	69.2
06 Dec 2021 - 06 Dec 2021 06 Dec 2021 - 06 Dec 2021	EIG	MR RODERICK CHIENG NGEE KAI [SSH] MR BRIAN CHIENG NGEE WEN [SSH]	40	164,136 163,634	69.2 68.99
06 Dec 2021 - 06 Dec 2021	EIG	MR BRIAN CHIENG NGEE WEN [DIR/CEO]	40	163,634	68.99
06 Dec 2021 - 06 Dec 2021	EIG	MISS JANET CHIENG LING MIN [DIR/CEO]	40	161,756	68.19
06 Dec 2021 - 06 Dec 2021 06 Dec 2021 - 06 Dec 2021	EIG	MISS JANET CHIENG LING MIN [SSH] PROVIDENCE CAPITAL SDN BHD [SSH]	40	161,756 161,436	68.19
06 Dec 2021 - 06 Dec 2021	EIG	MR CHIENG ING HUONG [DIR/CEO]	40	161,436	68.06
06 Dec 2021 - 06 Dec 2021	EIG	MR CHIENG ING HUONG [SSH]	40	161,436	68.06
02 Dec 2021 - 02 Dec 2021 02 Dec 2021 - 02 Dec 2021	EIG	MR RODERICK CHIENG NGEE KAI [SSH] MR RODERICK CHIENG NGEE KAI [DIR/CEO]	10	164,096 164,096	69.18
02 Dec 2021 - 02 Dec 2021	EIG	MR BRIAN CHIENG NGEE WEN [DIR/CEO]	10	163,594	68.97
02 Dec 2021 - 02 Dec 2021 02 Dec 2021 - 02 Dec 2021	EIG	MR BRIAN CHIENG NGEE WEN [SSH]	10	163,594	68.97 68.17
02 Dec 2021 - 02 Dec 2021 02 Dec 2021 - 02 Dec 2021	EIG	MISS JANET CHIENG LING MIN [DIR/CEO] MISS JANET CHIENG LING MIN [SSH]	10	161,716 161,716	68.17
02 Dec 2021 - 02 Dec 2021	EIG	MR CHIENG ING HUONG [DIR/CEO]	10	161,396	68.04
02 Dec 2021 - 02 Dec 2021	EIG	MR CHIENG ING HUONG [SSH]	10	161,396	68.04
02 Dec 2021 - 02 Dec 2021 06 Dec 2021 - 06 Dec 2021	ELKDESA	PROVIDENCE CAPITAL SDN BHD [SSH] ZHONGXIN RESOURCES SDN BHD [SSH]	-8,880	161,396 105,720	68.04 35.525
07 Dec 2021 - 07 Dec 2021	EMETALL	DATO' GOH CHENG HUAT [DIR/CEO]	60	116,800	57.336
07 Dec 2021 - 07 Dec 2021	EMETALL	DATIN TAN PAK SAY [SSH]	60	116,800	57.336
07 Dec 2021 - 07 Dec 2021 06 Dec 2021 - 06 Dec 2021	EMETALL ENGKAH	DATO' GOH CHENG HUAT [SSH] MR EWE ENG KAH [SSH]	36	116,800 53,534	57.336 45.32
06 Dec 2021 - 06 Dec 2021	ENGKAH	MR EWE ENG KAH [DIR/CEO]	36	53,534	45.32
06 Dec 2021 - 06 Dec 2021	ENGKAH	MADAM NEOH LAY HWA [SSH]	36	53,534	45.32
02 Dec 2021 - 02 Dec 2021 02 Dec 2021 - 02 Dec 2021	ENGKAH	MADAM NEOH LAY HWA [SSH] MR EWE ENG KAH [SSH]	20	53,498 53,498	45.29 45.29
02 Dec 2021 - 02 Dec 2021	ENGKAH	MR EWE ENG KAH [DIR/CEO]	20	53,498	45.29
06 Dec 2021 - 08 Dec 2021 06 Dec 2021 - 08 Dec 2021	ENGTEX	DATIN YAP SENG KUAN [DIR/CEO] DATO' NG HOOK [SSH]	420	115,985 115,985	26.65
06 Dec 2021 - 08 Dec 2021	ENGTEX	DATIN YAP SENG KUAN [SSH]	420	115,985	26.65
06 Dec 2021 - 08 Dec 2021	ENGTEX	DATO' NG HOOK [DIR/CEO]	420	115,985	26.65
02 Dec 2021 - 02 Dec 2021 02 Dec 2021 - 02 Dec 2021	ENGTEX-WB	DATIN YAP SENG KUAN [DIR/CEO] DATIN YAP SENG KUAN [SSH]	211	38,577 38,577	35.364 35.364
02 Dec 2021 - 02 Dec 2021	ENGTEX-WB	DATO' NG HOOK [DIR/CEO]	211	38,577	35.364
02 Dec 2021 - 02 Dec 2021	ENGTEX-WB	DATO' NG HOOK [SSH]	211	38,577	35.364
06 Dec 2021 - 09 Dec 2021 08 Dec 2021 - 08 Dec 2021	ESAFE F&N	MR CHEAH EU LEE [DIR/CEO] GOLDEN CAPITAL (SINGAPORE) LIMITED [SSH]	203,471	1,640 203,471	0.682 55.47
09 Dec 2021 - 09 Dec 2021	FAJAR	DATUK SERI LAU KUAN KAM [DIR/CEO]	300	33,857	4.565
06 Dec 2021 - 08 Dec 2021	FGV	FEDERAL LAND DEVELOPMENT AUTHORITY (FELDA) [SSH]	796	2,909,132	79.743
30 Nov 2021 - 02 Dec 2021 07 Dec 2021 - 07 Dec 2021	FGV FLBHD	FEDERAL LAND DEVELOPMENT AUTHORITY (FELDA) [SSH] MR LIN HAO YU [SSH]	550 12	2,908,336 8,583	79.721 8.681
	FLBHD	MR LIN HAO YU [DIR/CEO]			
07 Dec 2021 - 07 Dec 2021	TEDITO	mit cutting to (pin co)	12	8,583	8.681
06 Dec 2021 - 06 Dec 2021	FM	MR YANG HENG LAM [DIR/CEO]	12 15	104,565	18.724
06 Dec 2021 - 06 Dec 2021 06 Dec 2021 - 06 Dec 2021			12		_
06 Dec 2021 - 06 Dec 2021 06 Dec 2021 - 06 Dec 2021 29 Nov 2021 - 29 Nov 2021 09 Dec 2021 - 09 Dec 2021	FM FM FM GAMUDA	MR YANG HENG LAM [DIR/CEO] MR YANG HENG LAM [SSH] MR ONG LOOI CHAI [DIR/CEO] KUMPULAN WANG PERSARAAN (DIPERBADANKAN) [KWAP] [SSH]	12 15 15 20 125	104,565 104,565 9,988 208,715	18.724 18.724 1.788 8.3
06 Dec 2021 - 06 Dec 2021 06 Dec 2021 - 06 Dec 2021 29 Nov 2021 - 29 Nov 2021 09 Dec 2021 - 09 Dec 2021 06 Dec 2021 - 06 Dec 2021	FM FM FM GAMUDA GAMUDA	MR YANG HENG LAM [DIR/CEO] MR YANG HENG LAM [SSH] MR ONG LOOI CHAI [DIR/CEO] KUMPULAN WANG PERSARAAN (DIPERBADANKAN) [KWAP] [SSH] KUMPULAN WANG PERSARAAN (DIPERBADANKAN) [KWAP] [SSH]	12 15 15 20 125 616	104,565 104,565 9,988 208,715 208,590	18.724 18.724 1.788 8.3 8.3
06 Dec 2021 - 06 Dec 2021 06 Dec 2021 - 06 Dec 2021 29 Nov 2021 - 29 Nov 2021 09 Dec 2021 - 09 Dec 2021 06 Dec 2021 - 06 Dec 2021 09 Dec 2021 - 09 Dec 2021	FM FM FM GAMUDA	MR YANG HENG LAM [DIR/CEO] MR YANG HENG LAM [SSH] MR ONG LOOI CHAI [DIR/CEO] KUMPULAN WANG PERSARAAN (DIPERBADANKAN) [KWAP] [SSH]	12 15 15 20 125	104,565 104,565 9,988 208,715	18.724 18.724 1.788 8.3
06 Dec 2021 - 06 Dec 2021 06 Dec 2021 - 06 Dec 2021 29 Nov 2021 - 29 Nov 2021 09 Dec 2021 - 09 Dec 2021 06 Dec 2021 - 06 Dec 2021 09 Dec 2021 - 09 Dec 2021 07 Dec 2021 - 07 Dec 2021 06 Dec 2021 - 07 Dec 2021	FM FM GAMUDA GAMUDA GBGAQRS GBGAQRS GBGAQRS	MR YANG HENG LAM [DIR/CEO] MR YANG HENG LAM [SSH] MR ONG LOOI CHAI [DIR/CEO] KUMPULAN WANG PERSARAAN (DIPERBADANKAN) [KWAP] [SSH] KUMPULAN WANG PERSARAAN (DIPERBADANKAN) [KWAP] [SSH] DATUK KAMARUDIN BIN MD. ALI [DIR/CEO] EMPLOYEES PROVIDENT FUND BOARD [SSH] EMPLOYEES PROVIDENT FUND BOARD [SSH]	12 15 15 20 125 616 50 283 660	104,565 104,565 9,988 208,715 208,590 484 41,541 41,257	18.724 18.724 1.788 8.3 8.3 0.089 7.653 7.601
07 Dec 2021 - 07 Dec 2021 06 Dec 2021 - 06 Dec 2021 06 Dec 2021 - 06 Dec 2021 29 Nov 2021 - 29 Nov 2021 29 Nov 2021 - 29 Nov 2021 06 Dec 2021 - 06 Dec 2021 06 Dec 2021 - 09 Dec 2021 09 Dec 2021 - 09 Dec 2021 07 Dec 2021 - 06 Dec 2021 00 Dec 2021 - 06 Dec 2021	FM FM GAMUDA GAMUDA GBGAQRS GBGAQRS	MR YANG HENG LAM [DIR/CEO] MR YANG HENG LAM [SSH] MR ONG LOOI CHAI [DIR/CEO] KUMPULAN WANG PERSARAAN (DIPERBADANKAN) [KWAP] [SSH] KUMPULAN WANG PERSARAAN (DIPERBADANKAN) [KWAP] [SSH] DATUK KAMARUDIN BIN MD. ALI [DIR/CEO] EMPLOYEES PROVIDENT FUND BOARD [SSH]	12 15 15 20 125 616 50 283	104,565 104,565 9,988 208,715 208,590 484 41,541	18.724 18.724 1.788 8.3 8.3 0.089 7.653
06 Dec 2021 - 06 Dec 2021 06 Dec 2021 - 06 Dec 2021 29 Nov 2021 - 29 Nov 2021 09 Dec 2021 - 09 Dec 2021 06 Dec 2021 - 06 Dec 2021 09 Dec 2021 - 06 Dec 2021 09 Dec 2021 - 07 Dec 2021 07 Dec 2021 - 06 Dec 2021 06 Dec 2021 - 07 Dec 2021 06 Dec 2021 - 06 Dec 2021 07 Dec 2021 - 07 Dec 2021	FM FM GAMUDA GAMUDA GBGAQRS GBGAQRS GBGAQRS GBGAQRS GDEX	MR YANG HENG LAM [DIR/CEO] MR YANG HENG LAM [SSH] MR ONG LOOI CHAI [DIR/CEO] KUMPULAN WANG PERSARAAN (DIPERBADANKAN) [KWAP] [SSH] KUMPULAN WANG PERSARAAN (DIPERBADANKAN) [KWAP] [SSH] DATUK KAMARUDIN BIN MD. ALI [DIR/CEO] EMPLOYEES PROVIDENT FUND BOARD [SSH] EMPLOYEES PROVIDENT FUND BOARD [SSH] MR TEONG TECK LEAN [DIR/CEO]	12 15 15 20 125 616 50 283 660 3,500	104,565 104,565 9,988 208,715 208,590 484 41,541 41,257 372,700	18.724 18.724 1.788 8.3 8.3 0.089 7.653 7.601 52.945
06 Dec 2021 - 06 Dec 2021 06 Dec 2021 - 06 Dec 2021 29 Nov 2021 - 29 Nov 2021 09 Dec 2021 - 09 Dec 2021 06 Dec 2021 - 06 Dec 2021 09 Dec 2021 - 06 Dec 2021 09 Dec 2021 - 09 Dec 2021 07 Dec 2021 - 07 Dec 2021 06 Dec 2021 - 06 Dec 2021 07 Dec 2021 - 07 Dec 2021 06 Dec 2021 - 07 Dec 2021 06 Dec 2021 - 06 Dec 2021 06 Dec 2021 - 06 Dec 2021	FM FM GAMUDA GAMUDA GBGAQRS GBGAQRS GBGAQRS GBGACRS GDEX GENETEC GENETEC GENM	MR YANG HENG LAM [DIR/CEO] MR YANG HENG LAM [SSH] MR ONG LOOI CHAI [DIR/CEO] KUMPULAN WANG PERSARAAN (DIPERBADANKAN) [KWAP] [SSH] KUMPULAN WANG PERSARAAN (DIPERBADANKAN) [KWAP] [SSH] DATUK KAMARUDIN BIN MD. ALI [DIR/CEO] EMPLOYEES PROVIDENT FUND BOARD [SSH] EMPLOYEES PROVIDENT FUND BOARD [SSH] MR TEONG TECK LEAN [DIR/CEO] MR CHEN KHAI VOON [SSH] MR CHEN KHAI VOON [SSH] DATO' KOH HONG SUN [DIR/CEO]	12 15 15 20 125 616 50 283 660 3,500 10 25	104,565 104,565 9,988 208,715 208,590 484 41,541 41,257 372,700 10,101 10,091 40	18.724 18.724 1.788 8.3 0.089 7.653 7.601 52.945 19.379 19.36 0.001
06 Dec 2021 - 06 Dec 2021 06 Dec 2021 - 06 Dec 2021 29 Nov 2021 - 29 Nov 2021 09 Dec 2021 - 09 Dec 2021 07 Dec 2021 - 07 Dec 2021 06 Dec 2021 - 06 Dec 2021 07 Dec 2021 - 07 Dec 2021 06 Dec 2021 - 07 Dec 2021 06 Dec 2021 - 06 Dec 2021 07 Dec 2021 - 06 Dec 2021	FM FM GAMUDA GAMUDA GBGAQRS GBGAQRS GBGAQRS GBGAQRS GBGAQRS GDEX GENETEC GENETEC	MR YANG HENG LAM [DIR/CEO] MR YANG HENG LAM [SSH] MR ONG LOOI CHAI [DIR/CEO] KUMPULAN WANG PERSARAAN (DIPERBADANKAN) [KWAP] [SSH] KUMPULAN WANG PERSARAAN (DIPERBADANKAN) [KWAP] [SSH] DATUK KAMARUDIN BIN MD. ALI [DIR/CEO] EMPLOYEES PROVIDENT FUND BOARD [SSH] EMPLOYEES PROVIDENT FUND BOARD [SSH] MR TEONG TECK LEAN [DIR/CEO] MR CHEN KHAI VOON [SSH]	12 15 15 20 125 616 50 283 660 3,500 10	104,565 104,565 9,988 208,715 208,590 484 41,541 41,257 372,700 10,101 10,091	18.724 18.724 1.788 8.3 8.3 0.089 7.653 7.601 52.945 19.379 19.36 0.001
06 Dec 2021 - 06 Dec 2021 06 Dec 2021 - 06 Dec 2021 29 Nov 2021 - 29 Nov 2021 09 Dec 2021 - 09 Dec 2021 07 Dec 2021 - 07 Dec 2021 06 Dec 2021 - 07 Dec 2021 07 Dec 2021 - 07 Dec 2021 07 Dec 2021 - 07 Dec 2021 07 Dec 2021 - 07 Dec 2021 06 Dec 2021 - 07 Dec 2021 06 Dec 2021 - 07 Dec 2021 07 Dec 2021 - 07 Dec 2021 07 Dec 2021 - 07 Dec 2021	FM FM GAMUDA GAMUDA GBGAQRS GBGAQRS GBGAQRS GBGEX GENETEC GENETEC GENM GOCEAN	MR YANG HENG LAM [DIR/CEO] MR YANG HENG LAM [SSH] MR ONG LOOI CHAI [DIR/CEO] KUMPULAN WANG PERSARAAN (DIPERBADANKAN) [KWAP] [SSH] KUMPULAN WANG PERSARAAN (DIPERBADANKAN) [KWAP] [SSH] DATUK KAMARUDIN BIN MD. ALI [DIR/CEO] EMPLOYEES PROVIDENT FUND BOARD [SSH] EMPLOYEES PROVIDENT FUND BOARD [SSH] MR TEONG TECK LEAN [DIR/CEO] MR CHEN KHAI VOON [SSH] MR CHEN KHAI VOON [SSH] DATO' KOH HONG SUN [DIR/CEO] FOCUS DYNAMICS GROUP BERHAD [SSH]	12 15 15 20 125 616 50 283 660 3,500 10 25 10	104,565 104,565 9,988 208,715 208,590 484 41,541 41,257 372,700 10,101 10,091 40 623,854	18.724 18.724 1.788 8.3 8.3 0.089 7.653 7.601 52.945 19.379
06 Dec 2021 - 06 Dec 2021 06 Dec 2021 - 06 Dec 2021 29 Nov 2021 - 29 Nov 2021 09 Dec 2021 - 09 Dec 2021 00 Dec 2021 - 07 Dec 2021	FM FM GAMUDA GAMUDA GBGAQRS GBGAQRS GBGAQRS GDEX GENETEC GENETEC GENETEC GENM GOCEAN GOCEAN GOCEAN	MR YANG HENG LAM [DIR/CEO] MR YANG HENG LAM [SSH] MR ONG LOOI CHAI [DIR/CEO] KUMPULAN WANG PERSARAAN (DIPERBADANKAN) [KWAP] [SSH] KUMPULAN WANG PERSARAAN (DIPERBADANKAN) [KWAP] [SSH] DATUK KAMARUDIN BIN MD. ALI [DIR/CEO] EMPLOYEES PROVIDENT FUND BOARD [SSH] EMPLOYEES PROVIDENT FUND BOARD [SSH] MR TEONG TECK LEAN [DIR/CEO] MR CHEN KHAI VOON [SSH] MR CHEN KHAI VOON [SSH] DATO' KOH HONG SUN [DIR/CEO] FOCUS DYNAMICS GROUP BERHAD [SSH] FOCUS DYNAMICS CENTRE SDN. BHD. [SSH] FOCUS DYNAMICS CENTRE SDN. BHD. [SSH]	12 15 15 20 125 616 50 283 660 3,500 10 25 10 75,922 73,000 73,000	104,565 104,565 9,988 208,715 208,590 484 41,541 41,257 372,700 10,101 10,091 40 623,854 623,854 547,932 547,932	18.724 18.724 1.788 8.3 0.089 7.653 7.601 52.945 19.379 19.36 0.001 29.544 29.544 25.949
06 Dec 2021 - 06 Dec 2021 06 Dec 2021 - 06 Dec 2021 29 Nov 2021 - 29 Nov 2021 09 Dec 2021 - 09 Dec 2021 00 Dec 2021 - 07 Dec 2021 00 Dec 2021 - 09 Dec 2021	FM FM GAMUDA GAMUDA GBGAQRS GBGAQRS GBGAQRS GDEX GENETEC GENETEC GENM GOCEAN GOCEAN	MR YANG HENG LAM [DIR/CEO] MR YANG HENG LAM [SSH] MR ONG LOOI CHAI [DIR/CEO] KUMPULAN WANG PERSARAAN (DIPERBADANKAN) [KWAP] [SSH] KUMPULAN WANG PERSARAAN (DIPERBADANKAN) [KWAP] [SSH] DATUK KAMARUDIN BIN MD. ALI [DIR/CEO] EMPLOYEES PROVIDENT FUND BOARD [SSH] EMPLOYEES PROVIDENT FUND BOARD [SSH] MR TEONG TECK LEAN [DIR/CEO] MR CHEN KHAI VOON [SSH] MR CHEN KHAI VOON [SSH] DATO' KOH HONG SUN [DIR/CEO] FOCUS DYNAMICS GROUP BERHAD [SSH] FOCUS DYNAMICS CENTRE SDN. BHD. [SSH]	12 15 15 20 125 616 50 283 660 3,500 10 25 10 75,922 73,000	104,565 104,565 9,988 208,715 208,590 484 41,541 41,257 372,700 10,101 10,091 40 623,854 623,854 547,932	18.724 1.788 8.3 0.089 7.653 7.601 52.945 19.379 19.36 0.001 29.544 29.544 25.949
06 Dec 2021 - 06 Dec 2021 06 Dec 2021 - 06 Dec 2021 29 Nov 2021 - 29 Nov 2021 09 Dec 2021 - 09 Dec 2021 06 Dec 2021 - 06 Dec 2021 06 Dec 2021 - 06 Dec 2021 07 Dec 2021 - 07 Dec 2021 06 Dec 2021 - 06 Dec 2021 07 Dec 2021 - 06 Dec 2021 02 Dec 2021 - 07 Dec 2021 06 Dec 2021 - 07 Dec 2021 07 Dec 2021 - 07 Dec 2021 09 Dec 2021 - 07 Dec 2021 00 Dec 2021 - 07 Dec 2021	FM FM GAMUDA GAMUDA GBGAQRS GBGAQRS GBGAQRS GDEX GENETEC GENETEC GENTEC GOCEAN	MR YANG HENG LAM [DIR/CEO] MR YANG HENG LAM [SSH] MR ONG LOOI CHAI [DIR/CEO] KUMPULAN WANG PERSARAAN (DIPERBADANKAN) [KWAP] [SSH] KUMPULAN WANG PERSARAAN (DIPERBADANKAN) [KWAP] [SSH] DATUK KAMARUDIN BIN MD. ALI [DIR/CEO] EMPLOYEES PROVIDENT FUND BOARD [SSH] EMPLOYEES PROVIDENT FUND BOARD [SSH] MR TEONG TECK LEAN [DIR/CEO] MR CHEN KHAI VOON [SSH] MR CHEN KHAI VOON [SSH] DATO' KOH HONG SUN [DIR/CEO] FOCUS DYNAMICS GROUP BERHAD [SSH] FOCUS DYNAMICS CENTRE SDN. BHD. [SSH] FOCUS DYNAMICS CENTRE SDN. BHD. [SSH] FOCUS DYNAMICS GROUP BERHAD [SSH] MR NG KWENG CHONG [DIR/CEO]	12 15 15 20 125 616 50 283 660 3,500 10 25 10 75,922 75,922 73,000 8	104,565 104,565 9,988 208,715 208,590 484 41,541 41,257 372,700 10,101 10,091 40 623,854 623,854 547,932 39,010	18.724 18.724 1.788 8.3 0.089 7.653 7.601 52.945 19.379 19.36 0.001 29.544 25.949 25.949 5.82
06 Dec 2021 - 06 Dec 2021 06 Dec 2021 - 06 Dec 2021 29 Nov 2021 - 29 Nov 2021 09 Dec 2021 - 09 Dec 2021 09 Dec 2021 - 06 Dec 2021 09 Dec 2021 - 06 Dec 2021 00 Dec 2021 - 07 Dec 2021 00 Dec 2021 - 08 Dec 2021 00 Dec 2021 - 08 Dec 2021 01 Dec 2021 - 01 Dec 2021 01 Dec 2021 - 01 Dec 2021	FM FM FM GAMUDA GAMUDA GBGAQRS GBGAQRS GBGAQRS GBEAQRS GDEX GENETEC GENETEC GENTEC GENM GOCEAN HANDAL	MR YANG HENG LAM [DIR/CEO] MR YANG HENG LAM [SSH] MR ONG LOOI CHAI [DIR/CEO] KUMPULAN WANG PERSARAAN (DIPERBADANKAN) [KWAP] [SSH] KUMPULAN WANG PERSARAAN (DIPERBADANKAN) [KWAP] [SSH] DATUK KAMARUDIN BIN MD. ALI [DIR/CEO] EMPLOYEES PROVIDENT FUND BOARD [SSH] EMPLOYEES PROVIDENT FUND BOARD [SSH] MR TEONG TECK LEAN [DIR/CEO] MR CHEN KHAI VOON [SSH] MR CHEN KHAI VOON [SSH] DATO' KOH HONG SUN [DIR/CEO] FOCUS DYNAMICS GROUP BERHAD [SSH] FOCUS DYNAMICS CENTRE SDN. BHD. [SSH] FOCUS DYNAMICS CENTRE SDN. BHD. [SSH] FOCUS DYNAMICS GROUP BERHAD [SSH] MR NG KWENG CHONG [DIR/CEO] MR NG KWENG CHONG [DIR/CEO] ENCIK MALLEK RIZAL BIN MOHSIN [DIR/CEO] DATO' MOHSIN ABDUL HALIM [SSH]	12 15 15 20 125 616 50 283 660 3,500 10 25 10 75,922 73,000 73,000 8 12 -50 -50	104,565 104,565 9,988 208,715 208,590 484 41,541 41,257 372,700 10,101 10,091 40 623,854 623,854 547,932 39,010 39,002 15,041 15,041	18.724 18.724 1.788 8.3 8.3 0.089 7.653 7.601 52.945 19.379 19.36 0.001 29.544 25.949 5.82 5.82 6.52
06 Dec 2021 - 06 Dec 2021 06 Dec 2021 - 06 Dec 2021 29 Nov 2021 - 29 Nov 2021 09 Dec 2021 - 09 Dec 2021 09 Dec 2021 - 09 Dec 2021 09 Dec 2021 - 09 Dec 2021 00 Dec 2021 - 06 Dec 2021 00 Dec 2021 - 06 Dec 2021 00 Dec 2021 - 07 Dec 2021 00 Dec 2021 - 08 Dec 2021 00 Dec 2021 - 08 Dec 2021 01 Dec 2021 - 08 Dec 2021 01 Dec 2021 - 01 Dec 2021 01 Dec 2021 - 01 Dec 2021	FM FM FM GAMUDA GAMUDA GBGAQRS GBGAQRS GBGAQRS GBEAQRS GENETEC GENETEC GENETEC GENM GOCEAN	MR YANG HENG LAM [DIR/CEO] MR YANG HENG LAM [SSH] MR ONG LOOI CHAI [DIR/CEO] KUMPULAN WANG PERSARAAN (DIPERBADANKAN) [KWAP] [SSH] KUMPULAN WANG PERSARAAN (DIPERBADANKAN) [KWAP] [SSH] DATUK KAMARUDIN BIN MD. ALI [DIR/CEO] EMPLOYEES PROVIDENT FUND BOARD [SSH] EMPLOYEES PROVIDENT FUND BOARD [SSH] MR TEONG TECK LEAN [DIR/CEO] MR CHEN KHAI VOON [SSH] DATO' KOH HONG SUN [DIR/CEO] FOCUS DYNAMICS GROUP BERHAD [SSH] FOCUS DYNAMICS CENTRE SDN. BHD. [SSH] FOCUS DYNAMICS CENTRE SDN. BHD. [SSH] FOCUS DYNAMICS GROUP BERHAD [SSH] FOCUS DYNAMICS GROUP BERHAD [SSH] FOCUS DYNAMICS CENTRE SDN. BHD. [SSH] FOCUS DYNAMICS GROUP BERHAD [SSH] MR NG KWENG CHONG [DIR/CEO] MR NG KWENG CHONG [DIR/CEO] ENCIK MALLEK RIZAL BIN MOHSIN [DIR/CEO]	12 15 15 20 125 616 50 283 660 3,500 10 25 10 75,922 73,000 73,000 8	104,565 104,565 9,988 208,715 208,590 484 41,541 41,257 372,700 10,101 10,091 40 623,854 623,854 547,932 39,010 39,002 15,041	18.724 18.724 1.788 8.3 8.3 0.089 7.653 7.601 52.945 19.379 19.36 0.001 29.544 25.949 5.82 5.82 6.52
06 Dec 2021 - 06 Dec 2021 06 Dec 2021 - 06 Dec 2021 29 Nov 2021 - 29 Nov 2021 09 Dec 2021 - 09 Dec 2021 07 Dec 2021 - 07 Dec 2021 07 Dec 2021 - 08 Dec 2021 08 Dec 2021 - 09 Dec 2021 09 Dec 2021 - 08 Dec 2021 09 Dec 2021 - 08 Dec 2021 09 Dec 2021 - 08 Dec 2021 01 Dec 2021 - 01 Dec 2021	FM FM FM GAMUDA GAMUDA GBGAQRS GBGAQRS GBGAQRS GDEX GENETEC GENETEC GENM GOCEAN GOCEAN GOCEAN GTRONIC GTRONIC HANDAL HANDAL	MR YANG HENG LAM [DIR/CEO] MR YANG HENG LAM [SSH] MR ONG LOOI CHAI [DIR/CEO] KUMPULAN WANG PERSARAAN (DIPERBADANKAN) [KWAP] [SSH] KUMPULAN WANG PERSARAAN (DIPERBADANKAN) [KWAP] [SSH] DATUK KAMARUDIN BIN MD. ALI [DIR/CEO] EMPLOYEES PROVIDENT FUND BOARD [SSH] EMPLOYEES PROVIDENT FUND BOARD [SSH] MR TEONG TECK LEAN [DIR/CEO] MR CHEN KHAI VOON [SSH] DATO' KOH HONG SUN [DIR/CEO] FOCUS DYNAMICS GROUP BERHAD [SSH] FOCUS DYNAMICS CENTRE SDN. BHD. [SSH] FOCUS DYNAMICS CENTRE SDN. BHD. [SSH] FOCUS DYNAMICS GROUP BERHAD [SSH] MR NG KWENG CHONG [DIR/CEO] MR NG KWENG CHONG [DIR/CEO] ENCIK MALLEK RIZAL BIN MOHSIN [DIR/CEO] DATO' MOHSIN ABDUL HALIM [SSH] ENCIK MALLEK RIZAL BIN MOHSIN [SSH]	12 15 15 20 125 616 50 283 660 3,500 10 25 10 75,922 73,000 73,000 8 12 -50 -50	104,565 104,565 9,988 208,715 208,590 484 41,541 41,257 372,700 10,101 10,091 40 623,854 623,854 547,932 39,010 39,002 15,041 15,041	18.724 18.724 1.788 8.3 8.3 0.089 7.653 7.601 52.945 19.379 19.36 25.949 25.949 25.949 5.82 5.82 6.52 6.52
06 Dec 2021 - 06 Dec 2021 06 Dec 2021 - 06 Dec 2021 29 Nov 2021 - 29 Nov 2021 09 Dec 2021 - 09 Dec 2021 09 Dec 2021 - 09 Dec 2021 09 Dec 2021 - 09 Dec 2021 00 Dec 2021 - 09 Dec 2021 00 Dec 2021 - 07 Dec 2021 00 Dec 2021 - 06 Dec 2021 00 Dec 2021 - 06 Dec 2021 00 Dec 2021 - 07 Dec 2021 00 Dec 2021 - 08 Dec 2021 00 Dec 2021 - 09 Dec 2021 00 Dec 2021 - 01 Dec 2021 00 Dec 2021 - 01 Dec 2021 01 Dec 2021 - 02 Dec 2021 02 Dec 2021 - 02 Dec 2021 03 Dec 2021 - 03 Dec 2021 04 Dec 2021 - 08 Dec 2021 05 Dec 2021 - 01 Dec 2021 06 Dec 2021 - 01 Dec 2021 07 Dec 2021 - 01 Dec 2021 08 Dec 2021 - 01 Dec 2021 09 Dec 2021 - 01 Dec 2021 09 Dec 2021 - 01 Dec 2021 00 Dec 2021 - 01 Dec 2021	FM FM FM GAMUDA GAMUDA GBGAQRS GBGAQRS GBGAQRS GDEX GENETEC GENETEC GENETEC GENM GOCEAN GOCEAN GOCEAN GTRONIC GTRONIC HANDAL HANDAL HANDAL HANDAL HARTA	MR YANG HENG LAM [DIR/CEO] MR YANG HENG LAM [SSH] MR ONG LOOI CHAI [DIR/CEO] KUMPULAN WANG PERSARAAN (DIPERBADANKAN) [KWAP] [SSH] KUMPULAN WANG PERSARAAN (DIPERBADANKAN) [KWAP] [SSH] DATUK KAMARUDIN BIN MD. ALI [DIR/CEO] EMPLOYEES PROVIDENT FUND BOARD [SSH] EMPLOYEES PROVIDENT FUND BOARD [SSH] MR TEONG TECK LEAN [DIR/CEO] MR CHEN KHAI VOON [SSH] DATO'K KOH HONG SUN [DIR/CEO] FOCUS DYNAMICS GROUP BERHAD [SSH] FOCUS DYNAMICS CENTRE SDN. BHD. [SSH] ENCIK MALLEK RIZAL BIN MOHSIN [DIR/CEO] ENCIK MALLEK RIZAL BIN MOHSIN [DIR/CEO] DATO' MOHSIN ABDUL HALIM [SSH] ENCIK MALLEK RIZAL BIN MOHSIN [SSH] EMPLOYEES PROVIDENT FUND BOARD [SSH] EMPLOYEES PROVIDENT FUND BOARD [SSH]	12 15 15 20 125 616 50 283 660 3,500 10 25 10 75,922 75,922 73,000 73,000 8 12 -50 -50 -300 37	104,565 104,565 9,988 208,715 208,590 484 41,541 41,257 372,700 10,101 10,091 40 623,854 623,854 623,854 93,010 39,002 15,041 15,041 15,041 15,041 267,484 267,484	18.724 18.724 1.788 8.3 8.3 0.089 7.653 7.601 52.945 19.379 19.36 0.001 29.544 29.544 25.949 5.82 6.52 6.52 7.804 7.804
06 Dec 2021 - 06 Dec 2021 29 Nov 2021 - 29 Nov 2021 29 Nov 2021 - 29 Nov 2021 20 Dec 2021 - 06 Dec 2021 20 Dec 2021 - 06 Dec 2021 20 Dec 2021 - 06 Dec 2021 20 Dec 2021 - 07 Dec 2021 20 Dec 2021 - 08 Dec 2021 20 Dec 2021 - 09 Dec 2021 20 Dec 2021 - 09 Dec 2021 20 Dec 2021 - 01 Dec 2021	FM FM FM GAMUDA GAMUDA GBGAQRS GBGAQRS GBGAQRS GDEX GENETEC GENETEC GENETEC GENM GOCEAN GOCEAN GOCEAN GOCEAN GTRONIC GTRONIC HANDAL HANDAL HANDAL HANDAL HARTA HARTA	MR YANG HENG LAM [DIR/CEO] MR YANG HENG LAM [SSH] MR ONG LOOI CHAI [DIR/CEO] KUMPULAN WANG PERSARAAN (DIPERBADANKAN) [KWAP] [SSH] KUMPULAN WANG PERSARAAN (DIPERBADANKAN) [KWAP] [SSH] DATUK KAMARUDIN BIN MD. ALI [DIR/CEO] EMPLOYEES PROVIDENT FUND BOARD [SSH] EMPLOYEES PROVIDENT FUND BOARD [SSH] MR TEONG TECK LEAN [DIR/CEO] MR CHEN KHAI VOON [SSH] DATO'K KOH HONG SUN [DIR/CEO] FOCUS DYNAMICS GROUP BERHAD [SSH] FOCUS DYNAMICS CENTRE SDN. BHD. [SSH] FOCUS DYNAMICS GROUP BERHAD [SSH] MR NG KWENG CHONG [DIR/CEO] MR NG KWENG CHONG [DIR/CEO] ENCIK MALLEK RIZAL BIN MOHSIN [DIR/CEO] DATO' MOHSIN ABDUL HALIM [SSH] ENCIK MALLEK RIZAL BIN MOHSIN [SSH] ENCIK MALLEK RIZAL BIN MOHSIN [SSH] EMPLOYEES PROVIDENT FUND BOARD [SSH]	12 15 15 20 125 616 50 283 660 3,500 10 25 10 75,922 75,922 73,000 8 12 -50 -50 -300 37 -50 -1,500	104,565 104,565 9,988 208,715 208,590 484 41,541 41,257 372,700 10,101 10,091 40 623,854 623,854 623,854 93,010 39,002 15,041 15,041 15,041 15,041 267,484 267,487	18.724 18.724 1.788 8.3 8.3 0.089 7.653 7.601 52.945 19.379 19.36 0.001 29.544 29.544 25.949 5.82 6.52 6.52 7.804 7.804 7.804 7.804
06 Dec 2021 - 06 Dec 2021 29 Nov 2021 - 29 Nov 2021 29 Nov 2021 - 29 Nov 2021 20 Dec 2021 - 06 Dec 2021 20 Dec 2021 - 06 Dec 2021 20 Dec 2021 - 06 Dec 2021 20 Dec 2021 - 07 Dec 2021 20 Dec 2021 - 08 Dec 2021 20 Dec 2021 - 09 Dec 2021 20 Dec 2021 - 01 Dec 2021 20 Dec 2021 - 02 Dec 2021 20 Dec 2021 - 02 Dec 2021 20 Dec 2021 - 01 Dec 2021	FM FM FM GAMUDA GAMUDA GBGAQRS GBGAQRS GBGAQRS GDEX GENETEC GENETEC GENETEC GENM GOCEAN GOCEAN GOCEAN GTRONIC GTRONIC HANDAL HANDAL HANDAL HANDAL HARTA	MR YANG HENG LAM [DIR/CEO] MR YANG HENG LAM [SSH] MR ONG LOOI CHAI [DIR/CEO] KUMPULAN WANG PERSARAAN (DIPERBADANKAN) [KWAP] [SSH] KUMPULAN WANG PERSARAAN (DIPERBADANKAN) [KWAP] [SSH] DATUK KAMARUDIN BIN MD. ALI [DIR/CEO] EMPLOYEES PROVIDENT FUND BOARD [SSH] EMPLOYEES PROVIDENT FUND BOARD [SSH] MR TEONG TECK LEAN [DIR/CEO] MR CHEN KHAI VOON [SSH] DATO'K KOH HONG SUN [DIR/CEO] FOCUS DYNAMICS GROUP BERHAD [SSH] FOCUS DYNAMICS CENTRE SDN. BHD. [SSH] ENCIK MALLEK RIZAL BIN MOHSIN [DIR/CEO] ENCIK MALLEK RIZAL BIN MOHSIN [DIR/CEO] DATO' MOHSIN ABDUL HALIM [SSH] ENCIK MALLEK RIZAL BIN MOHSIN [SSH] EMPLOYEES PROVIDENT FUND BOARD [SSH] EMPLOYEES PROVIDENT FUND BOARD [SSH]	12 15 15 20 125 616 50 283 660 3,500 10 25 10 75,922 75,922 73,000 73,000 8 12 -50 -50 -300 37	104,565 104,565 9,988 208,715 208,590 484 41,541 41,257 372,700 10,101 10,091 40 623,854 623,854 623,854 93,010 39,002 15,041 15,041 15,041 15,041 267,484 267,484	18.724 18.724 1.788 8.3 8.3 0.089 7.653 7.601 52.945 19.379 19.36 0.001 29.544 29.544 25.949 5.82 6.52 6.52 7.804 7.804
06 Dec 2021 - 06 Dec 2021 06 Dec 2021 - 06 Dec 2021 29 Nov 2021 - 29 Nov 2021 09 Dec 2021 - 09 Dec 2021 00 Dec 2021 - 09 Dec 2021 00 Dec 2021 - 09 Dec 2021 00 Dec 2021 - 07 Dec 2021 00 Dec 2021 - 08 Dec 2021 01 Dec 2021 - 09 Dec 2021 02 Dec 2021 - 09 Dec 2021 03 Dec 2021 - 09 Dec 2021 04 Dec 2021 - 09 Dec 2021 05 Dec 2021 - 09 Dec 2021 06 Dec 2021 - 09 Dec 2021 07 Dec 2021 - 09 Dec 2021 09 Dec 2021 - 09 Dec 2021 01 Dec 2021 - 01 Dec 2021 02 Dec 2021 - 05 Dec 2021 03 Nov 2021 - 30 Nov 2021 04 Dec 2021 - 07 Dec 2021 05 Dec 2021 - 07 Dec 2021	FM FM FM GAMUDA GAMUDA GBGAQRS GBGAQRS GBGAQRS GDEX GENETEC GENETEC GENETEC GENETEC GENIM GOCEAN GOCEAN GOCEAN GOCEAN HANDAL HANDAL HANDAL HANTA HARTA	MR YANG HENG LAM [DIR/CEO] MR YANG HENG LAM [SSH] MR ONG LOOI CHAI [DIR/CEO] KUMPULAN WANG PERSARAAN (DIPERBADANKAN) [KWAP] [SSH] KUMPULAN WANG PERSARAAN (DIPERBADANKAN) [KWAP] [SSH] DATUK KAMARUDIN BIN MD. ALI [DIR/CEO] EMPLOYEES PROVIDENT FUND BOARD [SSH] EMPLOYEES PROVIDENT FUND BOARD [SSH] MR TEONG TECK LEAN [DIR/CEO] MR CHEN KHAI VOON [SSH] MR CHEN KHAI VOON [SSH] DATO' KOH HONG SUN [DIR/CEO] FOCUS DYNAMICS GROUP BERHAD [SSH] FOCUS DYNAMICS CENTRE SDN. BHD. [SSH] FOCUS DYNAMICS GROUP BERHAD [SSH] MR NG KWENG CHONG [DIR/CEO] MR NG KWENG CHONG [DIR/CEO] ENCIK MALLEK RIZAL BIN MOHSIN [DIR/CEO] DATO' MOHSIN ABDUL HALIM [SSH] EMPLOYEES PROVIDENT FUND BOARD [SSH]	12 15 15 20 125 616 50 283 660 3,500 10 25 10 75,922 73,000 73,000 8 12 -50 -50 -300 37 -50 -1,500 300 297 500	104,565 104,565 9,988 208,715 208,590 484 41,541 41,257 372,700 10,101 10,091 40 623,854 623,854 547,932 547,932 39,010 39,002 15,041 15,041 15,041 267,184 267,484 267,497 6,800 196,125 195,828	18.724 18.724 1.788 8.3 8.3 0.089 7.653 7.601 52.945 19.379 19.36 0.001 29.544 29.544 25.949 5.82 6.52 6.52 7.80 7.804 7.803 7.804 7.803 7.804 7.803 7.804 7.803 7.804 7.803 7.804 7.803 7.804 7.803 7.804 7.803 7.804 7.803 7.804 7.803 7.804 7.803 7.804 7.803 7.804 7.803 7.804 7.803 7.804 7.803 7.804 7.803 7.804 7.803 7.804 7.803 7.804 7.804 7.803 7.804 7.804 7.804 7.805 7.804 7.804 7.805 7.804 7.804 7.804 7.805 7.804 7.804 7.804 7.805 7.804 7.805 7.804 7.8
06 Dec 2021 - 06 Dec 2021 06 Dec 2021 - 06 Dec 2021 29 Nov 2021 - 29 Nov 2021 09 Dec 2021 - 06 Dec 2021 00 Dec 2021 - 06 Dec 2021 00 Dec 2021 - 06 Dec 2021 00 Dec 2021 - 07 Dec 2021 00 Dec 2021 - 08 Dec 2021 01 Dec 2021 - 08 Dec 2021 02 Dec 2021 - 09 Dec 2021 03 Dec 2021 - 09 Dec 2021 04 Dec 2021 - 08 Dec 2021 05 Dec 2021 - 09 Dec 2021 06 Dec 2021 - 08 Dec 2021 07 Dec 2021 - 08 Dec 2021 08 Dec 2021 - 08 Dec 2021 09 Dec 2021 - 09 Dec 2021 01 Dec 2021 - 01 Dec 2021 02 Dec 2021 - 01 Dec 2021 03 Nov 2021 - 30 Nov 2021 04 Dec 2021 - 01 Dec 2021 05 Dec 2021 - 05 Dec 2021 06 Dec 2021 - 06 Dec 2021 07 Dec 2021 - 07 Dec 2021 08 Dec 2021 - 07 Dec 2021	FM FM FM GAMUDA GAMUDA GBGAQRS GBGAQRS GBGAQRS GDEX GENETEC GENETEC GENETEC GENETEC GENETEC GENTEC G	MR YANG HENG LAM [DIR/CEO] MR YANG HENG LAM [SSH] MR ONG LOOI CHAI [DIR/CEO] KUMPULAN WANG PERSARAAN (DIPERBADANKAN) [KWAP] [SSH] KUMPULAN WANG PERSARAAN (DIPERBADANKAN) [KWAP] [SSH] DATUK KAMARUDIN BIN MD. ALI [DIR/CEO] EMPLOYEES PROVIDENT FUND BOARD [SSH] EMPLOYEES PROVIDENT FUND BOARD [SSH] MR TEONG TECK LEAN [DIR/CEO] MR CHEN KHAI VOON [SSH] MR CHEN KHAI VOON [SSH] DATO' KOH HONG SUN [DIR/CEO] FOCUS DYNAMICS GROUP BERHAD [SSH] FOCUS DYNAMICS CENTRE SDN. BHD. [SSH] FOCUS DYNAMICS GROUP BERHAD [SSH] FOCUS DYNAMICS GROUP BERHAD [SSH] MR NG KWENG CHONG [DIR/CEO] MR NG KWENG CHONG [DIR/CEO] MR NG KWENG CHONG [DIR/CEO] DATO' MOHSIN ABDUL HALIM [SSH] EMPLOYEES PROVIDENT FUND BOARD [SSH]	12 15 15 20 125 616 50 283 660 3,500 10 25 10 75,922 73,000 73,000 8 12 -50 -50 -300 37 -50 -1,500 300 297 500 116	104,565 104,565 9,988 208,715 208,590 484 41,541 41,257 372,700 10,101 10,091 40 623,854 623,854 547,932 39,010 15,041 15,041 15,041 267,484 267,484 267,484 267,497 6,800 196,125 195,328	18.724 18.724 1.788 8.3 0.089 7.653 7.601 52.945 19.379 19.36 0.001 29.544 25.949 25.949 25.949 5.82 6.52 7.80 7.804 7.804 7.803 7.804
06 Dec 2021 - 06 Dec 2021 06 Dec 2021 - 06 Dec 2021 29 Nov 2021 - 29 Nov 2021 09 Dec 2021 - 09 Dec 2021 06 Dec 2021 - 06 Dec 2021 09 Dec 2021 - 06 Dec 2021 09 Dec 2021 - 09 Dec 2021 07 Dec 2021 - 07 Dec 2021 06 Dec 2021 - 06 Dec 2021 07 Dec 2021 - 06 Dec 2021 07 Dec 2021 - 07 Dec 2021 07 Dec 2021 - 07 Dec 2021 07 Dec 2021 - 07 Dec 2021	FM FM FM GAMUDA GAMUDA GBGAQRS GBGAQRS GBGAQRS GDEX GENETEC GENETEC GENETEC GENETEC GENIM GOCEAN GOCEAN GOCEAN GOCEAN HANDAL HANDAL HANDAL HANTA HARTA	MR YANG HENG LAM [DIR/CEO] MR YANG HENG LAM [SSH] MR ONG LOOI CHAI [DIR/CEO] KUMPULAN WANG PERSARAAN (DIPERBADANKAN) [KWAP] [SSH] KUMPULAN WANG PERSARAAN (DIPERBADANKAN) [KWAP] [SSH] DATUK KAMARUDIN BIN MD. ALI [DIR/CEO] EMPLOYEES PROVIDENT FUND BOARD [SSH] EMPLOYEES PROVIDENT FUND BOARD [SSH] MR TEONG TECK LEAN [DIR/CEO] MR CHEN KHAI VOON [SSH] MR CHEN KHAI VOON [SSH] DATO' KOH HONG SUN [DIR/CEO] FOCUS DYNAMICS GROUP BERHAD [SSH] FOCUS DYNAMICS CENTRE SDN. BHD. [SSH] FOCUS DYNAMICS GROUP BERHAD [SSH] MR NG KWENG CHONG [DIR/CEO] MR NG KWENG CHONG [DIR/CEO] ENCIK MALLEK RIZAL BIN MOHSIN [DIR/CEO] DATO' MOHSIN ABDUL HALIM [SSH] EMPLOYEES PROVIDENT FUND BOARD [SSH]	12 15 15 20 125 616 50 283 660 3,500 10 25 10 75,922 73,000 73,000 8 12 -50 -50 -300 37 -50 -1,500 300 297 500	104,565 104,565 9,988 208,715 208,590 484 41,541 41,257 372,700 10,101 10,091 40 623,854 623,854 547,932 547,932 39,010 39,002 15,041 15,041 15,041 267,184 267,484 267,497 6,800 196,125 195,828	18.724 18.724 1.788 8.3 8.3 0.089 7.653 7.601 52.945 19.379 19.36 0.001 29.544 29.544 25.949 5.82 6.52 6.52 7.80 7.804 7.803 7.804 7.803 7.804 7.803 7.804 7.803 7.804 7.803 7.804 7.803 7.804 7.803 7.804 7.803 7.804 7.803 7.804 7.803 7.804 7.803 7.804 7.803 7.804 7.803 7.804 7.803 7.804 7.803 7.804 7.803 7.804 7.803 7.804 7.803 7.804 7.804 7.803 7.804 7.804 7.804 7.805 7.804 7.804 7.805 7.804 7.804 7.804 7.805 7.804 7.804 7.804 7.805 7.804 7.805 7.804 7.8
06 Dec 2021 - 06 Dec 2021 06 Dec 2021 - 06 Dec 2021 29 Nov 2021 - 29 Nov 2021 09 Dec 2021 - 09 Dec 2021 09 Dec 2021 - 09 Dec 2021 00 Dec 2021 - 09 Dec 2021 00 Dec 2021 - 06 Dec 2021 00 Dec 2021 - 07 Dec 2021 01 Dec 2021 - 08 Dec 2021 02 Dec 2021 - 09 Dec 2021 03 Dec 2021 - 01 Dec 2021 04 Dec 2021 - 01 Dec 2021 05 Dec 2021 - 01 Dec 2021 06 Dec 2021 - 01 Dec 2021 07 Dec 2021 - 01 Dec 2021 08 Dec 2021 - 01 Dec 2021 01 Dec 2021 - 01 Dec 2021 02 Dec 2021 - 01 Dec 2021 03 Nov 2021 - 30 Nov 2021 04 Dec 2021 - 01 Dec 2021 05 Dec 2021 - 05 Dec 2021 06 Dec 2021 - 06 Dec 2021 07 Dec 2021 - 07 Dec 2021 08 Dec 2021 - 07 Dec 2021 09 Dec 2021 - 07 Dec 2021	FM FM FM GAMUDA GAMUDA GBGAQRS GBGAQRS GBGAQRS GDEX GENETEC GENETEC GENETEC GENETEC GENTEC GE	MR YANG HENG LAM [DIR/CEO] MR YANG HENG LAM [SSH] MR ONG LOOI CHAI [DIR/CEO] KUMPULAN WANG PERSARAAN (DIPERBADANKAN) [KWAP] [SSH] KUMPULAN WANG PERSARAAN (DIPERBADANKAN) [KWAP] [SSH] DATUK KAMARUDIN BIN MD. ALI [DIR/CEO] EMPLOYEES PROVIDENT FUND BOARD [SSH] EMPLOYEES PROVIDENT FUND BOARD [SSH] MR TEONG TECK LEAN [DIR/CEO] MR CHEN KHAI VOON [SSH] MR CHEN KHAI VOON [SSH] DATO' KOH HONG SUN [DIR/CEO] FOCUS DYNAMICS GROUP BERHAD [SSH] FOCUS DYNAMICS CENTRE SDN. BHD. [SSH] FOCUS DYNAMICS CENTRE SDN. BHD. [SSH] FOCUS DYNAMICS GROUP BERHAD [SSH] MR NG KWENG CHONG [DIR/CEO] ENCIK MALLEK RIZAL BIN MOHSIN [DIR/CEO] DATO' MOHSIN ABDUL HALIM [SSH] EMPLOYEES PROVIDENT FUND BOARD [SSH]	12 15 15 20 125 616 50 283 660 3,500 10 25 10 75,922 73,000 73,000 8 12 -50 -50 -300 37 -50 -1,500 300 297 500 116 450	104,565 104,565 9,988 208,715 208,590 484 41,541 41,257 372,700 10,101 10,091 40 623,854 623,854 547,932 39,010 15,041 15,041 15,041 267,484 267,484 267,497 6,800 196,125 195,828 195,328 195,212	18.724 18.724 1.788 8.3 0.089 7.653 7.601 52.945 19.379 19.36 0.001 29.544 25.949 25.949 25.949 25.949 7.804 7.

Effective Change Date	Stock Name	Buyer/ Seller Name [Classification]	Bought / (Sold)	No. of Sha Trade	
Effective Change Date	Stock Name	buyer/ Seller Name [Classification]	['000] Total	Total	% Held
08 Dec 2021 - 08 Dec 2021	HSL	DATO YU CHEE HOE [DIR/CEO]	1,812	350,738	63.827
08 Dec 2021 - 08 Dec 2021 07 Dec 2021 - 07 Dec 2021	HSL	DATO YU CHEE HOE [SSH] DATO YU CHEE HOE [DIR/CEO]	1,812 2,799	29,471 348,926	63.827
07 Dec 2021 - 07 Dec 2021	HSL	DATO YU CHEE HOE [SSH]	2,799	27,659	63.497
06 Dec 2021 - 06 Dec 2021	HTPADU	DATO' SRI MOHD HILMEY BIN MOHD TAIB [DIR/CEO]	100	16,741	16.537
06 Dec 2021 - 08 Dec 2021	IBHD	TAN SRI LIM KIM HONG [DIR/CEO]	4,090	777,989	68.433
06 Dec 2021 - 08 Dec 2021 06 Dec 2021 - 08 Dec 2021	IBHD	TAN SRI LIM KIM HONG [SSH] SUMUR VENTURES SDN BHD [SSH]	4,090	777,989 742,322	68.433 65.296
06 Dec 2021 - 08 Dec 2021	IBHD	SUMURWANG SDN BHD [SSH]	4,090	656,732	57.767
02 Dec 2021 - 02 Dec 2021	IBHD	TAN SRI LIM KIM HONG [DIR/CEO]	68	773,899	68.073
02 Dec 2021 - 02 Dec 2021 02 Dec 2021 - 02 Dec 2021	IBHD	TAN SRI LIM KIM HONG [SSH] SUMUR VENTURES SDN BHD [SSH]	68	773,899 738,232	68.073 64.936
02 Dec 2021 - 02 Dec 2021 02 Dec 2021 - 02 Dec 2021	IBHD	SUMURWANG SDN BHD [SSH]	68	652,642	57.407
06 Dec 2021 - 08 Dec 2021	IBHD-PA	TAN SRI LIM KIM HONG [SSH]	3,714	599,629	83.231
06 Dec 2021 - 08 Dec 2021	IBHD-PA	TAN SRI LIM KIM HONG [DIR/CEO]	3,714	599,629	83.231
06 Dec 2021 - 08 Dec 2021 06 Dec 2021 - 08 Dec 2021	IBHD-PA	SUMUR VENTURES SDN BHD [SSH] SUMURWANG SDN BHD [SSH]	3,714	577,243 508,915	70.639
02 Dec 2021 - 02 Dec 2021	IBHD-PA	TAN SRI LIM KIM HONG [DIR/CEO]	400	595,915	82.715
02 Dec 2021 - 02 Dec 2021	IBHD-PA	TAN SRI LIM KIM HONG [SSH]	400	595,915	82.715
02 Dec 2021 - 02 Dec 2021 02 Dec 2021 - 02 Dec 2021	IBHD-PA	SUMUR VENTURES SDN BHD [SSH] SUMURWANG SDN BHD [SSH]	400	573,529	79.608 70.124
10 Nov 2021 - 10 Nov 2021	IDMENSN	DATO DR CHANG SENG KOOI [SSH]	2,150	505,201 20,150	7.409
06 Dec 2021 - 06 Dec 2021	IGBREIT	EMPLOYEES PROVIDENT FUND BOARD ("EPF BOARD") [SSH]	75	381,577	10.683
06 Dec 2021 - 06 Dec 2021	IGBREIT	EMPLOYEES PROVIDENT FUND BOARD ("EPF BOARD") [SSH]	35	381,502	10.681
02 Dec 2021 - 02 Dec 2021 01 Dec 2021 - 01 Dec 2021	IGBREIT	EMPLOYEES PROVIDENT FUND BOARD ("EPF BOARD") [SSH] EMPLOYEES PROVIDENT FUND BOARD ("EPF BOARD") [SSH]	303	381,467 380,967	10.68
07 Dec 2021 - 07 Dec 2021	IHH	EMPLOYEES PROVIDENT FUND BOARD (EFF BOARD) [33H]	3,952	793,593	9.022
06 Dec 2021 - 06 Dec 2021	IHH	EMPLOYEES PROVIDENT FUND BOARD [SSH]	1,664	789,641	8.977
02 Dec 2021 - 02 Dec 2021	IHH	EMPLOYEES PROVIDENT FUND BOARD [SSH]	2,854	787,977	8.96
01 Dec 2021 - 01 Dec 2021 30 Nov 2021 - 30 Nov 2021	IHH	EMPLOYEES PROVIDENT FUND BOARD [SSH] EMPLOYEES PROVIDENT FUND BOARD [SSH]	3,572	785,123 784,978	8.927 8.926
09 Dec 2021 - 09 Dec 2021	IJM	TAN SRI DATO' TAN BOON SENG @ KRISHNAN [DIR/CEO]	100	8,815	0.248
09 Dec 2021 - 09 Dec 2021	INARI	KUMPULAN WANG PERSARAAN (DIPERBADANKAN) [SSH]	-87	323,004	8.735
07 Dec 2021 - 07 Dec 2021 06 Dec 2021 - 06 Dec 2021	INARI	KUMPULAN WANG PERSARAAN (DIPERBADANKAN) [SSH] KUMPULAN WANG PERSARAAN (DIPERBADANKAN) [SSH]	91	323,091 323,000	8.737 8.734
02 Dec 2021 - 02 Dec 2021	INARI	KUMPULAN WANG PERSARAAN (DIPERBADANKAN) [SSH]	-3,396	322,860	8.73
07 Dec 2021 - 07 Dec 2021	IOIPG	EMPLOYEES PROVIDENT FUND BOARD [SSH]	-160	443,648	8.057
06 Dec 2021 - 06 Dec 2021	IOIPG	EMPLOYEES PROVIDENT FUND BOARD [SSH]	-88	443,808	8.06
02 Dec 2021 - 02 Dec 2021 01 Dec 2021 - 01 Dec 2021	IOIPG	EMPLOYEES PROVIDENT FUND BOARD [SSH] EMPLOYEES PROVIDENT FUND BOARD [SSH]	-135 -934	443,896 444,031	8.062 8.064
30 Nov 2021 - 30 Nov 2021	IOIPG	EMPLOYEES PROVIDENT FUND BOARD [SSH]	-271	444,965	8.081
07 Dec 2021 - 07 Dec 2021	IRIS	DR POH SOON SIM [DIR/CEO]	5,000	407,590	12.875
07 Dec 2021 - 07 Dec 2021 06 Dec 2021 - 06 Dec 2021	JADEM JADEM	DR POH SOON SIM [SSH]	5,000 850	407,590	12.875 8.227
07 Dec 2021 - 07 Dec 2021	JADI	DATO SRI CHONG WEI CHUAN [DIR/CEO] XOX (HONG KONG) LIMITED [SSH]	7,000	26,050	19.696
07 Dec 2021 - 07 Dec 2021	JADI	XOX BHD [SSH]	7,000	212,000	19.696
06 Dec 2021 - 06 Dec 2021	JADI	XOX BHD [SSH]	5,000	205,000	19.045
06 Dec 2021 - 06 Dec 2021 09 Dec 2021 - 09 Dec 2021	JADI	XOX (HONG KONG) LIMITED [SSH] DATO' NG AIK KEE [SSH]	3,000	205,000 121,179	19.045 19.333
06 Dec 2021 - 06 Dec 2021	JCY	DATO' TAN SHIH LENG [DIR/CEO]	267	6,000	0.284
07 Dec 2021 - 07 Dec 2021	KAWAN	MR GAN THIAM CHAI [SSH]	1,000	98,882	27.503
07 Dec 2021 - 07 Dec 2021 07 Dec 2021 - 07 Dec 2021	KAWAN	MR GAN THIAM CHAI [DIR/CEO] MADAM KWAN SOK KAY [DIR/CEO]	1,000	98,882 30,436	27.503 8.465
07 Dec 2021 - 07 Dec 2021	KAWAN	MADAM KWAN SOK KAY [SSH]	1,000	30,436	8.465
01 Dec 2021 - 01 Dec 2021	KENANGA	TAN SRI DATO' PADUKA TENGKU NOOR ZAKIAH BINTI TENGKU ISMAIL [SSH]	-50	100,970	13.824
06 Dec 2021 - 08 Dec 2021	KFIMA	DATO' ROSMAN BIN ABDULLAH [DIR/CEO]	-45	20	0.007
02 Dec 2021 - 02 Dec 2021 02 Dec 2021 - 06 Dec 2021	KFIMA	ROSMAN BIN ABDULLAH [DIR/CEO] MR GAN HUNG KENG [DIR/CEO]	-0.2 152	65 54,437	0.023 25.398
02 Dec 2021 - 06 Dec 2021	KGB	MR ONG WENG LEONG [DIR/CEO]	152	54,335	25.351
02 Dec 2021 - 06 Dec 2021	KGB	MR SOH TONG HWA [DIR/CEO]	152	54,187	25.281
02 Dec 2021 - 06 Dec 2021 02 Dec 2021 - 06 Dec 2021	KGB	MR CHAM TECK KUANG [DIR/CEO] MR HU KEQIN [DIR/CEO]	152	52,871 52,871	24.668
06 Dec 2021 - 08 Dec 2021	KKB	DATO SRI KHO KAK BENG [DIR/CEO]	110	116,877	45.338
06 Dec 2021 - 08 Dec 2021	ККВ	DATO SRI KHO KAK BENG [SSH]	110	116,389	45.148
06 Dec 2021 - 08 Dec 2021	KKB	MADAM KHO POH LIN [DIR/CEO]	110	112,611	43.683
06 Dec 2021 - 08 Dec 2021 06 Dec 2021 - 08 Dec 2021	KKB	MR KHO POK TONG [SSH] MR KHO POK TONG [DIR/CEO]	110	112,187	43.518 43.518
06 Dec 2021 - 08 Dec 2021	KKB	MADAM KHO POH LIN [SSH]	110	112,011	43.45
06 Dec 2021 - 08 Dec 2021	KKB	DATIN SRI LIEW MOI FAH [SSH]	110	111,688	43.325
06 Dec 2021 - 08 Dec 2021 06 Dec 2021 - 08 Dec 2021	KKB	MADAM KHO POH JOO [SSH] KHO KAK BENG HOLDING COMPANY SDN. BHD. [SSH]	110	111,584	43.285
07 Dec 2021 - 07 Dec 2021	KLCC	EMPLOYEES PROVIDENT FUND BOARD [SSH]	26	179,545	9.945
07 Dec 2021 - 07 Dec 2021	KLCC	EMPLOYEES PROVIDENT FUND BOARD [SSH]	26	179,545	9.945
06 Dec 2021 - 06 Dec 2021	KLCC	EMPLOYEES PROVIDENT FUND BOARD [SSH]	40	179,518	9.944 9.944
06 Dec 2021 - 06 Dec 2021 01 Dec 2021 - 01 Dec 2021	KLCC	EMPLOYEES PROVIDENT FUND BOARD [SSH] EMPLOYEES PROVIDENT FUND BOARD [SSH]	0.1	179,518 179,479	9.944
01 Dec 2021 - 01 Dec 2021	KLCC	EMPLOYEES PROVIDENT FUND BOARD [SSH]	0.1	179,479	9.942
06 Dec 2021 - 08 Dec 2021	KLK	TAN SRI DATO' SERI LEE OI HIAN [SSH]	160	513,962	47.683
06 Dec 2021 - 08 Dec 2021 06 Dec 2021 - 08 Dec 2021	KLK	TAN SRI DATO' SERI LEE OI HIAN [DIR/CEO] DATO' LEE HAU HIAN [SSH]	160	513,962 513,880	47.683 47.675
06 Dec 2021 - 08 Dec 2021	KLK	DATO LEE HAU HIAN [DIR/CEO]	160	513,880	47.675
06 Dec 2021 - 08 Dec 2021	KLK	CUBIC CRYSTAL CORPORATION [SSH]	160	513,796	47.667
06 Dec 2021 - 08 Dec 2021	KLK	HIGH QUEST HOLDINGS SON BHD [SSH]	160	513,796	47.667
06 Dec 2021 - 08 Dec 2021 06 Dec 2021 - 08 Dec 2021	KLK	GRATEFUL BLESSINGS FOUNDATION [SSH] HIGH QUEST ANSTALT [SSH]	160	513,796 513,796	47.667 47.667
06 Dec 2021 - 08 Dec 2021	KLK	DI-YI SDN BHD [SSH]	160	513,796	47.667
06 Dec 2021 - 08 Dec 2021	KLK	GRATEFUL BLESSINGS INC. [SSH]	160	513,796	47.667
06 Dec 2021 - 08 Dec 2021	KLK	WAN HIN INVESTMENTS SDN BERHAD [SSH] BATLI KAWAN BERHAD [SSH]	160	513,773 513,318	47.665 47.623
06 Dec 2021 - 08 Dec 2021 06 Dec 2021 - 08 Dec 2021	KLK	BATU KAWAN BERHAD [SSH] ARUSHA ENTERPRISE SDN. BHD. [SSH]	160	513,318 513,318	47.623 47.623
06 Dec 2021 - 06 Dec 2021	KOMARK	KEY ALLIANCE GROUP BERHAD [SSH]	2,474	92,956	16.101
06 Dec 2021 - 06 Dec 2021	KOSSAN	MR LIM KUANG WANG [SSH]	53	1,201,589	47.092
29 Nov 2021 - 30 Nov 2021	KOSSAN	EMPLOYEES PROVIDENT FUND BOARD [SSH]	-2,472	208,958	8.189
08 Dec 2021 - 08 Dec 2021 08 Dec 2021 - 08 Dec 2021	KPOWER KPOWER	GRAND DEAL VISION SDN. BHD [SSH] CIK SARAH AZREEN BINTI ABDUL SAMAT [DIR/CEO]	-800	46,250 46,250	8.521 8.521
08 Dec 2021 - 08 Dec 2021	KPOWER	CIK SARAH AZREEN BINTI ABDUL SAMAT [SSH]	-800	46,250	8.521
06 Dec 2021 - 06 Dec 2021	KPOWER	CIK SARAH AZREEN BINTI ABDUL SAMAT [SSH]	-3,000	47,050	8.668
		CIK SARAH AZREEN BINTI ABDUL SAMAT [DIR/CEO]	2 000	47.050	8.668
06 Dec 2021 - 06 Dec 2021	KPOWER		-3,000	47,050	_
06 Dec 2021 - 06 Dec 2021 06 Dec 2021 - 06 Dec 2021 08 Dec 2021 - 09 Dec 2021	KPOWER KPOWER KSSC	GRAND DEAL VISION SDN. BHD [SSH] KOH SENG LEE [SSH]	-3,000 -3,000 290	47,050 47,050 19,133	8.668 16.609
06 Dec 2021 - 06 Dec 2021 08 Dec 2021 - 09 Dec 2021	KPOWER	GRAND DEAL VISION SDN. BHD [SSH]	-3,000	47,050	8.668 16.609
06 Dec 2021 - 06 Dec 2021	KPOWER KSSC	GRAND DEAL VISION SDN. BHD [SSH] KOH SENG LEE [SSH]	-3,000 290	47,050 19,133	8.668

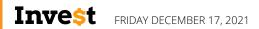
06 Dec 2021 - 07 Dec 2021 KSSC

MR YAP CHEE KHENG [DIR/CEO]

7.218

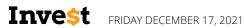
Notice Period is 05 De	cember - 11 I	December 2021			
Effective Change Date	Stock Name	Buyer/ Seller Name [Classification]	Bought /(Sold)	No. of Sha Trade	
Effective Change Date	Stock Ivallie	Buyer Seller Name (classification)	['000] Total	Total	% Held
06 Dec 2021 - 06 Dec 2021	KSSC	DR LIM PANG KIAM [SSH]	36	6,231	5.41
07 Dec 2021 - 08 Dec 2021	LBICAP	MR RAYMOND NG YEW FOONG [DIR/CEO]	744	61,024	57.9
07 Dec 2021 - 08 Dec 2021 07 Dec 2021 - 08 Dec 2021	LBICAP	MR RAYMOND NG YEW FOONG [SSH] DATO' NG CHIN HENG [SSH]	744	61,024	57.9 57.9
07 Dec 2021 - 08 Dec 2021	LBICAP	DATIN LOW WEE CHIN [SSH]	744	61,024	57.9
07 Dec 2021 - 08 Dec 2021	LBICAP	DATIN LOW WEE CHIN [DIR/CEO]	744	61,024	57.9
07 Dec 2021 - 08 Dec 2021 07 Dec 2021 - 08 Dec 2021	LBICAP	DATO' NG CHIN HENG [DIR/CEO] MISS NG POOI MUN [SSH]	744	61,024	57.9 56.95
07 Dec 2021 - 08 Dec 2021	LBICAP	DATIN CHAN LAI HAR [SSH]	744	59,774	56.71
07 Dec 2021 - 08 Dec 2021	LBICAP	MISS NG POOI CHENG [SSH]	744	59,774	56.71
07 Dec 2021 - 08 Dec 2021	LBICAP	DATO' NG TIONG SENG [SSH]	744	59,774	56.71
07 Dec 2021 - 08 Dec 2021 07 Dec 2021 - 08 Dec 2021	LBICAP	MISS NG POOI YEE [SSH] NG C.H. HOLDINGS SDN. BHD. [SSH]	744 644	59,774 41,574	56.71 39.44
07 Dec 2021 - 08 Dec 2021	LBICAP	GALAKSI SEJATI SDN. BHD. [SSH]	-690	6,493	6.16
07 Dec 2021 - 07 Dec 2021	LITRAK	EMPLOYEES PROVIDENT FUND BOARD [SSH]	-45	30,438	5.712
06 Dec 2021 - 06 Dec 2021	LITRAK	EMPLOYEES PROVIDENT FUND BOARD [SSH]	-106	30,482	5.72
02 Dec 2021 - 02 Dec 2021 30 Nov 2021 - 01 Dec 2021	LITRAK	EMPLOYEES PROVIDENT FUND BOARD [SSH] EMPLOYEES PROVIDENT FUND BOARD [SSH]	-286 -562	30,589	5.74 5.794
06 Dec 2021 - 07 Dec 2021	LTKM	DATO TAN KOK [DIR/CEO]	-28	110,569	77.259
06 Dec 2021 - 07 Dec 2021	LTKM	DATO TAN KOK [SSH]	-28	110,569	77.259
06 Dec 2021 - 07 Dec 2021	LTKM	LIM HOOI TIN [DIR/CEO]	-28	107,711	75.262
06 Dec 2021 - 07 Dec 2021 06 Dec 2021 - 07 Dec 2021	LTKM	DATIN LIM HOOI TIN [SSH] MISS TAN CHEE HUEY [DIR/CEO]	-28 -28	107,711 4,530	75.262 3.165
07 Dec 2021 - 07 Dec 2021	LUXCHEM	MADAM CHIN SONG MOOI [DIR/CEO]	268	448,180	41.891
07 Dec 2021 - 07 Dec 2021	LUXCHEM	MR TANG YING SEE [DIR/CEO]	268	448,180	41.891
07 Dec 2021 - 07 Dec 2021	LUXCHEM	MR TANG YING SEE [SSH]	268	432,965	40.469
07 Dec 2021 - 07 Dec 2021	LUXCHEM	MADAM CHIN SONG MOOI [DIR/CFO]	268	432,965	40.469
06 Dec 2021 - 06 Dec 2021 06 Dec 2021 - 06 Dec 2021	LUXCHEM	MADAM CHIN SONG MOOI [DIR/CEO] MR TANG YING SEE [DIR/CEO]	181	447,912 447,912	41.866 41.866
06 Dec 2021 - 06 Dec 2021	LUXCHEM	MR TANG YING SEE [SSH]	181	432,697	40.444
06 Dec 2021 - 06 Dec 2021	LUXCHEM	MADAM CHIN SONG MOOI [SSH]	181	432,697	40.444
02 Dec 2021 - 02 Dec 2021	LUXCHEM	MR TANG YING SEE [DIR/CEO]	500	447,731	41.849
02 Dec 2021 - 02 Dec 2021 02 Dec 2021 - 02 Dec 2021	LUXCHEM	MADAM CHIN SONG MOOI [DIR/CEO] MR TANG YING SEE [SSH]	500	447,731 432,516	41.849
02 Dec 2021 - 02 Dec 2021 02 Dec 2021 - 02 Dec 2021	LUXCHEM	MR TANG YING SEE [SSH] MADAM CHIN SONG MOOI [SSH]	500	432,516	40.427
07 Dec 2021 - 10 Dec 2021	LYC	MR TEE CHEE CHIANG [SSH]	595	25,113	5.406
07 Dec 2021 - 07 Dec 2021	MACPIE	XOX (HONG KONG) LIMITED [SSH]	22,400	150,000	15.849
07 Dec 2021 - 07 Dec 2021	MACPIE	XOX BHD [SSH]	22,400	150,000	15.849
06 Dec 2021 - 06 Dec 2021 06 Dec 2021 - 06 Dec 2021	MACPIE	XOX (HONG KONG) LIMITED [SSH] XOX BHD [SSH]	35,000 35,000	127,600	13.482
10 Dec 2021 - 10 Dec 2021	MAG	MR NG MIN LIN [SSH]	1,000	349,379	24.808
10 Dec 2021 - 10 Dec 2021	MAG	MR NG MIN LIN [DIR/CEO]	1,000	349,379	24.808
07 Dec 2021 - 07 Dec 2021	MAG	MR NG MIN LIN [DIR/CEO]	850	348,379	24.737
07 Dec 2021 - 07 Dec 2021	MAG	MR NG MIN LIN [SSH]	850	348,379	24.737
07 Dec 2021 - 07 Dec 2021 06 Dec 2021 - 06 Dec 2021	MALAKOF	EMPLOYEES PROVIDENT FUND BOARD [SSH] EMPLOYEES PROVIDENT FUND BOARD [SSH]	-188 -395	609,705	12.476 12.479
02 Dec 2021 - 02 Dec 2021	MALAKOF	EMPLOYEES PROVIDENT FUND BOARD [SSH]	-579	610,288	12.488
01 Dec 2021 - 01 Dec 2021	MALAKOF	EMPLOYEES PROVIDENT FUND BOARD [SSH]	-75	610,867	12.499
30 Nov 2021 - 30 Nov 2021	MALAKOF	EMPLOYEES PROVIDENT FUND BOARD [SSH]	-599	610,942	12.501
06 Dec 2021 - 08 Dec 2021 06 Dec 2021 - 08 Dec 2021	MALTON MALTON	TAN SRI LIM SIEW CHOON [DIR/CEO] TAN SRI LIM SIEW CHOON (SSH)	511	227,492	43.074
01 Dec 2021 - 02 Dec 2021	MALTON	TAN SRI LIM SIEW CHOON [DIR/CEO]	373	226,981	42.978
01 Dec 2021 - 02 Dec 2021	MALTON	TAN SRI LIM SIEW CHOON [SSH]	373	226,981	42.978
07 Dec 2021 - 07 Dec 2021	MATRIX	EMPLOYEES PROVIDENT FUND BOARD [SSH]	-500	80,057	9.597
06 Dec 2021 - 06 Dec 2021	MATRIX	EMPLOYEES PROVIDENT FUND BOARD [SSH]	2	80,558	9.657
02 Dec 2021 - 02 Dec 2021 01 Dec 2021 - 01 Dec 2021	MATRIX	EMPLOYEES PROVIDENT FUND BOARD [SSH] EMPLOYEES PROVIDENT FUND BOARD [SSH]	-246 41	80,556 80,803	9.656 9.686
30 Nov 2021 - 30 Nov 2021	MATRIX	EMPLOYEES PROVIDENT FUND BOARD [SSH]	-224	80,762	9.681
06 Dec 2021 - 06 Dec 2021	MAYBANK	EMPLOYEES PROVIDENT FUND BOARD [SSH]	180	1,683,163	14.17
02 Dec 2021 - 02 Dec 2021	MAYBANK	EMPLOYEES PROVIDENT FUND BOARD [SSH]	3,570	1,682,983	14.175
01 Dec 2021 - 01 Dec 2021 30 Nov 2021 - 30 Nov 2021	MAYBANK	EMPLOYEES PROVIDENT FUND BOARD [SSH] EMPLOYEES PROVIDENT FUND BOARD [SSH]	5,000 3,000	1,679,413	14.145
06 Dec 2021 - 06 Dec 2021	MBMR	EMPLOYEES PROVIDENT FUND BOARD [SSH]	39	35,261	9.021
06 Dec 2021 - 06 Dec 2021	MEGASUN	DATO' SRI LIANG CHEE FONG [DIR/CEO]	1,500	110,777	19.537
06 Dec 2021 - 06 Dec 2021	MEGASUN	DATO' SRI LIANG CHEE FONG [SSH]	1,500	110,777	19.537
06 Dec 2021 - 06 Dec 2021	MEGASUN	DATO YOW MOOI SIN [DIR/CEO]	3,000	76,440	13.481
06 Dec 2021 - 06 Dec 2021 07 Dec 2021 - 08 Dec 2021	MEGASUN MENANG	DATO YOW MOOI SIN [SSH] DATO' LEE CHIN HWA [SSH]	3,000 23,810	76,440 79,403	13.481 16.514
07 Dec 2021 - 08 Dec 2021	MENANG	MR LEE MIN HUAT [SSH]	23,810	56,719	11.797
07 Dec 2021 - 08 Dec 2021	MENANG	MR LEE MIN HUAT [DIR/CEO]	23,810	56,719	11.797
07 Dec 2021 - 08 Dec 2021	MENANG	CHIN LEONG THYE SDN. BHD. [SSH]	23,810	51,246	10.659
06 Dec 2021 - 06 Dec 2021 07 Dec 2021 - 07 Dec 2021	MERIDIAN MGRC	DATO TIONG KWING HEE [SSH] PIXELVEST SDN BHD [SSH]	-750 180	9,966	5.862 8.024
07 Dec 2021 - 10 Dec 2021	MIECO	DATO' SRI NG AH CHAI [DIR/CEO]	35,100	517,572	61.616
07 Dec 2021 - 10 Dec 2021	MIECO	DATO' SRI NG AH CHAI [SSH]	35,100	517,572	61.616
01 Dec 2021 - 01 Dec 2021	MIKROMB	MR LOW KHEK HENG @ LOW CHOON HUAT [SSH]	500	102,931	17.469
08 Dec 2021 - 08 Dec 2021 08 Dec 2021 - 08 Dec 2021	MINETEC	MR CHOY SEN @ CHIN KIM SANG [DIR/CEO] MR CHOY SEN @ CHIN KIM SANG [SSH]	100	175,553 175,553	15.065 15.065
07 Dec 2021 - 07 Dec 2021	MINETEC	MR CHOY SEN @ CHIN KIM SANG [DIR/CEO]	300	175,453	15.056
07 Dec 2021 - 07 Dec 2021	MINETEC	MR CHOY SEN @ CHIN KIM SANG [SSH]	300	175,453	15.056
07 Dec 2021 - 07 Dec 2021	MISC	EMPLOYEES PROVIDENT FUND BOARD [SSH]	150	537,235	12.04
06 Dec 2021 - 06 Dec 2021 02 Dec 2021 - 02 Dec 2021	MISC	EMPLOYEES PROVIDENT FUND BOARD [SSH] EMPLOYEES PROVIDENT FUND BOARD [SSH]	500 332	537,084	12.03 12.02
02 Dec 2021 - 02 Dec 2021 01 Dec 2021 - 01 Dec 2021	MISC	EMPLOYEES PROVIDENT FUND BOARD [SSH] EMPLOYEES PROVIDENT FUND BOARD [SSH]	1,000	536,584 536,253	12.02
30 Nov 2021 - 30 Nov 2021	MISC	EMPLOYEES PROVIDENT FUND BOARD [SSH]	1,000	535,253	11.99
09 Dec 2021 - 09 Dec 2021	MLAB	NETX HOLDINGS BERHAD [SSH]	10,975	333,335	23
09 Dec 2021 - 09 Dec 2021	MLAB	FIRST UNITED TECHNOLOGY LTD [SSH]	10,975	333,335	23
08 Dec 2021 - 08 Dec 2021 08 Dec 2021 - 08 Dec 2021	MLAB	FIRST UNITED TECHNOLOGY LTD [SSH] NETX HOLDINGS BERHAD [SSH]	62,000	322,360 322,360	22.24
07 Dec 2021 - 07 Dec 2021	MLAB	FIRST UNITED TECHNOLOGY LTD [SSH]	10,000	260,360	17.96
07 Dec 2021 - 07 Dec 2021	MLAB	NETX HOLDINGS BERHAD [SSH]	10,000	260,360	17.96
06 Dec 2021 - 06 Dec 2021	MLAB	FIRST UNITED TECHNOLOGY LTD [SSH]	62,730	250,360	17.27
06 Dec 2021 - 06 Dec 2021 01 Dec 2021 - 01 Dec 2021	MLAB	NETX HOLDINGS BERHAD [SSH] MR MANUEL ZARAUZA BRANDULAS [DIR/CEO]	62,730	250,360	17.27
01 Dec 2021 - 01 Dec 2021 07 Dec 2021 - 07 Dec 2021	MPI MSNIAGA	MR MANUEL ZARAUZA BRANDULAS [DIR/CEO] SHAPADU CAPITAL SDN. BHD. [SSH]	-10 38	298 14,992	0.15 24.82
06 Dec 2021 - 06 Dec 2021	MSNIAGA	SHAPADU CAPITAL SDN. BHD. [SSH]	67	14,954	24.757
06 Dec 2021 - 08 Dec 2021	MUDA	TAN SRI LIM GUAN TEIK [SSH]	120	128,949	42.271
06 Dec 2021 - 08 Dec 2021	MUDA	DATUK WIRA LIM CHIUN CHEONG [SSH]	120	128,949	42.272
06 Dec 2021 - 08 Dec 2021 06 Dec 2021 - 08 Dec 2021	MUDA	TAN SRI LIM GUAN TEIK [DIR/CEO] PUAN SRI TEOW SOOK INN @ TEO AH KIANG [SSH]	120	128,949	42.271 42.271
06 Dec 2021 - 08 Dec 2021	MUDA	DATUK WIRA LIM CHIUN CHEONG [DIR/CEO]	120	128,949	42.271
06 Dec 2021 - 08 Dec 2021	MUDA	MISS LIM YEN WEE [DIR/CEO]	120	119,357	39.127
06 Dec 2021 - 08 Dec 2021	MUDA	MISS LIM YEN WEE [SSH]	120	119,357	39.127
06 Dec 2021 - 08 Dec 2021	MUDA	DATIN CHEONG KOON HOOI [SSH]	120	118,667	38.9

		leember - 111	December 2021	Bought	No. of Sha	res Af
CROPATION (COLOR) MADAM Modern Montre (Margoland) 20 11.24 20 CROPATION (COLOR) MADAM Medic (Margoland) 41 20 20 CROPATION (COLOR) MADAM MADAM MEDIC (MARGOLAND) 41 30.00 30 CROPATION (COLOR) MADAM MADAM MEDIC (MARGOLAND) 40 30.00 30 CROPATION (COLOR) MADAM MEDIC (MARGOLAND) MADAM MEDIC (MARGOLAND) 40 40 40 CROPATION (COLOR) MADAM MEDIC (MARGOLAND) MEDIC (MARGOLAND) 40	Effective Change Date	Stock Name	Buyer/ Seller Name [Classification]	/ (Sold) ['000]		
Seminary 1998 Seminary 1999 Seminary 199						% H
No. 02.001.71 02.002.000 NANN SIGN SEMBROWN DEPART SERVER SERVE						38.75
1967 1967						38.75
Separation Sep	6 Dec 2021 - 08 Dec 2021	MUDA	DATO' AZAMAN ABU BAKAR [SSH]	120	115,478	37.85
SECURITY CONTRICT				_		37.85
2000 2000				_		37.5
1967 1967 1967 1968 1969				1	-	-
1967 1967 1967 1967 1967 1967 1967 1968 1968 1969						23.2
1968 1969				141		23.2
1962 1962 1962 1960	1 Dec 2021 - 02 Dec 2021	MUDA	TAN SRI LIM GUAN TEIK [DIR/CEO]	103	128,829	42.2
COURT COUR	1 Dec 2021 - 02 Dec 2021	MUDA	TAN SRI LIM GUAN TEIK [SSH]	103	128,829	42.2
COMPACE PROPER 1900 19						-
MARCE MARC						-
SECURITY MACCAS				1		
SECURITY	Dec 2021 - 02 Dec 2021	MUDA	MISS LIM YEN WEE [SSH]	103	119,237	39.0
SECURITY MACHIBITY MACHI	Dec 2021 - 02 Dec 2021	MUDA	DATIN CHEONG KOON HOOI [SSH]	103	118,547	38.8
BECAURIS CIRCLES MAD. MAGAS MERGE MERGE 13 13 13 13 13 13 13 1					-	-
SECURITY CONTRIBUTION 1900 19						-
CAMERIAN DEPOSITION CONTINUES OF CONTINU					_	+
COURT COUR	Dec 2021 - 02 Dec 2021	MUDA		103	_	+
CONTRIBUTION DOUBLY MUNICH SOME MARKSONS MUNICH S	Dec 2021 - 02 Dec 2021	MUDA	HARTABAN HOLDINGS SDN BHD [SSH]	103	114,547	37.5
1962 1962						+
1902,000,000,000,000,000,000,000,000,000,					-	
RECENT OPEN METAL META						+
December Profession				-		-
CEMPART COMPART COMP						+
Company Comp	Poec 2021 - 02 Dec 2021	NCT	DATO' YAP FOOK CHOY [SSH]	55,000	449,234	56.3
Dec 2007 2					_	+
COMPAIR COMP						+
December 2017 MISTORN MORNEY MINE PERMIS SEMI 55 4-786 10 10 10 10 10 10 10 1				-	-	+
DECEMBER		1101		-		+
CAMP				15		-
1962 1962 1963 1963 1963 1964 1966	Dec 2021 - 02 Dec 2021	NESTCON	MR ONG YONG CHUAN [SSH]	15	64,796	10.0
Dec 2017 10 Pet 2017 10 Pet 1						-
Dec. 2017 Dec.					-	+
New York 1969 196						+
Dec. 2011 Dec. 2011 NETX NETTE CLOBEL BERNED [SSP] 15,000 19,000 20,000 19,000 20,000 19,000 20,000 19,000 20,000 19,000 20,000 19,000 20,000 19,000 20,000 19,000 20,000 19,000 20,000 19,000 20,000 19,000 20,000 19,000 20,00						+
Dec. 2017 O. Dec. 2011 METX	3 Dec 2021 - 08 Dec 2021	NETX	FINTEC GLOBAL LIMITED [SSH]	4,500	193,990	23.2
Per 2017 10 Per 2017 NETT	3 Dec 2021 - 08 Dec 2021	NETX	FINTEC GLOBAL BERHAD [SSH]	4,500	193,990	23.2
SECURE SECURI SECURI SECURI SECURI SECURI SECURI SECURI S						+
Dec. 2021 - 10 Dec. 2021				-		+
Dec. 2021 - 10 Dec. 2021 NETX						+
Dec 2021-10 Dec 2021 NETX	2 Dec 2021 - 02 Dec 2021					+
1	2 Dec 2021 - 02 Dec 2021	NETX	FINTEC GLOBAL LIMITED [SSH]	21,645	153,429	18.3
Dec 2021 - 00 Dec 2021 NESSIGNAM COUNAF PIRST LOGIS SON BHD [SSH]		NETX		-5,010	47,460	5.68
Dec 2021-1-02 Dec 2021 ORGODA DATO GAN KONG HID (SSH) 190						-
Dec 2021 - 00 Dec 2021 OFF OATOC SAN KONG HICK (SSH) S90 330,883 737,760 730,000						-
Dec 2021-1-07 Dec 2021						+
Dec 2021-1-07 Dec 2021 OCNCASH MRTAN SIEW CHIN [SIR] OEC 2021-1-07 Dec 2021 OCNCASH MRTAN SIEW CHIN [SIR] OEC 2021-1-07 Dec 2021 OCNCASH MRTAN SIEW CHIN [SIR] OEC 2021-1-07 Dec 2021 OCNCASH MRTAN SIEW CHIN [SIR] OEC 2021-1-07 Dec 2021 OCNCASH MRS CHIN SIEW CHIN [SIR] OEC 2021-1-08 Dec 2021 OFI DATUK SERI SON CHEN CHIAN [SIR] OEC 2021-1-08 Dec 2021 OFI DATUK SERI SON CHEN CHIAN [SIR] OEC 2021-1-08 DEC 2021 OFI DATUK SERI SON CHEN CHIAN [SIR] OEC 2021-1-08 DEC 2021 OFI DATUK SERI SON CHEN CHIAN [SIR] OEC 2021-1-08 DEC 2021 OFI DATUK SERI SON CHEN CHIAN [SIR] OEC 2021-1-08 DEC 2021 OFI DATUK SERI SON CHEN CHIAN [SIR] OEC 2021-1-08 DEC 2021 OFI DATUK SERI SON CHEN CHIAN [SIR] OEC 2021-1-09 DEC 2021 OFI DATUK SERI SON CHEN CHIAN [SIR] OEC 2021-1-09 DEC 2021 OFI DATUK SERI SON CHEN CHIAN [SIR] OEC 2021-1-09 DEC 2021 OFI DATUK SERI SON CHEN CHIAN [SIR] OEC 2021-1-09 DEC 2021 OFI DATUK SERI SON CHEN CHIAN [SIR] OEC 2021-1-09 DEC 2021 OFI DATUK SERI SON CHEN CHIAN [SIR] OEC 2021-1-09 DEC 2021 OFI DATUK SERI SON CHEN CHIAN [SIR] OEC 2021-1-09 DEC 2021 OFI DATUK SERI SON CHEN CHIAN [SIR] OEC 2021-1-09 DEC 2021 OFI DATUK SERI SON CHEN CHIAN [SIR] OEC 2021-1-09 DEC 2021 OFI DATUK SERI SON CHEN CHIAN [SIR] OEC 2021-1-09 DEC 2021 OEL 2021 OLIMPIA DATUK SERI SON CHEN CHIAN [SIR] OEC 2021-1-09 DEC 2021 OLIMPIA DATUK SERI SON CHEN CHIAN [SIR] OEC 2021-1-09 DEC 2021 OLIMPIA DATUK SERI SON CHEN CHIAN [SIR] OEC 2021-1-09 DEC 2021 OLIMPIA DATUK SERI SON CHEN CHIAN [SIR] OEC 2021-1-09 DEC 2021 OLIMPIA DATUK SERI SON CHEN CHIAN [SIR] OEC 2021-1-09 DEC 2021 OLIMPIA DATUK SERI SON CHEN CHIAN [SIR] OEC 2021-1-09 DEC 2021 OLIMPIA DATUK SERI SON CHEN	Dec 2021 - 02 Dec 2021	NGGB	DATO' GAN KONG HIOK [SSH]	390	130,848	17.3
Dec 2021-1-07 Dec 2021 OCHCASH	Dec 2021 - 07 Dec 2021	ОСВ	MR CHOY CHENG CHOONG [SSH]	192	7,430	7.22
Dec 2021-1-00 Dec 2021						+
DEC 2021-1-09 DEC 2021 OFI DATUK SERI SON CHEN CHUAN [SSH] 100 107,722 44,0						+
DEC 2021-00 Dec 2021 OFI DATUK SERI SON CHEN CHUAN [SSH] 100 107,222 44,0						+
DEC 2021-08 Dec 2021 OFF						+
Dec 2021 - OF Dec 2021 OFF DATUK SERI SON CHEN CHUAN [SSH] O.4 107.592 44.6	3 Dec 2021 - 08 Dec 2021	OFI	DATUK SERI SON CHEN CHUAN [DIR/CEO]	30	107,622	44.8
Dec 2021 - 07 Dec 2021 OFI						+
DATUK SERI SON CHEN CHUAN [DIR/CEO] 30 107,592 44,6						+
DATUK SERI SON CHEN CHUAN [SSH] 30 107,592 44,8						+
Dec 2021 - 02 Dec 2021 OFI DATUK SERI SON CHEN CHUAN [SSH] 108 107,562 44,8						+
Dec 2021-06 Dec 2021 OLYMPIA TAN SRI DATO 'YAP YONG SEONG [SSH] 468 337,585 32.5				108		+
Dec 2021 - 06 Dec 2021 OLYMPIA TAN SRI DATO 'VAP YONG SEONG [DIR/CEO] 468 337,585 32.5	Dec 2021 - 02 Dec 2021	OFI	DATUK SERI SON CHEN CHUAN [DIR/CEO]	108	107,562	44.8
Dec 2021 - 06 Dec 2021 OLYMPIA DATO'SRI YAP WEE KEAT [SSH] 468 337,574 32.5						+
DATO SRI YAP WEE KEAT [DIR/CEO]						+
DEC 2021 - 06 DeC 2021 OLYMPIA DUAN SRI DATIN LEONG LI NAR [SSH] 468 337,529 325, 10						+
Dec 2021-06 Dec 2021 OLYMPIA DATUK YAP WEE CHUN [SSH] 468 337,529 32,531						+
Dec 2021 - 01 Dec 2021 OMESTI		OLYMPIA				+
Dec 2021 - 01 Dec 2021	Dec 2021 - 06 Dec 2021	OLYMPIA		468	157,529	+
Dec 2021 - 06 Dec 2021 PADINI EMPLOYEES PROVIDENT FUND BOARD [SSH] 150 36,511 5.55						+
Dec 2021 - 02 Dec 2021 PADINI EMPLOYEES PROVIDENT FUND BOARD [SSH] 44 36,361 5.52						+
Dec 2021 - 01 Dec 2021 PADINI EMPLOYEES PROVIDENT FUND BOARD [SSH] 53 36,316 5.55 Nov 2021 - 30 Nov 2021 PADINI EMPLOYEES PROVIDENT FUND BOARD [SSH] 53 36,233 5.56 Dec 2021 - 07 Dec 2021 PANAMY EMPLOYEES PROVIDENT FUND BOARD [SSH] -3 8,149 13.4 Dec 2021 - 07 Dec 2021 PANAMY EMPLOYEES PROVIDENT FUND BOARD [SSH] -2 8,152 13.4 Dec 2021 - 07 Dec 2021 PAVREIT EMPLOYEES PROVIDENT FUND BOARD [SSH] 0.9 297,733 9.76 Dec 2021 - 08 Dec 2021 PAVREIT EMPLOYEES PROVIDENT FUND BOARD [SSH] 300 297,732 9.76 Dec 2021 - 07 Dec 2021 PAVREIT EMPLOYEES PROVIDENT FUND BOARD [SSH] 479 296,954 9.73 Dec 2021 - 07 Dec 2021 PAVREIT EMPLOYEES PROVIDENT FUND BOARD [SSH] 2,957 2,921,873 15.6 Dec 2021 - 07 Dec 2021 PBBANK EMPLOYEES PROVIDENT FUND BOARD [SSH] 12,931 2,918,916 15.6 Dec 2021 - 08 Dec 2021 PBBANK EMPLOYEES PROVIDENT FUND BOARD [SSH] 9,000 2,905,985 14.5 Dec 2021 - 01 Dec 2021 PBBANK EMPLOYEES PROVIDENT FUND BOARD [SSH] 9,000 2,896,870 14.5 Dec 2021 - 01 Dec 2021 PBBANK EMPLOYEES PROVIDENT FUND BOARD [SSH] 9,000 2,896,870 14.5 Dec 2021 - 01 Dec 2021 PBBANK EMPLOYEES PROVIDENT FUND BOARD [SSH] 9,000 2,896,870 14.5 Dec 2021 - 01 Dec 2021 PBBANK EMPLOYEES PROVIDENT FUND BOARD [SSH] 9,000 2,896,870 14.5 Dec 2021 - 01 Dec 2021 PCHEM EMPLOYEES PROVIDENT FUND BOARD [SSH] 9,000 2,896,870 14.5 Dec 2021 - 03 Dec 2021 PCHEM EMPLOYEES PROVIDENT FUND BOARD [SSH] 9,000 2,896,870 14.5 Dec 2021 - 04 Dec 2021 PCHEM EMPLOYEES PROVIDENT FUND BOARD [SSH] 9,000 2,896,870 14.5 Dec 2021 - 05 Dec 2021 PCHEM EMPLOYEES PROVIDENT FUND BOARD [SSH] 9,000 2,896,870 14.5 Dec 2021 - 05 Dec 2021 PCHEM EMPLOYEES PROVIDENT FUND BOARD [SSH] 9,000 2,896,870 14.5 Dec 2021 - 07 Dec 2021 PCHEM EMPLOYEES PROVIDENT FUND BOARD [SSH] 3,368 528,055 6.66 Dec 2021 - 07 Dec 2021 PCHEM EMPLOYEES PROVIDENT FUND BOARD [SSH] 3,568 528,055 6.66 Dec 2021 - 07 Dec 2021 PCHEM EMPLOYEES PROVIDENT FUND BOARD [SSH] 3,741 524,397 6.55 Dec 2021 - 07 Dec 2021 PCHEM EMPLOYEES PROVIDENT FUND BOARD [SSH] 3,741 524,397 6.55 Dec 2021 - 07 Dec 2021 PCHEM EMPLOYEES PROVIDENT FUND BOARD [SSH] 3,741						+
20						+
Dec 2021 - 02 Dec 2021 PANAMY EMPLOYEES PROVIDENT FUND BOARD [SSH] -2 8.152 13.4		PADINI				+
Dec 2021 - 07 Dec 2021 PAVREIT EMPLOYEES PROVIDENT FUND BOARD [SSH] 0.9 297,733 9.7					-	+
Dec 2021 - 06 Dec 2021 PAVREIT EMPLOYEES PROVIDENT FUND BOARD [SSH] 300 29,732 9,76						+
Nov 2021 - 30 Nov 2021 PAVREIT EMPLOYEES PROVIDENT FUND BOARD [SSH] 479 296,954 9.72						+
Dec 2021 - 07 Dec 2021 PBBANK EMPLOYEES PROVIDENT FUND BOARD [SSH] 2,957 2,921,873 15,0 Dec 2021 - 06 Dec 2021 PBBANK EMPLOYEES PROVIDENT FUND BOARD [SSH] 12,931 2,918,916 15,0 Dec 2021 - 02 Dec 2021 PBBANK EMPLOYEES PROVIDENT FUND BOARD [SSH] 9,000 2,905,985 14,5 Dec 2021 - 01 Dec 2021 PBBANK EMPLOYEES PROVIDENT FUND BOARD [SSH] 9,000 2,896,870 14,5 Dec 2021 - 03 Nov 2021 PBBANK EMPLOYEES PROVIDENT FUND BOARD [SSH] 6,000 2,887,870 14,5 Dec 2021 - 07 Dec 2021 PCHEM EMPLOYEES PROVIDENT FUND BOARD ("EPF BOARD") [SSH] -2,494 522,180 6,55 Dec 2021 - 02 Dec 2021 PCHEM EMPLOYEES PROVIDENT FUND BOARD ("EPF BOARD") [SSH] -3,382 524,673 6,55 Dec 2021 - 02 Dec 2021 PCHEM EMPLOYEES PROVIDENT FUND BOARD ("EPF BOARD") [SSH] 3,658 528,055 6,66 Dec 2021 - 02 Dec 2021 PCHEM EMPLOYEES PROVIDENT FUND BOARD ("EPF BOARD") [SSH] 3,741 524,397 6,55 Dec 2021 - 03 Nov 2021 PCHEM EMPLOYEES PROVIDENT FUND BOARD ("EPF BOARD") [SSH] 3,741 524,397 6,55 Dec 2021 - 03 Nov 2021 PCHEM EMPLOYEES PROVIDENT FUND BOARD ("EPF BOARD") [SSH] 3,741 524,397 6,55 Dec 2021 - 03 Nov 2021 PCHEM EMPLOYEES PROVIDENT FUND BOARD ("EPF BOARD") [SSH] 3,741 524,397 6,55 Dec 2021 - 03 Dec 2021 PCHEM EMPLOYEES PROVIDENT FUND BOARD ("EPF BOARD") [SSH] 3,741 524,397 6,55 Dec 2021 - 03 Dec 2021 PENTA EMPLOYEES PROVIDENT FUND BOARD ("EPF BOARD") [SSH] 3,741 42,283 5,93 Dec 2021 - 03 Dec 2021 PENTA EMPLOYEES PROVIDENT FUND BOARD [SSH] 3,741 42,283 5,93 Dec 2021 - 03 Dec 2021 PENTA EMPLOYEES PROVIDENT FUND BOARD [SSH] 3,741 42,283 5,93 Dec 2021 - 03 Dec 2021 PENTA EMPLOYEES PROVIDENT FUND BOARD [SSH] 3,741 42,283 5,93 Dec 2021 - 03 Dec 2021 PENTA EMPLOYEES PROVIDENT FUND BOARD [SSH] 3,741 3,741 42,283 5,93 Dec 2021 - 03 Dec 2021 PENTA EMPLOYEES PROVIDENT FUND BOARD [SSH] 3,741 3,741 42,283 5,93 Dec 2021 - 03 Dec 2021 PENTA EMPLOYEES PROVIDENT FUND BOARD [SSH] 3,741 3,741						+
Dec 2021 - 06 Dec 2021 PBBANK EMPLOYEES PROVIDENT FUND BOARD [SSH] 12,931 2,918,916 15,000 2,905,985 14,500 2,905,985						+
Dec 2021 - 01 Dec 2021 PBBANK EMPLOYEES PROVIDENT FUND BOARD [SSH] 9,000 2,896,870 14.8 Nov 2021 - 30 Nov 2021 PBBANK EMPLOYEES PROVIDENT FUND BOARD [SSH] 6,000 2,887,870 14.8 Dec 2021 - 07 Dec 2021 PCHEM EMPLOYEES PROVIDENT FUND BOARD ("EPF BOARD") [SSH] -2,494 522,180 6,52 Dec 2021 - 06 Dec 2021 PCHEM EMPLOYEES PROVIDENT FUND BOARD ("EPF BOARD") [SSH] -3,382 524,673 6,55 Dec 2021 - 02 Dec 2021 PCHEM EMPLOYEES PROVIDENT FUND BOARD ("EPF BOARD") [SSH] 3,658 528,055 6,66 Dec 2021 - 01 Dec 2021 PCHEM EMPLOYEES PROVIDENT FUND BOARD ("EPF BOARD") [SSH] 3,741 524,397 6,55 Nov 2021 - 30 Nov 2021 PCHEM EMPLOYEES PROVIDENT FUND BOARD ("EPF BOARD") [SSH] 2,961 520,656 6,50 Dec 2021 - 07 Dec 2021 PENTA EMPLOYEES PROVIDENT FUND BOARD [SSH] 137 42,283 5,93 Dec 2021 - 02 Dec 2021 PENTA EMPLOYEES PROVIDENT FUND BOARD [SSH] -519 42,146 5,91 Nov 2021 - 30 Nov 2021 PERMAJU VSOLAR GROUP BERHAD [SSH]						_
Nov 2021 - 30 Nov 2021 PBBANK EMPLOYEES PROVIDENT FUND BOARD [SSH] 6,000 2,887,870 14.8		PBBANK				+
Dec 2021 - 07 Dec 2021 PCHEM EMPLOYEES PROVIDENT FUND BOARD ("EPF BOARD") [SSH] -2,494 522,180 6.55	Dec 2021 - 01 Dec 2021	PBBANK		9,000	2,896,870	14.9
Dec 2021 - 06 Dec 2021 PCHEM EMPLOYEES PROVIDENT FUND BOARD ("EPF BOARD") [SSH] 3,382 524,673 6.55						_
Dec 2021 - 02 Dec 2021 PCHEM EMPLOYEES PROVIDENT FUND BOARD ("EPF BOARD") [SSH] 3,658 528,055 6.60	Nov 2021 - 30 Nov 2021	I DOLLERA	1 12 2			_
Dec 2021 - 01 Dec 2021 PCHEM EMPLOYEES PROVIDENT FUND BOARD ("EPF BOARD") [SSH] 3,741 524,397 6.55 Nov 2021 - 30 Nov 2021 PCHEM EMPLOYEES PROVIDENT FUND BOARD ("EPF BOARD") [SSH] 2,961 520,656 6.50 Dec 2021 - 07 Dec 2021 PENTA EMPLOYEES PROVIDENT FUND BOARD [SSH] 137 42,283 5.93 Dec 2021 - 02 Dec 2021 PENTA EMPLOYEES PROVIDENT FUND BOARD [SSH] -519 42,146 5.91 Nov 2021 - 30 Nov 2021 PERMAJU VSOLAR GROUP BERHAD [SSH] 320,000 320,000 16.6 Nov 2021 - 30 Nov 2021 PERMAJU CUBETECH ASIA SDN. BHD. [SSH] 320,000 320,000 16.6	Nov 2021 - 30 Nov 2021 Dec 2021 - 07 Dec 2021			2 202		6.55
Nov 2021 - 30 Nov 2021 PCHEM EMPLOYEES PROVIDENT FUND BOARD ("EPF BOARD") [SSH] 2,961 520,656 6.50	Nov 2021 - 30 Nov 2021 Dec 2021 - 07 Dec 2021 Dec 2021 - 06 Dec 2021	PCHEM		_		6.00
Dec 2021 - 07 Dec 2021 PENTA EMPLOYEES PROVIDENT FUND BOARD [SSH] 137 42,283 5.93	Nov 2021 - 30 Nov 2021 Dec 2021 - 07 Dec 2021 Dec 2021 - 06 Dec 2021 Dec 2021 - 02 Dec 2021	PCHEM PCHEM	EMPLOYEES PROVIDENT FUND BOARD ("EPF BOARD") [SSH]	3,658	528,055	+
Dec 2021 - 02 Dec 2021 PENTA EMPLOYEES PROVIDENT FUND BOARD [SSH] -519 42,146 5.91 5.9	Nov 2021 - 30 Nov 2021 Dec 2021 - 07 Dec 2021 Dec 2021 - 06 Dec 2021 Dec 2021 - 02 Dec 2021 Dec 2021 - 01 Dec 2021	PCHEM PCHEM	EMPLOYEES PROVIDENT FUND BOARD ("EPF BOARD") [SSH] EMPLOYEES PROVIDENT FUND BOARD ("EPF BOARD") [SSH]	3,658 3,741	528,055 524,397	6.55
Nov 2021 - 30 Nov 2021 PERMAJU CUBETECH ASIA SDN. BHD. [SSH] 320,000 320,000 16.6	Nov 2021 - 30 Nov 2021 Dec 2021 - 07 Dec 2021 Dec 2021 - 06 Dec 2021 Dec 2021 - 02 Dec 2021 Dec 2021 - 01 Dec 2021 Nov 2021 - 30 Nov 2021	PCHEM PCHEM PCHEM	EMPLOYEES PROVIDENT FUND BOARD ("EPF BOARD") [SSH] EMPLOYEES PROVIDENT FUND BOARD ("EPF BOARD") [SSH] EMPLOYEES PROVIDENT FUND BOARD ("EPF BOARD") [SSH]	3,658 3,741 2,961	528,055 524,397 520,656	6.55
	Nov 2021 - 30 Nov 2021 Dec 2021 - 07 Dec 2021 Dec 2021 - 06 Dec 2021 Dec 2021 - 01 Dec 2021 Dec 2021 - 01 Dec 2021 Nov 2021 - 30 Nov 2021 Dec 2021 - 07 Dec 2021	PCHEM PCHEM PCHEM PCHEM PCHEM	EMPLOYEES PROVIDENT FUND BOARD ("EPF BOARD") [SSH] EMPLOYEES PROVIDENT FUND BOARD ("EPF BOARD") [SSH] EMPLOYEES PROVIDENT FUND BOARD ("EPF BOARD") [SSH] EMPLOYEES PROVIDENT FUND BOARD [SSH]	3,658 3,741 2,961 137	528,055 524,397 520,656 42,283	6.55 6.50 5.93
7 Dec 2021 - 07 Dec 2021 PERSTIM MITSUL& CO. LTD. [SSH] -0.6 9.374 7.26	O Nov 2021 - 30 Nov 2021 7 Dec 2021 - 07 Dec 2021 5 Dec 2021 - 06 Dec 2021 2 Dec 2021 - 02 Dec 2021 1 Dec 2021 - 01 Dec 2021 0 Nov 2021 - 30 Nov 2021 7 Dec 2021 - 07 Dec 2021 2 Dec 2021 - 07 Dec 2021 2 Dec 2021 - 07 Dec 2021 0 Nov 2021 - 30 Nov 2021	PCHEM PCHEM PCHEM PCHEM PCHEM PENTA PENTA PERMAJU	EMPLOYEES PROVIDENT FUND BOARD ("EPF BOARD") [SSH] EMPLOYEES PROVIDENT FUND BOARD ("EPF BOARD") [SSH] EMPLOYEES PROVIDENT FUND BOARD ("EPF BOARD") [SSH] EMPLOYEES PROVIDENT FUND BOARD [SSH] EMPLOYEES PROVIDENT FUND BOARD [SSH] VSOLAR GROUP BERHAD [SSH]	3,658 3,741 2,961 137 -519 320,000	528,055 524,397 520,656 42,283 42,146 320,000	6.55 6.50 5.93 5.91 16.6



Notice Period is 05 De	cember - 11 I	December 2021			
Effective Change Date	Stock Name	Buyer/ Seller Name [Classification]	Bought /(Sold)	No. of Sha Trade	
Effective change bate	Stock Hume	super sener name (chassification)	['000] Total	Total	% Held
07 Dec 2021 - 07 Dec 2021	PETDAG	EMPLOYEES PROVIDENT FUND BOARD ("EPF BOARD") [SSH]	25	111,773	11.251
06 Dec 2021 - 06 Dec 2021 02 Dec 2021 - 02 Dec 2021	PETDAG PETDAG	EMPLOYEES PROVIDENT FUND BOARD ("EPF BOARD") [SSH] EMPLOYEES PROVIDENT FUND BOARD ("EPF BOARD") [SSH]	134	111,748	11.248
01 Dec 2021 - 01 Dec 2021	PETDAG	EMPLOYEES PROVIDENT FUND BOARD ("EPF BOARD") [SSH]	67	111,603	11.234
30 Nov 2021 - 30 Nov 2021	PETDAG	EMPLOYEES PROVIDENT FUND BOARD ("EPF BOARD") [SSH]	132	111,536	11.227
07 Dec 2021 - 07 Dec 2021 06 Dec 2021 - 06 Dec 2021	PETGAS PETGAS	EMPLOYEES PROVIDENT FUND BOARD ("EPF BOARD") [SSH] EMPLOYEES PROVIDENT FUND BOARD ("EPF BOARD") [SSH]	142	264,796 264,653	13.382 13.375
02 Dec 2021 - 02 Dec 2021	PETGAS	EMPLOYEES PROVIDENT FUND BOARD ("EPF BOARD") [SSH]	1,000	264,470	13.366
01 Dec 2021 - 01 Dec 2021	PETGAS	EMPLOYEES PROVIDENT FUND BOARD ("EPF BOARD") [SSH]	1,000	263,470	13.315
30 Nov 2021 - 30 Nov 2021 06 Dec 2021 - 06 Dec 2021	PETGAS PMBTECH	EMPLOYEES PROVIDENT FUND BOARD ("EPF BOARD") [SSH]	472	262,470	13.265
06 Dec 2021 - 06 Dec 2021	PMBTECH	MR KOON POH MING [DIR/CEO] MADAM ONG SOO FAN [SSH]	-1,238 -1,238	51,269 51,269	24.118
06 Dec 2021 - 06 Dec 2021	РМВТЕСН	MR KOON POH MING [SSH]	-1,238	51,269	24.118
06 Dec 2021 - 06 Dec 2021	PMBTECH	MR KOON POH WENG [SSH]	-1,238	23,527	11.067
06 Dec 2021 - 06 Dec 2021 06 Dec 2021 - 06 Dec 2021	PMBTECH PMBTECH	MADAM CHAN POH CHOO [SSH] MR KOON POH WENG [DIR/CEO]	-1,238 -1,238	23,527	11.068
06 Dec 2021 - 06 Dec 2021	PMBTECH	DATO' KOON POH TAT [DIR/CEO]	-1,400	23,145	10.888
06 Dec 2021 - 06 Dec 2021	РМВТЕСН	DATO' KOON POH TAT [SSH]	-1,400	23,145	10.888
06 Dec 2021 - 06 Dec 2021 06 Dec 2021 - 06 Dec 2021	PMBTECH PMBTECH	MR KOON POH KONG [SSH] ESTATE OF KUAN POH FATT [SSH]	-1,238 -1,638	12,356 11,956	5.812 5.624
06 Dec 2021 - 06 Dec 2021	PMBTECH	WENG FATT STAINLESS STEEL SDN BHD [SSH]	-1,638	11,956	5.624
07 Dec 2021 - 07 Dec 2021	PPB	EMPLOYEES PROVIDENT FUND BOARD [SSH]	19	179,023	12.584
02 Dec 2021 - 02 Dec 2021	PPB	EMPLOYEES PROVIDENT FUND BOARD [SSH]	269	179,004	12.583
01 Dec 2021 - 01 Dec 2021 30 Nov 2021 - 30 Nov 2021	PPB PPB	EMPLOYEES PROVIDENT FUND BOARD [SSH] EMPLOYEES PROVIDENT FUND BOARD [SSH]	-500	178,666 178,440	12.559
06 Dec 2021 - 07 Dec 2021	PUC	MR TAN PEE TEE [SSH]	-8,899	78,385	5.643
01 Dec 2021 - 01 Dec 2021	PWRWELL	MADAM WONG YOKE YEN [SSH]	-10,000	326,846	56.299
01 Dec 2021 - 01 Dec 2021	PWRWELL	MADAM WONG YOKE YEN [DIR/CEO]	-10,000	326,846	56.299
02 Dec 2021 - 02 Dec 2021 02 Dec 2021 - 02 Dec 2021	REVENUE	MR NG SHIH CHIOW [SSH] MR NG SHIH CHIOW [DIR/CEO]	10	55,502 55,502	11.932 11.932
06 Dec 2021 - 06 Dec 2021	RGTECH	MR TEVANAIGAM RANDY CHITTY [DIR/CEO]	50	1,430	0.272
01 Dec 2021 - 01 Dec 2021	RGTECH	MR TEVANAIGAM RANDY CHITTY [DIR/CEO]	50	1,380	0.263
06 Dec 2021 - 06 Dec 2021	RHBBANK	EMPLOYEES PROVIDENT FUND BOARD [SSH]	1,234	1,753,192	42.318
02 Dec 2021 - 02 Dec 2021 01 Dec 2021 - 01 Dec 2021	RHBBANK	EMPLOYEES PROVIDENT FUND BOARD [SSH] EMPLOYEES PROVIDENT FUND BOARD [SSH]	1,000	1,751,958 1,750,958	42.288 42.264
30 Nov 2021 - 30 Nov 2021	RHBBANK	EMPLOYEES PROVIDENT FUND BOARD [SSH]	1,500	1,749,458	42.228
07 Dec 2021 - 07 Dec 2021	RHONEMA	DR YIP LAI SIONG [DIR/CEO]	75,632	6,176	3.075
06 Dec 2021 - 07 Dec 2021	ROHAS	TAN SRI NIK AWANG @ WAN AZMI BIN WAN HAMZAH [SSH]	183	210,265	44.486
06 Dec 2021 - 07 Dec 2021 07 Dec 2021 - 07 Dec 2021	ROHAS	PUAN SRI NIK ANIDA BINTI NIK MANSHOR [SSH] DATUK NOOR AZRIN BIN MOHD NOOR [DIR/CEO]	183	210,265 123,676	44.486 35.622
07 Dec 2021 - 07 Dec 2021	SEDANIA	DATUK NOOR AZRIN BIN MOHD NOOR [SSH]	60	123,676	35.622
06 Dec 2021 - 08 Dec 2021	SEM	TAN SRI DATO' SERI VINCENT TAN CHEE YIOUN [SSH]	27	500,408	44.429
02 Dec 2021 - 02 Dec 2021	SERSOL	TAN SRI DATO' SERI VINCENT TAN CHEE YIOUN [SSH]	6	500,381	44.426
01 Dec 2021 - 01 Dec 2021 01 Dec 2021 - 01 Dec 2021	SERSOL	CREDIT SUISSE GROUP AG [SSH] CREDIT SUISSE AG [SSH]	-520 -520	13,544	5.753 5.753
07 Dec 2021 - 07 Dec 2021	SIME	EMPLOYEES PROVIDENT FUND BOARD [SSH]	1,000	581,054	8.542
06 Dec 2021 - 06 Dec 2021	SIME	EMPLOYEES PROVIDENT FUND BOARD [SSH]	1,359	580,054	8.527
02 Dec 2021 - 02 Dec 2021 01 Dec 2021 - 01 Dec 2021	SIME	EMPLOYEES PROVIDENT FUND BOARD [SSH] EMPLOYEES PROVIDENT FUND BOARD [SSH]	1,795 2,822	578,695 576,900	8.507 8.481
29 Nov 2021 - 30 Nov 2021	SIME	EMPLOYEES PROVIDENT FUND BOARD [SSH]	1,930	574,078	8.439
08 Dec 2021 - 08 Dec 2021	SKPRES	KUMPULAN WANG PERSARAAN (DIPERBADANKAN) [SSH]	1,346	148,874	9.529
08 Dec 2021 - 08 Dec 2021	SKPRES	DATO' GAN KIM HUAT [SSH] DATO' GAN KIM HUAT [DIR/CEO]	1,000	626,368	40.091
08 Dec 2021 - 08 Dec 2021 06 Dec 2021 - 06 Dec 2021	SKPRES SKPRES	KUMPULAN WANG PERSARAAN (DIPERBADANKAN) [SSH]	1,000 -600	626,368 147,527	40.091 9.443
02 Dec 2021 - 02 Dec 2021	SKPRES	KUMPULAN WANG PERSARAAN (DIPERBADANKAN) [SSH]	1,350	148,127	9.481
06 Dec 2021 - 09 Dec 2021	SLVEST	CHIN HIN GROUP BERHAD [SSH]	7,704	183,591	27.502
06 Dec 2021 - 09 Dec 2021 06 Dec 2021 - 09 Dec 2021	SLVEST	MR CHIAU HAW CHOON [DIR/CEO] MR CHIAU HAW CHOON [SSH]	7,704 7,704	183,591 183,591	27.502 27.502
06 Dec 2021 - 09 Dec 2021	SLVEST	DATIN SERI WONG MEE LENG [SSH]	7,704	183,591	27.502
06 Dec 2021 - 09 Dec 2021	SLVEST	DATUK SERI CHIAU BENG TEIK JP [SSH]	7,704	183,591	27.502
06 Dec 2021 - 09 Dec 2021	SLVEST	PP CHIN HIN REALTY SDN. BHD. [SSH]	7,704	183,591	27.502
06 Dec 2021 - 09 Dec 2021 06 Dec 2021 - 06 Dec 2021	SLVEST-WA	DIVINE INVENTIONS SDN. BHD. [SSH] MR CHIAU HAW CHOON [DIR/CEO]	7,704 -2,000	183,591 7,665	27.502 4.837
06 Dec 2021 - 06 Dec 2021	SMILE	DATO DR. WONG RUEN YUAN [DIR/CEO]	200	131,021	52.324
06 Dec 2021 - 06 Dec 2021	SMILE	DATO DR. WONG RUEN YUAN [SSH]	200	130,921	52.324
06 Dec 2021 - 06 Dec 2021	SMILE	DATIN WONG CHIEN YUE [SSH]	200	130,676	52.185
06 Dec 2021 - 06 Dec 2021 06 Dec 2021 - 06 Dec 2021	SMILE	DATIN WONG CHIEN YUE [DIR/CEO] SMILE-LINK RESOURCES (M) SDN BHD [SSH]	200	130,676 113,669	52.185 45.394
29 Nov 2021 - 30 Nov 2021	SOP	TANG TIONG ING [DIR/CEO]	10	185	0.032
09 Dec 2021 - 09 Dec 2021	SPSETIA	KUMPULAN WANG PERSARAAN (DIPERBADANKAN) [SSH]	134	409,862	10.075
07 Dec 2021 - 07 Dec 2021					5.604
06 Dec 2021 - 06 Dec 2021	SPSETIA SPSETIA	EMPLOYEES PROVIDENT FUND BOARD [SSH]	-737 263	227,987	5.622
06 Dec 2021 - 06 Dec 2021 02 Dec 2021 - 02 Dec 2021	SPSETIA SPSETIA SPSETIA	EMPLOYEES PROVIDENT FUND BOARD [SSH] EMPLOYEES PROVIDENT FUND BOARD [SSH] EMPLOYEES PROVIDENT FUND BOARD [SSH]	-737 263 312	227,987 228,724 228,461	5.623 5.616
	SPSETIA	EMPLOYEES PROVIDENT FUND BOARD [SSH]	263	228,724	
02 Dec 2021 - 02 Dec 2021 01 Dec 2021 - 01 Dec 2021 30 Nov 2021 - 30 Nov 2021	SPSETIA SPSETIA SPSETIA SPSETIA	EMPLOYEES PROVIDENT FUND BOARD [SSH]	263 312 683 1,406	228,724 228,461 228,499 227,816	5.616 5.617 5.6
02 Dec 2021 - 02 Dec 2021 01 Dec 2021 - 01 Dec 2021 30 Nov 2021 - 30 Nov 2021 07 Dec 2021 - 07 Dec 2021	SPSETIA SPSETIA SPSETIA SPSETIA SPSETIA STRAITS	EMPLOYEES PROVIDENT FUND BOARD [SSH] DATO' SRI HO KAM CHOY [DIR/CEO]	263 312 683 1,406 153	228,724 228,461 228,499 227,816 143,757	5.616 5.617 5.6 18.412
02 Dec 2021 - 02 Dec 2021 01 Dec 2021 - 01 Dec 2021 30 Nov 2021 - 30 Nov 2021	SPSETIA SPSETIA SPSETIA SPSETIA	EMPLOYEES PROVIDENT FUND BOARD [SSH]	263 312 683 1,406	228,724 228,461 228,499 227,816	5.616 5.617 5.6
02 Dec 2021 - 02 Dec 2021 01 Dec 2021 - 01 Dec 2021 30 Nov 2021 - 30 Nov 2021 07 Dec 2021 - 07 Dec 2021 07 Dec 2021 - 07 Dec 2021	SPSETIA SPSETIA SPSETIA SPSETIA SPSETIA STRAITS STRAITS	EMPLOYEES PROVIDENT FUND BOARD [SSH] DATO' SRI HO KAM CHOY [DIR/CEO] DATO' SRI HO KAM CHOY [SSH]	263 312 683 1,406 153	228,724 228,461 228,499 227,816 143,757 143,757	5.616 5.617 5.6 18.412 18.412
02 Dec 2021 - 02 Dec 2021 01 Dec 2021 - 01 Dec 2021 30 Nov 2021 - 30 Nov 2021 07 Dec 2021 - 07 Dec 2021 07 Dec 2021 - 07 Dec 2021 06 Dec 2021 - 06 Dec 2021 06 Dec 2021 - 06 Dec 2021 07 Dec 2021 - 07 Dec 2021	SPSETIA SPSETIA SPSETIA SPSETIA SPSETIA STRAITS STRAITS STRAITS STRAITS SUNREIT	EMPLOYEES PROVIDENT FUND BOARD [SSH] DATO' SRI HO KAM CHOY [DIR/CEO] DATO' SRI HO KAM CHOY [SSH] EMPLOYEES PROVIDENT FUND BOARD [SSH]	263 312 683 1,406 153 153 868 868 37	228,724 228,461 228,499 227,816 143,757 143,604 143,604 528,488	5.616 5.617 5.6 18.412 18.412 18.392 18.392 15.43
02 Dec 2021 - 02 Dec 2021 01 Dec 2021 - 01 Dec 2021 30 Nov 2021 - 30 Nov 2021 07 Dec 2021 - 07 Dec 2021 07 Dec 2021 - 07 Dec 2021 06 Dec 2021 - 06 Dec 2021 07 Dec 2021 - 06 Dec 2021 07 Dec 2021 - 07 Dec 2021 08 Dec 2021 - 08 Dec 2021 09 Dec 2021 - 08 Dec 2021	SPSETIA SPSETIA SPSETIA SPSETIA STRAITS STRAITS STRAITS STRAITS SUNREIT SUNREIT	EMPLOYEES PROVIDENT FUND BOARD [SSH] DATO' SRI HO KAM CHOY [DIR/CEO] DATO' SRI HO KAM CHOY [SSH] DATO' SRI HO KAM CHOY [SSH] DATO' SRI HO KAM CHOY [DIR/CEO] EMPLOYEES PROVIDENT FUND BOARD [SSH] EMPLOYEES PROVIDENT FUND BOARD [SSH]	263 312 683 1,406 153 153 868 868 37 300	228,724 228,461 228,499 227,816 143,757 143,604 143,604 528,488 528,451	5.616 5.617 5.6 18.412 18.412 18.392 18.392 15.43
02 Dec 2021 - 02 Dec 2021 01 Dec 2021 - 01 Dec 2021 30 Nov 2021 - 30 Nov 2021 07 Dec 2021 - 07 Dec 2021 07 Dec 2021 - 07 Dec 2021 06 Dec 2021 - 06 Dec 2021 06 Dec 2021 - 06 Dec 2021 07 Dec 2021 - 07 Dec 2021	SPSETIA SPSETIA SPSETIA SPSETIA SPSETIA STRAITS STRAITS STRAITS STRAITS SUNREIT	EMPLOYEES PROVIDENT FUND BOARD [SSH] DATO' SRI HO KAM CHOY [DIR/CEO] DATO' SRI HO KAM CHOY [SSH] EMPLOYEES PROVIDENT FUND BOARD [SSH]	263 312 683 1,406 153 153 868 868 37	228,724 228,461 228,499 227,816 143,757 143,604 143,604 528,488	5.616 5.617 5.6 18.412 18.412 18.392 18.392 15.43
02 Dec 2021 - 02 Dec 2021 01 Dec 2021 - 01 Dec 2021 30 Nov 2021 - 30 Nov 2021 07 Dec 2021 - 07 Dec 2021 07 Dec 2021 - 07 Dec 2021 06 Dec 2021 - 06 Dec 2021 07 Dec 2021 - 06 Dec 2021 07 Dec 2021 - 06 Dec 2021 08 Dec 2021 - 06 Dec 2021 09 Dec 2021 - 06 Dec 2021 09 Dec 2021 - 06 Dec 2021	SPSETIA SPSETIA SPSETIA SPSETIA STRAITS STRAITS STRAITS STRAITS SUNREIT SUNREIT SUNREIT	EMPLOYEES PROVIDENT FUND BOARD [SSH] DATO' SRI HO KAM CHOY [DIR/CEO] DATO' SRI HO KAM CHOY [SSH] DATO' SRI HO KAM CHOY [SSH] DATO' SRI HO KAM CHOY [DIR/CEO] EMPLOYEES PROVIDENT FUND BOARD [SSH] EMPLOYEES PROVIDENT FUND BOARD [SSH] EMPLOYEES PROVIDENT FUND BOARD [SSH]	263 312 683 1,406 153 153 868 868 37 300 479 30 498	228,724 228,461 228,499 227,816 143,757 143,604 143,604 528,488 528,451 527,639 527,609	5.616 5.617 5.6 18.412 18.412 18.392 15.43 15.43 15.42 15.41 15.41
02 Dec 2021 - 02 Dec 2021 01 Dec 2021 - 01 Dec 2021 30 Nov 2021 - 30 Nov 2021 07 Dec 2021 - 07 Dec 2021 07 Dec 2021 - 07 Dec 2021 06 Dec 2021 - 06 Dec 2021 07 Dec 2021 - 06 Dec 2021 07 Dec 2021 - 06 Dec 2021 08 Dec 2021 - 06 Dec 2021 09 Dec 2021 - 06 Dec 2021 00 Dec 2021 - 06 Dec 2021 01 Dec 2021 - 07 Dec 2021 02 Dec 2021 - 09 Dec 2021 03 Nov 2021 - 30 Nov 2021 07 Dec 2021 - 07 Dec 2021	SPSETIA SPSETIA SPSETIA SPSETIA STRAITS STRAITS STRAITS STRAITS SUNREIT	EMPLOYEES PROVIDENT FUND BOARD [SSH] DATO' SRI HO KAM CHOY [DIR/CEO] DATO' SRI HO KAM CHOY [SSH] EMPLOYEES PROVIDENT FUND BOARD [SSH]	263 312 683 1,406 153 153 868 868 37 300 479 30 498 326	228,724 228,461 228,499 227,816 143,757 143,604 143,604 528,488 528,451 528,118 527,639 527,609 415,602	5.616 5.617 5.6 18.412 18.412 18.392 15.43 15.43 15.41 15.41 8.5
02 Dec 2021 - 02 Dec 2021 01 Dec 2021 - 01 Dec 2021 30 Nov 2021 - 30 Nov 2021 07 Dec 2021 - 07 Dec 2021 07 Dec 2021 - 07 Dec 2021 06 Dec 2021 - 06 Dec 2021 07 Dec 2021 - 06 Dec 2021 07 Dec 2021 - 06 Dec 2021 08 Dec 2021 - 06 Dec 2021 09 Dec 2021 - 06 Dec 2021 09 Dec 2021 - 09 Dec 2021 00 Dec 2021 - 09 Dec 2021 01 Dec 2021 - 01 Dec 2021 01 Dec 2021 - 01 Dec 2021 03 Nov 2021 - 30 Nov 2021	SPSETIA SPSETIA SPSETIA SPSETIA STRAITS STRAITS STRAITS STRAITS SUNREIT SUNREIT SUNREIT SUNREIT SUNREIT SUNREIT SUNREIT	EMPLOYEES PROVIDENT FUND BOARD [SSH] DATO' SRI HO KAM CHOY [DIR/CEO] DATO' SRI HO KAM CHOY [SSH] DATO' SRI HO KAM CHOY [SSH] DATO' SRI HO KAM CHOY [DIR/CEO] EMPLOYEES PROVIDENT FUND BOARD [SSH]	263 312 683 1,406 153 153 868 868 37 300 479 30 498	228,724 228,461 228,499 227,816 143,757 143,604 143,604 528,488 528,451 527,639 527,609	5.616 5.617 5.6 18.412 18.412 18.392 15.43 15.43 15.42 15.41 15.41
02 Dec 2021 - 02 Dec 2021 01 Dec 2021 - 01 Dec 2021 30 Nov 2021 - 30 Nov 2021 07 Dec 2021 - 07 Dec 2021 06 Dec 2021 - 06 Dec 2021 07 Dec 2021 - 07 Dec 2021 07 Dec 2021 - 06 Dec 2021 08 Dec 2021 - 06 Dec 2021 09 Dec 2021 - 06 Dec 2021 00 Dec 2021 - 06 Dec 2021 01 Dec 2021 - 07 Dec 2021 02 Dec 2021 - 09 Dec 2021 03 Nov 2021 - 30 Nov 2021 07 Dec 2021 - 07 Dec 2021 08 Dec 2021 - 07 Dec 2021 09 Dec 2021 - 07 Dec 2021	SPSETIA SPSETIA SPSETIA SPSETIA STRAITS STRAITS STRAITS STRAITS SUNREIT SUNNEIT SUNNEIT SUNNEIT SUNNEIT SUNNEIT SUNNEIT SUNNEY SUNNAY	EMPLOYEES PROVIDENT FUND BOARD [SSH] DATO' SRI HO KAM CHOY [DIR/CEO] DATO' SRI HO KAM CHOY [SSH] EMPLOYEES PROVIDENT FUND BOARD [SSH]	263 312 683 1,406 153 153 868 868 37 300 479 30 498 326 302	228,724 228,461 228,499 227,816 143,757 143,604 143,604 528,488 528,451 528,118 527,639 527,609 415,602 415,006	5.616 5.617 5.6 18.412 18.392 18.392 15.43 15.43 15.42 15.41 15.41 8.5 8.49
02 Dec 2021 - 02 Dec 2021 01 Dec 2021 - 01 Dec 2021 30 Nov 2021 - 30 Nov 2021 07 Dec 2021 - 07 Dec 2021 06 Dec 2021 - 06 Dec 2021 07 Dec 2021 - 07 Dec 2021 06 Dec 2021 - 06 Dec 2021 07 Dec 2021 - 06 Dec 2021 08 Dec 2021 - 06 Dec 2021 09 Dec 2021 - 06 Dec 2021 10 Dec 2021 - 01 Dec 2021 30 Nov 2021 - 30 Nov 2021 07 Dec 2021 - 02 Dec 2021 08 Dec 2021 - 09 Dec 2021 10 Dec 2021 - 09 Dec 2021	SPSETIA SPSETIA SPSETIA SPSETIA SPSETIA STRAITS STRAITS STRAITS STRAITS SUNREIT SUNREIT SUNREIT SUNREIT SUNREIT SUNREIT SUNREIT SUNWAY SUNWAY SUNWAY TAKAFUL TAKAFUL	EMPLOYEES PROVIDENT FUND BOARD [SSH] DATO' SRI HO KAM CHOY [DIR/CEO] DATO' SRI HO KAM CHOY [SSH] DATO' SRI HO KAM CHOY [SSH] DATO' SRI HO KAM CHOY [DIR/CEO] EMPLOYEES PROVIDENT FUND BOARD [SSH]	263 312 683 1,406 153 153 868 868 37 300 479 30 498 326 302 663 -39 -24	228,724 228,461 228,499 227,816 143,757 143,757 143,604 143,604 528,488 528,451 528,118 527,639 527,609 415,602 415,006 414,704 87,219 87,258	5.616 5.617 5.6 18.412 18.412 18.392 15.43 15.43 15.42 15.41 15.41 8.5 8.49 8.48 10.438 10.442
02 Dec 2021 - 02 Dec 2021 01 Dec 2021 - 01 Dec 2021 30 Nov 2021 - 30 Nov 2021 07 Dec 2021 - 07 Dec 2021 06 Dec 2021 - 06 Dec 2021 07 Dec 2021 - 07 Dec 2021 06 Dec 2021 - 06 Dec 2021 07 Dec 2021 - 07 Dec 2021 08 Dec 2021 - 08 Dec 2021 09 Dec 2021 - 09 Dec 2021 10 Dec 2021 - 09 Dec 2021	SPSETIA SPSETIA SPSETIA SPSETIA SPSETIA SPSETIA STRAITS STRAITS STRAITS STRAITS SUNREIT SUNREIT SUNREIT SUNREIT SUNREIT SUNREIT SUNWAY SUNWAY TAKAFUL TAKAFUL	EMPLOYEES PROVIDENT FUND BOARD [SSH] DATO' SRI HO KAM CHOY [SSH] EMPLOYEES PROVIDENT FUND BOARD [SSH]	263 312 683 1,406 153 153 868 868 37 300 479 30 498 326 302 663 -39 -24	228,724 228,461 228,499 227,816 143,757 143,504 143,604 143,604 528,488 528,451 528,118 527,639 415,602 415,006 414,704 87,219 87,258 87,154	5.616 5.617 5.6 18.412 18.412 18.392 15.43 15.43 15.42 15.41 15.41 8.5 8.49 8.48 10.438 10.442 10.43
02 Dec 2021 - 02 Dec 2021 01 Dec 2021 - 01 Dec 2021 30 Nov 2021 - 30 Nov 2021 07 Dec 2021 - 07 Dec 2021 06 Dec 2021 - 06 Dec 2021 07 Dec 2021 - 07 Dec 2021 06 Dec 2021 - 06 Dec 2021 07 Dec 2021 - 07 Dec 2021 08 Dec 2021 - 08 Dec 2021 09 Dec 2021 - 09 Dec 2021 10 Dec 2021 - 09 Dec 2021 20 Dec 2021 - 09 Dec 2021 21 Dec 2021 - 09 Dec 2021 22 Dec 2021 - 09 Dec 2021 23 Nov 2021 - 30 Nov 2021 24 Dec 2021 - 09 Dec 2021 25 Dec 2021 - 09 Dec 2021 26 Dec 2021 - 09 Dec 2021 27 Dec 2021 - 09 Dec 2021 28 Dec 2021 - 09 Dec 2021 29 Dec 2021 - 09 Dec 2021 20 Dec 2021 - 09 Dec 2021 20 Dec 2021 - 09 Dec 2021 20 Dec 2021 - 09 Dec 2021	SPSETIA SPSETIA SPSETIA SPSETIA SPSETIA SPSETIA STRAITS STRAITS STRAITS STRAITS STRAITS SUNREIT SUNREIT SUNREIT SUNREIT SUNREIT SUNWAY SUNWAY SUNWAY TAKAFUL TAKAFUL TAKAFUL TAKAFUL	EMPLOYEES PROVIDENT FUND BOARD [SSH] DATO' SRI HO KAM CHOY [SSH] EMPLOYEES PROVIDENT FUND BOARD [SSH]	263 312 683 1,406 153 153 868 868 37 300 479 30 498 326 302 663 -39 -24	228,724 228,461 228,499 227,816 143,757 143,557 143,604 143,604 528,488 528,451 528,118 522,7639 415,602 415,006 414,704 87,219 87,258 87,154 87,237	5.616 5.617 5.6 18.412 18.412 18.392 15.43 15.43 15.42 15.41 15.41 8.5 8.49 8.48 10.438 10.442
02 Dec 2021 - 02 Dec 2021 01 Dec 2021 - 01 Dec 2021 30 Nov 2021 - 30 Nov 2021 07 Dec 2021 - 07 Dec 2021 07 Dec 2021 - 07 Dec 2021 06 Dec 2021 - 06 Dec 2021 07 Dec 2021 - 07 Dec 2021 07 Dec 2021 - 07 Dec 2021 08 Dec 2021 - 08 Dec 2021 09 Dec 2021 - 09 Dec 2021 01 Dec 2021 - 09 Dec 2021 01 Dec 2021 - 01 Dec 2021 02 Dec 2021 - 02 Dec 2021 07 Dec 2021 - 07 Dec 2021 07 Dec 2021 - 07 Dec 2021 07 Dec 2021 - 09 Dec 2021 08 Dec 2021 - 09 Dec 2021 09 Dec 2021 - 09 Dec 2021 09 Dec 2021 - 09 Dec 2021 01 Dec 2021 - 09 Dec 2021 01 Dec 2021 - 09 Dec 2021 06 Dec 2021 - 06 Dec 2021 09 Dec 2021 - 09 Dec 2021 01 Dec 2021 - 09 Dec 2021 01 Dec 2021 - 09 Dec 2021	SPSETIA SPSETIA SPSETIA SPSETIA SPSETIA SPSETIA STRAITS STRAITS STRAITS STRAITS SUNREIT SUNREIT SUNREIT SUNREIT SUNREIT SUNREIT SUNWAY SUNWAY TAKAFUL TAKAFUL	EMPLOYEES PROVIDENT FUND BOARD [SSH] DATO' SRI HO KAM CHOY [SSH] EMPLOYEES PROVIDENT FUND BOARD [SSH]	263 312 683 1,406 153 153 868 868 37 300 479 30 498 326 302 663 -39 -24 -83 -65	228,724 228,461 228,499 227,816 143,757 143,504 143,604 143,604 528,488 528,451 528,118 527,639 415,602 415,006 414,704 87,219 87,258 87,154	5.616 5.617 5.6 18.412 18.392 15.43 15.43 15.42 15.41 15.41 8.5 8.49 8.48 10.438 10.442 10.43 10.44
02 Dec 2021 - 02 Dec 2021 01 Dec 2021 - 01 Dec 2021 30 Nov 2021 - 30 Nov 2021 07 Dec 2021 - 07 Dec 2021 06 Dec 2021 - 06 Dec 2021 06 Dec 2021 - 06 Dec 2021 06 Dec 2021 - 07 Dec 2021 07 Dec 2021 - 07 Dec 2021 08 Dec 2021 - 08 Dec 2021 09 Dec 2021 - 09 Dec 2021 01 Dec 2021 - 01 Dec 2021 01 Dec 2021 - 01 Dec 2021 07 Dec 2021 - 02 Dec 2021 07 Dec 2021 - 01 Dec 2021 07 Dec 2021 - 01 Dec 2021 07 Dec 2021 - 02 Dec 2021 08 Dec 2021 - 09 Dec 2021 09 Dec 2021 - 09 Dec 2021 09 Dec 2021 - 09 Dec 2021 01 Dec 2021 - 09 Dec 2021 01 Dec 2021 - 09 Dec 2021 02 Dec 2021 - 09 Dec 2021 03 Nov 2021 - 30 Nov 2021 04 Dec 2021 - 01 Dec 2021 05 Dec 2021 - 01 Dec 2021 06 Dec 2021 - 01 Dec 2021 07 Dec 2021 - 09 Dec 2021 08 Dec 2021 - 09 Dec 2021 09 Dec 2021 - 09 Dec 2021 09 Dec 2021 - 09 Dec 2021	SPSETIA SPSETIA SPSETIA SPSETIA SPSETIA SPSETIA STRAITS STRAITS STRAITS STRAITS SUNREIT SUNREIT SUNREIT SUNREIT SUNREIT SUNREIT SUNREIT TAKAFUL	EMPLOYEES PROVIDENT FUND BOARD [SSH] DATO' SRI HO KAM CHOY [SSH] EMPLOYEES PROVIDENT FUND BOARD [SSH]	263 312 683 1,406 153 153 868 868 37 300 479 30 498 326 663 -39 -24 -83 -65 210 126 200	228,724 228,461 228,499 227,816 143,757 143,604 143,604 143,604 528,488 528,451 528,118 527,639 527,609 414,704 87,219 87,258 87,154 87,237 87,302 200,761 4,316	5.616 5.617 5.6 18.412 18.412 18.392 15.43 15.43 15.42 15.41 15.41 15.41 8.5 8.49 8.48 10.438 10.442 10.43 10.444 10.448 46.04 0.99
02 Dec 2021 - 02 Dec 2021 01 Dec 2021 - 01 Dec 2021 30 Nov 2021 - 30 Nov 2021 07 Dec 2021 - 07 Dec 2021 06 Dec 2021 - 06 Dec 2021 06 Dec 2021 - 06 Dec 2021 06 Dec 2021 - 07 Dec 2021 06 Dec 2021 - 06 Dec 2021 06 Dec 2021 - 06 Dec 2021 07 Dec 2021 - 07 Dec 2021 08 Dec 2021 - 09 Dec 2021 09 Dec 2021 - 01 Dec 2021 01 Dec 2021 - 01 Dec 2021 07 Dec 2021 - 01 Dec 2021 07 Dec 2021 - 07 Dec 2021 07 Dec 2021 - 07 Dec 2021 08 Dec 2021 - 09 Dec 2021 09 Dec 2021 - 09 Dec 2021 09 Dec 2021 - 09 Dec 2021 01 Dec 2021 - 01 Dec 2021 01 Dec 2021 - 01 Dec 2021 02 Dec 2021 - 02 Dec 2021 01 Dec 2021 - 01 Dec 2021 02 Dec 2021 - 02 Dec 2021 04 Dec 2021 - 05 Dec 2021 05 Dec 2021 - 06 Dec 2021	SPSETIA SPSETIA SPSETIA SPSETIA SPSETIA SPSETIA STRAITS STRAITS STRAITS STRAITS SUNREIT SUNREIT SUNREIT SUNREIT SUNREIT SUNREIT SUNWAY SUNWAY TAKAFUL	EMPLOYEES PROVIDENT FUND BOARD [SSH] DATO' SRI HO KAM CHOY [DIR/CEO] DATO' SRI HO KAM CHOY [SSH] DATO' SRI HO KAM CHOY [SSH] DATO' SRI HO KAM CHOY [DIR/CEO] EMPLOYEES PROVIDENT FUND BOARD [SSH]	263 312 683 1,406 153 153 868 868 868 37 300 479 30 498 326 663 -39 -24 -83 -65 210 126 200 13,750	228,724 228,461 228,499 227,816 143,757 143,604 143,604 143,604 528,488 528,451 528,118 527,639 415,602 414,704 87,219 87,258 87,154 87,237 87,302 200,761 4,316 478,549	5.616 5.617 5.6 18.412 18.412 18.392 15.43 15.43 15.42 15.41 15.41 8.5 8.48 10.442 10.43 10.442 10.444 46.04 0.99 14.018
02 Dec 2021 - 02 Dec 2021 01 Dec 2021 - 01 Dec 2021 30 Nov 2021 - 30 Nov 2021 07 Dec 2021 - 07 Dec 2021 06 Dec 2021 - 06 Dec 2021 06 Dec 2021 - 06 Dec 2021 07 Dec 2021 - 07 Dec 2021 08 Dec 2021 - 08 Dec 2021 09 Dec 2021 - 09 Dec 2021 09 Dec 2021 - 09 Dec 2021 01 Dec 2021 - 01 Dec 2021 01 Dec 2021 - 01 Dec 2021 07 Dec 2021 - 01 Dec 2021 07 Dec 2021 - 01 Dec 2021 08 Dec 2021 - 01 Dec 2021 09 Dec 2021 - 01 Dec 2021 09 Dec 2021 - 02 Dec 2021 01 Dec 2021 - 03 Dec 2021 01 Dec 2021 - 05 Dec 2021 02 Dec 2021 - 05 Dec 2021 03 Dec 2021 - 05 Dec 2021 04 Dec 2021 - 05 Dec 2021 05 Dec 2021 - 05 Dec 2021 06 Dec 2021 - 01 Dec 2021 07 Dec 2021 - 01 Dec 2021 08 Dec 2021 - 01 Dec 2021 09 Dec 2021 - 01 Dec 2021 09 Dec 2021 - 01 Dec 2021 09 Dec 2021 - 05 Dec 2021 09 Dec 2021 - 06 Dec 2021 09 Dec 2021 - 06 Dec 2021	SPSETIA SPSETIA SPSETIA SPSETIA SPSETIA SPSETIA STRAITS STRAITS STRAITS STRAITS SUNREIT SUNREIT SUNREIT SUNREIT SUNREIT SUNREIT SUNREIT TAKAFUL	EMPLOYEES PROVIDENT FUND BOARD [SSH] DATO' SRI HO KAM CHOY [SSH] EMPLOYEES PROVIDENT FUND BOARD	263 312 683 1,406 153 153 868 868 37 300 479 30 498 326 663 -39 -24 -83 -65 210 126 200	228,724 228,461 228,499 227,816 143,757 143,604 143,604 143,604 528,488 528,451 528,118 527,639 415,602 415,006 415,006 87,219 87,258 87,154 87,237 87,302 200,761 4,316 478,549	5.616 5.617 5.6 18.412 18.412 18.392 15.43 15.43 15.42 15.41 15.41 15.41 8.5 8.49 8.48 10.438 10.442 10.43 10.444 10.448 46.04 0.99
02 Dec 2021 - 02 Dec 2021 01 Dec 2021 - 01 Dec 2021 30 Nov 2021 - 30 Nov 2021 07 Dec 2021 - 07 Dec 2021 06 Dec 2021 - 06 Dec 2021 07 Dec 2021 - 07 Dec 2021 06 Dec 2021 - 06 Dec 2021 07 Dec 2021 - 07 Dec 2021 08 Dec 2021 - 08 Dec 2021 09 Dec 2021 - 09 Dec 2021 10 Dec 2021 - 01 Dec 2021 10 Dec 2021 - 01 Dec 2021 10 Dec 2021 - 02 Dec 2021 10 Dec 2021 - 03 Dec 2021 10 Dec 2021 - 04 Dec 2021 10 Dec 2021 - 05 Dec 2021 10 Dec 2021 - 06 Dec 2021	SPSETIA SPSETIA SPSETIA SPSETIA SPSETIA SPSETIA SPSETIA STRAITS STRAITS STRAITS STRAITS STRAITS SUNREIT SUNREIT SUNREIT SUNREIT SUNWAY SUNWAY TAKAFUL	EMPLOYEES PROVIDENT FUND BOARD [SSH] DATO' SRI HO KAM CHOY [SSH] EMPLOYEES PROVIDENT FUND BOARD	263 312 683 1,406 153 153 868 868 87 300 479 30 498 326 302 663 -39 -24 -83 -65 210 126 200 13,750 700	228,724 228,461 228,499 227,816 143,757 143,557 143,604 143,604 528,488 528,451 528,118 522,7639 415,602 415,006 414,704 87,219 87,258 87,154 87,237 87,302 200,761 4,316 478,549 35,300	5.616 5.617 5.6 18.412 18.392 18.392 15.43 15.43 15.42 15.41 15.41 8.5 8.49 8.48 10.438 10.442 10.43 10.444 10.448 46.04 0.99 14.018 4.374
02 Dec 2021 - 02 Dec 2021 01 Dec 2021 - 01 Dec 2021 30 Nov 2021 - 30 Nov 2021 07 Dec 2021 - 07 Dec 2021 06 Dec 2021 - 06 Dec 2021 06 Dec 2021 - 06 Dec 2021 07 Dec 2021 - 06 Dec 2021 08 Dec 2021 - 06 Dec 2021 09 Dec 2021 - 06 Dec 2021 09 Dec 2021 - 06 Dec 2021 00 Dec 2021 - 06 Dec 2021 01 Dec 2021 - 01 Dec 2021 02 Dec 2021 - 03 Nov 2021 03 Nov 2021 - 30 Nov 2021 04 Dec 2021 - 07 Dec 2021 05 Dec 2021 - 07 Dec 2021 06 Dec 2021 - 07 Dec 2021 07 Dec 2021 - 07 Dec 2021 08 Dec 2021 - 08 Dec 2021 09 Dec 2021 - 09 Dec 2021 01 Dec 2021 - 09 Dec 2021 01 Dec 2021 - 09 Dec 2021 02 Dec 2021 - 09 Dec 2021 03 Nov 2021 - 30 Nov 2021 06 Dec 2021 - 06 Dec 2021 06 Dec 2021 - 06 Dec 2021 07 Dec 2021 - 08 Dec 2021 08 Dec 2021 - 09 Dec 2021 09 Dec 2021 - 09 Dec 2021 09 Dec 2021 - 09 Dec 2021 09 Dec 2021 - 09 Dec 2021	SPSETIA SPSETIA SPSETIA SPSETIA SPSETIA SPSETIA STRAITS STRAITS STRAITS STRAITS SUNREIT SUNREIT SUNREIT SUNREIT SUNREIT SUNREIT TAKAFUL	EMPLOYEES PROVIDENT FUND BOARD [SSH] DATO' SRI HO KAM CHOY [SSH] EMPLOYEES PROVIDENT FUND BOARD	263 312 683 1,406 153 153 868 868 868 37 300 479 30 498 326 663 -39 -24 -83 -65 210 126 200 13,750	228,724 228,461 228,499 227,816 143,757 143,604 143,604 143,604 528,488 528,451 528,118 527,639 415,602 415,006 415,006 87,219 87,258 87,154 87,237 87,302 200,761 4,316 478,549	5.616 5.617 5.6 18.412 18.412 18.392 15.43 15.43 15.42 15.41 15.41 8.5 8.49 10.442 10.43 10.442 10.444 10.448 46.04 0.99 14.018
02 Dec 2021 - 02 Dec 2021 01 Dec 2021 - 07 Dec 2021 07 Dec 2021 - 07 Dec 2021 06 Dec 2021 - 06 Dec 2021 07 Dec 2021 - 07 Dec 2021 06 Dec 2021 - 07 Dec 2021 07 Dec 2021 - 07 Dec 2021 08 Dec 2021 - 08 Dec 2021 09 Dec 2021 - 09 Dec 2021 09 Dec 2021 - 09 Dec 2021 01 Dec 2021 - 09 Dec 2021 01 Dec 2021 - 01 Dec 2021 02 Dec 2021 - 01 Dec 2021 03 Nov 2021 - 30 Nov 2021 07 Dec 2021 - 07 Dec 2021 08 Dec 2021 - 09 Dec 2021 09 Dec 2021 - 09 Dec 2021 09 Dec 2021 - 09 Dec 2021 09 Dec 2021 - 09 Dec 2021 01 Dec 2021 - 01 Dec 2021 02 Dec 2021 - 09 Dec 2021 03 Nov 2021 - 30 Nov 2021 04 Dec 2021 - 09 Dec 2021 05 Dec 2021 - 06 Dec 2021 06 Dec 2021 - 06 Dec 2021 07 Dec 2021 - 06 Dec 2021 08 Dec 2021 - 06 Dec 2021 09 Dec 2021 - 06 Dec 2021 09 Dec 2021 - 06 Dec 2021	SPSETIA SPSETIA SPSETIA SPSETIA SPSETIA SPSETIA SPSETIA STRAITS STRAITS STRAITS STRAITS STRAITS SUNREIT SUNREIT SUNREIT SUNREIT SUNWAY SUNWAY TAKAFUL	EMPLOYEES PROVIDENT FUND BOARD [SSH] DATO' SRI HO KAM CHOY [SSH] EMPLOYEES PROVIDENT FUND BOARD [SSH]	263 312 683 1,406 153 153 868 868 868 37 300 479 30 498 326 302 663 -39 -24 -83 -65 210 126 200 13,750 700	228,724 228,461 228,499 227,816 143,757 143,504 143,604 143,604 528,488 528,451 528,118 522,7639 415,602 415,006 414,704 87,219 87,258 87,154 87,237 87,302 200,761 4,316 478,549 35,300 933,734	5.616 5.617 5.6 18.412 18.392 15.43 15.43 15.42 15.41 15.41 15.41 10.43 10.442 10.43 10.442 10.43 10.448 46.04 0.99 14.018 14.018 4.374

Notice Period is 05 De	ecember - 11 i	December 2021	Bought	No. of Sha	ares Aftei
Effective Change Date	Stock Name	Buyer/ Seller Name [Classification]	/ (Sold) ['000]	Trade	[000]
30 Nov 2021 - 30 Nov 2021	TENAGA	EMPLOYEES PROVIDENT FUND BOARD [SSH]	-1,564	947,453	% Held
02 Dec 2021 - 02 Dec 2021	TIMECOM	EMPLOYEES PROVIDENT FUND BOARD [SSH]	218	208,553	11.424
01 Dec 2021 - 01 Dec 2021 02 Dec 2021 - 02 Dec 2021	TIMECOM	EMPLOYEES PROVIDENT FUND BOARD [SSH] KUMPULAN WANG PERSARAAN (DIPERBADANKAN) ("KWAP") [SSH]	-599 408	208,335 94,222	11.412 5.161
30 Nov 2021 - 30 Nov 2021	TIMECOM	EMPLOYEES PROVIDENT FUND BOARD [SSH]	-404	208,934	11.445
02 Dec 2021 - 02 Dec 2021	TITIJYA	MR LIM POH YIT [SSH]	20,000	807,320	63.266
02 Dec 2021 - 02 Dec 2021 02 Dec 2021 - 02 Dec 2021	TITIJYA	MR LIM POH YIT [DIR/CEO]	20,000	807,320 741,708	63.266 58.124
02 Dec 2021 - 02 Dec 2021	TITIJYA	MISS LIM PUAY FUNG [SSH] MISS LIM PUAY FUNG [DIR/CEO]	20,000	741,708	58.124
02 Dec 2021 - 02 Dec 2021	TITIJYA	TITIJAYA GROUP SDN. BHD. [SSH]	20,000	741,218	58.086
06 Dec 2021 - 06 Dec 2021	TJSETIA	YAM TENGKU DATUK SERI AHMAD SHAH ALHAJ IBNI ALMARHUM SULTAN SALAHUDDIN ABDUL AZIZ SHAH ALHAJ [DIR/CEO]	-100	400	0.126
06 Dec 2021 - 06 Dec 2021	TJSETIA	MR LOO MING CHEE [DIR/CEO]	5	255	0.081
06 Dec 2021 - 06 Dec 2021	TJSETIA	YAM TENGKU DATUK SERI AHMAD SHAH ALHAJ IBNI ALMARHUM SULTAN SALAHUDDIN ABDUL AZIZ SHAH ALHAJ [DIR/CEO]	-100	100	0.032
06 Dec 2021 - 06 Dec 2021	TJSETIA	MR LOO MING CHEE [DIR/CEO]	5	5	0.002
07 Dec 2021 - 07 Dec 2021 02 Dec 2021 - 02 Dec 2021	TM	EMPLOYEE PROVIDENT FUND BOARD (EPF BOARD) [SSH] EMPLOYEE PROVIDENT FUND BOARD (EPF BOARD) [SSH]	406	695,860	18.44
01 Dec 2021 - 01 Dec 2021	TM	EMPLOYEE PROVIDENT FUND BOARD (EPF BOARD) [SSH] EMPLOYEE PROVIDENT FUND BOARD (EPF BOARD) [SSH]	1,010	695,453 695,337	18.429
30 Nov 2021 - 30 Nov 2021	ТМ	EMPLOYEE PROVIDENT FUND BOARD (EPF BOARD) [SSH]	281	694,327	18.399
07 Dec 2021 - 07 Dec 2021	TOPGLOV	EMPLOYEES PROVIDENT FUND BOARD [SSH]	-500	482,053	6.02
01 Dec 2021 - 01 Dec 2021 29 Nov 2021 - 30 Nov 2021	TOPGLOV	EMPLOYEES PROVIDENT FUND BOARD [SSH] EMPLOYEES PROVIDENT FUND BOARD [SSH]	-1,000 -1,300	482,553 483,553	6.027
02 Dec 2021 - 02 Dec 2021	UEMS	URUSHARTA JAMAAH SDN BHD [SSH]	4,100	315,500	6.237
30 Nov 2021 - 30 Nov 2021	UEMS	URUSHARTA JAMAAH SDN BHD [SSH]	-3,500	311,400	6.156
08 Dec 2021 - 08 Dec 2021	UMW	AMANAHRAYA TRUSTEES BERHAD-AMANAH SAHAM BUMIPUTERA [SSH]	1,200	505,263	43.248
02 Dec 2021 - 02 Dec 2021 01 Dec 2021 - 01 Dec 2021	UMW	EMPLOYEES PROVIDENT FUND BOARD [SSH] EMPLOYEES PROVIDENT FUND BOARD [SSH]	-80 -117	146,638 146,718	12.551
07 Dec 2021 - 07 Dec 2021	UOADEV	EMPLOYEES PROVIDENT FUND BOARD ("EPF BOARD") [SSH]	48	244,464	10.508
06 Dec 2021 - 06 Dec 2021	UOADEV	EMPLOYEES PROVIDENT FUND BOARD ("EPF BOARD") [SSH]	300	244,416	10.506
02 Dec 2021 - 02 Dec 2021 01 Dec 2021 - 01 Dec 2021	UOADEV	EMPLOYEES PROVIDENT FUND BOARD ("EPF BOARD") [SSH] EMPLOYEES PROVIDENT FUND BOARD ("EPF BOARD") [SSH]	235 472	244,116 243,882	10.493
30 Nov 2021 - 30 Nov 2021	UOADEV	EMPLOYEES PROVIDENT FUND BOARD ("EPF BOARD") [SSH] EMPLOYEES PROVIDENT FUND BOARD ("EPF BOARD") [SSH]	472	243,882	10.483
06 Dec 2021 - 06 Dec 2021	UOAREIT	EMPLOYEES PROVIDENT FUND BOARD ("EPF BOARD") [SSH]	57	66,312	9.815
02 Dec 2021 - 02 Dec 2021	UOAREIT	EMPLOYEES PROVIDENT FUND BOARD ("EPF BOARD") [SSH]	119	66,255	9.807
01 Dec 2021 - 01 Dec 2021	UOAREIT	EMPLOYEES PROVIDENT FUND BOARD ("EPF BOARD") [SSH]	132	66,136	9.789
10 Dec 2021 - 10 Dec 2021 07 Dec 2021 - 07 Dec 2021	UTDPLT	DATO' JEREMY DEREK CAMPBELL DIAMOND [DIR/CEO] EMPLOYEES PROVIDENT FUND BOARD [SSH]	-15	726 51,024	0.175
08 Dec 2021 - 08 Dec 2021	UTDPLT	DATO' JEREMY DEREK CAMPBELL DIAMOND [DIR/CEO]	2	741	0.179
06 Dec 2021 - 06 Dec 2021	UTDPLT	EMPLOYEES PROVIDENT FUND BOARD [SSH]	-10	51,025	12.302
07 Dec 2021 - 07 Dec 2021	UTDPLT	DATO' JEREMY DEREK CAMPBELL DIAMOND [DIR/CEO]	-8	739	0.178
02 Dec 2021 - 02 Dec 2021 06 Dec 2021 - 06 Dec 2021	UTDPLT	EMPLOYEES PROVIDENT FUND BOARD [SSH] DATO' JEREMY DEREK CAMPBELL DIAMOND [DIR/CEO]	-10 -6	51,034 747	0.18
01 Dec 2021 - 01 Dec 2021	UTDPLT	EMPLOYEES PROVIDENT FUND BOARD [SSH]	-27	51,045	12.306
06 Dec 2021 - 06 Dec 2021	VERSATL	MR LOH TECK WAH [DIR/CEO]	-2,900	2,900	1.139
02 Dec 2021 - 02 Dec 2021	VITROX	DATUK IR DR. AHMAD FADZIL BIN MOHAMAD HANI [DIR/CEO]	-2	1,538	0.326
10 Dec 2021 - 10 Dec 2021 10 Dec 2021 - 10 Dec 2021	VS VS	DATIN LING SOK MOOI [SSH] DATUK GAN SEM YAM [DIR/CEO]	300	192,723 192,723	5.049
10 Dec 2021 - 10 Dec 2021	VS	DATUK GAN SEM YAM [SSH]	300	192,723	5.049
09 Dec 2021 - 09 Dec 2021	VS	DATUK GAN SEM YAM [DIR/CEO]	500	192,423	5.041
09 Dec 2021 - 09 Dec 2021	VS	DATIN LING SOK MOOI [SSH]	500	192,423	5.041
09 Dec 2021 - 09 Dec 2021 08 Dec 2021 - 08 Dec 2021	VS VS	DATUK GAN SEM YAM [SSH] DATUK BEH KIM LING [DIR/CEO]	500 400	192,423 554,161	5.041 14.519
08 Dec 2021 - 08 Dec 2021	VS	DATUK BEH KIM LING [SSH]	400	554,161	14.519
07 Dec 2021 - 07 Dec 2021	VS	DATO' CHANG LIK SEAN [DIR/CEO]	300	1,800	0.047
06 Dec 2021 - 06 Dec 2021	VS	KUMPULAN WANG PERSARAAN [SSH]	-1,110	339,634	8.898
06 Dec 2021 - 06 Dec 2021 06 Dec 2021 - 06 Dec 2021	VS VS	DATUK BEH KIM LING [SSH] DATUK BEH KIM LING [DIR/CEO]	3,358	553,761 553,761	14.508
02 Dec 2021 - 02 Dec 2021	VS	KUMPULAN WANG PERSARAAAN [SSH]	-6,580	340,744	8.927
06 Dec 2021 - 06 Dec 2021	VSOLAR	AE MULTI INDUSTRIES SDN. BHD. [SSH]	65,821	737,155	15.795
06 Dec 2021 - 06 Dec 2021	VSOLAR	AE MULTI HOLDINGS BERHAD [SSH]	65,821	737,155	15.795
01 Dec 2021 - 02 Dec 2021 01 Dec 2021 - 02 Dec 2021	VSOLAR VSOLAR	AE MULTI INDUSTRIES SDN. BHD. [SSH] AE MULTI HOLDINGS BERHAD [SSH]	41,800	671,334 671,334	14.385
06 Dec 2021 - 06 Dec 2021	VS-WB	DATUK BEH KIM LING [DIR/CEO]	6,500	112,482	14.77
02 Dec 2021 - 02 Dec 2021	WONG	MR ONG YOONG NYOCK [SSH]	44,639	81,838	34.711
02 Dec 2021 - 02 Dec 2021 02 Dec 2021 - 02 Dec 2021	WONG	TNTT REALTY SDN BHD [SSH] MADAM YONG KWEE LIAN [SSH]	32,033 32,033	58,727 58,727	24.909
02 Dec 2021 - 02 Dec 2021	WONG	MR YONG LOY HUAT [DIR/CEO]	25,927	47,533	20.161
02 Dec 2021 - 02 Dec 2021	WONG	MR YONG LOY HUAT [SSH]	25,927	47,533	20.161
02 Dec 2021 - 02 Dec 2021	WONG	MISS ANSTEY YONG LEE TEEN [DIR/CEO]	2,250	4,125	1.75
02 Dec 2021 - 02 Dec 2021 02 Dec 2021 - 02 Dec 2021	WONG	MR CHANG JOO HUAT [DIR/CEO] MR LOW SEONG CHUAN [DIR/CEO]	90	165	0.07
02 Dec 2021 - 02 Dec 2021	WONG	MR ENG TEIK HIANG [DIR/CEO]	10	19	0.008
07 Dec 2021 - 07 Dec 2021	WPRTS	EMPLOYEES PROVIDENT FUND BOARD [SSH]	-177	217,580	6.381
06 Dec 2021 - 06 Dec 2021	WPRTS	EMPLOYEES PROVIDENT FUND BOARD [SSH]	-600	217,757	6.386
07 Dec 2021 - 07 Dec 2021 02 Dec 2021 - 02 Dec 2021	WPRTS	KUMPULAN WANG PERSARAAN (DIPERBADANKAN) [SSH] EMPLOYEES PROVIDENT FUND BOARD [SSH]	-913	206,567	6.403
06 Dec 2021 - 06 Dec 2021	WPRTS	KUMPULAN WANG PERSARAAN (DIPERBADANKAN) [SSH]	50	206,067	6.044
01 Dec 2021 - 01 Dec 2021	WPRTS	EMPLOYEES PROVIDENT FUND BOARD [SSH]	-2,486	219,270	6.43
	WPRTS	EMPLOYEES PROVIDENT FUND BOARD [SSH]	325	221,755	6.503
30 Nov 2021 - 30 Nov 2021	WZSATU	MR CHEN KHAI VOON [SSH]	14,200	134,894 163,041	14.129
30 Nov 2021 - 30 Nov 2021 01 Dec 2021 - 02 Dec 2021 07 Dec 2021 - 07 Dec 2021	YINSON	EMPLOYEES PROVIDENT FUND BOARD ISSHI			
01 Dec 2021 - 02 Dec 2021		EMPLOYEES PROVIDENT FUND BOARD [SSH] EMPLOYEES PROVIDENT FUND BOARD [SSH]	340	163,026	15.31
01 Dec 2021 - 02 Dec 2021 07 Dec 2021 - 07 Dec 2021	YINSON			163,026 162,687	15.31 15.277
01 Dec 2021 - 02 Dec 2021 07 Dec 2021 - 07 Dec 2021 06 Dec 2021 - 06 Dec 2021 02 Dec 2021 - 02 Dec 2021 06 Dec 2021 - 06 Dec 2021	YINSON YINSON YINSON YINSON	EMPLOYEES PROVIDENT FUND BOARD [SSH] EMPLOYEES PROVIDENT FUND BOARD [SSH] KUMPULAN WANG PERSARAAN (DIPERBADANKAN) [SSH]	340 500 -263	162,687 104,516	15.277 9.815
01 Dec 2021 - 02 Dec 2021 07 Dec 2021 - 07 Dec 2021 06 Dec 2021 - 06 Dec 2021 02 Dec 2021 - 02 Dec 2021 06 Dec 2021 - 06 Dec 2021 01 Dec 2021 - 01 Dec 2021	YINSON YINSON YINSON YINSON YINSON	EMPLOYEES PROVIDENT FUND BOARD [SSH] EMPLOYEES PROVIDENT FUND BOARD [SSH] KUMPULAN WANG PERSARAAN (DIPERBADANKAN) [SSH] EMPLOYEES PROVIDENT FUND BOARD [SSH]	340 500 -263 741	162,687 104,516 162,187	15.277 9.815 15.23
01 Dec 2021 - 02 Dec 2021 07 Dec 2021 - 07 Dec 2021 06 Dec 2021 - 06 Dec 2021 02 Dec 2021 - 02 Dec 2021 06 Dec 2021 - 06 Dec 2021	YINSON YINSON YINSON YINSON	EMPLOYEES PROVIDENT FUND BOARD [SSH] EMPLOYEES PROVIDENT FUND BOARD [SSH] KUMPULAN WANG PERSARAAN (DIPERBADANKAN) [SSH]	340 500 -263	162,687 104,516	15.277 9.815
01 Dec 2021 - 02 Dec 2021 07 Dec 2021 - 07 Dec 2021 06 Dec 2021 - 06 Dec 2021 02 Dec 2021 - 02 Dec 2021 06 Dec 2021 - 06 Dec 2021 01 Dec 2021 - 01 Dec 2021 02 Dec 2021 - 02 Dec 2021	YINSON YINSON YINSON YINSON YINSON YINSON	EMPLOYEES PROVIDENT FUND BOARD [SSH] EMPLOYEES PROVIDENT FUND BOARD [SSH] KUMPULAN WANG PERSARAAN (DIPERBADANKAN) [SSH] EMPLOYEES PROVIDENT FUND BOARD [SSH] KUMPULAN WANG PERSARAAN (DIPERBADANKAN) [SSH]	340 500 -263 741 -206	162,687 104,516 162,187 104,779	15.277 9.815 15.23 9.839
01 Dec 2021 - 02 Dec 2021 07 Dec 2021 - 07 Dec 2021 06 Dec 2021 - 06 Dec 2021 02 Dec 2021 - 02 Dec 2021 06 Dec 2021 - 06 Dec 2021 01 Dec 2021 - 01 Dec 2021 02 Dec 2021 - 02 Dec 2021 30 Nov 2021 - 30 Nov 2021 08 Dec 2021 - 08 Dec 2021 29 Nov 2021 - 24 Dec 2021	YINSON YINSON YINSON YINSON YINSON YINSON YINSON YINSON YOCB	EMPLOYEES PROVIDENT FUND BOARD [SSH] EMPLOYEES PROVIDENT FUND BOARD [SSH] KUMPULAN WANG PERSARAAN (DIPERBADANKAN) [SSH] EMPLOYEES PROVIDENT FUND BOARD [SSH] KUMPULAN WANG PERSARAAN (DIPERBADANKAN) [SSH] EMPLOYEES PROVIDENT FUND BOARD [SSH] MR LEE KIM SENG [DIR/CEO] LEE KIM SENG [DIR/CEO]	340 500 -263 741 -206 446 5	162,687 104,516 162,187 104,779 161,446 220 215	15.277 9.815 15.23 9.839 15.16 0.139 0.135
01 Dec 2021 - 02 Dec 2021 07 Dec 2021 - 07 Dec 2021 06 Dec 2021 - 06 Dec 2021 02 Dec 2021 - 02 Dec 2021 06 Dec 2021 - 06 Dec 2021 01 Dec 2021 - 01 Dec 2021 02 Dec 2021 - 02 Dec 2021 30 Nov 2021 - 30 Nov 2021 08 Dec 2021 - 08 Dec 2021 29 Nov 2021 - 24 Dec 2021 07 Dec 2021 - 08 Dec 2021	YINSON YINSON YINSON YINSON YINSON YINSON YINSON YOCB YOCB YSPSAH	EMPLOYEES PROVIDENT FUND BOARD [SSH] EMPLOYEES PROVIDENT FUND BOARD [SSH] KUMPULAN WANG PERSARAAN (DIPERBADANKAN) [SSH] EMPLOYEES PROVIDENT FUND BOARD [SSH] KUMPULAN WANG PERSARAAN (DIPERBADANKAN) [SSH] EMPLOYEES PROVIDENT FUND BOARD [SSH] MR LEE KIM SENG [DIR/CEO] LEE KIM SENG [DIR/CEO] MR TU SHU YAO [DIR/CEO]	340 500 -263 741 -206 446 5 15 22	162,687 104,516 162,187 104,779 161,446 220 215 2,601	15.277 9.815 15.23 9.839 15.16 0.139 0.135 1.846
01 Dec 2021 - 02 Dec 2021 07 Dec 2021 - 07 Dec 2021 06 Dec 2021 - 06 Dec 2021 02 Dec 2021 - 02 Dec 2021 06 Dec 2021 - 06 Dec 2021 01 Dec 2021 - 01 Dec 2021 02 Dec 2021 - 02 Dec 2021 30 Nov 2021 - 30 Nov 2021 08 Dec 2021 - 08 Dec 2021 29 Nov 2021 - 24 Dec 2021	YINSON YINSON YINSON YINSON YINSON YINSON YINSON YINSON YOCB	EMPLOYEES PROVIDENT FUND BOARD [SSH] EMPLOYEES PROVIDENT FUND BOARD [SSH] KUMPULAN WANG PERSARAAN (DIPERBADANKAN) [SSH] EMPLOYEES PROVIDENT FUND BOARD [SSH] KUMPULAN WANG PERSARAAN (DIPERBADANKAN) [SSH] EMPLOYEES PROVIDENT FUND BOARD [SSH] MR LEE KIM SENG [DIR/CEO] LEE KIM SENG [DIR/CEO]	340 500 -263 741 -206 446 5	162,687 104,516 162,187 104,779 161,446 220 215	15.277 9.815 15.23 9.839 15.16 0.139 0.135
01 Dec 2021 - 02 Dec 2021 07 Dec 2021 - 07 Dec 2021 06 Dec 2021 - 06 Dec 2021 02 Dec 2021 - 02 Dec 2021 06 Dec 2021 - 06 Dec 2021 01 Dec 2021 - 01 Dec 2021 02 Dec 2021 - 02 Dec 2021 30 Nov 2021 - 30 Nov 2021 08 Dec 2021 - 08 Dec 2021 29 Nov 2021 - 24 Dec 2021 07 Dec 2021 - 08 Dec 2021	YINSON YINSON YINSON YINSON YINSON YINSON YINSON YINSON YOCB YOCB YSPSAH YSPSAH	EMPLOYEES PROVIDENT FUND BOARD [SSH] EMPLOYEES PROVIDENT FUND BOARD [SSH] KUMPULAN WANG PERSARAAN (DIPERBADANKAN) [SSH] EMPLOYEES PROVIDENT FUND BOARD [SSH] KUMPULAN WANG PERSARAAN (DIPERBADANKAN) [SSH] EMPLOYEES PROVIDENT FUND BOARD [SSH] MR LEE KIM SENG [DIR/CEO] LEE KIM SENG [DIR/CEO] MR TU SHU YAO [DIR/CEO] MR TU SHU YAO [DIR/CEO]	340 500 -263 741 -206 446 5 15 22 90	162,687 104,516 162,187 104,779 161,446 220 215 2,601 2,578	9.815 15.23 9.839 15.16 0.139 0.135 1.846
01 Dec 2021 - 02 Dec 2021 07 Dec 2021 - 07 Dec 2021 06 Dec 2021 - 07 Dec 2021 02 Dec 2021 - 02 Dec 2021 06 Dec 2021 - 02 Dec 2021 06 Dec 2021 - 01 Dec 2021 01 Dec 2021 - 01 Dec 2021 02 Dec 2021 - 02 Dec 2021 30 Nov 2021 - 30 Nov 2021 08 Dec 2021 - 08 Dec 2021 29 Nov 2021 - 24 Dec 2021 07 Dec 2021 - 08 Dec 2021 06 Dec 2021 - 06 Dec 2021 06 Dec 2021 - 06 Dec 2021	YINSON YINSON YINSON YINSON YINSON YINSON YINSON YINSON YOCB YOCB YSPSAH YSPSAH YSPSAH	EMPLOYEES PROVIDENT FUND BOARD [SSH] EMPLOYEES PROVIDENT FUND BOARD [SSH] KUMPULAN WANG PERSARAN (DIPERBADANKAN) [SSH] EMPLOYEES PROVIDENT FUND BOARD [SSH] KUMPULAN WANG PERSARAN (DIPERBADANKAN) [SSH] EMPLOYEES PROVIDENT FUND BOARD [SSH] MR LEE KIM SENG [DIR/CEO] LEE KIM SENG [DIR/CEO] MR TU SHU YAO [DIR/CEO] MR TU SHU YAO [DIR/CEO] MR TU SHU YAO [DIR/CEO]	340 500 -263 741 -206 446 5 15 22 90 20	162,687 104,516 162,187 104,779 161,446 220 215 2,601 2,578 2,488	15.277 9.815 15.23 9.839 15.16 0.139 0.135 1.846 1.83 1.766







Aemulus Holdings Berhad

On behalf of Aemulus Holdings Berhad (AEMULUS), CIMB Investment Bank Berhad wishes to announce that the Placement has been completed following the listing and quotation of 60,678,000 Placement Shares on the ACE Market of Bursa Securities today.





NEXTGREEN GLOBAL **BERHAD**

Nextgreen Global **Berhad**

On behalf of the Board of Nextgreen Global Berhad

(NGGB), TA Securities wishes to announce that the Board had on to-date fixed the issue price for the second tranche of the Private Placement at RM0.9700 per Placement Share. The Issue Price represents a discount of approximately 0.53% to the 5-day Volume Weighted Average Price of Nextgreen Global Berhad Shares up to and including 13 December 2021 of RM0.9752, being the last market day immediately preceding the Price-fixing Date.





Telekom Malaysia Berhad

Telekom Malaysia Berhad (TM) wishes to announce that it has on 16 December 2021 executed a term sheet with Digital Nasional Berhad for the Fiber Leasing Service in which Digital Nasional Berhad intends to subscribe to 5G RAN-to-Edge Fronthaul and Backhaul as a single end-to-end solution for the provision of fibre connectivity that will enable Digital Nasional Berhad to provide 5G service to their customers. The Term Sheet is binding on Telekom Malaysia Berhad and Digital Nasional Berhad and shall form the basis of a definitive agreement for the respective Services. Telekom Malaysia Berhad will provide the Services to enable Digital Nasional Berhad's 5G infrastructure needs in supporting the Government's aspiration to speed up 5G rollout in Malaysia.



Learn how to identify Hot Stocks derived using Technical Analysis (TA) and Fundamental Analysis (FA)

SIGN UP FOR Invest NOW IT'S FREE!

Scan me



Via email. every Friday.

Click here

Get market moving news and analyses. Regular columns include Behind The Action and From The Observer

Leaderboard • Shariah Hot Stocks • Shariah Momentum Up Stocks • Non Shariah Hot Stocks · Up Trending Stocks · Growth Stocks · Dividend Stocks Long Companies
 Insider Activity
 Investor Relations
 Regional Markets introduces its first



MALAYSIA INVESTOR RELATIONS (IR) **AWARDS 2021**

BEST COMPANY FOR INVESTOR RELATIONS

Top Glove Corporation Bhd Large Cap:

Mid Cap : **AXIS Real Estate Investment Trust AME Elite Consortium Berhad** Small Cap:

Kim Hin Joo (M) Berhad Micro Cap:

BEST CEO FOR INVESTOR RELATIONS

Large Cap: Datuk Abdul Farid - Malayan Banking Berhad Joel Kornreich - Alliance Bank Malaysia Berhad Mid Cap :

Small Cap: Ooi Chin Khoon - OCK Group Berhad

Micro Cap: Dato' Kamarul Redzuan Muhamed - Uzma Berhad

BEST CFO FOR INVESTOR RELATIONS

Lim Cheong Guan - Top Glove Corporation Bhd Large Cap:

Mid Cap : Jamie Ling - AMMB Holdings Berhad

Small Cap: Gregory Lui - AME Elite Consortium Berhad

Richard Voon - AWC Berhad Micro Cap:

BEST INVESTOR RELATIONS PROFESSIONAL

Large Cap: Clare Chin Kit Ching - Axiata Group Berhad

Mid Cap: Chan Tze Wee - AXIS Reit

Small Cap: Gregory Lui - AME Elite Consortium Berhad

Loke Cheng Mun - Aneka Jaringan Holdings Berhad Micro Cap:

BEST INVESTOR RELATIONS WEBSITE

Digi.com Berhad Large Cap: Mid Cap : **GHL System Berhad**

Tan Chong Motor Holdings Berhad Small Cap: Kerjaya Prospek Property Berhad Micro Cap:

BEST INVESTOR RELATIONS FOR AN IPO COMPANY 2020

Mr DIY Group (M) Berhad

BEST INNOVATION & USE OF TECHNOLOGY FOR INVESTOR RELATIONS

DIGI.Com Berhad

BEST QUALITY OF ANNUAL REPORTS / FORMAL DISCLOSURE

Top Glove Corporation Berhad



Tan Sri Abdul Wahid Omar - Chairman, Bursa Malaysia

(extracted from Tan Sri Wahid's keynote address)

The onset of COVID-19 pandemic has drastically altered the practice of Investors Relations. IR officers have had to deal with incredible volatility and uncertainty while their companies faced difficult decisions about layoffs and cost reduction.

In the face of these difficulties, investor relations has emerged as a key element to a company's ability to weather the storm. In fact, effective shareholder communications and the role of the IR professionals, have never been more important. And, while the role will remain critical after the pandemic, it will change dramatically in the post-pandemic era.

Companies must now consider how to bring certain underlying company fundamentals to the forefront, rather than focusing solely on earnings highlights. This would include highlighting the company's financial flexibility, balance-sheet strength, business model resilience, and management team experience. Additionally, they need to communicate effectively their COVID-19 action plans to protect their core assets and be prepared to discuss how to position the company to thrive when social and economic health recover.

Recognising the critical importance of investor relations among companies in the post-pandemic era, Bursa Malaysia has undertaken several initiatives to enhance the visibility and accessibility of its PLCs to the investment community through more active investor relations engagements. More recently, the Exchange launched an Investor Relations & Public Relations Incentive Programme. PLCs selected to participate in this pilot programme will receive a one-year training to improve their in-house Investor Relations capabilities in order to engage in more effective Investor Relations engagements. We believe that such an initiative will not only assist PLCs in recognising the value of investor relations but will also assist in promoting their attractiveness as a viable investment, potentially raising their profile, valuations, and liquidity.

The COVID-19 crisis has become a catalyst for digitalisation and technology adoption. Businesses that were previously slow to embrace technology must now embrace these digital enablers in order to remain relevant and ensure business continuity in the post-pandemic era. The pandemic has resulted in a significant increase in the use of technology amongst IR officers who sought new ways to stay connected and engaged with investors and key stakeholders. What was once an uncharted territory, the digitalisation of IR practices is gaining traction and becoming more prominent.

Over the last year and a half, we have observed that the Virtual Investor Relations model, particularly videoconference calls, works better than many could have imagined. Even from home, the quality is excellent, and the cost – often free – is hard to beat, not to mention the ability to schedule meetings on-the-go. Additionally, company websites, social media and online business reports are now commonplace, and the use of digital distribution channels for company investor communications has become essential. And through the use of such technology, IR officers can now predict events and even communicate in real-time with a larger investment community. Moving forward, as we enter the fourth industrial revolution, or "IR4.0," technology is expected to further revolutionise the Investor Relations industry, as with any other industry.

Aside from the technology impact, COVID-19 has shown us the importance of balancing ESG and profitability. Over the years, investors and fund managers have become more aware of the value proposition of incorporating ESG considerations in asset allocation and recognised the potential in the growing client demand for values-based investing.

To date, more than 4,000 fund managers and asset owners with total assets under management in excess of USD120 trillion are signatories to the UN Principles for Responsible Investments. These investors have pledged eventually not to invest in companies that do not subscribe to ESG. They include our EPF that has committed to invest only in sustainable investments by 2030.

In light of these developments, IR officers must become increasingly knowledgeable about issues other than traditional financial metrics. In this context, they can communicate to their C-Suite the importance of a clear and well-defined ESG strategy to the company from an investor standpoint. Companies that do not engage investors on sustainability strategy are passing up an opportunity to attract and retain long-term value investors.

As strong proponents of sustainability, Bursa Malaysia leverages on its unique role as a frontline regulator and market operator to provide an environment which encourages sustainable practices among market participants. We strive to achieve this through continued guidance, advocacy, and engagements within the marketplace.

Additionally, we see climate change as a serious threat to our capital market. Therefore, Bursa Malaysia has pledged to be carbon neutral by 2022 and plans to achieve net zero GHG emissions by 2050. As announced by the Government recently, Bursa Malaysia has started collaborating with the Environment and Water Ministry and the Finance Ministry to develop a domestic emission trading scheme. This is a significant nation-building project that will assist Malaysia in meeting its climate ambitions while also creating an ecosystem that is transparent, rule-based, and meets the needs of intended market participants.

We hope that through these efforts, our PLCs will recognise importance of ESG and the dire consequences of ignoring climate change warning signals and reconsider business strategies beyond the typical 5-year strategic planning cycles to consider longer term horizons. Ultimately, as ESG practises mature, we hope to see a gradual shift toward greater self-regulation amongst our PLCs. All of these developments are essential building blocks that will make our market more appealing to ESG investors around the world.

Malaysia Investor Relations Association - MIRA

The annual MIRA IR Awards is our largest event of the year to honour and celebrate the achievements of top IR performers from listed entities in our country. This is the 11th iteration of the Awards and 2nd year that we are gathering on a virtual platform to witness this prestigious event.

Awards are accorded based on a process of stakeholders voting that accounts for 60% of the total score, and 40% in diagnostic assessments by KPMG. This year's theme is "Reinvigorating Investor Relations in the New Normal", echoing the need for companies facing incredible challenges during the pandemic to seek a resurgence as they navigate through the anticipated recovery of the global health crisis.

IR practitioners have largely remained resilient in the unusual and challenging economic environment, by swiftly adapting and embracing new changes in response to the demands of investors and shareholders. This is highly commendable, and they should be recognised for their exemplary efforts

One of the notable adjustments by listed companies during the pandemic is the ability to embrace the use of technology to host various IR activities, from analyst briefings, quarterly announcements, to annual general meetings. Acknowledging this shift and its importance for the investment community, we have introduced a new category in this year's list of awards – "Best Innovation and Use of Technology for Investor Relations". We hope that this addition will encourage more companies to innovate their investors relation processes and activities; and conduct meaningful engagements with their key stakeholders.

KPMG's supplementary report highlighted that progressive companies have gone a step further to introduce 'content-driven strategy' for a richer digital experience for investors and analysts. Interactive infographics, summarised podcasts and key take-away videos are just some of the new mediums used to concisely present the company's business performance. And most, if not all, of these materials are available on their respective company websites.

While the Investor Relation Officer's roles have traditionally been focused in communicating financial disclosures, we have seen significant changes in recent years. The IR function has expanded; and officers are now required to possess broader knowledge of the market and their respective industries, ability to articulate strategic recommendations, have good financial and non-financial, as well as business acumen, sound knowledge of operational matters and be constantly updated on governance issues. Increasing focus on ESG pillars by investors and stakeholders have also added responsibilities to IROs to be able to efficiently report on ESG matters.

Datuk Umar Swift - CEO, Bursa Malaysia (extracted from Datuk Umar's speech)

The theme of this year's awards is "Reinvigorating Investor Relations in the New Normal" is both apt and timely. The theme brings to the forefront the need for a shift in the investor relations narrative post-pandemic. There must be a greater focus on stakeholder communication and engagement. There is also a need for PLCs to continuously work at restoring investor confidence, at this time of market uncertainty.

The COVID-19 pandemic has accelerated the shift in the role of IR Officers. They are now expected to have a broader understanding of the market and their respective industries, rather than focusing solely on communicating financial disclosures.

As the lockdown eases, investors will be interested to know about companies' recovery plans. IR Officers must therefore thoroughly understand, and be able to clearly articulate to investors, how their company plans to cope with the impact of COVID-19. Additionally, investors will be eager to know how companies plan to adapt to the new normal. IR Officers must be prepared to share their companies' plans on the acceleration of digitalization, as well as potential business model changes that include ESG practices.

Speaking of ESG practices, there will be a greater emphasis on sustainability, as the pandemic has demonstrated the viability of the ESG agenda for both stakeholders and investors as we enter the new normal. Over the years, investors and fund managers have become more aware of the value proposition of incorporating ESG considerations in asset allocation and recognised the potential in the growing client demand for value-based investing.

Most of these fund managers, institutional managers and asset owners are signatories to the UN Principles for Responsible Investment that have committed to invest in companies that embrace ESG or sustainability in their business activities.

Given these developments, we can expect that the ESG consideration will continue to move up the corporate agenda with stakeholders expecting effective management of ESG practices. Therefore, IR practitioners must leverage this opportunity to convey to their management team the importance of a clear and well-defined ESG strategy, from an investor standpoint.

As an exchange, Bursa Malaysia strongly encourages PLCs to embrace the underlying spirit of good corporate governance and sustainability. We have devoted significant efforts to improve PLCs' ESG-related practices and disclosures to realise this ambition.

First, we established a range of corporate governance and sustainability-related listing requirements. Second, we issued the Sustainability Reporting as well as Corporate Governance Guides and Toolkits. Finally, we are conducting a broad range of advocacy programmes.

The use of digital distribution channels for company communications has become inevitable, and the IR industry is seeing an increase in demand for webcasts, podcasts and virtual events in place of the traditional shareholders' meeting.

In the coming years, IR Officers will be expected to understand how to use Big Data Analytics (Big Data) and Artificial Intelligence (AI) to identify trends in investor behaviour and shape investor-targeting strategies. Further, the use of Big Data and AI can assist IR Officers in understanding investor sentiment and trends, thereby allowing their management team to make more informed decisions and implement a strategy based on data, rather than intuitions.

Technology and digital adoption in IR practices is critical. Companies and IR officers that do not capitalise on this digital-first communication trend will risk falling behind their competitors.







Congratulations to the Winners!



BEST COMPANY FOR INVESTOR RELATIONS (Large Cap)
BEST CFO FOR INVESTOR RELATIONS (Large Cap)
Lim Cheong Guan
BEST QUALITY OF ANNUAL REPORTS /

FORMAL DISCLOSURE

Top Glove Corporation Berhad



BEST COMPANY FOR INVESTOR RELATIONS (Small Cap) BEST CFO FOR INVESTOR RELATIONS (Small Cap) AND BEST INVESTOR RELATIONS PROFESSIONAL (Small Cap) Gregory Lui

AME Elite Consortium Berhad



BEST INNOVATION & USE OF TECHNOLOGY FOR INVESTOR RELATIONS
BEST INVESTOR RELATIONS WEBSITE (Large Cap)

DIGI.Com Berhad



BEST INVESTOR RELATIONS FOR AN IPO COMPANY 2020 **Mr DIY Group (M) Berhad**



BEST COMPANY FOR INVESTOR RELATIONS
Mid Cap
AXIS Real Estate Investment Trust



BEST COMPANY FOR INVESTOR RELATIONS
Micro Cap
Kim Hin Joo (M) Berhad

KIMHIN JOO (MALAYSIA) BERHAD

BEST CEO FOR INVESTOR RELATIONS



Large Cap: Datuk Abdul Farid Malayan Banking Berhad

Small Cap: Ooi Chin Khoon

OCK Group Berhad



Mid Cap: Joel Kornreich
Alliance Bank
Malaysia Berhad



Micro Cap : Dato' Kamarul Redzuan Muhamed Uzma Berhad

BEST CFO FOR INVESTOR RELATIONS



Mid Cap: Jamie Ling AMMB Holdings Berhad



Micro Cap : Richard Voon
AWC Berhad

BEST INVESTOR RELATIONS PROFESSIONAL



Large Cap : Clare Chin Kit Ching
Axiata Group Berhad



Mid Cap: Chan Tze Wee
Axis Reit



Small Cap : Gregory Lui

AME Elite

Consortium Berhad



Micro Cap : Loke Cheng Mun Aneka Jaringan Holdings Berhad

BEST INVESTOR RELATIONS WEBSITE



Mid Cap: GHL System Berhad



Small Cap: Tan Chong Motor Holdings Berhad



Micro Cap : Kerjaya Prospek Property Berhad



Over 5 trading days



ShareInvestor WebPro (www.shareinvestor.com/my)

1. Price > Stock Prices

2. Select Market: NASDAQ / NYSE / IDX / SET / HKEX / SGX (One bourse at a time)

3. select Stocks Tab

4. select Ranking Top Gainers or Top Losers (Over 5 Trading Days)

5. Mouse over Column Layout > select Edit Customs > select Name > select Last Done Price > select 5 Days Change > select 52 Weeks High > select 52 Weeks Low > Mouse Over Column Layout > select Custom



52 Weeks

Low

429.400 390.200

135.100

145.600

107.400

NASDAQ (USD)

Top Gainers				
Name	Last Done	Change Over 5 Days	52 Weeks High	52 Weeks Low
MERCADOLIBRE INC	1,178.030	+46.190	2,020.000	1,018.730
ARENA PHARMACEUTICALS INC	92.210	+42.270	94.080	45.500
CMC MATERIALS INC	186.310	+40.630	198.605	119.190
MARKETAXESS HLDGS INC	408.380	+28.600	601.415	341.500
COSTCO WHOLESALE CORP	552.630	+28.300	561.270	307.000

Top Losers				
Name	Last Done	Change Over 5 Days	52 Weeks High	52 Weeks Low
ADOBE INC	566.090	-88.360	699.540	420.780
TESLA INC	926.920	-76.880	1,243.490	539.490
ALPHABET INC	2,896.770	-76.730	3,037.000	1,699.000
ALIGN TECHNOLOGY INC	595.060	-73.060	737.452	494.450
BOOKING HOLDINGS INC	2,164.910	-71.450	2,687.290	1,860.730

NYSE (USD)

Top Gainers

Name	Last Done	Change Over 5 Days	52 Weeks High	52 Weeks Low
BERKSHIRE HATHAWAY INC	454,550.000	+26148.000	447,794.460	333,150.000
ELI LILLY AND COMPANY	279.040	+36.140	275.870	161.780
LABORATORY CORP AMER HLDGS	310.130	+28.160	309.602	200.462
THERMO FISHER SCIENTIFIC INC	661.250	+24.180	666.650	433.520
ACCENTURE PLC	400.600	+21.160	413.650	241.730

Top Losers

Name	Last Done	Change Over 5 Days	52 Weeks High	52 Weeks Low
SHOPIFY INC	1,326.880	-168.070	1,762.918	1,005.140
NVR INC	5,760.350	-103.170	5,982.445	3,885.000
HUBSPOT INC	650.680	-88.260	866.000	347.780
CABLE ONE INC	1,626.930	-78.980	2,326.800	1,638.150
CARVANA CO	204.120	-63.920	376.830	215.660

IDX (Rupiah)

Тор	Gainers
-----	---------

-				
Name	Last Done	Change Over 5 Days	52 Weeks High	52 Weeks Low
INDO KORDSA TBK.	12,250.000	+1825.000	13,750.000	4,550.000
MULTISTRADA ARAH SARANA TBK.	6,250.000	+1400.000	7,300.000	955.000
PIONEERINDO GOURMET INTERNATIONAL TBK.	5,950.000	+1180.000	6,200.000	2,470.000
BANK MASPION INDONESIA TBK.	2,540.000	+1095.000	2,750.000	300.000
TRANSCOAL PACIFIC TBK	9,500.000	+750.000	9,925.000	6,025.000

Top I	oser
-------	------

. op 2000.5				
Name	Last Done	Change Over 5 Days	52 Weeks High	52 Weeks Low
DIAN SWASTATIKA SENTOSA TBK	48,750.000	-4,000.000	22,500.000	12,775.000
DCI INDONESIA TBK.	39,500.000	-3,050.000	4,780.000	525.000
WARAN SERI I BATULICIN NUSANTARA MARITIM TBK.	340.000	-1,455.000	1,925.000	51.000
M CASH INTEGRASI TBK.	10,000.000	-1,150.000	15,000.000	2,880.000
GUDANG GARAM TBK.	31,125.000	-950.000	47,250.000	29,925.000

SET (Thai Baht)

Top Gainers

Name	Last Done	Change Over 5 Days	52 Weeks High	52 Weeks Low
JTS	135.000	+17.000	150.000	1.810
EA	98.000	+15.500	98.000	43.250
DELTA	438.000	+10.000	838.000	286.000
INSURE	36.000	+8.000	88.000	22.000
BBIK	59.750	+6.250	68.000	27.500

Top Losers

Name	Last Done	Change Over 5 Days	52 Weeks High	52 Weeks Low
KWC	236.000	-18.000	283.000	236.000
СНОТІ	126.000	-5.000	133.000	59.000
TOPP	168.000	-4.500	224.000	168.000
TQM	103.000	-4.500	140.500	100.500
BKI	266.000	-3.000	308.000	263.000

HKEX (HKD)

Top Gainers

p				
Name	Last Done	Change Over 5 Days	52 Weeks High	52 Weeks Low
CANBRIDGE PHARMACEUTICALS INC	8.400	+6.940	9.990	8.000
CANSINO BIOLOGICS INC	160.900	+6.100	450.000	135.400
CHINA MEIDONG AUTO HOLDINGS LIMITED	42.950	+6.100	48.400	25.000
YANZHOU COAL MINING COMPANY LIMITED	17.760	+4.180	17.920	5.910
TSINGTAO BREWERY CO	72.450	+2.750	93.550	57.300

Top Losers			
Name	Last Done	Change Over 5 Days	52 Weeks High
ZAI LAB LIMITED	458.000	-79.000	1,509.00
BILIBILI INC	404.400	-67.200	1,052.00

SGX (SGD)

Top Gainers

Name	Last Done	Change Over 5 Days	52 Weeks High	52 Weeks Low
DBS	32.330	+0.380	32.700	24.710
PAN OCEAN	8.260	+0.200	8.260	4.290
INTRACO	0.405	+0.165	0.455	0.200
UOB	27.030	+0.160	28.170	22.240
HOTUNG INV	2.100	+0.060	2.200	1.500

Top Losers

CLOUD VILLAGE INC

PHARMARON BEIJING CO LTD

BEIGENE LTD

10p 205015				
Name	Last Done	Change Over 5 Days	52 Weeks High	52 Weeks Low
ISETAN	3.690	-0.460	4.780	2.910
IFAST	8.120	-0.320	10.100	2.930
DAIRYFARM USD	2.750	-0.260	4.800	2.750
HONGKONGLAND USD	5.310	-0.230	5.800	4.100
NANOFILM	3.890	-0.210	6.670	3.590

150.100

160.800

124.100

-49.300

-33.000

-27.400

205.800

278.600

212.000