Invest

FRIDAY 24 DECEMBER 2021

A free weekly e-Publication by SHARE INVESTOR.com



- O2 BURSA EXTENDS
 VALIDITY PERIOD
 OF 20% GENERAL
 MANDATE
- 04 LEADERBOARD
- 06 BEHIND THE ACTION
- 08 FROM THE OBSERVER

- 1 SHARIAH HOT STOCKS
- 12 SHARIAH MOMENTUM UP STOCKS
- 14 NON SHARIAH HOT STOCKS
- 15 CAREERS AT SHAREINVESTOR
- 16 UP TRENDING STOCKS

- 17 GROWTH STOCKS
- 18 DIVIDEND STOCKS
- 19 LONG COMPANIES
- 20 INSIDER ACTIVITY
- 24 INVESTOR RELATIONS
- 25 regional markets



xtrafurniture.com





Invest with Knowledge

Corporate

Managing Director (Malaysia) | Edward Stanislaus & Publisher edward@shareinvestor.com

Sales & Marketing

Director

| Elizabeth Tan

elizabeth.tan@shareinvestor.com

Online IR

Manager

| Letticia Wong letticia.wong@shareinvestor.com

Advertising & Sponsorship Sales

Manager | Sharon Lee

sharon.lee@shareinvestor.com

Market Data Analytics: (marketdata.my@shareinvestor.com)

Account Manager | Heidee Ahmad

Assistant Manager

heidee.ahmad@shareinvestor.com | Foo Yong Jui

yongjui.foo@shareinvestor.com

Coordinator | Watie Nordin

Market Data Analytics & Editorial

Market Data & Media Coordinator Market Data Analyst | Silas Emmanuel Joseph silas.joseph@shareinvestor.com

| Nickson Aw

nickson aw@shareinvestor.com

Marketing Communications

Marcomm Manager

| Danny Ng

Creative & Design

Manager Asst. Manager Web Developer | Andric See | Ivy Yap | Nurul Atiqah | Aiman Jasmin | Izwan Rusli

| Hamed Bohloul

IT Apps

Project Manager Sr. Software Engineer Software Engineer

| Amir Yusoff | Mohd. Qasem | Lian Kok Keong

Finance, Admin & HR

Manager

Accounts Executive

| Shireen Goh | Jessie Ho

Shareinvestor Holdings

Chairman **Group CEO Group COO**

| Patrick Daniel | Christopher Lee | Lim Dau Hee | Teo Siew May

Group CFO Decisions through in our dealings Collective Leadership with others Relentless FOCUS on SUCCESS through Customer our People Satisfaction

GIVE A MAN A FISH AND YOU FEED HIM FOR A DAY; TEACH A MAN TO FISH AND YOU FEED HIM FOR A LIFETIME

ShareInvestor Malaysia Sdn. Bhd. (200001023956) (526564-M) (Formerly known as SI Portal.com Sdn. Bhd.)

Unit No. DF2-07-03A. Level 7, Persoft Tower, 6B Persiaran Tropicana, 47410 Petaling Jaya, Selangor Darul Ehsan.

Hotline: 603 7803 1791 Mobile : **011 6343 8939** : 603 7803 1792

Website: www.ShareInvestor.com.my www.ShareInvestorHoldings.com www.Facebook.com/ShareInvestorMalaysia



Bursa extends validity period of 20% general mandate

ccording to Bursa Malaysia CEO Datuk Muhamad Umar Swift, the exchange has announced another 12 months extension of the temporary relief measures for the increased general mandate of 20% for new issue of securities by way of private placement (20% general mandate) and the general mandate of 50% based on a prorata entitlement for new issue of securities by way of rights issue (pro rata 50% general mandate), each of which would expire on Dec 31, 2021. This extension is in line with Bursa Malaysia's commitment to assist listed issuers to address their funding needs and working capital requirements by easing compliance and facilitate secondary fundraising. Covid-19 has had an unprecedented lingering impact on the listed issuers. It is imperative for listed issuers to be able to raise funds through the secondary market in an expedient, efficient and cost-effective manner during these challenging times. The 20% general mandate previously announced on April 16, 2020 will be extended for another 12 months for listed issuers that have not raised any funds using the 20% mandate in 2020 or 2021. Such listed issuers will have up to Dec 31, 2022 to issue new securities under the 20% general mandate subject to the same prescribed conditions. For example, procuring shareholders' approval for the 20% general mandate at a general meeting, complying with all applicable legal requirements including the constitution and disclosing views from the board of directors that the 20% general mandate is in the best interest of such listed issuers and their shareholders as well as the basis for such views. The validity of the pro-rata 50% general mandate announced on Nov 10, 2020 is similarly extended for another 12 months until Dec 31, 2022. An eligible listed issuer may issue rights securities on a pro-rata basis using this mandate, subject to compliance with the same conditions as imposed earlier. Additionally, the pro-rata 50% general mandate can now be utilised to issue a combination of ordinary shares/units and convertible equity securities (instead of just ordinary shares/units previously) as part of the rights issue exercise.

PNB declares 5 sen income distribution for **ASB** unitholders

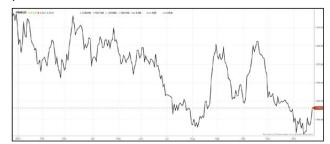
According to Permodalan Nasional Bhd (PNB) Group chairman Tun Arifin Zakaria, PNB's wholly owned unit trust management company Amanah Saham Nasional Bhd (ASNB) has declared an income distribution payout of five sen per unit for its flagship unit trust fund Amanah Saham Bumiputra (ASB) for the financial year ending Dec 31, 2021. The payout comprised an income distribution of 4.25 sen per unit, as well as a bonus payment of 0.75 sen totalling RM8.9 billion which will benefit 10.4 million ASB unit holders, bringing the fund's total cumulative income distribution and bonus to RM168.5 billion since it was first introduced in 1990. ASB's performance remains competitive compared to other low-risk investment instruments, and continuous efforts in diversifying and strengthening the portfolio have yielded positive results. The stronger performance of its global equity investments has managed to cushion the impact of the challenging domestic market. This exemplifies the importance of a well-diversified portfolio in managing portfolio risks and delivering sustainable returns. The income distribution for ASB this year is competitive, a result of hard work and dedication of our investment team. The total rate of five sen per unit translates into a spread of 315 basis points over the 12-month fixed deposit rate which currently stands at 1.85%. ASB transactions are suspended from Dec 23 until Jan 2, 2022 for dividend distribution and will reopen on Jan 3, 2022.

Malaysia's total approved investments up 51.5% y-o-y to RM177.8b in January to **September - MIDA**

According to Senior Minister and International Trade and Industry Minister Datuk Seri Mohamed Azmin Ali, Malaysia attracted a total of RM177.8 billion in approved investments in the manufacturing, services and primary sectors, involving 3,037 projects, between January to September 2021. This represented a 51.5% increase compared to the same period last year and is expected to generate 79,899 jobs in the country. The country's stellar performance is indeed a testament to investors' strong confidence in Malaysia as a preferred investment hub, particularly its conducive business ecosystem in providing high-skilled talent and having strong readiness for advanced technology. This, in turn, further bolsters its role as a prominent site in global companies' manufacturing networks, enhancing Malaysia's position as a pioneering and renowned investment destination in the region. The manufacturing sector accounted for the largest share of total investments in the January-to-September period, amounting to RM103.9 billion (58.4%), followed by the services sector with RM57.8 billion (32.5%) and the primary sector with RM16.1 billion (9.1%). Foreign direct investment (FDI) accounted for nearly 60% of approved investments, valued at RM106.1 billion. Singapore, China, Austria, Japan and the Netherlands were the top five foreign investment sources, contributing nearly 85.3% or RM90.6 billion of total approved FDI. While FDI led approved investments in the manufacturing sector, investments from local companies dominated in the services and primary sectors. Domestic direct investment totalled RM71.7 billion or 40.3% of total approved investments. Five states, namely Kedah, Sarawak, Kuala Lumpur, Selangor and Pahang, contributed RM134.8 billion or 75.8% of total approved investments in various sectors.

Eye On The Markets

This week, on Friday (24Dec), the Ringgit opened at 4.1985 against the USD from 4.2285 on Monday (20Dec). Meanwhile, the Ringgit was 3.0916 to the Sing Dollar on Friday (24Dec). On Monday (20Dec), the FBM KLCI opened at 1497.57. As at Friday (24Dec) 10:00am, the FBM KLCI is up 18.35 points for the week at 1515.92. Over in US, the overnight Dow Jones Industrial Average closed up 196.67 points (+0.55%) to 35,950.56 whilst the NASDAQ added 131.50 points (+0.85%) to 15,653.40.



KLCI 1 Year Chart





StromWatch Asia
Tele : +65.9817.3378 Email: ll.stromasia@gmail.com



WWW.STROMWATCH.SWISS



Leaderboard

www.shareinvestor.com - market data at your fingertips



ShareInvestor WebPro (www.shareinvestor.com/my)

mouse over Ranking > select Top Active > all Shariah stocks are denoted with an [S] > mouse over Column Layout > select Edit Customs > select Name > select Volume > select Last Done Price > Mouse Over Column Layout > select Custom

- mouse over Ranking > select Top Turnover > all Shariah stocks are denoted with an [S] > mouse over Column Layout > select Edit Customs > select Name > select Last Done Price > select Value > Mouse Over Column Layout > select Custom
 mouse over Ranking > select Top Gainers (Over 5 Trading Days) > mouse over Column Layout > select Edit Customs > select Name
- > select Last Done Price > select 5 Days Change > select 5 Days % Change > Mouse Over Column Layout > select Custom

 4. mouse over Ranking > select Top Losers (Over 5 Trading Days)

 5. mouse over Ranking > select Top % Gainers (Over 5 Trading Days)
- 6. mouse over Ranking > select Top % Losers (Over 5 Trading Days)

Shariah Top Actives

Name	Price (RM)	Volume
AT [S]	0.035	764,701
NEXGRAM [S]	0.015	622,399
ATAIMS [S]	0.720	389,928
SAUDEE [S]	0.055	372,157
DATAPRP [S]	0.825	325,650
PASUKGB [S]	0.020	321,299
SMTRACK [S]	0.115	306,239
WIDAD [S]	0.355	272,675
MERIDIAN [S]	0.060	272,227
DATAPRP [S]	1.020	281,625

Shariah Top Turnover

Price (RM)	Value (RM)
3.900	59,054,754
5.600	55,524,974
6.550	51,845,213
8.750	47,004,996
2.160	32,636,915
0.720	27,974,656
0.825	27,376,998
9.260	24,273,257
2.450	23,364,657
1.050	19,214,861
	3.900 5.600 6.550 8.750 2.160 0.720 0.825 9.260 2.450

Top Gainers

5 Trading days as at Yesterday)

(Over 3 Trading days as at re	ester day)	
Name	Price (RM)	Change (RM)
NESTLE	132.500	+1.000
PETDAG	20.100	+0.660
HARTA	5.550	+0.450
BLDPLNT	9.010	+0.400
HLFG	17.380	+0.400
KLK	21.320	+0.320
PETGAS	17.100	+0.300
PMETAL	5.600	+0.300
MGRC	1.050	+0.260
VITROX	19.920	+0.260

Top % Gainers

rading days as at Yesterday).

Name	Price (RM)	Change (%)
РНВ	0.010	+100.00
FINTEC	0.015	+50.00
PUC	0.135	+35.00
COMPUGT	0.020	+33.33
EDUSPEC	0.020	+33.33
SPRING	0.300	+33.33
MGRC	1.050	+32.91
FLEXI	0.490	+28.95
TEXCYCL	0.520	+26.83
TALAMT	0.025	+25.00

Top Losers

(over 5 Trading days as at Yesterday)

Name	Price (RM)	Change (RM)
GENETEC	37.500	-0.380
HLBANK	18.460	-0.320
AJI	15.100	-0.300
KLUANG	3.910	-0.290
CHINTEK	7.100	-0.250
VIS	1.110	-0.220
HEIM	20.600	-0.200
PANAMY	29.100	-0.200
RAPID	10.060	-0.200
SHANG	3.200	-0.200

Top % Losers

5 Trading days as at Yesterday)

(Over 3 Trading days as at re	esterday)	
Name	Price (RM)	Change (%)
МСОМ	0.005	-90.00
CSH	0.090	-37.93
DAYA	0.010	-33.33
MERIDIAN	0.060	-33.33
NEXGRAM	0.015	-25.00
PDZ	0.035	-22.22
PASUKGB	0.020	-20.00
DATAPRP	0.825	-19.12
DPS	0.090	-18.18
SRIDGE	0.220	-16.98

Disclaimer: The information on this page is provided as a service to readers. It does not constitute financial advice and/or any investment recommendations. Past performance is not indicative of future results. We assume no liability for damages resulting from or arising out of the use of such information. It would be best if you did your own research to make your personal investment decisions wisely or consult a licenced investment advisor.



C² Chart is WebPro's new feature-packed technical analysis tool for the modern stock investor





Over 100 Indicators

Select your preferred indicators to best suit your technical strategies



Drawing Tools

Multiple drawing tools to easily identify chart patterns



Events Indicators

Key events can be pinned onto your charts for a better overview



Compare Tool

Conveniently compare multiple stock prices at the same time



Historical Data

Extract price data from over 30 years



Over 10 Chart Styles

Various charts to suit your preferred style



No App Needed

Access your charts from any computer or mobile



Easy Zoom

Intuitive zooming function on charts

Extraordinary moments happen on ordinary days. Let's set the stage for the extraordinary to happen every day.



XTRA

XTRA FURNITURE SDN BHD
The Gardens Mall, Mid Valley City
Lot S-201A & B (2nd flr centre escalator)
Lingkaran Syed Putra, 59200 Kuala Lumpur
Facebook @XTRAfurniture
Instagram @xtrafurnituremsia
www.malaysia.bulthaup.com





Pankaj C Kumar

"Window-dressing"

Markets

As markets enter the final week of the year, market activities slowed down this week with very little market-moving news, but the spread of Omicron has raised fresh concerns. With daily cases reaching almost 900,000 cases and deaths now at about 7,000+ per day, the market is becoming concerned about the impact of the variant on economic growth going into 2022. However, on the plus side, early indications are showing, while the Omicron virus spreads easily, it has not resulted in a surge in hospitalization rate, which suggests that the variant is less dangerous than the earlier more deadly Delta variant.

Economy

Out of the US, US Consumer Confidence came in better than expected, rising to 115.8 in December from the preceding month's print of 111.9. In other news, Existing Home Sales for November was a disappointment, as the annualized rate of 6.49mil was lower by 2% y-o-y, although firmer by 1.9% when compared with October reading.

Faced with increasing pressure to support the economy, the People's Bank of China lowered its benchmark one-year loan prime rate by 5 bps to 3.8% from 3.85% but left the five-year loan prime rate unchanged at 4.65%. Meanwhile, as expected, the Bank of Thailand (BoT) left the key one-day repurchase rate unchanged at 0.5% as it continues to battle the Covid-19 pandemic and to support the local economy.

Locally, Malaysia's November Consumer Price Index (CPI) surged to 3.3% y-o-y from the preceding month's print of 2.9% y-o-y increase. The hike in the headline number was mainly driven by a 12.7% y-o-y increase in the Transport component. Meanwhile, core inflation registered a 0.9% y-o-y increase from

October's 0.7% y-o-y rise. Other economic data this week was the release of Malaysia's international reserves, which fell by US\$0.4bil to US\$116.3bil as at December 15, translating to RM487.6bil in Ringgit terms.

In other news, Malaysia saw RM177.8bil in approved investments up to September this year. According to the Malaysian Investment Development Authority (MIDA), the total Foreign Direct Investment (FDI) approved was RM106.1bil, translating to almost 60% of the total approved investments.

Corporate

Supermax furnished details of its US investment plans with an initial investment of US\$350mil (RM1.48bil) under phase one. According to the company, the chosen site is a 215-acre manufacturing facility located in Brazoria County, Texas, It said the four-phase manufacturing facility is expected to produce 19.2bil gloves per annum when completed.

In contract news, Duopharma obtained a 3-year contract valued at RM375.2mil to supply human insulin formulations to all Ministry of Health's (MoH) hospitals, district health offices, and clinics. Meanwhile, Gadang won a RM131.4mil 30-month sub-contract to undertake geotechnical, drainage, and structural works for Package 2 of the Central Spine Road. Yinson too was in the news this week as it secured a US\$505mil (RM2.1bil) contract for a Floating, Production, Storage, and Offloading (FPSO) facility in the Santos Basin, offshore of the Brazilian waters.

Tomypak Holdings, whose manufacturing facilities were greatly impacted by a major fire, has informed the Exchange that it has adequate insurance coverage of up to RM271mil for property damage and stock in trade and RM80mil for business interruption for up to two years.

KNM Group, which was recently placed under PN17 due to a default of its Thai bonds, has laid out plans to address its financial condition, which among others include the sale of its Thailand 72% owned bio-ethanol plant; sale of land and assets related to its waste to energy facility in the UK; and a potential listing of its prized asset, Borsig Group.

Equity

World equity markets closed the week on a mixed to easier note with losses of between 0.2% and 1.2% on Hong Kong's Hang Seng Index. Markets that rose saw gains of between 0.2% to as high as 2.1% on the KLCI. The local bourse was supported by light bargain hunting and window dressing activities as it added 31.78 pts for the week to close at 1,516.42 pts.

For the week ended December 22, it was again the local institutions and retail market participants emerged as net buyers in the market with a net inflow of RM118.2mil and RM70mil respectively, as foreign selling pressure was sustained with a smaller outflow of RM188.2mil.

Eye on Week Ahead

As next week is the final week of the year, very few economic data points are due to be released. On Wednesday, out of the US, the November Pending Home Sales and the Goods Trade Balance data will be out. Locally, the Department of Statistics will release the November External Trade data on Tuesday, 28 December. On the same day, the Producer Price Index (PPI) Local Production for November too is due.

With just a few days of trading left for the year, the market too may see some window-dressing activities, in particular among the 30 KLCI-linked stocks.

Pankaj is a former CIO and Head of Research, presently focused on economic, market and corporate analyses. The views expressed here are entirely the writer's own.



FREE WEBINAR



SHOW ME THE MONEY

MARKET OUTLOOK 2022 Opportunities in the Recovery

Recovery Market

8 JAN 2022 (Saturday) 9.30 a.m. - 12.30 p.m.

REGISTER HERE





Devanesan Evanson Chief Executive Officer, Minority Shareholders Watch Group

ESG gains momentum as institutional investors look beyond profitability

Undoubtedly, the electronics manufacturing service (EMS) industry has become the latest testbed - after the glove and plantation sectors – for institutional investors in Malaysia to flex their muscles or to assert their rising concerns on ESG (environmental, social and governance)-related matters. This ideally sets the tone for 2022 on how, in a major way, fund managers will move forward. Fund managers will prioritise "in a bigger way" ESG considerations in their investment decisions - something which could ultimately outweigh their financial interest. Institutional investors such as Employees Provident Fund (EPF) certainly did not mince its words when it said that it wanted to work with its investee companies in terms of better disclosure and transparency on ESG data by looking beyond short-term returns. This they intend to do through the incorporation of sustainability parameters into the investee companies' key performance indicators.

Confronted by the forced labour issue surrounding the country's three key EMS providers, the retirement fund had on 2 December disposed 21.67 million shares of V.S. Industry Berhad, thereby ceasing to be a substantial shareholder of V.S Industry. In addition, the Retirement Fund Inc (KWAP) had on the same day disposed 6.58 million of VS Industry's shares. This further exacerbated the downfall of V.S. Industry's share price to reach a 52-week low of 99.5 sen before paring loses to close at RM1.15 on 2 December. As of 13 December, KWAP held 7.444% direct and 1.496% indirect stake in V.S. Industry. Coincidentally, the sell-downs of V.S. Industry shares by institutional funds occurred on the same day that migrant worker rights activist Andy Hall made a reference of several local EMS companies, including V.S. Industry, in an investor briefing on the topic of migrant workers' welfare in Malaysia.

Remedies taken

To remedy the situation, V.S. Industry had swiftly initiated an engagement with Hall pertaining to his concerns raised during an investor briefing. On 6 December, in a joint

media statement with V.S. Industry, Hall clarified that his comments during the briefing "were not meant as a direct reference to indicate irremediable migrant worker issues at V.S." Also, he had no intention to launch further public campaigns against any specific companies that are open to constructive dialogue on migrant worker rights, given the inherent risks of publicity to the well-being of all concerned, especially the workers and their families. He added it was also essential to ensure migrant workers' livelihoods are sustained, while not compromising their welfare. "It would not be an ideal situation if in the end, any workers, whether Malaysian or migrant, lose their jobs due to exploitation of situations that could and should be remedied," he said. At the same time, V.S. Industry management had stepped in to stem the bleeding. Its chairman and executive director Datuk Beh Kim Ling had mopped up 6.358 million shares himself while his daughters had collectively acquired 1.6 million shares between 2 and 8 December. This raised Beh's direct and indirect shareholding in V.S. Industry to 7.277% and 7.242% respectively. Then, V.S. Industry managing director Datuk Gan Sem Yam bought 800,000 shares (direct interest) between 7 and 10 December. As of 14 December, Gan owned 4.389% direct and 0.681% indirect stake in the Company.

Nevertheless, the disposals of 28.25 million shares by EPF and KWAP may be deemed as "too big a chunk", so much so that it may have sent shockwaves that could potentially trigger a herd mentality among other institutional investors (thus dragging down the counter further).

Shockwave sent across other EMS players

Similarly, another EMS player, SKP Resources Bhd had also engaged with Hall after the latter claimed that he had received a complaint from workers of SKP Resources' with regard to excessive overtime and payment of recruitment fees. In a joint media statement with SKP Resources, Hall said both parties had discussed the issues he raised. He was

confident that the Company would address the issues and remain open to address the other challenges that may arise in relation to the management of migrant workers. SKP Resources, however, did not encounter similar major backlash from its institutional investors. KWAP, which is a substantial shareholder of SKP Resources, had disposed its 353,000 directly held shares and 1.6 million indirectly held shares between 2 and 8 December, and acquired 4.05 million shares indirectly through its fund managers. It held a 7.47% direct and 2.06% indirect interest in SKP resources as of 8 December. Besides, SKP Resources' executive chairman-cum-managing director Datuk Gan Kim Huat had also acquired 1 million shares from the open market on 8 December, which raised his direct and indirect stake in the company to 4.53% and 35.56% respectively. As of 15 December, the share price of V.S. Industry had recovered to RM1.27 while SKP Resources closed at RM1.61.

Recall that the sell-downs of shares in EMS counters started with ATA IMS Berhad after it posted a quarterly net loss of RM11.17 million for its Q2FY2022 and the contract termination by Dyson Ltd on grounds of labour abuse allegations. These events had collectively sent the share price of ATA IMS to a 52-week low of 38 sen on 30 November before consolidating at the current price range of 70 sen.

Minority shareholders be forewarned

Based on these developments, we believe that ESG is going to be featured prominently in fund managers investment decisions going forward. It will not be profit at-all-costs for these fund managers – they will be prepared to take a lower profit or even a loss to send the right message to the market - that ESG matters. Given that fund managers invest substantially in the shares of Malaysian companies, fund mangers' preferences and inclinations will have an impact on share prices. This is another consideration that minority shareholders should take note of when making their informed investment decisions.

This article appeared in the The Observer, a weekly newsletter published by The Minority Shareholders Watch Group (MSWG) and reproduced here with their permission. Do follow MSWG's Twitter account at @MSWGMalaysia and share your thought on their tweets from time to time.



Learn how to identify Hot Stocks derived using Technical Analysis (TA) and Fundamental Analysis (FA)



Clickhere





SHARIAH HOT STOCKS

Price & Volume Distribution Charts (as at Yesterday)

Technical Analysis

Definition

Shariah compliant stocks with Technical Analysis showing the closing price Yesterday is higher than previous closing price and 5-days Moving Average Price with Volume Spike



Chart Guide

Volume Distribution Chart is a statistical interpretation of the current sentiment on each stock in graphical format. The highest bar categorized as >150k is likely to be traded by institutions or super dealers, while the lowest bar categorized as <15k usually represents retail investors. "Buy Up" refers to more buyers snatching up the lots queued at selling price. "Sell Down" refers to sellers selling their shares to the buying queue





ShareInvestor WebPro > Screener > Market Screener (FA & TA) > select BURSA

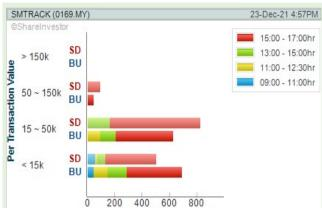
- Fundamental Analysis Conditions tab >select (i) Revenue
 Technical Analysis Conditions tab select (ii) Moving Average Below Close (iii)
 select ADX Trend (iv) select Bullish ADX +DI/-DI (v) select Volume Spike (vi)
 select RSI Overbought (iv) select ADX Trend (iv) select BSI Overbought (iv) select BSI Overbought (iv)
- Prices & Other Conditions tab > select (vii) Is Shariah Compliant
- B.Conditions (Criteria Filters)
- B.Conditions (Criteria Filters)
 Revenue select (more than) type (1) for the past select (1) financial year(s)
 Moving Average Below Close select (MA) type (5) below close price for type (1) days
 ADX Trend ADX type (5) type (1) above type (20) for type (1) days
 Bullish ADX +DII-DI ADX type (5) type (1); +DI above -DI
 Volume Spike Volume type (1) times greater than type (5) days average
 RSI Overbought RSI type (1) above (99) for (1) days
 Is Shariah Compliant select Yes

- click Save Template > Create New Template type (Shariah Hot Stocks) > click Create
- > click Save Template as > select Shariah Hot Stocks > click Save > click Screen Now (may take a few minutes) > Sort By: Select (Vol) Select (Desc)
- > Mouse over stock name > Charts > click C2 Chart or Volume

SMTRACK BERHAD (0169)





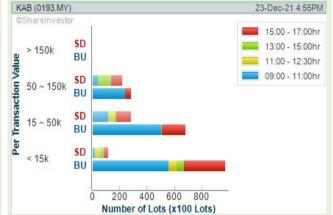


Number of Lots (x100 Lots)

KEJURUTERAAN ASASTERA BERHAD (0193)



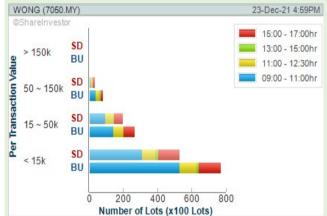




WONG **ENGINEERING CORPORATION** (7050)

Analysis





TEX CYCLE TECHNOLOGY (M) BERHAD (0089)

Analysis





AIRASIA GROUP BERHAD (5099)





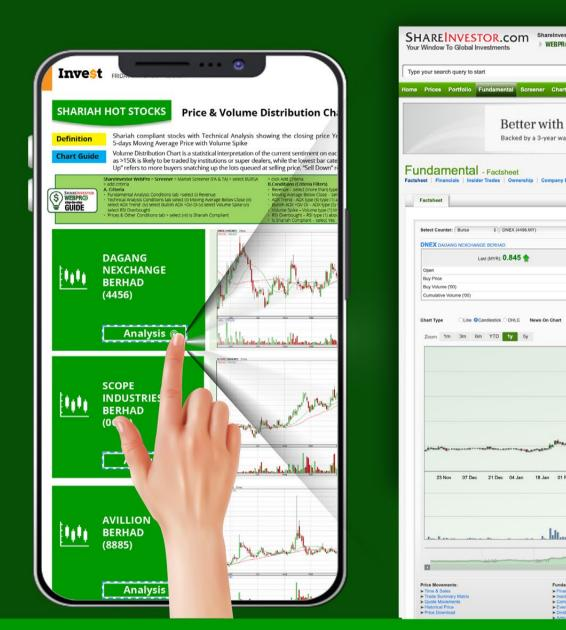


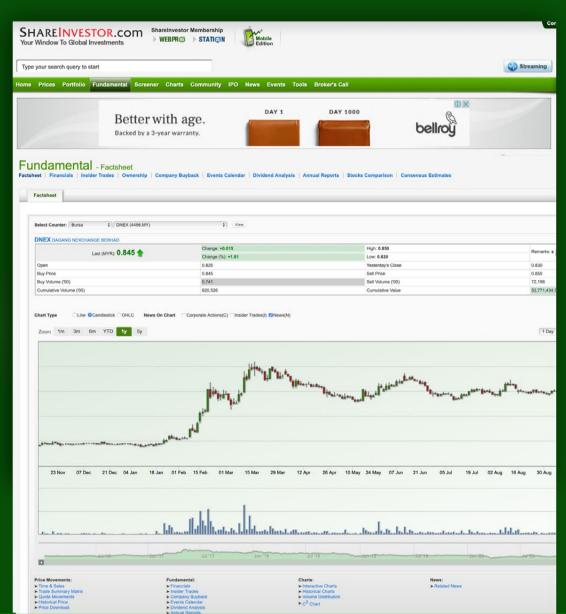


COMPANY ANALYSIS AT YOUR FINGERTIPS

Click the Analysis buttons to access the Factsheets of any company featured on the Hot Stocks, Momentum-Up, Up-Trending, Growth and Dividend Stocks pages.

Invest with knowledge





Company Background Candlestick Chart

Current Price

Key Statistics

Peer Comparison Total Shareholder Returns Price Movements IPO performance

Financial Reports Historical Price Data

Latest News

More



Analysis 🗨

SHARIAH MOMENTUM UP STOCKS

Price & Volume Distribution Charts (as at Yesterday)

Technical Analysis

Definition

Shariah compliant stocks with Technical Analysis showing Bullish Momentum and Price Uptrend. The share price closed at the highest price yesterday. Both the highest and lowest price were higher than the previous day's highest and lowest price.

Chart Guide

Volume Distribution Chart is a statistical interpretation of the current sentiment on each stock in graphical format. The highest bar categorized as >150k is likely to be traded by institutions or super dealers, while the lowest bar categorized as <15k usually represents retail investors. "Buy Up" refers to more buyers snatching up the lots queued at selling price. "Sell Down" refers to sellers selling their shares to the buying queue.





ShareInvestor WebPro > Screener > Market Screener (FA & TA) > select BURSA >

- . Criteria
 Fundamental Analysis Conditions tab: select (i)Revenue
 Technical Analysis Conditions tab: select (ii) Stochastic Overbrought (iii) select
 Bullish ADX +DI/-DI (iv) select Average Volume (v) select RSI Overbought
 Prices & Other Conditions tab: select (vi) Last Done Price (vii) select Is Shariah

- Revenue select (more than) type (1) for the past select (1) financial year(s)

 Stochastic Overbrought FatSO type (1), type (1) above type (99) for type (1) days

 Bullish ADX-DI/-DI ADX Type (1), type (1): +DI above -DI

 Average Volume type (1) days average volume greater than type (1000) lots

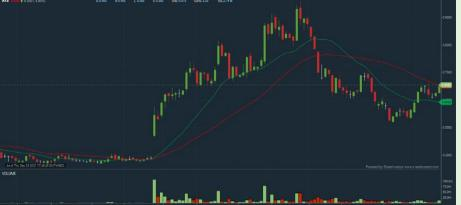
 RSI Overbought RSI type (1) above (99) for (1) days
- Last Done Price select (more than) type (0.3)

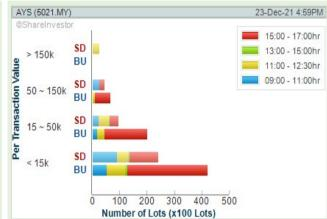
- > click Save Template > Create New Template type (Shariał Momentum Up Stocks) > click Create
- > click Save Template as > select Shariah Momentum Up Stocks >
- click Save > click Screen Now (may take a few minutes)
- Sort By: Select (Vol) Select (Desc)
 Mouse over stock name > Charts > click C² Chart or Volume

Distribution

AYS VENTURES BERHAD (5021)

Analysis

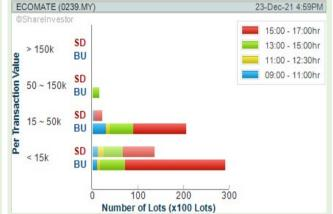




ECOMATE HOLDINGS BERHAD (0239)

Analysis (a)

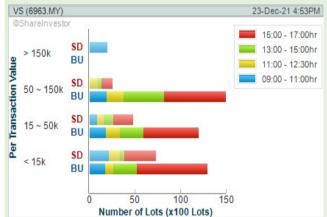




V.S **INDUSTRY BERHAD** (6963)

Analysis 🔑

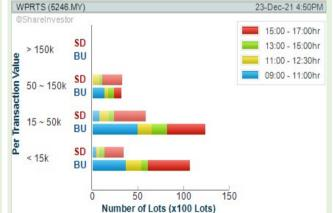




WESTPORTS HOLDINGS BERHAD (5246)

Analysis 🕦

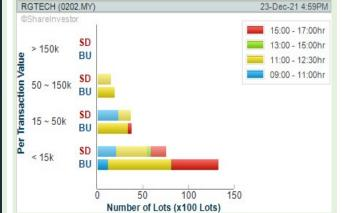




RADIANT GLOBALTECH BERHAD (0202)









BursaStation Professional is a state-of-the-art Stock Market Tracker / Share Market Tracker cum Charting Software (Charting Tool) that places in your hands the power to make better investment decisions.

BursaStation is designed with you, the user, in mind, as a user-friendly yet full of powerful features that will appeal to investors/traders who need instant access to fundamental, technical, and trading data, via the Internet, anywhere, anytime.



Other Key Features





Intraday Charts



Portfolio Management



World Indices



Bursa news



Financial; Results



Stock Alerts



Dynamic Data Exchange

Price & Volume Distribution Charts NON SHARIAH HOT STOCK

(Over 5 trading days as at Yesterday)

Technical Analysis

Definition

Non-Shariah compliant stocks with Technical Analysis showing the closing price Yesterday is higher than previous closing price and 5-days Moving Average Price with Volume Spike

Chart Guide

Volume Distribution Chart is a statistical interpretation of the current sentiment on each stock in graphical format. The highest bar categorized as >150k is likely to be traded by institutions or super dealers, while the lowest bar categorized as <15k usually represents retail investors. "Buy Up" refers to more buyers snatching up the lots queued at selling price. "Sell Down" refers to sellers selling their shares to the buying queue.





ShareInvestor WebPro > Screener > Market Screener (FA & TA) > select

- undamental Analysis Conditions tab >select (i) Revenue
- Technical Analysis Conditions tab select (ii) Moving Average Below Close (iii) select Volume Spike (iv) select RSI Overbought
 Price & Other Conditions tab > select (v) Is Shariah Compliant
- > click Add Criteria
- Revenue select (more than) type (1) for the past select (1) financial year(s)
 Revenue select (more than) type (1) for the past select (1) financial year(s)
 Moving Average Below Close select (MA) type (5) below close price for type (1) days
 Volume Spike Volume type (1) times greater than type (5) days average
 RSI Overbought - RSI type (1) above (99) for (1) days
 Is Shariah Compliant select No

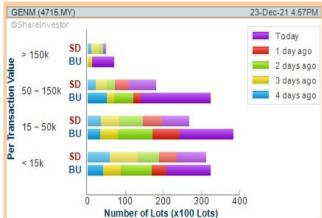
- > click Save Template > Create New Template type (Non-Shariah Hot Stocks) > click Create > click Save Template as > select Non-Shariah Hot Stocks > click Save

- > click Screen Now (may take a few minutes)
 > Sort By: Select (Vol) Select (Desc)
 > Mouse over stock name > Charts > click C² Chart tab or Volume

GENTING MALAYSIA BERHAD (4715)







GENTING BERHAD (3182)



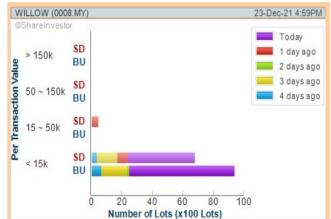




WILLOWGLEN MSC **BERHAD** (8000)

Analysis





FOCUS LUMBER BERHAD (5197)

Analysis





DPI **HOLDINGS BERHAD** (0205)









ShareInvestor is a technology based company with a focus on Internet media and we have operations in Malaysia, Singapore and Thailand. We are the market leader in providing a combination of market data, analysis and news on various platforms to traders and investors.

> Our websites include <u>www.shareinvestor.com</u> and <u>www.bursastation.com</u>. More information about our products and services can be found at www.shareinvestorholdings.com

We are looking for Developers to join our team, in a challenging, yet fun and fulfilling environment. The successful applicants will leverage on the latest Internet technologies to help create financial applications and platforms for investors, listed companies and financial institutions. Fresh graduates are welcome to apply.

Interested candidates are encouraged to apply with full resume, present and expected salary and a recent photograph. Please send these to hr.my@shareinvestor.com for processing. ShareInvestor regrets that only shortlisted candidates shall be notified.

Ruby on Rails Developer

Application Developer (C++/STL)

Developer

Responsibilities:

- Develop quality web-based software modules on schedule with a focus on Ruby and Ruby on Rails applications.
- Explore and utilize the latest web-based technologies.
- Document design specifications, logic concepts and module description.
- · Maintain and enhance existing web-based applications.

Requirements:

- Experience in web-based programming/scripting is essential. Candidate must be able to explain clearly technical aspects of his/her past experiences and projects.
- Passion for programming and desire to learn new languages like Go.
- Good Diploma/Degree in Computer Science/Computer Engineering.
- Able to work well in a team and be able to follow documentation and coding standards.
- Knowledge in any of the following would be an added advantage
 - Ruby and Ruby on Rails Framework
 - Javascript and jQuery library
 - Go
 - Perl

Responsibilities:

- Deliver quality software modules on schedule.
- Document design specifications, conceptions, module description.
- Maintain and enhance existing applications.

Requirements:

- Passion for programming and desire to learn.
- Good Diploma/Degree in Computer Science/Computer Engineering.
- Skills in C++ is essential.
- Experience with Visual Studio, networking stack and Golang would be an advantage.
- · Proactive, resourceful and self-motivated with strong analytical skills.
- · Good interpersonal, written and communication skills.
- Able to work with little supervision.

Responsibilities:

- Develop web applications in PHP
- · Work with Front-End Developers for integration with visuals.
- Perform R&D work based on new ideas and concepts for future requirements and enhancement.
- Use JSON and REST API's for integration
- Advise and consult on technical queries on web development.
- Present ideas and concepts internally and be creative to propose and deliver solutions
- Provide support and maintenance for all related projects.
- Be actively involved in internal discussions, brainstorm-sessions, and other meetings.

Requirements:

- Bachelor's Degree/Diploma in Computer Science; Information Technology or equivalent.
- Minimum 3-5 years of experience working with at least one of the following PHP based frameworks: Symfony, WordPress
- Experience with AWS & Containerisation (Docker, GitLab, Podman) strongly preferred.
- Proven experience developing custom modules or framework extensions
- Very comfortable integrating with 3rd party APIs
- Strong skills in PHP, MySQL, BootStrap, HTML, CSS, Javascript/Jquery.
- Excellent communication skills to support healthy relationships with teammates and clients
- Good problem solving capabilities
- Able to showcase PHP projects which the candidate has implemented before.
- Familiar with secure coding practices

UP TRENDING STOCKS

Price & Volume Distribution Charts (Over 5 trading days as at Yesterday)

Technical Analysis

Definition

Stocks with Technical Analysis showing Bullish Momentum and Price Uptrend.

Chart Guide

Volume Distribution Chart is a statistical interpretation of the current sentiment on each stock in graphical format. The highest bar categorized as >150k is likely to be traded by institutions or super dealers, while the lowest bar categorized as <15k usually represents retail investors. "Buy Up" refers to more buyers snatching up the lots queued at selling price. "Sell Down" refers to sellers selling their shares to the buying queue.





ShareInvestor WebPro > Screener > Market Screener (FA & TA) > select BURSA > add criteria **A. Criteria**

- Fundamental Analysis Conditions tab >select (i) Revenue
- Prices & Other Conditions tab: select (vi) Last Done Price
- Click Add Criteria
 Technical Analysis Conditions tab (vii) select Moving Average Below Close
- > click Add Criteria

- B. Conditions

 Revenue select (more than) type (1) for the past select (1) financial year(s)

 Moving Average Below Close select (MA) type (20) below close price for type (1) days

 Average Volume type (5) days average volume type (1000) lots

 Last Done Price select (more than) type (0.3)

 Moving Average Below Close select (MA) type (40) below close price for type (1) days

 Bullish ADX ADX type (20) type (1): +DI above -DI

 ADX Trend ADX type (20), type (1) above type (20) for type (1) days

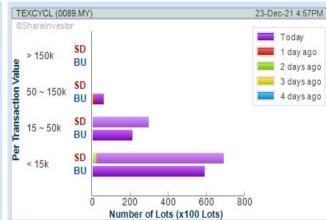
- > click Save Template > Create New Template type (Non-Shariah Up-Trending Stocks) > click Create
 Click Save Template As > select Non-Shariah Up Trending
 Stocks > click Save
 > click Screen Now (may take a few minutes)

- Sort By: Select (Vol) Select (Desc) Mouse over stock name > Charts > click C² Chart tab or Volume

TEX CYCLE TECHNOLOGY (M) BERHAD (0089)



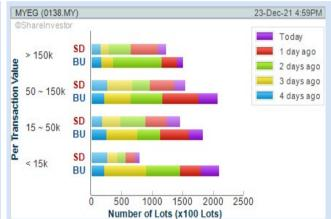




MY E.G. **SERVICES BERHAD** (0138)

Analysis 👊

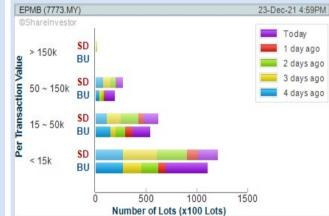




EP **MANUFACTURING BERHAD** (7773)

Analysis 🕦

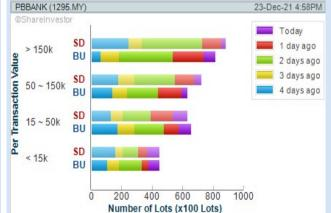




PUBLIC BANK BERHAD (1295)

Analysis

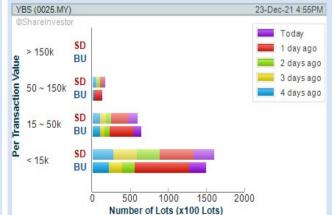




YBS INTERNATIONAL BERHAD (0025)







GROWTH STOCKS

Price & Total Shareholder Return (as at Yesterday)

Fundamental Analysis

Definition

A growth company is any company whose business generates significant positive cash flows or earnings which increase at significantly faster rates than the overall economy. A growth company tends to have very profitable reinvestment opportunities for its own retained earnings.

Chart Guide

Total Shareholder Return (TSR) combines share price appreciation and dividends paid to show the total return to the shareholder expressed as a percentage.





ShareInvestor WebPro > Screener > Market Screener (FA & TA) > select BURSA

A.Criteria

- Fundamental Analysis Conditions tab > select (i) Free Cash Flow, (ii) Revenue Growth, (iii) Gross Profit (Earnings) Margin, (iv) Quality of Earnings, (v) Total
- Shareholder Returns,
- Fundamental Analysis Conditions tab >select (vi) Total Shareholder Returns

- Free Cash Flow select (more than) type (1) for the past select (1) financial year(s)
 Revenue Growth select (more than) type (1) for the past select (1) financial year(s)
 Gross Profit (Earnings) Margin select (more than) type (30) % for the past select (1) financial

- year(s)
 Quality of Earnings select (more than) type (1) for the past select (1) financial year(s)
 Total Shareholder Return select (more than) type (5) % for the past select (3) financial year(s)
 Total Shareholder Return select (more than) type (5) % for the past select (5) financial year(s)
- > click Save Template > Create New Template type (Growth Companies) > click Create > click Save Template as > select Growth Companies > click

- Save

 > click Screen Now (may take a few minutes)

 > Sort By: Select (Revenue Growth) Select (Desc)

 > Mouse over stock name > Factsheet > looking for Total Shareholder Return









MENANG CORPORATION (M) BERHAD (1694)

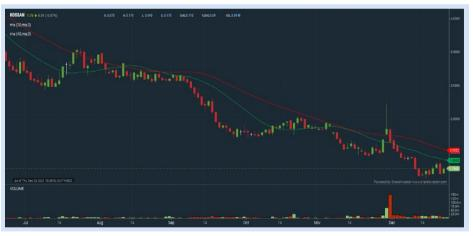




Period		Dividend Received	Capital Appreciation	Total Shareholder Return	1
	5 Days	190	-0.015	1	-2.83 %
Short Term Return	10 Days	((4))	-0.064	-	-11.05 9
	20 Days		-0.068	=	-11.66 9
	3 Months	0.00	+0.048	-	+10.28
Medium Term Return	6 Monthe		+0.100		+24.10
	1 Year	353	-0.000		-1.50 %
	2 Years	1,0	+0.228	(6	+78.20
Long Term Return	3 Years	120	+0.165		+47.14
	5 Years	1(4))	+0.103		+25.00
Annualised Return	Annualised	353	97.9		+4.56 %

KOSSAN RUBBER INDUSTRIES BERHAD (7153)







ORIENTAL INTEREST BERHAD (5827)





Period		Dividend Received	Capital Appreciation	Total Shareholder Retur	n
	5 Days	0.035	-0.045		-1.01 %
Short Term Return	10 Days	0.035	-0.050	1	-1.50 %
	20 Days	0 035	-0 035		
	3 Months	0.035	+0.065	-	+11.30 9
Medium Term Return	6 Months	0.035	+0.165		+25.48 9
	1 Year	0.035	+0.372		+70.42 3
	2 Years	0.115	+0.341		+74.88
Long Term Return	3 Years	0.195	+0.297		+75.34 9
	5 Years	0.335	+0.061		+44.54 9
Annualised Return	Annualised	1.50		•	+7.65 %

RIVERVIEW RUBBER ESTATES BERHAD (2542)





Period		Dividend Received	Capital Appreciation	Total Shareholder Return	
	5 Days	928	+0.010	1	+0.31 %
Short Term Return	10 Days	720	+0.020	ı	+0.62 %
	20 Days		-0.010	ı	-0.31 %
	3 Months		+0.180		+5.92 %
Medium Term Return	6 Months	0.040	+0.240		+9.40 %
	1 Year	0.140	+0.265		+13.71
	2 Years	0.160	+0.411		+20.33 9
Long Term Return	3 Years	0.200	+0.314		+17.69
	5 Years	0.480	-0.142		+10.05 9
Annualised Return	Annualised		1-7		+1.93 %

DIVIDEND STOCKS

Price & Total Shareholder Return (as at Yesterday)

Fundamental Analysis

Definition

A dividend company is any company that pays out regular dividends. It is usually a well-established company with a track record of distributing earnings back to shareholders.

Chart Guide

Total Shareholder Return (TSR) combines share price appreciation and dividends paid to show the total return to the shareholder expressed as a percentage.







ShareInvestor WebPro > Screener > Market Screener (FA & TA) > select

- Fundamental Analysis Conditions tab > select (i) Dividend Yield, (ii) Dividend Payout, (iii) Total Debt To Equity, (iv) Total Shareholder Returns > click Add Criteria

- · Fundamental Analysis Conditions tab >select (v) Total Shareholder Returns
- Dividend Yield select (more than) type (5) % for the past select (1) financial year(s)
 Dividend Payout (Historical) select (more than) type (0.5) times for the past select (1)
- Total Debt To Equity select (less than) type (1) for the past select (1) financial year(s)
 Total Shareholder Return select (more than) type (5) % for the past select (3) financial
- > click Save Template > Create New Template type (Dividend Companies) > click Create > click Save Template as > select Dividend Companies >

- click Save > click Screen Now (may take a few minutes) > Sort By: Select (Dividend Yield) Select (Desc) > Mouse over stock name > Factsheet > looking for Total Shareholder Return

year(s)
Total Shareholder Return – select (more than) type (5) % for the past select (5) financial

TOP GLOVE CORPORATION BERHAD (7113)





Period		Dividend Capital Received Appreciation		Total Shareholder Return	
	5 Days	120	+0.100		+4.85 %
Short Term Return	10 Days	120	-0.280	1	-11.48 9
	20 Days	120	-0.110		-4.85 9
Medium Term 6 Mo Return	3 Monthe	0.054	0.650	•	21.21
	6 Months	0.054	-2.200	-	-50.25
	1 Year	0.651	-4.493	-	-57.75
	2 Years	0.836	+0.581		+89.74
Long Term Return	3 Years	0.961	+0.298	_	+67.62
	5 Years	1.261	+1.298		+296.87
Annualised Return	Annualised	850	1.0	-	+31.74

ES **CERAMICS TECHNOLOGY BERHAD** (0100)

Analysis





Period		Dividend Capital Received Appreciation		Total Shareholder Return	
	5 Days	120	-0.005		-1.25 %
Short Term Return	10 Days	(4)	-0.010		-2.47 %
	20 Days	746	-0.020	1	-4.82 %
Medium Term Return	3 Months	189	-0.015		-3.66 %
	6 Months	0.00	-0.120		-23.30 %
	1 Year	0.040	-0.095	1	-11.22 %
	2 Years	0.050	+0.300		+368.42 %
Long Term Return	3 Years	0.056	+0.317		+478.21 %
	5 Years	0.068	+0.160	_	+97.02 %
Annualised Return	Annualised	100		ı	+14.53 %

ZHULIAN CORPORATION **BERHAD** (5131)

Analysis



Period		Dividend Received	Capital Appreciation	Total Shareholder Retu	rn
	5 Days	928	+0.010		+0.54 %
Short Term Return	10 Days	720	+0.020	1	+1.08 %
	20 Days	(*)			
	3 Months	0.030	+0.030	1	+3.26 %
Medium Term Return	6 Months	0.060	-0.040	ı	+1.05 %
	1 Year	0.170	+0.304		+30.27 %
	2 Years	0.320	+0.496		+59.39 %
Long Term Return	3 Years	0.420	+0.731		+101.05 %
	5 Years	0.570	+0.741		+116.12 %
Annualised Return	Annualised	358	120	_	+16.66 %

TALIWORKS CORPORATION BERHAD (8524)





Period		Dividend Received	Capital Appreciation	Total Shareholder Return	
	5 Days	120	+0.030		+3.51 %
Short Term Return	10 Days	120	+0.055	_	+6.63 %
	20 Days	0.017	+0.025	•	+4.88 %
	3 Months	0.017	+0.055	_	+8.67 %
Medium Term Return	6 Months	0.033	+0.040	_	+8.64 %
Return	1 Year	0.066	+0.050		+13.89 9
	2 Years	0.144	+0.015		+18.28 9
Long Term Return	3 Years	0.192	+0.080		+33.79 9
	5 Years	0.332	+0.009		+38.93 9
Annualised Return	Annualised	0.00		_	+6.80 %

HEXZA CORPORATION BERHAD (3298)





Period		Dividend Received	Capital Appreciation	Total Shareholder Re	turn
	5 Days	120	120		2
Short Term Return	10 Days	(40)	-0.020	I	-1.94 %
	20 Days	0.150	-0.220		-5.69 %
	3 Months	0.150	-0.040	-	+10.48 %
Medium Term Return	6 Months	0.150	-0.010	-	+13.73 %
	1 Year	0.150	-0.170	ı	-1.69 %
	2 Years	0.225	+0.303		+74.68 %
Long Term Return	3 Years	0.275	+0.372		+101.41 9
	5 Years	0.325	+0.112		+48.66 %
Annualised Return	Annualised	1.00			+8.25 %

Long Companies



ShareInvestor WebPro > Screener > Predefined TA Screens > select market BURSA > Most Long Signals > click Scan Results or mouse over each company

Definition

Top 10 stocks with Technical Analysis plus Pattern Matching by 60 pre-defined indicators by the system showing a higher probability of bullish sentiment on the share price.



DAMANSARA HOLDINGS **BERHAD (3484.MY)**

DBHD

Price updated at 23 Dec 2021 16:51

. OF	. 0 520	Change: -0.010	Volume: 679
Last: 0.5	5 0	Change (%): -1.85	Range: 0.520 - 0.545

TA Scanner Results based on historical data up to 23 Dec 2021

Condition	Signal	Explanation
Bollinger Band: High Above Upper Bollinger Band	Neutral	High above upper bollinger band(20,2). Average volume(5) is above 100,000.
DM: Bullish Directional Movement	Long	-DI(14) crossed below +DI(14)
Donchian Channels: High Above Upper Donchian Channels	Long	High crossed above the upper Donchian Channel(14,4)
MA: Short Term Bullish Moving Average Crossover	Long	MA(10) crossed above MA(15) within the last 1 day.
MACD: Bullish MACD Crossover	Long	MACD(12,26) diff line crossed above the MACD(12,26) signal line. MACD Histogram(12,26) is above 0.
Price: New 52 Week High	Long	1. Stock reach a new 52 week high. 2. Average volume(30) is above 50000.



MR D.I.Y. GROUP (M) **BERHAD (5296.MY)**

MRDIY

Price updated at 23 Dec 2021 16:59

Last: 3.520	Change: +0.100	Volume: 33,170
Last: 3.320	Change (%): +2.92	Range: 3.410 - 3.520

TA Scanner Results based on historical data up to 23 Dec 2021

Condition	Signal	Explanation
Bollinger Band: Bullish Lower Bollinger Band Support	Long	Low 1 day ago below lower bollinger band(20,2). Close above close 1 day ago. Average volume(5) is above 100,000.
Candlestick: Bullish Engulfing	Long	Bullish: Engulfing
Parabolic SAR: Bearish Parabolic SAR Reversal	Neutral	Parabolic SAR 1 day ago above close price 1 day ago for the last 5 days. Parabolic SAR below close price
Stochastic: Fast Stochastic Buy Signal	Long	1. Fast Stochastic(15,5) %K crossed above 20. 2. Fast Stochastic(15,5) %K 1 day ago was below 20 for the last 5 days. 3. Average volume(30) is above 50000
Volume: 10 Days large value Buy Up trade	Long	1. 150K value Buy Up greater than Sell Down by 20% for 10 days. 2. 50K-100K value Buy Up greater than Sell Down by 20% for 10 days. 3. Average volume(10) is above 1000000
Volume: 5 Days large value Buy Up trade	Long	1. 150K value Buy Up greater than Sell Down by 20% for 5 days. 2. 50K-100K value Buy Up greater than Sell Down by 20% for 5 days. 3. Average volume(10) is above 1000000



SPRING ART HOLDINGS BERHAD (0216.MY)

SPRING

Williams %R

Price updated at 23 Dec 2021 16:58

. 0 200	Change: +0.055	Volume: 111,774
Last: 0.300	Change (%): +22.45	Range: 0.245 - 0.300

٠	TA Scanner Results based on h	istorical dat	a up to 23 Dec 2021
	Condition	Signal	Explanation
	Bollinger Band: High Above Upper Bollinger Band	Neutral	High above upper bollinger band(20,2). Average volume(5) is above 100,000.
	Donchian Channels: High Above Upper Donchian Channels	Long	High crossed above the upper Donchian Channel(14,4)
	MA: Bullish Price Crossover	Long	Close price crossed above MA(40) within the last 1 day. Previous day close price is below the MA(10) for the last 5 days
	MACD: Bullish MACD Crossover	Long	MACD(12,26) diff line crossed above the MACD(12,26) signal line. MACD Histogram(12,26) is above 0.
	RSI: Short Term RSI 50 Bullish Crossover	Long	RSI(20) crossed above 50 within the last 1 day and RSI(20) 1 day ago below 50 for the last 5 days. 2. Volume above average volume(125). Average volume(5) is above 100,000.
	Volume: Volume Spike	Long	1. Volume is more than 500% above average volume(10). 2. Volume above 200000. 3. Close price above 0.10
	Williams %R: Bearish	Short	1. Williams %R(26) between 0 and -20.

2. Average volume(5) is above 100,000.



ORNAPAPER BHD (5065.MY)

ORNA

Price updated at 23 Dec 2021 16:50

4 270	Change: -	Volume: 6,123
Last: 1.270	Change (%): -	Range: 1.260 - 1.270

TA Scanner Results based on historical data up to 23 Dec 2021

Condition	Signal	Explanation
Candlestick: Bullish Engulfing	Long	Bullish: Engulfing
DM: Bullish Directional Movement	Long	-DI(14) crossed below +DI(14)
MA: Short Term Bullish Moving Average Crossover	Long	MA(10) crossed above MA(15) within the last 1 day.
Parabolic SAR: Bearish Parabolic SAR Reversal	Neutral	Parabolic SAR 1 day ago above close price 1 day ago for the last 5 days. Parabolic SAR below close price
Price: New 52 Week Low	Short	1. Stock reach a new 52 week low. 2. Average volume(30) is above 50000.
Williams %R: Bullish Williams %R	Long	1. Williams %R(26) between -80 and -100. 2. Average volume(5) is above 100,000.



AJIYA BHD (7609.MY)

AJIYA

Price updated at 23 Dec 2021 16:59

	0 00E	Change: -0.040 Volume: 47,562	Volume: 47,562
Last: 0.905	Change (%): -4.23	Range: 0.895 - 0.945	

TA Scanner Results based on historical data up to 23 Dec 2021

Condition	Signal	Explanation
Bollinger Band: High Above Upper Bollinger Band	Neutral	High above upper bollinger band(20,2). Average volume(5) is above 100,000.
Candlestick: Indecision Doji	Neutral	Indecision: Doji
MA: Short Term Bullish Moving Average Crossover	Long	MA(10) crossed above MA(15) within the last 1 day.
Volume: 10 Days large value Buy Up trade	Long	1. 150K value Buy Up greater than Sell Down by 20% for 10 days. 2. 50K-100K value Buy Up greater than Sell Down by 20% for 10 days. 3. Average volume(10) is above 1000000
Volume: 5 Days large value Buy Up trade	Long	1. 150K value Buy Up greater than Sell Down by 20% for 5 days. 2. 50K-100K value Buy Up greater than Sell Down by 20% for 5 days. 3. Average volume(10) is above 1000000
Volume: Consecutive Days Of Increasing Average Volume	Long	Average Volume(20) has been increasing over the last 2 weeks. Average volume(20) is above 100000
Williams %R: Bearish Williams %R	Short	1. Williams %R(26) between 0 and -20. 2. Average volume(5) is above 100,000.



KOSSAN RUBBER **INDUSTRIES BHD (7153.MY)**

KOSSAN

Price updated at 23 Dec 2021 16:56

1 760	Change: +0.010	Volume: 66,121
Last: 1.760	Change (%): +0.57	Range: 1.730 - 1.790

TA Scanner Results based on historical data up to 23 Dec 2021					
Condition	Signal	Explanation			
Candlestick: Bullish Harami	Long	Bullish: Harami			
MACD: Bullish MACD Crossover	Long	1. MACD(12,26) diff line crossed above the MACD(12,26) signal line. 2. MACD Histogram(12,26) is above 0.			
Stochastic: Fast Stochastic Buy Signal	Long	1. Fast Stochastic(15,5) %K crossed above 20. 2. Fast Stochastic(15,5) %K 1 day ago was below 20 for the last 5 days. 3. Average volume(30) is above 50000			
Williams %R: Bullish Williams %R	Long	1. Williams %R(26) between -80 and -100. 2. Average volume(5) is above 100,000.			

Disclaimer: The information on this page is provided as a service to readers. It does not constitute financial advice and/or any investment recommendations. Past performance is not indicative of future results. We assume no liability for damages resulting from or arising out of the use of such information. It would be best if you did your own research to make your personal investment decisions wisely or consult a licenced investment advisor.



PERTAMA DIGITAL BERHAD (8532.MY)

PERTAMA

Price updated at 23 Dec 2021 16:59

Last: 0.585	Change: -	Volume: 38,504
Last: 0.383	Change (%): -	Range: 0.580 - 0.590

TA Scanner Results based on historical data up to 23 Dec 2021

Condition	Signal	Explanation
Candlestick: Indecision Doji	Neutral	Indecision: Doji
Volume: 10 Days large value Buy Up trade	Long	1. 150K value Buy Up greater than Sell Down by 20% for 10 days. 2. 50K-100K value Buy Up greater than Sell Down by 20% for 10 days. 3. Average volume(10) is above 1000000
Volume: 5 Days large value Buy Up trade	Long	1. 150K value Buy Up greater than Sell Down by 20% for 5 days. 2. 50K-100K value Buy Up greater than Sell Down by 20% for 5 days. 3. Average volume(10) is above 1000000
Volume: Consecutive Days Of Increasing Average Volume	Long	Average Volume(20) has been increasing over the last 2 weeks. Average volume(20) is above 100000
Williams %R: Bearish Williams %R	Short	1. Williams %R(26) between 0 and -20. 2. Average volume(5) is above 100,000.



ELK-DESA RESOURCES BERHAD (5228.MY)

ELKDESA

Price updated at 23 Dec 2021 14:42

Last: 1.310	Change: -	Volume: 125
Last: 1.310	Change (%): -	Range: 1.300 - 1.320

TA Scanner Results based on historical data up to 23 Dec 2021

Condition	Signal	Explanation
DM: Bullish Directional Movement	Long	-DI(14) crossed below +DI(14)
MACD: Bullish MACD Crossover	Long	1. MACD(12,26) diff line crossed above the MACD(12,26) signal line. 2. MACD Histogram(12,26) is above 0.
Stochastic: Fast Stochastic Buy Signal	Long	1. Fast Stochastic(15,5) %K crossed above 20. 2. Fast Stochastic(15,5) %K 1 day ago was below 20 for the last 5 days. 3. Average volume(30) is above 50000



CHEETAH HOLDINGS BHD (7209.MY)

CHEETAH

Price updated at 23 Dec 2021 16:59

Last: 0.110	Change: -0.005	Volume: 17,631		
Last: U. I IU	Change (%): -4.35	Range: 0.110 - 0.115		

TA Scanner Results based on historical data up to 23 Dec 2021

Condition	Signal	Explanation
MA: Short Term Bullish Moving Average Crossover	Long	MA(10) crossed above MA(15) within the last 1 day.
RSI: Short Term RSI 30 Bullish Crossover	Long	1. RSI(20) crossed above 30 within the last 1 day and RSI(20) 1 day ago below 30 for the last 5 days. 2. Volume above average volume(125). 3. Average volume(5) is above 100,000.
Volume: Volume Spike	Long	1. Volume is more than 500% above average volume(10). 2. Volume above 200000. 3. Close price above 0.10



JAG BERHAD (0024.MY)

IAG

Price updated at 23 Dec 2021 16:57

0 225	Change: -0.005	Volume: 54,963
Last: 0.335	Change (%): -1.47	Range: 0.335 - 0.345

TA Scanner Results based on historical data up to 23 Dec 2021

Condition	Signal	Explanation
Candlestick: Bullish Harami	Long	Bullish: Harami
Volume: 10 Days large value Buy Up trade	Long	1. 150K value Buy Up greater than Sell Down by 20% for 10 days. 2. 50K-100K value Buy Up greater than Sell Down by 20% for 10 days. 3. Average volume(10) is above 1000000
Williams %R: Bullish Williams %R	Long	1. Williams %R(26) between -80 and -100. 2. Average volume(5) is above 100,000.

Insider Activity

Sign Up for Inve\$t

Definition

Insider Activity shows the trades made by substantial shareholders or directors of the company. Purchases by the directors and company share buyback may indicate the share price is undervalued and brings confidence to the price trend of the share price.



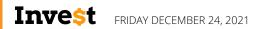
ShareInvestor WebPro > Fundamental > Insider Trades > click Search tab > Select Bursa > **click Stock name** > scroll up and leave at <Select Counter> Type Date Range for Announcement Date > click Search

Notice Period is 12 De	cember - 18 [December 2021			
			Bought / (Sold)	No. of Sha	
Effective Change Date	Stock Name	Buyer/ Seller Name [Classification]	[000]	Trade	
14 Dec 2021 - 14 Dec 2021	ABMB	EMPLOYEES PROVIDENT FUND BOARD [SSH]	Total 60	Total 214,165	% Held 13.834
15 Dec 2021 - 16 Dec 2021	ACME	MR OOI KIAN CHUAN [SSH]	-3,282	46,375	15.069
15 Dec 2021 - 16 Dec 2021	ACME	INSPIRE SENSE SDN BHD [SSH]	-3,282	46,375	15.069
15 Dec 2021 - 16 Dec 2021	ACME	MR TANG TIAM HOK [SSH]	-3,282	46,375	15.069
13 Dec 2021 - 14 Dec 2021 13 Dec 2021 - 14 Dec 2021	ACME ACME	MR OOI KIAN CHUAN [SSH] MR TANG TIAM HOK [SSH]	-3,349 -3,349	49,657 49,657	16.136 16.136
13 Dec 2021 - 14 Dec 2021	ACME	INSPIRE SENSE SDN BHD [SSH]	-3,349	49,657	16.136
14 Dec 2021 - 15 Dec 2021	ADVPKG	MR PETER LING EE KONG [SSH]	5	2,013	10.534
14 Dec 2021 - 15 Dec 2021	ADVPKG	MR PETER LING EE KONG [DIR/CEO]	5	2,013	10.534
14 Dec 2021 - 14 Dec 2021	AEON	EMPLOYEES PROVIDENT FUND BOARD [SSH]	-23	160,587	11.438
13 Dec 2021 - 13 Dec 2021 10 Dec 2021 - 10 Dec 2021	AEON	EMPLOYEES PROVIDENT FUND BOARD [SSH] EMPLOYEES PROVIDENT FUND BOARD [SSH]	-63 68	160,611 160,674	11.44
09 Dec 2021 - 09 Dec 2021	AEON	EMPLOYEES PROVIDENT FUND BOARD [SSH]	176	160,605	11.439
08 Dec 2021 - 08 Dec 2021	AEON	EMPLOYEES PROVIDENT FUND BOARD [SSH]	17	160,430	11.427
09 Dec 2021 - 09 Dec 2021	AHEALTH	MR KEE KIRK CHUEN [DIR/CEO]	30	197,896	41.553
09 Dec 2021 - 09 Dec 2021	AHEALTH	MR KEE KIRK CHUEN [SSH]	30	197,896	41.553
14 Dec 2021 - 14 Dec 2021 13 Dec 2021 - 13 Dec 2021	AIRPORT	EMPLOYEES PROVIDENT FUND BOARD [SSH] EMPLOYEES PROVIDENT FUND BOARD [SSH]	-200	253,510	15.279 15.291
10 Dec 2021 - 10 Dec 2021	AIRPORT	EMPLOYEES PROVIDENT FUND BOARD [SSH] EMPLOYEES PROVIDENT FUND BOARD [SSH]	-200	253,710 253,910	15.303
09 Dec 2021 - 09 Dec 2021	AIRPORT	EMPLOYEES PROVIDENT FUND BOARD [SSH]	-200	254,110	15.315
08 Dec 2021 - 08 Dec 2021	AIRPORT	EMPLOYEES PROVIDENT FUND BOARD [SSH]	-200	254,390	15.332
12 Dec 2021 - 12 Dec 2021	AMTEL	MR KOID SIANG LOONG [DIR/CEO]	-4,580	9,620	9.861
12 Dec 2021 - 12 Dec 2021	AMTEL-WA	MR KOID SIANG LOONG [DIR/CEO]	-1,862	4,382	8.983
10 Dec 2021 - 10 Dec 2021 13 Dec 2021 - 13 Dec 2021	APM APOLLO	EMPLOYEES PROVIDENT FUND BOARD [SSH] AMANAHRAYA TRUSTEES BERHAD - AMANAH SAHAM BUMIPUTERA [SSH]	-138	10,977 9,660	5.615 12.075
08 Dec 2021 - 08 Dec 2021	APOLLO	AMANAHRAYA TRUSTEES BERHAD - AMANAH SAHAM BUMIPUTERA (SSH)	-6	9,798	12.073
14 Dec 2021 - 14 Dec 2021	ASB	PUAN SRI DATIN MASRI KHAW ABDULLAH [DIR/CEO]	500	12,000	1.291
14 Dec 2021 - 14 Dec 2021	ATAIMS	DATO' FONG CHIU WAN [SSH]	170	316,066	26.276
14 Dec 2021 - 14 Dec 2021	ATAIMS	DATO' FONG CHIU WAN [DIR/CEO]	170	316,066	26.276
10 Dec 2021 - 10 Dec 2021	ATAIMS	DATO' SRI FOO CHEE JUAN [SSH]	1,000	408,686	33.976
10 Dec 2021 - 10 Dec 2021 10 Dec 2021 - 10 Dec 2021	ATAIMS ATAIMS	DATO: SONG CHILL WAN [CSL)	1,000	408,686	33.976 26.262
10 Dec 2021 - 10 Dec 2021	ATAIMS	DATO' FONG CHIU WAN [SSH] DATO' FONG CHIU WAN [DIR/CEO]	1,830	315,896 315,896	26.262
14 Dec 2021 - 14 Dec 2021	AXREIT	EMPLOYEES PROVIDENT FUND BOARD [SSH]	387	223,901	15.479
13 Dec 2021 - 13 Dec 2021	AXREIT	EMPLOYEES PROVIDENT FUND BOARD [SSH]	54	223,514	15.452
10 Dec 2021 - 10 Dec 2021	AXREIT	EMPLOYEES PROVIDENT FUND BOARD [SSH]	35	223,461	15.449
09 Dec 2021 - 09 Dec 2021	AXREIT	EMPLOYEES PROVIDENT FUND BOARD [SSH]	30	223,426	15.446
08 Dec 2021 - 08 Dec 2021 17 Dec 2021 - 17 Dec 2021	AXREIT	EMPLOYEES PROVIDENT FUND BOARD [SSH] MR TEE KUAN HONG [DIR/CEO]	800	1,811	0.421
10 Dec 2021 - 10 Dec 2021	BARAKAH	DATUK MOHD ZAID BIN IBRAHIM [DIR/CEO]	1,000	2,200	0.421
16 Dec 2021 - 16 Dec 2021	BAUTO	KUMPULAN WANG PERSARAAN (DIPERBADANKAN) [SSH]	25	60,321	5.19
15 Dec 2021 - 15 Dec 2021	BAUTO	ABRDN PLC (FORMERLY KNOWN AS STANDARD LIFE ABERDEEN PLC) [SSH]	446	70,340	6.053
15 Dec 2021 - 15 Dec 2021	BAUTO	ABERDEEN ASSET MANAGEMENT PLC [SSH]	446	70,340	6.053
15 Dec 2021 - 15 Dec 2021	BAUTO	ABRDN MALAYSIA SDN BHD (FORMERLY KNOWN AS ABERDEEN STANDARD INVESTMENTS (MALAYSIA) SDN BHD) [SSH]	446	68,776	5.918
16 Dec 2021 - 16 Dec 2021	BIG	MADAM HOON NIN [SSH]	800	11,330	21.418
16 Dec 2021 - 16 Dec 2021	BIG	MADAM HOON NIN [SSH]	-800	10,530	19.905
15 Dec 2021 - 16 Dec 2021	BIG	MADAM LEE SHENG FUNG [SSH]	1,530	12,771	24.142
15 Dec 2021 - 15 Dec 2021 15 Dec 2021 - 16 Dec 2021	BIG	MADAM HOON NIN [SSH] PRISTINE CORPORATION SDN BHD [SSH]	730 1,530	11,330	21.418 19.639
14 Dec 2021 - 14 Dec 2021	BIMB	EMPLOYEES PROVIDENT FUND BOARD [SSH]	-165	265,375	12.784
13 Dec 2021 - 13 Dec 2021	вімв	EMPLOYEES PROVIDENT FUND BOARD [SSH]	-500	265,539	12.792
10 Dec 2021 - 10 Dec 2021	ВІМВ	EMPLOYEES PROVIDENT FUND BOARD [SSH]	448	266,039	12.816
09 Dec 2021 - 09 Dec 2021	BIMB	EMPLOYEES PROVIDENT FUND BOARD [SSH]	-280	265,591	12.794
08 Dec 2021 - 08 Dec 2021 15 Dec 2021 - 15 Dec 2021	BIMB	EMPLOYEES PROVIDENT FUND BOARD [SSH] DATO' SEOW THIAM FATT [DIR/CEO]	-550 100	265,871 400	12.808 0.109
13 Dec 2021 - 13 Dec 2021	BINACOM	TAN SRI DATUK CHAM HAK LIM [DIR/CEO]	300	1,200	0.328
10 Dec 2021 - 10 Dec 2021	BINACOM	TAN SRI DATUK CHAM HAK LIM [DIR/CEO]	300	900	0.246
10 Dec 2021 - 10 Dec 2021	BJFOOD	TAN SRI DATO' SERI VINCENT TAN CHEE YIOUN [SSH]	14	224,717	62.035
16 Dec 2021 - 16 Dec 2021	BONIA	MR CHIANG SANG SEM [DIR/CEO]	26	146,698	72.985
16 Dec 2021 - 16 Dec 2021	BONIA	DATO' SRI CHIANG FONG TAT [DIR/CEO]	26	1,283	0.638
13 Dec 2021 - 15 Dec 2021 13 Dec 2021 - 15 Dec 2021	BONIA	MR CHIANG SANG SEM [DIR/CEO] DATO' SRI CHIANG FONG TAT [DIR/CEO]	382	1,257	72.973 0.625
10 Dec 2021 - 10 Dec 2021	BONIA	MR CHIANG SANG SEM [DIR/CEO]	875	146,290	72.783
10 Dec 2021 - 10 Dec 2021	BONIA	MR CHIANG SANG SEM [SSH]	782	132,969	66.155
10 Dec 2021 - 10 Dec 2021	BONIA	DATO' SRI CHIANG FONG TAT [DIR/CEO]	93	875	0.435
17 Dec 2021 - 17 Dec 2021	BORNOIL	DATUK JOSEPH LEE YOK MIN @ AMBROSE [DIR/CEO]	1,258,108	1,425,997	19.405
17 Dec 2021 - 17 Dec 2021	BORNOIL	DATUK JOSEPH LEE YOK MIN @ AMBROSE [SSH]	1,258,108	1,425,997	19.405
17 Dec 2021 - 17 Dec 2021 16 Dec 2021 - 16 Dec 2021	BORNOIL	DATUK JOSEPH LEE YOK MIN @ AMBROSE [DIR/CEO] DATUK JOSEPH LEE YOK MIN @ AMBROSE [DIR/CEO]	2,500	167,889 165,389	2.285
15 Dec 2021 - 15 Dec 2021	BORNOIL	DATUK JOSEPH LEE YOK MIN @ AMBROSE [DIR/CEO] DATUK JOSEPH LEE YOK MIN @ AMBROSE [DIR/CEO]	100	165,389	2.251
14 Dec 2021 - 14 Dec 2021	BORNOIL	DATUK JOSEPH LEE YOK MIN @ AMBROSE [DIR/CEO]	100	165,189	2.25
13 Dec 2021 - 13 Dec 2021	BORNOIL	DATUK JOSEPH LEE YOK MIN @ AMBROSE [DIR/CEO]	100	165,089	2.249
10 Dec 2021 - 10 Dec 2021	BPPLAS	MR TAN SEE KHIM [DIR/CEO]	49,498	148,494	52.752
10 Dec 2021 - 10 Dec 2021	BPPLAS	MR TAN SEE KHIM [SSH]	49,415	148,246	52.664
10 Dec 2021 - 10 Dec 2021	BPPLAS	MR LIM CHUN YOW [DIR/CEO]	49,311	147,932	52.552

	cember - 18 i	December 2021	Bought		
Effective Change Date	Stock Name	Buyer/ Seller Name [Classification]		/ (Sold) No. of Shares ['000] Trade ['00	
			Total	Total	% Held
10 Dec 2021 - 10 Dec 2021	BPPLAS	MR LIM CHUN YOW [SSH]	49,228	147,685	52.464
10 Dec 2021 - 10 Dec 2021	BPPLAS	MR HEY SHIOW HOE [DIR/CEO]	47,887	143,662	51.035
10 Dec 2021 - 10 Dec 2021	BPPLAS	MR HEY SHIOW HOE [SSH]	47,805	143,415	50.947
10 Dec 2021 - 10 Dec 2021	BPPLAS	LG CAPITAL SDN. BHD. [SSH]	40,500	121,500	43.162
10 Dec 2021 - 10 Dec 2021	BPPLAS	MR TAN HOCK HIN [DIR/CEO]	8	22	0.008
13 Dec 2021 - 14 Dec 2021 07 Dec 2021 - 10 Dec 2021	BSLCORP	CITA REALITI SDN. BHD. [SSH]	538	18,896	9.676
30 Nov 2021 - 06 Dec 2021	BSLCORP	CITA REALITI SDN. BHD. [SSH] CITA REALITI SDN. BHD. [SSH]	-1,386 2,121	18,358	9.401
25 Nov 2021 - 29 Nov 2021	BSLCORP	CITA REALITI SDN. BHD. [SSH]	-1,922	17,623	9.117
16 Nov 2021 - 18 Nov 2021	BSLCORP	CITA REALITI SDN. BHD. [SSH]	3,802	19,545	10.113
15 Dec 2021 - 15 Dec 2021	BSTEAD	KUMPULAN WANG PERSARAAN (DIPERBADANKAN) [SSH]	-156	118,179	5.83
14 Dec 2021 - 14 Dec 2021	BSTEAD	KUMPULAN WANG PERSARAAN (DIPERBADANKAN) [SSH]	-1,438	118,335	5.838
13 Dec 2021 - 13 Dec 2021	BSTEAD	KUMPULAN WANG PERSARAAN (DIPERBADANKAN) [SSH]	-233	119,774	5.909
10 Dec 2021 - 10 Dec 2021	BTECH	PANG WEE SEE [DIR/CEO]	800	118,114	48.522
10 Dec 2021 - 10 Dec 2021	BTECH	YEE OII PAH @ YEE OOI WAH [DIR/CEO]	800	117,777	46.737
10 Dec 2021 - 10 Dec 2021	ВТЕСН	MR PANG WEE SEE [SSH]	800	117,314	48.522
13 Dec 2021 - 13 Dec 2021	BURSA	EMPLOYEES PROVIDENT FUND BOARD [SSH]	400	69,298	8.563
14 Dec 2021 - 15 Dec 2021	CAELY	DATO' WIRA NG CHUN HAU [DIR/CEO]	610	67,197	26.102
14 Dec 2021 - 15 Dec 2021	CAELY	DATO' WIRA NG CHUN HAU [SSH]	610	67,197	26.102
15 Dec 2021 - 15 Dec 2021	сск	MR KUEH CHUNG PENG [DIR/CEO]	200	15,728	2.51
13 Dec 2021 - 14 Dec 2021	CHINWEL	MISS TSAI CHIA LING [DIR/CEO]	114	163,269	56.99
13 Dec 2021 - 14 Dec 2021	CHINWEL	MR TSAI YUNG CHUAN [DIR/CEO]	114	162,430	56.7
10 Dec 2021 - 10 Dec 2021	CHINWEL	MISS TSAI CHIA LING [DIR/CEO]	10	163,155	56.95
10 Dec 2021 - 10 Dec 2021	CHINWEL	MR TSAI YUNG CHUAN [DIR/CEO]	10	162,317	56.66
14 Dec 2021 - 14 Dec 2021	CIMB	EMPLOYEES PROVIDENT FUND BOARD [SSH]	3,758	1,551,218	15.18
13 Dec 2021 - 13 Dec 2021	CIMB	EMPLOYEES PROVIDENT FUND BOARD [SSH]	2,498	1,547,461	15.14
10 Dec 2021 - 10 Dec 2021	CIMB	EMPLOYEES PROVIDENT FUND BOARD [SSH]	2,648	1,544,962	15.11
09 Dec 2021 - 09 Dec 2021	CIMB	EMPLOYEES PROVIDENT FUND BOARD [SSH]	3,000	1,542,314	15.09
08 Dec 2021 - 08 Dec 2021	CIMB	EMPLOYEES PROVIDENT FUND BOARD [SSH]	2,182	1,539,314	15.06
15 Dec 2021 - 15 Dec 2021	CMSB	LEMBAGA TABUNG HAJI [SSH]	-100	81,880	7.621
15 Dec 2021 - 15 Dec 2021	COCOLND	MR LAU KIM CHEW [DIR/CEO]	-129	728	0.162
13 Dec 2021 - 13 Dec 2021	COCOLND	MR LAU KIM CHEW [DIR/CEO]	-100	857	0.191
10 Dec 2021 - 10 Dec 2021	COCOLND	MR LAU KIM CHEW [DIR/CEO]	-50	957	0.213
09 Dec 2021 - 09 Dec 2021	COCOLND	MR LAU KIM CHEW [DIR/CEO]	-200	1,007	0.224
08 Dec 2021 - 08 Dec 2021	COCOLND	PUAN SRI WANNA SIRIVADHANABHAKDI [SSH]	124,423	124,423	27.702
08 Dec 2021 - 08 Dec 2021	COCOLND	GOLDEN CAPITAL (SINGAPORE) LIMITED [SSH]	124,423	124,423	27.702
08 Dec 2021 - 08 Dec 2021	COCOLND	MAXTOP MANAGEMENT CORP. [SSH]	124,423	124,423	27.702
08 Dec 2021 - 08 Dec 2021	COCOLND	MM GROUP LIMITED [SSH]	124,423	124,423	27.702
08 Dec 2021 - 08 Dec 2021	COCOLND	TAN SRI CHAROEN SIRIVADHANABHAKDI [SSH]	124,423	124,423	27.702
14 Dec 2021 - 16 Dec 2021	CRG	DATO' SRI CHIANG FONG YEE [DIR/CEO]	24	249,839	31.01
14 Dec 2021 - 16 Dec 2021	CRG	DATO' SRI CHIANG FONG YEE [SSH]	24	176,200	21.87
10 Dec 2021 - 10 Dec 2021	CRG	DATO' SRI CHIANG FONG YEE [DIR/CEO]	76	249,815	31.007
10 Dec 2021 - 10 Dec 2021	CRG	DATO' SRI CHIANG FONG YEE [SSH]	76	176,176	21.867
13 Dec 2021 - 14 Dec 2021	DATAPRP	WARDAH COMMUNICATION SDN BHD [SSH]	-6,300	214,430	32.006
13 Dec 2021 - 14 Dec 2021	DATAPRP	WIDAD BUSINESS GROUP SDN BHD [SSH]	-6,300	214,430	32.006
13 Dec 2021 - 14 Dec 2021	DATAPRP	TAN SRI MUHAMMAD IKMAL OPAT BIN ABDULLAH [SSH]	-6,300	214,430	32.006
10 Dec 2021 - 10 Dec 2021	DATAPRP	TAN SRI MUHAMMAD IKMAL OPAT BIN ABDULLAH [SSH]	-3,500	220,730	32.946
10 Dec 2021 - 10 Dec 2021	DATAPRP	WARDAH COMMUNICATION SDN BHD [SSH] WIDAD BUSINESS GROUP SDN BHD [SSH]	-3,500	220,730	32.947
10 Dec 2021 - 10 Dec 2021 16 Dec 2021 - 16 Dec 2021	DATAPRP		-3,500	220,730	32.946
16 Dec 2021 - 16 Dec 2021 16 Dec 2021 - 16 Dec 2021	DBHD	JOHOR CORPORATION [SSH] ILAND GROUP SDN, BHD, (FORMERLY KNOWN AS ABSOLUTE AMBIENT SDN,	171	260,912 216,948	81.95 68.141
10 Dec 2021 - 10 Dec 2021	DBITO	BHD.) [SSH]	171	210,948	00.141
15 Dec 2021 - 15 Dec 2021	DBHD	JOHOR CORPORATION [SSH]	66	260,740	81.896
15 Dec 2021 - 15 Dec 2021	DBHD	JLAND GROUP SDN. BHD. (FORMERLY KNOWN AS ABSOLUTE AMBIENT SDN.	66	216,776	68.087
14 Dec 2021 14 Dec 2021	DBHD	BHD.) [SSH] JOHOR CORPORATION [SSH]	87	260,674	91.076
14 Dec 2021 - 14 Dec 2021 14 Dec 2021 - 14 Dec 2021	DBHD	JUNOR CORPORATION [SSH] JLAND GROUP SDN. BHD. (FORMERLY KNOWN AS ABSOLUTE AMBIENT SDN.	87	216,710	81.876 68.067
14 Dec 2021 - 14 Dec 2021	DBIID	BHD.) [SSH]	07	210,710	08.007
13 Dec 2021 - 13 Dec 2021	DBHD	JOHOR CORPORATION [SSH]	216	260,588	81.848
13 Dec 2021 - 13 Dec 2021	DBHD	JLAND GROUP SDN. BHD. (FORMERLY KNOWN AS ABSOLUTE AMBIENT SDN.	216	216,623	68.04
10 Dec 2024 40 D - 2024	DBHD	BHD.) [SSH]	396	260.272	04.70
10 Dec 2021 - 10 Dec 2021	DBHD	JOHOR CORPORATION [SSH]	386	260,372	81.78
10 Dec 2021 - 10 Dec 2021	DBHD	JLAND GROUP SDN. BHD. (FORMERLY KNOWN AS ABSOLUTE AMBIENT SDN. BHD.) [SSH]	386	216,408	67.972
16 Dec 2021 - 16 Dec 2021	DIALOG	KUMPULAN WANG PERSARAAN (DIPERBADANKAN) [SSH]	231	530,966	9.41
14 Dec 2021 - 14 Dec 2021	DIALOG	EMPLOYEES PROVIDENT FUND BOARD [SSH]	2,507	724,870	12.85
15 Dec 2021 - 15 Dec 2021	DIALOG	KUMPULAN WANG PERSARAAN (DIPERBADANKAN) [SSH]	192	530,735	9.41
13 Dec 2021 - 13 Dec 2021	DIALOG	EMPLOYEES PROVIDENT FUND BOARD [SSH]	236	722,364	12.8
14 Dec 2021 - 14 Dec 2021	DIALOG	KUMPULAN WANG PERSARAAN (DIPERBADANKAN) [SSH]	191	530,543	9.4
10 Dec 2021 - 10 Dec 2021	DIALOG	EMPLOYEES PROVIDENT FUND BOARD [SSH]	439	722,128	12.8
09 Dec 2021 - 09 Dec 2021	DIALOG	EMPLOYEES PROVIDENT FUND BOARD [SSH]	605	721,689	12.79
08 Dec 2021 - 08 Dec 2021	DIALOG	EMPLOYEES PROVIDENT FUND BOARD [SSH]	1,000	721,083	12.78
14 Dec 2021 - 14 Dec 2021	DNONCE	AT SYSTEMATIZATION BERHAD [SSH]	160	82,679	22.004
13 Dec 2021 - 13 Dec 2021	DNONCE	AT SYSTEMATIZATION BERHAD [SSH]	568	82,519	21.961
15 Dec 2021 - 15 Dec 2021	DOLMITE	HUANG JEN SOONG [DIR/CEO]	1,000	257,823	43.641
15 Dec 2021 - 15 Dec 2021	DOLMITE	MR HUANG JEN SOONG [SSH]	1,000	257,823	43.641
15 Dec 2021 - 15 Dec 2021	DOLMITE	MADAM YAP KOON WAH [SSH]	1,000	152,204	25.763

Disclaimer: The Information in Insider Activity is extracted from www.shareinvestor.com/fundamental/insider.trades. The information on this page is provided as a service to readers. It does not constitute financial advice and/or any investment recommendations. We assume no liability for damages resulting from or arising out of the use of such information. Whilst every effort is made to ensure accuracy, the information presented is not the official record of shareholder filings. Readers are advised to read the original filings on the Bursa Malaysia website at www.bursamalaysia.com





Effective Change Date	Stock Name	December 2021	Bought /(Sold) ['000]	No. of Sha Trade	
15 Dec 2021 - 16 Dec 2021	DOLMITE	MR LEW CHOONG KEONG [DIR/CEO]	100	430	0.073
13 Dec 2021 - 13 Dec 2021 13 Dec 2021 - 13 Dec 2021	DOLMITE	MR HUANG JEN SOONG [DIR/CEO] MR HUANG JEN SOONG [SSH]	40	256,823 256,823	43.471 43.471
13 Dec 2021 - 13 Dec 2021	DOLMITE	MADAM YAP KOON WAH [SSH]	40	151,204	25.594
13 Dec 2021 - 13 Dec 2021	DOLMITE	BONG SIN CONSTRUCTION COMPANY SDN BERHAD [SSH]	40	150,804	25.526
10 Dec 2021 - 13 Dec 2021 14 Dec 2021 - 14 Dec 2021	DOLMITE	MR LEW CHOONG KEONG [DIR/CEO] EMPLOYEES PROVIDENT FUND BOARD [SSH]	210	330 82,282	0.056 8.737
08 Dec 2021 - 08 Dec 2021	DPHARMA	EMPLOYEES PROVIDENT FUND BOARD [55H]	30	82,072	8.715
14 Dec 2021 - 14 Dec 2021	DRBHCOM	EMPLOYEES PROVIDENT FUND BOARD [SSH]	61	203,601	10.532
13 Dec 2021 - 13 Dec 2021 10 Dec 2021 - 10 Dec 2021	DRBHCOM	EMPLOYEES PROVIDENT FUND BOARD [SSH] EMPLOYEES PROVIDENT FUND BOARD [SSH]	95 306	203,540	10.528
09 Dec 2021 - 09 Dec 2021	DRBHCOM	EMPLOYEES PROVIDENT FUND BOARD [SSH]	48	203,140	10.508
08 Dec 2021 - 08 Dec 2021	DRBHCOM	EMPLOYEES PROVIDENT FUND BOARD [SSH]	79	203,092	10.505
09 Dec 2021 - 09 Dec 2021 13 Dec 2021 - 13 Dec 2021	DSONIC	URUSHARTA JAMAAH SDN. BHD. [SSH] WONG SER YIAN [SSH]	-10	247,840 26,689	8.635 5.048
16 Dec 2021 - 16 Dec 2021	ECOFIRS	DATO' TIONG KWING HEE [SSH]	-300	122,111	11.062
16 Dec 2021 - 16 Dec 2021 13 Dec 2021 - 13 Dec 2021	ECOFIRS ECOFIRS	DATO' TIONG KWING HEE [DIR/CEO] DATO' TIONG KWING HEE [SSH]	-300 -550	122,111	11.062
13 Dec 2021 - 13 Dec 2021	ECOFIRS	DATO' TIONG KWING HEE [DIR/CEO]	-550	122,411	11.089
16 Dec 2021 - 16 Dec 2021	ECOFIRS-WD	DATO' TIONG KWING HEE [DIR/CEO]	1,293	27,687	6.539
13 Dec 2021 - 14 Dec 2021 13 Dec 2021 - 14 Dec 2021	EITA	MR LIM JOO SWEE [DIR/CEO] MR LIM JOO SWEE [SSH]	15	40,377	15.53 15.53
10 Dec 2021 - 10 Dec 2021	EITA	MR LIM JOO SWEE [DIR/CEO]	5	40,362	15.524
10 Dec 2021 - 10 Dec 2021	EITA	MR LIM JOO SWEE [SSH]	5	40,362	15.524
16 Dec 2021 - 16 Dec 2021 16 Dec 2021 - 16 Dec 2021	EMETALL	DATO' GOH CHENG HUAT [SSH] DATIN TAN PAK SAY [SSH]	15	116,815	57.344 57.344
16 Dec 2021 - 16 Dec 2021	EMETALL	DATO' GOH CHENG HUAT [DIR/CEO]	15	116,815	57.344
14 Dec 2021 - 15 Dec 2021	ENGTEX	DATO' NG HOOK [SSH]	308	116,593	26.79
14 Dec 2021 - 15 Dec 2021 14 Dec 2021 - 15 Dec 2021	ENGTEX	DATIN YAP SENG KUAN [DIR/CEO] DATO' NG HOOK [DIR/CEO]	308	116,593 116,593	26.789
14 Dec 2021 - 15 Dec 2021 14 Dec 2021 - 15 Dec 2021	ENGTEX	DATIO NG HOOK [DIR/CEO] DATIN YAP SENG KUAN [SSH]	308	116,593	26.79
09 Dec 2021 - 09 Dec 2021	ENGTEX	DATO' NG HOOK [SSH]	300	116,285	26.719
09 Dec 2021 - 09 Dec 2021	ENGTEX	DATIN YAP SENG KUAN [DIR/CEO]	300	116,285	26.718
09 Dec 2021 - 09 Dec 2021 09 Dec 2021 - 09 Dec 2021	ENGTEX ENGTEX	DATO' NG HOOK [DIR/CEO] DATIN YAP SENG KUAN [SSH]	300	116,285 116,285	26.719 26.718
14 Dec 2021 - 14 Dec 2021	FAJAR	DATO' LIM SIEW MEI [DIR/CEO]	300	18,649	2.515
09 Dec 2021 - 09 Dec 2021	FAJAR	TAN SRI DATUK TA KIN YAN [SSH]	330	86,671	11.687
15 Dec 2021 - 16 Dec 2021 14 Dec 2021 - 15 Dec 2021	FAVCO FGV	ENCIK MAZLAN BIN ABDUL HAMID [DIR/CEO] FEDERAL LAND DEVELOPMENT AUTHORITY (FELDA) [SSH]	-48 188	2,257	79.752
09 Dec 2021 - 09 Dec 2021	FGV	FEDERAL LAND DEVELOPMENT AUTHORITY (FELDA) [SSH]	146	2,909,279	79.747
13 Dec 2021 - 13 Dec 2021	FPGROUP	MR LEE CHUN WAH [SSH]	500	216,280	39.975
13 Dec 2021 - 13 Dec 2021 15 Dec 2021 - 15 Dec 2021	FPGROUP GBGAQRS	MR LEE CHUN WAH [DIR/CEO] DATO' KAMISAH BINTI JOHAN [SSH]	211	216,280 50,084	39.975 9.227
15 Dec 2021 - 15 Dec 2021	GBGAQRS	DATO' KAMISAH BINTI JOHAN [DIR/CEO]	211	50,084	9.227
13 Dec 2021 - 14 Dec 2021	GBGAQRS	DATO' KAMISAH BINTI JOHAN [DIR/CEO]	375	49,873	9.189
13 Dec 2021 - 14 Dec 2021 10 Dec 2021 - 10 Dec 2021	GBGAQRS	DATO' KAMISAH BINTI JOHAN [SSH] DATO' KAMISAH BINTI JOHAN [DIR/CEO]	375 155	49,873 49,498	9.189
10 Dec 2021 - 10 Dec 2021	GBGAQRS	DATO' KAMISAH BINTI JOHAN [SSH]	155	49,498	9.119
09 Dec 2021 - 09 Dec 2021	GCAP	MR LEE YEE LONG [SSH]	200	28,400	8.856
15 Dec 2021 - 15 Dec 2021 14 Dec 2021 - 14 Dec 2021	GENETEC	MR CHEN KHAI VOON [SSH] FOCUS DYNAMICS CENTRE SDN. BHD. [SSH]	19 4,146	10,120	19.41
14 Dec 2021 - 14 Dec 2021	GOCEAN	FOCUS DYNAMICS GROUP BERHAD [SSH]	4,146	628,000	29.741
16 Dec 2021 - 17 Dec 2021	GTRONIC	MR NG KWENG CHONG [DIR/CEO]	8	39,030	5.83
13 Dec 2021 - 15 Dec 2021 14 Dec 2021 - 14 Dec 2021	GTRONIC	MR NG KWENG CHONG [DIR/CEO] EMPLOYEES PROVIDENT FUND BOARD [SSH]	-170	39,022 266,754	5.83 7.783
10 Dec 2021 - 10 Dec 2021	HARTA	EMPLOYEES PROVIDENT FUND BOARD [55H]	-206	266,924	7.787
09 Dec 2021 - 09 Dec 2021	HARTA	EMPLOYEES PROVIDENT FUND BOARD [SSH]	-54	267,130	7.793
10 Dec 2021 - 10 Dec 2021 10 Dec 2021 - 10 Dec 2021	HEVEA	MR YOONG TEIN SENG @ YONG KIAN SENG [DIR/CEO] MR YOONG TEIN SENG @ YONG KIAN SENG [SSH]	146	196,780 196,780	34.775 34.775
10 Dec 2021 - 10 Dec 2021	HEVEA	MR YOONG HAU CHUN [DIR/CEO]	146	187,327	33.105
10 Dec 2021 - 10 Dec 2021	HEVEA	MR YOONG HAU CHUN [SSH]	146	187,327	33.105
10 Dec 2021 - 10 Dec 2021 10 Dec 2021 - 10 Dec 2021	HEVEA	MISS YOONG LI YEN [DIR/CEO] MISS YOONG LI YEN [SSH]	146	186,001	32.871
20 Oct 2021 - 05 Nov 2021	HIAPTEK	MR LEOW HOI LOONG @ LIOW HOI LOONG [DIR/CEO]	400	400	0.023
14 Dec 2021 - 14 Dec 2021	HLBANK	EMPLOYEES PROVIDENT FUND BOARD [SSH]	149	198,717	9.523
13 Dec 2021 - 13 Dec 2021 10 Dec 2021 - 10 Dec 2021	HLBANK	EMPLOYEES PROVIDENT FUND BOARD [SSH] EMPLOYEES PROVIDENT FUND BOARD [SSH]	938	198,568 197,630	9.516
09 Dec 2021 - 09 Dec 2021	HLBANK	EMPLOYEES PROVIDENT FUND BOARD [SSH]		197,127	9.447
08 Dec 2021 - 08 Dec 2021	HLBANK	EMPLOYEES PROVIDENT FUND BOARD [SSH]	502		
16 Dec 2021 - 16 Dec 2021	HOHUP		500	196,625	9.423
		OMESTI HOLDINGS BERHAD [SSH]	500 393	53,360	10.783
16 Dec 2021 - 16 Dec 2021 16 Dec 2021 - 16 Dec 2021	HOHUP HUBLINE		500		_
16 Dec 2021 - 16 Dec 2021 16 Dec 2021 - 16 Dec 2021 14 Dec 2021 - 14 Dec 2021	HOHUP HUBLINE ICAP	OMESTI HOLDINGS BERHAD [SSH] OMESTI BERHAD [SSH] BILLION POWER SDN. BHD. [SSH] CITY OF LONDON INVESTMENT MANAGEMENT COMPANY LIMITED [SSH]	500 393 393 13,250 556	53,360 53,360 334,700 30,737	10.783 10.783 7.802 21.955
16 Dec 2021 - 16 Dec 2021 16 Dec 2021 - 16 Dec 2021	HOHUP HUBLINE	OMESTI HOLDINGS BERHAD (SSH) OMESTI BERHAD (SSH) BILLION POWER SDN. BHD. [SSH]	500 393 393 13,250	53,360 53,360 334,700	10.783 10.783 7.802
16 Dec 2021 - 16 Dec 2021 16 Dec 2021 - 16 Dec 2021 14 Dec 2021 - 14 Dec 2021 13 Dec 2021 - 13 Dec 2021 19 Dec 2021 - 09 Dec 2021	HOHUP HUBLINE ICAP	OMESTI HOLDINGS BERHAD [SSH] OMESTI BERHAD [SSH] BILLION POWER SDN. BHD. [SSH] CITY OF LONDON INVESTMENT MANAGEMENT COMPANY LIMITED [SSH] CITY OF LONDON INVESTMENT MANAGEMENT COMPANY LIMITED [SSH]	500 393 393 13,250 556 750	53,360 53,360 334,700 30,737 30,182	10.783 10.783 7.802 21.955 21.558
16 Dec 2021 - 16 Dec 2021 16 Dec 2021 - 16 Dec 2021 14 Dec 2021 - 14 Dec 2021 13 Dec 2021 - 13 Dec 2021 09 Dec 2021 - 09 Dec 2021 09 Dec 2021 - 09 Dec 2021 14 Dec 2021 - 14 Dec 2021	HOHUP HUBLINE ICAP ICAP IFCAMSC IFCAMSC IGBREIT	OMESTI HOLDINGS BERHAD [SSH] OMESTI BERHAD [SSH] BILLION POWER SDN. BHD. [SSH] CITY OF LONDON INVESTMENT MANAGEMENT COMPANY LIMITED [SSH] CITY OF LONDON INVESTMENT MANAGEMENT COMPANY LIMITED [SSH] MR YONG KIAN KEONG [SSH] YONG KIAN KEONG [DIR/CEO] EMPLOYEES PROVIDENT FUND BOARD ("EPF BOARD") [SSH]	500 393 393 13,250 556 750 7,410 7,410 500	53,360 53,360 334,700 30,737 30,182 220,665 220,665 382,207	10.783 10.783 7.802 21.955 21.558 36.356 36.356
16 Dec 2021 - 16 Dec 2021 16 Dec 2021 - 16 Dec 2021 14 Dec 2021 - 14 Dec 2021 13 Dec 2021 - 13 Dec 2021 09 Dec 2021 - 09 Dec 2021 09 Dec 2021 - 09 Dec 2021	HOHUP HUBLINE ICAP ICAP IFCAMSC IFCAMSC	OMESTI HOLDINGS BERHAD [SSH] OMESTI BERHAD [SSH] BILLION POWER SDN. BHD. [SSH] CITY OF LONDON INVESTMENT MANAGEMENT COMPANY LIMITED [SSH] CITY OF LONDON INVESTMENT MANAGEMENT COMPANY LIMITED [SSH] MR YONG KIAN KEONG [SSH] YONG KIAN KEONG [DIR/CEO]	500 393 393 13,250 556 750 7,410	53,360 53,360 334,700 30,737 30,182 220,665 220,665	10.783 10.783 7.802 21.955 21.558 36.356 36.356
16 Dec 2021 - 16 Dec 2021 16 Dec 2021 - 16 Dec 2021 14 Dec 2021 - 14 Dec 2021 13 Dec 2021 - 13 Dec 2021 19 Dec 2021 - 09 Dec 2021 19 Dec 2021 - 09 Dec 2021 14 Dec 2021 - 14 Dec 2021 13 Dec 2021 - 15 Dec 2021 10 Dec 2021 - 10 Dec 2021	HOHUP HUBLINE ICAP ICAP IFCAMSC IFCAMSC IGBREIT IGBREIT	OMESTI HOLDINGS BERHAD [SSH] OMESTI BERHAD [SSH] BILLION POWER SDN. BHD. [SSH] CITY OF LONDON INVESTMENT MANAGEMENT COMPANY LIMITED [SSH] CITY OF LONDON INVESTMENT MANAGEMENT COMPANY LIMITED [SSH] MR YONG KIAN KEONG [SSH] YONG KIAN KEONG [DIR/CEO] EMPLOYEES PROVIDENT FUND BOARD ("EPF BOARD") [SSH] EMPLOYEES PROVIDENT FUND BOARD ("EPF BOARD") [SSH]	500 393 393 13,250 556 750 7,410 7,410 500 382	53,360 53,360 334,700 30,737 30,182 220,665 220,665 382,207 381,707	10.783 10.783 7.802 21.955 21.558 36.356 36.356 10.701 10.687
16 Dec 2021 - 16 Dec 2021 16 Dec 2021 - 16 Dec 2021 14 Dec 2021 - 14 Dec 2021 13 Dec 2021 - 13 Dec 2021 19 Dec 2021 - 09 Dec 2021 19 Dec 2021 - 09 Dec 2021 14 Dec 2021 - 14 Dec 2021 13 Dec 2021 - 15 Dec 2021 10 Dec 2021 - 14 Dec 2021 14 Dec 2021 - 14 Dec 2021 14 Dec 2021 - 14 Dec 2021	HOHUP HUBLINE ICAP ICAP IFCAMSC IFCAMSC IFGAMSC IGBREIT IGBREIT IGBREIT IHH IHH	OMESTI HOLDINGS BERHAD [SSH] OMESTI BERHAD [SSH] BILLION POWER SDN. BHD. [SSH] CITY OF LONDON INVESTMENT MANAGEMENT COMPANY LIMITED [SSH] CITY OF LONDON INVESTMENT MANAGEMENT COMPANY LIMITED [SSH] MR YONG KIAN KEONG [SSH] YONG KIAN KEONG [DIR/CEO] EMPLOYEES PROVIDENT FUND BOARD ("EPF BOARD") [SSH] EMPLOYEES PROVIDENT FUND BOARD ("EPF BOARD") [SSH] EMPLOYEES PROVIDENT FUND BOARD ("EPF BOARD") [SSH] EMPLOYEES PROVIDENT FUND BOARD (SSH] EMPLOYEES PROVIDENT FUND BOARD [SSH]	500 393 393 13,250 556 750 7,410 500 382 398 1,072 -5,166	53,360 53,360 334,700 30,737 30,182 220,665 220,665 382,207 381,707 381,325 790,175 789,103	10.783 10.783 7.802 21.955 21.558 36.356 36.356 10.701 10.687 10.676 8.983 8.97
16 Dec 2021 - 16 Dec 2021 16 Dec 2021 - 16 Dec 2021 14 Dec 2021 - 14 Dec 2021 13 Dec 2021 - 13 Dec 2021 13 Dec 2021 - 13 Dec 2021 19 Dec 2021 - 09 Dec 2021 19 Dec 2021 - 09 Dec 2021 13 Dec 2021 - 13 Dec 2021 14 Dec 2021 - 14 Dec 2021 14 Dec 2021 - 14 Dec 2021 14 Dec 2021 - 14 Dec 2021 15 Dec 2021 - 15 Dec 2021 16 Dec 2021 - 15 Dec 2021 17 Dec 2021 - 17 Dec 2021 18 Dec 2021 - 17 Dec 2021	HOHUP HUBLINE ICAP ICAP IFCAMSC IFCAMSC IFGAMSC IGBREIT IGBREIT IHH	OMESTI HOLDINGS BERHAD [SSH] OMESTI BERHAD [SSH] BILLION POWER SDN. BHD. [SSH] CITY OF LONDON INVESTMENT MANAGEMENT COMPANY LIMITED [SSH] CITY OF LONDON INVESTMENT MANAGEMENT COMPANY LIMITED [SSH] MR YONG KIAN KEONG [SSH] YONG KIAN KEONG [SSH] EMPLOYEES PROVIDENT FUND BOARD ("EPF BOARD") [SSH]	500 393 393 13,250 556 750 7,410 7,410 500 382 398 1,072	53,360 53,360 334,700 30,737 30,182 220,665 220,665 382,207 381,707 381,325 790,175	10.783 10.783 7.802 21.955 21.558 36.356 10.701 10.687 10.676 8.983
16 Dec 2021 - 16 Dec 2021 16 Dec 2021 - 16 Dec 2021 14 Dec 2021 - 14 Dec 2021 13 Dec 2021 - 13 Dec 2021 09 Dec 2021 - 09 Dec 2021 109 Dec 2021 - 09 Dec 2021 14 Dec 2021 - 14 Dec 2021 13 Dec 2021 - 13 Dec 2021	HOHUP HUBLINE ICAP ICAP IFCAMSC IFCAMSC IFCAMSC IGBREIT IGBREIT IGBREIT IHH IHH	OMESTI HOLDINGS BERHAD [SSH] OMESTI BERHAD [SSH] BILLION POWER SDN. BHD. [SSH] CITY OF LONDON INVESTMENT MANAGEMENT COMPANY LIMITED [SSH] CITY OF LONDON INVESTMENT MANAGEMENT COMPANY LIMITED [SSH] MR YONG KIAN KEONG [SSH] YONG KIAN KEONG [SIN/CEO] EMPLOYEES PROVIDENT FUND BOARD ("EPF BOARD") [SSH] EMPLOYEES PROVIDENT FUND BOARD ("EPF BOARD") [SSH] EMPLOYEES PROVIDENT FUND BOARD ("EPF BOARD") [SSH] EMPLOYEES PROVIDENT FUND BOARD [SSH]	500 393 393 13,250 556 7,410 7,410 500 382 398 1,072 -5,166 -855	53,360 53,360 334,700 30,737 30,182 220,665 220,665 382,207 381,707 381,325 790,175 789,103 794,268	10.783 10.783 7.802 21.955 21.558 36.356 36.356 10.701 10.687 10.676 8.983 8.97 9.029
16 Dec 2021 - 16 Dec 2021 16 Dec 2021 - 16 Dec 2021 14 Dec 2021 - 14 Dec 2021 13 Dec 2021 - 13 Dec 2021 13 Dec 2021 - 13 Dec 2021 19 Dec 2021 - 09 Dec 2021 14 Dec 2021 - 14 Dec 2021 14 Dec 2021 - 14 Dec 2021 15 Dec 2021 - 15 Dec 2021 16 Dec 2021 - 15 Dec 2021 16 Dec 2021 - 16 Dec 2021 17 Dec 2021 - 17 Dec 2021 18 Dec 2021 - 19 Dec 2021 19 Dec 2021 - 19 Dec 2021 19 Dec 2021 - 19 Dec 2021 10 Dec 2021 - 10 Dec 2021	HOHUP HUBLINE ICAP ICAP IFCAMSC IFCAMSC IFFCAMSC IGBREIT IGBREIT IHH IHH IHH IHH IHH IHH	OMESTI HOLDINGS BERHAD [SSH] OMESTI BERHAD [SSH] BILLION POWER SDN. BHD. [SSH] CITY OF LONDON INVESTMENT MANAGEMENT COMPANY LIMITED [SSH] CITY OF LONDON INVESTMENT MANAGEMENT COMPANY LIMITED [SSH] MR YONG KIAN KEONG [SSH] YONG KIAN KEONG [DIR/CEO] EMPLOYEES PROVIDENT FUND BOARD ("EPF BOARD") [SSH] EMPLOYEES PROVIDENT FUND BOARD ("EPF BOARD") [SSH] EMPLOYEES PROVIDENT FUND BOARD [SSH] LINUSHARTA JAMAAH SDN BHD [SSH]	500 393 393 13,250 556 750 7,410 500 382 398 1,072 -5,166 -855 -943 2,474 102	53,360 53,360 334,700 30,737 30,182 220,665 382,207 381,707 381,325 790,175 789,103 794,268 795,124 796,067 219,126	10.783 10.783 7.802 21.955 21.558 36.356 36.356 10.701 10.687 10.676 8.983 8.97 9.029 9.039 9.05 6.149
16 Dec 2021 - 16 Dec 2021 16 Dec 2021 - 16 Dec 2021 14 Dec 2021 - 14 Dec 2021 13 Dec 2021 - 13 Dec 2021 13 Dec 2021 - 13 Dec 2021 19 Dec 2021 - 09 Dec 2021 14 Dec 2021 - 14 Dec 2021 14 Dec 2021 - 14 Dec 2021 15 Dec 2021 - 10 Dec 2021 16 Dec 2021 - 15 Dec 2021 17 Dec 2021 - 16 Dec 2021 18 Dec 2021 - 17 Dec 2021 19 Dec 2021 - 19 Dec 2021 19 Dec 2021 - 19 Dec 2021 10 Dec 2021 - 19 Dec 2021 10 Dec 2021 - 10 Dec 2021	HOHUP HUBLINE ICAP ICAP IFCAMSC IFFCAMSC IGBREIT IGBREIT IGBREIT IHH IHH IHH IHH	OMESTI HOLDINGS BERHAD [SSH] OMESTI BERHAD [SSH] BILLION POWER SDN. BHD. [SSH] CITY OF LONDON INVESTMENT MANAGEMENT COMPANY LIMITED [SSH] CITY OF LONDON INVESTMENT MANAGEMENT COMPANY LIMITED [SSH] MR YONG KIAN KEONG [SSH] YONG KIAN KEONG [DIR/CEO] EMPLOYEES PROVIDENT FUND BOARD ("EPF BOARD") [SSH] EMPLOYEES PROVIDENT FUND BOARD ("EPF BOARD") [SSH] EMPLOYEES PROVIDENT FUND BOARD ("EPF BOARD") [SSH] EMPLOYEES PROVIDENT FUND BOARD [SSH]	500 393 393 13,250 556 750 7,410 500 382 398 1,072 -5,166 -855 -943 2,474	53,360 53,360 334,700 30,737 30,182 220,665 220,665 382,207 381,325 790,175 789,103 794,268 795,124 796,067	10.783 10.783 7.802 21.955 21.558 36.356 10.701 10.687 10.676 8.983 8.97 9.029 9.039
16 Dec 2021 - 16 Dec 2021 16 Dec 2021 - 16 Dec 2021 14 Dec 2021 - 14 Dec 2021 13 Dec 2021 - 13 Dec 2021 13 Dec 2021 - 09 Dec 2021 14 Dec 2021 - 09 Dec 2021 14 Dec 2021 - 14 Dec 2021 15 Dec 2021 - 15 Dec 2021 16 Dec 2021 - 15 Dec 2021 16 Dec 2021 - 16 Dec 2021 17 Dec 2021 - 17 Dec 2021 18 Dec 2021 - 18 Dec 2021 19 Dec 2021 - 19 Dec 2021 19 Dec 2021 - 19 Dec 2021 10 Dec 2021 - 10 Dec 2021	HOHUP HUBLINE ICAP ICAP IFCAMSC IFCAMSC IFCAMSC IGBREIT IGBREIT IGHH IHH IHH IHH IHH IHH IHH IHH	OMESTI HOLDINGS BERHAD [SSH] OMESTI BERHAD [SSH] BILLION POWER SDN. BHD. [SSH] CITY OF LONDON INVESTMENT MANAGEMENT COMPANY LIMITED [SSH] CITY OF LONDON INVESTMENT MANAGEMENT COMPANY LIMITED [SSH] MR YONG KIAN KEONG [SSH] YONG KIAN KEONG [SSH] EMPLOYEES PROVIDENT FUND BOARD ("EPF BOARD") [SSH] EMPLOYEES PROVIDENT FUND BOARD ("EPF BOARD") [SSH] EMPLOYEES PROVIDENT FUND BOARD ("EPF BOARD") [SSH] EMPLOYEES PROVIDENT FUND BOARD [SSH] EMPLO	500 393 393 13,250 556 750 7,410 500 382 398 1,072 -5,166 -855 -943 2,474 102 -352	53,360 53,360 334,700 30,737 30,182 220,665 382,207 381,707 381,325 790,175 789,103 794,268 795,124 796,067 219,126 322,756	10.783 10.783 7.802 21.955 21.558 36.356 10.701 10.687 10.676 8.983 8.97 9.029 9.039 9.05 6.149
16 Dec 2021 - 16 Dec 2021 16 Dec 2021 - 16 Dec 2021 14 Dec 2021 - 14 Dec 2021 13 Dec 2021 - 13 Dec 2021 19 Dec 2021 - 09 Dec 2021 19 Dec 2021 - 09 Dec 2021 14 Dec 2021 - 14 Dec 2021 13 Dec 2021 - 13 Dec 2021 10 Dec 2021 - 14 Dec 2021 10 Dec 2021 - 15 Dec 2021 10 Dec 2021 - 10 Dec 2021 110 Dec 2021 - 10 Dec 2021 12 Dec 2021 - 10 Dec 2021 13 Dec 2021 - 10 Dec 2021 14 Dec 2021 - 14 Dec 2021 15 Dec 2021 - 16 Dec 2021 16 Dec 2021 - 16 Dec 2021 16 Dec 2021 - 16 Dec 2021 17 Dec 2021 - 16 Dec 2021 18 Dec 2021 - 16 Dec 2021	HOHUP HUBLINE ICAP ICAP IFCAMSC IFCAMSC IGBREIT IGBREIT IGHH IIHH IIHH IIHH IJHH IJM INARI	OMESTI HOLDINGS BERHAD [SSH] OMESTI BERHAD [SSH] BILLION POWER SDN. BHD. [SSH] CITY OF LONDON INVESTMENT MANAGEMENT COMPANY LIMITED [SSH] CITY OF LONDON INVESTMENT MANAGEMENT COMPANY LIMITED [SSH] MR YONG KIAN KEONG [SSH] YONG KIAN KEONG [DIR/CEO] EMPLOYEES PROVIDENT FUND BOARD ("EPF BOARD") [SSH] EMPLOYEES PROVIDENT FUND BOARD ("EPF BOARD") [SSH] EMPLOYEES PROVIDENT FUND BOARD [SSH]	500 393 393 13,250 556 750 7,410 500 382 398 1,072 -5,166 -855 -943 2,474 102 -352 246	53,360 53,360 334,700 30,737 30,182 220,665 220,665 382,207 381,707 381,325 790,175 789,103 794,268 795,124 796,067 219,126 322,756 323,107	10.783 10.783 7.802 21.955 21.558 36.356 36.356 10.701 10.687 10.676 8.983 8.97 9.029 9.039 9.05 6.149 8.727
16 Dec 2021 - 16 Dec 2021 16 Dec 2021 - 16 Dec 2021 14 Dec 2021 - 14 Dec 2021 13 Dec 2021 - 13 Dec 2021 13 Dec 2021 - 19 Dec 2021 19 Dec 2021 - 09 Dec 2021 14 Dec 2021 - 14 Dec 2021 14 Dec 2021 - 14 Dec 2021 15 Dec 2021 - 10 Dec 2021 16 Dec 2021 - 10 Dec 2021 17 Dec 2021 - 10 Dec 2021 18 Dec 2021 - 10 Dec 2021 19 Dec 2021 - 10 Dec 2021 19 Dec 2021 - 14 Dec 2021 10 Dec 2021 - 10 Dec 2021 10 Dec 2021 - 10 Dec 2021 10 Dec 2021 - 16 Dec 2021 110 Dec 2021 - 16 Dec 2021	HOHUP HUBLINE ICAP ICAP IFCAMSC IFFCAMSC IFFCAMSC IFFCAMSC IGBREIT IGBREIT IHH IHH IHH IHH IHH IHH INARI INARI INARI INARI INARI INARI	OMESTI HOLDINGS BERHAD [SSH] OMESTI BERHAD [SSH] BILLION POWER SDN. BHD. [SSH] CITY OF LONDON INVESTMENT MANAGEMENT COMPANY LIMITED [SSH] CITY OF LONDON INVESTMENT MANAGEMENT COMPANY LIMITED [SSH] MR YONG KIAN KEONG [SSH] YONG KIAN KEONG [DIR/CEO] EMPLOYEES PROVIDENT FUND BOARD ("EPF BOARD") [SSH] EMPLOYEES PROVIDENT FUND BOARD ("EPF BOARD") [SSH] EMPLOYEES PROVIDENT FUND BOARD ("EPF BOARD") [SSH] EMPLOYEES PROVIDENT FUND BOARD [SSH] KUMPULAN WANG PERSARAAN (DIPERBADANKAN) [SSH] KUMPULAN WANG PERSARAAN (DIPERBADANKAN) [SSH] V.A.M TENGKU PUTERI SERI KEMALA TENGKU HAJJAH AISHAH BINTI ALMARHUM SULTAN HAJJ AHMAD SHAH [DIR/CEO] KUMPULAN WANG PERSARAAN (DIPERBADANKAN) [SSH] KUMPULAN WANG PERSARAAN (DIPERBADANKAN) [SSH]	500 393 393 13,250 556 7,50 7,410 7,410 500 382 398 1,072 -5,166 -855 -943 2,474 102 -352 246 259 -142 1,000	53,360 53,360 334,700 30,737 30,182 220,665 220,665 382,207 381,707 799,175 789,103 794,268 795,124 796,067 219,126 322,756 323,107 697 322,862 32,965	10.783 10.783 7.802 21.955 21.558 36.356 10.701 10.687 9.029 9.039 9.05 6.149 8.727 8.736 0.019
16 Dec 2021 - 16 Dec 2021 16 Dec 2021 - 16 Dec 2021 14 Dec 2021 - 14 Dec 2021 13 Dec 2021 - 13 Dec 2021 13 Dec 2021 - 09 Dec 2021 14 Dec 2021 - 14 Dec 2021 14 Dec 2021 - 14 Dec 2021 14 Dec 2021 - 13 Dec 2021 15 Dec 2021 - 10 Dec 2021 16 Dec 2021 - 14 Dec 2021 17 Dec 2021 - 10 Dec 2021 18 Dec 2021 - 10 Dec 2021 19 Dec 2021 - 10 Dec 2021 19 Dec 2021 - 10 Dec 2021 10 Dec 2021 - 10 Dec 2021 10 Dec 2021 - 10 Dec 2021 10 Dec 2021 - 15 Dec 2021 11 Dec 2021 - 15 Dec 2021 11 Dec 2021 - 14 Dec 2021 12 Dec 2021 - 14 Dec 2021 13 Dec 2021 - 14 Dec 2021 14 Dec 2021 - 14 Dec 2021 15 Dec 2021 - 15 Dec 2021	HOHUP HUBLINE ICAP ICAP IFCAMSC IFCAMSC IFFCAMSC IGBREIT IGBREIT IGHH IHH IHH IHH IHH IHH INARI INARI INARI INARI INARI INIX	OMESTI HOLDINGS BERHAD [SSH] OMESTI BERHAD [SSH] BILLION POWER SDN. BHD. [SSH] CITY OF LONDON INVESTMENT MANAGEMENT COMPANY LIMITED [SSH] CITY OF LONDON INVESTMENT MANAGEMENT COMPANY LIMITED [SSH] MR YONG KIAN KEONG [SSH] YONG KIAN KEONG [DIR/CEO] EMPLOYEES PROVIDENT FUND BOARD ("EPF BOARD") [SSH] EMPLOYEES PROVIDENT FUND BOARD ("EPF BOARD") [SSH] EMPLOYEES PROVIDENT FUND BOARD [SSH] KUMPULAN WANG PERSARAAN (DIPERBADANKAN) [SSH] KUMPULAN WANG PERSARAAN (DIPERBADANKAN) [SSH] Y.A.M TENGKU PUTERI SERI KEMALA TENGKU HAJJAH AISHAH BINTI ALMARHUM SULTAN HAJJ AHMAD SHAH [DIR/CEO] KUMPULAN WANG PERSARAAN (DIPERBADANKAN) [SSH] DATO' ZHANG LI [SSH] MR ZHANG YANG [SSH]	500 393 393 13,250 556 750 7,410 7,410 500 382 398 1,072 -5,166 -855 -943 2,474 102 -352 246 259 -142 1,000 1,000	53,360 53,360 53,360 334,700 30,737 30,182 220,665 382,207 381,707 381,325 790,175 789,103 794,268 795,124 796,067 219,126 322,756 323,107 697 322,862 32,965	10.783 10.783 7.802 21.955 21.558 36.356 36.356 10.701 10.687 9.029 9.039 9.05 6.149 8.727 8.736 0.019 8.73 6.422 6.422
16 Dec 2021 - 16 Dec 2021 16 Dec 2021 - 16 Dec 2021 14 Dec 2021 - 14 Dec 2021 13 Dec 2021 - 13 Dec 2021 13 Dec 2021 - 19 Dec 2021 19 Dec 2021 - 09 Dec 2021 14 Dec 2021 - 14 Dec 2021 14 Dec 2021 - 14 Dec 2021 15 Dec 2021 - 10 Dec 2021 16 Dec 2021 - 10 Dec 2021 16 Dec 2021 - 10 Dec 2021 17 Dec 2021 - 10 Dec 2021 18 Dec 2021 - 14 Dec 2021 19 Dec 2021 - 16 Dec 2021 19 Dec 2021 - 16 Dec 2021 10 Dec 2021 - 16 Dec 2021 10 Dec 2021 - 16 Dec 2021 11 Dec 2021 - 16 Dec 2021 11 Dec 2021 - 16 Dec 2021 12 Dec 2021 - 16 Dec 2021 13 Dec 2021 - 16 Dec 2021 14 Dec 2021 - 16 Dec 2021 15 Dec 2021 - 15 Dec 2021	HOHUP HUBLINE ICAP ICAP IFCAMSC IFFCAMSC IFFCAMSC IFFCAMSC IGBREIT IGBREIT IHH IHH IHH IHH IHH IHH INARI INARI INARI INARI INARI INARI	OMESTI HOLDINGS BERHAD [SSH] OMESTI BERHAD [SSH] BILLION POWER SDN. BHD. [SSH] BILLION POWER SDN. BHD. [SSH] CITY OF LONDON INVESTMENT MANAGEMENT COMPANY LIMITED [SSH] MR YONG KIAN KEONG [SSH] MR YONG KIAN KEONG [SSH] EMPLOYEES PROVIDENT FUND BOARD ("EPF BOARD") [SSH] EMPLOYEES PROVIDENT FUND BOARD ("EPF BOARD") [SSH] EMPLOYEES PROVIDENT FUND BOARD ("EPF BOARD") [SSH] EMPLOYEES PROVIDENT FUND BOARD [SSH] KUMPULAN WANG PERSARAAN (DIPERBADANKAN) [SSH] MR ZHANG YANG [SSH] MR ZHANG YANG [SSH]	500 393 393 13,250 556 7,50 7,410 7,410 500 382 398 1,072 -5,166 -855 -943 2,474 102 -352 246 259 -142 1,000	53,360 53,360 334,700 30,737 30,182 220,665 220,665 382,207 381,707 799,175 789,103 794,268 795,124 796,067 219,126 322,756 323,107 697 322,862 32,965	10.783 10.783 7.802 21.955 21.558 36.356 10.701 10.687 9.029 9.039 9.05 6.149 8.727 8.736 0.019
16 Dec 2021 - 16 Dec 2021 16 Dec 2021 - 16 Dec 2021 14 Dec 2021 - 14 Dec 2021 14 Dec 2021 - 14 Dec 2021 13 Dec 2021 - 19 Dec 2021 19 Dec 2021 - 09 Dec 2021 10 Dec 2021 - 19 Dec 2021 10 Dec 2021 - 10 Dec 2021 11 Dec 2021 - 10 Dec 2021 12 Dec 2021 - 19 Dec 2021 13 Dec 2021 - 19 Dec 2021 14 Dec 2021 - 19 Dec 2021 15 Dec 2021 - 19 Dec 2021 16 Dec 2021 - 19 Dec 2021 17 Dec 2021 - 19 Dec 2021 18 Dec 2021 - 19 Dec 2021 19 Dec 2021 - 19 Dec 2021 19 Dec 2021 - 19 Dec 2021 11 Dec 2021 - 19 Dec 2021 11 Dec 2021 - 19 Dec 2021 12 Dec 2021 - 19 Dec 2021 13 Dec 2021 - 14 Dec 2021 14 Dec 2021 - 14 Dec 2021 15 Dec 2021 - 15 Dec 2021	HOHUP HUBLINE ICAP ICAP IFCAMSC IFCAMSC IFCAMSC IGBREIT IGBREIT IGHH IHH IHH IHH IHH INARI INARI INARI INARI INARI INIX INIX	OMESTI HOLDINGS BERHAD [SSH] OMESTI BERHAD [SSH] BILLION POWER SDN. BHD. [SSH] CITY OF LONDON INVESTMENT MANAGEMENT COMPANY LIMITED [SSH] CITY OF LONDON INVESTMENT MANAGEMENT COMPANY LIMITED [SSH] MR YONG KIAN KEONG [SSH] YONG KIAN KEONG [DIR/CEO] EMPLOYEES PROVIDENT FUND BOARD ("EPF BOARD") [SSH] EMPLOYEES PROVIDENT FUND BOARD ("EPF BOARD") [SSH] EMPLOYEES PROVIDENT FUND BOARD [SSH] KUMPULAN WANG PERSARAAN (DIPERBADANKAN) [SSH] KUMPULAN WANG PERSARAAN (DIPERBADANKAN) [SSH] Y.A.M TENGKU PUTERI SERI KEMALA TENGKU HAJJAH AISHAH BINTI ALMARHUM SULTAN HAJJ AHMAD SHAH [DIR/CEO] KUMPULAN WANG PERSARAAN (DIPERBADANKAN) [SSH] DATO' ZHANG LI [SSH] MR ZHANG YANG [SSH]	500 393 393 13,250 556 750 7,410 500 382 398 1,072 -5,166 -855 -943 2,474 102 -352 246 259 -142 1,000 1,000 1,000	53,360 53,360 53,360 334,700 30,737 30,182 220,665 220,665 382,207 381,707 381,325 790,175 789,103 794,268 795,124 796,067 219,126 322,756 323,107 697 322,862 32,965 32,965	10.783 10.783 10.7802 21.955 21.558 36.356 10.701 10.687 10.676 8.983 8.97 9.029 9.039 9.05 6.149 8.727 8.736 0.019 8.73 6.422 6.422
16 Dec 2021 - 16 Dec 2021 16 Dec 2021 - 16 Dec 2021 16 Dec 2021 - 16 Dec 2021 14 Dec 2021 - 14 Dec 2021 13 Dec 2021 - 13 Dec 2021 19 Dec 2021 - 09 Dec 2021 19 Dec 2021 - 09 Dec 2021 10 Dec 2021 - 10 Dec 2021 11 Dec 2021 - 14 Dec 2021 11 Dec 2021 - 14 Dec 2021 12 Dec 2021 - 15 Dec 2021 13 Dec 2021 - 16 Dec 2021 14 Dec 2021 - 16 Dec 2021 15 Dec 2021 - 17 Dec 2021 16 Dec 2021 - 18 Dec 2021 17 Dec 2021 - 18 Dec 2021 18 Dec 2021 - 19 Dec 2021 19 Dec 2021 - 19 Dec 2021 19 Dec 2021 - 15 Dec 2021 11 Dec 2021 - 15 Dec 2021	HOHUP HUBLINE ICAP ICAP IFCAMSC IFFCAMSC IFFCAMSC IGBREIT IGBREIT IGBREIT IHH IHH IHH IHH IHH IHH INARI INARI INARI INARI INIX INIX INIX INIX	OMESTI HOLDINGS BERHAD [SSH] OMESTI BERHAD [SSH] BILLION POWER SDN. BHD. [SSH] CITY OF LONDON INVESTMENT MANAGEMENT COMPANY LIMITED [SSH] CITY OF LONDON INVESTMENT MANAGEMENT COMPANY LIMITED [SSH] MR YONG KIAN KEONG [SSH] MR YONG KIAN KEONG [SSH] EMPLOYEES PROVIDENT FUND BOARD ("EPF BOARD") [SSH] EMPLOYEES PROVIDENT FUND BOARD ("EPF BOARD") [SSH] EMPLOYEES PROVIDENT FUND BOARD ("EPF BOARD") [SSH] EMPLOYEES PROVIDENT FUND BOARD (SSH) EMPLOYEES PROVIDENT FUND BOARD [SSH] URUSHARTA JAMAAH SDN BHD [SSH] KUMPULAN WANG PERSARAAN (DIPERBADANKAN) [SSH] Y.A.M TENGKU PUTERI SERI KEMALA TENGKU HAJJAH AISHAH BINTI ALMARHUM SULTAN HAJI AHMAD SHAH [DIR/CEO] KUMPULAN WANG PERSARAAN (DIPERBADANKAN) [SSH] Y.A.M TENGKU PUTERI SERI KEMALA TENGKU HAJJAH AISHAH BINTI ALMARHUM SULTAN HAJI AHMAD SHAH [DIR/CEO] KUMPULAN WANG PERSARAAN (DIPERBADANKAN) [SSH] MR ZHANG YANG [SSH] MR ZHANG YANG [SSH] MR ZHANG YANG [SSH] MR ZHANG YANG [DIR/CEO] DATO' ZHANG LI [DIR/CEO] DATO' ZHANG LI [DIR/CEO]	500 393 393 13,250 556 750 7,410 7,410 500 382 398 1,072 -5,166 -855 -943 2,474 102 -352 246 259 -142 1,000 1,000 1,000 1,000 4,700 4,700	53,360 53,360 53,360 334,700 30,737 30,182 220,665 220,665 382,207 381,707 381,325 790,175 789,103 794,268 795,124 796,067 219,126 322,756 323,107 697 322,862 32,965 32,965 32,965 31,965 31,965	10.783 10.783 7.802 21.955 21.558 36.356 36.356 36.356 8.983 8.97 9.029 9.039 9.05 6.149 8.736 6.019 8.73 6.422 6.422 6.422 6.422 6.422 6.422 6.422 6.422
16 Dec 2021 - 16 Dec 2021 16 Dec 2021 - 16 Dec 2021 14 Dec 2021 - 14 Dec 2021 13 Dec 2021 - 13 Dec 2021 13 Dec 2021 - 19 Dec 2021 19 Dec 2021 - 09 Dec 2021 13 Dec 2021 - 19 Dec 2021 13 Dec 2021 - 19 Dec 2021 13 Dec 2021 - 10 Dec 2021 14 Dec 2021 - 14 Dec 2021 14 Dec 2021 - 10 Dec 2021 15 Dec 2021 - 10 Dec 2021 16 Dec 2021 - 10 Dec 2021 17 Dec 2021 - 10 Dec 2021 18 Dec 2021 - 10 Dec 2021 19 Dec 2021 - 10 Dec 2021 19 Dec 2021 - 10 Dec 2021 10 Dec 2021 - 10 Dec 2021 11 Dec 2021 - 10 Dec 2021 12 Dec 2021 - 15 Dec 2021 13 Dec 2021 - 15 Dec 2021 14 Dec 2021 - 15 Dec 2021 15 Dec 2021 - 15 Dec 2021	HOHUP HUBLINE ICAP ICAP IFCAMSC IFCAMSC IFGBREIT IGBREIT IGBREIT IHH IHH IHH IHH INARI INARI INARI INIX INIX INIX INIX INIX INIX INIX IN	OMESTI HOLDINGS BERHAD [SSH] OMESTI BERHAD [SSH] BILLION POWER SDN. BHD. [SSH] CITY OF LONDON INVESTMENT MANAGEMENT COMPANY LIMITED [SSH] CITY OF LONDON INVESTMENT MANAGEMENT COMPANY LIMITED [SSH] MR YONG KIAN KEONG [SSH] YONG KIAN KEONG [SSH] EMPLOYEES PROVIDENT FUND BOARD ("EPF BOARD") [SSH] EMPLOYEES PROVIDENT FUND BOARD ("EPF BOARD") [SSH] EMPLOYEES PROVIDENT FUND BOARD ("EPF BOARD") [SSH] EMPLOYEES PROVIDENT FUND BOARD (SSH) EMPLOYEES PROVIDENT FUND BOARD [SSH] WUSHARTA JAMAAH SDN BHD [SSH] KUMPULAN WANG PERSARAAN (DIPERBADANKAN) [SSH] Y.A.M TENGKU PUTER! SER! KEMALA TENGKU HAJJAH AISHAH BINTI ALMARHUM SULTAN HAJI AHMAD SHAH [DIR/CEO] KUMPULAN WANG PERSARAAN (DIPERBADANKAN) [SSH] Y.A.M TENGKU PUTER! SER! KEMALA TENGKU HAJJAH AISHAH BINTI ALMARHUM SULTAN HAJI AHMAD SHAH [DIR/CEO] MR ZHANG YANG [SSH] MR ZHANG YANG [SSH] MR ZHANG YANG [DIR/CEO] DATO' ZHANG LI [DIR/CEO] MR ZHANG YANG [LISKH] DATO' ZHANG LI [ISKH]	500 393 393 393 13,250 556 7,50 7,410 7,410 500 382 398 1,072 -5,166 -855 -943 2,474 102 -352 246 259 -142 1,000 1,000 1,000 1,000 4,700 4,700 4,700	53,360 53,360 53,360 334,700 30,737 30,182 220,665 220,665 382,207 381,707 381,325 790,175 789,103 794,268 795,124 796,067 219,126 322,756 323,107 697 322,862 32,965 32,965 32,965 31,965 31,965	10.783 10.783 7.802 21.955 21.558 36.356 36.356 36.356 6.893 8.97 9.029 9.039 9.05 6.149 8.73 6.422 6.422 6.422 6.422 6.227
16 Dec 2021 - 16 Dec 2021 16 Dec 2021 - 16 Dec 2021 16 Dec 2021 - 16 Dec 2021 16 Dec 2021 - 14 Dec 2021 13 Dec 2021 - 13 Dec 2021 19 Dec 2021 - 09 Dec 2021 14 Dec 2021 - 15 Dec 2021 15 Dec 2021 - 10 Dec 2021 16 Dec 2021 - 10 Dec 2021 16 Dec 2021 - 10 Dec 2021 17 Dec 2021 - 10 Dec 2021 18 Dec 2021 - 10 Dec 2021 19 Dec 2021 - 10 Dec 2021 19 Dec 2021 - 10 Dec 2021 10 Dec 2021 - 10 Dec 2021 10 Dec 2021 - 10 Dec 2021 11 Dec 2021 - 10 Dec 2021 11 Dec 2021 - 10 Dec 2021 12 Dec 2021 - 10 Dec 2021 13 Dec 2021 - 15 Dec 2021 14 Dec 2021 - 15 Dec 2021 15 Dec 2021 - 15 Dec 2021 16 Dec 2021 - 15 Dec 2021 17 Dec 2021 - 15 Dec 2021 18 Dec 2021 - 15 Dec 2021 19 Dec 2021 - 15 Dec 2021 19 Dec 2021 - 15 Dec 2021	HOHUP HUBLINE ICAP ICAP IFCAMSC IFFCAMSC IFFCAMSC IGBREIT IGBREIT IGBREIT IHH IHH IHH IHH IHH IHH INARI INARI INARI INARI INIX INIX INIX INIX	OMESTI HOLDINGS BERHAD [SSH] OMESTI BERHAD [SSH] BILLION POWER SDN. BHD. [SSH] CITY OF LONDON INVESTMENT MANAGEMENT COMPANY LIMITED [SSH] CITY OF LONDON INVESTMENT MANAGEMENT COMPANY LIMITED [SSH] MR YONG KIAN KEONG [SSH] MR YONG KIAN KEONG [SSH] EMPLOYEES PROVIDENT FUND BOARD ("EPF BOARD") [SSH] EMPLOYEES PROVIDENT FUND BOARD ("EPF BOARD") [SSH] EMPLOYEES PROVIDENT FUND BOARD ("EPF BOARD") [SSH] EMPLOYEES PROVIDENT FUND BOARD (SSH) EMPLOYEES PROVIDENT FUND BOARD [SSH] URUSHARTA JAMAAH SDN BHD [SSH] KUMPULAN WANG PERSARAAN (DIPERBADANKAN) [SSH] Y.A.M TENGKU PUTERI SERI KEMALA TENGKU HAJJAH AISHAH BINTI ALMARHUM SULTAN HAJI AHMAD SHAH [DIR/CEO] KUMPULAN WANG PERSARAAN (DIPERBADANKAN) [SSH] Y.A.M TENGKU PUTERI SERI KEMALA TENGKU HAJJAH AISHAH BINTI ALMARHUM SULTAN HAJI AHMAD SHAH [DIR/CEO] KUMPULAN WANG PERSARAAN (DIPERBADANKAN) [SSH] MR ZHANG YANG [SSH] MR ZHANG YANG [SSH] MR ZHANG YANG [SSH] MR ZHANG YANG [DIR/CEO] DATO' ZHANG LI [DIR/CEO] DATO' ZHANG LI [DIR/CEO]	500 393 393 13,250 556 750 7,410 7,410 500 382 398 1,072 -5,166 -855 -943 2,474 102 -352 246 259 -142 1,000 1,000 1,000 1,000 4,700 4,700	53,360 53,360 53,360 334,700 30,737 30,182 220,665 220,665 382,207 381,707 381,325 790,175 789,103 794,268 795,124 796,067 219,126 322,756 323,107 697 322,862 32,965 32,965 32,965 31,965 31,965	10.783 10.783 7.802 21.955 21.558 36.356 36.356 36.356 8.983 8.97 9.029 9.039 9.05 6.149 8.736 6.019 8.73 6.422 6.422 6.422 6.422 6.422 6.422 6.422 6.422
16 Dec 2021 - 16 Dec 2021 16 Dec 2021 - 16 Dec 2021 16 Dec 2021 - 16 Dec 2021 16 Dec 2021 - 14 Dec 2021 13 Dec 2021 - 13 Dec 2021 19 Dec 2021 - 09 Dec 2021 14 Dec 2021 - 10 Dec 2021 14 Dec 2021 - 10 Dec 2021 16 Dec 2021 - 10 Dec 2021 16 Dec 2021 - 10 Dec 2021 17 Dec 2021 - 10 Dec 2021 18 Dec 2021 - 10 Dec 2021 19 Dec 2021 - 10 Dec 2021 19 Dec 2021 - 10 Dec 2021 10 Dec 2021 - 10 Dec 2021 10 Dec 2021 - 10 Dec 2021 11 Dec 2021 - 10 Dec 2021 12 Dec 2021 - 10 Dec 2021 13 Dec 2021 - 10 Dec 2021 14 Dec 2021 - 16 Dec 2021 15 Dec 2021 - 15 Dec 2021 16 Dec 2021 - 15 Dec 2021 17 Dec 2021 - 15 Dec 2021 18 Dec 2021 - 15 Dec 2021 19 Dec 2021 - 19 Dec 2021 19 Dec 2021 - 19 Dec 2021 19 Dec 2021 - 19 Dec 2021 10 Dec 2021 - 19 Dec 2021	HOHUP HUBLINE ICAP ICAP IFCAMSC IFCAMSC IFFCAMSC IGBREIT IGBREIT IGBREIT IHH IHH IHH IHH INARI INARI INARI INIX INIX INIX INIX INIX INIX INIX IN	OMESTI HOLDINGS BERHAD [SSH] OMESTI BERHAD [SSH] BILLION POWER SDN. BHD. [SSH] CITY OF LONDON INVESTMENT MANAGEMENT COMPANY LIMITED [SSH] CITY OF LONDON INVESTMENT MANAGEMENT COMPANY LIMITED [SSH] MR YONG KIAN KEONG [SSH] YONG KIAN KEONG [SSH] EMPLOYEES PROVIDENT FUND BOARD ("EPF BOARD") [SSH] EMPLOYEES PROVIDENT FUND BOARD ("EPF BOARD") [SSH] EMPLOYEES PROVIDENT FUND BOARD ("EPF BOARD") [SSH] EMPLOYEES PROVIDENT FUND BOARD [SSH] KUMPULAN WANG PERSARAAN (DIPERBADANKAN) [SSH] Y.A.M TENGKU PUTERI SERI KEMALA TENGKU HAJJAH AISHAH BINTI ALMARHUM SULTAN HAJI AHMAD SHAH [DIR/CEO] KUMPULAN WANG PERSARAAN (DIPERBADANKAN) [SSH] WA.M TENGKU PUTERI SERI KEMALA TENGKU HAJJAH AISHAH BINTI ALMARHUM SULTAN HAJI AHMAD SHAH [DIR/CEO] KUMPULAN WANG PERSARAAN (DIPERBADANKAN) [SSH] MR ZHANG YANG [SSH] MR ZHANG YANG [DIR/CEO] DATO' ZHANG LI [ISKH] MR ZHANG YANG [DIR/CEO] DATO' ZHANG LI [ISKH] MR ZHANG YANG [SSH] DATO' ZHANG LI [ISKH] MR ZHANG YANG [CIR/CEO]	500 393 393 393 13,250 556 7,50 7,410 7,410 500 382 398 1,072 -5,166 -855 -943 2,474 102 -3352 246 259 -142 1,000 1,000 1,000 4,700 4,700 4,700 4,700 4,700 4,700	53,360 53,360 53,360 334,700 30,737 30,182 220,665 220,665 382,207 381,207 381,325 790,175 789,103 794,268 795,124 796,067 219,126 322,756 323,107 697 322,862 32,965 32,965 32,965 31,965 31,965 31,965	10.783 10.783 7.802 21.955 21.558 36.356 36.356 10.701 10.687 10.676 8.983 8.97 9.029 9.039 9.05 6.149 8.727 8.736 6.422 6.422 6.422 6.422 6.422 6.422 6.422 6.422 6.422 6.422
16 Dec 2021 - 16 Dec 2021 16 Dec 2021 - 16 Dec 2021 16 Dec 2021 - 16 Dec 2021 14 Dec 2021 - 14 Dec 2021 13 Dec 2021 - 19 Dec 2021 19 Dec 2021 - 19 Dec 2021 10 Dec 2021 - 19 Dec 2021 10 Dec 2021 - 19 Dec 2021 11 Dec 2021 - 19 Dec 2021 12 Dec 2021 - 19 Dec 2021 13 Dec 2021 - 19 Dec 2021 14 Dec 2021 - 19 Dec 2021 15 Dec 2021 - 19 Dec 2021 16 Dec 2021 - 19 Dec 2021 17 Dec 2021 - 19 Dec 2021 18 Dec 2021 - 19 Dec 2021 19 Dec 2021 - 19 Dec 2021 19 Dec 2021 - 19 Dec 2021 19 Dec 2021 - 19 Dec 2021 11 Dec 2021 - 19 Dec 2021 11 Dec 2021 - 19 Dec 2021 12 Dec 2021 - 19 Dec 2021 13 Dec 2021 - 19 Dec 2021 15 Dec 2021 - 19 Dec 2021 19 Dec 2021 - 19 Dec 2021 10 Dec 2021 - 19 Dec 2021 10 Dec 2021 - 19 Dec 2021	HOHUP HUBLINE ICAP ICAP IFCAMSC IFCAMSC IFGAREIT IGBREIT IGBREIT IHH IHH IHH IHH INARI INARI INARI INIX INIX INIX INIX INIX INIX INIX IN	OMESTI HOLDINGS BERHAD [SSH] OMESTI BERHAD [SSH] BILLION POWER SDN. BHD. [SSH] BILLION POWER SDN. BHD. [SSH] CITY OF LONDON INVESTMENT MANAGEMENT COMPANY LIMITED [SSH] MR YONG KIAN KEONG [SSH] MR YONG KIAN KEONG [SSH] MR YONG KIAN KEONG [SSH] EMPLOYEES PROVIDENT FUND BOARD ("EPF BOARD") [SSH] EMPLOYEES PROVIDENT FUND BOARD ("EPF BOARD") [SSH] EMPLOYEES PROVIDENT FUND BOARD ("EPF BOARD") [SSH] EMPLOYEES PROVIDENT FUND BOARD [SSH] KUMPUEN FON JOENT FUND BOARD [SSH] KUMPULAN WANG PERSARAAN (DIPERBADANKAN) [SSH] MR ZHANG VANG [SSH] MR ZHANG YANG [SSH] MR ZHANG YANG [SSH] MR ZHANG YANG [SSH] MR ZHANG YANG [DIR/CEO] DATO' ZHANG LI [DIR/CEO] MR ZHANG YANG [DIR/CEO] ENCIK ASGARI BIN MOHD FUAD STEPHENS [DIR/CEO] EMPLOYEES PROVIDENT FUND BOARD [SSH] EMPLOYEES PROVIDENT FUND BOARD [SSH]	500 393 393 393 13,250 556 750 7,410 500 382 398 1,072 -5,166 -855 -943 102 -352 246 259 -142 1,000 1,000 1,000 1,000 4,700 4,700 4,700 4,700 -115 -117 -160	53,360 53,360 53,360 53,360 334,700 30,737 30,182 220,665 382,207 381,207 381,325 790,175 789,103 794,268 795,124 796,067 2191,26 322,756 323,107 697 322,862 32,965 32,965 32,965 31,965 31,965 31,965 31,965 31,965 442,624 442,741	10.783 10.783 7.802 21.955 21.558 36.356 10.701 10.687 10.676 8.983 8.97 9.029 9.039 9.039 8.736 6.422 6.422 6.422 6.422 6.422 6.227 6.227 6.227 6.227 1.319 8.039 8.041
16 Dec 2021 - 16 Dec 2021 16 Dec 2021 - 16 Dec 2021 16 Dec 2021 - 16 Dec 2021 14 Dec 2021 - 14 Dec 2021 13 Dec 2021 - 19 Dec 2021 19 Dec 2021 - 09 Dec 2021 10 Dec 2021 - 10 Dec 2021 10 Dec 2021 - 10 Dec 2021 11 Dec 2021 - 10 Dec 2021 12 Dec 2021 - 10 Dec 2021 13 Dec 2021 - 14 Dec 2021 14 Dec 2021 - 15 Dec 2021 15 Dec 2021 - 16 Dec 2021 16 Dec 2021 - 16 Dec 2021 17 Dec 2021 - 17 Dec 2021 18 Dec 2021 - 18 Dec 2021 19 Dec 2021 - 19 Dec 2021 19 Dec 2021 - 19 Dec 2021 10 Dec 2021 - 18 Dec 2021 11 Dec 2021 - 18 Dec 2021 12 Dec 2021 - 18 Dec 2021 13 Dec 2021 - 18 Dec 2021 14 Dec 2021 - 15 Dec 2021 15 Dec 2021 - 15 Dec 2021 16 Dec 2021 - 16 Dec 2021 17 Dec 2021 - 17 Dec 2021 18 Dec 2021 - 17 Dec 2021 19 Dec 2021 - 19 Dec 2021 19 Dec 2021 - 19 Dec 2021 19 Dec 2021 - 19 Dec 2021 10 Dec 2021 - 19 Dec 2021 10 Dec 2021 - 10 Dec 2021 10 Dec 2021 - 10 Dec 2021	HOHUP HUBLINE ICAP ICAP IFCAMSC IFFCAMSC IFFCAMSC IFFCAMSC IGBREIT IGBREIT IHH IHH IHH IHH INARI INARI INARI INIX INIX INIX INIX INIX INIX INIX IN	OMESTI HOLDINGS BERHAD [SSH] OMESTI BERHAD [SSH] BILLION POWER SDN. BHD. [SSH] BILLION POWER SDN. BHD. [SSH] CITY OF LONDON INVESTMENT MANAGEMENT COMPANY LIMITED [SSH] MR YONG KIAN KEONG [SSH] MR YONG KIAN KEONG [SSH] MR YONG KIAN KEONG [SSH] EMPLOYEES PROVIDENT FUND BOARD ("EPF BOARD") [SSH] EMPLOYEES PROVIDENT FUND BOARD ("EPF BOARD") [SSH] EMPLOYEES PROVIDENT FUND BOARD ("EPF BOARD") [SSH] EMPLOYEES PROVIDENT FUND BOARD [SSH] KUMPULAN WANG PERSARAAN (DIPERBADANKAN) [SSH] MR ZHANG YANG [SSH] MR ZHANG YANG [ISKH] MR ZHANG YANG [ISKH] MR ZHANG YANG [ISKH] MR ZHANG YANG [SSH] MR ZHANG YANG [SSH] MR ZHANG YANG [SSH] MR ZHANG YANG [SSH] MR ZHANG YANG [DIR/CEO] DATO' ZHANG LI [DIR/CEO] MR ZHANG YANG [DIR/CEO] EMPLOYEES PROVIDENT FUND BOARD [SSH] MR ZHANG YANG [DIR/CEO] ENCIK ASGARI BIN MOHD FUAD STEPHENS [DIR/CEO] EMPLOYEES PROVIDENT FUND BOARD [SSH]	500 393 393 393 13,250 556 750 7,410 7,410 500 382 398 1,072 -5,166 -855 -943 2,474 102 -352 246 259 -142 1,000 1,000 1,000 1,000 4,700 4,700 4,700 4,700 4,700 -115 -117	53,360 53,360 53,360 53,360 334,700 30,737 30,182 220,665 382,207 381,707 381,325 790,175 789,103 794,268 795,124 796,067 219,126 322,756 323,107 697 322,862 32,965 32,965 32,965 31,965 31,965 31,965 31,965 31,965 31,965 442,624	10.783 10.783 10.783 21.955 21.558 36.356 10.701 10.687 10.676 8.983 8.97 9.029 9.039 9.05 6.149 8.727 8.736 6.422 6.422 6.422 6.422 6.422 6.227 6.227 6.227 6.227 1.319 8.039
16 Dec 2021 - 16 Dec 2021 16 Dec 2021 - 16 Dec 2021 16 Dec 2021 - 16 Dec 2021 14 Dec 2021 - 14 Dec 2021 13 Dec 2021 - 19 Dec 2021 19 Dec 2021 - 09 Dec 2021 10 Dec 2021 - 10 Dec 2021 10 Dec 2021 - 10 Dec 2021 11 Dec 2021 - 10 Dec 2021 12 Dec 2021 - 10 Dec 2021 13 Dec 2021 - 14 Dec 2021 14 Dec 2021 - 15 Dec 2021 15 Dec 2021 - 16 Dec 2021 16 Dec 2021 - 16 Dec 2021 17 Dec 2021 - 17 Dec 2021 18 Dec 2021 - 18 Dec 2021 19 Dec 2021 - 19 Dec 2021 19 Dec 2021 - 15 Dec 2021 11 Dec 2021 - 15 Dec 2021 11 Dec 2021 - 15 Dec 2021 11 Dec 2021 - 15 Dec 2021 12 Dec 2021 - 19 Dec 2021 15 Dec 2021 - 19 Dec 2021 19 Dec 2021 - 10 Dec 2021 10 Dec 2021 - 10 Dec 2021	HOHUP HUBLINE ICAP ICAP IFCAMSC IFCAMSC IFGAMSC IGBREIT IGBREIT IGBREIT IHH IHH IHH IHH IHH INARI INARI INARI INIX INIX INIX INIX INIX INIX INIX IN	OMESTI HOLDINGS BERHAD [SSH] OMESTI BERHAD [SSH] BILLION POWER SDN. BHD. [SSH] BILLION POWER SDN. BHD. [SSH] CITY OF LONDON INVESTMENT MANAGEMENT COMPANY LIMITED [SSH] MR YONG KIAN KEONG [SSH] MR YONG KIAN KEONG [SSH] EMPLOYEES PROVIDENT FUND BOARD ("EPF BOARD") [SSH] EMPLOYEES PROVIDENT FUND BOARD ("EPF BOARD") [SSH] EMPLOYEES PROVIDENT FUND BOARD ("EPF BOARD") [SSH] EMPLOYEES PROVIDENT FUND BOARD (SSH) EMPLOYEES PROVIDENT FUND BOARD [SSH] KUMPULAN WANG PERSARAAN (DIPERBADANKAN) [SSH] MR ZHANG VANG [SSH] MR ZHANG VANG [SSH] MR ZHANG YANG [SSH] MR ZHANG YANG [SSH] MR ZHANG YANG [DIR/CEO] DATO' ZHANG LI [DIR/CEO] AND' ZHANG LI [DIR/CEO] MR ZHANG YANG [SSH] MR ZHANG YANG [SSH] MR ZHANG YANG [SSH] MR ZHANG YANG [DIR/CEO] EMPLOYEES PROVIDENT FUND BOARD [SSH]	500 393 393 393 13,250 556 750 7,410 500 382 398 1,072 -5,166 -855 -943 102 -352 246 259 -142 1,000 1,000 1,000 4,700 4,700 4,700 -4,700 -115 -117 -160 -453	53,360 53,360 53,360 53,360 334,700 30,737 30,182 220,665 382,207 381,325 790,175 789,103 794,268 795,124 796,067 322,862 32,965 32,965 32,965 32,965 31,965 31,965 6,316 442,624 442,741 442,899	10.783 10.783 7.802 21.955 21.558 36.356 36.356 36.356 8.97 10.676 8.983 8.97 9.029 9.039 9.039 8.736 6.422 6.422 6.422 6.422 6.422 6.227 6.227 6.227 1.319 8.039 8.041
16 Dec 2021 - 16 Dec 2021 16 Dec 2021 - 16 Dec 2021 16 Dec 2021 - 16 Dec 2021 14 Dec 2021 - 14 Dec 2021 13 Dec 2021 - 13 Dec 2021 19 Dec 2021 - 09 Dec 2021 19 Dec 2021 - 10 Dec 2021 10 Dec 2021 - 10 Dec 2021 11 Dec 2021 - 14 Dec 2021 11 Dec 2021 - 14 Dec 2021 12 Dec 2021 - 15 Dec 2021 13 Dec 2021 - 16 Dec 2021 14 Dec 2021 - 16 Dec 2021 15 Dec 2021 - 17 Dec 2021 16 Dec 2021 - 16 Dec 2021 17 Dec 2021 - 17 Dec 2021 18 Dec 2021 - 18 Dec 2021 19 Dec 2021 - 19 Dec 2021 19 Dec 2021 - 16 Dec 2021 11 Dec 2021 - 15 Dec 2021	HOHUP HUBLINE ICAP ICAP IFCAMSC IFFCAMSC IFFCAMSC IGBREIT IGBREIT IGBREIT IHH IHH IHH IHH IHH INARI INARI INARI INIX INIX INIX INIX INIX INIX INIX IN	OMESTI HOLDINGS BERHAD [SSH] OMESTI BERHAD [SSH] BILLION POWER SDN. BHD. [SSH] CITY OF LONDON INVESTMENT MANAGEMENT COMPANY LIMITED [SSH] CITY OF LONDON INVESTMENT MANAGEMENT COMPANY LIMITED [SSH] MR YONG KIAN KEONG [SSH] MR YONG KIAN KEONG [SSH] EMPLOYEES PROVIDENT FUND BOARD ("EPF BOARD") [SSH] EMPLOYEES PROVIDENT FUND BOARD ("EPF BOARD") [SSH] EMPLOYEES PROVIDENT FUND BOARD ("EPF BOARD") [SSH] EMPLOYEES PROVIDENT FUND BOARD [SSH] URUSHARTA JAMAAH SDN BHD [SSH] KUMPULAN WANG PERSARAAN (DIPERBADANKAN) [SSH] Y.A.M TENGKU PUTERI SERI KEMALA TENGKU HAJJAH AISHAH BINTI ALMARHUM SULTAN HAJI AHMAD SHAH [DIR/CEO] KUMPULAN WANG PERSARAAN (DIPERBADANKAN) [SSH] DATO' ZHANG LI [SSH] MR ZHANG YANG [DIR/CEO] DATO' ZHANG LI [DIR/CEO] DATO' ZHANG LI [DIR/CEO] ENCIK ASGARI BIN MOHD FUAD STEPHENS [DIR/CEO] ENCIK ASGARI BIN MOHD FUAD STEPHENS [DIR/CEO] ENCIK ASGARI BIN MOHD FUAD STEPHENS [DIR/CEO] EMPLOYEES PROVIDENT FUND BOARD [SSH]	500 393 393 393 13,250 556 750 7,410 7,410 500 382 398 1,072 -5,166 -855 -943 2,474 102 -352 246 259 -142 1,000 1,000 1,000 1,000 4,700 4,700 4,700 4,700 -115 -117 -160 -453 -296 22,500 20,853	53,360 53,360 53,360 334,700 30,737 30,182 220,665 220,665 220,665 382,207 381,707 381,325 790,175 789,103 794,268 795,124 796,067 219,126 322,756 323,107 697 322,862 32,965 32,965 31,965 31,965 31,965 31,965 31,965 44,2624 442,741 442,899 443,352 22,500 232,853	10.783 10.783 10.783 7.802 21.955 21.558 36.356 36.356 36.356 8.97 9.029 9.039 9.05 6.149 8.73 6.422 6.422 6.422 6.422 6.422 6.422 6.422 6.227 6.227 6.227 6.227 6.227 6.227 6.227 6.221 1.319 8.039 8.041 8.044 8.052 10 21.633
16 Dec 2021 - 16 Dec 2021 17 Dec 2021 - 17 Dec 2021 18 Dec 2021 - 19 Dec 2021 19 Dec 2021 - 19 Dec 2021 19 Dec 2021 - 19 Dec 2021 10 Dec 2021 - 10 Dec 2021 11 Dec 2021 - 10 Dec 2021 12 Dec 2021 - 10 Dec 2021 13 Dec 2021 - 14 Dec 2021 14 Dec 2021 - 16 Dec 2021 15 Dec 2021 - 17 Dec 2021 16 Dec 2021 - 18 Dec 2021 17 Dec 2021 - 19 Dec 2021 18 Dec 2021 - 19 Dec 2021 19 Dec 2021 - 19 Dec 2021 19 Dec 2021 - 19 Dec 2021 19 Dec 2021 - 19 Dec 2021 11 Dec 2021 - 15 Dec 2021 15 Dec 2021 - 15 Dec 2021 16 Dec 2021 - 15 Dec 2021 17 Dec 2021 - 15 Dec 2021 18 Dec 2021 - 19 Dec 2021 19 Dec 2021 - 19 Dec 2021 19 Dec 2021 - 19 Dec 2021 19 Dec 2021 - 19 Dec 2021 10 Dec 2021 - 10 Dec 2021 10 Dec 2021 - 10 Dec 2021 10 Dec 2021 - 19 Dec 2021	HOHUP HUBLINE ICAP ICAP IFCAMSC IFCAMSC IFFCAMSC IFFCAMSC IGBREIT IGBREIT IGBREIT IHH IHH IHH IHH INARI INARI INARI INIX INIX INIX INIX INIX INIX INIX IN	OMESTI HOLDINGS BERHAD [SSH] OMESTI BERHAD [SSH] BILLION POWER SDN. BHD. [SSH] CITY OF LONDON INVESTMENT MANAGEMENT COMPANY LIMITED [SSH] CITY OF LONDON INVESTMENT MANAGEMENT COMPANY LIMITED [SSH] MR YONG KIAN KEONG [SSH] YONG KIAN KEONG [SSH] EMPLOYEES PROVIDENT FUND BOARD ("EPF BOARD") [SSH] EMPLOYEES PROVIDENT FUND BOARD ("EPF BOARD") [SSH] EMPLOYEES PROVIDENT FUND BOARD ("EPF BOARD") [SSH] EMPLOYEES PROVIDENT FUND BOARD [SSH] URUSHARTA JAMAAH SDN BHD [SSH] KUMPULAN WANG PERSARAAN (DIPERBADANKAN) [SSH] Y.A.M TENGKU PUTERI SERI KEMALA TENGKU HAJJAH AISHAH BINTI ALMARHUM SULTAN HAJI AHMAD SHAH [DIR/CEO] KUMPULAN WANG PERSARAAN (DIPERBADANKAN) [SSH] DATO' ZHANG LI [SSH] MR ZHANG YANG [SSH] MR ZHANG YANG [SSH] DATO' ZHANG LI [IDIR/CEO] DATO' ZHANG LI [IDIR/CEO] DATO' ZHANG LI [IDIR/CEO] DATO' ZHANG LI [ISSH] MR ZHANG YANG [SSH] DATO' ZHANG LI [SSH] MR ZHANG YANG [SSH] DATO' ZHANG LI [SSH] MR ZHANG YANG [SSH] DATO' ZHANG LI [SSH] MR ZHANG YANG [SIR/CEO] EMPLOYEES PROVIDENT FUND BOARD [SSH]	500 393 393 393 393 13,250 556 7,50 7,410 7,410 7,410 382 398 1,072 -5,166 -855 -943 2,474 102 -352 246 259 -142 1,000 1,000 1,000 1,000 4,700 4,700 4,700 4,700 4,700 -115 -117 -160 -453 -296 22,500 20,853 20,853	53,360 53,360 53,360 334,700 30,737 30,182 220,665 220,665 220,665 382,207 381,707 381,325 790,175 789,103 794,268 795,124 796,067 219,126 32,265 32,2756 323,107 697 322,862 32,965 31,965 31,965 31,965 31,965 31,965 442,624 442,629 443,352 22,500 232,853 232,853	10.783 10.783 10.783 10.783 10.7802 21.955 21.558 36.356 36.356 36.356 8.97 9.029 9.039 9.05 6.149 8.727 8.736 0.019 8.73 6.422 6.422 6.422 6.422 6.227 6.227 6.227 1.319 8.039 8.034 8.044 8.052 10 21.633
16 Dec 2021 - 16 Dec 2021 17 Dec 2021 - 17 Dec 2021 18 Dec 2021 - 19 Dec 2021 19 Dec 2021 - 19 Dec 2021 19 Dec 2021 - 19 Dec 2021 10 Dec 2021 - 10 Dec 2021 11 Dec 2021 - 10 Dec 2021 12 Dec 2021 - 10 Dec 2021 13 Dec 2021 - 15 Dec 2021 14 Dec 2021 - 16 Dec 2021 15 Dec 2021 - 17 Dec 2021 16 Dec 2021 - 18 Dec 2021 17 Dec 2021 - 19 Dec 2021 18 Dec 2021 - 19 Dec 2021 19 Dec 2021 - 19 Dec 2021 19 Dec 2021 - 19 Dec 2021 19 Dec 2021 - 15 Dec 2021 11 Dec 2021 - 10 Dec 2021	HOHUP HUBLINE ICAP ICAP IFCAMSC IFFCAMSC IFFCAMSC IGBREIT IGBREIT IGBREIT IHH IHH IHH IHH IHH INARI INARI INARI INIX INIX INIX INIX INIX INIX INIX IN	OMESTI HOLDINGS BERHAD [SSH] OMESTI BERHAD [SSH] BILLION POWER SDN. BHD. [SSH] CITY OF LONDON INVESTMENT MANAGEMENT COMPANY LIMITED [SSH] CITY OF LONDON INVESTMENT MANAGEMENT COMPANY LIMITED [SSH] MR YONG KIAN KEONG [SSH] MR YONG KIAN KEONG [SSH] EMPLOYEES PROVIDENT FUND BOARD ("EPF BOARD") [SSH] EMPLOYEES PROVIDENT FUND BOARD ("EPF BOARD") [SSH] EMPLOYEES PROVIDENT FUND BOARD ("EPF BOARD") [SSH] EMPLOYEES PROVIDENT FUND BOARD [SSH] URUSHARTA JAMAAH SDN BHD [SSH] KUMPULAN WANG PERSARAAN (DIPERBADANKAN) [SSH] Y.A.M TENGKU PUTERI SERI KEMALA TENGKU HAJJAH AISHAH BINTI ALMARHUM SULTAN HAJI AHMAD SHAH [DIR/CEO] KUMPULAN WANG PERSARAAN (DIPERBADANKAN) [SSH] DATO' ZHANG LI [SSH] MR ZHANG YANG [DIR/CEO] DATO' ZHANG LI [DIR/CEO] DATO' ZHANG LI [DIR/CEO] ENCIK ASGARI BIN MOHD FUAD STEPHENS [DIR/CEO] ENCIK ASGARI BIN MOHD FUAD STEPHENS [DIR/CEO] ENCIK ASGARI BIN MOHD FUAD STEPHENS [DIR/CEO] EMPLOYEES PROVIDENT FUND BOARD [SSH]	500 393 393 393 13,250 556 750 7,410 7,410 500 382 398 1,072 -5,166 -855 -943 2,474 102 -352 246 259 -142 1,000 1,000 1,000 1,000 4,700 4,700 4,700 4,700 -115 -117 -160 -453 -296 22,500 20,853	53,360 53,360 53,360 334,700 30,737 30,182 220,665 220,665 220,665 382,207 381,707 381,325 790,175 789,103 794,268 795,124 796,067 219,126 322,756 323,107 697 322,862 32,965 32,965 31,965 31,965 31,965 31,965 31,965 44,2624 442,741 442,899 443,352 22,500 232,853	10.783 10.783 10.783 7.802 21.955 21.558 36.356 36.356 36.356 8.983 8.97 9.029 9.039 9.05 6.149 8.733 6.422 6.422 6.422 6.422 6.422 6.422 6.227 6.227 6.227 6.227 1.319 8.034 8.044 8.052 10 21.633
16 Dec 2021 - 16 Dec 2021 17 Dec 2021 - 17 Dec 2021 18 Dec 2021 - 19 Dec 2021 19 Dec 2021 - 19 Dec 2021 19 Dec 2021 - 19 Dec 2021 10 Dec 2021 - 10 Dec 2021 11 Dec 2021 - 10 Dec 2021 12 Dec 2021 - 15 Dec 2021 13 Dec 2021 - 15 Dec 2021 14 Dec 2021 - 15 Dec 2021 15 Dec 2021 - 15 Dec 2021 16 Dec 2021 - 15 Dec 2021 17 Dec 2021 - 15 Dec 2021 18 Dec 2021 - 15 Dec 2021 19 Dec 2021 - 10 Dec 2021 19 Dec 2021 - 10 Dec 2021 10 Dec 2021 - 10 Dec 2021	HOHUP HUBLINE ICAP ICAP IFCAMSC IFCAMSC IFFCAMSC IGBREIT IGBREIT IGBREIT IHH IHH IHH IHH INARI INARI INARI INIX INIX INIX INIX INIX INIX INIX IN	OMESTI HOLDINGS BERHAD [SSH] OMESTI BERHAD [SSH] BILLION POWER SDN. BHD. [SSH] BILLION POWER SDN. BHD. [SSH] BILLION POWER SDN. BHD. [SSH] CITY OF LONDON INVESTMENT MANAGEMENT COMPANY LIMITED [SSH] MR YONG KIAN KEONG [SSH] YONG KIAN KEONG [SSH] YONG KIAN KEONG [SSH] WENDOYEES PROVIDENT FUND BOARD ("EPF BOARD") [SSH] EMPLOYEES PROVIDENT FUND BOARD ("EPF BOARD") [SSH] EMPLOYEES PROVIDENT FUND BOARD ("EPF BOARD") [SSH] EMPLOYEES PROVIDENT FUND BOARD [SSH] KUMPULAN WANG PERSARAAN (DIPERBADANKAN) [SSH] MR ZHANG YANG [SSH] MR ZHANG YANG [ISKH] MR ZHANG YANG [ISKH] MR ZHANG YANG [ISKH] MR ZHANG YANG [ISKH] MR ZHANG YANG [SSH] MR ZHANG YANG [SSH] MR ZHANG YANG [DIR/CEO] DATO' ZHANG LI [DIR/CEO] DATO' ZHANG LI [DIR/CEO] EMPLOYEES PROVIDENT FUND BOARD [SSH] EMPLOYEES PROVIDENT FUND BOARD [SSH] EMPLOYES PROVIDENT FUND BOARD [SSH] EMPLOYEES PROVIDENT FUND BOARD [SSH] AND PROVIDENT FUND BOARD [SSH] EMPLOYEES PROVIDENT FUND BOARD [SSH] EMPLOYEES PROVIDENT FUND BOARD [SSH] AND PROVIDENT FUND BOARD [SSH] EMPLOYEES PROVIDENT FUND BOARD [SSH] AND PROVIDENT FUND BOARD [SSH] EMPLOYEES PROVIDENT FUND BOARD [SSH] EMPLO	500 393 393 393 13,250 556 750 7,410 500 382 398 1,072 -5,166 -855 -943 2,474 102 -352 246 259 -142 1,000 1,000 1,000 1,000 4,700 4,700 4,700 4,700 4,700 4,700 -115 -117 -160 -453 2,2500 20,853 20,853 -250,000	53,360 53,360 53,360 334,700 30,737 30,182 220,665 220,665 382,207 381,207 381,325 790,175 789,103 794,268 795,124 796,067 219,126 322,756 322,862 32,965 32,965 32,965 32,965 31,965 31,965 31,965 31,965 31,965 444,244 442,741 442,849 443,352 22,500 232,853 232,853 2469,862	10.783 10.783 7.802 21.955 21.558 36.356 36.356 36.356 10.701 10.687 9.029 9.039 9.05 6.149 8.732 6.422 6.422 6.422 6.422 6.422 6.422 6.422 6.422 6.422 1.319 8.039 8.041 8.052 10 21.633 5.0683

Notice Period is 12 De Effective Change Date	Stock Name	Buyer/ Seller Name [Classification]	Bought / (Sold)	No. of Sha Trade	
Enective change bate	Stock Hame	buyen sener nume tensamenton	['000] Total	Total	% Held
09 Dec 2021 - 09 Dec 2021 13 Dec 2021 - 14 Dec 2021	KENANGA KFIMA	TAN SRI DATO' PADUKA TENGKU NOOR ZAKIAH BINTI TENGKU ISMAIL [SSH] PUAN ROZANA ZETI BINTI BASIR [DIR/CEO]	100	101,070	13.857
13 Dec 2021 - 14 Dec 2021	KFIMA	DATIN ROZILAWATI BINTI HAJI BASIR [DIR/CEO]	12	170,030	60.245
13 Dec 2021 - 14 Dec 2021 13 Dec 2021 - 14 Dec 2021	KFIMA	PUAN ROZANA ZETI BINTI BASIR [SSH] DR ROSHAYATI BINTI BASIR [SSH]	12	170,030 170,030	60.245
13 Dec 2021 - 14 Dec 2021 14 Dec 2021 - 16 Dec 2021	KFIMA KKB	BHR ENTERPRISE SDN BHD [SSH] DATO SRI KHO KAK BENG [DIR/CEO]	12 146	149,815 117,184	53.082 45.457
14 Dec 2021 - 16 Dec 2021	ККВ	DATO SRI KHO KAK BENG [SSH]	146	116,696	45.267
14 Dec 2021 - 16 Dec 2021 14 Dec 2021 - 16 Dec 2021	ккв ккв	MADAM KHO POH LIN [DIR/CEO] MR KHO POK TONG [DIR/CEO]	146 146	112,918 112,495	43.802 43.637
14 Dec 2021 - 16 Dec 2021	KKB	MR KHO POK TONG [SSH]	146	112,495	43.637
14 Dec 2021 - 16 Dec 2021 14 Dec 2021 - 16 Dec 2021	ККВ	MADAM KHO POH LIN [SSH] DATIN SRI LIEW MOI FAH [SSH]	146	112,318 111,996	43.569 43.444
14 Dec 2021 - 16 Dec 2021 14 Dec 2021 - 16 Dec 2021	KKB KKB	MADAM KHO POH JOO [SSH] KHO KAK BENG HOLDING COMPANY SDN. BHD. [SSH]	146	111,892 111,700	43.404 43.329
09 Dec 2021 - 13 Dec 2021	ККВ	DATO SRI KHO KAK BENG [DIR/CEO]	162	117,039	45.4
09 Dec 2021 - 13 Dec 2021 09 Dec 2021 - 13 Dec 2021	KKB	DATO SRI KHO KAK BENG [SSH] MADAM KHO POH LIN [DIR/CEO]	162 162	116,551	45.211 43.746
09 Dec 2021 - 13 Dec 2021	KKB	MR KHO POK TONG [SSH]	162	112,349	43.581
09 Dec 2021 - 13 Dec 2021 09 Dec 2021 - 13 Dec 2021	ККВ	MR KHO POK TONG [DIR/CEO] MADAM KHO POH LIN [SSH]	162 162	112,349 112,173	43.581 43.513
09 Dec 2021 - 13 Dec 2021 09 Dec 2021 - 13 Dec 2021	ккв ккв	DATIN SRI LIEW MOI FAH [SSH] MADAM KHO POH JOO [SSH]	162 162	111,850 111,746	43.388 43.348
09 Dec 2021 - 13 Dec 2021	ККВ	KHO KAK BENG HOLDING COMPANY SDN. BHD. [SSH]	162	111,554	43.273
09 Dec 2021 - 09 Dec 2021 09 Dec 2021 - 09 Dec 2021	KLCC	EMPLOYEES PROVIDENT FUND BOARD [SSH] EMPLOYEES PROVIDENT FUND BOARD [SSH]	4	179,548 179,548	9.945
14 Dec 2021 - 16 Dec 2021 14 Dec 2021 - 16 Dec 2021	KLK KLK	TAN SRI DATO' SERI LEE OI HIAN [DIR/CEO] TAN SRI DATO' SERI LEE OI HIAN [SSH]	249	514,333 514,333	47.717 47.717
14 Dec 2021 - 16 Dec 2021	KLK	DATO' LEE HAU HIAN [DIR/CEO]	249	514,251	47.709
14 Dec 2021 - 16 Dec 2021 14 Dec 2021 - 16 Dec 2021	KLK KLK	GRATEFUL BLESSINGS INC. [SSH] DI-YI SDN. BHD. [SSH]	249 249	514,167 514,167	47.701 47.701
14 Dec 2021 - 16 Dec 2021	KLK	HIGH QUEST HOLDINGS SDN BHD [SSH]	249	514,167	47.701
14 Dec 2021 - 16 Dec 2021 14 Dec 2021 - 16 Dec 2021	KLK KLK	HIGH QUEST ANSTALT [SSH] CUBIC CRYSTAL CORPORATION [SSH]	249 249	514,167 514,167	47.701 47.701
14 Dec 2021 - 16 Dec 2021	KLK	GRATEFUL BLESSINGS FOUNDATION [SSH]	249	514,167	47.701
14 Dec 2021 - 16 Dec 2021 14 Dec 2021 - 16 Dec 2021	KLK	WAN HIN INVESTMENTS SDN. BERHAD [SSH] BATU KAWAN BERHAD [SSH]	249	514,145 513,689	47.699 47.657
14 Dec 2021 - 16 Dec 2021 13 Dec 2021 - 13 Dec 2021	KLK KLK	ARUSHA ENTERPRISE SDN. BHD. [SSH] EMPLOYEES PROVIDENT FUND BOARD [SSH]	249 -33	513,689 155,742	47.657 14.449
09 Dec 2021 - 10 Dec 2021	KLK	TAN SRI DATO' SERI LEE OI HIAN [DIR/CEO]	122	514,084	47.694
09 Dec 2021 - 10 Dec 2021 09 Dec 2021 - 10 Dec 2021	KLK	TAN SRI DATO' SERI LEE OI HIAN [SSH] DATO' LEE HAU HIAN [SSH]	122	514,084	47.694 47.686
09 Dec 2021 - 10 Dec 2021	KLK	DATO' LEE HAU HIAN [DIR/CEO] GRATEFUL BLESSINGS INC. [SSH]	122	514,002	47.686
09 Dec 2021 - 10 Dec 2021 09 Dec 2021 - 10 Dec 2021	KLK	CUBIC CRYSTAL CORPORATION [SSH]	122	513,918 513,918	47.678 47.678
09 Dec 2021 - 10 Dec 2021 09 Dec 2021 - 10 Dec 2021	KLK KLK	HIGH QUEST HOLDINGS SDN BHD [SSH] DI-YI SDN BHD [SSH]	122	513,918 513,918	47.678 47.678
09 Dec 2021 - 10 Dec 2021	KLK	HIGH QUEST ANSTALT [SSH]	122	513,918	47.678
09 Dec 2021 - 10 Dec 2021 09 Dec 2021 - 10 Dec 2021	KLK	GRATEFUL BLESSINGS FOUNDATION [SSH] WAN HIN INVESTMENTS SDN BERHAD [SSH]	122	513,918 513,895	47.678 47.676
09 Dec 2021 - 10 Dec 2021	KLK	ARUSHA ENTERPRISE SDN. BHD. [SSH] BATU KAWAN BERHAD [SSH]	122	513,440	47.634
09 Dec 2021 - 10 Dec 2021 17 Dec 2021 - 17 Dec 2021	KLK	DATO TUNKU YAACOB KHYRA [DIR/CEO]	122 346,752	513,440 346,752	9.957
17 Dec 2021 - 17 Dec 2021 09 Dec 2021 - 09 Dec 2021	KNM	DATO TUNKU YAACOB KHYRA [SSH] MR ROY HO YEW KEE [DIR/CEO]	346,752 100	346,752 1,000	9.957 0.173
14 Dec 2021 - 14 Dec 2021	KOSSAN	EMPLOYEES PROVIDENT FUND BOARD [SSH]	496	209,861	8.225
14 Dec 2021 - 14 Dec 2021 14 Dec 2021 - 14 Dec 2021	KOSSAN	TAN SRI DATO' LIM KUANG SIA [DIR/CEO] TAN SRI DATO' LIM KUANG SIA [SSH]	500	1,209,981	47.42 47.42
13 Dec 2021 - 13 Dec 2021	KOSSAN	MR LIM KUANG WANG [SSH]	60	1,201,755	47.098
13 Dec 2021 - 13 Dec 2021 13 Dec 2021 - 13 Dec 2021	KOSSAN	MR LIM LENG BUNG [DIR/CEO] MR LIM LENG BUNG [SSH]	200	1,201,334 1,201,334	47.082 47.082
10 Dec 2021 - 10 Dec 2021 10 Dec 2021 - 10 Dec 2021	KOSSAN	EMPLOYEES PROVIDENT FUND BOARD [SSH] TAN SRI DATO' LIM KUANG SIA [DIR/CEO]	408 500	209,365 1,209,481	8.205 47.4
10 Dec 2021 - 10 Dec 2021	KOSSAN	TAN SRI DATO' LIM KUANG SIA [SSH]	500	1,209,481	47.4
10 Dec 2021 - 10 Dec 2021 10 Dec 2021 - 10 Dec 2021	KOSSAN	MR LIM KUANG WANG [SSH] DATO' DR IR. TS. MOHD ABDUL KARIM BIN ABDULLAH [SSH]	-344	1,201,695 82,304	47.096 15.163
10 Dec 2021 - 10 Dec 2021	KPOWER KPOWER	DATO' DR IR. TS. MOHD ABDUL KARIM BIN ABDULLAH [DIR/CEO] CIK SARAH AZREEN BINTI ABDUL SAMAT [SSH]	-344 -1,750	82,304 44,500	15.163
02 Dec 2021 - 02 Dec 2021 02 Dec 2021 - 02 Dec 2021	KPOWER	GRAND DEAL VISION SDN. BHD [SSH]	-1,750	44,500	8.198 8.198
02 Dec 2021 - 02 Dec 2021 15 Dec 2021 - 15 Dec 2021	KPOWER KSSC	CIK SARAH AZREEN BINTI ABDUL SAMAT [DIR/CEO] KOH SENG LEE [SSH]	-1,750 263	44,500 19,407	8.198 16.846
15 Dec 2021 - 15 Dec 2021	KSSC	KOH SENG LEE [DIR/CEO]	263	19,407	16.846
15 Dec 2021 - 15 Dec 2021 15 Dec 2021 - 15 Dec 2021	KSSC KSSC	MR YAP CHEE KHENG [SSH] MR YAP CHEE KHENG [DIR/CEO]	148	8,558 8,558	7.429 7.429
15 Dec 2021 - 15 Dec 2021 14 Dec 2021 - 14 Dec 2021	KSSC KSSC	DR LIM PANG KIAM [SSH] DR LIM PANG KIAM [SSH]	17	6,338 6,321	5.502 5.487
13 Dec 2021 - 14 Dec 2021	KSSC	MR YAP CHEE KHENG [SSH]	94	8,410	7.3
13 Dec 2021 - 14 Dec 2021 10 Dec 2021 - 10 Dec 2021	KSSC	MR YAP CHEE KHENG [DIR/CEO] KOH SENG LEE [SSH]	94	8,410 19,144	7.3 16.618
10 Dec 2021 - 10 Dec 2021	KSSC	KOH SENG LEE [DIR/CEO]	11	19,144	16.618
13 Dec 2021 - 13 Dec 2021 13 Dec 2021 - 13 Dec 2021	LAMBO LAMBO	UBS AG LONDON [SSH] UBS GROUP AG [SSH]	10,607	82,672 82,672	5.658 5.658
13 Dec 2021 - 13 Dec 2021 09 Dec 2021 - 09 Dec 2021	LAMBO LAMBO	UBS AG [SSH] UBS AG [SSH]	10,607 5,500	82,672 72,065	5.658 5.255
09 Dec 2021 - 09 Dec 2021	LAMBO	UBS AG LONDON [SSH]	5,500	72,065	5.255
09 Dec 2021 - 09 Dec 2021 14 Dec 2021 - 16 Dec 2021	LAMBO LBS	UBS GROUP AG [SSH] DATUK LIM TONG LEE [DIR/CEO]	5,500 422	72,065 422	5.255 0.02
13 Dec 2021 - 13 Dec 2021	LBS	DATO' LIM HAN BOON [DIR/CEO]	50	50	0.003
08 Dec 2021 - 08 Dec 2021 14 Dec 2021 - 14 Dec 2021	LITRAK	EMPLOYEES PROVIDENT FUND BOARD [SSH] DATO TAN KOK [SSH]	-41 -10	30,396 110,559	5.704 77.252
14 Dec 2021 - 14 Dec 2021 14 Dec 2021 - 14 Dec 2021	LTKM	DATO TAN KOK [DIR/CEO] DATIN LIM HOOI TIN [SSH]	-10 -10	110,559 107,701	77.252 75.255
14 Dec 2021 - 14 Dec 2021	LTKM	DATIN LIM HOOI TIN [DIR/CEO]	-10	107,701	75.255
14 Dec 2021 - 14 Dec 2021 13 Dec 2021 - 13 Dec 2021	LTKM	MISS TAN CHEE HUEY [DIR/CEO] MR TANG YING SEE [DIR/CEO]	-10 39	4,520 448,219	3.158 41.899
13 Dec 2021 - 13 Dec 2021	LUXCHEM	MADAM CHIN SONG MOOI [DIR/CEO]	39	448,219	41.899
13 Dec 2021 - 13 Dec 2021 13 Dec 2021 - 13 Dec 2021	LUXCHEM	MADAM CHIN SONG MOOI [SSH] MR TANG YING SEE [SSH]	39	433,004 433,004	40.477
46.0	LYC	LIM YIN CHOW [SSH]	173	66,733	14.366 14.329
16 Dec 2021 - 16 Dec 2021	MAG	LIM YIN CHOW [SSH] MR NG MIN LIN [DIR/CEO]	740	66,560 84,321	14.329 23.949
16 Dec 2021 - 16 Dec 2021 13 Dec 2021 - 13 Dec 2021 13 Dec 2021 - 13 Dec 2021		MR NG MIN LIN [SSH]	2,350	351,729	24.975
13 Dec 2021 - 13 Dec 2021	MAG MAG	MR NG MIN LIN [DIR/CEO]	_		24.975
13 Dec 2021 - 13 Dec 2021 13 Dec 2021 - 13 Dec 2021 13 Dec 2021 - 13 Dec 2021 13 Dec 2021 - 13 Dec 2021 14 Dec 2021 - 14 Dec 2021	MAG MALAKOF	MR NG MIN LIN [DIR/CEO] EMPLOYEES PROVIDENT FUND BOARD [SSH]	2,350 -155	351,729 608,688	24.975 12.455
13 Dec 2021 - 13 Dec 2021 13 Dec 2021 - 13 Dec 2021 13 Dec 2021 - 13 Dec 2021 13 Dec 2021 - 13 Dec 2021	MAG	MR NG MIN LIN [DIR/CEO]	2,350	351,729	
13 Dec 2021 - 13 Dec 2021 13 Dec 2021 - 13 Dec 2021 13 Dec 2021 - 13 Dec 2021 13 Dec 2021 - 13 Dec 2021 14 Dec 2021 - 14 Dec 2021 13 Dec 2021 - 14 Dec 2021	MAG MALAKOF MALAKOF	MR NG MIN LIN [DIR/CEO] EMPLOYEES PROVIDENT FUND BOARD [SSH] EMPLOYEES PROVIDENT FUND BOARD [SSH]	2,350 -155 -170	351,729 608,688 608,843	12.455 12.458

Notice Period is 12 De	cember - 18 I	December 2021			
Effective Change Date	Stock Name	Buyer/ Seller Name [Classification]	Bought / (Sold) ['000]	No. of Sha Trade	
09 Dec 2021 - 10 Dec 2021	MALTON	TAN SRI LIM SIEW CHOON [SSH]	Total	Total 227,840	% Held 43.14
09 Dec 2021 - 10 Dec 2021	MALTON	TAN SRI LIM SIEW CHOON [DIR/CEO]	348	227,840	43.14
14 Dec 2021 - 14 Dec 2021 13 Dec 2021 - 13 Dec 2021	MATRIX MATRIX	EMPLOYEES PROVIDENT FUND BOARD [SSH] EMPLOYEES PROVIDENT FUND BOARD [SSH]	-201 -208	78,456 78,657	9.405 9.429
10 Dec 2021 - 10 Dec 2021	MATRIX	EMPLOYEES PROVIDENT FUND BOARD [SSH]	-401	78,865	9.454
09 Dec 2021 - 09 Dec 2021 08 Dec 2021 - 08 Dec 2021	MATRIX MATRIX	EMPLOYEES PROVIDENT FUND BOARD [SSH] EMPLOYEES PROVIDENT FUND BOARD [SSH]	-364 -428	79,265 79,630	9.502 9.545
10 Dec 2021 - 10 Dec 2021 10 Dec 2021 - 10 Dec 2021	MAYBANK MAYBANK	YAYASAN PELABURAN BUMIPUTRA ("YPB") [SSH] PERMODALAN NASIONAL BERHAD [SSH]	-900 -900	841,663 841,663	7.086 7.086
09 Dec 2021 - 09 Dec 2021	MAYBANK	EMPLOYEES PROVIDENT FUND BOARD [SSH]	-1,500	1,680,163	14.145
09 Dec 2021 - 09 Dec 2021 09 Dec 2021 - 09 Dec 2021	MAYBANK MAYBANK	PERMODALAN NASIONAL BERHAD [SSH] YAYASAN PELABURAN BUMIPUTRA ("YPB") [SSH]	-926 -926	842,563 842,563	7.093 7.093
08 Dec 2021 - 08 Dec 2021	MAYBANK	EMPLOYEES PROVIDENT FUND BOARD [SSH]	-1,500	1,681,663	14.157
13 Dec 2021 - 13 Dec 2021 13 Dec 2021 - 13 Dec 2021	MEGASUN MEGASUN	DATO' SRI LIANG CHEE FONG [DIR/CEO] DATO' SRI LIANG CHEE FONG [SSH]	600	111,377	19.643 19.643
13 Dec 2021 - 13 Dec 2021 13 Dec 2021 - 13 Dec 2021	MEGASUN MEGASUN	DATO' YOW MOOI SIN [DIR/CEO] DATO' YOW MOOI SIN [SSH]	400	76,840 76,840	13.552 13.552
16 Dec 2021 - 16 Dec 2021	MERIDIAN	DATO TIONG KWING HEE [SSH]	-350	40,822	5.418
09 Dec 2021 - 13 Dec 2021 09 Dec 2021 - 13 Dec 2021	MERIDIAN MERIDIAN	ICONWORLD RESOURCES SDN. BHD. [SSH] PERMAJU INDUSTRIES BERHAD [SSH]	24,834 24,834	154,834 154,834	20.549
10 Dec 2021 - 10 Dec 2021	MERIDIAN	CREDIT SUISSE AG [SSH]	3,000	40,030	5.313
10 Dec 2021 - 10 Dec 2021 10 Dec 2021 - 10 Dec 2021	MERIDIAN MERIDIAN	CREDIT SUISSE GROUP AG [SSH] DATO TIONG KWING HEE [SSH]	-3,000	40,030 41,172	5.313 5.464
14 Dec 2021 - 14 Dec 2021 10 Dec 2021 - 10 Dec 2021	MGRC MHB	PIXELVEST SDN BHD [SSH] CITIGROUP NOMINEES (TEMPATAN) SDN BHD URUSHARTA JAMAAH SDN BHD	100	10,066 82,787	8.104 5.174
15 Dec 2021 - 15 Dec 2021	MINETEC	(1)-IC [SSH] MR CHOY SEN @ CHIN KIM SANG [DIR/CEO]	751	176,505	15.147
15 Dec 2021 - 15 Dec 2021	MINETEC	MR CHOY SEN @ CHIN KIM SANG [SSH]	751	176,505	15.147
14 Dec 2021 - 14 Dec 2021 14 Dec 2021 - 14 Dec 2021	MINETEC	MR CHOY SEN @ CHIN KIM SANG [DIR/CEO] MR CHOY SEN @ CHIN KIM SANG [SSH]	200	175,753 175,753	15.082 15.082
16 Dec 2021 - 16 Dec 2021	MISC	KUMPULAN WANG PERSARAAN (DIPERBADANKAN) (KWAP) [SSH]	-80	228,925	5.12
14 Dec 2021 - 14 Dec 2021 13 Dec 2021 - 13 Dec 2021	MISC	EMPLOYEES PROVIDENT FUND BOARD [SSH] EMPLOYEES PROVIDENT FUND BOARD [SSH]	776 121	538,948 538,172	12.07 12.06
10 Dec 2021 - 10 Dec 2021	MISC	EMPLOYEES PROVIDENT FUND BOARD [SSH]	500	538,051	12.05
08 Dec 2021 - 08 Dec 2021 14 Dec 2021 - 14 Dec 2021	MISC MPSOL	EMPLOYEES PROVIDENT FUND BOARD [SSH] MR CHIN WING WAH [SSH]	316 185	537,551 136,971	12.04 61.463
14 Dec 2021 - 14 Dec 2021 15 Dec 2021 - 15 Dec 2021	MPSOL MRCB	MR CHIN WING WAH (DIR/CEO) LEMBAGA TABUNG HAJI [SSH]	185 -300	136,971 259,698	61.463 5.813
15 Dec 2021 - 15 Dec 2021 15 Dec 2021 - 15 Dec 2021	MRDIY	MR BRAHMAL A/L VASUDEVAN [DIR/CEO]	200	2,000	0.032
15 Dec 2021 - 15 Dec 2021 13 Dec 2021 - 13 Dec 2021	MSNIAGA MSNIAGA	SHAPADU CAPITAL SDN. BHD. [SSH] SHAPADU CAPITAL SDN. BHD. [SSH]	0.9	15,131 15,002	25.05 24.838
09 Dec 2021 - 09 Dec 2021	MSNIAGA	SHAPADU CAPITAL SDN. BHD. [SSH]	10	15,002	24.836
14 Dec 2021 - 16 Dec 2021 14 Dec 2021 - 16 Dec 2021	MUDA	TAN SRI LIM GUAN TEIK [DIR/CEO] DATUK WIRA LIM CHIUN CHEONG (SSH)	155 155	129,172 129,172	42.344 42.345
14 Dec 2021 - 16 Dec 2021	MUDA	PUAN SRI TEOW SOOK INN @ TEO AH KIANG [SSH]	155	129,172	42.344
14 Dec 2021 - 16 Dec 2021 14 Dec 2021 - 16 Dec 2021	MUDA	DATUK WIRA LIM CHIUN CHEONG [DIR/CEO] TAN SRI LIM GUAN TEIK [SSH]	155 155	129,172 129,172	42.345 42.344
14 Dec 2021 - 16 Dec 2021	MUDA	MISS LIM YEN WEE [DIR/CEO]	135	119,560	39.194
14 Dec 2021 - 16 Dec 2021 14 Dec 2021 - 16 Dec 2021	MUDA	MISS LIM YEN WEE [SSH] DATIN CHEONG KOON HOOI [SSH]	135	119,560 118,869	39.194 38.967
14 Dec 2021 - 16 Dec 2021	MUDA	MADAM SIN POAY SIM [SSH]	135	118,437	38.826
14 Dec 2021 - 16 Dec 2021 14 Dec 2021 - 16 Dec 2021	MUDA	MISS LIM SIEW LING [DIR/CEO] MISS LIM SIEW LING [SSH]	135	118,437 118,437	38.825 38.825
14 Dec 2021 - 16 Dec 2021 14 Dec 2021 - 16 Dec 2021	MUDA	DATO' AZAMAN ABU BAKAR [SSH] DATO' AZAMAN ABU BAKAR [DIR/CEO]	135	115,680 115,680	37.922 37.922
14 Dec 2021 - 16 Dec 2021	MUDA	HARTABAN HOLDINGS SDN BHD [SSH]	135	114,869	37.656
09 Dec 2021 - 13 Dec 2021 09 Dec 2021 - 13 Dec 2021	MUDA	DATUK WIRA LIM CHIUN CHEONG [DIR/CEO] DATUK WIRA LIM CHIUN CHEONG [SSH]	68	129,017 129,017	42.294 42.294
09 Dec 2021 - 13 Dec 2021	MUDA	TAN SRI LIM GUAN TEIK [SSH]	68	129,017	42.293
09 Dec 2021 - 13 Dec 2021 09 Dec 2021 - 13 Dec 2021	MUDA	PUAN SRI TEOW SOOK INN @ TEO AH KIANG [SSH] TAN SRI LIM GUAN TEIK [DIR/CEO]	68	129,017 129,017	42.293 42.293
09 Dec 2021 - 13 Dec 2021	MUDA	MISS LIM YEN WEE [DIR/CEO]	68	119,425	39.149
09 Dec 2021 - 13 Dec 2021 09 Dec 2021 - 13 Dec 2021	MUDA	MISS LIM YEN WEE [SSH] DATIN CHEONG KOON HOOI [SSH]	68	119,425	39.149 38.923
09 Dec 2021 - 13 Dec 2021	MUDA	MISS LIM SIEW LING [DIR/CEO]	68	118,302	38.781
09 Dec 2021 - 13 Dec 2021 09 Dec 2021 - 13 Dec 2021	MUDA	MISS LIM SIEW LING [SSH] MADAM SIN POAY SIM [SSH]	68	118,302 118,302	38.781 38.781
09 Dec 2021 - 13 Dec 2021 09 Dec 2021 - 13 Dec 2021	MUDA	DATO: AZAMAN ABU BAKAR [DIR/CEO]	68 68	115,545	37.878
09 Dec 2021 - 13 Dec 2021	MUDA	DATO' AZAMAN ABU BAKAR [SSH] HARTABAN HOLDINGS SDN BHD [SSH]	68	115,545 114,734	37.878 37.612
16 Dec 2021 - 16 Dec 2021 15 Dec 2021 - 15 Dec 2021	MYEG MYEG	KUMPULAN WANG PERSARAAN (DIPERBADANKAN) [SSH] KUMPULAN WANG PERSARAAN (DIPERBADANKAN) [SSH]	-811 -1,000	507,491 508,302	6.861 6.872
14 Dec 2021 - 14 Dec 2021	MYEG	KUMPULAN WANG PERSARAAN (DIPERBADANKAN) [SSH]	-700	509,302	6.884
14 Dec 2021 - 14 Dec 2021 14 Dec 2021 - 14 Dec 2021	MYEG MYEG	MR WONG THEAN SOON [DIR/CEO] MR WONG THEAN SOON [SSH]	2,000	2,327,033	31.452 31.452
14 Dec 2021 - 14 Dec 2021	MYEG	ASIA INTERNET HOLDINGS SDN. BHD. [SSH]	-27,000	1,432,974	19.368
13 Dec 2021 - 13 Dec 2021 13 Dec 2021 - 13 Dec 2021	MYEG MYEG	KUMPULAN WANG PERSARAAN (DIPERBADANKAN) [SSH] MR WONG THEAN SOON [SSH]	-1,000 219	510,002 2,325,033	6.893 31.417
13 Dec 2021 - 13 Dec 2021 13 Dec 2021 - 13 Dec 2021	MYEG MYEG	MR WONG THEAN SOON [DIR/CEO] ASIA INTERNET HOLDINGS SDN. BHD. [SSH]	219	2,325,033 1,459,974	31.417 19.728
13 Dec 2021 - 13 Dec 2021 10 Dec 2021 - 10 Dec 2021	NESTCON	ASIA INTERNET HOLDINGS SUN, BHD. [SSH] MADAM HII PICK HUNG [SSH]	50	64,846	10.072
10 Dec 2021 - 10 Dec 2021 10 Dec 2021 - 10 Dec 2021	NESTCON NESTCON	MR ONG YONG CHUAN [DIR/CEO] MR ONG YONG CHUAN [SSH]	50	64,846 64,846	10.072 10.072
14 Dec 2021 - 14 Dec 2021	NESTLE	EMPLOYEES PROVIDENT FUND BOARD [SSH]	95	22,306	9.512
13 Dec 2021 - 13 Dec 2021 10 Dec 2021 - 10 Dec 2021	NESTLE NESTLE	EMPLOYEES PROVIDENT FUND BOARD [SSH] EMPLOYEES PROVIDENT FUND BOARD [SSH]	38 14	22,212 22,169	9.472 9.454
09 Dec 2021 - 09 Dec 2021	NESTLE	EMPLOYEES PROVIDENT FUND BOARD [SSH]	34	22,155	9.448
08 Dec 2021 - 08 Dec 2021 09 Dec 2021 - 13 Dec 2021	NESTLE NEXGRAM	EMPLOYEES PROVIDENT FUND BOARD [SSH] OZURA FIRSTLOGIX SDN BHD [SSH]	-1,270	22,120 452,911	9.433 10.26
13 Dec 2021 - 13 Dec 2021	NGGB	MR TEH CHAU CHIN [DIR/CEO]	300	300	0.04
28 Oct 2021 - 28 Oct 2021 28 Oct 2021 - 28 Oct 2021	NOTION	MR CHOO WING ONN [DIR/CEO] MR CHOO WING ONN [SSH]	-8,500 -8,500	34,022 34,022	6.597 6.597
16 Dec 2021 - 16 Dec 2021	OCB	MR CHOY CHENG CHOONG [SSH]	100	7,650	7.438
16 Dec 2021 - 16 Dec 2021 14 Dec 2021 - 14 Dec 2021	OCB OCB	MADAM PATRICIA WOON LAI CHING @ LEE YAH SENG ("PATRICIA WOON") [SSH] MR CHOY CHENG CHOONG [SSH]	131	5,463 7,550	5.311 7.341
09 Dec 2021 - 10 Dec 2021 09 Dec 2021 - 10 Dec 2021	OCNCASH OCNCASH	MISS CHEN LEE CHEW [SSH] MR TAN SIEW CHIN [DIR/CEO]	40	137,569 137,569	52.749 52.749
09 Dec 2021 - 10 Dec 2021 09 Dec 2021 - 10 Dec 2021	OCNCASH	MR TAN SIEW CHIN [DIR/CEO] MR TAN SIEW CHIN [SSH]	40	137,569	52.749
13 Dec 2021 - 13 Dec 2021 13 Dec 2021 - 13 Dec 2021	OFI OFI	DATUK SERI SON CHEN CHUAN [SSH] DATUK SERI SON CHEN CHUAN [DIR/CFO]		107,722	44.884 44.884
13 Dec 2021 - 13 Dec 2021 13 Dec 2021 - 13 Dec 2021	OFI OFI	DATUK SERI SON CHEN CHUAN [DIR/CEO] MR LIM KEAT SEAR [DIR/CEO]	-200	107,722 52,434	44.884 21.848
13 Dec 2021 - 13 Dec 2021 13 Dec 2021 - 13 Dec 2021	OFI OFI	MR LIM KEAT SEAR [SSH] SYARIKAT PERNIAGAAN CHONG MAH SDN BHD [SSH]	-200 -200	52,434 37,742	21.848 15.726
13 Dec 2021 - 13 Dec 2021	OFI	DATUK SON TONG LEONG [DIR/CEO]	200	7,547	3.145
13 Dec 2021 - 14 Dec 2021 13 Dec 2021 - 14 Dec 2021	OVH	MR KENNY RONALD NGALIN [DIR/CEO] MR KENNY RONALD NGALIN [SSH]	-461 -461	86,555 86,555	21.06 21.06
14 Dec 2021 - 14 Dec 2021	PADINI	EMPLOYEES PROVIDENT FUND BOARD [SSH]	19	36,570	5.559
10 Dec 2021 - 10 Dec 2021 13 Dec 2021 - 13 Dec 2021	PADINI PADINI	EMPLOYEES PROVIDENT FUND BOARD [SSH] YONG PANG CHAUN [SSH]	40 73	36,552 300,761	5.556 45.714
13 Dec 2021 - 13 Dec 2021	PADINI	YONG PANG CHAUN [DIR/CEO]	73	300,761	45.714
13 Dec 2021 - 13 Dec 2021	PADINI	CHONG CHIN LIN [DIR/CEO]	73	300,761	45.714

Teacher Month Mo	Effective Change Bar	Stock No.	River/Seller Name (Classification)	Bought / (Sold)	No. of Shares After Trade ['000]	
19.00 19.0	ffective Change Date	Stock Name	Buyer/ Seller Name [Classification]			% Held
1969 1969						45.714 0.013
MORE	0 Dec 2021 - 10 Dec 2021	PADINI	CHONG CHIN LIN [DIR/CEO]	12	300,688	45.703
Separation Sep						45.703 45.703
Separate Propose Pro					_	45.703 0.002
RECORD PROPER DESCRIPTION DESCRIPTION 1	4 Dec 2021 - 14 Dec 2021	PANAMY	EMPLOYEES PROVIDENT FUND BOARD [SSH]	-1	8,141	13.402
MACHINESTED MARCES MARCE						13.405 13.407
						13.41 9.841
Section Sect						9.781
SECURITY CONTENT						9.779 9.771
1966 1967 1966	08 Dec 2021 - 08 Dec 2021	PAVREIT	EMPLOYEES PROVIDENT FUND BOARD [SSH]	251	297,984	9.77
2000 2000				-		15.13 15.11
MERCANDER PROPERTY				-		15.11 15.09
1968 1969						15.09
1989 1989						6.386 6.394
Sec. 2017 19 19 19 19 19 19 19	0 Dec 2021 - 10 Dec 2021	PCHEM	EMPLOYEES PROVIDENT FUND BOARD ("EPF BOARD") [SSH]	-2,370	512,947	6.412
1906 1907						6.441
Dec. 2011-1 Dec. 2011 PRISED METAL ACT DUTING SHOP (PARE ACT) PRISED PRI						5.956
19.00.2201-19.10.00.2011 PRITONO SEMENOYS PROVIDED FOR TANDON (1989) 15 11.466 11						5.962 7.259
19.00 19.0						11.292 11.29
BECAUTION DESCRIPTION						11.26
ABOX 2017-16-10-2017 POTES						11.259 11.257
Dec. 7021-1-100-02-201 FERSIAS DEMONESTE PROMODER FINE DEMONS [SSP] 1	4 Dec 2021 - 14 Dec 2021	PETGAS	EMPLOYEES PROVIDENT FUND BOARD ("EPF BOARD") [SSH]	37	265,115	13.398
19.00.000000000000000000000000000000000						13.396 13.388
19.00 20.00 10.00 20.00 10.0	99 Dec 2021 - 09 Dec 2021	PETGAS	EMPLOYEES PROVIDENT FUND BOARD ("EPF BOARD") [SSH]		264,914	13.388 13.386
Secretary Secr					-	0.598
Sec. 2003 Fisher 2011 PRETICH MOMON CHANNING CHOOL SHIP .1.000				-	-	11.537 11.537
SEAR 22011 FEBRUARDI PARKANDE DATO CICKON YES BROWNESS 20	5 Dec 2021 - 15 Dec 2021	PMBTECH	MADAM CHAN POH CHOO [SSH]	-1,000	24,527	11.538
19.00 20.0					-	16.016 62.51
SPACE 2021 FEDER 2021		POHKONG	DATO CHOON YOKE YING [SSH]	280	255,474	62.25
Sez. 2011 Fide Care Principle Prin					-	62.23
Seeze 2021 Seeze 2021 POINCRONG MARIAM CIOLOGUE (PINICA POINCRO) 200 255,779 1						62.19
April Apri					-	62.18 62.18
33 00.00 2021-1 DOZ. 2021 PP8						62.19 12.58
19	3 Dec 2021 - 13 Dec 2021	PPB	EMPLOYEES PROVIDENT FUND BOARD [SSH]		178,683	12.56
Dec 2021-1-10-02-2021 PAVA MR PLAYMES HE ESSIP						12.559 12.576
5 0 00 00 00 00 00 00 00 00 00 00 00 00						27.381
4 Dec 2021-15 Dec 2021 PURWINELL METHAM KIEN WAI (DISKE) 4 Dec 2021-15 Dec 2021 QL EMPLOYEES PROMOENT FUND BOAMD (SSH) 5 Dec 2021-15 Dec 2021 QL EMPLOYEES PROMOENT FUND BOAMD (SSH) 5 Dec 2021-15 Dec 2021 QL EMPLOYEES PROMOENT FUND BOAMD (SSH) 5 Dec 2021-15 Dec 2021 REBANK 6 DEC 2021-16 DEC 2021 SUBJECT 7 DEC 2021-16 DEC 2021 SUBJECT 8 DEC 2021-16 DEC 20						27.381 5.366
A Dec 2021-1 AD Dec 2021 QL					_	5.496 54.739
3 Dec 2021-13 Dec 2021 QL EMPLOYEES PROVIDENT FUND BOARD [SSH] 500 1.755.405 4 Dec 2021-14 Dec 2021 RIBBANK EMPLOYEES PROVIDENT FUND BOARD [SSH] 501 1.755.405 4 Dec 2021-15 Dec 2021 RIBBANK EMPLOYEES PROVIDENT FUND BOARD [SSH] 621 1.756.405 4 Dec 2021-10 Dec 2021 RIBBANK EMPLOYEES PROVIDENT FUND BOARD [SSH] 622 1.756.405 4 Dec 2021-10 Dec 2021 RIBBANK EMPLOYEES PROVIDENT FUND BOARD [SSH] 1.092 1.756.205 4 Dec 2021-10 Dec 2021 RIBBANK EMPLOYEES PROVIDENT FUND BOARD [SSH] 2,800 10.6555 3 Dec 2021-14 Dec 2021 RIBBANK EMPLOYEES PROVIDENT FUND BOARD [SSH] 2,800 10.6555 3 Dec 2021-14 Dec 2021 RIBBANK EMPLOYEES PROVIDENT FUND BOARD [SSH] 2,800 10.6555 3 Dec 2021-14 Dec 2021 RIBBANK EMPLOYEES PROVIDENT FUND BOARD [SSH] 2,800 10.6555 3 Dec 2021-14 Dec 2021 RIBBANK EMPLOYEES PROVIDENT FUND BOARD [SSH] 2,800 10.6555 3 Dec 2021-14 Dec 2021 RIBBANK EMPLOYEES PROVIDENT FUND BOARD [SSH] 2,800 10.6555 3 Dec 2021-14 Dec 2021 RIBBANK EMPLOYEES PROVIDENT FUND BOARD [SSH] 2,800 20.200 2	4 Dec 2021 - 15 Dec 2021	PWRWELL	MR THAM KIEN WAI [SSH]	-20,000	317,786	54.739
3 Dec 2021-1 10 Dec 2021 BHBBANK BMRLOYEES PROVIDENT FUND BOARD [SSH] 6,21 1,754,905 4,4 dec 2021-1 14 Dec 2021 RL MR THIEN CHET CHAI [SSH] 1,200 106,555 3 dec 2021-1 14 Dec 2021 RL MR THIEN CHET CHAI [SSH] 2,2800 106,555 3 dec 2021-1 14 Dec 2021 RL MR THIEN CHET CHAI [SSH] 2,2800 106,555 3 dec 2021-1 14 Dec 2021 RL MR THIEN CHET CHAI [SSH] 2,2800 106,555 3 dec 2021-1 14 Dec 2021 RL DATO WANH HASSAN BIN MOHD JAMIL [DRIVEO] 2,2800 106,699 3 dec 2021-1 14 Dec 2021 RL DATO WANH HASSAN BIN MOHD JAMIL [DRIVEO] 2,2800 100,699 3 dec 2021-1 14 Dec 2021 RL DATO WANH HASSAN BIN MOHD JAMIL [DRIVEO] 2,2800 100,699 3 dec 2021-1 14 Dec 2021 RL RESERVOIR BINK HOLDINGS SON BEND [SSH] 2,2800 90,200 3 dec 2021-1 13 Dec 2021 RL RESERVOIR BINK HOLDINGS SON BEND [SSH] 2,2800 90,200 3 dec 2021-1 13 Dec 2021 RL RESERVOIR BINK HOLDINGS SON BEND [SSH] 130 210,395 4 dec 2021-1 40 Dec 2021 3 MEDIA 5 PLAJAS SIN IKANDAR GROUP BERHAD [SSH] 130 210,395 4 dec 2021-1 40 Dec 2021 3 MEDIA 5 PLAJAS SIN IKANDAR GROUP BERHAD [SSH] 10,000 162,000 1 dec 2021 3 Dec 2021-1 4 Dec 2021 SAUDEE FOCUS DYNAMICS GROUP BERHAD [SSH] 1,000 152,000 1 dec 2021 3 Dec 2021-1 4 Dec 2021 SAUDEE FOCUS DYNAMICS GROUP BERHAD [SSH] 1,000 152,000 1 dec 2021 3 Dec 2021-1 4 Dec 2021 SAUDEE FOCUS DYNAMICS GROUP BERHAD [SSH] 1,400 152,000 1 dec 2021 3 Dec 2021-1 4 Dec 2021 SAUDEE FOCUS DYNAMICS GROUP BERHAD [SSH] 1,400 152,000 1 dec 2021 3 Dec 2021-1 5 Dec 2021 SCIENTX MR LUM PERG [JIN [DIECCO] 1,819 875,231 5 dec 2021-1 5 Dec 2021 SCIENTX MR LUM PERG [JIN [DIECCO] 1,819 875,231 5 dec 2021-1 5 Dec 2021 SCIENTX MR LUM PERG [JIN [DIECCO] 1,819 873,411 5 dec 2021 SCIENTX MR LUM PERG [JIN [DIECCO] 778 873,411 5 dec 2021 SCIENTX MR LUM PERG [JIN [JIN [JIN [JIN [JIN [JIN [JIN [JIN		_				7.671 7.66
0.000.0021-1-10.0002-2021 RHBBANK		RHBBANK	EMPLOYEES PROVIDENT FUND BOARD [SSH]		_	42.371
4 Oec 2021 1 - 14 Dec 2021 RL NR THEIN CHIET CHAI (DIRCEO) -2,800 106,505 3 1 4 Dec 2021 - 14 Dec 2021 RL DATO WANA HASSAN BIN MOHD JAMIL (SHI) -2,200 106,609 3 3 4 Dec 2021 - 14 Dec 2021 RL DATO WANA HASSAN BIN MOHD JAMIL (DIRCEO) -2,200 106,609 3 3 4 Dec 2021 - 14 Dec 2021 RL MR MAD HAMIN BIN A BUR HASSAN SSHI] -2,200 92,826 3 3 0 2,200 10 10,609 3 3 0 2,200 10 10,609 3 3 0 2,200 10 10,609 3 3 0 2,200 10 10,609 3 3 0 2,200 10 10,609 3 3 0 2,200 10 10,609 3 3 0 2,200 10 10,609 3 3 0 2,200 10 10,609 3 3 0 2,200 10 10,609 3 3 0 2,200 10 10,609 3 3 0 2,200 10 10,609 3 3 0 2,200 10 10,609 3 3 0 2,200 10 10,609 3 3 0 2,200 10 10,609 3 3 4 2,200 10 10,609 3 3 0 1,200 10 10,609 3 3 4 2,200 10 10,600 3 3 3 0 2,200 10 10,600 3 3 3 2,200 10,600 3 3 2						42.359 42.344
4 Dec 2021 - 14 Dec 2021 RL DATO WAN HASSAN BIN MOHD JAMIL (SSH) - 2,800 100,609 3 4 Dec 2021 - 14 Dec 2021 RL MER WAN HASSAN BIN MOHD JAMIL (DIRCEO) - 2,800 100,609 3 4 Dec 2021 - 14 Dec 2021 RL MER WAN HASSAN BIN MOHD JAMIL (DIRCEO) - 2,800 92,000 92,000 3 4 Dec 2021 - 13 Dec 2021 RL RESERVOIR LINK HOLDINGS SON BIND (SSH) - 2,800 92,000 3 5 Dec 2021 - 13 Dec 2021 ROHAS PARKERS THE STAN BIN MAN HAMP SAME (SSH) - 2,800 92,000 3 6 Dec 2021 - 13 Dec 2021 ROHAS PARKERS THE STAN BIN IN KANANG BIN TINK MANSHOR (SSH) 1 330 210,395 4 6 Dec 2021 - 13 Dec 2021 ROHAS PARKERS THE STAN BIN IN KANANG BIN TINK MANSHOR (SSH) 1 330 210,395 4 6 Dec 2021 - 15 Dec 2021 SAPINO MR KOH KOK HOOL (SSH) 1 330 4,535 6 5 Dec 2021 - 15 Dec 2021 SAPINO MR KOH KOK HOOL (SSH) 1 10,000 162,050 1 5 Dec 2021 - 15 Dec 2021 SAUDEE FOCUS DYNAMICS CENTRE SDN. BHOL (SSH) 1 10,000 162,050 1 5 Dec 2021 - 15 Dec 2021 SAUDEE FOCUS DYNAMICS CENTRE SDN. BHOL (SSH) 1 10,000 152,050 1 5 Dec 2021 - 15 Dec 2021 SCIENTX MR LUM PERAG (IN DIRECEO) 1 1,819 875,213 5 5 Dec 2021 - 15 Dec 2021 SCIENTX MR LUM PERAG (IN DIRECEO) 1,819 875,139 5 5 Dec 2021 - 15 Dec 2021 SCIENTX MR LUM PERAG (IN DIRECEO) 1,819 822,497 5 5 Dec 2021 - 15 Dec 2021 SCIENTX MR LUM PERAG (IN DIRECEO) 1,819 822,497 5 5 Dec 2021 - 15 Dec 2021 SCIENTX MR LUM PERAG (IN DIRECEO) 1,819 822,497 5 5 Dec 2021 - 15 Dec 2021 SCIENTX MR LUM PERAG (IN DIRECEO) 1,819 822,497 5 5 Dec 2021 - 10 Dec 2021 SCIENTX MR LUM PERAG (IN DIRECEO) 778 873,411 5 6 Dec 2021 - 10 Dec 2021 SCIENTX MR LUM PERAG (INDIRECEO) 778 873,411 5 6 Dec 2021 - 10 Dec 2021 SCIENTX MR LUM PERAG (INDIRECEO) 778 873,411 5 7 Dec 2021 - 10 Dec 2021 SCIENTX MR LUM PERAG (INDIRECEO) 778 873,411 5 7 Dec 2021 - 10 Dec 2021 SCIENTX MR LUM PERAG (INDIRECEO) 778 873,411 5 7 Dec 2021 - 10 Dec 2021 SCIENTX MR LUM PERAG (INDIRECEO) 778 873,411 5 7 Dec 2021 - 10 Dec 2021 SCIENTX MR LUM PERAG (INDIRECEO) 778 873,411 5 7 Dec 2021 - 10 Dec 2021 SCIENTX MR LUM PERAG (INDIRECEO) 778 873,411 5 7 Dec 2021 - 10 Dec 2021 SCIENTX MR LUM PERAG (INDIRECEO) 778 87						36.687 36.687
A Dec 2021 - 14 Dec 2021 RL MR MAD HAIMI BIN ABU HASSAN (SSH) -2,800 92,826 3					_	34.64
AL DEC 2021 - 14 DEC 2021 RILL RESERVORI LINK HOLDINGS SON BEIN [SSH] -2,200 9,200 3			1			34.64 31.96
10 Dec 2021 - 13 Dec 2021 ROHAS	4 Dec 2021 - 14 Dec 2021	RL	RESERVOIR LINK HOLDINGS SDN BHD [SSH]	-2,800	90,200	31.056
5 Dec 2021 - 16 Dec 2021 SAUDEE FOCUS DYNAMICS CENTRE SDN. BHD. [SSH] 10,000 162,050 1 5 Dec 2021 - 16 Dec 2021 SAUDEE FOCUS DYNAMICS GROUP BERHAD [SSH] 10,000 162,050 1 3 Dec 2021 - 14 Dec 2021 SAUDEE FOCUS DYNAMICS GROUP BERHAD [SSH] 14,000 152,050 1 3 Dec 2021 - 14 Dec 2021 SAUDEE FOCUS DYNAMICS GROUP BERHAD [SSH] 14,000 152,050 1 3 Dec 2021 - 15 Dec 2021 SCIENTX MR LIM PENG JIN [DIR/CEO] 1,1819 875,231 5 3 Dec 2021 - 15 Dec 2021 SCIENTX MR LIM PENG JIN [DIR/CEO] 1,1819 875,231 5 3 Dec 2021 - 15 Dec 2021 SCIENTX MR LIM PENG JIN [SSH] 1,1819 875,231 5 3 Dec 2021 - 15 Dec 2021 SCIENTX MR LIM PENG JIN [SSH] 1,1819 828,497 5 3 Dec 2021 - 15 Dec 2021 SCIENTX MR LIM PENG JIN [SSH] 1,1819 828,497 5 3 Dec 2021 - 15 Dec 2021 SCIENTX MR LIM PENG CHECNG [DIR/CEO] 1,1819 828,497 5 3 Dec 2021 - 15 Dec 2021 SCIENTX MR LIM PENG CHECNG [SSH] 1,1819 82,4388 5 3 Dec 2021 - 15 Dec 2021 SCIENTX MR LIM PENG CHECNG [SSH] 1,1819 82,4388 5 3 Dec 2021 - 15 Dec 2021 SCIENTX MR LIM PENG JIN [DIR/CEO] 778 873,411 5 90 Dec 2021 - 10 Dec 2021 SCIENTX MR LIM PENG JIN [DIR/CEO] 778 873,411 5 90 Dec 2021 - 10 Dec 2021 SCIENTX MR LIM PENG JIN [SSH] 778 873,320 5 90 Dec 2021 - 10 Dec 2021 SCIENTX MR LIM PENG JIN [SSH] 778 873,320 5 90 Dec 2021 - 10 Dec 2021 SCIENTX MR LIM PENG CHECNG [DIR/CEO] 778 873,411 5 90 Dec 2021 - 10 Dec 2021 SCIENTX SCIENTEX BRITISTY SDN BHD [SSH] 778 873,410 5 90 Dec 2021 - 10 Dec 2021 SCIENTX SCIENTEX BRITISTY SDN BHD [SSH] 778 873,410 5 90 Dec 2021 - 10 Dec 2021 SCIENTX SCIENTEX BRITISTY SDN BHD [SSH] 778 873,410 5 90 Dec 2021 - 10 Dec 2021 SCIENTX SCIENTEX BRITISTY SDN BHD [SSH] 778 873,410 5 90 Dec 2021 - 10 Dec 2021 SCIENTX SCIENTEX BRITISTY SDN BHD [SSH] 778 873,410 5 90 Dec 2021 - 10 Dec 2021 SCIENTX SCIENTEX BRITISTY SDN BHD [SSH] 778 873,410 5 90 Dec 2021 - 10 Dec 2021 SCIENTX SCIENTEX BRITISTY SDN BHD [SSH] 778 873,410 5 90 Dec 2021 - 10 Dec 2021 SMP ENC 201 SMP ENC					_	44.513
5 Dec 2021 - 16 Dec 2021 SAUDEE POCUS DYNAMICS GROUP BERHAD [SSH] 10,000 162,050 1 3 Dec 2021 - 14 Dec 2021 SAUDEE FOCUS DYNAMICS CENTRE SON, BHD. [SSH] 14,000 152,050 1 3 Dec 2021 - 15 Dec 2021 SCIENTX MR LIM PENG JIN [DIRYCEO] 1,819 875,231 5 3 Dec 2021 - 15 Dec 2021 SCIENTX MR LIM PENG JIN [DIRYCEO] 1,819 875,231 5 3 Dec 2021 - 15 Dec 2021 SCIENTX MR LIM PENG JIN [DIRYCEO] 1,819 8875,231 5 3 Dec 2021 - 15 Dec 2021 SCIENTX MR LIM PENG CHEONG [DIRYCEO] 1,819 882,479 8 3 Dec 2021 - 15 Dec 2021 SCIENTX MR LIM PENG CHEONG [SSH] 1,819 691,419 4 4 Dec 2021 - 10 Dec 2021 SCIENTX MR LIM PENG JIN [SSH] 78 873,411 5 9 Dec 2021 - 10 Dec 2021 SCIENTX MR LIM PENG JIN [SSH] 778 873,411 5 9 Dec 2021 - 10 Dec 2021 SCIENTX MR LIM PENG JIN [SSH] 778 873,411 5 9 Dec 2021 - 10 Dec 2021 SCIENTX					_	6.231 18.263
30 Dec 2021 - 14 Dec 2021 SCIENTX MR LIM PENG JIN [DIR/CEO] 1,819 875,231 5						18.263
3 Dec 2021 - 15 Dec 2021 SCIENTX MR LIM PENG JIN [DIR/CEO] 1,819 875,231 5 3 Dec 2021 - 15 Dec 2021 SCIENTX MR LIM PENG JIN [SSH] 1,819 875,331 5 3 Dec 2021 - 15 Dec 2021 SCIENTX MR LIM PENG CHEONG [DIR/CEO] 1,819 824,897 5 3 Dec 2021 - 15 Dec 2021 SCIENTX MR LIM PENG CHEONG [SSH] 1,819 821,388 8 3 Dec 2021 - 15 Dec 2021 SCIENTX MR LIM PENG CHEONG [SSH] 1,819 821,388 8 3 Dec 2021 - 15 Dec 2021 SCIENTX MR LIM PENG CHEONG [SSH] 1,819 691,419 4 9 Dec 2021 - 10 Dec 2021 SCIENTX MR LIM PENG CHEONG [SSH] 778 873,411 5 9 Dec 2021 - 10 Dec 2021 SCIENTX MR LIM PENG JIN [DIR/CEO] 778 873,421 5 9 Dec 2021 - 10 Dec 2021 SCIENTX MR LIM PENG JIN [DIR/CEO] 778 873,320 5 9 Dec 2021 - 10 Dec 2021 SCIENTX MR LIM PENG JIN [DIR/CEO] 778 826,677 7 9 Dec 2021 - 10 Dec 2021 SCIENTX MR LIM PENG CHEONG [DIR/CEO] 778 826,677 7 9 Dec 2021 - 10 Dec 2021 SCIENTX MR LIM PENG CHEONG [DIR/CEO] 778 826,677 7 9 Dec 2021 - 10 Dec 2021 SCIENTX MR LIM PENG CHEONG [DIR/CEO] 778 8319,568 5 9 Dec 2021 - 10 Dec 2021 SCIENTX MR LIM PENG CHEONG [DIR/CEO] 778 8319,568 5 19 Dec 2021 - 15 Dec 2021 SCIENTX SCIENTEX MR LIM PENG CHEONG [SSH] 778 699,600 4 10 Dec 2021 - 15 Dec 2021 SCIENTX SCIENTEX SCIENTEX MR LIM PENG CHEONG [SSH] 778 699,600 4 10 Dec 2021 - 15 Dec 2021 SCIENTX SCIENTEX SCIE						19.172 19.172
3 Dec 2021 - 15 Dec 2021 SCIENTX MR LIM PENG CHEONG [DIR/CEO] 1,819 828,497 5 3 Dec 2021 - 15 Dec 2021 SCIENTX MR LIM PENG CHEONG [SH] 1,819 821,388 5 3 Dec 2021 - 15 Dec 2021 SCIENTX MR LIM PENG [JIN [DIR/CEO] 778 873,411 5 99 Dec 2021 - 10 Dec 2021 SCIENTX MR LIM PENG [JIN [DIR/CEO] 778 873,320 5 99 Dec 2021 - 10 Dec 2021 SCIENTX MR LIM PENG [JIN [SSH] 778 873,320 5 99 Dec 2021 - 10 Dec 2021 SCIENTX MR LIM PENG CHEONG [DIR/CEO] 778 819,668 5 99 Dec 2021 - 10 Dec 2021 SCIENTX MR LIM PENG CHEONG [SSH] 778 819,668 5 90 Dec 2021 - 10 Dec 2021 SCIENTX SCIENTX	3 Dec 2021 - 15 Dec 2021	SCIENTX	MR LIM PENG JIN [DIR/CEO]	1,819	875,231	56.431
3 Dec 2021 - 15 Dec 2021 SCIENTX SCIENTX MR LIM PENG JIN [DIR/CEO] 778 873,411 5 9 Dec 2021 - 10 Dec 2021 SCIENTX MR LIM PENG JIN [DIR/CEO] 778 873,320 5 9 Dec 2021 - 10 Dec 2021 SCIENTX MR LIM PENG JIN [SSH] 778 873,320 5 9 Dec 2021 - 10 Dec 2021 SCIENTX MR LIM PENG JIN [SSH] 778 873,320 5 9 Dec 2021 - 10 Dec 2021 SCIENTX MR LIM PENG CHEONG [DIR/CEO] 778 819,568 5 9 Dec 2021 - 10 Dec 2021 SCIENTX MR LIM PENG CHEONG [DIR/CEO] 778 819,568 5 9 Dec 2021 - 10 Dec 2021 SCIENTX MR LIM PENG CHEONG [SSH] 778 819,568 5 9 Dec 2021 - 10 Dec 2021 SCIENTX SCIENTEX INFINITY SDN BHD [SSH] 778 689,600 4 5 Dec 2021 SCIENTX SCIENTEX INFINITY SDN BHD [SSH] 778 689,600 4 6 3 Dec 2021 - 15 Dec 2021 SCIENTX SCIENTEX INFINITY SDN BHD [SSH] 778 689,600 4 6 3 Dec 2021 - 15 Dec 2021 SEM TAN SRI DATO' SERI VINCENT TAN CHEE YIOUN [SSH] 36 500,451 4 1 19 Dec 2021 SEM TAN SRI DATO' SERI VINCENT TAN CHEE YIOUN [SSH] 16 500,425 4 4 Dec 2021 - 10 Dec 2021 SIME EMPLOYEES PROVIDENT FUND BOARD [SSH] 1,000 582,174 8 18 Dec 2021 - 08 Dec 2021 SIME EMPLOYEES PROVIDENT FUND BOARD [SSH] 1,000 582,174 8 18 Dec 2021 - 13 Dec 2021 SIME EMPLOYEES PROVIDENT FUND BOARD [SSH]700 621,292 9 5 Dec 2021 - 15 Dec 2021 SIMEPROP EMPLOYEES PROVIDENT FUND BOARD [SSH] - 300 621,992 9 5 Dec 2021 - 15 Dec 2021 SIMEPROP EMPLOYEES PROVIDENT FUND BOARD [SSH] - 300 621,992 9 5 Dec 2021 - 15 Dec 2021 SIMEPROP EMPLOYEES PROVIDENT FUND BOARD [SSH] - 300 621,992 9 5 Dec 2021 - 15 Dec 2021 SIME DATO DR. WONG RUEN YUAN [SINFERDAD MANN] [SSH] - 300 148,574 9 5 Dec 2021 - 15 Dec 2021 SIME DATO DR. WONG RUEN YUAN [SINFERDAD MANN] [SSH] - 300 148,574 9 5 Dec 2021 - 15 Dec 2021 SIME DATO DR. WONG RUEN YUAN [SINFERDAD MANN] [SSH] - 135 131,156 5 3 Dec 2021 - 15 Dec 2021 SMILE DATO DR. WONG RUEN YUAN [SINFERDAD MANN] [SSH] - 135 130,811 5 3 Dec 2021 - 15 Dec 2021 SMILE DATO DR. WONG RUEN YUAN [SSH] - 135 130,811 5 3 Dec 2021 - 15 Dec 2021 SMILE DATO DR. WONG CHIEN YUE [SIRCEO] - 135 130,811 5 3 Dec 2021 - 15 Dec 2021 SMILE DATO MAND GHEN YUAN [SSH] - 135 130,811 5 3 Dec 2021 - 15 De						56.425 53.418
19 Dec 2021 - 10 Dec 2021 SCIENTX MR LIM PENG JIN [DIR/CEO] 778 873,411 5 90 Dec 2021 - 10 Dec 2021 SCIENTX MR LIM PENG JIN [SSH] 778 873,320 5 90 Dec 2021 - 10 Dec 2021 SCIENTX MR LIM PENG CHEONG [DIR/CEO] 778 826,677 5 826,677 5 8					-	52.959
29 Dec 2021 - 10 Dec 2021 SCIENTX MR LIM PENG CHEONG [DIR/CEO] 778 826,677 5 90 Dec 2021 - 10 Dec 2021 SCIENTX MR LIM PENG CHEONG [SSH] 778 819,568 5 90 Dec 2021 - 10 Dec 2021 SCIENTX SC						44.58 56.313
19 Dec 2021 - 10 Dec 2021 SCIENTX MR LIM PENG CHEONG [SSH] 778 819,568 5 90 Dec 2021 - 10 Dec 2021 SCIENTX Scient					_	56.307 53.3
15 Dec 2021 - 15 Dec 2021 SCOPE-WB MR LIM CHIOW HOO [DIR/CEO] -6,315 14,119 4 13 Dec 2021 - 15 Dec 2021 SEM TAN SRI DATO' SERI VINCENT TAN CHEE YIOUN [SSH] 36 500,461 4 4 4 4 4 6 2021 - 10 Dec 2021 SEM TAN SRI DATO' SERI VINCENT TAN CHEE YIOUN [SSH] 16 500,425 4 4 4 4 6 2021 - 14 4 6 2021 - 14 5 6 2021 SIME EMPLOYEES PROVIDENT FUND BOARD [SSH] 1,000 582,174 8 8 6 6 6 2021 - 14 6 6 2021 SIME EMPLOYEES PROVIDENT FUND BOARD [SSH] 1,000 582,174 8 6 6 6 6 2021 SIME EMPLOYEES PROVIDENT FUND BOARD [SSH] 1,000 582,174 8 6 6 6 2021 SIME EMPLOYEES PROVIDENT FUND BOARD [SSH] 7-700 621,292 9 9 13 Dec 2021 - 14 Dec 2021 SIMEPROP EMPLOYEES PROVIDENT FUND BOARD [SSH] -700 621,292 9 13 Dec 2021 - 15 Dec 2021 SIMEPROP EMPLOYEES PROVIDENT FUND BOARD [SSH] -300 621,992 9 15 Dec 2021 - 15 Dec 2021 SIMEPROP EMPLOYEES PROVIDENT FUND BOARD [SSH] -300 148,574 9 16 Dec 2021 - 15 Dec 2021 SIMEPROP EMPLOYEES PROVIDENT FUND BOARD [SSH] -300 148,574 9 16 Dec 2021 - 15 Dec 2021 SIMERES KUMPULAN WANG PERSARAAN (DIPERBADANKAN) [SSH] -300 148,574 9 13 5 13 13 13 13 13 13						52.842
19 Dec 2021 - 10 Dec 2021 SEM						44.463
14 Dec 2021 - 14 Dec 2021 SIME						44.433
14 Dec 2021 - 14 Dec 2021 SIMEPROP EMPLOYEES PROVIDENT FUND BOARD [SSH] -700 621,292 9 13 Dec 2021 - 13 Dec 2021 SIMEPROP EMPLOYEES PROVIDENT FUND BOARD [SSH] -300 621,992 9 15 Dec 2021 - 15 Dec 2021 SKPRES KUMPULAN WANG PERSARAAN (DIPERBADANKAN) [SSH] -300 148,574 9 16 Dec 2021 - 16 Dec 2021 SLVEST-WA MR CHIAU HAW CHOON [DIR/CEO] -2,300 5,365 3 3 Dec 2021 - 15 Dec 2021 SMILE DATO DR. WONG RUEN YUAN [DIR/CEO] 135 131,156 5 130,081 5 140,000 5 140						44.43 8.549
13 Dec 2021 - 15 Dec 2021 SIMEPROP EMPLOYEES PROVIDENT FUND BOARD [SSH] -300 621,992 9 15 Dec 2021 - 15 Dec 2021 SKPRES KUMPULAN WANG PERSARAAN (DIPERBADANKAN) [SSH] -300 148,574 9 16 Dec 2021 - 16 Dec 2021 SLVEST-WA MR CHIAU HAW CHOON [DIR/CEO] -2,300 5,365 3 3 Dec 2021 - 15 Dec 2021 SMILE DATO DR. WONG RUEN YUAN [DIR/CEO] 135 131,156 5 3 Dec 2021 - 15 Dec 2021 SMILE DATO DR. WONG RUEN YUAN [SSH] 135 131,056 5 3 Dec 2021 - 15 Dec 2021 SMILE DATIN WONG CHIEN YUE [DIR/CEO] 135 130,811 5 130,811 5 130 Dec 2021 - 15 Dec 2021 SMILE DATIN WONG CHIEN YUE [DIR/CEO] 135 130,811 5 130,8						8.543 9.136
16 Dec 2021 - 16 Dec 2021 SLVEST-WA MR CHIAU HAW CHOON [DIR/CEO] -2,300 5,365 3 3 Dec 2021 - 15 Dec 2021 SMILE DATO DR. WONG RUEN YUAN [DIR/CEO] 135 131,156 5 3 Dec 2021 - 15 Dec 2021 SMILE DATO DR. WONG RUEN YUAN [SSH] 135 131,056 5 3 Dec 2021 - 15 Dec 2021 SMILE DATO DR. WONG RUEN YUAN [SSH] 135 130,811 5 130,811 5 130,812 135 130,811 5 130,812 135 130,811 5 130,812 135 130,811 5 130,812 135 130,811 5 130,812 135 130,811 5 130,812 135 130,811 130,812 130,812 130,812 130,812 130,812 130,812 130,812 130,812 130,812 130,812 130,812 130,812 130,811 130,812 130,811 130,812 130,811 130,812 130,8			EMPLOYEES PROVIDENT FUND BOARD [SSH]		621,992	9.146
13 Dec 2021 - 15 Dec 2021 SMILE DATO DR. WONG RUEN YUAN [DIR/CEO] 135 131,156 5 13 Dec 2021 - 15 Dec 2021 SMILE DATO DR. WONG RUEN YUAN [SSH] 135 131,056 5 13 Dec 2021 - 15 Dec 2021 SMILE DATIN WONG CHIEN YUE [DIR/CEO] 135 130,811 130,811 5 130,811 5 130,811 5 130,811 5 130,811 130			1 11 11 11 11 11 11 11 11 11 11 11 11 1		-	9.509 3.386
13 Dec 2021 - 15 Dec 2021 SMILE DATIN WONG CHIEN YUE [DIR/CEO] 135 130,811 5 140,812	3 Dec 2021 - 15 Dec 2021	SMILE	DATO DR. WONG RUEN YUAN [DIR/CEO]	135	131,156	52.378
13 Dec 2021 - 15 Dec 2021 SMILE DATIN WONG CHIEN YUE [SSH] 135 130,811 5 130,811 5 130,811 5 130,811 5 130,811 5 130,811 5 130,811 5 130,811 135 130,811 5 130,811 135 130,811 5 130,811 135 130,811 5 130,811 14 130,811 14 14 14 14 14 14 14						52.378 52.239
14 Dec 2021 - 14 Dec 2021 SPSETIA EMPLOYEES PROVIDENT FUND BOARD [SSH] 1,009 227,704 5 15 Dec 2021 - 15 Dec 2021 SPSETIA KUMPULAN WANG PERSARAAN (DIPERBADANKAN) [SSH] -230 409,815 1 14 Dec 2021 - 14 Dec 2021 SPSETIA KUMPULAN WANG PERSARAAN (DIPERBADANKAN) [SSH] 24 410,045 1 13 Dec 2021 - 13 Dec 2021 SPSETIA EMPLOYEES PROVIDENT FUND BOARD [SSH] -450 226,695 5 10 Dec 2021 - 10 Dec 2021 SPSETIA EMPLOYEES PROVIDENT FUND BOARD [SSH] -540 227,145 15 Dec 2021 - 09 Dec 2021 SPSETIA EMPLOYEES PROVIDENT FUND BOARD [SSH] -205 227,685 5 16 Dec 2021 - 10 Dec 2021 SPSETIA KUMPULAN WANG PERSARAAN (DIPERBADANKAN) [SSH] 159 410,021 1 18 Dec 2021 - 10 Dec 2021 SPSETIA EMPLOYEES PROVIDENT FUND BOARD [SSH] -97 227,890 5 18 Dec 2021 - 13 Dec 2021 STRAITS DATO'SRI HO KAM CHOY [DIR/CEO] 55 145,691 1	3 Dec 2021 - 15 Dec 2021	SMILE	DATIN WONG CHIEN YUE [SSH]	135	130,811	52.239
4 Dec 2021 - 14 Dec 2021 SPSETIA KUMPULAN WANG PERSARAAN (DIPERBADANKAN) [SSH] 24 410,045 1 13 Dec 2021 - 13 Dec 2021 SPSETIA EMPLOYEES PROVIDENT FUND BOARD [SSH] -450 226,695 5 10 Dec 2021 - 10 Dec 2021 SPSETIA EMPLOYEES PROVIDENT FUND BOARD [SSH] -540 227,145 5 10 Dec 2021 - 09 Dec 2021 SPSETIA EMPLOYEES PROVIDENT FUND BOARD [SSH] -205 227,685 5 10 Dec 2021 - 10 Dec 2021 SPSETIA KUMPULAN WANG PERSARAAN (DIPERBADANKAN) [SSH] 159 410,021 1 18 Dec 2021 - 08 Dec 2021 SPSETIA EMPLOYEES PROVIDENT FUND BOARD [SSH] -97 227,890 5 13 Dec 2021 - 13 Dec 2021 STRAITS DATO'SRI HO KAM CHOY [DIR/CEO] 55 145,691 1						45.434 5.597
3 Dec 2021 - 13 Dec 2021 SPSETIA EMPLOYEES PROVIDENT FUND BOARD [SSH] -450 226,695 5 10 Dec 2021 - 10 Dec 2021 SPSETIA EMPLOYEES PROVIDENT FUND BOARD [SSH] -540 227,145 5 10 Dec 2021 - 09 Dec 2021 SPSETIA EMPLOYEES PROVIDENT FUND BOARD [SSH] -205 227,685 5 10 Dec 2021 - 10 Dec 2021 SPSETIA KUMPULAN WANG PERSARAAN (DIPERBADANKAN) [SSH] 159 410,021 1 18 Dec 2021 - 08 Dec 2021 SPSETIA EMPLOYEES PROVIDENT FUND BOARD [SSH] -97 227,890 5 13 Dec 2021 - 13 Dec 2021 STRAITS DATO'SRI HO KAM CHOY [DIR/CEO] 55 145,691 1						10.074 10.079
09 Dec 2021 - 09 Dec 2021 SPSETIA EMPLOYEES PROVIDENT FUND BOARD [SSH] -205 227,685 5 10 Dec 2021 - 10 Dec 2021 SPSETIA KUMPULAN WANG PERSARAAN (DIPERBADANKAN) [SSH] 159 410,021 1 18 Dec 2021 - 08 Dec 2021 SPSETIA EMPLOYEES PROVIDENT FUND BOARD [SSH] -97 227,890 5 13 Dec 2021 - 13 Dec 2021 STRAITS DATO'SRI HO KAM CHOY [DIR/CEO] 55 145,691 1	3 Dec 2021 - 13 Dec 2021	SPSETIA	EMPLOYEES PROVIDENT FUND BOARD [SSH]	-450	226,695	5.573
10 Dec 2021 - 10 Dec 2021 SPSETIA KUMPULAN WANG PERSARAAN (DIPERBADANKAN) [SSH] 159 410,021 1 08 Dec 2021 - 08 Dec 2021 SPSETIA EMPLOYEES PROVIDENT FUND BOARD [SSH] -97 227,890 5 13 Dec 2021 - 13 Dec 2021 STRAITS DATO'SRI HO KAM CHOY [DIR/CEO] 55 145,691 1						5.584 5.597
13 Dec 2021 - 13 Dec 2021 STRAITS DATO'SRI HO KAM CHOY [DIR/CEO] 55 145,691 1	0 Dec 2021 - 10 Dec 2021	SPSETIA	KUMPULAN WANG PERSARAAN (DIPERBADANKAN) [SSH]	159	410,021	10.079
						5.602 18.66
	3 Dec 2021 - 13 Dec 2021	STRAITS	DATO' SRI HO KAM CHOY [SSH]	55	145,691	18.66 18.653

Effective Change Date Stock Name		Buyer/ Seller Name [Classification]			No. of Shares After Trade ['000]	
			Total	Total	% Held	
8 Dec 2021 - 10 Dec 2021	STRAITS	DATO' SRI HO KAM CHOY [SSH]	1,879	145,636	18.653	
3 Dec 2021 - 13 Dec 2021	SUNREIT	EMPLOYEES PROVIDENT FUND BOARD [SSH]	70	528,710	15.44	
0 Dec 2021 - 10 Dec 2021	SUNREIT	EMPLOYEES PROVIDENT FUND BOARD [SSH]	-14	528,639	15.44	
9 Dec 2021 - 09 Dec 2021	SUNREIT	EMPLOYEES PROVIDENT FUND BOARD [SSH]	-152	528,653	15.44	
08 Dec 2021 - 08 Dec 2021	SUNREIT	EMPLOYEES PROVIDENT FUND BOARD [SSH]	-214	528,804	15.44	
4 Dec 2021 - 14 Dec 2021	SUNWAY	EMPLOYEES PROVIDENT FUND BOARD [SSH]	276	418,362	8.56	
3 Dec 2021 - 13 Dec 2021	SUNWAY	EMPLOYEES PROVIDENT FUND BOARD [SSH]	1,248	418,085	8.55	
0 Dec 2021 - 10 Dec 2021	SUNWAY	EMPLOYEES PROVIDENT FUND BOARD [SSH]	359	416,838	8.53	
08 Dec 2021 - 08 Dec 2021	SUNWAY	EMPLOYEES PROVIDENT FUND BOARD [SSH]	877	416,479	8.52	
6 Dec 2021 - 16 Dec 2021	T7GLOBAL	TAN SRI DATUK SERI TAN KEAN SOON [SSH]	-3,000	138,615	20.441	
6 Dec 2021 - 16 Dec 2021	T7GLOBAL	TAN SRI DATUK SERI TAN KEAN SOON [DIR/CEO]	-3,000	138,615	20.441	
0 Dec 2021 - 10 Dec 2021	T7GLOBAL	TAN SRI DATUK SERI TAN KEAN SOON [DIR/CEO]	2,000	135,615	19.999	
0 Dec 2021 - 10 Dec 2021	T7GLOBAL	TAN SRI DATUK SERI TAN KEAN SOON [SINCEO]	2,000	135,615	19.999	
				-	+	
0 Dec 2021 - 10 Dec 2021 4 Dec 2021 - 14 Dec 2021	T7GLOBAL TAKAFUL	PUAN SRI SHIRLEY LAW SIONG HIONG [SSH] EMPLOYEES PROVIDENT FUND BOARD [SSH]	2,000 -72	34,363 89,060	5.068 10.658	
				-	_	
3 Dec 2021 - 13 Dec 2021	TAKAFUL	EMPLOYEES PROVIDENT FUND BOARD (SSH)	-97	89,132	10.666	
0 Dec 2021 - 10 Dec 2021	TAKAFUL	EMPLOYEES PROVIDENT FUND BOARD [SSH]	10	89,229	10.678	
9 Dec 2021 - 09 Dec 2021	TAKAFUL	EMPLOYEES PROVIDENT FUND BOARD [SSH]	1,000	89,219	10.677	
08 Dec 2021 - 08 Dec 2021	TAKAFUL	EMPLOYEES PROVIDENT FUND BOARD [SSH]	1,000	88,219	10.557	
6 Dec 2021 - 16 Dec 2021	TECHNAX	DATUK LIM CHIH LI @ LIN ZHILI [DIR/CEO]	500	2,350	0.116	
6 Dec 2021 - 16 Dec 2021	TENAGA	KUMPULAN WANG PERSARAAN (DIPERBADANKAN) [SSH]	-197	422,712	7.39	
8 Dec 2021 - 08 Dec 2021	TENAGA	EMPLOYEES PROVIDENT FUND BOARD [SSH]	-3,500	930,234	16.25	
4 Dec 2021 - 14 Dec 2021	TIMECOM	EMPLOYEES PROVIDENT FUND BOARD [SSH]	45	210,958	11.555	
3 Dec 2021 - 13 Dec 2021	TIMECOM	EMPLOYEES PROVIDENT FUND BOARD [SSH]	586	210,913	11.553	
0 Dec 2021 - 10 Dec 2021	TIMECOM	EMPLOYEES PROVIDENT FUND BOARD [SSH]	707	210,326	11.521	
9 Dec 2021 - 09 Dec 2021	TIMECOM	EMPLOYEES PROVIDENT FUND BOARD [SSH]	292	209,619	11.482	
8 Dec 2021 - 08 Dec 2021	TIMECOM	EMPLOYEES PROVIDENT FUND BOARD [SSH]	469	209,328	11.466	
07 Dec 2021 - 07 Dec 2021	TIMECOM	EMPLOYEES PROVIDENT FUND BOARD [SSH]	254	208,858	11.44	
06 Dec 2021 - 06 Dec 2021	TIMECOM	EMPLOYEES PROVIDENT FUND BOARD [SSH]	52	208,605	11.427	
4 Dec 2021 - 14 Dec 2021	TIMWELL	DATUK YAP PAK LEONG [SSH]	-140	6,358	7.14	
4 Dec 2021 - 14 Dec 2021	TIMWELL	DATUK YAP PAK LEONG [DIR/CEO]	-140	6,358	7.14	
02 Dec 2021 - 02 Dec 2021	TIMWELL	DATUK YAP PAK LEONG [SSH]	-280	6,358	7.14	
02 Dec 2021 - 02 Dec 2021	TIMWELL	DATUK YAP PAK LEONG [DIR/CEO]	-280	6,358	7.14	
9 Dec 2021 - 09 Dec 2021	TJSETIA	MR LOO MING CHEE [DIR/CEO]	100	355	0.112	
4 Dec 2021 - 14 Dec 2021	TM	EMPLOYEE PROVIDENT FUND BOARD (EPF BOARD) [SSH]	746	697,280	18.477	
3 Dec 2021 - 13 Dec 2021	TM	EMPLOYEE PROVIDENT FUND BOARD (EPF BOARD) [SSH]	674	696,534	18.458	
4 Dec 2021 - 14 Dec 2021	TM	KUMPULAN WANG PERSARAAN (DIPERBADANKAN) [SSH]	-76	385,769	10.222	
11 Dec 2021 - 01 Dec 2021	TM	KUMPULAN WANG PERSARAAN (DIPERBADANKAN) [SSH]	65	385,845	10.224	
6 Dec 2021 - 16 Dec 2021	TNLOGIS	MR CHEN KUOK CHIN [DIR/CEO]	124	1,412	0.275	
4 Dec 2021 - 14 Dec 2021	TOPGLOV	EMPLOYEES PROVIDENT FUND BOARD [SSH]	-250	481,783	6.017	
4 Dec 2021 - 14 Dec 2021	TOPGLOV	TAN SRI DR LIM WEE CHAI [DIR/CEO]	154	2,839,378	35.461	
4 Dec 2021 - 14 Dec 2021	TOPGLOV	PUAN SRI TONG SIEW BEE [DIR/CEO]	154	2,839,378	35.461	
4 Dec 2021 - 14 Dec 2021	TOPGLOV	TAN SRI DR LIM WEE CHAI [SSH]	154	2,839,378	35.461	
4 Dec 2021 - 14 Dec 2021	TOPGLOV	PUAN SRI TONG SIEW BEE [SSH]	154	2,839,378	35.461	
4 Dec 2021 - 14 Dec 2021	TOPGLOV	MR LIM HOOI SIN [SSH]	154	2,839,178	35.459	
4 Dec 2021 - 14 Dec 2021	TOPGLOV	MR LIM HOOI SIN [DIR/CEO]	154	2,839,178	35.459	
4 Dec 2021 - 14 Dec 2021	TOPGLOV	MR LIM HOOI SIN [BINCEO]	154	2,739,317	34.211	
9 Dec 2021 - 09 Dec 2021	TOPGLOV	EMPLOYEES PROVIDENT FUND BOARD [SSH]	-20	482,033	6.02	
7 Dec 2021 - 17 Dec 2021	TSH	TAN AIK PEN [DIR/CEO]	450	244,499	17.715	
				-	_	
6 Dec 2021 - 16 Dec 2021	TSH	TAN AIK PEN [SSH]	450	244,049	17.683	
6 Dec 2021 - 16 Dec 2021	TSH	TAN AIK PEN [DIR/CEO]	450	244,049	17.683	
5 Dec 2021 - 15 Dec 2021	TSH	TAN AIK PEN [SSH]	450	243,599	17.65	
5 Dec 2021 - 15 Dec 2021	TSH	TAN AIK PEN [DIR/CEO]	450	243,599	17.65	
3 Dec 2021 - 14 Dec 2021	UMSNGB	MR KER MIN CHOO [SSH]	86	11,947	15.173	
4 Dec 2021 - 14 Dec 2021	UOADEV	EMPLOYEES PROVIDENT FUND BOARD ("EPF BOARD") [SSH]	2	244,466	10.508	
4 Dec 2021 - 14 Dec 2021	UTDPLT	EMPLOYEES PROVIDENT FUND BOARD [SSH]	-13	50,962	12.286	

Notice Period is 12 December - 18 December 2021							
Effective Change Date	Stock Name	Buyer/ Seller Name [Classification]	Bought / (Sold) ['000]	No. of Shares After Trade ['000]			
			Total	Total	% Held		
15 Dec 2021 - 15 Dec 2021	UTDPLT	DATO' JEREMY DEREK CAMPBELL DIAMOND [DIR/CEO]	6	745	0.179		
13 Dec 2021 - 13 Dec 2021	UTDPLT	EMPLOYEES PROVIDENT FUND BOARD [SSH]	-16	50,975	12.289		
13 Dec 2021 - 13 Dec 2021	UTDPLT	DATO' JEREMY DEREK CAMPBELL DIAMOND [DIR/CEO]	6	738	0.178		
09 Dec 2021 - 09 Dec 2021	UTDPLT	EMPLOYEES PROVIDENT FUND BOARD [SSH]	-16	50,991	12.293		
10 Dec 2021 - 10 Dec 2021	UTDPLT	DATO' JEREMY DEREK CAMPBELL DIAMOND [DIR/CEO]	6	732	0.176		
08 Dec 2021 - 08 Dec 2021	UTDPLT	EMPLOYEES PROVIDENT FUND BOARD [SSH]	-16	51,007	12.297		
17 Dec 2021 - 17 Dec 2021	VS	DATUK GAN SEM YAM [DIR/CEO]	500	194,023	5.083		
17 Dec 2021 - 17 Dec 2021	VS	DATIN LING SOK MOOI [SSH]	500	194,023	5.083		
17 Dec 2021 - 17 Dec 2021	VS	DATUK GAN SEM YAM [SSH]	500	194,023	5.083		
16 Dec 2021 - 16 Dec 2021	VS	KUMPULAN WANG PERSARAAAN [SSH]	-252	340,977	8.934		
14 Dec 2021 - 14 Dec 2021	VS	DATIN LING SOK MOOI [SSH]	800	193,523	5.07		
14 Dec 2021 - 14 Dec 2021	VS	DATUK GAN SEM YAM [DIR/CEO]	800	193,523	5.07		
14 Dec 2021 - 14 Dec 2021	VS	DATUK GAN SEM YAM [SSH]	800	193,523	5.07		
13 Dec 2021 - 13 Dec 2021	VS	KUMPULAN WANG PERSARAAAN [SSH]	1,596	341,229	8.94		
08 Jul 2021 - 08 Jul 2021	WCEHB	DATUK SERI PANG TEE NAM [SSH]	60	282,793	9.465		
14 Dec 2021 - 15 Dec 2021	WIDAD	TAN SRI MUHAMMAD IKMAL OPAT BIN ABDULLAH [SSH]		1,473,237	53.524		
			25,320				
14 Dec 2021 - 14 Dec 2021	WIDAD	WIDAD BUSINESS GROUP SDN. BHD. [SSH]	13,650	1,307,921	47.518		
02 Dec 2021 - 02 Dec 2021	WONG	MR ONG YOONG NYOCK [SSH]	44,639	81,838	33.881		
02 Dec 2021 - 02 Dec 2021	WONG	MADAM YONG KWEE LIAN [SSH]	32,033	58,727	24.313		
02 Dec 2021 - 02 Dec 2021	WONG	TNTT REALTY SDN BHD [SSH]	32,033	58,727	24.313		
02 Dec 2021 - 02 Dec 2021	WONG	MR YONG LOY HUAT [SSH]	25,927	47,533	19.679		
02 Dec 2021 - 02 Dec 2021	WONG	MR YONG LOY HUAT [DIR/CEO]	25,927	47,533	19.679		
02 Dec 2021 - 02 Dec 2021	WONG	MISS ANSTEY YONG LEE TEEN [DIR/CEO]	2,250	4,125	1.708		
02 Dec 2021 - 02 Dec 2021	WONG	MR CHANG JOO HUAT [DIR/CEO]	90	165	0.068		
02 Dec 2021 - 02 Dec 2021	WONG	MR LOW SEONG CHUAN [DIR/CEO]	15	28	0.011		
16 Dec 2021 - 16 Dec 2021	WPRTS	KUMPULAN WANG PERSARAAN (DIPERBADANKAN) [SSH]	385	207,305	6.08		
14 Dec 2021 - 14 Dec 2021	WPRTS	EMPLOYEES PROVIDENT FUND BOARD [SSH]	649	218,326	6.403		
13 Dec 2021 - 13 Dec 2021	WPRTS	EMPLOYEES PROVIDENT FUND BOARD [SSH]	661	217,677	6.383		
14 Dec 2021 - 14 Dec 2021	WPRTS	KUMPULAN WANG PERSARAAN (DIPERBADANKAN) [SSH]	267	206,920	6.069		
10 Dec 2021 - 10 Dec 2021	WPRTS	EMPLOYEES PROVIDENT FUND BOARD [SSH]	-7	217,016	6.364		
13 Dec 2021 - 13 Dec 2021	WPRTS	KUMPULAN WANG PERSARAAN (DIPERBADANKAN) [SSH]	86	206,653	6.061		
09 Dec 2021 - 09 Dec 2021	WPRTS	EMPLOYEES PROVIDENT FUND BOARD [SSH]	-451	217,022	6.364		
08 Dec 2021 - 08 Dec 2021	WPRTS	EMPLOYEES PROVIDENT FUND BOARD [SSH]	-106	217,474	6.378		
16 Dec 2021 - 16 Dec 2021	WTK	MR LIM HONG HIN [DIR/CEO]	17	177	0.038		
15 Dec 2021 - 15 Dec 2021	XL	MR NG MIN LIN [DIR/CEO]	1,000	9,704	7.315		
15 Dec 2021 - 15 Dec 2021	XL	MR NG MIN LIN [SSH]	1,000	9,704	7.315		
15 Dec 2021 - 15 Dec 2021	YBS	DATO PAHAMIN AB RAJAB [DIR/CEO]	-250	4,750	1.924		
15 Dec 2021 - 15 Dec 2021	YBS	DATO PAHAMIN AB RAJAB [DIR/CEO]	-150	4,500	1.823		
14 Dec 2021 - 14 Dec 2021	YINSON	EMPLOYEES PROVIDENT FUND BOARD [SSH]	4	163,210	15.325		
13 Dec 2021 - 13 Dec 2021	YINSON	EMPLOYEES PROVIDENT FUND BOARD [SSH]	2	163,206	15.325		
09 Dec 2021 - 09 Dec 2021	YINSON	EMPLOYEES PROVIDENT FUND BOARD (SSH)	5	163,204	15.325		
08 Dec 2021 - 08 Dec 2021	YINSON	EMPLOYEES PROVIDENT FUND BOARD [SSH]	158		15.326		
13 Dec 2021 - 13 Dec 2021	YSPSAH		50	163,199	38.759		
13 Dec 2021 - 13 Dec 2021 13 Dec 2021 - 13 Dec 2021	YSPSAH	MADAM LEE LING CHIN [DIR/CEO] MADAM LEE LING CHIN [SSH]	50	54,611 54,611	38.759		
			4		_		
09 Dec 2021 - 09 Dec 2021	YSPSAH	MR TU SHU YAO [DIR/CEO]		2,605	1.849		
14 Dec 2021 - 14 Dec 2021	YTLPOWR	EMPLOYEES PROVIDENT FUND BOARD [SSH]	-1,000	460,829	5.688		
13 Dec 2021 - 13 Dec 2021	YTLPOWR	EMPLOYEES PROVIDENT FUND BOARD [SSH]	-300	461,829	5.7		
10 Dec 2021 - 10 Dec 2021	YTLPOWR	EMPLOYEES PROVIDENT FUND BOARD [SSH]	-1,000	462,130	5.704		
10 Dec 2021 - 10 Dec 2021	YTLPOWR	DATO' YEOH SOO MIN [DIR/CEO]	100	24,146	0.298		
09 Dec 2021 - 09 Dec 2021	YTLPOWR	EMPLOYEES PROVIDENT FUND BOARD [SSH]	-1,000	463,130	5.716		
08 Dec 2021 - 08 Dec 2021	YTLPOWR	EMPLOYEES PROVIDENT FUND BOARD [SSH]	-1,000	464,130	5.728		
14 Dec 2021 - 14 Dec 2021	ZECON	DATUK HAJI ZAINAL ABIDIN BIN HAJI AHMAD [DIR/CEO]	26	62,376	42.521		

DATUK HAJI ZAINAL ABIDIN BIN HAJI AHMAD [SSH]

DATUK HAJI ZAINAL ABIDIN BIN HAJI AHMAD [DIR/CEO]

Disclaimer: The Information in Insider Activity is extracted from www.shareinvestor.com/fundamental/insider trades. The information on this page is provided as a service to readers. It does not constitute financial advice and/or any investment recommendations. We assume no liability for damages resulting from or arising out of the use of such information. Whilst every effort is made to ensure accuracy, the information presented is not the official record of shareholder filings. Readers are advised to read the original filings on the Bursa Malaysia website at www.bursamalaysia.com



Learn how to identify Hot Stocks derived using Technical Analysis (TA) and Fundamental Analysis (FA)

SIGN UP FOR Invest NOW IT'S FR電影!!!

10 Dec 2021 - 13 Dec 2021

10 Dec 2021 - 13 Dec 2021

Scan me

Via email, every Friday.

Click here

Get market moving news and analyses. Regular columns include Behind The Action and From The Observer

Leaderboard · Shariah Hot Stocks · Shariah Momentum Up Stocks · Non

Shariah Hot Stocks · Up Trending Stocks · Growth Stocks · Dividend Stocks Long Companies
 Insider Activity
 Investor Relations
 Regional Markets introduces its first







AirAsia X Berhad

On behalf of the Board of Directors of AirAsia X Berhad (AAX), Mercury Securities wishes to announce that

the Company had on 17 December 2021 filed an application to obtain the confirmation by the High Court of Malaya for the Proposed Share Capital Reduction pursuant to Section 116 of the Companies Act, 2016.





Axiata Group Berhad

Axiata Group Berhad (AXIATA) wishes to announce that edotco Malaysia has completed the acquisition of the Sale Shares on 20 December

2021. Accordingly, the Touch Mindscape Group are now subsidiary companies of Axiata.



Gamuda Berhad

The Board of Directors of Gamuda Berhad (GAMUDA) is pleased to declare an interim dividend of 6.00 sen per ordinary share in respect of the financial year ending 31 July

2022. The Board had also determined that the Dividend Reinvestment Plan, which was approved by the shareholders of the Company at the Extraordinary General Meeting held on 5 December 2019, shall apply to the First Interim Dividend whereby shareholders will be given an option to elect to reinvest their First Interim Dividend into new Shares. The listing of, and quotation for the new Shares to be issued pursuant to the Dividend Reinvestment Plan will be subjected to the approval of Bursa Malaysia Securities Berhad of which an application will be submitted in due course.



KKB Engineering Berhad

On behalf of the Board of KKB Engineering Berhad (KKB), UOBKH wishes to announce that 30,935,040 Placement Shares were issued pursuant to the Private Placement and were listed and quoted on the Main

Market of Bursa Securities on 23 December 2021, thus marking the completion of the Private Placement.



Malaysia Building **Society Berhad**

The Board of Directors of Malaysia Building Society Berhad (MBSB) is pleased to announce that a Single-Tier Interim Cash Dividend of 3.00 sen per share has been declared for the financial year ending 31 December

2021 to be payable on 12 January 2022 to shareholders whose names appear in the Records of Depositors at the closure of business on 31 December 2021.



Nextgreen Global Berhad

The Board of Directors of Nextgreen Global Berhad (NGGB) wishes to announce

that the Company has resolved to extend the duration of its existing Employees Share Option Scheme, which is expiring on 21 December 2021, for another five (5) years from 22 December 2021 to 21 December 2026. The Extension is not subject to the approval of any regulatory authorities or the shareholders of the Company. All existing outstanding ESOS options granted shall therefore be exercisable up to the extended period. The notice on the extension will be served to the eligible ESOS grantees in due course.



Salcon Berhad

Salcon Berhad (SALCON) is pleased to announce that Envitech Sdn Bhd, 60%-owned subsidiary

of Salcon Engineering Berhad, which in turn is a wholly-owned subsidiary of Salcon Berhad, had on 16 December 2021 accepted the Letter of Award dated 15 December 2021 from the Employers, Messrs. 368 Segambut Sdn Bhd and JKG Central Park Sdn Bhd.



Tan Chong **Motor Holdings Berhad**

The Board of Tan Chong Motor Holdings Berhad (TCHONG) is pleased to announce that the Company proposes to establish an Islamic medium

term notes - Sukuk Murabahah programme of RM1,500.0 million in nominal value based on the Shariah principle of Murabahah via Tawarrug arrangement. The Sukuk Murabahah Programme shall have a tenure of 30 years from the date of first issuance of Sukuk Murabahah under the Sukuk Murabahah Programme. The proceeds from the issuance of the Sukuk Murabahah shall be utilised by Tan Chong Motor Holdings Berhad and/or its subsidiaries for Shariahcompliant purposes.



Over 5 trading days



ShareInvestor WebPro (www.shareinvestor.com/my)

1. Price > Stock Prices

2. Select Market: NASDAQ / NYSE / IDX / SET / HKEX / SGX (One bourse at a time)

3. select Stocks Tab

4. select Ranking Top Gainers or Top Losers (Over 5 Trading Days)

5. Mouse over Column Layout > select Edit Customs > select Name > select Last Done Price > select 5 Days Change > select 52 Weeks High > select 52 Weeks Low > Mouse Over Column Layout > select Custom



NASDAQ (USD)

Top Gainers				
Name	Last Done	Change Over 5 Days	52 Weeks High	52 Weeks Low
BOOKING HOLDINGS INC	2,402.250	+237.340	2,687.290	1,860.730
TESLA INC	1,067.000	+140.080	1,243.490	539.490
MERCADOLIBRE INC	1,262.730	+84.700	2,020.000	1,018.730
FIRST CITIZENS BANCSHARES INC NRTH	864.350	+78.810	915.400	558.440
MONGODB INC	551.110	+70.090	590.000	238.010

Top Losers						
Name	Last Done	Change Over 5 Days	52 Weeks High	52 Weeks Low		
ALLAKOS INC	10.450	-70.700	157.980	8.440		
MODERNA INC	249.990	-32.030	497.490	102.660		
BIONTECH SE SPON ADS EACH REP 1 ORD SHS	255.290	-28.390	464.000	80.550		
CINTAS CORP	435.000	-19.810	461.440	314.620		
NOVAVAX INC	177.250	-17.670	331.680	107.080		

NYSE (USD)

Top Gainers

Name	Last Done	Change Over 5 Days	52 Weeks High	52 Weeks Low
SHOPIFY INC	1,439.330	+112.450	1,762.918	1,005.140
CABLE ONE INC	1,738.130	+111.200	2,326.800	1,621.186
CHIPOTLE MEXICAN GRILL	1,748.670	+69.700	1,958.545	1,256.265
METTLER-TOLEDO INTERNATIONAL INC	1,626.230	+60.380	1,626.620	1,033.400
TRANSDIGM GROUP INC	628.000	+51.360	688.030	517.370

Top Losers

-				
Name	Last Done	Change Over 5 Days	52 Weeks High	52 Weeks Low
BERKSHIRE HATHAWAY INC	444,654.000	-9,896.000	454,550.000	337,000.000
BIO RAD LABORATORIES INC	722.910	-27.250	818.600	556.550
MARKEL CORP	1,208.690	-21.670	1,343.560	942.445
ALLEGHANY CORP	652.830	-16.660	737.890	563.470
ORACLE CORP	89.720	-13.500	106.340	59.740

IDX (Rupiah)

Top Gainers						
Name	Last Done	Change Over 5 Days	52 Weeks High	52 Weeks Low		
BANK JAGO TBK.	17,650.000	+1475.000	19,050.000	3,383.661		
GOLDEN ENERGY MINES TBK.	6,025.000	+1065.000	6,950.000	2,550.000		
INDOINTERNET TBK.	23,700.000	+825.000	47,000.000	8,850.000		
SONA TOPAS TOURISM INDUSTRY TRK	6,000,000	+750,000	7 400 000	3 720 000		

10,200.000

+700.000

10,300.000

6,100.000

Top Losers				
Name	Last Done	Change Over 5 Days	52 Weeks High	52 Weeks Low
DCI INDONESIA TBK.	36,100.000	-3,400.000	4,780.000	525.000
BANK BUMI ARTA TBK.	3,650.000	-720.000	5,175.000	376.000
HARUM ENERGY TBK.	10,225.000	-675.000	11,225.000	2,890.000
PIONEERINDO GOURMET INTERNATIONAL TBK.	5,300.000	-650.000	6,200.000	2,470.000
SILOAM INTERNATIONAL HOSPITALS TBK.	8,200.000	-600.000	11,300.000	4,520.000

SET (Thai Baht)

TRANSCOAL PACIFIC TBK

Top Gainers

Name	Last Done	Change Over 5 Days	52 Weeks High	52 Weeks Low
TVI	29.250	+8.950	29.250	3.760
ADVANC	226.000	+6.000	230.000	164.000
GPSC	83.000	+6.000	88.000	66.000
TFMAMA	207.000	+5.000	207.000	189.000
RCL	48.000	+4.750	67.750	13.700

Top Losers

Name	Last Done	Change Over 5 Days	52 Weeks High	52 Weeks Low
DELTA	418.000	-20.000	838.000	286.000
TOPP	162.000	-6.000	221.000	161.000
AEONTS	186.500	-4.500	276.000	168.000
HANA	90.750	-4.500	96.250	38.500
KBANK	138.500	-4.500	153.000	101.000

HKEX (HKD)

Top Gainers

Top Camers				
Name	Last Done	Change Over 5 Days	52 Weeks High	52 Weeks Low
TENCENT HOLDINGS LIMITED	461.800	+23.800	775.500	412.200
ZAI LAB LIMITED	530.000	+20.500	1,509.000	429.400
CANSINO BIOLOGICS INC	175.200	+14.300	450.000	135.400
XPENG INC	176.400	+11.600	220.000	131.000
SHANGHAI HEARTCARE MEDICAL TECHNOLO	94.800	+11.100	147.500	70.300

Top Losers				
Name	Last Done	Change Over 5 Days	52 Weeks High	52 Weeks Low
BILIBILI INC	355.200	-49.200	1,052.000	341.000
ANGELALIGN TECHNOLOGY INC	262.600	-36.000	490.000	259.800
JD.COM INC	259.600	-30.800	422.800	236.400
HANGZHOU TIGERMED CONSULTING CO LTD	100.000	-18.000	199.900	96.750
GANFENG LITHIUM CO LTD	118.100	-16.700	185.000	81.000

SGX (SGD)

Top Gainers

•				
Name	Last Done	Change Over 5 Days	52 Weeks High	52 Weeks Low
PAN OCEAN	8.600	+0.340	8.600	4.290
DIGILIFE TECH	1.390	+0.210	3.000	1.140
DBS	32.500	+0.170	32.700	24.810
SPINDEX IND	1.290	+0.090	1.380	0.900
AEI^	0.940	+0.080	1.461	0.651

Top Losers

1 0 p 2 0 5 0 1 5				
Name	Last Done	Change Over 5 Days	52 Weeks High	52 Weeks Low
JARDINE C&C	20.660	-0.540	24.500	18.930
LION-OSPL CHINA L CNY	9.430	-0.510	10.040	4.000
VENTURE	18.160	-0.470	20.790	17.370
SHANGRI-LA HKD	6.460	-0.310	8.990	6.070
UOB	26.730	-0.300	28.170	22.410