

# A free weekly e-Publication by SHARE INVESTOR.com



- 11 **SHAREINVESTOR**
- 12 SHARIAH MOMENTUM **UP STOCKS**
- 13 нот этоскя

- 17 LONG COMPANIES
- 18 **INSIDER ACTIVITY**
- 22 **INVESTOR RELATIONS**

**ISSUE** 

01 OCTOBER 2021

Scan / Click Me To Register

- **()4 LEADERBOARD**
- **BEHIND THE ACTION** 06



08 FROM THE OBSERVER

BUY

SELL

**RECOVERY APPEAR MORE** 

**FAVOURABLE -- MOF** 

14 UP TRENDING STOCKS

**REGIONAL MARKETS** 23

# CHECK OUT SHAREINVESTOR **BROKERS' CALL**

Weekly Buy/Sell/Hold calls from leading Malaysian Brokerages.

Go To Brokers' Call



Director	Elizabeth Tan elizabeth.tan@shareinvestor.com	
<b>Online IR</b> Manager	Letticia Wong letticia.wong@shareinvestor.com	
Advertising & Sponsorship Sales		

Manager	Sharon Lee	
	sharon.lee@shareinvestor.com	

Market Data Analytics: (marketdata.my@shareinvestor.com)			
Account Manager	Heidee Ahmad heidee.ahmad@shareinvestor.com		
Assistant Manager	Foo Yong Jui yongjui.foo@shareinvestor.com		
Coordinator	Watie Nordin		

# **Market Data Analytics & Editorial**

Market Data &	Silas Emmanuel Joseph	
Media Coordinator	silas.joseph@shareinvestor.com	
Market Data Analyst	Nickson Aw	
	nickson aw@shareinvestor.com	

## **Marketing Communications**

Marcomm Manager	Danny Ng
<b>Creative &amp; Design</b>	
Manager	Andric See

Manager		
Asst. Manager		
Web Developer		

# **IT Apps**

**Project Manager** Sr. Software Engineer Software Engineer

## | Amir Yusoff | Mohd. Qasem | Lian Kok Keong

| Shireen Goh

| Jessie Ho

| Ivy Yap | Nurul Atiqah

| Aiman Jasmin

| Izwan Rusli | Hamed Bohloul

# Finance, Admin & HR

Manager Accounts Executive

# Shareinvestor Holdings

Sharenivestor	noluliigs
Chairman	Patrick Daniel
Group CEO	Christopher Le
Group COO	Lim Dau Hee
Group CFO	Teo Siew May

opher Lee au Hee ew May



# Malaysia's near-term prospects for economic recovery appear more favourable - MoF

ccording to Ministry of Finance, the prospects for economic recovery in the near term appear more favourable, supported by the country's National Recovery Plan's (NRP) systematic re-opening of various economic sectors, including social activities such as dining-in and tourism. The 2022 growth is expected to rebound in line with the recovery in the global economy and trade throughout the second half of 2021 and next year, particularly as more countries step up their vaccination efforts. As a small and open economy, Malaysia's recovery is highly dependent on the global economic recovery, particularly that of its major trading partners. The continued implementation of economic and fiscal stimulus measures will also support Malaysia's economic growth, which is expected to remain strong at 6% and 5.8% according to the International Monetary Fund and the World Bank estimates, respectively. The government's fiscal policy will continue to be centred on providing constant support in promoting a sustainable economic recovery and the smooth implementation of the recently announced 12th Malaysia Plan (12MP) (2021-2025). The immediate priority is restoring the nation's potential growth capacity to allow communities and businesses to adjust to new norms, as well as to invest for future growth and better job opportunities. Given the need for spending flexibility during this unprecedented pandemic crisis, the government will table a motion during the current Parliamentary sitting to raise its statutory debt limit from 60% to 65% of GDP. The government continues to be committed to fiscal consolidation in the medium term as outlined in the 12MP, with a deficit target of 3.5% of GDP by 2025. These efforts will be aligned with the 12MP's medium-term macroeconomic strategies, designed to catalyse an inclusive and sustainable growth for all Malaysians."

million, benefitting 525,038 unit holders who currently own 14.83 billion units. ASM 3 recorded a net realised income of RM653.27 million for FY2021, reflecting an increase of 17.87% from last year. The return of 4.00 sen per unit remains competitive and exceeds the benchmark Maybank 12-Month Fixed Deposit return of 1.85% by 215 basis points (bps) for FY2021. Meanwhile, ASN Equity 5 and ASN Sara 2 registered total returns of 11.46% and 4.04% respectively, for FY2021, outperforming their benchmarks by 8.66% and 1.73% respectively. These returns are benchmarked against the FTSE Bursa Malaysia Top 100 Index (FBM 100) and Maybank 12-Month Fixed Deposit, at a ratio customised to each fund. With these returns, ASNB will be paying out a total income distribution of RM9.80 million to ASN Equity 5 unitholders — equivalent to 2.85 sen per unit for 11,202 unitholders who own a combined total of 343.80 million units. Meanwhile, ASN Sara 2 unitholders will receive a total income distribution payout of RM47.88 million, equivalent to 2.80 sen per unit to 42,860 unit holders with 1.71 billion units. These distributions translate into a dividend yield of 2.95% for ASN Equity 5 and 2.75% for ASN Sara 2 respectively, based on the Net Asset Value of the funds as at Sept 23, 2021. The income distributions of these funds were derived from the funds' realised gains, dividends and other income from local and international investments, generally driven by the gradual recovery of global and domestic financial markets. Income from international investments grew significantly with contributions between 32% and 73% to each respective fund for the financial yearto-date.

# **Eye On The Markets**

This week, on Friday (1Oct), the Ringgit opened at 4.1845 against the USD from 4.1875 on Monday (27Sept). Meanwhile, the Ringgit was 3.0783 to the Sing Dollar on Friday (1Oct). On Monday (27Sept), the FBM KLCI opened at 1532.89. As at Friday (10ct) 10:00am, the FBM KLCI is down 3.75 points for the week at 1529.14. Over in US, the overnight Dow Jones Industrial Average closed down 546.80 points (-1.59%) to 33,843.92 whilst the NASDAQ shed 63.90 points (-0.44%) to 14,448.60.



## ShareInvestor Malaysia Sdn. Bhd. (200001023956) (526564-M) (Formerly known as SI Portal.com Sdn. Bhd.)

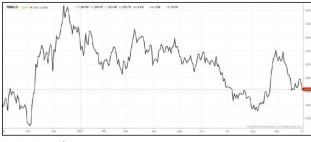
Unit No. DF2-07-03A. Level 7, Persoft Tower, 6B Persiaran Tropicana, 47410 Petaling Jaya, Selangor Darul Ehsan.

- Hotline : 603 7803 1791 Mobile : 011 6343 8939 : 603 7803 1792 Fax
- Website : www.ShareInvestor.com.my www.ShareInvestorHoldings.com www.Facebook.com/ShareInvestorMalavsia



# **PNB** announces total income distribution of RM650.73 mil for three funds

Amanah Saham Nasional Bhd (ASNB), the wholly-owned unit trust management company of Permodalan Nasional Bhd (PNB), announced a total income distribution payout of RM650.73 million for the financial year ending Sept 30, 2021 (FY2021), for three of its funds. The funds were the Amanah Saham Malaysia 3 (ASM 3), ASN Equity 5 and ASN Sara (Mixed Asset Conservative) 2 (ASN Sara 2). For ASM 3, PNB declared a total income distribution payout of RM593.04



KI CI 1 Year Chart







# SAPPHIRE

PLAY

# Leaderboard



FRONTKN [S]

ShareInvestor WebPro (www.shareinvestor.com/my) Stock Prices > Bursa > click Stocks tab mouse over Ranking > select Top Active > all Shariah stocks are denoted with an [5] > mouse over Column Layout > select Edit Customs > select Name > select Volume > select Last Done Price > Mouse Over Column Layout > select Custom

- mouse over Ranking > select Top Turnover > all Shariah stocks are denoted with an [S] > mouse over Column Layout > select Edit Customs > select Name > select Last Done Price > select Value > Mouse Over Column Layout > select Custorm 3. mouse over Column Layout > select Custorm 9. mouse over Column Layout > select Edit Custorms > select Name

# **Shariah Top Actives**

(as at resterday)		
Name	Price (RM)	Volume
SERBADK [S]	0.320	1,122,502
KANGER [S]	0.050	1,045,815
GOCEAN [S]	0.050	948,460
WIDAD [S]	0.390	807,307
MMCCORP [S]	1.950	769,342
DESTINI [S]	0.300	584,093
SAPNRG [S]	0.115	557,640
DNEX [S]	0.780	510,402
DGB [S]	0.050	449,942
TOPGLOV [S]	2.880	443,044

# Shariah Top Turnover

(as at Yesterday)		
Name	Price (RM)	Value (RM)
MMCCORP [S]	1.950	149,383,53
TOPGLOV [S]	2.880	125,561,93
HARTA [S]	6.150	86,893,790
SUPERMX [S]	2.390	85,081,839
INARI [S]	3.690	71,564,438
PCHEM [S]	8.700	56,257,084
TM [S]	5.700	55,711,194
TENAGA [S]	9.680	53,745,80
TAFI [S]	2.580	51,058,670

3.610

50,246,246

### 5 Trading days as at Yesterday) (over Change (RM) Price (RM) Name DKSH 5.190 +0.950 CANONE 4.620 +0.870 SAM 20.200 +0.700PCHEM 8.700 +0.620 YINSON 5.510 +0.610 OMH 3.010 +0.600 HARTA 6.150 +0.450 HENGYUAN 4.340 +0.430 TAFI 2.580 +0.400VIS 1.450 +0.390

### **Top % Gainers** as at Yesterday)

**Top Gainers** 

Name	Price (RM)	Change (%)
GOCEAN	0.050	+66.67
FAJAR	0.400	+61.94
МТОИСНЕ	0.105	+40.00
BRAHIMS	0.385	+37.50
VIS	1.450	+36.79
HARBOUR	1.330	+33.67
SINARAN	0.100	+33.33
THHEAVY	0.105	+31.25
ENCORP	0.635	+27.00
DESTINI	0.300	+25.00

> select Last Done Price > select 5 Days Change > select 5 Days % Change > Mouse Over Column Layout > select Custom
 4. mouse over Ranking > select Top Losers (Over 5 Trading Days)
 5. mouse over Ranking > select Top % Gainers (Over 5 Trading Days)
 6. mouse over Ranking > select Top % Losers (Over 5 Trading Days)

- 6. mouse over Ranking > select Top % Losers (Over 5 Trading Days)

# **Top Losers**

www.shareinvestor.com - market data at your fingertips

Name	Price (RM)	Change (RM)
GENETEC	36.000	-3.500
РМВТЕСН	11.860	-1.100
NESTLE	133.100	-0.800
DLADY	32.500	-0.500
WIDETEC	4.700	-0.380
НЕІМ	23.100	-0.360
TOCEAN	3.640	-0.360
CNASIA	0.600	-0.335
D&O	5.720	-0.310
TENAGA	9.680	-0.310

# **Top % Losers**

Name	Price (RM)	Change (%)
HEXIND	0.140	-50.88
FSBM	0.080	-36.00
CNASIA	0.600	-35.83
РНВ	0.010	-33.33
FINTEC	0.015	-25.00
TRIVE	0.060	-25.00
EMICO	0.400	-23.08
PASUKGB	0.050	-23.08
KEINHIN	0.810	-22.86
TURIYA	0.245	-20.97

Disclaimer: The information on this page is provided as a service to readers. It does not constitute financial advice and/or any investment recommendations. Past performance is not indicative of future results. We assume no liability for damages resulting from or arising out of the use of such information. It would be best if you did your own research to make your personal investment decisions wisely or consult a licenced investment advisor.





# **Drawing Tools** Multiple drawing tools to easily identify chart patterns



# **Events Indicators**

Key events can be pinned onto your charts for a better overview



# **Compare Tool** Conveniently compare multiple stock prices at the same time



# No App Needed

Access your charts from any computer or mobile



# Easy Zoom Intuitive zooming function on charts

# **Jom Trade with Phillip**

Promotion valid until 31 October 2021

# 30 Blue Chip Stocks in 1 Contract of

FTSE Bursa Malaysia KLCI Futures (FKLI)

# **Crude Palm Oil Futures**

# Receive Cash Reward & Foodpanda Vouchers!\*

# 70 Mid-Cap Stocks

in 1 Contract of Mini FTSE Bursa Malaysia Mid 70 Index Futures (FM70)



# East Malaysia Crude Palm Oil Futures



Launching on 4 October 2021



Organised by:

Supported by:





Bringing Global Markets Closer to You

# For more information, you may visit www. phillipfutures.com.my

Kota Damansara 03-92122820 phillipfutures@poems.com.my	Johor Bahru 07-5572188 pfjb@poems.com.my	Kuching 082-247633 pfkc@poems.com.my	Phillip Futures Sdn Bhd	Phillip Futures
Malacca	Penang	Sibu		
06-2250018 pfmk@poems.com.my	04-2020038 pfpg@poems.com.my	084-377933 pfsibu@poems.com.my	Phillip Futures Sdn Bhd	phillipfuturesmalaysia

Risk Disclaimer: This advertisement is for general information only and does not constitute a recommendation, offer or solicitation to buy or sell any investment product. It does not have regard to your specific investment objectives, financial situation or particular needs. Investments are subject to investment risks. The risk of loss in Futures trading can be substantial and you could lose in excess of your initial funds. You may wish to seek advice from a registered representative, pursuant to a separate engagement, and to read the governing Terms and Conditions and the Risk Disclosure Statement carefully before making a decision whether or not to invest in such products. The Securities Commission Malaysia has not reviewed this marketing/promotional material and takes no responsibilities for the contents of this marketing/promotional material and expressly disclaims all liability, however arising from this marketing/promotional material.



Pankaj C Kumar

# On a Risk-off Mode

## Markets

Global financial markets went into a mild pullback on a mountain of worries despite selected positive economic data points that surprised investors. While taper news is still very much in investors' minds, concern about the US debt ceiling has intensified. With the vote taken on Wednesday, The House passed a bill to suspend the U.S. debt ceiling until December 2022 but faces a crucial test later on as it needs at least 60 votes to pass at the equally divided Senate. Market concerns on the Fed's plan and rising uncertainty on US debt ceiling saw US bond yields rising steadily this week with the 10-year and 30-year last seen at 1.52% and 2.06% respectively, while the Dollar Index surged to a fresh one-year high.

Locally, the Employees Provident Fund (EPF) reported their first half-year report card which showed gross income for the period rising by 24.9% or RM6.79bil to RM34.05bil. However, gross income for the 2Q period dipped y 2.2% q-o-q to RM14.77bil from RM15.12bil in the preceding quarter. EPF also revealed that as at the end of June 2021, investment assets stood at RM989.14bil, of which 37% were invested overseas.

It was a big week for Malaysia with the release of the 12th Malaysia Plan (12MP), which has laid out the nation's ambitious plan to take the country forward in the next five years. Key targets include a RM400bil in development expenditure, a GDP growth of between 4.5-5.5%, a budget deficit of between 3-3.5%, and a higher compensation to employee target of 40% from the current 37.2%. Malaysia also targets to achieve an average monthly household income of RM10,065 by 2025 from RM7,160 at the end of the 11th Malaysia Plan.

Despite the relatively rosy outlook, the nearterm horizon remains challenging as the World Bank was the latest to cut Malaysia's 2021 GDP forecast to 3.3% from the previous forecast of 4.5% made in June. Nevertheless, growth for 2022 has been raised, compensating for the headwinds faced this year. The World Bank now estimates a 5.8% GDP growth for 2022, higher than the previously estimated growth rate of 4.2%. In other news, Fitch Solutions Country Risk & Industry Research revised its fiscal deficit forecast for Malaysia to 7.4% from the previous estimate of 6.4%, mainly due to lower revenue and higher government expenditure.

In other news, the Minister of Finance has reiterated that the government has no intention to impose a windfall tax on glovemakers or any other industries that had benefitted from a significant gain in profits due to the Covid-19 pandemic. fell to 49.6 from 50.1 in the preceding month, but the non-manufacturing gauge surged to 53.2 from the 47.5 print in August.

From Vietnam, preliminary data showed that the economy contracted by 6.17% y-o-y in the 3Q period as pandemic impact and lockdowns took a hit on economic activities. This was well below market expectations of a 2.3% expansion. Meanwhile, the Bank of Thailand left both its key benchmark rate and GDP forecast for this year unchanged at 0.5% and 0.7% respectively but raised economic growth expectations to 3.9% for 2022 from 3.7% made in August. The Thai government recently approved a new borrowing plan of THB1.34 trillion for FY2022, which will help the economic recovery process, post covid-19 pandemic.

Locally, Malaysia's August headline inflation rate slowed down to 2% y-o-y against the preceding month's 2.2% rise, while the core rate too eased marginally with an increase of 0.6% y-o-y compared with the July print of 0.7% gain. Meanwhile, Malaysia's external trade data continued to show robust performance as August exports and imports rose by 18.4% and 12.5% y-o-y to RM95.6bil and RM74.2bil respectively, which led to a 44.7% increase in trade surplus to RM21.4bil. With the August data, Malaysia's total exports year-to-date are now higher by 24.9% y-o-y to RM778.5bil, while imports are higher by 20.4% y-o-y to RM628.3bil, leaving a trade surplus of RM150.2bil, which is a 48.2% jump from last year's total of RM101.3bil for the same first eight months period.

Data from the Department of Statistics also showed that Malaysia's August Industrial Production Index grew by 11.3% y-o-y, marginally slower than the preceding month's pace of 11.7% increase. Both the Agriculture and Mining sector continued to show robust growth with August data rising by 51.8% and 27.6% y-o-y respectively.

It was also a busy week for Bank Negara with a slew of reports. First out was the BNM Financial Stability Review which is an assessment of the resilience of the banking sector. For a start, BNM revealed that Malaysia's household debt-to-GDP has improved to 89.6% as at end of June 2021 from 93.2% as at end of last year. However, it remains elevated as households borrowings expanded by 5.5% during the period. BNM also expects the banking sector to continue bolstering loanloss provisions in the second half of 2021 given renewed stress faced by some borrowers. Banks are preparing for higher loan-repayment defaults and have continued to build up provisions against the materialization of potential credit losses. BNM also released the August banking sector statistics, which showed loan growth for the month slowed to just 2.5% y-o-y against the preceding month's pace of 3.1% as both household and businesses saw slower loan growth of 3.4% and 0.8% from July's growth pace of 4.2% and 1.3% respectively.

quarterly period ended June 2021.

In land deals, Boustead Plantations Bhd (BPB) has agreed with SIPP Power Sdn. Bhd., a 70% owned subsidiary of YTL Power International, to dispose of five parcels of freehold land known as Kulai Young Estate measuring some 664 hectares for RM428.8mil or RM6 per square feet. BPB will recognize a gain on disposal amounting to RM323mil or 14.4 sen per share. For YTL Power, the deal will allow it to explore and invest in the renewable energy sector.

In contract news, Widad Group won a RM244mil project to build Package 3C of the Kota Bharu–Kuala Krai Expressway (KBKK) in Kelantan. Meanwhile, minority shareholders of MMC Corporation voted in favour of the company to be taken private at RM2.00 per share via a Selective Capital Repayment exercise, which is expected to complete by end of the year. However, in another takeover offer, DWA Advisory, the independent advisor to minority shareholders of Subur Tiasa Holdings, deemed the offer presented by the major shareholders as "not fair and not reasonable" and called upon the shareholders to reject the offer.

## Equity

World equity markets were mostly lower for the week under review as investors were spooked by the Fed's tapering plan as well as the looming debt ceiling. Nevertheless, week-on-week, some markets did close firmer with gains ranging from 0.1% and 2.3%, while markets that closed lower were down by between 0.1% and 2.6%. On the local bourse, the KLCI closed the week in review 1.54 pts lower at 1,537.80 pts as selling pressure on key index stocks on the last day of the 3Q period drag the market's weekly performance.

For the week ended Sept 29th, foreigners turned net buyers with an inflow of RM128.8mil. Retail buying interest too continued with an inflow of RM121.8mil, while local institutions emerged as sole net sellers with an outflow of RM250.6mil.

## Eye on Week Ahead

Later today, the Eurozone, ASEAN, and the Malaysian IHS Markit Manufacturing PMI for September will be released, while the JP Morgan Global Manufacturing PMI for the same month too will be out. In addition, out of the US, key data include the headline and core US Personal Consumption Expenditure (PCE) for August, which is expected to see an increase of 4.2% and 3.6% y-o-y respectively. The September US Institute of Supply Management (ISM) PMI for the manufacturing sector too will be released today with the market looking at a slight dip to 59.0 against 59.9 in August. Next week, almost all the major economic data points are due on Tuesday, 5th October. This includes the September IHS Markit's Eurozone and the JP Morgan Composite Index, while over in the US, the August Goods and Services trade data will be released, which the consensus is looking at a deficit of US\$70bil. The US ISM PMI for the non-manufacturing sector for September is up next, which is expected at 61.3 against the preceding month's reading of 61.7.

## Economy

Out of the US, August New Home Sales and Pending Home Sales rose 1.5% and 8.1% m-o-m respectively. Economic data also showed August Durable Goods Order higher by 1.8% against the forecast of just a 0.6% gain. Meanwhile, the US Consumer Confidence took a dip dive with the September reading coming in at just 109.3, its third month of decline, and well below the street forecast of 115.0. In other news, US goods trade deficit for August rose to US\$87.6bil as imports rose by 0.8% m-o-m while exports increased by 0.7%.

It was also a busy week for Asian economic data this week. Chinese economic data was relatively mixed as the official manufacturing Purchasing Managers' Index (PMI) for September

## Corporate

Axiata Group, via its indirect wholly-owned subsidiary, has agreed to sell a 5% stake in Indonesia-listed arm PT XL Axiata Tbk to Ferrymount Investments Ltd (FIL) for Rp1.44 trillion or RM423.5mil. Meanwhile, as some corporates are still reporting their quarterly results, AirAsia X announced that its full-year net loss has now widened to a record RM31.63bil as it booked a net loss of RM24.63bil in the latest

Locally, BNM will be releasing the international reserves position as at end of September on Thursday, 7th October.

Pankaj is a former CIO and Head of Research, presently focused on economic, market and corporate analyses. The views expressed here are entirely the writer's own.

# **XTRAFREEDOM HEADREST**<br/>"THE GOLD STANDARD IN OFFICE SEATING"

as voted by The New York Times



# Humanscale<sup>®</sup> Freedom Headrest

Available in special upholstery, Lotus antimicrobial fabric and chrome-free Ticino leather. Lotus is easy to clean and protects against the growth of certain microorganisms, while Ticino leathers are free from heavy metals, reducing the risk of causing harm to the environment during production.



# **SPECIAL PRICE**

RM9800 rm7,999 (Lotus antimicrobial fabric)

RM12980 rm**9,989** (Ticino chrome-free leather)

\*Special price is only valid for XTRA online store, while stocks last.

# The choice chair of World Leaders

# (and intelligent movies with your favourite movie stars)





Devanesan Evanson

Chief Executive Officer, Minority Shareholders Watch Group

# CMP3 encourages greater investor activism and advocacy

On 21 September, the Securities Commission (SC) unveiled the third Capital Market Masterplan (CMP3) which will serve as a strategic framework for the growth of Malaysia's capital market over 2021 - 2025.

In a gist, CMP3 takes into consideration global megatrends that will shape the recovery and growth of global and Malaysian economies as it steers the capital market towards three desired outcomes:

- Relevant to the development of the economy and its stakeholders;
- Efficient in capital mobilisation and in achieving the desired regulatory outcomes; and
- Diversified to create value for all participants.

Towards this direction, the Minority Shareholder Watch Group (MSWG) wishes to applaud CMP3 for recognising investor activism and advocacy as powerful tools that can shape the accountability landscape in the capital market.

# Encouraging investor activism/advocacy

Backed by greater access to information, CMP3 takes cognisance of the likelihood that investors today - and more so in the future - will be equipped with greater awareness and knowledge to hold businesses and capital market participants accountable towards the environment and the society. In developed markets, environmental and social issues have become more prominent in shareholder meetings, especially as the world grappled with the systemic implications of the pandemic. "Investor activism has in recent years catalysed global energy companies to align their business strategies to the goals of the Paris Agreement, and global banks to do more to cut fossil fuel financing and combat climate change."

"Agendas related to human capital issues, including equal opportunity, workplace health and safety as well as diversity, are also gaining momentum in shareholder meetings," said SC in CMP3.

The landscape of shareholder activism has gradually matured in the last decade, contributed in large part by the launch of the Malaysian Code for Institutional Investors (MCII) as well as the establishment of the Institutional Investors Council Malaysia (IIC) in 2014 and 2015 respectively. "Institutional investors and the Minority Shareholders Watch Group (MSWG) have also stepped up on stewardship across a wide range of issues - from CG to compensation to workplace health and safety," CMP3 pointed out. "Moving forward, the IIC will be expected to enhance the MCII to strengthen the stewardship of institutional investors, particularly in relation to sustainability."

in shareholder meetings and exercise their rights. The implementation of various movement control orders (MCOs) has resulted in corporate Malaysia witnessing a shift from physical into virtual and hybrid general meetings. In fact, a survey conducted by the SC revealed that virtual and hybrid general meetings resonated with investors across different age groups with the level of engagement during these meetings remaining positive. Moving forward, the SC said it will continue to encourage the adoption of digital tools to promote meaningful engagements between the board, senior management and shareholders at general meetings. In this regard, the market regulator hopes that stakeholder communications could be strengthened through digital platforms and tools, setting up better collaborations to promote effective shareholder participation while engaging youths on Corporate Governance (CG) topics and issues.

"The growth of investor activism and advocacy, in particular among retail investors, is underpinned by the promotion of transparency through disclosures and investor education," noted CMP3. "In this context, the SC continues to promote accurate and effective disclosures by market participants to enable investors to make informed decisions." Similarly, investor education will remain a key priority for the SC. Over the next few years, the SC will continue to execute initiatives under the Malaysia National Strategy for Financial Literacy alongside Bank Negara Malaysia (BNM) and other members of the Financial Education Network (FEN) to elevate financial literacy among Malaysians and promote responsible financial behaviour.

# **Principles-based regulations**

In the coming five years, the SC is committed to adopt principles-based regulations more extensively where appropriate. This entails the reviewing of regulations in a holistic manner, making provisions for principles-based regulations and replacing prescriptive rules where possible. Principles-based regulations will require regulated entities to adopt a strategic approach to regulations. This calls for greater senior management involvement to continuously improve their practices and greater capacity for internal teams to make judgement calls when interpreting the principles. To enable this, engagements involving the senior management team will be key to help regulated entities understand the SC's expectations and develop a shared understanding on the type and level of conduct required by the principles. As the SC's regulatory approach shifts towards greater adoption of principles-based regulations and self-regulation, there is a need for greater transparency on the SC's expectations on intermediaries and members of the public at large across its supervision, authorisation and

enforcement actions. According to CMP3, the SC is committed to enhance transparency of the regulatory approach and conduct regular communications on regulatory expectations. Having greater disclosures on regulatory principles, approaches, objectives, priorities and key dimensions of the decision-making frameworks will give regulated entities greater clarity on regulatory expectations. This will also provide firms with greater guidance and understanding on regulatory changes and actions.

# Enhancing investor protection

As the capital market moves forward with new technologies and increases in complexity, regulators globally have started focusing on the impact of such changes to investors - especially when it can exacerbate vulnerability to fraud and harm. Senior investors in particular face greater risk of becoming victims of fraud, being misled or taken advantage of. Moving forward, CMP3 identifies the need to enhance the regulatory approach to cater to investors who are more susceptible to vulnerabilities, especially senior investors. This becomes more important as Malaysia's population ages and more Malaysians are expected to make decisions on their retirement savings - how they invest or drawdown their savings during retirement. Within the SC's supervisory and enforcement functions, focus will be directed towards early detection and action against misconduct relating to vulnerable investors. Actions to deter misconduct using the variety of statutory tools designed to protect investors will be considered at the onset. Industry collaboration which is a pillar of the SC's regulatory outreach will continue to be prioritised along with developing best practices to shape behaviour among market participants. These efforts will be underpinned by stronger advocacy in investor education programmes to boost awareness and understanding on risks and issues relating to vulnerable investors. This includes adopting greater use of social media platforms to alert vulnerable investors on possible scams or unlicensed activities and enhancing investor outreach programmes to be more targeted towards senior and rural investors. Moreover, the SC has also been beefing up its enforcement focus to include securities fraud, corporate misconduct, disclosure breaches as well as market manipulation. In tandem, the Audit Oversight Board (AOB) has also stepped up enforcement actions by imposing sanctions on auditors to deter non-compliance with auditing standards and procedures in the quest to mitigate the risk of future audit failures. These enforcement actions are in line with the SC's priorities on Corporate Governance, market conduct and investor protection particularly against fraud and scams arising from an increasingly digital landscape.

# Engaging millennial investors

Elsewhere, CMP3 also highlighted a change in the way individual retail investors participate

*This article appeared in the The Observer, a weekly newsletter published by The Minority Shareholders Watch Group (MSWG) and reproduced here with their permission. Do follow MSWG's Twitter account at @MSWGMalaysia and share your thought on their tweets from time to time.* 

# Always Improving

# SI Portal.com is now

# SHAREINVESTOR $\rightarrow$ M

А

SDN.

S

BHD.

A





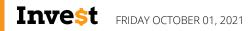
**MARKET DATA ANALYTICS PLATFORM** 





ShareInvestor Malaysia Sdn. Bhd. (200001023956) (526564-M) (Formerly known as SI Portal.com Sdn. Bhd.) Unit No. DF2-07-03A. Level 7, Persoft Tower, 6B Persiaran Tropicana, 47410 Petaling Jaya, Selangor Darul Ehsan.

Tel: (603) 7803 1791 Fax: (603) 7803 1792 www.ShareInvestorHoldings.com



# SHARIAH GEMS | 10

**Technical Analysis** 

09:00 - 11:00hr

# **SHARIAH HOT STOCKS**

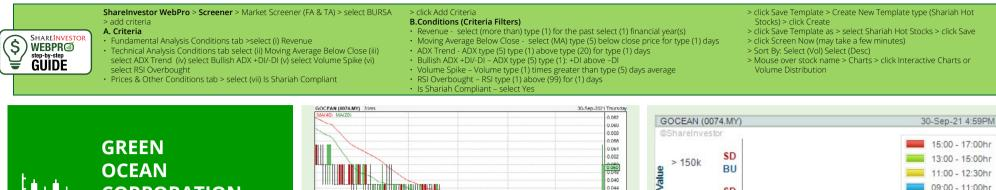
# **Price & Volume Distribution Charts** (as at Yesterday)


Shariah compliant stocks with Technical Analysis showing the closing price Yesterday is higher than previous closing price and Definition 5-days Moving Average Price with Volume Spike

2021Apr VOL 940.4

Volume Distribution Chart is a statistical interpretation of the current sentiment on each stock in graphical format. The highest bar categorized **Chart Guide** as >150k is likely to be traded by institutions or super dealers, while the lowest bar categorized as <15k usually represents retail investors. "Buy Up" refers to more buyers snatching up the lots queued at selling price. "Sell Down" refers to sellers selling their shares to the buying queue







MMC

**BERHAD** 

(2194)

DGB

ASIA

(0152)

BERHAD

Analysis 🙉

**CORPORATION** 

Analysis 🙉

**CORPORATION** 

**BERHAD** 

(0074)

uur









2000 4000 6000

Number of Lots (x100 Lots)

8000

SD

BU

SD

SD

BU

0

BU

Transaction

Per

0.02

2000

1600

0 580

.580

.500

480

460

440

50~150k

15~50k

< 15k













Disclaimer: The information on this page is provided as a service to readers. It does not constitute financial advice and/or any investment recommendations. Past performance is not indicative of future results. We assume no liability for damages resulting from or arising out of the use of such information. It would be best if you did your own research to make your personal investment decisions wisely or consult a licenced investment advisor.

ShareInvestor is a technology based company with a focus on Internet media and we have operations in Malaysia, Singapore and Thailand. We are the market leader in providing a combination of market data, analysis and news on various platforms to traders and investors.

> Our websites include www.shareinvestor.com and www.bursastation.com. More information about our products and services can be found at <u>www.shareinvestorholdings.com</u>

# We are looking for Developers to join our team, in a challenging, yet fun and fulfilling environment. The successful applicants will leverage on the latest Internet technologies to help create financial applications and platforms for investors, listed companies and financial institutions. Fresh graduates are welcome to apply.

Interested candidates are encouraged to apply with full resume, present and expected salary and a recent photograph. Please send these to hr.my@shareinvestor.com for processing. ShareInvestor regrets that only shortlisted candidates shall be notified.

# Ruby on Rails Developer

# Application Developer (C++/STL)

 $\mathbf{PHP}$ Developer

# **Responsibilities:**

- · Develop quality web-based software modules on schedule with a focus on Ruby and Ruby on Rails applications.
- Explore and utilize the latest web-based technologies.
- Document design specifications, logic concepts and module description.
- Maintain and enhance existing web-based applications.

# **Requirements:**

- Experience in web-based programming/scripting is essential. Candidate must be able to explain clearly technical aspects of his/her past experiences and projects.
- Passion for programming and desire to learn new languages like Go.
- Good Diploma/Degree in Computer Science/Computer Engineering.
- Able to work well in a team and be able to follow documentation and coding standards.
- Knowledge in any of the following would be an added advantage
- Ruby and Ruby on Rails Framework
- Javascript and jQuery library
- Go
- Perl

# **Responsibilities:**

- Deliver quality software modules on schedule.
- Document design specifications, conceptions, module description.
- Maintain and enhance existing applications.

# **Requirements:**

- Passion for programming and desire to learn.
- · Good Diploma/Degree in Computer Science/Computer Engineering.
- Skills in C++ is essential.
- Experience with Visual Studio, networking stack and Golang would be an advantage.
- · Proactive, resourceful and self-motivated with strong analytical skills.
- · Good interpersonal, written and communication skills.
- Able to work with little supervision.

# **Responsibilities:**

- Develop web applications in PHP
- Work with Front-End Developers for integration with visuals.
- Perform R&D work based on new ideas and concepts for future requirements and enhancement.
- Use JSON and REST API's for integration

- Advise and consult on technical queries on web development.
- Present ideas and concepts internally and be creative to propose and deliver solutions
- Provide support and maintenance for all related projects.
- Be actively involved in internal discussions, brainstorm-sessions, and other meetings.

# **Requirements:**

- Bachelor's Degree/Diploma in Computer Science; Information Technology or equivalent.
- Minimum 3-5 years of experience working with at least one of the following PHP based frameworks: Symfony, WordPress
- Experience with AWS & Containerisation (Docker, GitLab, Podman) strongly preferred.
- · Proven experience developing custom modules or framework extensions
- Very comfortable integrating with 3rd party APIs
- Strong skills in PHP, MySQL, BootStrap, HTML, CSS, Javascript/Jquery.
- Excellent communication skills to support healthy relationships with teammates and clients
- Good problem solving capabilities
- Able to showcase PHP projects which the candidate has implemented before.
- Familiar with secure coding practices



Definition

# SHARIAH GEMS | 12

**Technical Analysis** 

# **SHARIAH MOMENTUM UP STOCKS**

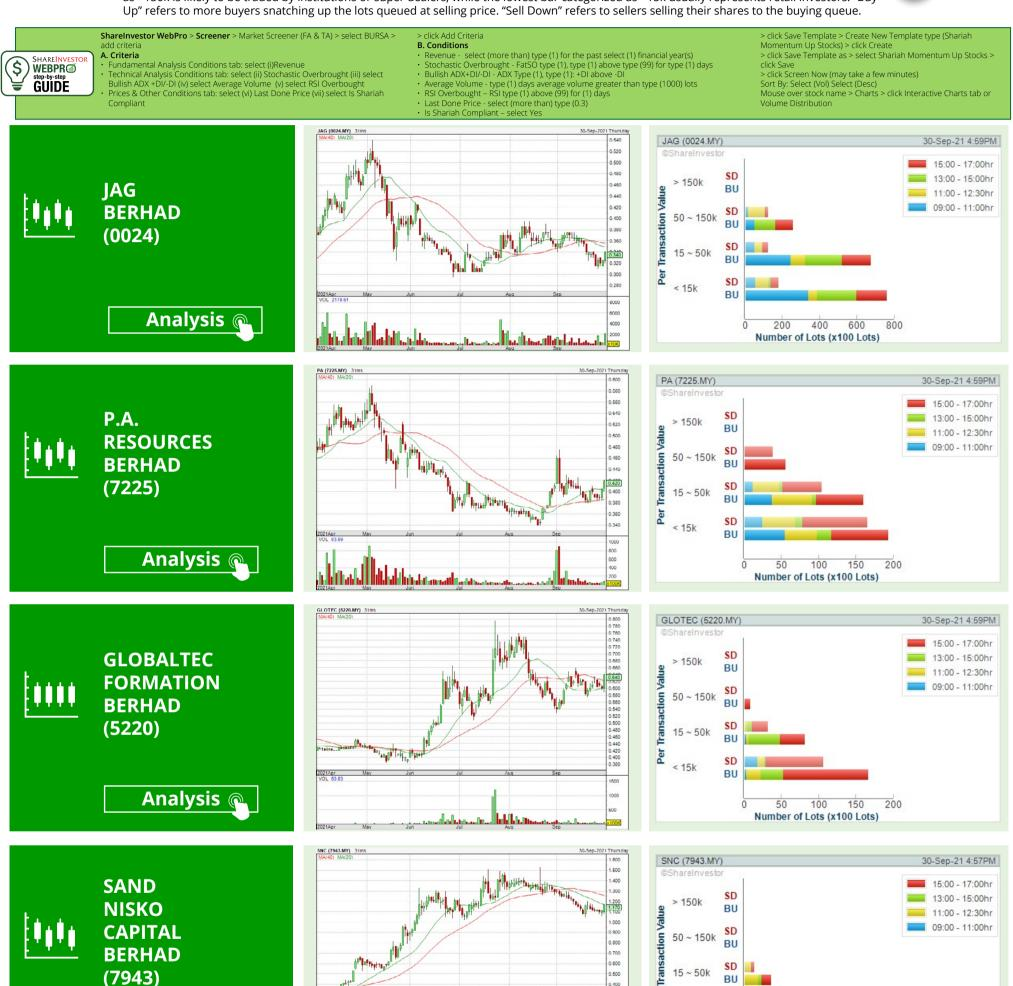
# Price & Volume Distribution Charts (as at Yesterday)

Shariah compliant stocks with Technical Analysis showing Bullish Momentum and Price Uptrend. The share price closed at the highest price

yesterday. Both the highest and lowest price were higher than the previous day's highest and lowest price.

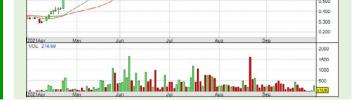
Volume Distribution Chart is a statistical interpretation of the current sentiment on each stock in graphical format. The highest bar categorized **Chart Guide** as >150k is likely to be traded by institutions or super dealers, while the lowest bar categorized as <15k usually represents retail investors. "Buy Up" refers to more buyers snatching up the lots queued at selling price. "Sell Down" refers to sellers selling their shares to the buying queue.







(7943)





BU



0.500

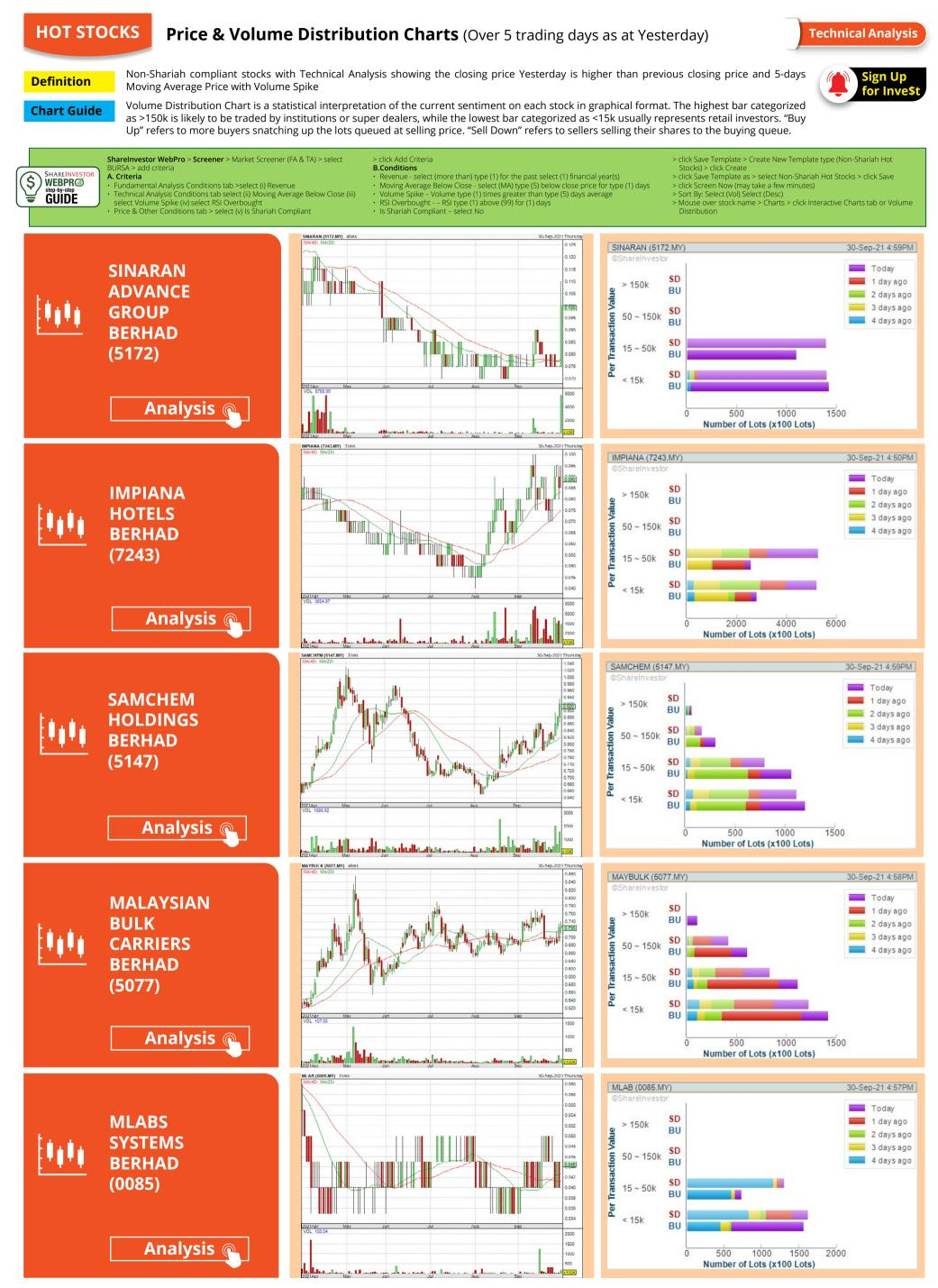
0.400

0.300

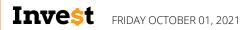
ъ

Disclaimer: The information on this page is provided as a service to readers. It does not constitute financial advice and/or any investment recommendations. Past performance is not indicative of future results. We assume no liability for damages resulting from or arising out of the use of such information. It would be best if you did your own research to make your personal investment decisions wisely or consult a licenced investment advisor.





Disclaimer: The information on this page is provided as a service to readers. It does not constitute financial advice and/or any investment recommendations. Past performance is not indicative of future results. We assume no liability for damages resulting from or arising out of the use of such information. It would be best if you did your own research to make your personal investment decisions wisely or consult a licenced investment advisor.



### **UP TRENDING STOCKS** Price & Volume Distribution Charts (Over 5 trading days as at Yesterday)

# **Technical Analysis**



## Stocks with Technical Analysis showing Bullish Momentum and Price Uptrend.

Volume Distribution Chart is a statistical interpretation of the current sentiment on each stock in graphical format. The highest bar categorized as >150k is likely to be traded by institutions or super dealers, while the lowest bar categorized as <15k usually represents retail investors. "Buy Up" refers to more buyers snatching up the lots queued at selling price. "Sell Down" refers to sellers selling their shares to the buying queue.

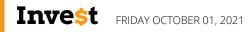






BU


Disclaimer: The information on this page is provided as a service to readers. It does not constitute financial advice and/or any investment recommendations. Past performance is not indicative of future results. We assume no liability for damages resulting from or arising out of the use of such information. It would be best if you did your own research to make your personal investment decisions wisely or consult a licenced investment advisor



### **GROWTH STOCKS** Price & Total Shareholder Return (as at Yesterday)

**Fundamental Analysis** 

**GROWTH STOCKS** 15



SHARE NVEST

GUIDE

\$

A growth company is any company whose business generates significant positive cash flows or earnings which increase at significantly faster rates than the overall economy. A growth company tends to have very profitable reinvestment opportunities for its own retained earnings.



### **Chart Guide** Total Shareholder Return (TSR) combines share price appreciation and dividends paid to show the total return to the shareholder expressed as a percentage.

ShareInvestor WebPro > Screener > Market Screener (FA & TA) > select BURSA A.Criteria Fundamental Analysis Conditions tab > select (i) Free Cash Flow, (ii) Revenue Growth, (iii) Gross Profit (Earnings) Margin, (iv) Quality of Earnings, (v) Total Shareholder Returns, > click Add Criteria Fundamental Ana
 > click Add Criteria ental Analysis Conditions tab >select (vi) Total Shareholder Returns

- **B.Conditions (Criteria Filters)**
- Free Cash Flow select (more than) type (1) for the past select (1) financial year(s) Revenue Growth select (more than) type (1) for the past select (1) financial year(s) Gross Profit (Earnings) Margin select (more than) type (30) % for the past select (1) financial
- Quality of Earnings select (more than) type (1) for the past select (1) financial year(s) Quality of Earnings select (more than) type (5) % for the past select (3) financial year(s) Total Shareholder Return select (more than) type (5) % for the past select (5) financial year(s)

> click Save Template > Create New Template type (Growth Companies) > click Create
> click Save Template as > select Growth Companies > click

- Save

> Sorte Now (may take a few minutes)
 > Sort By: Select (Revenue Growth) Select (Desc)
 > Mouse over stock name > Factsheet > looking for Total Shareholder Return

Total Shareholder Return

+1.22%

+1.22%

14.43 %

-18.63 %

-46.70 %

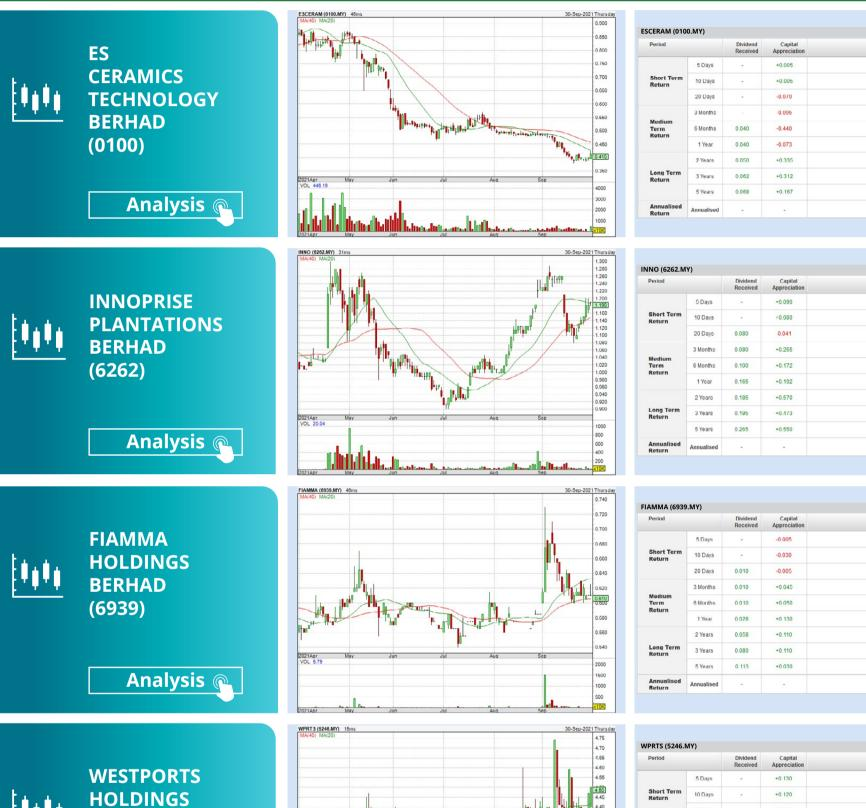
-6.76 %

+481.25 %

+363.11 %

+94.76 %

+14.26 %



Period		Dividend	Capital	Total Shareholder Ret	urn
		Received Appreciation			
Short Term Return	5 Days		+0.090		+8.18 %
	10 Days	2	+0.000		+7.21 %
	20 Days	0.080	-0.041		+3.17 %
Medium Term Return	3 Months	0.080	+0.255		+35.83 %
	6 Months	0.100	+0.172	_	+26.72 %
	1 Year	0.165	+0.192		+35.77 %
Long Term Return	2 Years	0.185	+0.570		+121.77 9
	3 Years	0.195	+0.473		+93.17 %
	5 Years	0.265	+0.550		+127.34 9
Annualised	Annualised			-	+17.85 %

Period		Dividend Received	Capital Appreciation	Total Shareholder Return	
	5 Days		-0.005	1	-0.81 %
Short Term Return	10 Days		-0.030		-4.69 %
	20 Days	0.010	-0.005	1	+0.81 %
Medium Term Return	3 Months	0.010	+0.045	-	+9.73 %
	6 Months	0 0 10	+0.050	_	+10.71
	1 Year	0 028	+0.130	_	+32.92
Long Term Return	2 Years	0.058	+0.110		+33.60 1
	3 Years	0.080	+0.110		+38.00 1
	5 Years	0.113	+0.030	_	+24.66
Annualised	Annualised	-	-	-	•4.51 %

Period		Dividend Capital Received Appreciation		Total Shareholder Return		
Short Term Return	5 Days		+0 130		+2.97 %	
	10 Days		+0 120		+2.74 %	
	20 Days		+0.150		+3.45 %	
Medium Term Return	3 Months	0.085	+0 290	-	+8.91 %	
	6 Months	0.085	+0.300	-	+9.17 %	
	1 Year	0 150	+0.640		+20.47	



BERHAD

(5246)



TATATE LANDAL, TETOMORIZETOMORE

.40

1,35

4 25

4.20 4.15 .10





Period		Dividend Received	Capital Appreciation	Total Shareholder Ro	eturn
	5 Days	-	-0.050	1	-1.09 %
Short Term Return	10 Days	-	-0.030		-0.66 %
	20 Days		-0.050	l	-1.09 %
Medium Term Return	3 Months	-	-0.137	1	-2.92 %
	6 Months	-	-0.217		-4.55 %
	1 Year	0.331	+0.609		•23.05 %
Long Term Return	2 Years	0.621	+1.644		•77.94 %
	3 Years	0.827	+1.942		•106.17 %
	5 Years	1.172	+2.048		+128.70 %
Annualised	Annualised	-	2	-	+17.99%

Disclaimer: The information on this page is provided as a service to readers. It does not constitute financial advice and/or any investment recommendations. Past performance is not indicative of future results. We assume no liability for damages resulting from or arising out of the use of such information. It would be best if you did your own research to make your personal investment decisions wisely or consult a licenced investment advisor.



> add criteria

A.Criteria

> click Add Criteria

ShareInvestor WebPro > Screener > Market Screener (FA & TA) > select

Fundamental Analysis Conditions tab > select (i) Dividend Yield, (ii) Dividend
 Payout, (iii) Total Debt To Equity, (iv) Total Shareholder Returns
 click Add Criteria

· Fundamental Analysis Conditions tab >select (v) Total Shareholder Returns

**DIVIDEND STOCKS** 

# **DIVIDEND STOCKS** 16



Dividend Yield - select (more than) type (5) % for the past select (1) financial year(s) Dividend Payout (Historical) - select (more than) type (0.5) times for the past select (1)

Total Debt To Equity – select (less than) type (1) for the past select (1) financial year(s) Total Shareholder Return – select (more than) type (5) % for the past select (3) financial

year(s) Total Shareholder Return – select (more than) type (5) % for the past select (5) financial



GUIDE

Ê

Definition

distributing earnings back to shareholders. Total Shareholder Return (TSR) combines share price appreciation and dividends paid to show the total return to the shareholder expressed as a percentage.

financial year(s)

year(s)

**B.Conditions (Criteria Filters)** 

 click Save Template > Create New Template type (Dividend Companies) > click Create
 > click Save Template as > select Dividend Companies > click Save

- > Sort By: Select (Dividend Yield) Select (Desc)
  > Mouse over stock name > Factsheet > looking for Total Shareholder Return





Period		Dividend Received	Capital Appreciation	Total Shareholder Return	
	5 Days	-	+0.070		+2.49 %
Short Term Return	10 Days		-0.320		-10.00 %
	20 Days	-	-1.040		-26.53 %
Medium Term Return	3 Months		-1.290		-30.94 %
	6 Months	0.180	-1.589		-31.53 %
	1 Year	0.682	-5.325	-	-56.59 %
Long Term Return	2 Years	0.822	+1.400	-	•150.14 9
	3 Years	0 907	+1 117	-	+114.80 9
	5 Years	1.207	+2.038		+385.39 %
Annualised Return	Annualised	-	-		+37.16 %



	00.MY)				
Period		Dividend Capital Received Appreciation		Total Shareholder Return	
	5 Days		+0.005		+1.22 %
Short Term Return	10 Days		+0.005		+1.22 %
	20 Days		-0.070		-14.43 %
Medium Term Return	3 Months		-0.005	×	-18.63 %
	6 Months	0.040	-0.440		-46.78 %
	1 Year	0.040	-0.073	l.	6.76 %
Long Term Return	2 Years	0.050	+0.335	_	+401.25 %
	3 Years	0.062	+0.312		+363.11 9
	5 Years	0.068	+0.167	-	+94.76%
Annualised	Annualised		-		•14.26 %

ZHULIAN
CORPORATION
BERHAD
(5131)

Analysis 🕥

**TECHNOLOGY** 

**BERHAD** 

(0100)



**TALIWORKS** CORPORATION BERHAD (8524)





Period		Dividend Received	Capital Appreciation	Total Shareholder Re	turn
	5 Days		+0.010		+0.54 %
Short Term Return	10 Days	-			
	20 Days	-	-0.010	L	-0.54 %
Medium Term Return	3 Months	0.030	-0.040	1	-0.53 %
	6 Months	0.060	-0.050		+0.53 %
	1 Year	0 170	+0 420		+41.26 %
Long Term Return	2 Years	0.310	+0.334		+42.48 %
	3 Years	0.410	+0.496		+66.91 9
	5 Years	0.555	+0.592		+91.10 9
Annualised	Annualised				+13.84 9

Period		Dividend Received	Capital Appreciation	Total Shareholder Rel	um
	5 Days		-0.005	1	-0.60 %
Short Term Return	10 Days		-0.010	1	1.20 %
	20 Days	0.017	-0.020	l.	-0.36 %
Medium Term Return	3 Months	0.017	-0.005		•1.45 %
	6 Months	0.033	-0.005		+3.37 %
	1 Year	0.066	-0.015	-	+6.07 %
Long Term Return	2 Years	0.140	-0.095		+4.89 %
	3 Years	0.176	-0.057	_	+13.49
	5 Years	0.316	-0.081		+25.94
Annualised	Annualised			-	+4.72%





I.I.

n. II.,

HARBOUR (2062.MY



0.900

0.850

0.800

5000

4000

2000

Total Shareholder Return Dividend Received Capital Appreciati +33.67 % +0.335 +0.320 +31.68 % +0.320 +31.68 % 100 +0.280 •26.67 % Mediur Term Return +0.465 +53.76 % 1 Year 0.010 +0 860 +185.11 % +0.710 +117.74 % 2 Years 0.020 Long Term Return 3 Years 0.030 +0.610 +88.89 % +48.40 % 5 Years 0.065 +0.390 Annuali: Return +8.22% Annualised

**HARBOUR-LINK** GROUP .... **BERHAD** (2062)



# LONG COMPANIES | 17

# **Long Companies**

# Definition

Top 10 stocks with Technical Analysis plus Pattern Matching by 60 pre-defined indicators by the system showing a higher probability of bullish sentiment on the share price.

SHARE INVESTOR

GUIDE

Ĭ

Volume: 352,082

# HARBOUR-LINK GROUP BHD (2062)

# HARBOUR

Price updated at 30 Sep 2021 16:59					
1 220	Change: +0.020				
Last: <b>1.330</b>	Change (0/4); +				

1 220	chan	80.	•		
Last: <b>1.330</b>	Chan	ge (%): +	1.53	Range: 1.260 - 1.420	
TA Scanner Results bas	ed on h	istorical dat	a up to 30 Se	ep 2021	
Condition		Signal		Explanation	
Bollinger Band: Bullisl Long Term Volatility Breakout and Trendir			band(33,1). 2. Volume a	ce above upper bollinger above average volume(50). volume(50) is above 300,000.	
Bollinger Band: Bullish Short Term Volatility Breakout and Trending		Long	band(33,1). 2. Volume a	ce above upper bollinger above average volume(10). volume(10) is above 300,000.	
Bollinger Band: High Above Upper Bollinger Band		Neutral	<ol> <li>High above upper bollinger band(20,2)</li> <li>Average volume(5) is above 100,000.</li> </ol>		
Donchian Channels: High Above Upper Donchian Channels		Long	High crossed above the upper Donchiar Channel(14,4)		
MACD: Bullish MACD Crossover		Long	<ol> <li>MACD(12,26) diff line crossed above the MACD(12,26) signal line.</li> <li>MACD Histogram(12,26) is above 0.</li> </ol>		
Parabolic SAR: Bearish Parabolic SAR Reversal		Neutral	1. Parabolic SAR 1 day ago above close price 1 day ago for the last 5 days. 2. Parabolic SAR below close price		
Price: New 52 Week High		Long	<ol> <li>Stock reach a new 52 week high.</li> <li>Average volume(30) is above 50000.</li> </ol>		
Volume: 10 Days large value Buy Up trade		Long	1. 150K value Buy Up greater than Sell Down by 20% for 10 days. 2. 50K-100K value Buy Up greater thar Sell Down by 20% for 10 days. 3. Average volume(10) is above 10000		
Volume: 5 Days large value Buy Up trade		Long	1. 150K value Buy Up greater than Sell Down by 20% for 5 days. 2. 50K-100K value Buy Up greater than Sell Down by 20% for 5 days. 3. Average volume(10) is above 100000		
Volume: Volume Spike	e	Long	average vo 2. Volume a	s more than 500% above lume(10). above 200000. ce above 0.10	

# HONG SENG CONSOLIDATED BERHAD (0041)

# HONGSENG

Price updated at 30 Sep 2021 16:59

	Chan	ge: <b>+0.18</b>	0	Volume: <b>56,764</b>
Last: <b>2.420</b>	Chan	ge (%): 🔸	8.04	Range: <b>2.180 - 2.430</b>
TA Scanner Results base	ed on hi	istorical dat	a up to 30	Sep 2021
Condition		Signal		Explanation
Bollinger Band: High A Upper Bollinger Band	bove	Neutral	band(20,2	oove upper bollinger 2). e volume(5) is above 100,000.
Candlestick: Bullish Engulfing		Long	Bullish: E	ngulfing
Donchian Channels: H Above Upper Donchia Channels		Long	High cros Channel(	sed above the upper Donchian 14,4)
MACD: Bullish MACD Crossover		Long	the MACE	12,26) diff line crossed above D(12,26) signal line. Histogram(12,26) is above 0.
Price: New 52 Week H	igh	Long		each a new 52 week high. e volume(30) is above 50000.
Volume: 10 Days large Buy Up trade	value	Long	Down by 2. 50K-10 Sell Dowr	alue Buy Up greater than Sell 20% for 10 days. OK value Buy Up greater than by 20% for 10 days. e volume(10) is above 1000000
Volume: 5 Days large v Buy Up trade	/alue	Long	Down by 2. 50K-10 Sell Dowr	alue Buy Up greater than Sell 20% for 5 days. 0K value Buy Up greater than by 20% for 5 days. e volume(10) is above 1000000
Volume: Consecutive I Of Increasing Average Volume		Long	increasin	e Volume(20) has been g over the last 2 weeks. e volume(20) is above 100000

# GAS MALAYSIA BERHAD (5209)

ShareInvestor WebPro > Screener > Predefined TA Screens > select market BURSA > Most Long Signals > click Scan Results or mouse over each

company > Charts > click Interactive Charts for Price & Volume Distribution

### GASMSIA Price updated at 30 Sep 2021 16:13

		Volume: <b>833</b>	
Last: <b>2.740</b>	Change (%): -	Range: 2.730 - 2.750	
TA Scanner Results based on historical data up to 30 Sep 2021			

Condition	Signal	Explanation		
Bollinger Band: Bullish Lower Bollinger Band Support	Long	<ol> <li>Low 1 day ago below lower bollinger band(20,2).</li> <li>Close above close 1 day ago.</li> <li>Average volume(5) is above 100,000.</li> </ol>		
Bollinger Band: High Above Upper Bollinger Band	Neutral	1. High above upper bollinger band(20,2). 2. Average volume(5) is above 100,000.		
DM: Bullish Directional Movement	Long	-DI(14) crossed below +DI(14)		
Donchian Channels: High Above Upper Donchian Channels	Long	High crossed above the upper Donchian Channel(14,4)		
MA: Bullish Price Crossover	Long	<ol> <li>Close price crossed above MA(40) within the last 1 day.</li> <li>Previous day close price is below the MA(10) for the last 5 days</li> </ol>		
MA: Long Term Bullish Moving Average Crossover	Long	MA(50) crossed above MA(200) within the last 1 day.		
Parabolic SAR: Bearish Parabolic SAR Reversal	Neutral	1. Parabolic SAR 1 day ago above close price 1 day ago for the last 5 days. 2. Parabolic SAR below close price		

# KPJ HEALTHCARE BHD (5878)

# KPJ

Price updated at 30 Sep 2021 16:58

Last: <b>1.160</b>	Change: -0.010	Volume: <b>62,549</b>	
Last: <b>1.100</b>	Change (%): -0.85	Range: <b>1.140 - 1.170</b>	
TA Scanner Results bas	ed on historical data up to 30 Se	ep 2021	

Condition	Signal	Explanation
Bollinger Band: Bullish Long Term Volatility Breakout and Trending	Long	<ol> <li>Close price above upper bollinger band(33,1).</li> <li>Volume above average volume(50).</li> <li>Average volume(50) is above 300,000.</li> </ol>
Bollinger Band: Bullish Short Term Volatility Breakout and Trending	Long	<ol> <li>Close price above upper bollinger band(33,1).</li> <li>Volume above average volume(10).</li> <li>Average volume(10) is above 300,000.</li> </ol>
Bollinger Band: High Above Upper Bollinger Band	Neutral	1. High above upper bollinger band(20,2). 2. Average volume(5) is above 100,000.
Donchian Channels: High Above Upper Donchian Channels	Long	High crossed above the upper Donchian Channel(14,4)
MA: Short Term Bullish Moving Average Crossover	Long	MA(10) crossed above MA(15) within the last 1 day.
Price: New 52 Week High	Long	1. Stock reach a new 52 week high. 2. Average volume(30) is above 50000.
Williams %R: Bearish Williams %R	Short	1. Williams %R(26) between 0 and -20. 2. Average volume(5) is above 100,000.

# MEGA FIRST CORPORATION BHD (3069)

# MFCB

Price updated at 30 Sep	2021 16:56			
	Change: +0.040 Change (%): +1.10		Volume: <b>10,466</b>	
Last: <b>3.670</b>			Range: <b>3.600 - 3.690</b>	
TA Scanner Results based on historical data up to 30 Sep 2021				
Condition	Signal		Explanation	

# LIM SEONG HAI CAPITAL BERHAD (03047)

# LSH

Price updated at 30 Sep 2021 11:09				
0.250	Change: -		Volume: -	
Last: <b>0.350</b>	Change (%)	: -	Range: <b>0.350 - 0.350</b>	
TA Scanner Results bas	ed on historica	l data up to 30 Se	ep 2021	
Condition Signal			Explanation	
DM: Bullish Direction Movement	al Long	-DI(14) crossed	below +DI(14)	
Donchian Channels: High Above Upper Donchian Channels	Long	High crossed a Channel(14,4)	bove the upper Donchian	
MA: Short Term Bullis Moving Average Crossover	sh Long	MA(10) crossed 1 day.	above MA(15) within the last	
MACD: Bullish MACD Crossover	Long	MACD(12,26) s	) diff line crossed above the ignal line. gram(12,26) is above 0.	

# CHIN HIN GROUP BERHAD (5273)

# CHINHIN

Price updated at 30 Sep 2021 16:53

Last: <b>1.350</b>	Change: +0.010		0	Volume: <b>15,844</b>
Last: <b>1.330</b>	Chan	ge (%): +	0.75	Range: 1.340 - 1.350
TA Scanner Results bas	ed on h	nistorical dat	a up to 30 Se	ep 2021
Condition		Signal		Explanation
Accumulation Distribution Bullish Accumulation Distribution	ution:	Long	Accumulat the last 7 d	ion distribution increasing for lays
Donchian Channels: H Above Upper Donchia Channels		Long	High cross Channel(14	ed above the upper Donchian 4,4)
Volume: 10 Days larg value Buy Up trade	e	Long	Down by 2 2. 50K-100 Sell Down	ue Buy Up greater than Sell 0% for 10 days. K value Buy Up greater than by 20% for 10 days. volume(10) is above 1000000
Volume: 5 Days large Buy Up trade	value	Long	Down by 2 2. 50K-100 Sell Down	ue Buy Up greater than Sell 0% for 5 days. K value Buy Up greater than by 20% for 5 days. volume(10) is above 1000000
Williams %R: Bearish Williams %R		Short		%R(26) between 0 and -20. volume(5) is above 100,000

# HPP HOLDINGS BERHAD (0228)

# **HPPHB**

Price updated at 30 Sep 2021 16:58

Last: 0.525 Chang		ge: <b>+0.00</b>	5	Volume: 21,981
Last: <b>U.323</b>	Chang	ge (%): +	0.96	Range: <b>0.515 - 0.550</b>
TA Scanner Results bas	ed on hi	storical dat	a up to 30 Se	ep 2021
Condition		Signal		Explanation
Bollinger Band: Bullis Term Volatility Break and Trending		Long	band(33,1) 2. Volume	ice above upper bollinger ). above average volume(50). volume(50) is above 300,000.
Bollinger Band: Bullis Short Term Volatility Breakout and Trendir		Long	band(33,1) 2. Volume	rice above upper bollinger ). above average volume(10). volume(10) is above 300,000.
Bollinger Band: High Upper Bollinger Banc		Neutral	band(20,2)	ove upper bollinger ). · volume(5) is above 100,000.
MACD: Bullish MACD Crossover		Long	the MACD	2,26) diff line crossed above (12,26) signal line. listogram(12,26) is above 0.
RSI: Short Term RSI 5 Bullish Crossover	0	Long	last 1 day 50 for the 2. Volume	crossed above 50 within the and RSI(20) 1 day ago below last 5 days. above average volume(125). volume(5) is above 100,000.
Williams %R: Bearish Williams %R		Short		s %R(26) between 0 and -20. volume(5) is above 100,000.



SHIN YANG SHIPPING CORP BHD (5173)

Williams %R: Bearish	Short	1. Williams %R(26) between 0 and -20.
Williams %R		2. Average volume(5) is above 100,000.

	1

NYLEX (M) BHD (4944)

# NYLEX

Price updated at 30 Sep 2021 16:59

Last: <b>1.110</b>	Change: +0.145	Volume: 281,576
Last: I.IIU	Change (%): +15.03	Range: <b>0.955 - 1.220</b>

TA Scanner Results based on historical data up to 30 Sep 2021

Condition	Signal	Explanation
Candlestick: Bullish Harami	Long	Bullish: Harami
Volume: 10 Days large value Buy Up trade	Long	<ul> <li>"1. 150K value Buy Up greater than Sell own by 20% for 10 days.</li> <li>2. 50K-100K value Buy Up greater than Sell Down by 20% for 10 days.</li> <li>3. Average volume(10) is above 1000000</li> </ul>
Volume: 5 Days large value Buy Up trade	Long	1. 150K value Buy Up greater than Sell Down by 20% for 5 days. 2. 50K-100K value Buy Up greater than Sell Down by 20% for 5 days. 3. Average volume(10) is above 1000000
Volume: Consecutive Days Of Increasing Average Volume	Long	1. Average Volume(20) has been increasing over the last 2 weeks. 2. Average volume(20) is above 100000

	-	
Bollinger Band: Bullish Long Term Volatility Breakout and Trending	Long	<ol> <li>Close price above upper bollinger band(33,1).</li> <li>Volume above average volume(50).</li> <li>Average volume(50) is above 300,000.</li> </ol>
Bollinger Band: Bullish Short Term Volatility Breakout and Trending	Long	<ol> <li>Close price above upper bollinger band(33,1).</li> <li>Volume above average volume(10).</li> <li>Average volume(10) is above 300,000.</li> </ol>
Bollinger Band: High Above Upper Bollinger Band	Neutral	1. High above upper bollinger band(20,2). 2. Average volume(5) is above 100,000.
Candlestick: Bullish Engulfing	Long	Bullish: Engulfing
DM: Bullish Directional Movement	Long	-DI(14) crossed below +DI(14)
Donchian Channels: High Above Upper Donchian Channels	Long	High crossed above the upper Donchian Channel(14,4)
RSI: Short Term RSI 50 Bullish Crossover	Long	1. RSI(20) crossed above 50 within the last 1 day and RSI(20) 1 day ago below 50 for the last 5 days. 2. Volume above average volume(125). 3. Average volume(5) is above 100,000.
Williams %R: Bearish Williams %R	Short	1. Williams %R(26) between 0 and -20. 2. Average volume(5) is above 100,000.

Disclaimer: The information on this page is provided as a service to readers. It does not constitute financial advice and/or any investment recommendations. Past performance is not indicative of future results. We assume no liability for damages resulting from or arising out of the use of such information. It would be best if you did your own research to make your personal investment decisions wisely or consult a licenced investment advisor.

# SYSCORP

Price updated at 30 Sep 2021 16:59

0.245	Change: -0.010	Volume: <b>21,168</b>
Last: <b>0.345</b>	Change (%): -2.82	Range: 0.340 - 0.360

TA Scanner Results based on historical data up to 30 Sep 2021

Condition	Signal	Explanation
Bollinger Band: Bullish Long Term Volatility Breakout and Trending	Long	<ol> <li>Close price above upper bollinger band(33,1).</li> <li>Volume above average volume(50).</li> <li>Average volume(50) is above 300,000.</li> </ol>
Bollinger Band: Bullish Short Term Volatility Breakout and Trending	Long	<ol> <li>Close price above upper bollinger band(33,1).</li> <li>Volume above average volume(10).</li> <li>Average volume(10) is above 300,000.</li> </ol>
Bollinger Band: High Above Upper Bollinger Band	Neutral	1. High above upper bollinger band(20,2). 2. Average volume(5) is above 100,000.
MA: Bullish Price Crossover	Long	<ol> <li>Close price crossed above MA(40) within the last 1 day.</li> <li>Previous day close price is below the MA(10) for the last 5 days</li> </ol>
Parabolic SAR: Bearish Parabolic SAR Reversal	Neutral	1. Parabolic SAR 1 day ago above close price 1 day ago for the last 5 days. 2. Parabolic SAR below close price
RSI: Short Term RSI 50 Bullish Crossover	Long	1. RSI(20) crossed above 50 within the last 1 day and RSI(20) 1 day ago below 50 for the last 5 days. 2. Volume above average volume(125). 3. Average volume(5) is above 100,000.

# **INSIDER ACTIVITY** 18



# **Insider Activity**

# Definition

Insider Activity shows the trades made by substantial shareholders or directors of the company. Purchases by the directors and company share buyback may indicate the share price is undervalued and brings confidence to the price trend of the share price.



**ShareInvestor WebPro** > Fundamental > Insider Trades > click Search tab > Select Bursa > **click Stock name** > scroll up and leave at <Select Counter> Type Date Range for Announcement Date > click Search

Effective Change Date	Stock Name	ck Name Buyer/ Seller Name [Classification]		No. of Sha Trade	
			['000] Total	Total	% Held
20 Sep 2021 - 22 Sep 2021	ЗA	MR TEO KWEE HOCK [SSH]	310	50,464	10.294
17 Sep 2021 - 17 Sep 2021	3A	MR TEO KWEE HOCK [SSH]	33	50,154	10.231
21 Sep 2021 - 21 Sep 2021	ABMB	EMPLOYEES PROVIDENT FUND BOARD [SSH]	-251	214,030	13.825
20 Sep 2021 - 20 Sep 2021	ABMB	EMPLOYEES PROVIDENT FUND BOARD [SSH]	68	214,281	13.841
17 Sep 2021 - 17 Sep 2021	ABMB	EMPLOYEES PROVIDENT FUND BOARD [SSH]	-359	214,213	13.837
15 Sep 2021 - 15 Sep 2021	ABMB	EMPLOYEES PROVIDENT FUND BOARD [SSH]	-407	214,572	13.86
14 Sep 2021 - 14 Sep 2021	ABMB	EMPLOYEES PROVIDENT FUND BOARD [SSH]	-35	214,980	13.887
21 Sep 2021 - 21 Sep 2021	AEMULUS	MR ONG CHONG CHEE [DIR/CEO]	-130		
21 Sep 2021 - 21 Sep 2021	AEON	EMPLOYEES PROVIDENT FUND BOARD [SSH]	615	149,776	10.668
20 Sep 2021 - 20 Sep 2021	AEON	EMPLOYEES PROVIDENT FUND BOARD [SSH]	788	149,161	10.624
17 Sep 2021 - 17 Sep 2021	AEON	EMPLOYEES PROVIDENT FUND BOARD [SSH]	-28	148,374	10.568
15 Sep 2021 - 15 Sep 2021	AEON	EMPLOYEES PROVIDENT FUND BOARD [SSH]	-170	148,402	10.57
22 Sep 2021 - 22 Sep 2021	AIMFLEX	MISS TEE SOOK SING [DIR/CEO]	-500	65,039	5.313
22 Sep 2021 - 22 Sep 2021	AIMFLEX	MISS TEE SOOK SING [SSH]	-500	65,039	5.313
23 Sep 2021 - 23 Sep 2021	AIRPORT	KUMPULAN WANG PERSARAAN (DIPERBADANKAN) [SSH]	156	91,757	5.53
21 Sep 2021 - 21 Sep 2021	AIRPORT	EMPLOYEES PROVIDENT FUND BOARD [SSH]	731	258,313	15.569
· · · ·					
20 Sep 2021 - 20 Sep 2021	AIRPORT	EMPLOYEES PROVIDENT FUND BOARD [SSH]	153	257,582	15.525
21 Sep 2021 - 21 Sep 2021	AIRPORT	KUMPULAN WANG PERSARAAN (DIPERBADANKAN) [SSH]	-250	91,601	5.521
17 Sep 2021 - 17 Sep 2021	AIRPORT	EMPLOYEES PROVIDENT FUND BOARD [SSH]	-151	257,420	15.515
22 Sep 2021 - 22 Sep 2021	ALAQAR	JOHOR CORPORATION [SSH]	52	302,500	
21 Sep 2021 - 21 Sep 2021	ALLIANZ	EMPLOYEES PROVIDENT FUND BOARD [SSH]	0.1	11,160	6.287
20 Sep 2021 - 20 Sep 2021	ALLIANZ	EMPLOYEES PROVIDENT FUND BOARD [SSH]	3	11,160	6.287
15 Sep 2021 - 15 Sep 2021	ALLIANZ	EMPLOYEES PROVIDENT FUND BOARD [SSH]	12	11,156	6.285
15 Sep 2021 - 15 Sep 2021	ALSREIT	JOHOR CORPORATION [SSH]		392,053	
15 Sep 2021 - 15 Sep 2021	ALSREIT	JOHOR CORPORATION [SSH]		392,053	
15 Sep 2021 - 15 Sep 2021	ALSREIT	JOHOR CORPORATION [SSH]		392,053	
15 Sep 2021 - 15 Sep 2021	ALSREIT	JOHOR CORPORATION [SSH]		392,053	
			44.670		20.024
21 Sep 2021 - 21 Sep 2021	AME	MR LIM YOOK KIM [DIR/CEO]	44,678	134,035	20.921
21 Sep 2021 - 21 Sep 2021	AME	MR LIM YOOK KIM [SSH]	44,678	134,035	20.921
21 Sep 2021 - 21 Sep 2021	AME	MR LEE CHAI [DIR/CEO]	44,111	132,333	20.655
21 Sep 2021 - 21 Sep 2021	AME	MR LEE CHAI [SSH]	44,111	132,333	20.655
21 Sep 2021 - 21 Sep 2021	AME	MR KANG AH CHEE [DIR/CEO]	43,858	131,573	20.536
21 Sep 2021 - 21 Sep 2021	AME	MR KANG AH CHEE [SSH]	43,858	131,573	20.536
21 Sep 2021 - 21 Sep 2021	AME	MR LEE SAI BOON [DIR/CEO]	15,790	47,369	7.394
21 Sep 2021 - 21 Sep 2021	AME	MR LEE SAI BOON [SSH]	15,790	47,369	7.394
21 Sep 2021 - 21 Sep 2021	AME	MR KANG KOH WEI [DIR/CEO]	163	488	0.076
21 Sep 2021 - 21 Sep 2021	AME	MISS LIM PEI SHI [DIR/CEO]	145	435	0.068
	AME		112	336	0.052
21 Sep 2021 - 21 Sep 2021		MISS LEE LING SIEN [DIR/CEO]			
21 Sep 2021 - 21 Sep 2021	AME	MR WEE SOON CHIT [DIR/CEO]	70	210	0.033
21 Sep 2021 - 21 Sep 2021	AME	MR CHANG TIAN KWANG [DIR/CEO]	60	180	0.028
21 Sep 2021 - 21 Sep 2021	AME	YM TENGKU AZRINA BINTI RAJA ABDUL AZIZ [DIR/CEO]	50	150	0.023
21 Sep 2021 - 21 Sep 2021	AME	MISS TAN LAY BENG [DIR/CEO]	15	45	0.007
21 Sep 2021 - 21 Sep 2021	AMPROP	AMCORP GROUP BERHAD [SSH]	29,359	1,024,985	79.625
21 Sep 2021 - 21 Sep 2021	AMPROP	TAN SRI AZMAN HASHIM [SSH]		1,024,985	79.625
21 Sep 2021 - 21 Sep 2021	AMPROP	CLEAR GOAL SDN BHD [SSH]	29,359	1,024,985	79.625
20 Sep 2021 - 21 Sep 2021	АРВ	TAN TENG KHUAN [DIR/CEO]	-12	58	0.053
15 Sep 2021 - 15 Sep 2021	APB	TAN TENG KHUAN [DIR/CEO]	-16	70	0.064
21 Sep 2021 - 21 Sep 2021	ASTRO	EMPLOYEES PROVIDENT FUND BOARD ("EPF") [SSH]	565	362,295	6.948
20 Sep 2021 - 20 Sep 2021	ASTRO	EMPLOYEES PROVIDENT FUND BOARD ("EPP") [SSH]	389	361,730	6.937
17 Sep 2021 - 17 Sep 2021	ASTRO	EMPLOYEES PROVIDENT FUND BOARD ("EPF") [SSH]	300	361,341	6.93
15 Sep 2021 - 15 Sep 2021	ASTRO	EMPLOYEES PROVIDENT FUND BOARD ("EPF") [SSH]	300	361,041	6.924
24 Sep 2021 - 24 Sep 2021	AXIATA	DATO MOHD IZZADDIN BIN IDRIS [DIR/CEO]	886	1,185	0.013
14 Sep 2021 - 14 Sep 2021	AXIATA	EMPLOYEES PROVIDENT FUND BOARD [SSH]	396	1,557,997	16.985
21 Sep 2021 - 21 Sep 2021	AXREIT	EMPLOYEES PROVIDENT FUND BOARD [SSH]	30	225,227	15.571
20 Sep 2021 - 20 Sep 2021	AXREIT	EMPLOYEES PROVIDENT FUND BOARD [SSH]	852	225,197	15.569
17 Sep 2021 - 17 Sep 2021	AXREIT	EMPLOYEES PROVIDENT FUND BOARD [SSH]	550	224,346	15.51
15 Sep 2021 - 15 Sep 2021	AXREIT	EMPLOYEES PROVIDENT FUND BOARD [SSH]	800	223,796	15.472
14 Sep 2021 - 14 Sep 2021	AXREIT	EMPLOYEES PROVIDENT FUND BOARD [SSH]	84	222,996	15.416
22 Sep 2021 - 22 Sep 2021	AYS	MR TOH TUAN SUN [DIR/CEO]	-400	100	0.026
22 Sep 2021 - 22 Sep 2021	BAHVEST	DATUK LO FUI MING [DIR/CEO]	61	190,207	15.43
22 Sep 2021 - 22 Sep 2021	BAHVEST	DATUK LO FUI MING [SSH]	61	190,207	15.43
21 Sep 2021 - 21 Sep 2021	BAHVEST	DATUK LO FUI MING [DIR/CEO]	400	190,146	15.43
21 Sep 2021 - 21 Sep 2021	BAHVEST	DATUK LO FUI MING [SSH]	400	190,146	15.43
20 Sep 2021 - 20 Sep 2021	BAHVEST	DATUK LO FUI MING [DIR/CEO]	300	189,746	15.4
20 Sep 2021 - 20 Sep 2021	BAHVEST	DATUK LO FUI MING [SSH]	300	189,746	15.4
21 Sep 2021 - 21 Sep 2021	BAUTO	EMPLOYEES PROVIDENT FUND BOARD [SSH]	-23	227,987	19.63
20 Sep 2021 - 20 Sep 2021	BAUTO	DATO' AMER HAMZAH BIN AHMAD [SSH]	60	171,144	14.736
	0.010	Letter a substantia and a substantia (South			. 4./ 30

Effective Change Date	Stock Name	Buyer/ Seller Name [Classification]	Bought / (Sold) ['000]	No. of Sha Trade	
			Total	Total	% Held
20 Sep 2021 - 20 Sep 2021	BAUTO	DATO' SRI YEOH CHOON SAN [DIR/CEO]	60	170,188	14.653
20 Sep 2021 - 20 Sep 2021	BAUTO	DATO' LEE KOK CHUAN [DIR/CEO]	60	168,651	14.521
20 Sep 2021 - 20 Sep 2021	BAUTO	DATO' LEE KOK CHUAN [SSH]	60	168,651	14.521
20 Sep 2021 - 20 Sep 2021	BAUTO	DYNAMIC MILESTONE SDN BHD [SSH]	60	166,700	14.353
15 Sep 2021 - 15 Sep 2021	BAUTO	EMPLOYEES PROVIDENT FUND BOARD [SSH]	-27	228,010	19.632
17 Sep 2021 - 17 Sep 2021 15 Sep 2021 - 17 Sep 2021	BAUTO	KUMPULAN WANG PERSARAAN (DIPERBADANKAN) [SSH]	-10 120	171,084	14.731
15 Sep 2021 - 17 Sep 2021	BAUTO	DATO' AMER HAMZAH BIN AHMAD [SSH] DATO' SRI YEOH CHOON SAN [SSH]	120	170,128	14.731
15 Sep 2021 - 17 Sep 2021	BAUTO	DATO' SRI YEOH CHOON SAN (DSH)	120	170,128	14.648
15 Sep 2021 - 17 Sep 2021	BAUTO	DATO' LEE KOK CHUAN [SSH]	120	168,591	14.516
15 Sep 2021 - 17 Sep 2021	BAUTO	DATO' LEE KOK CHUAN [DIR/CEO]	120	168,591	14.516
15 Sep 2021 - 17 Sep 2021	BAUTO	DYNAMIC MILESTONE SDN BHD [SSH]	120	166,640	14.348
14 Sep 2021 - 14 Sep 2021	BAUTO	EMPLOYEES PROVIDENT FUND BOARD [SSH]	-171	228,037	19.634
17 Sep 2021 - 17 Sep 2021	BIMB	EMPLOYEES PROVIDENT FUND BOARD [SSH]	-266	271,889	13.098
15 Sep 2021 - 15 Sep 2021	BIMB	EMPLOYEES PROVIDENT FUND BOARD [SSH]	-300	272,155	13.11
14 Sep 2021 - 14 Sep 2021	BIMB	EMPLOYEES PROVIDENT FUND BOARD [SSH]	-210	272,455	13.125
22 Sep 2021 - 22 Sep 2021	BINACOM	DATO' SEOW THIAM FATT [DIR/CEO]	-70	230	0.08
20 Sep 2021 - 21 Sep 2021	BJCORP-LD	TAN SRI DATO' SERI VINCENT TAN CHEE YIOUN [DIR/CEO]	-1,014	180,368	38.802
24 Sep 2021 - 24 Sep 2021	BORNOIL	DATUK JOSEPH LEE YOK MIN @ AMBROSE [DIR/CEO]	200	149,689	2.074
23 Sep 2021 - 23 Sep 2021	BORNOIL	VICTORIA LIMITED [SSH]	-2,000	1,262,608	15.861
23 Sep 2021 - 23 Sep 2021	BORNOIL	DATUK JOSEPH LEE YOK MIN @ AMBROSE [DIR/CEO]	2,000	149,489	2.067
20 Sep 2021 - 20 Sep 2021	BSTEAD	KUMPULAN WANG PERSARAAN (DIPERBADANKAN) [SSH]	-475	148,800	7.341
17 Sep 2021 - 17 Sep 2021	BSTEAD	KUMPULAN WANG PERSARAAN (DIPERBADANKAN) [SSH]	-464	149,275	7.364
15 Sep 2021 - 15 Sep 2021	BURSA	EMPLOYEES PROVIDENT FUND BOARD [SSH]	305	59,971	7.41
22 Sep 2021 - 22 Sep 2021	СННВ	TAN SRI LEE KIM TIONG @ LEE KIM YEW [DIR/CEO]	7	179,553	65.63
22 Sep 2021 - 22 Sep 2021	СННВ	TAN SRI LEE KIM TIONG @ LEE KIM YEW [SSH]	7	179,553	65.63
20 Sep 2021 - 20 Sep 2021	СННВ	TAN SRI LEE KIM TIONG @ LEE KIM YEW [DIR/CEO]	6	179,546	65.634
20 Sep 2021 - 20 Sep 2021	СННВ	TAN SRI LEE KIM TIONG @ LEE KIM YEW [SSH]	6	179,546	65.634
17 Sep 2021 - 17 Sep 2021	СННВ	TAN SRI LEE KIM TIONG @ LEE KIM YEW [DIR/CEO]	8	179,540	65.632
17 Sep 2021 - 17 Sep 2021	СННВ	TAN SRI LEE KIM TIONG @ LEE KIM YEW [SSH]	8	179,540	65.632
22 Sep 2021 - 22 Sep 2021	CHOOBEE	MADAM LIM MEE HWA [SSH]	250	6,725	5.144
22 Sep 2021 - 22 Sep 2021	CIMB	KUMPULAN WANG PERSARAAN (DIPERBADANKAN) [SSH]	276	684,152	6.83
20 Sep 2021 - 20 Sep 2021	CIMB	EMPLOYEES PROVIDENT FUND BOARD [SSH]	644	1,515,165	15.13
21 Sep 2021 - 21 Sep 2021	CIMB	KUMPULAN WANG PERSARAAN (DIPERBADANKAN) [SSH]	279	683,876	6.83
17 Sep 2021 - 17 Sep 2021	СІМВ	EMPLOYEES PROVIDENT FUND BOARD [SSH]	-1,658	1,514,521	15.12
20 Sep 2021 - 20 Sep 2021	CIMB	KUMPULAN WANG PERSARAAN (DIPERBADANKAN) [SSH]	400	683,597	6.83
15 Sep 2021 - 15 Sep 2021	СІМВ	EMPLOYEES PROVIDENT FUND BOARD [SSH]	-455	1,516,180	15.14
15 Sep 2021 - 15 Sep 2021	CIMB	KUMPULAN WANG PERSARAAN (DIPERBADANKAN) [SSH]	-250	683,197	6.82
14 Sep 2021 - 14 Sep 2021	CIMB	EMPLOYEES PROVIDENT FUND BOARD [SSH]	-911	1,516,634	15.14
21 Sep 2021 - 21 Sep 2021	COMFORT	DATO' LAU ENG GUANG [DIR/CEO]	-800	19,862	11.40
20 Sep 2021 - 23 Sep 2021	CRG	DATO' SRI CHIANG FONG YEE [DIR/CEO]	68	248,079	30.792
20 Sep 2021 - 23 Sep 2021	CRG	DATO' SRI CHIANG FONG YEE [SSH]	68	174,439	21.652
22 Sep 2021 - 22 Sep 2021	CVIEW	MR LAW KIT TAT [DIR/CEO]	750	23,758	23.758
20 Sep 2021 - 22 Sep 2021	DAIBOCI	SCIENTEX BERHAD [SSH]	2,295	216,143	66.024
20 Sep 2021 - 22 Sep 2021	DAIBOCI	MR LIM PENG CHEONG [SSH]	2,295	216,143	66.024
20 Sep 2021 - 22 Sep 2021	DAIBOCI	MR LIM PENG JIN [SSH]	2,295	216,143	66.02
20 Sep 2021 - 22 Sep 2021	DAIBOCI	SCIENTEX HOLDINGS SDN BERHAD [SSH]	2,295	216,143	66.02
7 Sep 2021 - 17 Sep 2021	DAIBOCI	MR LIM PENG JIN [SSH]	2,423	213,848	65.32
7 Sep 2021 - 17 Sep 2021	DAIBOCI	MR LIM PENG CHEONG [SSH]	2,423	213,848	65.32
17 Sep 2021 - 17 Sep 2021	DAIBOCI	SCIENTEX HOLDINGS SDN BERHAD [SSH]	2,423	213,848	65.32
7 Sep 2021 - 17 Sep 2021	DAIBOCI	SCIENTEX BERHAD [SSH]	2,423	213,848	65.32
20 Sep 2021 - 20 Sep 2021	DANCO	MR GONG WOOI TEIK [DIR/CEO]	100	300	0.092
20 Sep 2021 - 20 Sep 2021	DANCO-WA	MR GONG WOOI TEIK [DIR/CEO]	100		
21 Sep 2021 - 22 Sep 2021	DATAPRP	TAN SRI MUHAMMAD IKMAL OPAT BIN ABDULLAH [SSH]	-14,000	267,855	40.33
1 Sep 2021 - 22 Sep 2021	DATAPRP	WIDAD BUSINESS GROUP SDN BHD [SSH]	-14,000	267,555	39.93
1 Sep 2021 - 22 Sep 2021	DATAPRP	WARDAH COMMUNICATION SDN BHD [SSH]	-14,000	267,555	39.93
21 Sep 2021 - 21 Sep 2021	DESTINI	DATO' ROZABIL @ ROZAMUJIB BIN ABDUL RAHMAN [SSH]	200	317,970	20.84
21 Sep 2021 - 21 Sep 2021	DESTINI	DATO' ROZABIL @ ROZAMUJIB BIN ABDUL RAHMAN [DIR/CEO]	200	317,970	20.84
23 Sep 2021 - 23 Sep 2021	DIALOG	KUMPULAN WANG PERSARAAN (DIPERBADANKAN) [SSH]	-40	526,564	9.33
20 Sep 2021 - 20 Sep 2021	DIALOG	EMPLOYEES PROVIDENT FUND BOARD [SSH]	500	667,991	11.84
21 Sep 2021 - 21 Sep 2021	DIALOG	KUMPULAN WANG PERSARAAN (DIPERBADANKAN) [SSH]	-373	526,604	9.33
17 Sep 2021 - 17 Sep 2021	DIALOG	EMPLOYEES PROVIDENT FUND BOARD [SSH]	331	667,491	11.83
21 Sep 2021 - 21 Sep 2021	DIGI	EMPLOYEES PROVIDENT FUND BOARD [SSH]	509	1,174,315	15.10
20 Sep 2021 - 20 Sep 2021	DIGI	EMPLOYEES PROVIDENT FUND BOARD [SSH]	481	1,173,806	15.09
17 Sep 2021 - 17 Sep 2021	DIGI	EMPLOYEES PROVIDENT FUND BOARD [SSH]	888	1,173,268	15.09
3 Sep 2021 - 17 Sep 2021	DOLMITE	MR BALDESH SINGH A/L DALBARA SINGH [SSH]	-4,200	61,330	10.38
13 Sep 2021 - 17 Sep 2021	DOLMITE	EUROWAY CONSTRUCTION SDN BHD [SSH]	-4,200	61,329	10.38

	20 Sep 2021 - 20 Sep 2021	BAUTO	DATO' SRI YEOH CHOON SAN [SSH]	60	170,188	14.653	
--	---------------------------	-------	--------------------------------	----	---------	--------	--

p 2021 - 21 Sep 2021	DRBHCOM	EMPLOYEES PROVIDENT FUND BOARD [SSH]

Disclaimer: The Information in Insider Activity is extracted from www.shareinvestor.com/fundamental/insider trades. The information on this page is provided as a service to readers. It does not constitute financial advice and/or any investment recommendations. We assume no liability for damages resulting from or arising out of the use of such information. Whilst every effort is made to ensure accuracy, the information presented is not the official record of shareholder filings. Readers are advised to read the original filings on the Bursa Malaysia website at www.bursamalaysia.com

21 Sep



ffective Change Date	Stock Name	Buyer/ Seller Name [Classification]	Bought / (Sold) ['000]	No. of Sha Trade	['000]
0 Sep 2021 - 20 Sep 2021	DRBHCOM	EMPLOYEES PROVIDENT FUND BOARD [SSH]	Total 500	Total 192,673	% Held
Sep 2021 - 20 Sep 2021	DRBHCOM	EMPLOYEES PROVIDENT FUND BOARD [SSH]	359	192,073	9.94
5 Sep 2021 - 15 Sep 2021	DRBHCOM	EMPLOYEES PROVIDENT FUND BOARD [SSH]	500	191,814	9.922
l Sep 2021 - 14 Sep 2021	DRBHCOM	EMPLOYEES PROVIDENT FUND BOARD [SSH]	300	191,314	9.896
1 Sep 2021 - 21 Sep 2021	DSONIC	URUSHARTA JAMAAH SDN. BHD. [SSH]	100	242,486	8.437
1 Sep 2021 - 21 Sep 2021	DSONIC	MR CHEW BEN ESH]		450,760	15.684
1 Sep 2021 - 21 Sep 2021	DSONIC	ENCIK SAFIAN BIN MOHD YUNUS [DIR/CEO]	500	114,000	3.966
0 Sep 2021 - 20 Sep 2021 5 Sep 2021 - 15 Sep 2021	DSONIC	ENCIK SAFIAN BIN MOHD YUNUS [DIR/CEO] URUSHARTA JAMAAH SDN. BHD. [SSH]	1,000 200	113,500 242,386	3.949 8.434
4 Sep 2021 - 14 Sep 2021	DSONIC	URUSHARTA JAMAAH SDN. BHD. [SSH]	100	242,186	8.427
2 Sep 2021 - 22 Sep 2021	ECOFIRS	DATO' TIONG KWING HEE [DIR/CEO]	1,000	135,533	12.603
2 Sep 2021 - 22 Sep 2021	ECOFIRS	DATO' TIONG KWING HEE [SSH]	1,000	135,533	12.603
3 Sep 2021 - 23 Sep 2021	ECOFIRS-WD	DATO' TIONG KWING HEE [DIR/CEO]	-5,000	50,604	11.951
20 Sep 2021 - 20 Sep 2021	ECOFIRS-WD	DATO' TIONG KWING HEE [DIR/CEO]	-3,560	55,604	13.132
20 Sep 2021 - 22 Sep 2021	ECOWLD	DATO' LEONG KOK WAH [DIR/CEO]	-1,500	1,203,994	40.891
20 Sep 2021 - 22 Sep 2021	ECOWLD	DATO' LEONG KOK WAH [SSH]	-1,500	1,203,994	40.891
20 Sep 2021 - 22 Sep 2021 20 Sep 2021 - 22 Sep 2021	ECOWLD	TAN SRI ABDUL RASHID BIN ABDUL MANAF [DIR/CEO] ECO WORLD DEVELOPMENT HOLDINGS SDN. BHD. [SSH]	-1,500	234,075 234,075	7.95
20 Sep 2021 - 22 Sep 2021	ECOWLD	TAN SRI ABDUL RASHID BIN ABDUL MANAF [SSH]	-1,500	234,075	7.95
20 Sep 2021 - 22 Sep 2021	ECOWLD-WA	DATO' LEONG KOK WAH [DIR/CEO]	-6,381	348,413	66.315
0 Sep 2021 - 22 Sep 2021	ECOWLD-WA	TAN SRI ABDUL RASHID BIN ABDUL MANAF [DIR/CEO]	-6,381	187,044	35.601
22 Sep 2021 - 23 Sep 2021	ELKDESA	MR TEOH HOCK CHAI @ TEW HOCK CHAI [SSH]	100	124,950	41.988
22 Sep 2021 - 23 Sep 2021	ELKDESA	MR TEOH HOCK [email protected] HOCK CHAI [DIR/CEO]	100	124,950	41.988
23 Sep 2021 - 23 Sep 2021	EMETALL	DATIN TAN PAK SAY [SSH]	40	115,569	56.732
23 Sep 2021 - 23 Sep 2021	EMETALL	DATO' GOH CHENG HUAT [DIR/CEO]	40	115,569	56.732
23 Sep 2021 - 23 Sep 2021	EMETALL	DATO' GOH CHENG HUAT [SSH]	40	115,569	56.732
21 Sep 2021 - 22 Sep 2021	EMETALL	DATO' GOH CHENG HUAT [SSH]	137	115,529	56.712
21 Sep 2021 - 22 Sep 2021	EMETALL	DATO' GOH CHENG HUAT [DIR/CEO]	137	115,529	56.712
21 Sep 2021 - 22 Sep 2021	EMETALL	DATIN TAN PAK SAY [SSH]	137	115,529	56.713 56.645
20 Sep 2021 - 20 Sep 2021 20 Sep 2021 - 20 Sep 2021	EMETALL	DATO' GOH CHENG HUAT [DIR/CEO] DATO' GOH CHENG HUAT [SSH]	120 120	115,393 115,393	56.645
20 Sep 2021 - 20 Sep 2021 20 Sep 2021 - 20 Sep 2021	EMETALL	DATIO' GOH CHENG HUAT [SSH] DATIN TAN PAK SAY [SSH]	120	115,393	56.645
7 Sep 2021 - 17 Sep 2021	EMETALL	DATIN' TAN PAR SAT [SSH] DATO' GOH CHENG HUAT [SSH]	40	115,393	56.586
7 Sep 2021 - 17 Sep 2021	EMETALL	DATIN TAN PAK SAY [SSH]	40	115,273	56.587
7 Sep 2021 - 17 Sep 2021	EMETALL	DATO' GOH CHENG HUAT [DIR/CEO]	40	115,273	56.586
1 Sep 2021 - 21 Sep 2021	EMICO	KINGTON TONG KUM LOONG [SSH]	10,500		
15 Sep 2021 - 15 Sep 2021	EMICO	KINGTON TONG KUM LOONG [SSH]	10,500	10,500	8.89
4 Sep 2021 - 14 Sep 2021	ENGTEX-WB	MR NG YIK SOON [DIR/CEO]	1,000	3,469	3.18
21 Sep 2021 - 21 Sep 2021	F&N	EMPLOYEES PROVIDENT FUND BOARD [SSH]	40	46,442	12.662
4 Sep 2021 - 14 Sep 2021	F&N	EMPLOYEES PROVIDENT FUND BOARD [SSH]	-0.1	46,402	12.651
22 Sep 2021 - 23 Sep 2021	FAJAR	TAN SRI DATUK TA KIN YAN [SSH]	876	40,676	10.97
7 Sep 2021 - 17 Sep 2021	GCAP	MR LEE POH HIN [SSH]	99	27,456	8.565
17 Sep 2021 - 17 Sep 2021	GCAP	MR LEE YEE LONG [SSH]	99	27,128	8.459
14 Sep 2021 - 14 Sep 2021 14 Sep 2021 - 14 Sep 2021	GCAP GCAP	MR LEE POH HIN [SSH] MR LEE YEE LONG [SSH]	429 429	27,357 27,029	8.534 8.428
21 Sep 2021 - 21 Sep 2021	GCB	GUAN CHONG RESOURCES SDN. BHD. [SSH]	11,000	520,667	49.536
17 Sep 2021 - 17 Sep 2021	GHLSYS	LOH WEE HIAN [DIR/CEO]	-8,000	109,997	9.636
7 Sep 2021 - 17 Sep 2021	GHLSYS	LOH WEE HIAN [SSH]	-8,000	109,997	9.636
21 Sep 2021 - 21 Sep 2021	GIIB	MR YEE WEI MENG [SSH]	14,681		
23 Sep 2021 - 24 Sep 2021	GTRONIC	GENERAL PRODUCE AGENCY SDN. BERHAD [SSH]	8	53,119	
23 Sep 2021 - 24 Sep 2021	GTRONIC	MR NG KWENG CHONG [DIR/CEO]	8	38,894	5.81
3 Sep 2021 - 24 Sep 2021	GTRONIC	MR NG KWENG CHONG [SSH]	8	35,999	
20 Sep 2021 - 22 Sep 2021	GTRONIC	GENERAL PRODUCE AGENCY SDN. BERHAD [SSH]	12	53,111	
20 Sep 2021 - 22 Sep 2021	GTRONIC	MR NG KWENG CHONG [DIR/CEO]	12	38,886	5.81
20 Sep 2021 - 22 Sep 2021	GTRONIC	MR NG KWENG CHONG [SSH]	12	35,991	
20 Sep 2021 - 20 Sep 2021	HARNLEN	MR LOW KOK YONG [DIR/CEO]	300	123,231	65.71
0 Sep 2021 - 20 Sep 2021	HARNLEN	MR LOW KOK YONG [SSH]	300	123,231	60.91
1 Sep 2021 - 21 Sep 2021	HARTA	EMPLOYEES PROVIDENT FUND BOARD [SSH]	-1,222	280,796	8.192 8.228
0 Sep 2021 - 20 Sep 2021 7 Sep 2021 - 17 Sep 2021	HARTA	EMPLOYEES PROVIDENT FUND BOARD [SSH] EMPLOYEES PROVIDENT FUND BOARD [SSH]	-1,128	282,018 283,147	8.228
5 Sep 2021 - 15 Sep 2021	HARTA	EMPLOYEES PROVIDENT FUND BOARD [SSH]	95	285,947	8.342
14 Sep 2021 - 14 Sep 2021	HARTA	EMPLOYEES PROVIDENT FUND BOARD [SSH]	-22	285,852	8.34
5 Sep 2021 - 15 Sep 2021	HEXTAR	MADAM LEE CHOOI KENG [DIR/CEO]	-100	1,933	0.147
20 Sep 2021 - 21 Sep 2021	HHGROUP	MR CHEAH AH HOCK [SSH]	-968	8,129	5.823
21 Sep 2021 - 21 Sep 2021	HLBANK	EMPLOYEES PROVIDENT FUND BOARD [SSH]	317	210,487	10.087
20 Sep 2021 - 20 Sep 2021	HLBANK	EMPLOYEES PROVIDENT FUND BOARD [SSH]	380	210,169	10.072
17 Sep 2021 - 17 Sep 2021	HLBANK	EMPLOYEES PROVIDENT FUND BOARD [SSH]	500	209,789	10.054
15 Sep 2021 - 15 Sep 2021	HLBANK	EMPLOYEES PROVIDENT FUND BOARD [SSH]	266	209,289	10.03
4 Sep 2021 - 14 Sep 2021	HLBANK	EMPLOYEES PROVIDENT FUND BOARD [SSH]	-114	209,023	10.017
21 Sep 2021 - 22 Sep 2021	HONGSENG	DATO SERI TEOH HAI HIN [SSH]		333,016	13.047
21 Sep 2021 - 22 Sep 2021	HONGSENG			333,016	13.047
21 Sep 2021 - 22 Sep 2021	HONGSENG	HONG SENG FRONTIER SDN. BHD. (FORMERLY KNOWN AS HS FRONTIER SDN. BHD.) [SSH]		154,016	6.034
7 Sep 2021 - 17 Sep 2021	HONGSENG	MR LESTER CHIN KENT LAKE [DIR/CEO]	2,062	294,424	11.54
20 Sep 2021 - 20 Sep 2021	IBHD	TAN SRI LIM KIM HONG [SSH]	976	772,064	67.934
20 Sep 2021 - 20 Sep 2021	IBHD	TAN SRI LIM KIM HONG [DIR/CEO]	976	772,064	67.934
7 Sep 2021 - 17 Sep 2021	IGBCR	TAN CHIN NAM SDN BHD [SSH]	1,612,460	1,612,460	69.885
17 Sep 2021 - 17 Sep 2021	IGBCR	DATO' SERI ROBERT TAN CHUNG MENG [DIR/CEO]	1,468,657	1,468,657	63.653
17 Sep 2021 - 17 Sep 2021	IGBCR	DATO' SERI ROBERT TAN CHUNG MENG [SSH]	5,230	1,468,657	63.653
17 Sep 2021 - 17 Sep 2021 17 Sep 2021 - 17 Sep 2021	IGBCR	MISS PAULINE TAN SUAT MING [SSH] TAN KIM YEOW SDN BHD [SSH]	1,466,854 1,463,427	1,466,854 1,463,427	63.575 63.426
7 Sep 2021 - 17 Sep 2021 7 Sep 2021 - 17 Sep 2021	IGBCR	MR TONY TAN CHOON KEAT [SSH]	1,463,427	1,463,427	63.426
7 Sep 2021 - 17 Sep 2021	IGBCR	WAH SEONG (MALAYA) TRADING CO. SDN BHD [SSH]	1,398,830	1,398,830	60.627
17 Sep 2021 - 17 Sep 2021	IGBCR	IGB BERHAD [SSH]	1,199,890	1,199,890	52.004
17 Sep 2021 - 17 Sep 2021	IGBCR	MISS TAN LEI CHENG [DIR/CEO]	20,386	20,386	0.884
17 Sep 2021 - 17 Sep 2021	IGBCR	MR TAN BOON LEE [DIR/CEO]	13,504	13,504	0.585
17 Sep 2021 - 17 Sep 2021	IGBCR	MISS TAN MEI SIAN [DIR/CEO]	1,211	1,211	0.052
21 Sep 2021 - 21 Sep 2021	IGBREIT	EMPLOYEES PROVIDENT FUND BOARD ("EPF BOARD") [SSH]	847	384,365	10.769
20 Sep 2021 - 20 Sep 2021	IGBREIT	EMPLOYEES PROVIDENT FUND BOARD ("EPF BOARD") [SSH]	933	383,518	10.745
	IGBREIT	EMPLOYEES PROVIDENT FUND BOARD ("EPF BOARD") [SSH]	1,732	382,585	10.719
7 Sep 2021 - 17 Sep 2021	IGBREIT	EMPLOYEES PROVIDENT FUND BOARD ("EPF BOARD") [SSH]	98	380,853	10.67
17 Sep 2021 - 17 Sep 2021 15 Sep 2021 - 15 Sep 2021	IGBREIT	EMPLOYEES PROVIDENT FUND BOARD ("EPF BOARD") [SSH]	569	380,755	10.667
	TODALETT				0.050
5 Sep 2021 - 15 Sep 2021 4 Sep 2021 - 14 Sep 2021 11 Sep 2021 - 21 Sep 2021	інн	EMPLOYEES PROVIDENT FUND BOARD [SSH]	152	760,303	8.656
5 Sep 2021 - 15 Sep 2021 4 Sep 2021 - 14 Sep 2021 11 Sep 2021 - 21 Sep 2021	інн	EMPLOYEES PROVIDENT FUND BOARD [SSH] EMPLOYEES PROVIDENT FUND BOARD [SSH]	152 516	760,303 760,151	8.655
15 Sep 2021 - 15 Sep 2021 14 Sep 2021 - 14 Sep 2021 21 Sep 2021 - 21 Sep 2021 20 Sep 2021 - 20 Sep 2021 17 Sep 2021 - 17 Sep 2021	IHH IHH IHH				8.655 8.649
5 Sep 2021 - 15 Sep 2021 4 Sep 2021 - 14 Sep 2021 11 Sep 2021 - 21 Sep 2021 10 Sep 2021 - 20 Sep 2021 7 Sep 2021 - 17 Sep 2021 5 Sep 2021 - 15 Sep 2021	IHH IHH IHH IHH	EMPLOYEES PROVIDENT FUND BOARD [SSH] EMPLOYEES PROVIDENT FUND BOARD [SSH] EMPLOYEES PROVIDENT FUND BOARD [SSH]	516 -2,007 -2,766	760,151 759,636 761,643	8.655 8.649 8.672
5 Sep 2021 - 15 Sep 2021 4 Sep 2021 - 14 Sep 2021 11 Sep 2021 - 21 Sep 2021 0 Sep 2021 - 20 Sep 2021 7 Sep 2021 - 17 Sep 2021	IHH IHH IHH	EMPLOYEES PROVIDENT FUND BOARD [SSH] EMPLOYEES PROVIDENT FUND BOARD [SSH]	516 -2,007	760,151 759,636	8.655 8.649

Notice Period is 19 Se	ptember 202	1 - 25 September 2021)			
Effective Change Date	Stock Name	Buyer/ Seller Name [Classification]	Bought / (Sold) ['000]	No. of Sha Trade	
22 6 - 2024 22 6 - 2024			Total	Total	% Held
22 Sep 2021 - 23 Sep 2021 22 Sep 2021 - 23 Sep 2021	IJMPLNT	DATO' LEE HAU HIAN [SSH] DI-YI SDN BHD [SSH]	19,062 19,062	554,846 554,846	63.009 63.009
22 Sep 2021 - 23 Sep 2021 22 Sep 2021 - 23 Sep 2021	IJMPLNT	HIGH QUEST HOLDINGS SDN BHD [SSH] ARUSHA ENTERPRISE SDN BHD [SSH]	19,062 19,062	554,846 554,846	63.009 63.009
22 Sep 2021 - 23 Sep 2021 22 Sep 2021 - 23 Sep 2021	IJMPLNT	CUBIC CRYSTAL CORPORATION [SSH]	19,062	554,846	63.009
22 Sep 2021 - 23 Sep 2021 22 Sep 2021 - 23 Sep 2021	IJMPLNT	GRATEFUL BLESSINGS INC. [SSH] BATU KAWAN BERHAD [SSH]	19,062 19,062	554,846 554,846	63.009 63.009
22 Sep 2021 - 23 Sep 2021	IJMPLNT	HIGH QUEST ANSTALT [SSH]	19,062	554,846	63.009
22 Sep 2021 - 23 Sep 2021 22 Sep 2021 - 23 Sep 2021	IJMPLNT	GRATEFUL BLESSINGS FOUNDATION [SSH] WAN HIN INVESTMENTS SDN. BERHAD [SSH]	19,062 19,062	554,846 554,846	63.009 63.009
21 Sep 2021 - 23 Sep 2021	IJMPLNT	TAN SRI DATO' SERI LEE OI HIAN [SSH]	19,203	554,986	63.025
22 Sep 2021 - 22 Sep 2021 20 Sep 2021 - 20 Sep 2021	IJMPLNT	MR PURUSHOTHAMAN A/L KUMARAN [DIR/CEO] MR VELAYUTHAN A/L TAN KIM SONG [DIR/CEO]	-878 -295	3,619	0.411
15 Sep 2021 - 15 Sep 2021	IJMPLNT	DATO' LEE HAU HIAN [SSH]	28,546	535,783	60.844
15 Sep 2021 - 15 Sep 2021 15 Sep 2021 - 15 Sep 2021	IJMPLNT	CUBIC CRYSTAL CORPORATION [SSH] TAN SRI LEE OI HIAN [SSH]	28,546 28,546	535,783 535,783	60.844 60.844
15 Sep 2021 - 15 Sep 2021	IJMPLNT	BATU KAWAN BERHAD [SSH]	28,546	535,783	60.844
15 Sep 2021 - 15 Sep 2021 15 Sep 2021 - 15 Sep 2021	IJMPLNT	HIGH QUEST ANSTALT [SSH] DI-YI SDN BHD [SSH]	28,546 28,546	535,783 535,783	60.844 60.844
15 Sep 2021 - 15 Sep 2021		GRATEFUL BLESSINGS INC. [SSH]	28,546 28,546	535,783 535,783	60.844
15 Sep 2021 - 15 Sep 2021 15 Sep 2021 - 15 Sep 2021	IJMPLNT	HIGH QUEST HOLDINGS SDN BHD [SSH] WAN HIN INVESTMENTS SDN. BERHAD [SSH]	28,546	535,783	60.844 60.844
15 Sep 2021 - 15 Sep 2021 15 Sep 2021 - 15 Sep 2021	IJMPLNT	GRATEFUL BLESSINGS FOUNDATION [SSH] ARUSHA ENTERPRISE SDN BHD [SSH]	28,546 28,546	535,783 535,783	60.844 60.844
15 Sep 2021 - 15 Sep 2021	IJMPLNT	KUALA LUMPUR KEPONG BERHAD [SSH]	28,546	534,001	60.642
20 Sep 2021 - 20 Sep 2021 20 Sep 2021 - 20 Sep 2021	IMPIANA	DATO' SERI ISMAIL @ FAROUK BIN ABDULLAH [SSH] DATO' SERI ISMAIL @ FAROUK BIN ABDULLAH [DIR/CEO]	-735 -735	647,371 647,371	49.254 49.254
20 Sep 2021 - 20 Sep 2021 20 Sep 2021 - 20 Sep 2021	IMPIANA	DATO SERI ISMALE @ FAROUR BIN ABDULLAH [DIR/CEO] IMPIANA SDN BHD [SSH]	-735	353,627	49.254 26.905
23 Sep 2021 - 23 Sep 2021 21 Sep 2021 - 21 Sep 2021	INARI	KUMPULAN WANG PERSARAAN (DIPERBADANKAN) [SSH] EMPLOYEES PROVIDENT FUND BOARD [SSH]	-2,094 -1,629	335,500 276,706	9.105 7.509
21 Sep 2021 - 21 Sep 2021 22 Sep 2021 - 22 Sep 2021	INARI	EMPLOYEES PROVIDENT FUND BOARD [SSH] KUMPULAN WANG PERSARAAN (DIPERBADANKAN) [SSH]	-1,629 -4,370	337,594	9.166
20 Sep 2021 - 20 Sep 2021	INARI	EMPLOYEES PROVIDENT FUND BOARD [SSH] KUMPULAN WANG PERSARAAN (DIPERBADANKAN) [SSH]	1,822	278,335 341,964	7.557 9.284
21 Sep 2021 - 21 Sep 2021 17 Sep 2021 - 17 Sep 2021	INARI	EMPLOYEES PROVIDENT FUND BOARD [SSH]	-2,670	276,514	7.507
15 Sep 2021 - 15 Sep 2021	INARI	EMPLOYEES PROVIDENT FUND BOARD [SSH]	358	279,183	7.58
17 Sep 2021 - 17 Sep 2021 14 Sep 2021 - 14 Sep 2021	INARI	KUMPULAN WANG PERSARAAN (DIPERBADANKAN) [SSH] EMPLOYEES PROVIDENT FUND BOARD [SSH]	95 2,438	343,247 278,825	9.319 7.57
23 Sep 2021 - 23 Sep 2021	IPMUDA	DUTARIANG SDN BHD [SSH]	-140	8,411	8.29
23 Sep 2021 - 23 Sep 2021 21 Sep 2021 - 21 Sep 2021	IPMUDA IPMUDA	MR NUM A/L DIN NIAM [SSH] DUTARIANG SDN BHD [SSH]	-140 -598	8,411 8,551	8.29 8.428
21 Sep 2021 - 21 Sep 2021	IPMUDA	MR NUM A/L DIN NIAM [SSH]	-598	8,551	8.428
15 Sep 2021 - 15 Sep 2021 15 Sep 2021 - 15 Sep 2021	IPMUDA IPMUDA	DUTARIANG SDN BHD [SSH] MR NUM A/L DIN NIAM [SSH]	-385 -385	9,150 9,150	9.018 9.018
17 Sep 2021 - 17 Sep 2021	IQGROUP	MR DANIEL JOHN BEASLEY [DIR/CEO]	-50	40	0.045
21 Sep 2021 - 21 Sep 2021 20 Sep 2021 - 20 Sep 2021	IQZAN IQZAN	MR CHEAH CHAY TIONG [SSH] MR CHEAH CHAY TIONG [SSH]	-1,019 -1,457	21,783 22,802	9.819 10.278
15 Sep 2021 - 17 Sep 2021	IQZAN	MR CHEAH CHAY TIONG [SSH]	-12,714	24,259	10.935
17 Sep 2021 - 17 Sep 2021 20 Sep 2021 - 21 Sep 2021	ITRONIC KARYON	BLUEMOUNT INVESTMENT FUND SPC [SSH]	75,000	75,000	19.99 21.83
20 Sep 2021 - 21 Sep 2021	KARYON	MADAM TEOH KOOI KIM [SSH] DR CHUA KEE LAM [SSH]	1,600 1,600	103,855 66,278	13.94
20 Sep 2021 - 21 Sep 2021	KARYON	MR CHUA LING HONG [DIR/CEO]	1,600	66,278	13.93
20 Sep 2021 - 21 Sep 2021 20 Sep 2021 - 21 Sep 2021	KARYON KARYON	MADAM CHUA LING LEE [SSH] MR CHUA LING HONG [SSH]	1,600 1,600	66,278 66,278	13.94 13.93
20 Sep 2021 - 20 Sep 2021	KFIMA	PUAN ROZANA ZETI BINTI BASIR [DIR/CEO]	2	169,868	60.187
20 Sep 2021 - 20 Sep 2021 20 Sep 2021 - 20 Sep 2021	KFIMA KFIMA	DATIN ROZILAWATI BINTI HAJI BASIR [DIR/CEO] DR ROSHAYATI BINTI BASIR [SSH]	2	169,868 169,868	60.187 60.19
20 Sep 2021 - 20 Sep 2021	KFIMA	PUAN ROZANA ZETI BINTI BASIR [SSH]	2	169,868	60.187
20 Sep 2021 - 20 Sep 2021 15 Sep 2021 - 17 Sep 2021	KFIMA KFIMA	BHR ENTERPRISE SDN BHD (SSH) DATIN ROZILAWATI BINTI HAJI BASIR (DIR/CEO)	2 11	149,653 169,866	53.025 60.186
15 Sep 2021 - 17 Sep 2021	KFIMA	PUAN ROZANA ZETI BINTI BASIR [SSH]	11	169,866	60.187
15 Sep 2021 - 17 Sep 2021 15 Sep 2021 - 17 Sep 2021	KFIMA KFIMA	PUAN ROZANA ZETI BINTI BASIR [DIR/CEO] DR ROSHAYATI BINTI BASIR [SSH]	11 11	169,866 169,866	60.186 60.19
15 Sep 2021 - 17 Sep 2021	KFIMA	BHR ENTERPRISE SDN BHD [SSH]	11	149,651	53.024
21 Sep 2021 - 21 Sep 2021 21 Sep 2021 - 21 Sep 2021	KIALIM	DATUK NG YENG KENG [DIR/CEO] DATUK NG YENG KENG [SSH]	5	29,537 29,537	47.688 47.688
17 Sep 2021 - 17 Sep 2021	KIPREIT	HEXTAR RUBBER SDN BHD [SSH]	50,500	101,500	20.087
17 Sep 2021 - 17 Sep 2021 17 Sep 2021 - 17 Sep 2021	KIPREIT	DATO ONG CHOO MENG [SSH] DATO' ONG KOOK LIONG [DIR/CEO]	50,500 -17,000	101,500 65,365	20.087 12.936
17 Sep 2021 - 17 Sep 2021	KIPREIT	DATO' ONG KOOK LIONG [SSH]	-17,000	65,365	12.936
17 Sep 2021 - 17 Sep 2021 17 Sep 2021 - 17 Sep 2021	KIPREIT	DATIN TEOH SIEW CHIN [SSH] THE ESTATE OF LATE DATO' CHEW LAK SEONG [SSH]	37,594 -37,594	52,030	10.297
17 Sep 2021 - 17 Sep 2021	KIPREIT	DATIN TEOH SIEW CHIN [SSH]	-28,000		
20 Sep 2021 - 20 Sep 2021 20 Sep 2021 - 20 Sep 2021	KLCC KLCC	EMPLOYEES PROVIDENT FUND BOARD [SSH] EMPLOYEES PROVIDENT FUND BOARD [SSH]	46 46	178,372 178,372	9.88 9.88
17 Sep 2021 - 17 Sep 2021	KLCC	EMPLOYEES PROVIDENT FUND BOARD [SSH]	157	178,326	9.878
17 Sep 2021 - 17 Sep 2021 15 Sep 2021 - 15 Sep 2021	KLCC KLCC	EMPLOYEES PROVIDENT FUND BOARD [SSH] EMPLOYEES PROVIDENT FUND BOARD [SSH]	157 194	178,326 178,169	9.878 9.869
15 Sep 2021 - 15 Sep 2021	KLCC	EMPLOYEES PROVIDENT FUND BOARD [SSH]	194	178,169	9.869
14 Sep 2021 - 14 Sep 2021 14 Sep 2021 - 14 Sep 2021	KLCC KLCC	EMPLOYEES PROVIDENT FUND BOARD [SSH]	153 153	177,975 177,975	9.858 9.858
14 Sep 2021 - 14 Sep 2021 20 Sep 2021 - 22 Sep 2021	KLK	TAN SRI DATO' SERI LEE OI HIAN [DIR/CEO]	357	511,377	9.858
20 Sep 2021 - 22 Sep 2021		TAN SRI DATO' SERI LEE OI HIAN [SSH]	357 357	511,377	47.443
20 Sep 2021 - 22 Sep 2021 20 Sep 2021 - 22 Sep 2021	KLK KLK	DATO' LEE HAU HIAN [DIR/CEO] DATO' LEE HAU HIAN [SSH]	357 357	511,296 511,296	47.435 47.435
20 Sep 2021 - 22 Sep 2021	KLK	GRATEFUL BLESSINGS FOUNDATION [SSH]	357	511,211	47.427
20 Sep 2021 - 22 Sep 2021 20 Sep 2021 - 22 Sep 2021	KLK KLK	CUBIC CRYSTAL CORPORATION [SSH] HIGH QUEST HOLDINGS SDN BHD [SSH]	357 357	511,211 511,211	47.427 47.427
20 Sep 2021 - 22 Sep 2021	KLK	DI-YI SDN BHD [SSH]	357	511,211	47.427
20 Sep 2021 - 22 Sep 2021 20 Sep 2021 - 22 Sep 2021	KLK KLK	GRATEFUL BLESSINGS INC. [SSH] HIGH QUEST ANSTALT [SSH]	357 357	511,211 511,211	47.427 47.427
20 Sep 2021 - 22 Sep 2021	KLK	WAN HIN INVESTMENTS SDN BERHAD [SSH]	357	511,189	47.425
20 Sep 2021 - 22 Sep 2021 20 Sep 2021 - 22 Sep 2021	KLK KLK	BATU KAWAN BERHAD [SSH] ARUSHA ENTERPRISE SDN. BHD. [SSH]	357 357	510,733 510,733	47.383 47.383
20 Sep 2021 - 22 Sep 2021 15 Sep 2021 - 15 Sep 2021	KLK	EMPLOYEES PROVIDENT FUND BOARD [SSH]	-104	162,808	47.383
14 Sep 2021 - 14 Sep 2021	KLK KOSSAN	EMPLOYEES PROVIDENT FUND BOARD [SSH]	-70	162,912	15.114
17 Sep 2021 - 20 Sep 2021 15 Sep 2021 - 15 Sep 2021	KOSSAN KOSSAN	EMPLOYEES PROVIDENT FUND BOARD [SSH] EMPLOYEES PROVIDENT FUND BOARD [SSH]	-3,018 150	220,971 223,989	8.66 8.778
17 Sep 2021 - 17 Sep 2021	КРЈ	EMPLOYEES PROVIDENT FUND BOARD [SSH]	222	556,480	
15 Sep 2021 - 15 Sep 2021	КРЈ	EMPLOYEES PROVIDENT FUND BOARD [SSH]	406	556,258	

Disclaimer: The Information in Insider Activity is extracted from www.shareinvestor.com/fundamental/insider\_trades. The information on this page is provided as a service to readers. It does not constitute financial advice and/or any investment recommendations. We assume no liability for damages resulting from or arising out of the use of such information. Whilst every effort is made to ensure accuracy, the information presented is not the official record of shareholder filings. Readers are advised to read the original filings on the Bursa Malaysia website at www.bursamalaysia.com

Effective Change Date	Stock Name	Stock Name Buyer/ Seller Name [Classification]		No. of Shares Afte Trade ['000]		
			Total	Total	% Hel	
14 Sep 2021 - 14 Sep 2021	КРЈ	EMPLOYEES PROVIDENT FUND BOARD [SSH]	1,118	555,852		
13 Sep 2021 - 13 Sep 2021	КРЈ	EMPLOYEES PROVIDENT FUND BOARD [SSH]	-1,206	554,734		
23 Sep 2021 - 23 Sep 2021	KRONO	DESERT STREAMS INVESTMENTS LIMITED [SSH]	-10,000	105,566	15.914	
20 Sep 2021 - 20 Sep 2021	KSL	MR KU TIEN SEK [SSH]	20,000	402,318	39.551	
20 Sep 2021 - 20 Sep 2021 21 Sep 2021 - 21 Sep 2021	KSL	KU TIEN SEK [DIR/CEO] MR RAYMOND NG YEW FOONG [DIR/CEO]	20,000	402,318 550	39.551 1.41	
21 Sep 2021 - 21 Sep 2021	LBICAP	DATO' NG CHIN HENG [DIR/CEO]	20	550	1.41	
21 Sep 2021 - 21 Sep 2021	LBICAP	DATIN LOW WEE CHIN (DIR/CEO)	20	550	1.41	
22 Sep 2021 - 22 Sep 2021	MACPIE	KEY ALLIANCE GROUP BERHAD [SSH]	1,386	78,102	8.252	
21 Sep 2021 - 21 Sep 2021	MACPIE	KEY ALLIANCE GROUP BERHAD [SSH]	4,000	76,716	8.106	
20 Sep 2021 - 20 Sep 2021	MACPIE	KEY ALLIANCE GROUP BERHAD [SSH]	3,000	72,716	7.683	
17 Sep 2021 - 17 Sep 2021	MACPIE	KEY ALLIANCE GROUP BERHAD [SSH]	4,792	69,716	7.366	
15 Sep 2021 - 15 Sep 2021	MACPIE	KEY ALLIANCE GROUP BERHAD [SSH]	8,962	64,924	6.86	
17 Sep 2021 - 17 Sep 2021	MAGNI	MR TAN POAY SENG [DIR/CEO]	-100	103,888	23.97	
17 Sep 2021 - 17 Sep 2021	MAGNI	MR TAN POAY SENG [SSH]	-100	103,888		
22 Sep 2021 - 22 Sep 2021	MAXIM	DATUK SERI GAN SEONG LIAM [SSH]	20,000	607,294	48.48	
22 Sep 2021 - 22 Sep 2021	MAXIM	DATUK SERI GAN SEONG LIAM [DIR/CEO]	20,000	607,294	48.48	
21 Sep 2021 - 21 Sep 2021	MAXIM	MR CHAI SEONG MIN [SSH]	-12,815	486,173	38.81	
20 Sep 2021 - 20 Sep 2021	MAXIM	DATUK SERI GAN SEONG LIAM [DIR/CEO]	22,390	587,294	46.88	
20 Sep 2021 - 20 Sep 2021	MAXIM	DATUK SERI GAN SEONG LIAM [SSH]	22,390	587,294	46.883	
21 Sep 2021 - 21 Sep 2021	MAYBANK	EMPLOYEES PROVIDENT FUND BOARD [SSH]	-1,000	1,643,679	14.05	
20 Sep 2021 - 20 Sep 2021	MAYBANK	EMPLOYEES PROVIDENT FUND BOARD [SSH]	-953	1,644,679	14.06	
17 Sep 2021 - 17 Sep 2021	MAYBANK	EMPLOYEES PROVIDENT FUND BOARD [SSH]	-31	1,645,632	14.073	
15 Sep 2021 - 15 Sep 2021	MAYBANK	EMPLOYEES PROVIDENT FUND BOARD [SSH]	-412	1,645,663	14.074	
15 Sep 2021 - 15 Sep 2021	MAYBANK	PERMODALAN NASIONAL BERHAD [SSH]	-667	836,646	7.155	
15 Sep 2021 - 15 Sep 2021	MAYBANK	YAYASAN PELABURAN BUMIPUTRA ("YPB") [SSH]	-667	836,646	7.155	
14 Sep 2021 - 14 Sep 2021	MAYBANK	EMPLOYEES PROVIDENT FUND BOARD [SSH]	-1,743	1,646,074	14.07	
17 Sep 2021 - 17 Sep 2021	MBMR	EMPLOYEES PROVIDENT FUND BOARD [SSH]	29	34,385	8.797	
15 Sep 2021 - 15 Sep 2021	MBMR	EMPLOYEES PROVIDENT FUND BOARD [SSH]	15	34,357	8.789	
21 Sep 2021 - 21 Sep 2021	MCEMENT	PUAN SRI DATIN TAN KAI YONG @ TAN KAY NEONG [SSH]	375,506	1,029,616	78.584	
21 Sep 2021 - 21 Sep 2021	MCEMENT	YTL CEMENT BERHAD [SSH]	375,506	1,029,616	78.584	
21 Sep 2021 - 21 Sep 2021	MCEMENT	YTL CORPORATION BERHAD [SSH]	375,506	1,029,616	78.584	
21 Sep 2021 - 21 Sep 2021	MCEMENT	YEOH TIONG LAY & SONS HOLDINGS SDN BHD [SSH]	375,506	1,029,616	78.584	
21 Sep 2021 - 21 Sep 2021	MCEMENT	YEOH TIONG LAY & SONS FAMILY HOLDINGS LIMITED [SSH]	375,506	1,029,616	78.58	
21 Sep 2021 - 21 Sep 2021	MCEMENT	YEOH TIONG LAY & SONS TRUST COMPANY LIMITED [SSH]	375,506	1,029,616	78.584	
20 Sep 2021 - 23 Sep 2021	MICROLN	OMESTI BERHAD [SSH]	1,425	525,514	54.15	
20 Sep 2021 - 23 Sep 2021	MICROLN	OMESTI HOLDINGS BERHAD [SSH]	1,425	525,514	54.15	
20 Sep 2021 - 20 Sep 2021	MICROLN	MR MONTEIRO GERARD CLAIR [DIR/CEO]	80	27,701	2.854	
21 Sep 2021 - 21 Sep 2021	MISC	EMPLOYEES PROVIDENT FUND BOARD [SSH]	577	516,292	11.57	
20 Sep 2021 - 20 Sep 2021	MISC	EMPLOYEES PROVIDENT FUND BOARD [SSH]	485	515,715	11.55	
17 Sep 2021 - 17 Sep 2021	MISC	EMPLOYEES PROVIDENT FUND BOARD [SSH]	325	515,230	11.54	
20 Sep 2021 - 20 Sep 2021	MISC	KUMPULAN WANG PERSARAAN (DIPERBADANKAN) (KWAP) [SSH]	150	229,600	5.15	
15 Sep 2021 - 15 Sep 2021	MISC	EMPLOYEES PROVIDENT FUND BOARD [SSH]	2,000	514,905	11.54	
17 Sep 2021 - 17 Sep 2021	MISC	KUMPULAN WANG PERSARAAN (DIPERBADANKAN) (KWAP) [SSH]	53	229,450	5.14	
14 Sep 2021 - 14 Sep 2021	MISC	EMPLOYEES PROVIDENT FUND BOARD [SSH]	246	512,971	11.49	
23 Sep 2021 - 23 Sep 2021	MLAB	FIRST UNITED TECHNOLOGY LTD [SSH]	20,000	151,791	10.47	
23 Sep 2021 - 23 Sep 2021	MLAB	NETX HOLDINGS BERHAD [SSH]	20,000	151,791	10.47	
22 Sep 2021 - 22 Sep 2021	MLAB	FIRST UNITED TECHNOLOGY LTD [SSH]	20,000	131,791	9.09	
22 Sep 2021 - 22 Sep 2021	MLAB	NETX HOLDINGS BERHAD [SSH]	20,000	131,791	9.09	
21 Sep 2021 - 21 Sep 2021	MLAB	FIRST UNITED TECHNOLOGY LTD [SSH]	2,000	111,791	7.71	
21 Sep 2021 - 21 Sep 2021	MLAB	NETX HOLDINGS BERHAD [SSH]	2,000	111,791	7.71	
17 Sep 2021 - 20 Sep 2021	MLAB	FIRST UNITED TECHNOLOGY LTD [SSH]	4,331	109,791	7.57	
17 Sep 2021 - 20 Sep 2021	MLAB	NETX HOLDINGS BERHAD [SSH]	4,331	109,791	7.57	
15 Sep 2021 - 15 Sep 2021	MLAB	FIRST UNITED TECHNOLOGY LTD [SSH]	80,000	105,460	7.28	
15 Sep 2021 - 15 Sep 2021	MLAB	NETX HOLDINGS BERHAD [SSH]	80,000	105,460	7.28	
24 Sep 2021 - 24 Sep 2021	MMSV	MR TAN HOCK HIN [DIR/CEO]	25	5,100	2.481	
20 Sep 2021 - 21 Sep 2021	MMSV	MR SAW CHONG KEAT [DIR/CEO]	-200	1,817	0.88	
17 Sep 2021 - 17 Sep 2021	MPAY	DATUK WIRA DR. AZIZAN BIN OSMAN [SSH]	5,300	94,300	10.948	
17 Sep 2021 - 17 Sep 2021	MPAY	DATIN WIRA HASDIANA AHMAD [SSH]	5,300	50,300	5.84	
17 Sep 2021 - 17 Sep 2021	MPAY	RICHWORKS INTERNATIONAL CAPITAL HOLDINGS SDN. BHD. [SSH]	5,300	50,300	5.84	
20 Sep 2021 - 20 Sep 2021	MSC	DATO' ROBERT TEO KENG TUAN [DIR/CEO]	580	1,676	0.4	
20 Sep 2021 - 20 Sep 2021	MSNIAGA	SHAPADU CAPITAL SDN. BHD. [SSH]	50	14,654	24.26	
22 Sep 2021 - 22 Sep 2021	MUDA	TAN SRI LIM GUAN TEIK [DIR/CEO]	45	128,241	42.039	
22 Sep 2021 - 22 Sep 2021	MUDA	TAN SRI LIM GUAN TEIK [SSH]	45	128,241	42.039	
22 Sep 2021 - 22 Sep 2021	MUDA	DATUK WIRA LIM CHIUN CHEONG [SSH]	45	128,241	42.04	
22 Sep 2021 - 22 Sep 2021	MUDA	PUAN SRI TEOW SOOK INN @ TEO AH KIANG [SSH]	45	128,241	42.039	
22 Sep 2021 - 22 Sep 2021	MUDA	DATUK WIRA LIM CHIUN CHEONG [DIR/CEO]	45	128,241	42.04	
20 Sep 2021 - 20 Sep 2021	MUDA	DATO' LIM SOON HUAT [SSH]	402	76,946	25.224	
	MUDA	PRESTIGE ELEGANCE (M) SDN BHD [SSH]	25	70,454	23.096	
	MUDA	ASIA FILE CORPORATION BHD [SSH]	25	70,454	23.09	
17 Sep 2021 - 17 Sep 2021				70.454	23.096	
17 Sep 2021 - 17 Sep 2021 17 Sep 2021 - 17 Sep 2021	MUDA	DATIN KHOO SAW SIM [SSH]	25	70,454	20.000	
17 Sep 2021 - 17 Sep 2021 17 Sep 2021 - 17 Sep 2021 17 Sep 2021 - 17 Sep 2021	MUDA MUDA	DATIN KHOO SAW SIM [SSH] DATO' LIM SOON HUAT [SSH]	25 26	76,544		
17 Sep 2021 - 17 Sep 2021 17 Sep 2021 - 17 Sep 2021 17 Sep 2021 - 17 Sep 2021 14 Sep 2021 - 17 Sep 2021						
17 Sep 2021 - 17 Sep 2021 17 Sep 2021 - 17 Sep 2021 17 Sep 2021 - 17 Sep 2021 17 Sep 2021 - 17 Sep 2021 14 Sep 2021 - 17 Sep 2021 23 Sep 2021 - 23 Sep 2021	MUDA	DATO' LIM SOON HUAT [SSH]	26	76,544	25.092	
17 Sep 2021 - 17 Sep 2021 17 Sep 2021 - 17 Sep 2021 17 Sep 2021 - 17 Sep 2021 14 Sep 2021 - 17 Sep 2021 23 Sep 2021 - 23 Sep 2021 22 Sep 2021 - 22 Sep 2021	MUDA MYEG	DATO' LIM SOON HUAT [SSH] KUMPULAN WANG PERSARAAN (DIPERBADANKAN) [SSH]	26 -69	76,544 526,092	25.092 7.309	
17 Sep 2021 - 17 Sep 2021 17 Sep 2021 - 17 Sep 2021 17 Sep 2021 - 17 Sep 2021	MUDA MYEG MYEG	DATO' LIM SOON HUAT [SSH] KUMPULAN WANG PERSARAAN (DIPERBADANKAN) [SSH] KUMPULAN WANG PERSARAAN (DIPERBADANKAN) [SSH]	26 -69 560	76,544 526,092 526,161	25.092 7.309 7.31	

Notice Feriou is 19 Se	ptember 202	1 - 25 September 2021)			
Effective Change Date	Stock Name	Buyer/ Seller Name [Classification]	Bought / (Sold) ['000]	No. of Sha Trade	
			Total	Total	% Held
17 Sep 2021 - 17 Sep 2021 17 Sep 2021 - 17 Sep 2021	OCNCASH OCNCASH	MR TAN SIEW CHIN [SSH] MR TAN SIEW CHIN [DIR/CEO]	20 20	137,369 137,369	52.673 52.673
17 Sep 2021 - 17 Sep 2021 22 Sep 2021 - 23 Sep 2021	OCNCASH OKA	MISS CHEN LEE CHEW [SSH] MR GAN BOON KOO @ GAN BOON KIU [DIR/CEO]	20 -3	137,369 247	52.673 0.101
20 Sep 2021 - 21 Sep 2021	OLYMPIA	TAN SRI DATO' YAP YONG SEONG [SSH]	1,114	337,117	32.935
20 Sep 2021 - 21 Sep 2021 20 Sep 2021 - 21 Sep 2021	OLYMPIA OLYMPIA	TAN SRI DATO' YAP YONG SEONG [DIR/CEO] DATO' SRI YAP WEE KEAT [DIR/CEO]	1,114 1,114	337,117 337,106	32.935 32.934
20 Sep 2021 - 21 Sep 2021	OLYMPIA	DATO' SRI YAP WEE KEAT [SSH]	1,114	337,106	32.934
20 Sep 2021 - 21 Sep 2021 20 Sep 2021 - 21 Sep 2021	OLYMPIA OLYMPIA	PUAN SRI DATIN LEONG LI NAR [SSH] DATUK YAP WEE CHUN [SSH]	1,114	337,061 337,061	32.93 32.93
20 Sep 2021 - 21 Sep 2021 21 Sep 2021 - 21 Sep 2021	OLYMPIA PARAGON	DUTA EQUITIES SDN BHD [SSH] MR LEE CHOON HEE [DIR/CEO]	1,114 -339	157,061 530	15.34 0.694
20 Sep 2021 - 20 Sep 2021	PARAGON	MR LEE CHOON HEE [DIR/CEO] MR LEE CHOON HEE [DIR/CEO]	-61	869	1.137
17 Sep 2021 - 17 Sep 2021 21 Sep 2021 - 21 Sep 2021	PAVREIT PBBANK	EMPLOYEES PROVIDENT FUND BOARD [SSH] EMPLOYEES PROVIDENT FUND BOARD [SSH]	136 -266	293,907 2,828,774	9.636 14.57
20 Sep 2021 - 20 Sep 2021	PBBANK	EMPLOYEES PROVIDENT FUND BOARD [SSH]	2,245	2,829,040	14.57
17 Sep 2021 - 17 Sep 2021 15 Sep 2021 - 15 Sep 2021	PBBANK PBBANK	EMPLOYEES PROVIDENT FUND BOARD [SSH] EMPLOYEES PROVIDENT FUND BOARD [SSH]	-400 -2,946	2,826,796 2,827,196	14.56 14.57
14 Sep 2021 - 14 Sep 2021 13 Sep 2021 - 13 Sep 2021	PBBANK PBBANK	EMPLOYEES PROVIDENT FUND BOARD [SSH] EMPLOYEES PROVIDENT FUND BOARD [SSH]	-5,874	2,830,142 2,836,016	14.58 14.61
22 Sep 2021 - 22 Sep 2021	PCCS	MR CHAN CHOO SING [DIR/CEO]	21	98,067	45.813
22 Sep 2021 - 22 Sep 2021 22 Sep 2021 - 22 Sep 2021	PCCS PCCS	MADAM TAN KWEE KEE [SSH] MR CHAN CHOO SING [SSH]	21	98,067 98,067	45.813 45.813
22 Sep 2021 - 22 Sep 2021 22 Sep 2021 - 22 Sep 2021	PCCS	MR CHAN VERO SING [SSH]	21	90,281	42.175
22 Sep 2021 - 22 Sep 2021 22 Sep 2021 - 22 Sep 2021	PCCS PCCS	MR CHAN WEE KIANG [DIR/CEO] CCS CAPITAL SDN. BHD. [SSH]	21	90,281 88,069	42.175 41.142
21 Sep 2021 - 21 Sep 2021	PCHEM	EMPLOYEES PROVIDENT FUND BOARD ("EPF BOARD") [SSH]	-349	608,571	7.607
20 Sep 2021 - 20 Sep 2021 17 Sep 2021 - 17 Sep 2021	PCHEM PCHEM	EMPLOYEES PROVIDENT FUND BOARD ("EPF BOARD") [SSH] EMPLOYEES PROVIDENT FUND BOARD ("EPF BOARD") [SSH]	-510 -138	608,921 609,430	7.612
15 Sep 2021 - 15 Sep 2021	PCHEM	EMPLOYEES PROVIDENT FUND BOARD ("EPF BOARD") [SSH]	-5,067	609,568	7.62
14 Sep 2021 - 14 Sep 2021 20 Sep 2021 - 20 Sep 2021	PCHEM PENTA	EMPLOYEES PROVIDENT FUND BOARD ("EPF BOARD") [SSH] EMPLOYEES PROVIDENT FUND BOARD [SSH]	-1,947 151	614,635 39,132	7.683 5.494
17 Sep 2021 - 17 Sep 2021	PENTA	EMPLOYEES PROVIDENT FUND BOARD [SSH]	366	38,980	5.472
15 Sep 2021 - 15 Sep 2021 14 Sep 2021 - 14 Sep 2021	PENTA PENTA	EMPLOYEES PROVIDENT FUND BOARD [SSH] EMPLOYEES PROVIDENT FUND BOARD [SSH]	93 165	38,615 38,522	5.421 5.408
21 Sep 2021 - 21 Sep 2021	PERSTIM	MITSUI & CO. LTD. [SSH]	-2	9,422	7.298
23 Sep 2021 - 23 Sep 2021 21 Sep 2021 - 21 Sep 2021	PETGAS PETGAS	KUMPULAN WANG PERSARAAN (DIPERBADANKAN) (KWAP) [SSH] EMPLOYEES PROVIDENT FUND BOARD ("EPF BOARD") [SSH]	-68 440	209,707 260,690	10.598 13.175
22 Sep 2021 - 22 Sep 2021 20 Sep 2021 - 20 Sep 2021	PETGAS PETGAS	KUMPULAN WANG PERSARAAN (DIPERBADANKAN) (KWAP) [SSH] EMPLOYEES PROVIDENT FUND BOARD ("EPF BOARD") [SSH]	-52	209,774	10.602 13.152
17 Sep 2021 - 17 Sep 2021	PETGAS	EMPLOYEES PROVIDENT FUND BOARD ("EPF BOARD [ISH] EMPLOYEES PROVIDENT FUND BOARD ("EPF BOARD") [SSH]	182	260,250	13.152
15 Sep 2021 - 15 Sep 2021 14 Sep 2021 - 14 Sep 2021	PETGAS PETGAS	EMPLOYEES PROVIDENT FUND BOARD ("EPF BOARD") [SSH] EMPLOYEES PROVIDENT FUND BOARD ("EPF BOARD") [SSH]	145 23	259,818 259,674	13.131 13.123
21 Sep 2021 - 21 Sep 2021	PPB	EMPLOYEES PROVIDENT FUND BOARD (EPP BOARD (SSH)	61	177,247	12.459
20 Sep 2021 - 20 Sep 2021 17 Sep 2021 - 17 Sep 2021	PPB PPB	EMPLOYEES PROVIDENT FUND BOARD [SSH] EMPLOYEES PROVIDENT FUND BOARD [SSH]	550 198	177,186 176,636	12.455 12.416
15 Sep 2021 - 15 Sep 2021	РРВ	EMPLOYEES PROVIDENT FUND BOARD [SSH]	2	176,439	12.403
14 Sep 2021 - 14 Sep 2021 22 Sep 2021 - 22 Sep 2021	PPB PRESTAR	EMPLOYEES PROVIDENT FUND BOARD [SSH] DATO' TOH YEW PENG [DIR/CEO]	-10 100	176,437 131,910	12.402 38.443
22 Sep 2021 - 22 Sep 2021	PRESTAR	DATO' TOH YEW PENG [SSH]	100	131,606	38.355
21 Sep 2021 - 21 Sep 2021 20 Sep 2021 - 20 Sep 2021	PRIVA PRIVA	PUAN HAIDA SHENNY BINTI HAZRI [DIR/CEO] PUAN HAIDA SHENNY BINTI HAZRI [DIR/CEO]	71 45	576 505	0.094
21 Sep 2021 - 21 Sep 2021	QL	EMPLOYEES PROVIDENT FUND BOARD [SSH]	-20	192,381	7.905
20 Sep 2021 - 22 Sep 2021 20 Sep 2021 - 22 Sep 2021	QL QL	CHIA SONG KUN [DIR/CEO] CHIA SONG KUN [SSH]	282	1,003,519 1,003,519	41.235 41.235
20 Sep 2021 - 22 Sep 2021	QL	CHIA SEONG POW [DIR/CEO]	282	295,762	12.153
20 Sep 2021 - 22 Sep 2021 20 Sep 2021 - 22 Sep 2021	QL QL	CHIA SEONG POW [SSH] CHIA SEONG FATT [DIR/CEO]	282	295,762 289,455	12.153 11.894
20 Sep 2021 - 22 Sep 2021	QL	CHIA SEONG FATT [SSH]	282	289,455	11.894
20 Sep 2021 - 20 Sep 2021 17 Sep 2021 - 17 Sep 2021	QL QL	EMPLOYEES PROVIDENT FUND BOARD [SSH] EMPLOYEES PROVIDENT FUND BOARD [SSH]	-35 -14	192,401 192,436	7.906 7.907
15 Sep 2021 - 15 Sep 2021 14 Sep 2021 - 14 Sep 2021	QL QL	EMPLOYEES PROVIDENT FUND BOARD [SSH] EMPLOYEES PROVIDENT FUND BOARD [SSH]	-60 -65	192,450 192,510	7.908 7.91
22 Sep 2021 - 22 Sep 2021	RAMSSOL	MR SIM SENG LOONG @ TAI SENG [DIR/CEO]	-120	130	0.058
22 Sep 2021 - 22 Sep 2021 22 Sep 2021 - 22 Sep 2021	RAMSSOL RAMSSOL	DATO' CM VIGNAESVARAN A/L JEYANDRAN [DIR/CEO] MR GOH KENG TAT [DIR/CEO]	-125 -125	125 125	0.056
20 Sep 2021 - 20 Sep 2021	RCECAP	TAN SRI AZMAN HASHIM [SSH]	39	213,058	58.441
20 Sep 2021 - 20 Sep 2021 20 Sep 2021 - 20 Sep 2021	RCECAP RCECAP	CLEAR GOAL SDN BHD [SSH] AMCORP GROUP BERHAD [SSH]	39 39	195,360 195,360	53.586 53.586
20 Sep 2021 - 20 Sep 2021	RCECAP	CEMPAKA EMPAYAR SDN BHD [SSH]	39	195,360	53.586
21 Sep 2021 - 21 Sep 2021 20 Sep 2021 - 20 Sep 2021	RHBBANK RHBBANK	EMPLOYEES PROVIDENT FUND BOARD [SSH] EMPLOYEES PROVIDENT FUND BOARD [SSH]	1,166 2,000	1,673,844 1,672,678	41.143 41.114
17 Sep 2021 - 17 Sep 2021	RHBBANK	EMPLOYEES PROVIDENT FUND BOARD [SSH]	2,000	1,670,678	41.065
20 Sep 2021 - 20 Sep 2021 15 Sep 2021 - 15 Sep 2021	RHBBANK RHBBANK	KUMPULAN WANG PERSARAAN (DIPERBADANKAN) [SSH] EMPLOYEES PROVIDENT FUND BOARD [SSH]	250 1,103	253,380 1,668,678	6.228 41.016
14 Sep 2021 - 14 Sep 2021	RHBBANK	EMPLOYEES PROVIDENT FUND BOARD [SSH]	-400	1,667,575	40.989
22 Sep 2021 - 22 Sep 2021 24 Sep 2021 - 24 Sep 2021	SAM SCIB	MR GOH WEE KENG [DIR/CEO] DATU HAJI MOHIDIN BIN HAJI ISHAK [DIR/CEO]	-200 5	1,003 502	0.741
22 Sep 2021 - 22 Sep 2021 22 Sep 2021 - 22 Sep 2021	SCICOM SCICOM	DATO' SRI LEO SURESH ARIYANAYAKAM [DIR/CEO] DATO' SRI LEO SURESH ARIYANAYAKAM [SSH]	750	91,846 91,846	25.839 25.839
22 Sep 2021 - 22 Sep 2021 22 Sep 2021 - 22 Sep 2021	SCNWOLF-WA	MR LAU TIANG HUA [DIR/CEO]	-189	1,620	3.086
21 Sep 2021 - 21 Sep 2021 20 Sep 2021 - 20 Sep 2021	SCNWOLF-WA	MR LAU TIANG HUA [DIR/CEO] MR LAU TIANG HUA [DIR/CEO]	-40 -592	1,808 1,849	3.446 3.523
17 Sep 2021 - 17 Sep 2021	SCNWOLF-WA	MR LAU TIANG HUA [DIR/CEO]	-1,100	2,440	4.65
23 Sep 2021 - 23 Sep 2021 23 Sep 2021 - 23 Sep 2021	SCOMI SCOMI	ENCIK SHAH HAKIM @ SHAHZANIM BIN ZAIN [SSH] ENCIK SHAH HAKIM @ SHAHZANIM BIN ZAIN [DIR/CEO]	166 166	107,591 107,591	9.84 9.84
20 Sep 2021 - 20 Sep 2021	SCOMI	ENCIK SHAH HAKIM @ SHAHZANIM BIN ZAIN [SSH]	4,000	103,424	9.454
20 Sep 2021 - 20 Sep 2021 20 Sep 2021 - 20 Sep 2021	SCOMI SCOMI	ENCIK SHAH HAKIM @ SHAHZANIM BIN ZAIN [DIR/CEO] KASPADU SDN. BHD. [SSH]	4,000 -41,527	103,424 44,611	9.454 4.08
20 Sep 2021 - 20 Sep 2021	SCOMI	KASPADU SDN BHD [SSH]	-41,527		0.051
17 Sep 2021 - 17 Sep 2021 17 Sep 2021 - 17 Sep 2021	SCOMI SCOMI	ENCIK SHAH HAKIM @ SHAHZANIM BIN ZAIN [SSH] ENCIK SHAH HAKIM @ SHAHZANIM BIN ZAIN [DIR/CEO]	4,000	107,424 107,424	9.824 9.824
12 Apr 2021 - 12 Apr 2021	SDS	MR TAN YONG THYE [SSH]	-100	20,690	5.098
16 Feb 2021 - 18 Feb 2021 21 Sep 2021 - 21 Sep 2021	SDS SERBADK	MR TAN YONG THYE [SSH] DATO' AWANG DAUD BIN AWANG PUTERA [DIR/CEO]	-400 -7,100	20,790 12,834	5.123 0.346
20 Sep 2021 - 20 Sep 2021 20 Sep 2021 - 20 Sep 2021	SHANG	ABERDEEN ASSET MANAGEMENT PLC [SSH] ABRDN PLC (FORMERLY KNOWN AS STANDARD LIFE ABERDEEN PLC) [SSH]	-11	35,358	8.036 8.036
20 Sep 2021 - 20 Sep 2021 20 Sep 2021 - 20 Sep 2021	SHANG	ABRDN PLC (FORMERLY KNOWN AS STANDARD LIFE ABERDEEN PLC) [SSH] ABERDEEN STANDARD INVESTMENTS (ASIA) LIMITED [SSH]	-11	35,358 28,707	6.524
17 Sep 2021 - 17 Sep 2021	SHANG	ABRDN PLC (FORMERLY KNOWN AS STANDARD LIFE ABERDEEN PLC) [SSH]	-15	35,369	8.038
17 Sep 2021 - 17 Sep 2021 17 Sep 2021 - 17 Sep 2021	SHANG SHANG	ABERDEEN ASSET MANAGEMENT PLC [SSH] ABERDEEN STANDARD INVESTMENTS (ASIA) LIMITED [SSH]	-15 -15	35,369 28,718	8.038 6.527
20 Sep 2021 - 20 Sep 2021 17 Sep 2021 - 17 Sep 2021	SIME	EMPLOYEES PROVIDENT FUND BOARD [SSH]	-420	614,144 614,564	9.028 9.035
17 Sep 2021 - 17 Sep 2021 14 Sep 2021 - 15 Sep 2021	SIME	EMPLOYEES PROVIDENT FUND BOARD [SSH] EMPLOYEES PROVIDENT FUND BOARD [SSH]	-3,000	614,564	9.035
15 Sep 2021 - 15 Sep 2021 17 Sep 2021 - 17 Sep 2021	SIME	AMANAHRAYA TRUSTEES BERHAD - AMANAH SAHAM BUMIPUTERA [SSH] EMPLOYEES PROVIDENT FUND BOARD [SSH]	-1,757	2,815,000	41.382 16.872
17 Sep 2021 - 17 Sep 2021 15 Sep 2021 - 15 Sep 2021	SIMEPLT	EMPLOYEES PROVIDENT FUND BOARD [SSH] EMPLOYEES PROVIDENT FUND BOARD [SSH]	-529 -669	1,166,794 1,167,323	16.872 16.879
	SIMEPLT	EMPLOYEES PROVIDENT FUND BOARD [SSH]	-529	1,167,992	16.889
14 Sep 2021 - 14 Sep 2021 21 Sep 2021 - 21 Sep 2021	SIMEPROP	EMPLOYEES PROVIDENT FUND BOARD [SSH]	528	638,165	9.384

45.6 0004 45.6 0004	10/50		000 670	465.004	6.470	25 Sep 2021 - 25 Sep 2021
15 Sep 2021 - 15 Sep 2021	MYEG	EMPLOYEES PROVIDENT FUND BOARD [SSH]	233,670	465,924	6.472	20 Sep 2021 - 20 Sep 2021
17 Sep 2021 - 17 Sep 2021	MYEG	KUMPULAN WANG PERSARAAN (DIPERBADANKAN) [SSH]	56	521,601	7.246	20 Sep 2021 - 20 Sep 2021
21 Sep 2021 - 21 Sep 2021	NESTLE	EMPLOYEES PROVIDENT FUND BOARD [SSH]	0.7	21,642	9.229	20 Sep 2021 - 20 Sep 2021
20 Sep 2021 - 20 Sep 2021	NESTLE	EMPLOYEES PROVIDENT FUND BOARD [SSH]	16	21,642	9.229	20 Sep 2021 - 20 Sep 2021
17 Sep 2021 - 17 Sep 2021	NESTLE	EMPLOYEES PROVIDENT FUND BOARD [SSH]	42	21,626	9.222	17 Sep 2021 - 17 Sep 2021
15 Sep 2021 - 15 Sep 2021	NESTLE	EMPLOYEES PROVIDENT FUND BOARD [SSH]	-3	21,581	9.203	17 Sep 2021 - 17 Sep 2021
14 Sep 2021 - 14 Sep 2021	NESTLE	EMPLOYEES PROVIDENT FUND BOARD [SSH]	17	21,584	9.204	12 Apr 2021 - 12 Apr 2021
17 Sep 2021 - 17 Sep 2021	NETX	FINTEC GLOBAL LIMITED [SSH]	2,728	82,121	9.82	16 Feb 2021 - 18 Feb 2021
17 Sep 2021 - 17 Sep 2021	NETX	FINTEC GLOBAL BERHAD [SSH]	2,728	82,121	9.82	21 Sep 2021 - 21 Sep 2021
17 Sep 2021 - 17 Sep 2021	NEXGRAM	OZURA FIRSTLOGIX SDN BHD [SSH]	-3,200	499,324	11.312	20 Sep 2021 - 20 Sep 2021 20 Sep 2021 - 20 Sep 2021
20 Sep 2021 - 21 Sep 2021	NGGB	DATO' GAN KONG HIOK [SSH]	4,130	122,018	16.777	20 Sep 2021 - 20 Sep 2021
20 Sep 2021 - 20 Sep 2021	NGGB	DATO' LIM THIAM HUAT [SSH]	6,950	91,315	12.555	17 Sep 2021 - 17 Sep 2021
20 Sep 2021 - 20 Sep 2021	NGGB	DATO' LIM THIAM HUAT [DIR/CEO]	6,950	91,315	12.555	17 Sep 2021 - 17 Sep 2021
20 Sep 2021 - 20 Sep 2021	NGGB	DATO' ZAKARIA BIN ARSHAD [DIR/CEO]	200	200	0.027	17 Sep 2021 - 17 Sep 2021
17 Sep 2021 - 17 Sep 2021	NGGB	DATO' GAN KONG HIOK [SSH]	350	117,888	16.397	20 Sep 2021 - 20 Sep 2021
17 Sep 2021 - 17 Sep 2021	NGGB	MR LING SIEW LUAN [SSH]	81	47,682	6.632	17 Sep 2021 - 17 Sep 2021
22 Sep 2021 - 22 Sep 2021	NIHSIN	ENCIK SOFIYAN BIN YAHYA [DIR/CEO]	1,000	5,367	1.119	14 Sep 2021 - 15 Sep 2021
17 Sep 2021 - 20 Sep 2021	NYLEX	DATO' SIEW KA WEI [SSH]	20	100,466	56.036	15 Sep 2021 - 15 Sep 2021
17 Sep 2021 - 20 Sep 2021	NYLEX	DATO' SIEW KA WEI [DIR/CEO]	20	100,466	56.036	17 Sep 2021 - 17 Sep 2021
· · · ·						15 Sep 2021 - 15 Sep 2021
21 Sep 2021 - 21 Sep 2021	OCNCASH	MR TAN SIEW CHIN [SSH]	20	137,389	52.68	14 Sep 2021 - 14 Sep 2021
21 Sep 2021 - 21 Sep 2021	OCNCASH	MR TAN SIEW CHIN [DIR/CEO]	20	137,389	52.68	21 Sep 2021 - 21 Sep 2021
21 Sep 2021 - 21 Sep 2021	OCNCASH	MISS CHEN LEE CHEW [SSH]	20	137,389	52.68	20 Sep 2021 - 20 Sep 2021
	· · · · · · · · · · · · · · · · · · ·					

Disclaimer: The Information in Insider Activity is extracted from www.shareinvestor.com/fundamental/insider trades. The information on this page is provided as a service to readers. It does not constitute financial advice and/or any investment recommendations. We assume no liability for damages resulting from or arising out of the use of such information. Whilst every effort is made to ensure accuracy, the information presented is not the official record of shareholder filings. Readers are advised to read the original filings on the Bursa Malaysia website at www.bursamalaysia.com

Notice Period is 19 Se	entember 202	1 - 25 September 2021)				Notice Period is 19 Se	optember 202	1 - 25 September 2021)			
			Bought	No. of Sha					Bought	No. of Sha	
Effective Change Date	Stock Name	Buyer/ Seller Name [Classification]	/ (Sold) ['000]	Trade		Effective Change Date	Stock Name	Buyer/ Seller Name [Classification]	/ (Sold) ['000]	Trade	
			Total	Total	% Held				Total	Total	% Held
17 Sep 2021 - 17 Sep 2021	SIMEPROP	EMPLOYEES PROVIDENT FUND BOARD [SSH]	550	636,815	9.364	17 Sep 2021 - 17 Sep 2021	TIMECOM	EMPLOYEES PROVIDENT FUND BOARD [SSH]	1,235	199,499	10.928
17 Sep 2021 - 17 Sep 2021	SIMEPROP	KUMPULAN WANG PERSARAAN (DIPERBADANKAN) [SSH]	-1,000	427,153	6.281	15 Sep 2021 - 15 Sep 2021	TIMECOM	EMPLOYEES PROVIDENT FUND BOARD [SSH]	201	198,264	10.86
21 Sep 2021 - 21 Sep 2021	SKPRES	EMPLOYEES PROVIDENT FUND BOARD [SSH]	-175	84,224	5.391	14 Sep 2021 - 14 Sep 2021	TIMECOM	EMPLOYEES PROVIDENT FUND BOARD [SSH]	296	198,063	10.849
22 Sep 2021 - 22 Sep 2021	SKPRES	KUMPULAN WANG PERSARAAN (DIPERBADANKAN) [SSH]	-18	147,450	9.438	23 Sep 2021 - 23 Sep 2021	TM	KUMPULAN WANG PERSARAAN (DIPERBADANKAN) [SSH]	-2	379,581	10.059
20 Sep 2021 - 20 Sep 2021	SKPRES	EMPLOYEES PROVIDENT FUND BOARD [SSH]	-156	84,399	5.402	22 Sep 2021 - 22 Sep 2021	TM	KUMPULAN WANG PERSARAAN (DIPERBADANKAN) [SSH]	-136	379,583	10.059
17 Sep 2021 - 17 Sep 2021 15 Sep 2021 - 15 Sep 2021	SKPRES	EMPLOYEES PROVIDENT FUND BOARD [SSH] EMPLOYEES PROVIDENT FUND BOARD [SSH]	-600 984	84,555 85,155	5.412 5.45	20 Sep 2021 - 20 Sep 2021 17 Sep 2021 - 17 Sep 2021	TM TM	EMPLOYEE PROVIDENT FUND BOARD (EPF BOARD) [SSH] EMPLOYEE PROVIDENT FUND BOARD (EPF BOARD) [SSH]	2,704 6,321	667,273 664,568	17.682
17 Sep 2021 - 17 Sep 2021	SKPRES	KUMPULAN WANG PERSARAAN (DIPERBADANKAN) [SSH]	-30	147,468	9.439	20 Sep 2021 - 20 Sep 2021	TM	KUMPULAN WANG PERSARAAN (DIPERBADANKAN) [SSH]	-75	379,720	10.063
14 Sep 2021 - 14 Sep 2021	SKPRES	EMPLOYEES PROVIDENT FUND BOARD [SSH]	274	84,171	5.387	15 Sep 2021 - 15 Sep 2021	ТМ	EMPLOYEE PROVIDENT FUND BOARD (EPF BOARD) [SSH]	2,434	658,247	17.443
21 Sep 2021 - 21 Sep 2021	SLVEST	CHIN HIN GROUP BERHAD [SSH]	-3,591	166,897	25.137	17 Sep 2021 - 17 Sep 2021	TM	KUMPULAN WANG PERSARAAN (DIPERBADANKAN) [SSH]	-776	379,795	10.065
21 Sep 2021 - 21 Sep 2021	SLVEST	MR CHIAU HAW CHOON [DIR/CEO]	-3,591	166,897	25.137	14 Sep 2021 - 14 Sep 2021	ТМ	EMPLOYEE PROVIDENT FUND BOARD (EPF BOARD) [SSH]	2,298	655,813	17.379
21 Sep 2021 - 21 Sep 2021	SLVEST	DATUK SERI CHIAU BENG TEIK JP [SSH]	-3,591	166,897	25.137	23 Sep 2021 - 23 Sep 2021	TOPGLOV	TAN SRI DR LIM WEE CHAI [SSH]	3,000	2,839,224	35.459
21 Sep 2021 - 21 Sep 2021	SLVEST	MR CHIAU HAW CHOON [SSH]	-3,591	166,897	25.137	23 Sep 2021 - 23 Sep 2021	TOPGLOV	PUAN SRI TONG SIEW BEE [DIR/CEO]	3,000	2,839,224	35.459
21 Sep 2021 - 21 Sep 2021	SLVEST	DATIN SERI WONG MEE LENG [SSH]	-3,591	166,897	25.137	23 Sep 2021 - 23 Sep 2021	TOPGLOV	PUAN SRI TONG SIEW BEE [SSH]	3,000	2,839,224	35.459
21 Sep 2021 - 21 Sep 2021	SLVEST	PP CHIN HIN REALTY SDN. BHD. [SSH]	-3,591	166,897	25.137	23 Sep 2021 - 23 Sep 2021	TOPGLOV	TAN SRI DR LIM WEE CHAI [DIR/CEO]	3,000	2,839,224	35.459
21 Sep 2021 - 21 Sep 2021	SLVEST	DIVINE INVENTIONS SDN. BHD. [SSH]	-3,591	166,897	25.137	23 Sep 2021 - 23 Sep 2021	TOPGLOV	MR LIM HOOI SIN [SSH]	3,000	2,839,024	35.457
20 Sep 2021 - 20 Sep 2021	SLVEST	CHIN HIN GROUP BERHAD [SSH]	-5,101	170,488	25.678	23 Sep 2021 - 23 Sep 2021	TOPGLOV	MR LIM HOOI SIN [DIR/CEO]	3,000	2,839,024	35.457
20 Sep 2021 - 20 Sep 2021	SLVEST	MR CHIAU HAW CHOON [DIR/CEO]	-5,101	170,488	25.678	23 Sep 2021 - 23 Sep 2021	TOPGLOV	MR LIM JIN FENG [SSH]	3,000	2,739,163	34.209
20 Sep 2021 - 20 Sep 2021	SLVEST	DATUK SERI CHIAU BENG TEIK JP [SSH]	-5,101	170,488	25.678	21 Sep 2021 - 21 Sep 2021	TOPGLOV	EMPLOYEES PROVIDENT FUND BOARD [SSH]	-2,911	484,773	6.054
20 Sep 2021 - 20 Sep 2021 20 Sep 2021 - 20 Sep 2021	SLVEST SLVEST	MR CHIAU HAW CHOON [SSH] DATIN SERI WONG MEE LENG [SSH]	-5,101 -5,101	170,488 170,488	25.678 25.678	20 Sep 2021 - 20 Sep 2021	TOPGLOV	EMPLOYEES PROVIDENT FUND BOARD [SSH] EMPLOYEES PROVIDENT FUND BOARD [SSH]	-4,211 -500	487,684 491,895	6.091 6.143
20 Sep 2021 - 20 Sep 2021 20 Sep 2021 - 20 Sep 2021	SLVEST	PP CHIN HIN REALTY SDN. BHD. [SSH]	-5,101	170,488	25.678	17 Sep 2021 - 17 Sep 2021 15 Sep 2021 - 15 Sep 2021	TOPGLOV	EMPLOYEES PROVIDENT FUND BOARD [SSH]	250	491,895	6.143
20 Sep 2021 - 20 Sep 2021	SLVEST	DIVINE INVENTIONS SDN. BHD. [SSH]	-5,101	170,488	25.678	14 Sep 2021 - 14 Sep 2021	TOPGLOV	EMPLOYEES PROVIDENT FUND BOARD [SSH]	-1,822	492,145	6.146
22 Sep 2021 - 22 Sep 2021	SMILE	DATO DR. WONG RUEN YUAN [DIR/CEO]	50	129,821	51.844	22 Sep 2021 - 22 Sep 2021	TROP	TAN SRI DATO' TAN CHEE SING [DIR/CEO]	-1,000	914,016	63.334
22 Sep 2021 - 22 Sep 2021	SMILE	DATO DR. WONG RUEN YUAN [SSH]	50	129,821	51.844	22 Sep 2021 - 22 Sep 2021	TROP	TAN SRI DATO' TAN CHEE SING [SSH]	-1,000	912,425	63.223
22 Sep 2021 - 22 Sep 2021	SMILE	DATIN WONG CHIEN YUE [SSH]	50	129,476	51.706	22 Sep 2021 - 22 Sep 2021	TROP	IMPECCABLE ACE SDN BHD [SSH]	-1,000	99,345	6.884
22 Sep 2021 - 22 Sep 2021	SMILE	DATIN WONG CHIEN YUE [DIR/CEO]	50	129,476	51.706	24 Sep 2021 - 24 Sep 2021	TSH	KELVIN TAN AIK PEN [DIR/CEO]	250	238,599	17.288
22 Sep 2021 - 22 Sep 2021	SMILE	SMILE-LINK RESOURCES (M) SDN BHD [SSH]	50	112,519	44.935	23 Sep 2021 - 23 Sep 2021	TSH	KELVIN TAN AIK PEN [SSH]	250	238,349	17.27
21 Sep 2021 - 23 Sep 2021	SNTORIA	DATO GAN KIM LEONG [DIR/CEO]	27	300,052	53.803	21 Sep 2021 - 21 Sep 2021	TSH	EMPLOYEES PROVIDENT FUND BOARD [SSH]	406	92,486	6.701
21 Sep 2021 - 23 Sep 2021	SNTORIA	DATO GAN KIM LEONG [SSH]	27	300,052	53.803	23 Sep 2021 - 23 Sep 2021	TSH	KELVIN TAN AIK PEN [DIR/CEO]	250	238,349	17.27
17 Sep 2021 - 20 Sep 2021	SNTORIA	DATO GAN KIM LEONG [DIR/CEO]	41	300,025	53.799	22 Sep 2021 - 22 Sep 2021	TSH	KELVIN TAN AIK PEN [SSH]	250	238,099	17.251
17 Sep 2021 - 20 Sep 2021	SNTORIA	DATO GAN KIM LEONG [SSH]	41	300,025	53.799	22 Sep 2021 - 22 Sep 2021	TSH	KELVIN TAN AIK PEN [DIR/CEO]	250	238,099	17.251
23 Sep 2021 - 23 Sep 2021 21 Sep 2021 - 21 Sep 2021	SPSETIA	KUMPULAN WANG PERSARAAN (DIPERBADANKAN) [SSH] EMPLOYEES PROVIDENT FUND BOARD [SSH]	-33 285	414,442 244,252	10.188 6.004	21 Sep 2021 - 21 Sep 2021 21 Sep 2021 - 21 Sep 2021	тѕн	KELVIN TAN AIK PEN [SSH] KELVIN TAN AIK PEN [DIR/CEO]	250 250	237,849 237,849	17.233
20 Sep 2021 - 20 Sep 2021	SPSETIA	EMPLOYEES PROVIDENT FOND BOARD [SSH]	370	244,252	5.997	20 Sep 2021 - 20 Sep 2021	TSH	KELVIN TAN AIK PEN [DIRCEO] KELVIN TAN AIK PEN [SSH]	300	237,849	17.233
17 Sep 2021 - 17 Sep 2021	SPSETIA	EMPLOYEES PROVIDENT FUND BOARD [SSH]	5	243,597	5.988	15 Sep 2021 - 15 Sep 2021	тзн	EMPLOYEES PROVIDENT FUND BOARD [SSH]	-350	92,080	6.672
15 Sep 2021 - 15 Sep 2021	SPSETIA	EMPLOYEES PROVIDENT FUND BOARD [SSH]	276	243,592	5.988	20 Sep 2021 - 20 Sep 2021	тѕн	KELVIN TAN AIK PEN [DIR/CEO]	300	237,599	17.215
17 Sep 2021 - 17 Sep 2021	SPSETIA	KUMPULAN WANG PERSARAAN (DIPERBADANKAN) [SSH]	-1,000	414,475	10.189	17 Sep 2021 - 17 Sep 2021	TSH	KELVIN TAN AIK PEN [SSH]	300	237,299	17.193
14 Sep 2021 - 14 Sep 2021	SPSETIA	EMPLOYEES PROVIDENT FUND BOARD [SSH]	962	243,316	5.981	14 Sep 2021 - 14 Sep 2021	TSH	EMPLOYEES PROVIDENT FUND BOARD [SSH]	-50	92,430	6.697
21 Sep 2021 - 21 Sep 2021	SUNREIT	EMPLOYEES PROVIDENT FUND BOARD [SSH]	86	523,066	15.27	22 Sep 2021 - 23 Sep 2021	TSRCAP	KENCANG KUASA SDN BHD [SSH]	-770	13,917	7.977
17 Sep 2021 - 17 Sep 2021	SUNREIT	EMPLOYEES PROVIDENT FUND BOARD [SSH]	300	522,980	15.27	23 Sep 2021 - 23 Sep 2021	UMW	KUMPULAN WANG PERSARAAN (DIPERBADANKAN) (KWAP) [SSH]	278	104,013	8.903
15 Sep 2021 - 15 Sep 2021	SUNREIT	EMPLOYEES PROVIDENT FUND BOARD [SSH]	500	521,984	15.24	15 Sep 2021 - 15 Sep 2021	UMW	EMPLOYEES PROVIDENT FUND BOARD [SSH]	-420	154,163	13.196
14 Sep 2021 - 14 Sep 2021	SUNREIT	EMPLOYEES PROVIDENT FUND BOARD [SSH]	300	521,484	15.23	20 Sep 2021 - 20 Sep 2021	UOADEV	EMPLOYEES PROVIDENT FUND BOARD ("EPF BOARD") [SSH]	35	240,874	10.354
15 Sep 2021 - 15 Sep 2021	SUNWAY	EMPLOYEES PROVIDENT FUND BOARD [SSH]	-191	413,087	8.45	17 Sep 2021 - 17 Sep 2021	UOADEV	EMPLOYEES PROVIDENT FUND BOARD ("EPF BOARD") [SSH]	75	240,839	10.352
14 Sep 2021 - 14 Sep 2021	SUNWAY	EMPLOYEES PROVIDENT FUND BOARD [SSH]	-8	413,278	8.45	14 Sep 2021 - 14 Sep 2021	UOADEV	EMPLOYEES PROVIDENT FUND BOARD ("EPF BOARD") [SSH]	49	240,764	10.349
21 Sep 2021 - 21 Sep 2021	TAKAFUL	EMPLOYEES PROVIDENT FUND BOARD [SSH]	-20 -28	44,241	5.294	21 Sep 2021 - 21 Sep 2021 20 Sep 2021 - 20 Sep 2021	UTDPLT	EMPLOYEES PROVIDENT FUND BOARD [SSH]	-24 -12	53,712	12.949
20 Sep 2021 - 20 Sep 2021 17 Sep 2021 - 17 Sep 2021	TAKAFUL	EMPLOYEES PROVIDENT FUND BOARD [SSH] EMPLOYEES PROVIDENT FUND BOARD [SSH]	-28	44,261 44,288	5.297 5.3	17 Sep 2021 - 20 Sep 2021	UTDPLT	EMPLOYEES PROVIDENT FUND BOARD [SSH] EMPLOYEES PROVIDENT FUND BOARD [SSH]	-12	53,736 53,748	12.955
15 Sep 2021 - 15 Sep 2021	TAKAFUL	EMPLOYEES PROVIDENT FUND BOARD [SSH]	-137	44,286	5.305	15 Sep 2021 - 15 Sep 2021	UTDPLT	EMPLOYEES PROVIDENT FUND BOARD [SSH]	-33	53,748	12.956
14 Sep 2021 - 14 Sep 2021	TAKAFUL	EMPLOYEES PROVIDENT FUND BOARD [SSH]	-67	44,463	5.321	14 Sep 2021 - 14 Sep 2021	UTDPLT	EMPLOYEES PROVIDENT FUND BOARD [SSH]	-10	53,790	12.968
24 Sep 2021 - 24 Sep 2021	TAWIN	MR TAN POO CHUAN [DIR/CEO]	4,000	124,961	3.661	23 Sep 2021 - 23 Sep 2021	VS	KUMPULAN WANG PERSARAAN [SSH]	2,489	344,597	9.046
22 Sep 2021 - 22 Sep 2021	TAWIN	DATO' SRI NGU TIENG UNG JP [DIR/CEO]	38,700	456,799	13.382	23 Sep 2021 - 23 Sep 2021	VS	MR BEH CHERN WEI [DIR/CEO]	-150	134,844	3.54
22 Sep 2021 - 22 Sep 2021	TAWIN	DATO' SRI NGU TIENG UNG JP [SSH]	38,700	456,799	13.382	21 Sep 2021 - 21 Sep 2021	VS	EMPLOYEES PROVIDENT FUND BOARD [SSH]	4,064	199,446	5.236
22 Sep 2021 - 22 Sep 2021	TAWIN	TIMUR ENTERPRISE SDN. BHD. [SSH]	28,700	295,959	8.67	22 Sep 2021 - 22 Sep 2021	VS	MR BEH CHERN WEI [DIR/CEO]	-50	134,994	3.544
22 Sep 2021 - 22 Sep 2021	TAWIN	ASIA CAPITAL ASSETS LIMITED [SSH]	28,700	295,959	8.67	21 Sep 2021 - 21 Sep 2021	VS	DATUK BEH KIM LING [SSH]	200	548,112	14.389
20 Sep 2021 - 20 Sep 2021	TCHONG	DATO' (DR) KHOR SWEE WAH @ KOH BEE LENG [DIR/CEO]	26	322,641	49.473	21 Sep 2021 - 21 Sep 2021	VS	DATUK BEH KIM LING [DIR/CEO]	200	548,112	14.389
20 Sep 2021 - 20 Sep 2021	TCHONG	DATO' TAN HENG CHEW [DIR/CEO]	26	322,641	49.473	17 Sep 2021 - 17 Sep 2021	VS	EMPLOYEES PROVIDENT FUND BOARD [SSH]	2,896	195,382	5.129
20 Sep 2021 - 20 Sep 2021	TCHONG	DATO' TAN HENG CHEW [SSH]	26	308,081	47.24	20 Sep 2021 - 20 Sep 2021	VS	KUMPULAN WANG PERSARAAN [SSH]	204	342,108	8.981
15 Sep 2021 - 15 Sep 2021 15 Sep 2021 - 15 Sep 2021	TCHONG TCHONG	DATO' (DR) KHOR SWEE WAH @ KOH BEE LENG [DIR/CEO] DATO' TAN HENG CHEW [DIR/CEO]	1	322,615 322,615	49.469 49.469	15 Sep 2021 - 15 Sep 2021 17 Sep 2021 - 17 Sep 2021	VS	EMPLOYEES PROVIDENT FUND BOARD [SSH] KUMPULAN WANG PERSARAAN [SSH]	5,384 275	192,486 341,904	5.053 8.975
15 Sep 2021 - 15 Sep 2021 15 Sep 2021 - 15 Sep 2021	TCHONG	DATO' TAN HENG CHEW [DIR/CEO] DATO' TAN HENG CHEW [SSH]	1	322,615	49.469	22 Sep 2021 - 17 Sep 2021 22 Sep 2021 - 22 Sep 2021	VSTECS	DATO' KHOO SIN AIK [DIR/CEO]	10	10	0.003
22 Sep 2021 - 22 Sep 2021	TECHNAX	DATUK LIM CHIH LI @ LIN ZHILI [DIR/CEO]	200	700	0.034	24 Sep 2021 - 24 Sep 2021	VS-WB	DATO' CHANG LIK SEAN [DIR/CEO]	-400		
21 Sep 2021 - 21 Sep 2021	TELADAN-WA	MR TEO LAY BAN [DIR/CEO]	100,501	100,501	41.6	20 Sep 2021 - 20 Sep 2021	VS-WB	DATUK BEH KIM LING [DIR/CEO]	-400	108,782	14.279
21 Sep 2021 - 21 Sep 2021	TELADAN-WA	MISS TEO SIEW MAY [DIR/CEO]	26,843	26,843	11.111	15 Sep 2021 - 15 Sep 2021	WARISAN	DATO' TAN HENG CHEW [DIR/CEO]	45	35,291	54.21
21 Sep 2021 - 21 Sep 2021	TELADAN-WA	MR TEO LAY LEE [DIR/CEO]	26,843	26,843	11.111	15 Sep 2021 - 15 Sep 2021	WARISAN	DATO' TAN HENG CHEW [SSH]	45	32,295	49.609
21 Sep 2021 - 21 Sep 2021	TELADAN-WA	MR SIA AH PIEW [DIR/CEO]	124	124	0.052	23 Sep 2021 - 23 Sep 2021	WPRTS	KUMPULAN WANG PERSARAAN (DIPERBADANKAN) [SSH]	101	197,188	5.782
21 Sep 2021 - 21 Sep 2021	TELADAN-WA	MISS FOO YIT LAN [DIR/CEO]	18	18	0.007	21 Sep 2021 - 21 Sep 2021	WPRTS	EMPLOYEES PROVIDENT FUND BOARD [SSH]	25	216,097	6.337
21 Sep 2021 - 21 Sep 2021	TELADAN-WA	MR ROY THEAN CHONG YEW [DIR/CEO]	15	15	0.006	22 Sep 2021 - 22 Sep 2021	WPRTS	KUMPULAN WANG PERSARAAN (DIPERBADANKAN) [SSH]	45	197,087	5.779
21 Sep 2021 - 21 Sep 2021	TELADAN-WA	MR ANNANDAN A/L CHANDRAN [DIR/CEO]	3	3	0.001	20 Sep 2021 - 20 Sep 2021	WPRTS	EMPLOYEES PROVIDENT FUND BOARD [SSH]	37	216,072	6.336
23 Sep 2021 - 23 Sep 2021	TENAGA	KUMPULAN WANG PERSARAAN (DIPERBADANKAN) [SSH]	1,000	421,514	7.36	21 Sep 2021 - 21 Sep 2021	WPRTS	KUMPULAN WANG PERSARAAN (DIPERBADANKAN) [SSH]	26	197,042	5.778
21 Sep 2021 - 21 Sep 2021	TENAGA	EMPLOYEES PROVIDENT FUND BOARD [SSH]	-3,000	983,594	17.18	17 Sep 2021 - 17 Sep 2021	WPRTS	EMPLOYEES PROVIDENT FUND BOARD [SSH]	-310	216,035	6.335
20 Sep 2021 - 20 Sep 2021	TENAGA	EMPLOYEES PROVIDENT FUND BOARD [SSH]	-5,564	986,594	17.23	20 Sep 2021 - 20 Sep 2021	WPRTS	KUMPULAN WANG PERSARAAN (DIPERBADANKAN) [SSH]	39	197,016	5.777
21 Sep 2021 - 21 Sep 2021 17 Sep 2021 - 17 Sep 2021	TENAGA TENAGA	KUMPULAN WANG PERSARAAN (DIPERBADANKAN) [SSH]           EMPLOYEES PROVIDENT FUND BOARD [SSH]	1,000 -4,858	420,514 992,159	7.34	15 Sep 2021 - 15 Sep 2021	WPRTS WPRTS	EMPLOYEES PROVIDENT FUND BOARD [SSH] KUMPULAN WANG PERSARAAN (DIPERBADANKAN) [SSH]	-550 198	216,345	6.344 5.776
20 Sep 2021 - 17 Sep 2021 20 Sep 2021 - 20 Sep 2021	TENAGA	EMPLOYEES PROVIDENT FOND BOARD [SSH] KUMPULAN WANG PERSARAAN (DIPERBADANKAN) [SSH]	1,000	419,514	7.33	17 Sep 2021 - 17 Sep 2021 14 Sep 2021 - 14 Sep 2021	WPRTS	EMPLOYEES PROVIDENT FUND BOARD [SSH]	-37	216,895	6.361
15 Sep 2021 - 15 Sep 2021	TENAGA	EMPLOYEES PROVIDENT FUND BOARD [SSH]	-5,010	997,016	17.41	21 Sep 2021 - 14 Sep 2021	XL	MR NG MIN LIN [DIR/CEO]	-3,321	16	0.035
17 Sep 2021 - 17 Sep 2021	TENAGA	KUMPULAN WANG PERSARAAN (DIPERBADANKAN) [SSH]	1,120	418,514	7.31	20 Sep 2021 - 20 Sep 2021	YINSON	EMPLOYEES PROVIDENT FUND BOARD [SSH]	454	185,534	17.423
15 Sep 2021 - 15 Sep 2021	TENAGA	KUMPULAN WANG PERSARAAN (DIPERBADANKAN) [SSH]	1,000	417,394	7.29	17 Sep 2021 - 17 Sep 2021	YINSON	EMPLOYEES PROVIDENT FUND BOARD [SSH]	-500	185,080	17.38
14 Sep 2021 - 14 Sep 2021	TENAGA	EMPLOYEES PROVIDENT FUND BOARD [SSH]	-1,081	1,002,026	17.5	15 Sep 2021 - 15 Sep 2021	YINSON	EMPLOYEES PROVIDENT FUND BOARD [SSH]	43	185,580	17.427
17 Sep 2021 - 17 Sep 2021	TEOSENG	MR NA YOK CHEE [SSH]	300	156,257	53.176	20 Sep 2021 - 20 Sep 2021	YINSON	KUMPULAN WANG PERSARAAN (DIPERBADANKAN) [SSH]	125	103,215	9.693
21 Sep 2021 - 21 Sep 2021	TGUAN	DATO' ANG POON KHIM [DIR/CEO]	288	3,753	0.98	17 Sep 2021 - 20 Sep 2021	YONGTAI	DATO' SRI LEE EE HOE JP [DIR/CEO]	-20,082	32,664	2.422
20 Sep 2021 - 20 Sep 2021	TIGER	MR GOH CHING MUN [SSH]	-7,795	243,957	16.611	22 Sep 2021 - 22 Sep 2021	YSPSAH	MR TU SHU YAO [DIR/CEO]	47	2,468	1.752
21 Sep 2021 - 21 Sep 2021	TIMECOM	EMPLOYEES PROVIDENT FUND BOARD [SSH]	1,075	200,917	11.005	22 Sep 2021 - 22 Sep 2021	ZECON	HAJI ZAINURIN BIN HAJI AHMAD [DIR/CEO]	25	550	0.381
20 Sep 2021 - 20 Sep 2021	TIMECOM	EMPLOYEES PROVIDENT FUND BOARD [SSH]	343	199,842	10.947	22 Sep 2020 - 22 Sep 2020	ZECON	DATU HAJI HAMZAH BIN HAJI DRAHMAN [DIR/CEO]	20	154	0.106

22 Sep 2020 - 22 Sep 2020 ZECON

DATU HAJI HAMZAH BIN HAJI DRAHMAN [DIR/CEO]

20 154 0.106

Disclaimer: The Information in Insider Activity is extracted from <u>www.shareinvestor.com/fundamental/insider trades</u>. The information on this page is provided as a service to readers. It does not constitute financial advice and/or any investment recommendations. We assume no liability for damages resulting from or arising out of the use of such information. Whilst every effort is made to ensure accuracy, the information presented is not the official record of shareholder filings. Readers are advised to read the original filings on the Bursa Malaysia website at www.bursamalaysia.com







# Stock Markets Data At Your Fingertips

Powerful browser-based market analytics platform. Access from anywhere

> click here to start your. 9 Day free trial

Invest FRIDAY OCTOBER 01, 2021





# **Aemulus Holdings Berhad**

The Board of Directors of Aemulus Holdings Berhad (AEMULUS) is pleased to announce that Aemulus Corporation Sdn. Bhd., a wholly-owned subsidiary of the Company had on 24 September 2021, secured new orders with a cumulative amount of approximately RM4.5 million from a customer in Malaysia for the delivery of test systems for the enterprise storage market. The revenue from the said orders shall be recognised progressively upon delivery of the test systems in year 2021 and 2022. The secured orders are expected to contribute positively to earnings of Aemulus Holdings Berhad for the financial year ending 30 September 2021 and 2022.





# **Axiata Group Berhad**

The Board of Directors of Axiata Group Berhad (AXIATA) wishes to announce that Axiata Investments (Indonesia) Sdn Bhd (Seller), an indirect wholly-owned subsidiary of our Company, has on 27 September 2021 entered into a sale and purchase agreement with Ferrymount Investments Limited (Buyer), Procap Partners Ltd and Tiga Investments Pte Ltd for the disposal by AIISB of 533,409,349 ordinary shares in XL representing approximately 5% equity interest in XL to Ferrymount Investments Limited at a disposal consideration of IDR 1,440,205 million (equivalent to approximately RM423.5 million) or IDR2,700 (equivalent to RM0.79) per XL Share.





# Telekom Malaysia Berhad

Telekom Malaysia Berhad (TM) and Astro Malaysia Holdings Berhad's wholly-owned subsidiary, MEASAT Broadcast Network Systems Sdn Bhd today inked deals to collaborate in delivering a high quality digital experience to all Malaysians. The collaboration also signifies both companies' commitment to support the Jalinan Digital Negara initiative in providing wider broadband coverage and a better experience nationwide. Through this strategic collaboration, Telekom Malaysia Berhad via TM Wholesale, its global and wholesale business arm, will provide Astro Malaysia Holdings Berhad with a full suite of infrastructure and connectivity solutions that comprises the whole range of wholesale services inclusive of high speed broadband, bandwidth, backhaul and Internet access. This extensive and robust fibre network infrastructure will enable Telekom Malaysia Berhad together with Astro Malaysia Holdings Berhad to provide high-quality and reliable connectivity to their end-users. The Agreements are not expected to have any material effect to the earnings and net asset of the TM Group for the financial year ending 31 December 2021, but expected to contribute positively to the future earnings of TM Group.



# **Sime Darby Property** Berhad

The Board of Directors of Sime Darby Property Berhad (SIMEPROP) is pleased to announce that Sime Darby Property (Capital Holdings) Pte Ltd, a wholly-owned subsidiary of Sime Darby Property Berhad has entered into a Shareholders' Agreement with LOGOS SE Asia Pte Ltd, a wholly-owned subsidiary of LOGOS Property Group Limited to govern the parties' relationship as shareholders to a new joint venture company named Industrial Joint Venture (Holdings) Pte Ltd. The purpose of the Joint Venture is to provide fund management and development services to industrial development funds established by the Joint Venture. To this end, Sime Darby Property has allocated a 177-acre site within its prime Bandar Bukit Raja township in Klang for purposes of this joint venture.

# **ICON OFFSHORE**

# **Icon Offshore Berhad**

The Board of Directors of Icon Offshore Berhad (ICON) is pleased to announce that its subsidiary company, Perisai Offshore Sdn Bhd has received a letter of award from a Petroleum Arrangement Contractor for their Drilling Program to exercise the Extension Options No. 1 of 3 wells and 2 of 1 well for the provision of one jack-up drilling rig. The contract award is expected to contribute positively to the earnings, order book and net assets of Icon Offshore Berhad for the financial year ending 31 December 2021 and beyond. With this award, the Order Book will increase to RM770 million.



Disclaimer: The information in the Investor Relations page is extracted from individual companies' announcements in www.bursamalaysia com. The information on this page is provided as a service to readers. We assume no liability for damages resulting from or arising out of the use of such information. Whilst every effort is made to ensure accuracy, the information presented has been simplified for your reading pleasure. Readers are advised to read the original and complete filings on the Bursa Malaysia website at https://www.bursamalaysia.com/market information/announcements/company\_announcement



# **REGIONAL MARKETS** 23

# **Over 5 trading days**



 ShareInvestor WebPro (www.shareinvestor.com/my)

 1. Price > Stock Prices

 2. Select Market: NASDAQ / NYSE / IDX / SET / HKEX / SGX (One bourse at a time)

 3. select Stocks Tab

 4. select Ranking Top Gainers or Top Losers (Over 5 Trading Days)

 5. Mouse over Column Layout > select Edit Customs > select Name > select Last Done Price > select 5 Days Change > select 52 Weeks High > select 52 Weeks Low > Mouse Over Column Layout > select Custom

# NASDAQ (USD)

Top Gainers				
Name	Last Done	Change Over 5 Days	52 Weeks High	52 Weeks Low
SEMLER SCIENTIFIC INC	125.030	+123.230	129.000	116.010
ATRION CORP	697.500	+22.160	783.840	567.000
TESLA INC	775.480	+21.840	900.400	379.110
NETFLIX INC	610.340	+17.080	615.600	463.410
ELECTRONIC ARTS INC	142.250	+14.360	150.300	110.150

Top Losers				
Name	Last Done	Change Over 5 Days	52 Weeks High	52 Weeks Low
MERCADOLIBRE INC	1,679.400	-207.090	2,020.000	1,063.700
ALPHABET INC (GOOG.NQ)	2,665.310	-187.350	2,936.410	1,436.000
ALPHABET INC (GOOGL.NQ)	2,673.520	-170.780	2,925.075	1,433.230
AMAZON COM INC	3,285.040	-130.960	3,773.078	2,881.000
ASML HOLDING NV EUR0.09 NY REGISTRY SHS 2012	745.110	-134.670	895.930	357.380

# NYSE (USD)

## **Top Gainers**

Top Guillers				
Name	Last Done	Change Over 5 Days	52 Weeks High	52 Weeks Low
FACTSET RESEARCH SYSTEMS	394.780	+21.280	399.000	294.210
ARCH RESOURCES INC	92.750	+14.700	94.485	27.860
ENDAVA PLC SPON ADS EACH REP 1 ORD SHS CL A	135.850	+14.660	143.500	60.010
THOR INDUSTRIES	122.760	+12.650	152.200	78.640
UNITED NATURAL FOODS	48.420	+11.060	51.640	14.225

Top Losers				
Name	Last Done	Change Over 5 Days	52 Weeks High	52 Weeks Low
BERKSHIRE HATHAWAY INC	411,378.990	-7,011.010	445,000.000	297,817.000
METTLER-TOLEDO INTERNATIONAL INC	1,377.360	-186.150	1,626.620	958.300
NVR INC	4,794.080	-183.260	5,332.080	3,868.009
SHOPIFY INC	1,355.780	-120.820	1,650.000	875.000
CHIPOTLE MEXICAN GRILL	1,817.520	-119.700	1,958.545	1,172.290

# IDX (Rupiah)

## **Top Gainers**

Name	Last Done	Change Over 5 Days	52 Weeks High	52 Weeks Low
BAYAN RESOURCES TBK.	29,450.000	+13550.000	16,000.000	11,175.000
UNITED TRACTORS TBK.	26,000.000	+4925.000	28,475.000	18,525.000
HARUM ENERGY TBK.	9,300.000	+2825.000	9,575.000	1,515.000
MULTISTRADA ARAH SARANA TBK.	6,475.000	+2595.000	7,300.000	540.000
BANK CENTRAL ASIA TBK.	35,000.000	+2100.000	36,900.000	27,200.000

Top Losers				
Name	Last Done	Change Over 5 Days	52 Weeks High	52 Weeks Low
BANK JAGO TBK.	15,100.000	-1,575.000	19,050.000	2,147.961
DCI INDONESIA TBK.	45,800.000	-950.000	4,780.000	525.000
INDOSTERLING TECHNOMEDIA TBK.	5,700.000	-950.000	2,380.000	111.000
FKS MULTI AGRO TBK.	7,475.000	-550.000	4,000.000	2,000.000
SEMEN INDONESIA (PERSERO) TBK.	8,200.000	-300.000	13,000.000	7,675.000

# SET (Thai Baht)

Top Gainers			
Name	Last Done	Change Over 5 Days	52 Weeks High
OHTL	340.000	+10.000	380.000
PTTEP	117.500	+4.500	125.000
ADVANC	196.000	+3.000	201.000

Top Losers				
Name	Last Done	Change Over 5 Days	52 Weeks High	52 Weeks Low
DELTA	470.000	-16.000	838.000	156.500
SCC	402.000	-10.000	474.000	324.000
AEONTS	182.000	-9.500	276.000	111.500
SFP	121.500	-9.000	135.000	98.000
SCB	122.000	-8.000	137.000	60.000

# HKEX (HKD)

ALUCON

BBIK

Top Gainers				
Name	Last Done	Change Over 5 Days	52 Weeks High	52 Weeks Low
YUM CHINA-S	460.600	+34.400	544.000	404.200
HEARTCARE-B	122.000	+21.500	147.500	95.000
AUTOHOME-S	88.500	+9.000	199.600	71.600
CG SERVICES	61.500	+7.500	85.200	41.450
WUXI BIO	126.500	+6.000	148.000	63.600

181.500

32.750

+3.000

+2.750

196.000

38.500

Top Losers				
Name	Last Done	Change Over 5 Days	52 Weeks High	52 Weeks Low
ZAI LAB-SB	839.000	-101.000	1,509.000	624.000

BILIBILI-SW	507.000	-75.000	1,052.000	487.200
ANGELALIGN	332.000	-20.000	490.000	301.200
OOIL	135.200	-19.700	201.600	31.650
KINTOR PHARMA-B	52.250	-16.300	89.000	7.200

# SGX (SGD)

Top Gainers				Top Losers					
Name	Last Done	Change Over 5 Days	52 Weeks High	52 Weeks Low	Name	Last Done	Change Over 5 Days	52 Weeks High	52 Weeks Low
JMH USD	53.040	+1.590	68.880	39.550	SUNTAR ECO-CITY	0.275	-0.415	0.700	0.220
AZEUS	4.980	+0.960	4.980	1.300	HAW PAR	11.540	-0.300	13.800	9.280
DBS	30.320	+0.770	31.740	20.020	PAN OCEAN	7.730	-0.270	8.200	3.990
UOB	25.850	+0.350	27.010	18.960	IFAST	9.410	-0.240	10.100	2.310
HONGKONGLAND USD	4.800	+0.190	5.450	3.640	CITYDEV	6.910	-0.230	8.301	6.142

52 Weeks Low

300.000

75.000

164.000

151.000

27.500

Disclaimer: The information on this page is provided as a service to readers. It does not constitute financial advice and/or any investment recommendations. Past performance is not indicative of future results. We assume no liability for damages resulting from or arising out of the use of such information. It would be best if you did your own research to make your personal investment decisions wisely or consult a licenced investment advisor.