# Invest

A free weekly e-Publication by SHAREINVESTOR.com





- O2 EPF INVESTMENT INCOME FOR 9M21 UP 7.7% Y-O-Y TO RM48B
- 04 LEADERBOARD
- 06 BEHIND THE ACTION
- 08 FROM THE OBSERVER
- 10 SHARIAH HOT STOCKS

- 11 COMPANY SPOTLIGHT
- 12 SHARIAH MOMENTUM
  - J UP STOCKS
- 15 NON SHARIAH HOT STOCKS
- 14 CAREERS AT
  - ' SHAREINVESTOR
- 17 UP TRENDING STOCKS

- 18 GROWTH STOCKS
- 19 DIVIDEND STOCKS
- 20 LONG COMPANIES
- 21 INSIDER ACTIVITY
- 24 INVESTOR RELATIONS
- 26 regional markets









Invest with Knowledge

### **Corporate**

Managing Director (Malaysia) | Edward Stanislaus & Publisher edward@shareinvestor.com

### **Sales & Marketing**

Director

| Elizabeth Tan

elizabeth.tan@shareinvestor.com

**Online IR** 

Manager | Letticia Wong

letticia.wong@shareinvestor.com

**Advertising & Sponsorship Sales** 

Manager

| Sharon Lee sharon.lee@shareinvestor.com

### Market Data Analytics: (marketdata.my@shareinvestor.com)

**Account Manager** 

| Foo Yong Jui yongjui.foo@shareinvestor.com

**Account Manager** 

| Heidee Ahmad neidee.ahmad@shareinvestor.com

| Watie Nordin Coordinator

### **Market Data Analytics & Editorial**

Market Data & Media Coordinator Market Data Analyst | Silas Emmanuel Joseph silas.joseph@shareinvestor.com

| Nickson Aw

nickson aw@shareinvestor.com

### **Marketing Communications**

Marcomm Manager

| Danny Ng

### **Creative & Design**

Manager Asst. Manager Web Developer | Andric See | Ivy Yap | Nurul Atiqah | Aiman Jasmin | Izwan Rusli

| Hamed Bohloul

### **IT Apps**

Project Manager Sr. Software Engineer Software Engineer

| Amir Yusoff | Mohd. Qasem | Lian Kok Keong

### Finance, Admin & HR

Manager

Sn. Accounts Executive **Accounts Assistant** 

| Shireen Goh | Jessie Ho | Ng Jin Yng

### **Shareinvestor Holdings**

Chairman **Group CEO Group COO**  | Patrick Daniel | Christopher Lee | Lim Dau Hee

**Group CFO** | Teo Siew May Decisions through in our dealings Collective Leadership with others Relentless FOCUS on SUCCESS through Customer our People Satisfaction

GIVE A MAN A FISH AND YOU FEED HIM FOR A DAY; TEACH A MAN TO FISH AND YOU FEED HIM FOR A LIFETIME

ShareInvestor Malaysia Sdn. Bhd. (200001023956) (526564-M) (Formerly known as SI Portal.com Sdn. Bhd.)

Unit No. DF2-07-03A. Level 7, Persoft Tower, 6B Persiaran Tropicana, 47410 Petaling Jaya, Selangor Darul Ehsan.

Hotline : 603 7803 1791 Mobile : **011 6343 8939** 603 7803 1792

Website: www.ShareInvestor.com.my www.ShareInvestorHoldings.com www.Facebook.com/ShareInvestorMalaysia

**ADVERTISEMENT ENQUIRY** 

# EPF investment income for 9M21 up **7.7%** y-o-y to RM48b

ccording to Employees Provident Fund (EPF) chief executive officer Datuk Seri Amir Hamzah Azizan, the total gross investment income for the EPF for the nine months ended Sept 30, 2021 (9M21) rose 7.7% year-on-year (y-o-y) to RM48.02 billion from RM44.6 billion the year before. Total gross investment income for the third quarter ended Sept 30, 2021 (3Q21), however, amounted to RM13.97 billion, lower than RM17.33 billion for 3Q20. He said that 3Q21 was volatile for equities in both the domestic and emerging markets, largely caused by concerns surrounding rising inflation and interest rates. On the other hand, continued recovery of equities in the developed economies amid the heightened volatility provided the EPF an opportunity to capitalise additional gains. Equities continued to be its main income contributor, accounting for 54% of total gross investment income at RM7.5 billion. As part of EPF's internal policy and a prudent measure to ensure a healthy portfolio, RM110 million was written down for listed equities during the quarter, compared with RM130 million in the corresponding period of the previous year. After taking into account the cost write-down, RM13.86 billion of net investment income was recorded for 3Q21. Cumulatively, RM350 million was written down for listed equities, down from RM6.46 billion in the same period in 2020, on the back of continued recovery in the global equity market, resulting in net investment income of RM47.67 billion for 9M21, compared with RM38.14 billion for 9M20. Investments in fixed income instruments contributed RM5 billion, or 36% of 3Q21 gross investment income, which was lower than the RM8.18 billion generated in 3Q20 due to lower trading gains. This was in line with the higher market yield in 3Q21, compared to the same period of the previous year. The real estate and infrastructure, as well as money market instruments, contributed RM1.18 billion and RM290 million respectively. As at September 2021, the EPF's investment assets stood at RM988.55 billion, of which 36% were invested in overseas investments. The fund's diversification in different asset classes, markets and currencies continued to provide income stability and add value to its overall returns. In 3Q21, the EPF's overseas investments generated RM8.1 billion in income, representing 58% of total gross investment income recorded. A total of RM1.4 billion out of the RM13.97 billion gross investment income was generated for Simpanan Shariah, and RM12.57 billion for Simpanan Konvensional. On the outlook for the rest of the year, the post-lockdown recovery would continue, although at a slower pace, despite continuing concerns over the monetary policy and inflation outlook. Risks to Malaysia's economic growth outlook remain tilted to the downside on external and domestic factors amid lingering Covid-19 concerns. Continued inflationary pressure and aggressive shifts from central banks led yields to increase amid increased expectations of monetary policy tightening. The environment of increasing bond yields has not just impacted bond markets, but created unease in equities as well. Despite the challenging and unprecedented times, the EPF is hopeful of seeing market sentiments improving in the near future. As a long-term fund, it remains committed and guided by the Strategic Asset Allocation that helps to ride out volatility while taking advantage of declines in valuations of fundamentally strong assets.

### Foreign investors net buyers of bonds in **December - Kenanga**

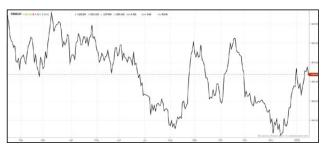
According to Kenanga Investment Bank Bhd, foreign investors turned net buyers of Malaysia's debt securities in December last year, totalling RM6.1bil, after a month of net selling in November for RM3.6bil. Total foreign debt holdings increased to RM256.6bil compared to November's RM250.4bil, while its share to total outstanding debt rose to 14.8%, a seven-month high. Demand was likely driven by the return of global risk-on sentiment as Omicron fears began to subside, following reports that it was less severe than other Covid-19 variants. Furthermore, domestic bonds retained high yield differentials against many developed market bonds, keeping them attractive despite monetary policy tightening by major central banks. December's inflow was driven by a sizeable net increase in holdings of Malaysian Government Securities and Government Investment Issues, which outweighed a softer rise in holdings of Malaysian Treasury Bills. For the equity market, it noted that foreign investors turned net sellers for the first time in five months, selling a total of RM1.1bil worth of shares compared to the RM200mil net buy in November. Demand for equities may have been hindered by lingering uncertainty over the Omicron variant and the United States Federal Reserve's increasingly hawkish tilt, as it quickened the pace of its tapering process. The capital market registered its largest inflow in four months amounting to RM5bil. However the debt market remains at risk of outflows in the near term as the Fed may tighten monetary policy.

### **AmInvest Launches Global Small Caps Fund**

AmInvest unveiled its Global Smaller Companies Fund, offering investors to tap into the potential capital growth of small companies listed globally. The fund will feed into the target fund, Janus Henderson Horizon Fund - Global Smaller Companies Fund, which aims to identify good quality and potentially undervalued small-cap stocks. According to the fund management firm's chief executive Goh Wee Peng, the fund benefits from structural drivers that will continue to support global small-cap growth and has partnered with investment manager Henderson Global Investors Ltd which has a team of regional specialists in the US, Europe, Singapore and Japan. Since its inception in August 2019 and until Nov 30, 2021, the target fund has delivered returns of 63.5% which is 17.1% higher compared to its benchmark. This has translated to returns of 23.6% per year by the target fund. AmInvest pointed out returns from global small-cap stocks have surpassed largecap stocks over the long term as they have higher growth and more opportunities for future growth and have outperformed large caps by over 220% over the last 24 years. Smaller companies are targets for mergers and acquisitions. To complete a takeover, the acquirer normally has to offer a valuation over and above where the share price has been trading. This premium has averaged between 21% and 40% in recent years. The target fund utilises fundamental and value-biased screening tools by identifying a narrow investable universe of around 100 to 200 quality stocks with growth potential. While the fund's risks are managed by diversifying exposures by geography and market sector. The Global Smaller Companies Fund's base currency is US dollars and it is being offered to sophisticated investors in US dollar and RM as well as RM-hedged classes at an initial offer price of US\$1 and RM1 per unit respectively during the initial offer period until Jan 30, 2022.

### **Eye On The Markets**

This week, on Friday (14Jan), the Ringgit opened at 4.1815 against the USD from 4.1995 on Monday (10Jan). Meanwhile, the Ringgit was 3.1078 to the Sing Dollar on Friday (14Jan). On Monday (10Jan), the FBM KLCI opened at 1543.38. As at Friday (14Jan) 10:00am, the FBM KLCI is up 16.38 points for the week at 1559.76. Over in US, the overnight Dow Jones Industrial Average closed down 176.70 points (-0.49%) to 36,113.62 whilst the NASDAQ shed 381.60 points (-2.51%) to 14,806.80.




KLCI 1 Year Chart





StromWatch Asia
Tele: +65.9817.3378 Email: ll.stromasia@gmail.com





### Leaderboard

### www.shareinvestor.com - market data at your fingertips



### ShareInvestor WebPro (www.shareinvestor.com/my)

- mouse over Ranking > select Top Active > all Shariah stocks are denoted with an [S] > mouse over Column Layout > select Edit Customs > select Name > select Volume > select Last Done Price > Mouse Over Column Layout > select Custom
- mouse over Ranking > select Top Turnover > all Shariah stocks are denoted with an [S] > mouse over Column Layout > select Edit Customs > select Name > select Last Done Price > select Value > Mouse Over Column Layout > select Custom
   mouse over Ranking > select Top Gainers (Over 5 Trading Days) > mouse over Column Layout > select Edit Customs > select Name
- > select Last Done Price > select 5 Days Change > select 5 Days % Change > Mouse Over Column Layout > select Custom
  4. mouse over Ranking > select Top Losers (Over 5 Trading Days)
  5. mouse over Ranking > select Top % Gainers (Over 5 Trading Days)
  6. mouse over Ranking > select Top % Losers (Over 5 Trading Days)

### **Shariah Top Actives**

Name	Price (RM)	Volume
PHB [S]	0.010	1,705,539
AHB [S]	0.200	1,519,761
MQTECH [S]	0.080	1,498,578
VSOLAR [S]	0.015	911,507
SMTRACK [S]	0.290	904,249
KANGER [S]	0.025	852,405
SAPNRG [S]	0.050	454,963
AIRASIA [S]	0.745	453,046
PASUKGB [S]	0.025	423,745
TWL [S]	0.055	422,044

### **Shariah Top Turnover**

Name	Price (RM)	Value (RM)
INARI [S]	3.560	70,073,492
PMETAL [S]	6.200	55,910,370
PCHEM [S]	9.150	52,225,250
DIALOG [S]	2.900	42,817,664
AHB [S]	0.200	40,108,938
TOPGLOV [S]	2.380	39,064,734
PENTA [S]	4.650	39,012,885
AIRASIA [S]	0.745	34,487,138
FRONTKN [S]	3.630	32,472,065
GREATEC [S]	5.540	31,591,107

### **Top Gainers**

5 Trading days as at Yesterday)

(over 3 Trading days as at resterday)				
Name	Price (RM)	Change (RM)		
NESTLE	133.900	+1.300		
HLFG	18.560	+1.220		
HLBANK	20.000	+0.900		
PETDAG	19.720	+0.820		
PANAMY	29.780	+0.800		
PMETAL	6.200	+0.500		
AEONCR	15.340	+0.480		
LPI	14.580	+0.480		
PETGAS	17.160	+0.480		
RHBBANK	5.890	+0.480		

### **Top % Gainers**

rading days as at Yesterday)

Name	Price (RM)	Change (%)
NEXGRAM	0.020	+100.00
TTV	0.365	+78.05
TRIVE	0.110	+69.23
АНВ	0.200	+53.85
DAYA	0.015	+50.00
FINTEC	0.015	+50.00
WOODLAN	1.110	+50.00
ALAM	0.035	+40.00
PNEPCB	0.115	+35.29
BRAHIMS	0.100	+33.33

### Top Losers

Name	Price (RM)	Change (RM)
MPI	46.800	-2.240
SAM	21.880	-1.820
VITROX	18.420	-1.140
GREATEC	5.540	-1.080
МІ	2.490	-0.740
PENTA	4.650	-0.640
D&O	5.220	-0.590
KOBAY	5.490	-0.590
uwc	5.450	-0.500
UNISEM	3.580	-0.470

### **Top % Losers**

5 Trading days as at Yesterday)

(Over 3 Hauling days as at re	esterday)	
Name	Price (RM)	Change (%)
CNOUHUA	0.080	-36.00
MUHIBAH	0.615	-26.79
TEXCYCL	0.445	-26.45
МІ	2.490	-22.91
G3	0.085	-22.73
ARTRONIQ	0.500	-21.26
CGB	0.930	-21.19
MTRONIC	0.020	-20.00
NWP	0.200	-20.00
ACME	0.185	-17.78

**Disclaimer:** The information on this page is provided as a service to readers. It does not constitute financial advice and/or any investment recommendations. Past performance is not indicative of future results. We assume no liability for damages resulting from or arising out of the use of such information. It would be best if you did your own research to make your personal investment decisions wisely or consult a licenced investment advisor.

C<sup>2</sup> Chart is WebPro's new feature-packed technical analysis tool for the modern stock investor





# Over 100 Indicators

Select your preferred indicators to best suit your technical strategies



# **Drawing Tools**

Multiple drawing tools to easily identify chart patterns



# **Events Indicators**

Key events can be pinned onto your charts for a better overview



# **Compare Tool**

Conveniently compare multiple stock prices at the same time



# Historical Data

Extract price data from over 30 years



# **Over 10 Chart Styles**

Various charts to suit your preferred style



# No App Needed

Access your charts from any computer or mobile



# Easy Zoom

Intuitive zooming function on charts



Extraordinary moments happen on ordinary days. Let's set the stage for the extraordinary to happen every day.



# **XTRA**

XTRA FURNITURE SDN BHD
The Gardens Mall, Mid Valley City
Lot S-201A & B (2nd flr centre escalator)
Lingkaran Syed Putra, 59200 Kuala Lumpur
Facebook @XTRAfurniture
Instagram @xtrafurnituremsia
www.malaysia.bulthaup.com







Pankaj C Kumar

# "Too High To Ignore"

### **Markets**

7% and at near four-decade high, the headline US inflation, although was well within market expectations, the core inflation rate of 5.5% was ahead of consensus print of a 5.4% gain. Markets are now rather concerned as to how long it will take for the US inflation data to deflate with measures that the Federal Reserve (Fed) is expected to take this year. Jerome Powell, the Chair of the US, in his testimony before Congress revealed that the Fed is determined to ensure that the current persistently high inflation rate did not become entrenched and that the Fed is determined to lower it by using the necessary tools at its disposal. The Fed also signalled that if it needs to raise interest rates more than anticipated, it would not hesitate to do so. With a relatively strong labour market as seen from the sub-4% unemployment rate, the Fed does not see a reason for the economy to be supported by highly accommodative policies. The Fed, which is expected to end its asset purchase program by March, is also contemplating reducing the size of its US\$8.8 trillion balance sheet this year. Nevertheless, as the US economic expansion is well underway, measures taken by the Fed are unlikely to derail the growth trajectory anticipated this year.

Locally, EPF released another stellar set of quarterly report card as gross investment income surged 7.7% y-o-y to RM13.97bil, bringing its cumulative nine months gross investment income to RM48.02bil, a 7.6% y-o-y improvement from the RM44.61bil posted for the same period in 2020. As EPF had a lower write-down of its investment book for the nine months, net investment income stood at RM47.67bil, which was RM9.53bil or 25% higher than the previous year's cumulative amount of RM38.14bil.

### **Economy**

The World Bank, in its Global Economic Prospects report released on Tuesday, has lowered its 2021 and 2022 economic projections by 0.2 percentage points each to 5.5% and 4.1% from the previous estimate of 5.6% and 4.3% respectively made in June last year. According to the World Bank, a rise in inflation, debt, and income inequality could jeopardize the recovery in emerging and developing economies. The U.S. economy is estimated to grow by 5.6% in 2021, and 3.7% this year. The Chinese economy is estimated to grow 8.0% and 5.1% in 2021 and 2022 respectively while The Euro area economy is expected to expand by 5.2% in 2021 before slowing to 4.2% this year.

Out of the US, the December jobs report came in surprisingly soft as only 199,000 jobs were added against the market forecast of a 422,000 increase. However, the previous two months' jobs numbers were also adjusted upwards by 141,000 suggesting that the December data may be bumped up in later reporting months. The December unemployment rate fell to 3.9% from 4.2%, beating the market forecast of a 4.1% print. Out of China, inflation data was mixed as the December headline inflation data slowed to 1.5% y-o-y growth from the preceding month's 2.3% print but the Producer Price Index (PPI) remained elevated with a reading of 10.3%, although slower than the November's 12.9% expansion.

Locally, Malaysia's International Reserves as at end of December 2021 soared to US\$116.9bil, translating to RM486.8bil. Compared with a year ago, international reserves are higher by US\$9.3bil and RM54.5bil, after taking into account the weaker Ringgit as at end of 2021. In other news, Malaysia's November Manufacturing Sales jumped 18.8% y-o-y to hit RM142.4bil, as sales value from the Petroleum, Chemical, Rubber & Plastic Products leapfrogged 29.0% y-o-y, while the Food, Beverages & Tobacco sector increased 20.7% y-o-y. The sales value of the Wholesale and Retail Trade too expanded in November with a growth of 7.0% y-o-y to RM118.1bil. Both the Wholesale Trade and Retail Trade expanded by 6.8% and 6.7% y-o-y to RM563.bil and RM47.8bil respectively, while Motor Vehicle Sales grew by 8.6% y-o-y to RM13.9bil. Other key data saw Malaysia's November Industrial Production Index (IPI) rising well above forecast with a growth of 9.4% y-o-y in November. This was fuelled by an 11.3% jump in the Manufacturing Index while the Electricity Index and the Mining Index improved by 5.1% and 3.7% respectively. With the fully opened economy post lockdowns and with most states moving towards Phase 4 of the National Recovery Plan, the November labour market report was a marked improvement as the number of employed persons increased by 55,700 to 15.61mil while the number of unemployed persons declined by 10,600 to 694,400. The unemployment rate for November month held steady at 4.3%.

Meanwhile, palm oil statistics for December saw production drop by 11.3% m-o-m but still higher by 8.8% y-o-y to 1.45mil metric tonnes (MT). For the year 2021, total production amounted to 18.11mil MT, down by 5.4% y-o-y. Meanwhile, the palm oil stock level fell by 12.9% m-o-m to 1.58mil MT. However, compared with a year ago, the stock level is still higher by 25%.

### Corporate

Serba Dinamik finally released its annual report for the 18-month financial period ended June 30, 2021, which resulted in the company being classified as a Practice Note 17 (PN17) company as its auditors expressed a disclaimer of opinion on its audited accounts. The financial statements for the period also showed that the company reported a net loss of RM185.4mil against the previously reported net profit of RM758.4mil. This is mainly due to the impairment of its trade receivables amounting to RM395mil and inventory write-down of RM552.6mil. In contract

news, MSM Malaysia signed a RM290mil 2-year contract with The Coca-Cola Company to supply refined sugar. Meanwhile, Grand Hoover won three construction jobs worth RM374mil from the Widad Group. The first job is a sub-contract job valued at RM188.8mil for the Kota Bharu-Kuala Krai highway while the remaining two jobs are upgrading works related to two water treatment plants located in Kedah.

### **Equity**

Global markets were mostly firmer this week despite investors' concern on US rate hikes and potentially unwinding of the Fed's balance sheet. Markets that rose gained between 0.1% to as much as 5.9% on the Hang Seng Index while markets that fell saw losses that ranged between 0.3% and 1.7%. Locally, buying on banking and Petronas-linked stocks saw the benchmark KLCI closing the week on a firm note as the 30-stock index gained 36.15 pts or 2.4% to close at 1,569.51 pts on Thursday, and for the first time, a positive year-to-date performance.

For the week ended January 13, foreigners and retail market participants turned net buyers with an inflow of RM143.8mil and RM18.6mil respectively as local institutions turned net sellers with an outflow of RM162.4mil.

### Eye on Week Ahead

Later today, the preliminary University of Michigan Consumer Sentiment Index for January is due with the consensus expecting a reading of 70.0 from 70.6 in December. Also on the agenda is the release of the US retail sales data for December while China will be releasing the December external trade data. Chinese exports are seen expanding by 20% y-o-y while imports are expected to rise by 26.3% y-o-y. On Monday, January 17, China will be releasing its headline 4Q GDP data, which is expected to see the world's second-largest economy register a slower y-o-y growth of 3.8%. In addition, the December Retail Sales, Industrial Production, and the cumulative Fixed Asset Investment data are also due on the same day.

On Wednesday, January 19, the UK inflation data for December is due while out of the US, the December Housing Starts and Building Permits is expected to be released. On Thursday, January 20, the People's Bank of China will decide on its key policy rate, which was last lowered by 5bps to 3.8% for the 1-year Loan Prime Rate. On the same day, the EU headline and core inflation data are also due, with consensus looking at a 5% jump for the December data.

Locally, there is only one key event next week, which is the first meeting of the Monetary Policy Committee (MPC) on January 19-20. Members of the committee are expected to keep the benchmark Overnight Policy Rate (OPR) unchanged at 1.75% despite the slight pressure from the headline inflation data.



FRIDAY JANUARY 14, 2022



New Year & CNY 2022
Bommyon

Promotion Period: 10 Jan 2022 - 28 Feb 2022

RIVIEW OFF

When you Subscribe, Renew or Extend

**Coupon Code** 

MY2022WPNYB

**SUBSCRIBE NOW** 

Valid for 12-months subscriptions only

SHARE INVESTOR
STATION

New Year & CNY 2022

Bonning

Control

Promotion Period: 10 Jan 2022 – 28 Feb 2022

CALLES OFF

**Coupon Code** 

MY2022SISNYB

**SUBSCRIBE NOW** 

When you Subscribe, Renew or Extend

Valid for 12-months subscriptions only



Devanesan Evanson Chief Executive Officer, Minority Shareholders Watch Group

# Impasse between SCBuild's board and shareholders

On the last trading day of 2021, the market was taken aback by the twists and turns of events at SC Estate Builder Berhad (SCBuild). Shareholders rejected the re-election of eight incumbent directors at the AGM on 31 December 2021. The remaining Board members, immediately after the AGM, reappointed the eight ousted directors back onto the Board. The said directors comprised executive directors and independent nonexecutive directors. The Company's filing to Bursa Malaysia Securities on the outcome of its AGM indicated that the shareholders rejected the re-election of the eight directors with 54.8% of shares voting "Against" their re-election. In an announcement to Bursa Malaysia, the Company said that the remaining directors who did not stand for re-election during the AGM later convened a special meeting of the Board of Directors and re-appointed the eight unelected individuals as SCBuild's directors.

This development came two days after tycoon Tan Sri Lee Kim Yew accused the 10 directors of acting unlawfully in rejecting the nomination of eight candidates aspiring to be new directors of the company. Lee himself was among those seeking nomination to stand as a candidate for SCBuild's Board. In a statement, Lee claimed that the 10 existing directors rejected his candidacy without providing proper justification. SCBuild has stated that it was of the preliminary view that the statements by Lee could be construed as defamatory and that it was seeking legal advice on the matter. SCBuild had also previously filed a suit to block an extraordinary general meeting, to replace four directors, from taking place on 3 June but this was dismissed by the High Court on 20 September.

Listed on 29 November 2005, SCBuild's core business is construction and related industries including renewable energy, building of affordable houses, and undertaking of infrastructure works and related businesses. For its financial year ended 31 July 2021 (FY2021), SCBuild incurred a net loss of RM1.86 million (FY2020: net loss of RM749,452) while its revenue dipped 53.41% to RM3.35 million (FY2020: RM7.19 million). The nitty gritty of director's appointment, reelection and removal Minority shareholders may be baffled by such development. As we have seen in many AGMs, directors retire from the Board and offer themselves for reelection at AGMs. Their retirement and reelection are in accordance with the company's Constitution. A Constitution outlines the relationships between the company and each of its members, its directors, and the company secretary. It encompasses the duties governing a company such as power, responsibilities, roles, principal activities, appointment/reelection/removal of directors and conduct of meetings, amongst others. It must be borne in mind that the Board of Directors may, at any time, subject to the company's Constitution, appoint additional directors onto the Board. Such appointed directors shall hold office until the next AGM where they may offer themselves for reelection. This right is enshrined in Section 202 of the Companies Act 2016. As for the removal of directors, a

company may remove a director before the expiration of the director's tenure by ordinary resolution at a meeting. A special notice is required for a resolution to remove a director.

What does all this mean to shareholders? Although what transpired at SCBuild constitutes disregard for the voice of the majority shareholders, it must be borne in mind that directors have the power to appoint additional directors to the board. What happened at SCBuild is a tussle between the board and the majority shareholders who voted at the AGM. Such situations could easily occur in any tightly knit family-run business where the family does not control a sizeable majority of the shares. Minority shareholders must wise up to the fact that the current directors have the authority to appoint additional directors. They construe this as the fulfilment of their fiduciary duty to act in the best interest of the company. Shareholders who voted against the eight directors can call for an extraordinary general meeting (EGM) to reconstitute the board - to remove some or all the existing directors from the Company's board and to appoint new directors.

The shareholders who are seeking changes to the board should formally request the Company to convene an EGM. At such an EGM, the shareholders may propose resolutions to make the desired changes to the board.

This article appeared in the The Observer, a weekly newsletter published by The Minority Shareholders Watch Group (MSWG) and reproduced here with their permission. Do follow MSWG's Twitter account at @MSWGMalaysia and share your thought on their tweets from time to time.



Learn how to identify Hot Stocks using Technical Analysis (TA) and Fundamental Analysis (FA)









# **Smiley Grid**

# Are you struggling to analyse financial information? Do you find financial data overwhelming?

# Worry not, introducing our NEW feature, Smiley Grid

Smiley Grid makes the Factsheet fast and easy to understand.

It is a shortcut where key financial data have now been interpreted for you, and presented in easy-to-understand, colour coded icons.











With just a glance, you can easily identify strong or weak areas of a particular counter.

We do the analysis so you can make faster decisions.



Sign up for our 9 Days Free Trial and give it a try

9-Days FREE TRIAL WORTH (RM 10)

### **SHARIAH HOT STOCKS**

### **Price & Volume Distribution Charts** (as at Yesterday)

**Technical Analysis** 

**Definition** 

Shariah compliant stocks with Technical Analysis showing the closing price Yesterday is higher than previous closing price and 5-days Moving Average Price with Volume Spike





**Chart Guide** 

Volume Distribution Chart is a statistical interpretation of the current sentiment on each stock in graphical format. The highest bar categorized as >150k is likely to be traded by institutions or super dealers, while the lowest bar categorized as <15k usually represents retail investors. "Buy Up" refers to more buyers snatching up the lots queued at selling price. "Sell Down" refers to sellers selling their shares to the buying queue



ShareInvestor WebPro > Screener > Market Screener (FA & TA) > select BURSA

- Fundamental Analysis Conditions tab >select (i) Revenue
  Technical Analysis Conditions tab select (ii) Moving Average Below Close (iii)
  select ADX Trend (iv) select Bullish ADX +DI/-DI (v) select Volume Spike (vi)
  select RSI Overbought (iv) select ADX Trend (iv) select BSI Overbought (iv) select BSI Overbought (iv)
- Prices & Other Conditions tab > select (vii) Is Shariah Compliant
- B.Conditions (Criteria Filters)
- B.Conditions (Criteria Filters)

  Revenue select (more than) type (1) for the past select (1) financial year(s)

  Moving Average Below Close select (MA) type (5) below close price for type (1) days

  ADX Trend ADX type (5) type (1) above type (20) for type (1) days

  Bullish ADX +DI/-DI ADX type (5) type (1): +DI above -DI

  Volume Spike Volume type (1) times greater than type (5) days average

  RSI Overbought RSI type (1) above (99) for (1) days

- click Save Template > Create New Template type (Shariah Hot Stocks) > click Create
- > click Save Template as > select Shariah Hot Stocks > click Save > click Screen Now (may take a few minutes) > Sort By: Select (Vol) Select (Desc)
- > Mouse over stock name > Charts > click C2 Chart or Volume

**HIBISCUS PETROLEUM BERHAD** (5199)



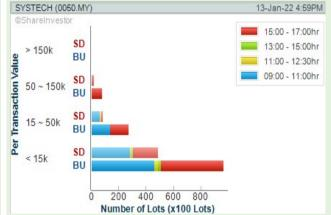




**SYSTECH BERHAD** (0050)



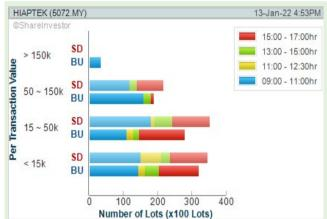




HIAP **TECK VENTURE BERHAD** (5072)

**Analysis** 

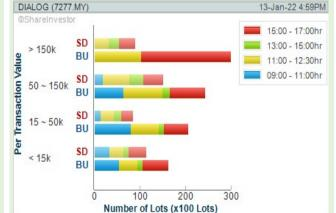




**DIALOG GROUP BERHAD** (7277)







**MSIAN GENOMICS RES CENTRE BERHAD** (0155)







# **COMPANY SPOTLIGHT**

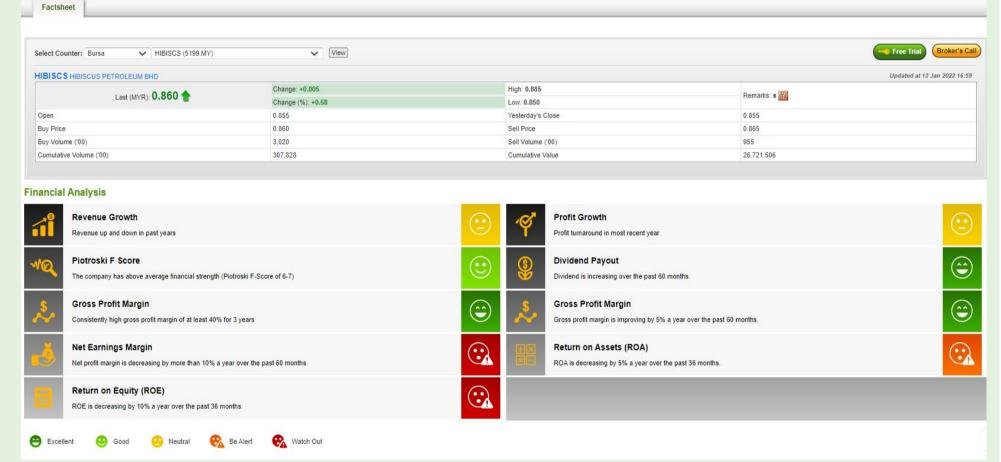
Definition

Shariah compliant stocks with Technical Analysis showing the closing price as at Yesterday is higher than previous closing price and 5-days Moving Average Price with Volume Spike

### **Company Background**

Hibiscus Petroleum Berhad (Hibiscus Petroleum) is Malaysia's first listed independent oil and gas exploration and production company. Hibiscus Petroleum is principally an investment holding company focusing on the development of small and medium-sized oil and gas fields in the Middle East, South East Asia and Oceania regions. It is headquartered in Kuala Lumpur, and listed on the Main Market of Bursa Malaysia. The company is a constituent on the FTSE4Good Bursa Malaysia Index as well as the FTSE4Good Bursa Malaysia Shariah Index. Hibiscus Petroleum securities have been classified as being Shariah-compliant by the Shariah Advisory Council of the Securities Commission of Malaysia.









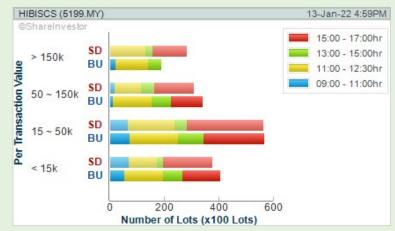
WebPro 9-Days Free Trial Registration (worth RM9) Sign Up Now



### **Key Statistics with Total Shareholder Returns**

Period		Dividend Received	Capital Appreciation	Total Shareholder Return	
	5 Days	*	+0.035		+4.24 %
hort Term Return	10 Days	0.010	+0.035	•	+5.45 %
	20 Days	0.010	+0.130	_	+19.18 %
3 Months  Medium Term Return  6 Months  1 Year	0.010	2	1	+1.16 %	
	6 Months	0.010	+0.215		+34.88 %
	1 Year	0.015	+0.260		+45.83 %
	2 Years	0.015	-0.090	_	-7.89 %
Long Term Return 3	3 Years	0.015	-0.110	-	-9.79 %
	5 Years	0.015	+0.360		+75.00 %
nnualised Return	Annualised			_	+11.84 %

### **Volume Distribution Chart**

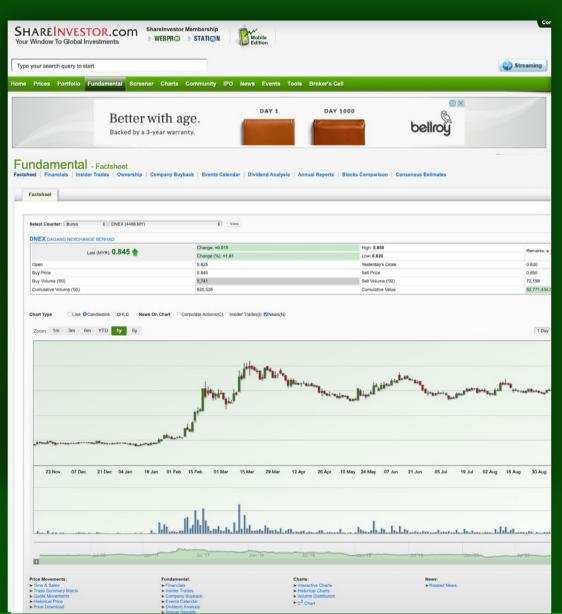


# **COMPANY ANALYSIS AT YOUR FINGERTIPS**

Click the Analysis buttons to access the Factsheets of any company featured on the Hot Stocks, Momentum-Up, Up-Trending, Growth and Dividend Stocks pages.

# Invest with knowledge





Company Background Candlestick Chart

**Current Price** 

**Key Statistics** 

Peer Comparison **Total Shareholder** Returns

**Price** Movements

**IPO** performance

**Financial** Reports

**Historical Price** Data

**Latest News** 

More



Analysis



### **SHARIAH MOMENTUM UP STOCKS**

### Price & Volume Distribution Charts (as at Yesterday)

**Technical Analysis** 

**Definition** 

Shariah compliant stocks with Technical Analysis showing Bullish Momentum and Price Uptrend. The share price closed at the highest price yesterday. Both the highest and lowest price were higher than the previous day's highest and lowest price.

**Chart Guide** 

Volume Distribution Chart is a statistical interpretation of the current sentiment on each stock in graphical format. The highest bar categorized as >150k is likely to be traded by institutions or super dealers, while the lowest bar categorized as <15k usually represents retail investors. "Buy Up" refers to more buyers snatching up the lots queued at selling price. "Sell Down" refers to sellers selling their shares to the buying queue.





ShareInvestor WebPro > Screener > Market Screener (FA & TA) > select BURSA >

- . Criteria
  Fundamental Analysis Conditions tab: select (i)Revenue
  Technical Analysis Conditions tab: select (ii) Stochastic Overbrought (iii) select
  Bullish ADX +DI/-DI (iv) select Average Volume (v) select RSI Overbought
  Prices & Other Conditions tab: select (vi) Last Done Price (vii) select Is Shariah

- Revenue select (more than) type (1) for the past select (1) financial year(s)

  Stochastic Overbrought FatSO type (1), type (1) above type (99) for type (1) days

  Bullish ADX-DI/-DI ADX Type (1), type (1): +DI above -DI

  Average Volume type (1) days average volume greater than type (1000) lots

  RSI Overbought RSI type (1) above (99) for (1) days

- Last Done Price select (more than) type (0.3)
- click Save > click Screen Now (may take a few minutes)
  - Sort By: Select (Vol) Select (Desc)

    Mouse over stock name > Charts > click C² Chart or Volume

> click Save Template > Create New Template type (Shariał Momentum Up Stocks) > click Create

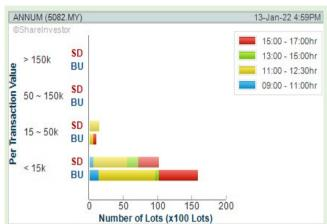
> click Save Template as > select Shariah Momentum Up Stocks >

Distribution

**ANNUM BERHAD** (5082)



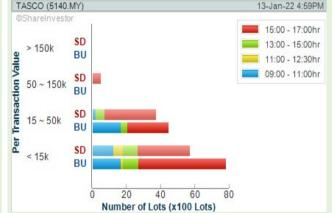




**TASCO BERHAD** (5140)

**Analysis** 

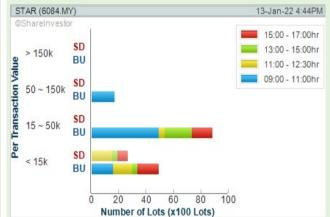




**STAR MEDIA GROUP BERHAD** (6084)

**Analysis** 

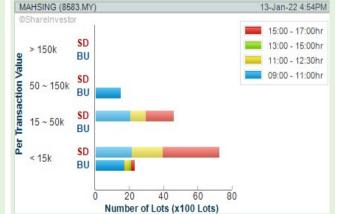




MAH SING **GROUP BERHAD** (8583)

**Analysis** 

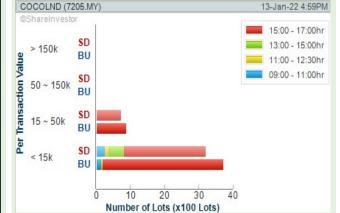




**COCOALAND HOLDINGS BERHAD** (7205)









**BursaStation Professional** is a state-of-the-art Stock Market Tracker / Share Market Tracker cum Charting Software (Charting Tool) that places in your hands the power to make better investment decisions.

BursaStation is designed with you, the user, in mind, as a user-friendly yet full of powerful features that will appeal to investors/traders who need instant access to fundamental, technical, and trading data, via the Internet, anywhere, anytime.



# **Other Key Features**





Intraday Charts



Portfolio W Management



World Indices







Financial; Results



Stock Alerts



Dynamic Data Exchange

### **Price & Volume Distribution Charts**

(Over 5 trading days as at Yesterday)

**Technical Analysis** 

**Definition** 

Non-Shariah compliant stocks with Technical Analysis showing the closing price Yesterday is higher than previous closing price and 5-days Moving Average Price with Volume Spike

**Chart Guide** 

Volume Distribution Chart is a statistical interpretation of the current sentiment on each stock in graphical format. The highest bar categorized as >150k is likely to be traded by institutions or super dealers, while the lowest bar categorized as <15k usually represents retail investors. "Buy Up" refers to more buyers snatching up the lots queued at selling price. "Sell Down" refers to sellers selling their shares to the buying queue.





ShareInvestor WebPro > Screener > Market Screener (FA & TA) > select

- undamental Analysis Conditions tab >select (i) Revenue
- Technical Analysis Conditions tab select (ij) Moving Average Below Close (iii) select Volume Spike (iv) select RSI Overbought
   Price & Other Conditions tab > select (v) Is Shariah Compliant
- > click Add Criteria

- Revenue select (more than) type (1) for the past select (1) financial year(s)
  Revenue select (more than) type (1) for the past select (1) financial year(s)
  Moving Average Below Close select (MA) type (5) below close price for type (1) days
  Volume Spike Volume type (1) times greater than type (5) days average
  RSI Overbought - RSI type (1) above (99) for (1) days
  Is Shariah Compliant select No

- > click Save Template > Create New Template type (Non-Shariah Hot Stocks) > click Create > click Save Template as > select Non-Shariah Hot Stocks > click Save

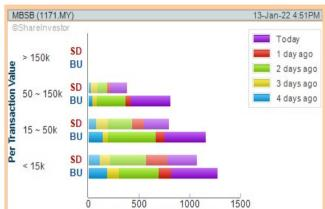
- > click Screen Now (may take a few minutes)
  > Sort By: Select (Vol) Select (Desc)
  > Mouse over stock name > Charts > click C² Chart tab or Volume

**MALAYSIA** BUILDING **SOCIETY BERHAD** (1171)







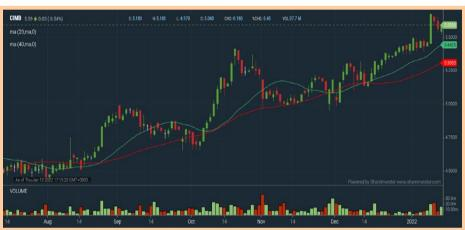


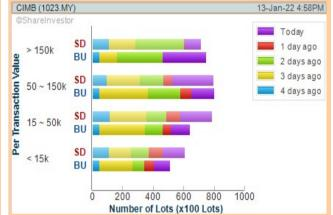
Number of Lots (x100 Lots)

**CIMB GROUP HOLDINGS BERHAD** (1023)

**Analysis** 



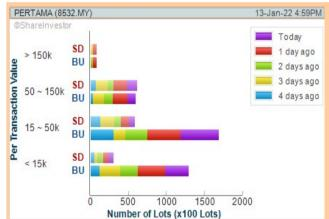




**PERTAMA DIGITAL BERHAD** (8532)

**Analysis** 

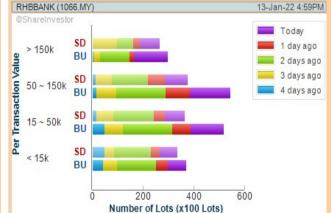




**RHB BANK BERHAD** (1066)

Analysis 👊





**AMMB HOLDINGS BERHAD** (1015)







ShareInvestor is a technology based company with a focus on Internet media and we have operations in Malaysia, Singapore and Thailand. We are the market leader in providing a combination of market data, analysis and news on various platforms to traders and investors.

> Our websites include <u>www.shareinvestor.com</u> and <u>www.bursastation.com</u>. More information about our products and services can be found at www.shareinvestorholdings.com

We are looking for Developers to join our team, in a challenging, yet fun and fulfilling environment. The successful applicants will leverage on the latest Internet technologies to help create financial applications and platforms for investors, listed companies and financial institutions. Fresh graduates are welcome to apply.

Interested candidates are encouraged to apply with full resume, present and expected salary and a recent photograph. Please send these to <a href="https://www.hr.my@shareinvestor.com">hr.my@shareinvestor.com</a> for processing. ShareInvestor regrets that only shortlisted candidates shall be notified.

# Ruby on Rails Developer

# Application Developer (C++/STL)

# Developer

### Responsibilities:

- Develop quality web-based software modules on schedule with a focus on Ruby and Ruby on Rails applications.
- Explore and utilize the latest web-based technologies.
- Document design specifications, logic concepts and module description.
- Maintain and enhance existing web-based applications.

### **Requirements:**

- · Experience in web-based programming/scripting is essential. Candidate must be able to explain clearly technical aspects of his/her past experiences and projects.
- Passion for programming and desire to learn new languages like Go.
- Good Diploma/Degree in Computer Science/Computer Engineering.
- Able to work well in a team and be able to follow documentation and coding standards.
- Knowledge in any of the following would be an added advantage
- Ruby and Ruby on Rails Framework
- Javascript and jQuery library
- Go
- Perl

### Responsibilities:

- Deliver quality software modules on schedule.
- Document design specifications, conceptions, module description.
- Maintain and enhance existing applications.

### **Requirements:**

- Passion for programming and desire to learn.
- Good Diploma/Degree in Computer Science/Computer Engineering.
- Skills in C++ is essential.
- Experience with Visual Studio, networking stack and Golang would be an advantage.
- · Proactive, resourceful and self-motivated with strong analytical skills.
- Good interpersonal, written and communication skills.
- Able to work with little supervision.

### Responsibilities:

- Develop web applications in PHP
- Work with Front-End Developers for integration with visuals.
- Perform R&D work based on new ideas and concepts for future requirements and enhancement.
- Use JSON and REST API's for integration
- Advise and consult on technical queries on web development.
- Present ideas and concepts internally and be creative to propose and deliver solutions
- Provide support and maintenance for all related projects.
- Be actively involved in internal discussions, brainstorm-sessions, and other meetings.

### **Requirements:**

- Bachelor's Degree/Diploma in Computer Science; Information Technology or equivalent.
- Minimum 3-5 years of experience working with at least one of the following PHP based frameworks: Symfony, WordPress
- Experience with AWS & Containerisation (Docker, GitLab, Podman) strongly preferred.
- · Proven experience developing custom modules or framework extensions
- Very comfortable integrating with 3rd party APIs
- Strong skills in PHP, MySQL, BootStrap, HTML, CSS, Javascript/Jquery.
- Excellent communication skills to support healthy relationships with teammates and clients
- Good problem solving capabilities
- Able to showcase PHP projects which the candidate has implemented before.
- Familiar with secure coding practices

## **Price & Volume Distribution Charts** (Over 5 trading days as at Yesterday)

**Technical Analysis** 

**Definition** 

Stocks with Technical Analysis showing Bullish Momentum and Price Uptrend.

**Chart Guide** 

Volume Distribution Chart is a statistical interpretation of the current sentiment on each stock in graphical format. The highest bar categorized as >150k is likely to be traded by institutions or super dealers, while the lowest bar categorized as <15k usually represents retail investors. "Buy Up" refers to more buyers snatching up the lots queued at selling price. "Sell Down" refers to sellers selling their shares to the buying queue.





- **ShareInvestor WebPro > Screener >** Market Screener (FA & TA) > select BURSA > add criteria **A. Criteria**
- Fundamental Analysis Conditions tab >select (i) Revenue Technical Analysis Conditions tab (ii) select Moving Average Below Close (iii) select Average Volume (iv) select Bullish ADX +DI/-DI (v) select ADX Trend
- Prices & Other Conditions tab: select (vi) Last Done Price
- Click Add Criteria
   Technical Analysis Conditions tab (vii) select Moving Average Below Close
- > click Add Criteria

- B. Conditions

  Revenue select (more than) type (1) for the past select (1) financial year(s)

  Moving Average Below Close select (MA) type (20) below close price for type (1) days

  Average Volume type (5) days average volume type (1000) lots

  Last Done Price select (more than) type (0.3)

  Moving Average Below Close select (MA) type (40) below close price for type (1) days

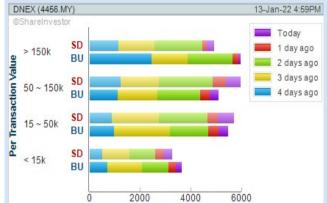
  Bullish ADX ADX type (20) type (1): +DI above -DI

  ADX Trend ADX type (20), type (1) above type (20) for type (1) days
- > click Save Template > Create New Template type (Non-Shariah Up-Trending Stocks) > click Create Click Save Template As > select Non-Shariah Up Trending Stocks > click Save > click Screen Now (may take a few minutes)
- Sort By: Select (Vol) Select (Desc) Mouse over stock name > Charts > click C² Chart tab or Volume

**DAGANG NEXCHANGE BERHAD** (4456)





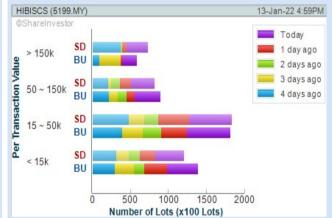


Number of Lots (x100 Lots)

**HIBISCUS PETROLEUM BERHAD** (5199)

**Analysis** 

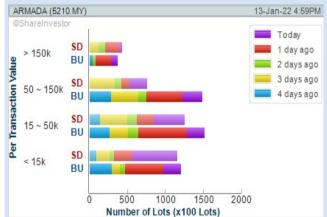




**BUMI ARMADA BERHAD** (5210)

**Analysis** 

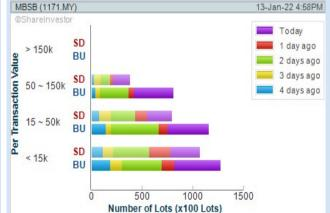




**MALAYSIA BUILDING SOCIETY BERHAD** (1171)

**Analysis** 

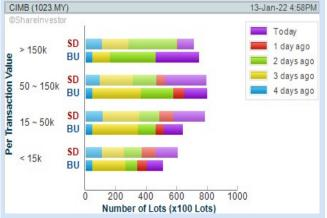




**CIMB GROUP HOLDINGS BERHAD** (1023)







**GROWTH STOCKS** 

### Price & Total Shareholder Return (as at Yesterday)

**Fundamental Analysis** 

**Definition** 

A growth company is any company whose business generates significant positive cash flows or earnings which increase at significantly faster rates than the overall economy. A growth company tends to have very profitable reinvestment opportunities for its own retained earnings.

**Chart Guide** 

Total Shareholder Return (TSR) combines share price appreciation and dividends paid to show the total return to the shareholder expressed as a percentage.





ShareInvestor WebPro > Screener > Market Screener (FA & TA) > select BURSA

### A.Criteria

- Fundamental Analysis Conditions tab > select (i) Free Cash Flow, (ii) Revenue Growth, (iii) Gross Profit (Earnings) Margin, (iv) Quality of Earnings, (v) Total Shareholder Returns.
- · Fundamental Analysis Conditions tab >select (vi) Total Shareholder Returns

- Free Cash Flow select (more than) type (1) for the past select (1) financial year(s)
   Revenue Growth select (more than) type (1) for the past select (1) financial year(s)
   Gross Profit (Earnings) Margin select (more than) type (30) % for the past select (1) financial
- year(s)

  Quality of Earnings select (more than) type (1) for the past select (1) financial year(s)

  Total Shareholder Return select (more than) type (5) % for the past select (3) financial year(s)

  Total Shareholder Return select (more than) type (5) % for the past select (5) financial year(s)

- > click Save Template > Create New Template type (Growth Companies) > click Create > click Save Template as > select Growth Companies > click

- Save

  > click Screen Now (may take a few minutes)

  > Sort By: Select (Revenue Growth) Select (Desc)

  > Mouse over stock name > Factsheet > looking for Total Shareholder Return

**ES CERAMICS TECHNOLOGY BERHAD** (0100)







**HARTALEGA HOLDINGS BERHAD** (5168)







**MENANG CORPORATION (M) BERHAD** (1694)







**VISDYNAMICS HOLDINGS BERHAD** (0120)

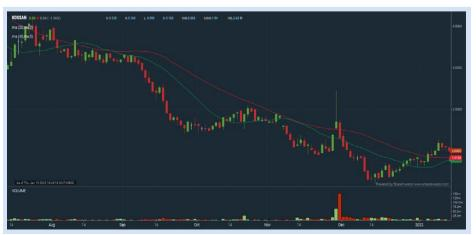




Period		Dividend Capital Received Appreciation		Total Shareholder Return	
	5 Days	120	-0.075	1	-7.21 %
Short Term Return	10 Days	120	-0.125		-11.47 %
	20 Days	(40)	-0.295	-	-23.41 %
Medium Term Return	3 Months	140	-0.435	-	-31.07 9
	6 Months	1-9	+0.070	1	+7.82 %
	1 Year	0.010	-0.105		-8.88 %
	2 Years	0.020	+0.295	_	+47.01 9
Long Term Return	3 Years	0.030	+0.490		+109.47
	5 Years	0.035	+0.658		+225.73
Annualised Return	Annualised	8.00		-	+26.64 9

**KOSSAN RUBBER INDUSTRIES BERHAD** (7153)





Period		Dividend Received	Capital Appreciation	Total Shareholder Re	turn
	5 Days	929	+0.040	1	+2.04 %
Short Term Return	10 Days	020	+0.100	•	+5.26 %
	20 Days	3-2	+0.280	_	+16.28 9
Medium Term Return	3 Months	0.120	-0.360	-	-10.17 9
	6 Months	0.240	-1.070		-27.04 9
	1 Year	0.470	-2.385		-43.67 9
	2 Years	0.530	-0.055		+23.11 9
Long Term Return	3 Years	0.590	+0.145		+39.62 9
	5 Years	0.790	+0.395		+73.83 9
Annualised Return	Annualised		8. <b>-</b> 8	_	+11.69 9

**DIVIDEND STOCKS** 

### Price & Total Shareholder Return (as at Yesterday)

**Fundamental Analysis** 

**Definition** 

A dividend company is any company that pays out regular dividends. It is usually a well-established company with a track record of distributing earnings back to shareholders.

**Chart Guide** 

Total Shareholder Return (TSR) combines share price appreciation and dividends paid to show the total return to the shareholder expressed as a percentage.







ShareInvestor WebPro > Screener > Market Screener (FA & TA) > select

- Fundamental Analysis Conditions tab > select (i) Dividend Yield, (ii) Dividend
- Payout, (iii) Total Debt To Equity, (iv) Total Shareholder Returns > click Add Criteria
- Fundamental Analysis Conditions tab >select (v) Total Shareholder Returns
- lect (more than) type (5) % for the past select (1) financial year(s) Historical) select (more than) type (0.5) times for the past select (1)
- Total Debt To Equity select (less than) type (1) for the past select (1) financial year(s)
  Total Shareholder Return select (more than) type (5) % for the past select (3) financial
- year(s) Total Shareholder Return select (more than) type (5) % for the past select (5) financial
- > click Save Template > Create New Template type (Dividend Companies) > click Create > click Save Template as > select Dividend Companies >

- click Save > click Screen Now (may take a few minutes) > Sort By: Select (Dividend Yield) Select (Desc) > Mouse over stock name > Factsheet > looking for Total Shareholder Return

**TOP GLOVE** CORPORATION **BERHAD** (7113)







ES **CERAMICS TECHNOLOGY BERHAD** (0100)





Period		Dividend Capital Received Appreciation		Total Shareholder Return	
	5 Days	120	-0.005		-1.25 %
Short Term Return	10 Days	120	-0.005		-1.25 %
	20 Days	(4)	-0.005		-1.25 %
Medium Term Return	3 Months	146	-0.010		-2.47 %
	6 Months	1.60	-0.105		-21.00 %
	1 Year	0.040	-0.135		-17.92 %
	2 Years	0.050	+0.300		+368.42 %
Long Term Return	3 Years	0.056	+0.312		+443.37 %
	5 Years	0.068	+0.152	_	+90.53 %
Annualised Return	Annualised	(*)		1	+13.76 %

**ZHULIAN CORPORATION BERHAD** (5131)

**Analysis** 





**HEXZA CORPORATION BERHAD** (3298)





Period		Dividend Capital Received Appreciation		Total Shareholder Return	
	5 Days	520	-0.010		-0.98 %
Short Term Return	10 Days	(2)	120		
	20 Days	(90)	141		
Medium Torm Return	3 Months	0.150	-0.080	•	+6.42 %
	6 Months	0.150		_	+14.86 9
	1 Year	0.150	-0.170	1	-1.69 %
	2 Years	0.225	+0.313		+77.19 9
Long Term Return	3 Years	0.275	+0.323		+87.05 %
	5 Years	0.325	+0.078		+43.24 9
Annualised Return	Annualised				+7.45 %

**TALIWORKS CORPORATION BERHAD** (8524)





Period		Dividend Received	Capital Appreciation	Total Shareholder Return	
	5 Days	120	+0.005	1	+0.56 %
Short Term Return	10 Days	120	+0.025		+2.89 %
	20 Days	148	+0.035	•	+4.09 %
Medium	3 Months	0.017	+0.065		+9.94 %
	6 Months	0.033	+0.030	_	+7.33 %
	1 Year	0.066	+0.070		+16.59
	2 Years	0.144	+0.005		+16.84
Long Term Return	3 Years	0.180	+0.040		+25.88 9
	5 Years	0.332	+0.002		+37.61 9
Annualised Return	Annualised	1.0		_	+6.59 %



### **Long Companies**



**ShareInvestor WebPro > Screener >** Predefined TA Screens > select market BURSA > Most Long Signals > click Scan Results or mouse over each company

### **Definition**

Top 10 stocks with Technical Analysis plus Pattern Matching by 60 pre-defined indicators by the system showing a higher probability of bullish sentiment on the share price.



### ANN JOO RESOURCES BHD (6556.MY)

### **ANNJOO**

Price updated at 13 Jan 2022 16:59

Last: <b>1.940</b>	Change: -0.030	Volume: <b>51,349</b>
Last: 1.940	Change (%): -1.52	Range: <b>1.900 - 2.000</b>

TA Scanner Results based on historical data up to 13 Jan 2022

Condition	Signal	Explanation
Bollinger Band: Bullish Long Term Volatility Breakout and Trending	Long	Close price above upper bollinger band(33,1).     Volume above average volume(50).     Average volume(50) is above 300,000.
Bollinger Band: Bullish Short Term Volatility Breakout and Trending	Long	Close price above upper bollinger band(33,1).     Volume above average volume(10).     Average volume(10) is above 300,000.
Bollinger Band: High Above Upper Bollinger Band	Neutral	High above upper bollinger band(20,2).     Average volume(5) is above 100,000.
Donchian Channels: High Above Upper Donchian Channels	Long	High crossed above the upper Donchian Channel(14,4)
RSI: Short Term RSI 50 Bullish Crossover	Long	RSI(20) crossed above 50 within the last 1 day and RSI(20) 1 day ago below 50 for the last 5 days. 2. Volume above average volume(125).     Average volume(5) is above 100,000.
Volume: 10 Days large value Buy Up trade	Long	1. 150K value Buy Up greater than Sell Down by 20% for 10 days. 2. 50K-100K value Buy Up greater than Sell Down by 20% for 10 days. 3. Average volume(10) is above 1000000
Volume: 5 Days large value Buy Up trade	Long	1. 150K value Buy Up greater than Sell Down by 20% for 5 days. 2. 50K-100K value Buy Up greater than Sell Down by 20% for 5 days. 3. Average volume(10) is above 1000000
Williams %R: Bearish Williams %R	Short	1. Williams %R(26) between 0 and -20. 2. Average volume(5) is above 100,000.



### HONG LEONG CAPITAL **BERHAD (5274.MY)**

## **HLCAP**

Price updated at 13 Jan 2022 16:59

7 FEO	Change: +0.150	Volume: <b>26,302</b>
Last: <b>7.550</b>	Change (%): +2.03	Range: <b>7.400 - 7.670</b>

TA Scanner Results based on historical data up to 13 Jan 2022

Condition	Signal	Explanation
Bollinger Band: Bullish Long Term Volatility Breakout and Trending	Long	Close price above upper bollinger band(33,1).     Volume above average volume(50).     Average volume(50) is above 300,000.
Bollinger Band: Bullish Short Term Volatility Breakout and Trending	Long	Close price above upper bollinger band(33,1).     Volume above average volume(10).     Average volume(10) is above 300,000.
Donchian Channels: High Above Upper Donchian Channels	Long	High crossed above the upper Donchian Channel(14,4)
Parabolic SAR: Bearish Parabolic SAR Reversal	Neutral	Parabolic SAR 1 day ago above close price 1 day ago for the last 5 days.     Parabolic SAR below close price
RSI: Short Term RSI 50 Bullish Crossover	Long	RSI(20) crossed above 50 within the last 1 day and RSI(20) 1 day ago below 50 for the last 5 days. 2. Volume above average volume(125).     Average volume(5) is above 100,000.
Volume: 10 Days large value Buy Up trade	Long	1. 150K value Buy Up greater than Sell Down by 20% for 10 days. 2. 50K-100K value Buy Up greater than Sell Down by 20% for 10 days. 3. Average volume(10) is above 1000000
Volume: 5 Days large value Buy Up trade	Long	1. 150K value Buy Up greater than Sell Down by 20% for 5 days. 2. 50K-100K value Buy Up greater than Sell Down by 20% for 5 days. 3. Average volume(10) is above 1000000



# AIRASIA X BERHAD (5238.

Price updated at 13 Jan 2022 16:58

Last: <b>0.065</b>	Change: -0.005	Volume: <b>81,769</b>		
Last: <b>0.005</b>	Change (%): -7.14	Range: <b>0.060 - 0.070</b>		
TA Consider Describe has a described determined to 42 les 2022				

TA Scanner Results based on historical data up to 13 Jan 2022

Condition	Signal	Explanation
Bollinger Band: Bullish Long Term Volatility Breakout and Trending	Long	Close price above upper bollinger band(33,1).     Volume above average volume(50).     Average volume(50) is above 300,000.
Bollinger Band: Bullish Short Term Volatility Breakout and Trending	Long	Close price above upper bollinger band(33,1).     Volume above average volume(10).     Average volume(10) is above 300,000.
DM: Bullish Directional Movement	Long	-DI(14) crossed below +DI(14)
MA: Short Term Bullish Moving Average Crossover	Long	MA(10) crossed above MA(15) within the last 1 day.
RSI: Short Term RSI 50 Bullish Crossover	Long	RSI(20) crossed above 50 within the last 1 day and RSI(20) 1 day ago below 50 for the last 5 days. 2. Volume above average volume(125).     Average volume(5) is above 100,000.



### YKGI HOLDINGS BERHAD (7020.MY)

1. Volume is more than 500% above average volume(10). 2. Volume above 200000.

1. Williams %R(26) between 0 and -20. 2. Average volume(5) is above 100,000.

3. Close price above 0.10

### YKGI

Price updated at 13 Jan 2022 16:49

. 0 170	Change: -		Volume: <b>3,345</b>	
Last: <b>0.170</b>	Change (%): -		Range: <b>0.165 - 0.170</b>	
TA Scanner Results based on historical data up to 13 Jan 2022				
Condition		nal	Explanation	

Condition	Signai	Explanation
Bollinger Band: Bullish Long Term Volatility Breakout and Trending	Long	Close price above upper bollinger band(33,1).     Volume above average volume(50).     Average volume(50) is above 300,000.
Bollinger Band: Bullish Short Term Volatility Breakout and Trending	Long	Close price above upper bollinger band(33,1).     Volume above average volume(10).     Average volume(10) is above 300,000.
Bollinger Band: High Above Upper Bollinger Band	Neutral	High above upper bollinger band(20,2).     Average volume(5) is above 100,000.
DM: Bullish Directional Movement	Long	-DI(14) crossed below +DI(14)
Donchian Channels: High Above Upper Donchian Channels	Long	High crossed above the upper Donchian Channel(14,4)
Volume: Volume Spike	Long	1. Volume is more than 500% above



Williams %R: Bearish Williams %R

### PERDANA PETROLEUM **BERHAD (7108.MY)**

### **PERDANA**

Price updated at 13 Jan 2022 16:52

0 120	Change: +0.005	Volume: <b>2,011</b>
Last: <b>0.130</b>	Change (%): +4.00	Range: <b>0.125 - 0.130</b>

TA Scanner Results based on historical data up to 13 Jan 2022

Condition	Signal	Explanation
Bollinger Band: Bullish Long Term Volatility Breakout and Trending	Long	Close price above upper bollinger band(33,1).     Volume above average volume(50).     Average volume(50) is above 300,000.
Bollinger Band: Bullish Short Term Volatility Breakout and Trending	Long	Close price above upper bollinger band(33,1).     Volume above average volume(10).     Average volume(10) is above 300,000.
Bollinger Band: High Above Upper Bollinger Band	Neutral	1. High above upper bollinger band(20,2). 2. Average volume(5) is above 100,000.
Candlestick: Indecision Doji	Neutral	Indecision: Doji
Donchian Channels: High Above Upper Donchian Channels	Long	High crossed above the upper Donchian Channel(14,4)
MA: Short Term Bullish Moving Average Crossover	Long	MA(10) crossed above MA(15) within the last 1 day.
RSI: Short Term RSI 50 Bullish Crossover	Long	1. RSI(20) crossed above 50 within the last 1 day and RSI(20) 1 day ago below 50 for the last 5 days. 2. Volume above average volume(125). 3. Average volume(5) is above 100,000.



### MICROLINK SOLUTIONS BHD (0126.MY)

### **MICROLN**

Price updated at 13 Jan 2022 16:44

0.625	Change: -	Volume: <b>15,645</b>
Last: <b>0.625</b>	Change (%): -	Range: <b>0.615 - 0.625</b>

TA Scanner Results based on historical data up to 13 Jan 2022

Condition	Signal	Explanation
Accumulation Distribution: Bullish Accumulation Distribution	Long	Accumulation distribution increasing for the last 7 days
Bollinger Band: Bullish Long Term Volatility Breakout and Trending	Long	1. Close price above upper bollinger band(33,1). 2. Volume above average volume(50). 3. Average volume(50) is above 300,000.
Bollinger Band: Bullish Short Term Volatility Breakout and Trending	Long	Close price above upper bollinger band(33,1).     Volume above average volume(10).     Average volume(10) is above 300,000.
CCI: Bearish CCI Overbought And Reversing	Short	1. CCI(26) above 100 and CCI(26) 1 day ago increasing for the last 3 days. 2. CCI(26) below CCI(26) 1 day ago
Volume: 10 Days large value Buy Up trade	Long	1. 150K value Buy Up greater than Sell Down by 20% for 10 days. 2. 50K-100K value Buy Up greater than Sell Down by 20% for 10 days. 3. Average volume(10) is above 1000000
Volume: 5 Days large value Buy Up trade	Long	1. 150K value Buy Up greater than Sell Down by 20% for 5 days. 2. 50K-100K value Buy Up greater than Sell Down by 20% for 5 days. 3. Average volume(10) is above 1000000

Disclaimer: The information on this page is provided as a service to readers. It does not constitute financial advice and/or any investment recommendations. Past performance is not indicative of future results. We assume no liability for damages resulting from or arising out of the use of such information. It would be best if you did your own research to make your personal investment decisions wisely or consult a licenced investment advisor.

# T7 GLOBAL BERHAD (7228.

### T7GLOBAL

Price updated at 13 Jan 2022 16:50

0 275	Change: -	Volume: <b>53,924</b>
Last: <b>0.375</b>	Change (%): -	Range: <b>0.370 - 0.380</b>

TA Scanner Results based on historical data up to 13 Jan 2022

Condition	Signal	Explanation
Bollinger Band: Bullish Long Term Volatility Breakout and Trending	Long	Close price above upper bollinger band(33,1).     Volume above average volume(50).     Average volume(50) is above 300,000.
Bollinger Band: Bullish Short Term Volatility Breakout and Trending	Long	Close price above upper bollinger band(33,1).     Volume above average volume(10).     Average volume(10) is above 300,000.
DM: Bullish Directional Movement	Long	-DI(14) crossed below +DI(14)
Volume: 10 Days large value Buy Up trade	Long	1. 150K value Buy Up greater than Sell Down by 20% for 10 days. 2. 50K-100K value Buy Up greater than Sell Down by 20% for 10 days. 3. Average volume(10) is above 1000000
Volume: 5 Days large value Buy Up trade	Long	1. 150K value Buy Up greater than Sell Down by 20% for 5 days. 2. 50K-100K value Buy Up greater than Sell Down by 20% for 5 days. 3. Average volume(10) is above 1000000
Williams %R: Bearish Williams %R	Short	1. Williams %R(26) between 0 and -20. 2. Average volume(5) is above 100,000.



### TASHIN HOLDINGS BERHAD (0211.MY)

Price updated at 13 Jan 2022 16:55

. 0 550	Change: +0.015	Volume: <b>14,668</b>	
Last: <b>0.550</b>	Change (%): +2.80	Range: <b>0.540 - 0.555</b>	

TA Scariffer Resalts based of the		I
Condition	Signal	Explanation
Bollinger Band: Bullish Long Term Volatility Breakout and Trending	Long	Close price above upper bollinger band(33,1).     Volume above average volume(50).     Average volume(50) is above 300,000.
Bollinger Band: Bullish Short Term Volatility Breakout and Trending	Long	Close price above upper bollinger band(33,1).     Volume above average volume(10).     Average volume(10) is above 300,000.
Bollinger Band: High Above Upper Bollinger Band	Neutral	1. High above upper bollinger band(20,2). 2. Average volume(5) is above 100,000.
Candlestick: Bullish Engulfing	Long	Bullish: Engulfing
DM: Bullish Directional Movement	Long	-DI(14) crossed below +DI(14)
Donchian Channels: High Above Upper Donchian Channels	Long	High crossed above the upper Donchian Channel(14,4)
Williams %R: Bearish Williams %R	Short	1. Williams %R(26) between 0 and -20. 2. Average volume(5) is above 100,000.



### **EVERSENDAI CORPORATION BERHAD (5205.MY)**

### **SENDAI**

Price updated at 13 Jan 2022 16:50

Last: <b>0.190</b> Change: -	Volume: <b>5,844</b>
Last: <b>0.190</b> Change (%):	- Range: <b>0.190 - 0.200</b>
TA Scanner Results based on historical	data up to 13 Jan 2022

TA Scariner Results based of the	iistoricai aat	.a ap to 15 jain 2022
Condition	Signal	Explanation
Candlestick: Bullish Engulfing	Long	Bullish: Engulfing
MA: Medium Term Bullish Moving Average Crossover	Long	MA(25) crossed above MA(50) within the last 1 day.
MACD: Bullish MACD Crossover	Long	1. MACD(12,26) diff line crossed above the MACD(12,26) signal line. 2. MACD Histogram(1v2,26) is above 0.
RSI: Short Term RSI 50 Bullish Crossover	Long	1. RSI(20) crossed above 50 within the last 1 day and RSI(20) 1 day ago below 50 for the last 5 days. 2. Volume above average volume(125). 3. Average volume(5) is above 100,000.
Stochastic: Fast Stochastic Buy Signal	Long	1. Fast Stochastic(15,5) %K crossed above 20. 2. Fast Stochastic(15,5) %K 1 day ago was below 20 for the last 5 days. 3. Average volume(30) is above 50000



### TA WIN HOLDINGS BHD (7097.MY)

### TAWIN

Price updated at 13 Jan 2022 16:56

0 140	Change: -	Volume: <b>214,251</b>
Last: <b>0.140</b>	Change (%): -	Range: <b>0.130 - 0.145</b>

TA Scanner Results based on historical data up to 13 Jan 2022

Condition	Signal	Explanation
Bollinger Band: Bullish Long Term Volatility Breakout and Trending	Long	Close price above upper bollinger band(33,1).     Volume above average volume(50).     Average volume(50) is above 300,000.
Bollinger Band: Bullish Short Term Volatility Breakout and Trending	Long	Close price above upper bollinger band(33,1).     Volume above average volume(10).     Average volume(10) is above 300,000.
Bollinger Band: High Above Upper Bollinger Band	Neutral	1. High above upper bollinger band(20,2). 2. Average volume(5) is above 100,000.
Candlestick: Bullish Engulfing	Long	Bullish: Engulfing
Chaikin Volatility: Increasing Chaikin Volatility	Neutral	Chaikin Volatility(10,10) has been increasing for 5 days
DM: Bullish Directional Movement	Long	-DI(14) crossed below +DI(14)
Donchian Channels: High Above Upper Donchian Channels	Long	High crossed above the upper Donchian Channel(14,4)

## **Insider Activity**

### **Definition**

Insider Activity shows the trades made by substantial shareholders or directors of the company. Purchases by the directors and company share buyback may indicate the share price is undervalued and brings confidence to the price trend of the share price.



**ShareInvestor WebPro** > Fundamental > Insider Trades > click Search tab > Select Bursa > **click Stock name** > scroll up and leave at <Select Counter> Type Date Range for Announcement Date > click Search

Notice Period is 02 Ja	nuary 2022 - (	08 January 2022			
Effective Change Date	Stock Name	Buyer/ Seller Name [Classification]	Bought / (Sold) ['000]	No. of Sha Trade	
			Total	Total	% Held
05 Jan 2022 - 06 Jan 2022	3A	MR TEO KWEE HOCK [SSH]	136	45,561	9.294
03 Jan 2022 - 04 Jan 2022	3A	MR TEO KWEE HOCK [SSH]	-100	45,425	9.266
30 Dec 2021 - 31 Dec 2021	3A	MR TEO KWEE HOCK [SSH]	40	45,525	9.286
31 Dec 2021 - 31 Dec 2021	ABLEGLOB	MR NG KENG HOE (HUANG QINGHE) [SSH]	135	36,754	11.95
31 Dec 2021 - 31 Dec 2021 05 Jan 2022 - 06 Jan 2022	ABLEGLOB	MR NG KENG HOE (HUANG QINGHE) [DIR/CEO]  MR OOI KIAN CHUAN [SSH]	-8,591	36,754 36,964	11.95
05 Jan 2022 - 06 Jan 2022	ACME	MR TANG TIAM HOK [SSH]	-8,591	36,964	10.057
05 Jan 2022 - 06 Jan 2022	ACME	INSPIRE SENSE SDN BHD [SSH]	-8,591	36,964	10.057
04 Jan 2022 - 04 Jan 2022	AEON	EMPLOYEES PROVIDENT FUND BOARD [SSH]	-101	160,675	11.444
03 Jan 2022 - 03 Jan 2022	AEON	EMPLOYEES PROVIDENT FUND BOARD [SSH]	-17	160,776	11.451
04 Jan 2022 - 04 Jan 2022	AEONCR	ABRDN PLC (FORMERLY KNOWN AS STANDARD LIFE ABERDEEN PLC) [SSH]	5	13,744	5.383
04 Jan 2022 - 04 Jan 2022	AEONCR	ABERDEEN ASSET MANAGEMENT PLC [SSH]	5	13,744	5.383
03 Jan 2022 - 03 Jan 2022	AEONCR	ABRDN PLC (FORMERLY KNOWN AS STANDARD LIFE ABERDEEN PLC) [SSH]	26	13,739	5.381
03 Jan 2022 - 03 Jan 2022	AEONCR	ABERDEEN ASSET MANAGEMENT PLC [SSH]	26	13,739	5.381
31 Dec 2021 - 31 Dec 2021	AEONCR	ABRDN PLC (FORMERLY KNOWN AS STANDARD LIFE ABERDEEN PLC) [SSH]	11	13,713	5.371
31 Dec 2021 - 31 Dec 2021	AEONCR	ABERDEEN ASSET MANAGEMENT PLC [SSH]	11	13,713	5.371
31 Dec 2021 - 31 Dec 2021 31 Dec 2021 - 31 Dec 2021	AHEALTH	DR KEE KIRK CHIN [DIR/CEO]  DR KEE KIRK CHIN [SSH]	10	202,139	42.444 42.444
31 Dec 2021 - 31 Dec 2021	AHEALTH	MR KEE KIRK CHUEN [DIR/CEO]	10	197,906	41.555
31 Dec 2021 - 31 Dec 2021	AHEALTH	MR KEE KIRK CHUEN [SSH]	10	197,906	41.555
31 Dec 2021 - 31 Dec 2021	AHEALTH	MR KEE TAH PENG @ HEE TECK PENG [SSH]	10	196,998	41.364
31 Dec 2021 - 31 Dec 2021	AHEALTH	APEX HOLDINGS (PTE) LTD [SSH]	10	196,998	41.364
31 Dec 2021 - 31 Dec 2021	AHEALTH	MADAM YANG LIEW FANG [SSH]	10	196,998	41.364
31 Dec 2021 - 31 Dec 2021	AHEALTH	DR KEE LOO [SSH]	10	196,998	41.364
31 Dec 2021 - 31 Dec 2021	AHEALTH	XEPA HOLDINGS PTE LTD [SSH]	10	196,998	41.364
31 Dec 2021 - 31 Dec 2021	AHEALTH	XEPA HOLDINGS SDN. BHD. [SSH]	10	194,407	40.821
03 Jan 2022 - 04 Jan 2022	AIRASIA	DATO' MOHAMED KHADAR BIN MERICAN [DIR/CEO]	-150	100	0.003
04 Jan 2022 - 04 Jan 2022	AIRPORT	KUMPULAN WANG PERSARAAN (DIPERBADANKAN) [SSH]	-369	92,063	5.549
31 Dec 2021 - 31 Dec 2021	AIRPORT	KUMPULAN WANG PERSARAAN (DIPERBADANKAN) [SSH]	101	92,432	5.571
04 Jan 2022 - 04 Jan 2022	AJIYA	MR YEO ANN SECK [DIR/CEO]	-2,000	39,382	13.5
04 Jan 2022 - 04 Jan 2022	AJIYA	MR YEO ANN SECK [SSH]	-2,000	39,382	13.5
30 Dec 2021 - 30 Dec 2021 29 Dec 2021 - 29 Dec 2021	ALLIANZ	EMPLOYEES PROVIDENT FUND BOARD [SSH]  EMPLOYEES PROVIDENT FUND BOARD [SSH]	184	11,471	6.462
05 Jan 2022 - 05 Jan 2022	ASDION	MILLION SAINT CREDIT SON BHD [SSH]	-841	11,467 21,634	9.6
30 Dec 2021 - 30 Dec 2021	ASTRO	EMPLOYEES PROVIDENT FUND BOARD ("EPF") [SSH]	150	340,484	6.53
31 Dec 2021 - 31 Dec 2021	AXIATA	EMPLOYEES PROVIDENT FUND BOARD [SSH]	6,550	1,569,391	17.105
29 Dec 2021 - 29 Dec 2021	AXIATA	EMPLOYEES PROVIDENT FUND BOARD [SSH]	2,312	1,562,841	17.034
31 Dec 2021 - 31 Dec 2021	AXREIT	EMPLOYEES PROVIDENT FUND BOARD [SSH]	2,000	279,331	19.311
30 Dec 2021 - 30 Dec 2021	AXREIT	EMPLOYEES PROVIDENT FUND BOARD [SSH]	541	277,331	19.173
29 Dec 2021 - 29 Dec 2021	AXREIT	EMPLOYEES PROVIDENT FUND BOARD [SSH]	-80	276,790	19.135
04 Jan 2022 - 04 Jan 2022	BAUTO	KUMPULAN WANG PERSARAAN (DIPERBADANKAN) [SSH]	-1,000	59,321	5.104
04 Jan 2022 - 04 Jan 2022	BDB	JINGSHI HOLDINGS (M) SDN BHD [SSH]	15,878	15,878	5.225
21 Dec 2021 - 21 Dec 2021	BDB	PERBADANAN KEMAJUAN NEGERI KEDAH ("PKNK") [SSH]	-5,000	199,444	65.638
05 Jan 2022 - 06 Jan 2022	BESHOM	MADAM TAN KENG SONG [SSH]	120	78,034	26.003
05 Jan 2022 - 06 Jan 2022	BESHOM	MR TAN KENG KANG [SSH]	120	77,271	25.748
05 Jan 2022 - 06 Jan 2022 05 Jan 2022 - 06 Jan 2022	BESHOM BESHOM	MR TAN KAI HEE [SSH] MR TAN KAI HEE [DIR/CEO]	120	77,271 77,271	25.749 25.749
05 Jan 2022 - 06 Jan 2022	BESHOM	MR TAN KENG KANG [DIR/CEO]	120	77,271	25.749
05 Jan 2022 - 06 Jan 2022	BESHOM	MADAM PHAN VAN DENH [SSH]	120	77,271	25.749
06 Jan 2022 - 06 Jan 2022	BIG	MADAM LEE SHENG FUNG [SSH]	310	13,471	21.221
06 Jan 2022 - 06 Jan 2022	BIG	PRISTINE CORPORATION SDN BHD [SSH]	310	11,140	17.549
06 Jan 2022 - 06 Jan 2022	BIG	MADAM HOON NIN [SSH]	310	11,140	17.549
03 Jan 2022 - 03 Jan 2022	вімв	EMPLOYEES PROVIDENT FUND BOARD [SSH]	87	266,426	12.834
31 Dec 2021 - 31 Dec 2021	ВІМВ	EMPLOYEES PROVIDENT FUND BOARD [SSH]	770	266,339	12.83
30 Dec 2021 - 30 Dec 2021	вімв	EMPLOYEES PROVIDENT FUND BOARD [SSH]	467	265,569	12.793
29 Dec 2021 - 29 Dec 2021	ВІМВ	EMPLOYEES PROVIDENT FUND BOARD [SSH]	261	265,102	12.771
03 Jan 2022 - 03 Jan 2022	BINTAI	ENCIK NOOR AZRI BIN NOOR AZERAI [DIR/CEO]	100	9,700	1.465
03 Jan 2022 - 05 Jan 2022	BJFOOD	TAN SRI DATO' SERI VINCENT TAN CHEE YIOUN [SSH]	87	224,264	61.91
03 Jan 2022 - 05 Jan 2022	BJFOOD	BERJAYA GROUP BERHAD [SSH]	87	190,427	52.57
03 Jan 2022 - 05 Jan 2022 30 Dec 2021 - 31 Dec 2021	BJFOOD	BERJAYA CORPORATION BERHAD [SSH]  TAN SRI DATO' SERI VINCENT TAN CHEE YIOUN [SSH]	-540	190,427 224,177	52.569 61.886
30 Dec 2021 - 31 Dec 2021	BJFOOD	BERJAYA CORPORATION BERHAD [SSH]	460	190,340	52.545
30 Dec 2021 - 31 Dec 2021	BJFOOD	BERJAYA GROUP BERHAD [SSH]	460	190,340	52.546
31 Dec 2021 - 31 Dec 2021	вјтото	JUARA SEJATI SDN BHD [SSH]	260	565,082	42.111
31 Dec 2021 - 31 Dec 2021	вјтото	BERJAYA LAND BERHAD [SSH]	260	545,753	40.671
31 Dec 2021 - 31 Dec 2021	вјтото	TERAS MEWAH SDN BHD [SSH]	260	545,753	40.67
30 Dec 2021 - 31 Dec 2021	вјтото	TAN SRI DATO' SERI VINCENT TAN CHEE YIOUN [SSH]	270	669,588	49.899
30 Dec 2021 - 31 Dec 2021	вјтото	BERJAYA CORPORATION BERHAD [SSH]	270	654,098	48.744
30 Dec 2021 - 31 Dec 2021	вјтото	BERJAYA GROUP BERHAD [SSH]	270	620,232	46.221
05 Jan 2022 - 05 Jan 2022	BORNOIL	DATUK JOSEPH LEE YOK MIN @ AMBROSE [DIR/CEO]	100	1,426,797	19.397
04 Jan 2022 - 04 Jan 2022	BORNOIL	DATUK JOSEPH LEE YOK MIN @ AMBROSE [DIR/CEO]	150	1,426,697	19.415
03 Jan 2022 - 03 Jan 2022	BORNOIL	DATUK JOSEPH LEE YOK MIN @ AMBROSE [DIR/CEO]	100	1,426,547	19.413
04 Jan 2022 - 05 Jan 2022	BSLCORP BSLCORP	CITA REALITI SDN. BHD. [SSH]	2,971	24,170	11.878
31 Dec 2021 - 03 Jan 2022 29 Dec 2021 - 30 Dec 2021	BSLCORP	CITA REALITI SDN. BHD. [SSH]  CITA REALITI SDN. BHD. [SSH]	1,160 -300	21,198	10.418 9.848
27 Dec 2021 - 30 Dec 2021	DJECORF	CONTROLLED TO	300	20,030	5.040

Notice Period is 02 Jan	nuary 2022 - 0	08 January 2022			
Effective Change Date	Stock Name	Buyer/ Seller Name [Classification]	Bought / (Sold) ['000]	No. of Sha Trade	[000]
051 0000 051 0000	DOTELO		Total	Total	% Held
05 Jan 2022 - 05 Jan 2022 04 Jan 2022 - 04 Jan 2022	BSTEAD BSTEAD	KUMPULAN WANG PERSARAAN (DIPERBADANKAN) [SSH]  KUMPULAN WANG PERSARAAN (DIPERBADANKAN) [SSH]	-2,000 -3,955	110,514	5.452 5.551
04 Jan 2022 - 04 Jan 2022	BURSA	KUMPULAN WANG PERSARAAN (DIPERBADANKAN) [SSH]	-169	90,619	11.197
03 Jan 2022 - 03 Jan 2022	BURSA	KUMPULAN WANG PERSARAAN (DIPERBADANKAN) [SSH]	-19	90,789	11.218
17 Dec 2021 - 17 Dec 2021	CAELY-WB	DATO' WIRA NG CHUN HAU [DIR/CEO]	15,306	33,798	26.258
17 Dec 2021 - 17 Dec 2021	CAELY-WB	DATIN FONG NYOK YOON [DIR/CEO]	7,300	16,828	13.074
06 Jan 2022 - 06 Jan 2022	CENSOF	TAN SRI DATO' MOHD IBRAHIM BIN MOHD ZAIN [SSH]	34	36,034	6.524
06 Jan 2022 - 06 Jan 2022	CENSOF	TAN SRI DATO' MOHD IBRAHIM BIN MOHD ZAIN [DIR/CEO]	34	36,034	6.524
30 Dec 2021 - 30 Dec 2021	CHINHIN	DATUK SERI CHIAU BENG TEIK JP [DIR/CEO]	4,850	454,145	51.333
30 Dec 2021 - 30 Dec 2021	CHINHIN	DATUK SERI CHIAU BENG TEIK JP [SSH]	4,850	454,145	51.333
30 Dec 2021 - 30 Dec 2021	CHINHIN	MR CHIAU HAW CHOON [DIR/CEO]	12,206	375,171	42.407
30 Dec 2021 - 30 Dec 2021	CHINHIN	MR CHIAU HAW CHOON [SSH]	12,206	375,171	42.407
30 Dec 2021 - 30 Dec 2021	CHINHIN	DATIN SERI WONG MEE LENG [SSH]	17,056	323,817	36.602
30 Dec 2021 - 30 Dec 2021 30 Dec 2021 - 30 Dec 2021	CHINHIN	DIVINE INVENTIONS SDN. BHD. [SSH]  PP CHIN HIN REALTY SDN. BHD. [SSH]	17,056 17,056	323,817 323,817	36.602 36.602
06 Jan 2022 - 06 Jan 2022	CHINWEL	SAMARANG UCITS - SAMARANG ASIAN PROSPERITY ("SAMARANG") [SSH]	16	28,585	9.98
05 Jan 2022 - 05 Jan 2022	CHINWEL	SAMARANG UCITS - SAMARANG ASIAN PROSPERITY ("SAMARANG") [SSH]	28	28,569	9.97
04 Jan 2022 - 04 Jan 2022	CHINWEL	SAMARANG UCITS - SAMARANG ASIAN PROSPERITY ("SAMARANG") [SSH]	118	28,541	9.96
03 Jan 2022 - 03 Jan 2022	CHINWEL	SAMARANG UCITS - SAMARANG ASIAN PROSPERITY ("SAMARANG") [SSH]	54	28,423	9.92
31 Dec 2021 - 31 Dec 2021	CHINWEL	SAMARANG UCITS - SAMARANG ASIAN PROSPERITY ("SAMARANG") [SSH]	26	28,369	9.9
06 Jan 2022 - 06 Jan 2022	CIMB	KUMPULAN WANG PERSARAAN (DIPERBADANKAN) [SSH]	-1,000	686,790	6.72
05 Jan 2022 - 05 Jan 2022	CIMB	KUMPULAN WANG PERSARAAN (DIPERBADANKAN) [SSH]	-1,000	687,790	6.73
04 Jan 2022 - 04 Jan 2022	CIMB	EMPLOYEES PROVIDENT FUND BOARD [SSH]	704	1,568,676	15.35
03 Jan 2022 - 03 Jan 2022	CIMB	KUMPULAN WANG PERSARAAN (DIPERBADANKAN) [SSH]	-553	688,790	6.74
31 Dec 2021 - 31 Dec 2021	CIMB	EMPLOYEES PROVIDENT FUND BOARD [SSH]	4,500	1,567,972	15.34
30 Dec 2021 - 30 Dec 2021	CIMB	EMPLOYEES PROVIDENT FUND BOARD [SSH]	1,500	1,563,472	15.3
29 Dec 2021 - 29 Dec 2021	CIMB	EMPLOYEES PROVIDENT FUND BOARD [SSH]	1,220	1,561,972	15.28
28 Dec 2021 - 28 Dec 2021	CIMB	EMPLOYEES PROVIDENT FUND BOARD [SSH]	1,668	1,560,751	15.27
31 Dec 2021 - 31 Dec 2021	COASTAL	SAMARANG UCITS - SAMARANG ASIAN PROSPERITY [SSH]	500	51,754	9.904
05 Jan 2022 - 05 Jan 2022	COMPLET	DATO ONG CHOO MENG [SSH]	33,580	71,028	55.211
05 Jan 2022 - 05 Jan 2022	COMPLET	HEXTAR TECH SDN. BHD. [SSH]	33,580	71,028	55.211
04 Jan 2022 - 06 Jan 2022	CRG	DATO' SRI CHIANG FONG YEE [DIR/CEO]  DATO' SRI CHIANG FONG YEE [SSH]	744	250,829	31.133
04 Jan 2022 - 06 Jan 2022 03 Jan 2022 - 04 Jan 2022	D&O	DR LIM THIAN SOO [SSH]	-100	177,189 62,251	21.993 5.032
05 Jan 2022 - 04 Jan 2022	DATAPRP	WARDAH COMMUNICATION SDN BHD [SSH]	-13,200	201,230	30.014
05 Jan 2022 - 06 Jan 2022	DATAPRP	TAN SRI MUHAMMAD IKMAL OPAT BIN ABDULLAH [SSH]	-13,200	201,230	30.014
05 Jan 2022 - 06 Jan 2022	DATAPRP	WIDAD BUSINESS GROUP SDN BHD [SSH]	-13,200	201,230	30.014
06 Jan 2022 - 06 Jan 2022	DBHD	JOHOR CORPORATION [SSH]	43	262,818	82.549
06 Jan 2022 - 06 Jan 2022	DBHD	JLAND GROUP SDN. BHD. (FORMERLY KNOWN AS ABSOLUTE AMBIENT SDN.	43	218,854	68.74
05 1 2022 05 1 2022	20112	BHD.) [SSH]	24	262 775	00.505
05 Jan 2022 - 05 Jan 2022	DBHD	JOHOR CORPORATION [SSH]	34	262,775	82.535
05 Jan 2022 - 05 Jan 2022	DBHD	JLAND GROUP SDN. BHD. (FORMERLY KNOWN AS ABSOLUTE AMBIENT SDN. BHD.) [SSH]	34	218,811	68.727
04 Jan 2022 - 04 Jan 2022	DBHD	JOHOR CORPORATION [SSH]	15	262,742	82.525
04 Jan 2022 - 04 Jan 2022	DBHD	JLAND GROUP SDN. BHD. (FORMERLY KNOWN AS ABSOLUTE AMBIENT SDN. BHD.) [SSH]	15	218,777	68.716
03 Jan 2022 - 03 Jan 2022	DBHD	JOHOR CORPORATION [SSH]	34	262,726	82.52
03 Jan 2022 - 03 Jan 2022	DBHD	JLAND GROUP SDN. BHD. (FORMERLY KNOWN AS ABSOLUTE AMBIENT SDN.	34	218,762	68.711
05 jan 2022 05 jan 2022		BHD.) [SSH]	J .	210,702	00.7 1 1
31 Dec 2021 - 31 Dec 2021	DBHD	JOHOR CORPORATION [SSH]	53	262,693	82.509
31 Dec 2021 - 31 Dec 2021	DBHD	JLAND GROUP SDN. BHD. (FORMERLY KNOWN AS ABSOLUTE AMBIENT SDN. BHD.) [SSH]	53	218,728	68.701
06 Jan 2022 - 06 Jan 2022	DESTINI	DATO' ROZABIL @ ROZAMUJIB BIN ABDUL RAHMAN [SSH]	50	318,611	19.152
06 Jan 2022 - 06 Jan 2022	DESTINI	DATO ROZABIL @ ROZAMUJIB BIN ABDUL RAHMAN [DIR/CEO]	50	318,611	19.152
06 Jan 2022 - 06 Jan 2022	DIALOG	KUMPULAN WANG PERSARAAN (DIPERBADANKAN) [SSH]	10	531,408	9.42
04 Jan 2022 - 04 Jan 2022	DIALOG	EMPLOYEES PROVIDENT FUND BOARD [SSH]	687	743,811	13.18
05 Jan 2022 - 05 Jan 2022	DIALOG	KUMPULAN WANG PERSARAAN (DIPERBADANKAN) [SSH]	-333	531,398	9.42
03 Jan 2022 - 03 Jan 2022	DIALOG	EMPLOYEES PROVIDENT FUND BOARD [SSH]	483	743,124	13.17
04 Jan 2022 - 04 Jan 2022	DIALOG	KUMPULAN WANG PERSARAAN (DIPERBADANKAN) [SSH]	195	531,731	9.43
31 Dec 2021 - 31 Dec 2021	DIALOG	EMPLOYEES PROVIDENT FUND BOARD [SSH]	1,514	742,641	13.16
03 Jan 2022 - 03 Jan 2022	DIALOG	KUMPULAN WANG PERSARAAN (DIPERBADANKAN) [SSH]	137	531,536	9.42
30 Dec 2021 - 30 Dec 2021	DIALOG	EMPLOYEES PROVIDENT FUND BOARD [SSH]	557	741,127	13.13
31 Dec 2021 - 31 Dec 2021 29 Dec 2021 - 29 Dec 2021	DIALOG	KUMPULAN WANG PERSARAAN (DIPERBADANKAN) [SSH]  EMPLOYEES PROVIDENT FUND BOARD [SSH]	-322 1,134	531,399 740,570	9.42
31 Dec 2021 - 31 Dec 2021	DIGI	EMPLOYEES PROVIDENT FUND BOARD [SSH]  EMPLOYEES PROVIDENT FUND BOARD [SSH]	4,548	1,183,867	15.227
04 Jan 2022 - 04 Jan 2022	DNONCE	AT SYSTEMATIZATION BERHAD [SSH]	300	88,414	23.53
31 Dec 2021 - 31 Dec 2021	DNONCE	AT SYSTEMATIZATION BERHAD [SSH]	1,006	88,114	23.45
30 Dec 2021 - 30 Dec 2021	DNONCE	AT SYSTEMATIZATION BERHAD [SSH]	200	87,108	23.182
29 Dec 2021 - 29 Dec 2021	DNONCE	AT SYSTEMATIZATION BERHAD [SSH]	700	86,908	23.129
28 Dec 2021 - 28 Dec 2021	DNONCE	AT SYSTEMATIZATION BERHAD [SSH]	492	86,208	22.943
05 Jan 2022 - 05 Jan 2022	DOLMITE	MR LEW CHOONG KEONG [DIR/CEO]	4	696	0.118
04 Jan 2022 - 04 Jan 2022	DOLMITE	MR HUANG JEN SOONG [DIR/CEO]	887	261,634	44.286
04 Jan 2022 - 04 Jan 2022	DOLMITE	MR HUANG JEN SOONG [SSH]	887	261,634	44.286
041 2022 041 2022	DOLMITE	MADAM YAP KOON WAH [SSH]	887	156,015	26.408
04 Jan 2022 - 04 Jan 2022					26.34
04 Jan 2022 - 04 Jan 2022	DOLMITE	BONG SIN CONSTRUCTION COMPANY SDN BERHAD [SSH]	887	155,615	
04 Jan 2022 - 04 Jan 2022 03 Jan 2022 - 04 Jan 2022	DOLMITE	MR LEW CHOONG KEONG [DIR/CEO]	51	692	0.117
04 Jan 2022 - 04 Jan 2022					

**Disclaimer:** The Information in Insider Activity is extracted from <a href="https://www.shareinvestor.com/fundamental/insider trades">www.shareinvestor.com/fundamental/insider trades</a>. The information on this page is provided as a service to readers. It does not constitute financial advice and/or any investment recommendations. We assume no liability for damages resulting from or arising out of the use of such information. Whilst every effort is made to ensure accuracy, the information presented is not the official record of shareholder filings. Readers are advised to read the original filings on the Bursa Malaysia





Notice Period is 02 Jan	nuary 2022 - 0	8 January 2022			
Effective Change Date	Stock Name	Buyer/ Seller Name [Classification]	Bought / (Sold) ['000]	No. of Sha Trade	[000]
05 Jan 2022 - 05 Jan 2022	DPHARMA	PERMODALAN NASIONAL BERHAD [SSH]	-10,000	Total 446,707	% Held 47.433
05 Jan 2022 - 05 Jan 2022 04 Jan 2022 - 04 Jan 2022	DPHARMA DRBHCOM	YAYASAN PELABURAN BUMIPUTRA [SSH]  EMPLOYEES PROVIDENT FUND BOARD [SSH]	-10,000 200	446,707 206,459	47.433 10.679
03 Jan 2022 - 03 Jan 2022 31 Dec 2021 - 31 Dec 2021	DRBHCOM DRBHCOM	EMPLOYEES PROVIDENT FUND BOARD [SSH] EMPLOYEES PROVIDENT FUND BOARD [SSH]	80 500	206,259	10.669
30 Dec 2021 - 30 Dec 2021	DSONIC	URUSHARTA JAMAAH SDN. BHD. [SSH]	516	250,893	8.745
29 Dec 2021 - 29 Dec 2021 29 Dec 2021 - 30 Dec 2021	DSONIC	URUSHARTA JAMAAH SDN. BHD. [SSH] WONG SER YIAN [SSH]	302 -189	250,377 26,484	8.727 5.009
03 Jan 2022 - 05 Jan 2022 03 Jan 2022 - 05 Jan 2022	ECOFIRS ECOFIRS	MR TAN YOU TIONG [SSH] MADAM YEOH SIOK CHOO [SSH]	-4,250 -4,250	195,694 90,694	16.814 7.792
29 Dec 2021 - 31 Dec 2021	ECOFIRS	MR TAN YOU TIONG [SSH]	-5,850	199,944	17.179
29 Dec 2021 - 31 Dec 2021 04 Jan 2022 - 04 Jan 2022	ECOFIRS ECOWLD	MADAM YEOH SIOK CHOO [SSH]  DATO' LEONG KOK WAH [DIR/CEO]	-5,850 -180	94,944 1,196,794	8.157 40.647
04 Jan 2022 - 04 Jan 2022 04 Jan 2022 - 04 Jan 2022	ECOWLD ECOWLD	DATO' LEONG KOK WAH [SSH]  ECO WORLD DEVELOPMENT HOLDINGS SDN. BHD. [SSH]	-180 -180	1,196,794 226,875	40.647 7.705
04 Jan 2022 - 04 Jan 2022 04 Jan 2022 - 04 Jan 2022	ECOWLD ECOWLD	TAN SRI ABDUL RASHID BIN ABDUL MANAF [DIR/CEO]  TAN SRI ABDUL RASHID BIN ABDUL MANAF [SSH]	-180 -180	226,875 226,875	7.705 7.705
30 Dec 2021 - 30 Dec 2021	ECOWLD	DATO' LEONG KOK WAH [SSH]	-100	1,196,974	40.653
30 Dec 2021 - 30 Dec 2021 30 Dec 2021 - 30 Dec 2021	ECOWLD ECOWLD	DATO' LEONG KOK WAH [DIR/CEO]  TAN SRI ABDUL RASHID BIN ABDUL MANAF [DIR/CEO]	-100 -100	1,196,974 227,055	40.653 7.712
30 Dec 2021 - 30 Dec 2021 30 Dec 2021 - 30 Dec 2021	ECOWLD ECOWLD	TAN SRI ABDUL RASHID BIN ABDUL MANAF [SSH]  ECO WORLD DEVELOPMENT HOLDINGS SDN. BHD. [SSH]	-100 -100	227,055 227,055	7.712 7.712
05 Jan 2022 - 05 Jan 2022	ENGTEX	DATO' NG HOOK [SSH]	51	116,644	26.801
05 Jan 2022 - 05 Jan 2022 05 Jan 2022 - 05 Jan 2022	ENGTEX ENGTEX	DATIN YAP SENG KUAN [DIR/CEO]  DATO' NG HOOK [DIR/CEO]	51	116,644 116,644	26.801 26.801
05 Jan 2022 - 05 Jan 2022 04 Jan 2022 - 05 Jan 2022	ENGTEX ENRA-WA	DATIN YAP SENG KUAN [SSH]  DATUK ALI BIN ABDUL KADIR [DIR/CEO]	-41	116,644 1,523	26.801 3.387
29 Dec 2021 - 30 Dec 2021 04 Jan 2022 - 04 Jan 2022	ENRA-WA FAJAR	DATUK ALI BIN ABDUL KADIR [DIR/CEO] TAN SRI DATUK TA KIN YAN [SSH]	-69 116	1,565 86,786	3.479 11.702
30 Dec 2021 - 31 Dec 2021	FGV	FEDERAL LAND DEVELOPMENT AUTHORITY (FELDA) [SSH]	429	2,910,954	79.792
04 Jan 2022 - 05 Jan 2022 30 Dec 2021 - 31 Dec 2021	FIAMMA	MR NGO WEE BIN [SSH] MR NGO WEE BIN [SSH]	-584 -40	81,069 81,653	16.418 16.537
04 Jan 2022 - 04 Jan 2022	FOCUS	MITSUBISHI UFJ FINANCIAL GROUP INC [SSH]	12,435	368,241	5.779
03 Jan 2022 - 03 Jan 2022 30 Dec 2021 - 30 Dec 2021	GAMUDA GBGAQRS	KUMPULAN WANG PERSARAAN (DIPERBADANKAN) [KWAP] [SSH] EMPLOYEES PROVIDENT FUND BOARD [SSH]	-111 68	208,604 42,761	7.878
03 Jan 2022 - 03 Jan 2022 03 Jan 2022 - 03 Jan 2022	GFM GFM	ENCIK ZAINAL BIN AMIR [DIR/CEO] ENCIK ZAINAL BIN AMIR [SSH]	1,000	227,701 227,701	41.372 41.372
06 Jan 2022 - 07 Jan 2022	GTRONIC	MR NG KWENG CHONG [DIR/CEO]	8	39,090	5.84
03 Jan 2022 - 05 Jan 2022 04 Jan 2022 - 04 Jan 2022	GTRONIC HARTA	MR NG KWENG CHONG [DIR/CEO] EMPLOYEES PROVIDENT FUND BOARD [SSH]	12 -192	39,082 273,356	5.84 7.975
03 Jan 2022 - 03 Jan 2022 31 Dec 2021 - 31 Dec 2021	HARTA HARTA	EMPLOYEES PROVIDENT FUND BOARD [SSH]  EMPLOYEES PROVIDENT FUND BOARD [SSH]	-422 5,308	273,548 273,970	7.981 7.993
30 Dec 2021 - 30 Dec 2021	HARTA	EMPLOYEES PROVIDENT FUND BOARD [55H]  EMPLOYEES PROVIDENT FUND BOARD [55H]	516	268,662	7.838
29 Dec 2021 - 29 Dec 2021 03 Jan 2022 - 04 Jan 2022	HARTA HEVEA	EMPLOYEES PROVIDENT FUND BOARD [SSH]  MR YOONG TEIN SENG @ YONG KIAN SENG [DIR/CEO]	-763	268,146 196,115	7.823 34.657
03 Jan 2022 - 04 Jan 2022	HEVEA	MR YOONG TEIN SENG @ YONG KIAN SENG [SSH]	-763	196,115	34.657
03 Jan 2022 - 04 Jan 2022 03 Jan 2022 - 04 Jan 2022	HEVEA	MR YOONG HAU CHUN [DIR/CEO] MR YOONG HAU CHUN [SSH]	-763 -763	186,662 186,662	32.987 32.987
03 Jan 2022 - 04 Jan 2022 03 Jan 2022 - 04 Jan 2022	HEVEA HEVEA	MISS YOONG LI YEN [DIR/CEO] MISS YOONG LI YEN [SSH]	-763 -763	185,336 185,336	32.753 32.753
04 Jan 2022 - 04 Jan 2022	HLBANK	EMPLOYEES PROVIDENT FUND BOARD [SSH]	-315	203,482	9.752
31 Dec 2021 - 31 Dec 2021 30 Dec 2021 - 30 Dec 2021	HLBANK	EMPLOYEES PROVIDENT FUND BOARD [SSH]  EMPLOYEES PROVIDENT FUND BOARD [SSH]	500 441	203,798	9.767 9.743
29 Dec 2021 - 29 Dec 2021 05 Jan 2022 - 05 Jan 2022	HLBANK	EMPLOYEES PROVIDENT FUND BOARD [SSH]  OMESTI BERHAD [SSH]	300 140	202,856 53,879	9.722 10.888
05 Jan 2022 - 05 Jan 2022	нонир	OMESTI HOLDINGS BERHAD [SSH]	140	53,879	10.888
03 Jan 2022 - 03 Jan 2022 03 Jan 2022 - 03 Jan 2022	HUBLINE	DATO RICHARD WEE LIANG HUAT @ RICHARD WEE LIANG CHIAT [DIR/CEO]  DATO RICHARD WEE LIANG HUAT @ RICHARD WEE LIANG CHIAT [SSH]	-25,500 -25,500	1,160,973 1,160,973	27.063 27.063
03 Jan 2022 - 03 Jan 2022 03 Jan 2022 - 06 Jan 2022	HUBLINE	BNDM INCORPORATED HOLDINGS SDN. BHD. [SSH]  TAN SRI LIM KIM HONG [DIR/CEO]	-25,500 2,506	1,160,901 780,494	27.061 68.653
03 Jan 2022 - 06 Jan 2022	IBHD	TAN SRI LIM KIM HONG [SSH]	2,506	780,494	68.653
03 Jan 2022 - 06 Jan 2022 03 Jan 2022 - 06 Jan 2022	IBHD	SUMUR VENTURES SDN BHD [SSH] SUMURWANG SDN BHD [SSH]	2,008	744,330 658,740	65.473 57.943
06 Jan 2022 - 06 Jan 2022 06 Jan 2022 - 06 Jan 2022	IBHD-PA IBHD-PA	SUMUR VENTURES SDN BHD [SSH] SUMURWANG SDN BHD [SSH]	212	577,455 509,127	80.153 70.669
03 Jan 2022 - 06 Jan 2022	IBHD-PA	TAN SRI LIM KIM HONG [DIR/CEO]	342	600,017	83.285
03 Jan 2022 - 06 Jan 2022 31 Dec 2021 - 31 Dec 2021	IBHD-PA	TAN SRI LIM KIM HONG [SSH]  TAN SRI LIM KIM HONG [SSH]	342 46	600,017 599,675	83.285 83.238
31 Dec 2021 - 31 Dec 2021	IBHD-PA	TAN SRI LIM KIM HONG [DIR/CEO]	46	599,675	83.238
03 Jan 2022 - 03 Jan 2022 31 Dec 2021 - 31 Dec 2021	IGBCR	MR TAN CHUAN HOCK [SSH] TAN CHIN NAM SDN BHD ("TCNSB") [SSH]	10,000 -5,000	25,000 1,619,635	5 70.169
31 Dec 2021 - 31 Dec 2021 31 Dec 2021 - 31 Dec 2021	IGBREIT	EMPLOYEES PROVIDENT FUND BOARD ("EPF BOARD") [SSH]  EMPLOYEES PROVIDENT FUND BOARD [SSH]	20 9,557	384,458 814,228	10.764 9.256
30 Dec 2021 - 30 Dec 2021	IHH	EMPLOYEES PROVIDENT FUND BOARD [SSH]	1,823	804,671	9.147
29 Dec 2021 - 29 Dec 2021 30 Dec 2021 - 30 Dec 2021	IJM	EMPLOYEES PROVIDENT FUND BOARD [SSH] EMPLOYEES PROVIDENT FUND BOARD [SSH]	5,387 982	802,849 601,303	9.127 16.894
06 Jan 2022 - 06 Jan 2022 04 Jan 2022 - 04 Jan 2022	INARI	KUMPULAN WANG PERSARAAN (DIPERBADANKAN) [SSH] EMPLOYEES PROVIDENT FUND BOARD [SSH]	-30 -682	322,549 210,914	8.712 5.697
05 Jan 2022 - 05 Jan 2022	INARI	KUMPULAN WANG PERSARAAN (DIPERBADANKAN) [SSH]	-421	322,579	8.713
04 Jan 2022 - 04 Jan 2022 31 Dec 2021 - 31 Dec 2021	INARI	KUMPULAN WANG PERSARAAN (DIPERBADANKAN) [SSH] EMPLOYEES PROVIDENT FUND BOARD [SSH]	300	323,000 211,596	5.715
30 Dec 2021 - 30 Dec 2021 29 Dec 2021 - 29 Dec 2021	INARI	EMPLOYEES PROVIDENT FUND BOARD [SSH]  EMPLOYEES PROVIDENT FUND BOARD [SSH]	1,975 2,126	208,554 199,079	5.633 5.377
30 Dec 2021 - 30 Dec 2021	IOIPG	EMPLOYEES PROVIDENT FUND BOARD [SSH]	572	439,490	7.982
29 Dec 2021 - 29 Dec 2021 05 Jan 2022 - 05 Jan 2022	JADI	EMPLOYEES PROVIDENT FUND BOARD [SSH]  XOX (HONG KONG) LIMITED [SSH]	-554 2,240	438,918 252,597	7.971 23.467
05 Jan 2022 - 05 Jan 2022 04 Jan 2022 - 04 Jan 2022	JADI JADI	XOX BHD [SSH] XOX BHD [SSH]	2,240 7,076	252,597 250,356	23.467 23.259
04 Jan 2022 - 04 Jan 2022	JADI	XOX (HONG KONG) LIMITED [SSH]	7,076	250,356	23.259
30 Dec 2021 - 30 Dec 2021 30 Dec 2021 - 30 Dec 2021	JADI JADI	XOX BHD [SSH] XOX (HONG KONG) LIMITED [SSH]	2,000	243,280 243,280	22.602 22.602
04 Jan 2022 - 04 Jan 2022 03 Jan 2022 - 04 Jan 2022	KAB KAB	MR CHOONG GAIK SENG [DIR/CEO]  MR KINGTON TONG KUM LOONG [SSH]	-20,000 40,000	3,319 184,066	0.187 10.36
29 Dec 2021 - 29 Dec 2021	КАВ	MR KINGTON TONG KUM LOONG [SSH]	20,000	144,066	8.11
30 Dec 2021 - 30 Dec 2021 29 Dec 2021 - 29 Dec 2021	KGB KGB	VICE ADMIRAL (RETIRED) DATUK HAJI JAMIL BIN HAJI OSMAN [DIR/CEO]  MR SOO YUIT WENG [DIR/CEO]	-30 -20	50 408	0.008
31 Dec 2021 - 31 Dec 2021 31 Dec 2021 - 31 Dec 2021	KLCC	EMPLOYEES PROVIDENT FUND BOARD [SSH]	300	179,880	9.964 9.964
31 Dec 2021 - 31 Dec 2021 30 Dec 2021 - 30 Dec 2021	KLCC	EMPLOYEES PROVIDENT FUND BOARD [SSH] EMPLOYEES PROVIDENT FUND BOARD [SSH]	9	179,880 179,580	9.947
30 Dec 2021 - 30 Dec 2021 29 Dec 2021 - 29 Dec 2021	KLCC	EMPLOYEES PROVIDENT FUND BOARD [SSH]  EMPLOYEES PROVIDENT FUND BOARD [SSH]	9	179,580 179,571	9.947 9.947
29 Dec 2021 - 29 Dec 2021	KLCC	EMPLOYEES PROVIDENT FUND BOARD [SSH]	5	179,571	9.947
28 Dec 2021 - 28 Dec 2021 28 Dec 2021 - 28 Dec 2021	KLCC	EMPLOYEES PROVIDENT FUND BOARD [SSH] EMPLOYEES PROVIDENT FUND BOARD [SSH]	3	179,566 179,566	9.946 9.946
04 Jan 2022 - 04 Jan 2022 31 Dec 2021 - 31 Dec 2021	KLK	EMPLOYEES PROVIDENT FUND BOARD [SSH] EMPLOYEES PROVIDENT FUND BOARD [SSH]	-22 -11	155,081 155,102	14.387 14.389
30 Dec 2021 - 30 Dec 2021	KLK	EMPLOYEES PROVIDENT FUND BOARD [SSH]	-43	155,113	14.391
31 Dec 2021 - 31 Dec 2021 30 Dec 2021 - 30 Dec 2021	KOMARK KOMARK	KEY ALLIANCE GROUP BERHAD [SSH] KEY ALLIANCE GROUP BERHAD [SSH]	2,140 1,746	103,106 100,966	17.859 17.488
04 Jan 2022 - 04 Jan 2022	KOSSAN	EMPLOYEES PROVIDENT FUND BOARD [SSH]	-34	224,409	8.795
31 Dec 2021 - 31 Dec 2021	KOSSAN	EMPLOYEES PROVIDENT FUND BOARD [SSH]  Activity is extracted from www.shareinvestor.com/fundamental/i	8,350	224,443	8.796

ffective Change Date		8 January 2022	Bought / (Sold)	No. of Sha	
	Stock Name	Buyer/ Seller Name [Classification]	['000]	Trade Total	['000]   % He
9 Dec 2021 - 30 Dec 2021	KOSSAN	EMPLOYEES PROVIDENT FUND BOARD [SSH]	3,026	216,093	8.469
5 Jan 2022 - 05 Jan 2022 5 Jan 2022 - 05 Jan 2022	KSSC KSSC	MR KOH SENG LEE [SSH]  MR KOH SENG LEE [DIR/CEO]	210	20,160	17.49 17.49
3 Jan 2022 - 04 Jan 2022	KSSC	MR KOH SENG LEE [SSH]	418	19,950	17.31
3 Jan 2022 - 04 Jan 2022	KSSC	MR KOH SENG LEE [DIR/CEO]	418	19,950	17.31
0 Dec 2021 - 30 Dec 2021 9 Dec 2021 - 29 Dec 2021	KSSC KTB	DR LIM PANG KIAM [SSH]  DATO DOH TEE LEONG [SSH]	1,000	7,634 77,213	6.627 16.43
1 Dec 2021 - 31 Dec 2021	ктв	DATUK SULAIMAN BIN DAUD [DIR/CEO]	50	850	0.181
5 Jan 2022 - 05 Jan 2022 5 Jan 2022 - 05 Jan 2022	LAMBO	UBS AG [SSH] UBS AG LONDON [SSH]	2,406 2,406	103,272	6.704
5 Jan 2022 - 05 Jan 2022	LAMBO	UBS GROUP AG [SSH]	2,406	103,272	6.704
4 Jan 2022 - 05 Jan 2022	LAMBO	CHEETAH HOLDINGS BERHAD [SSH]	26,498	279,498	18.14
4 Jan 2022 - 05 Jan 2022 4 Jan 2022 - 04 Jan 2022	LAMBO	CHEETAH MARKETING SDN BHD [SSH]  UBS GROUP AG [SSH]	26,498 194	279,498 100,866	6.548
4 Jan 2022 - 04 Jan 2022	LAMBO	UBS AG LONDON [SSH]	194	100,866	6.548
4 Jan 2022 - 04 Jan 2022 1 Dec 2021 - 31 Dec 2021	LAMBO	UBS AG [SSH]  CHEETAH HOLDINGS BERHAD [SSH]	194 13,500	100,866 253,000	6.548
1 Dec 2021 - 31 Dec 2021	LAMBO	CHEETAH MARKETING SDN BHD [SSH]	13,500	253,000	16.42
2 Nov 2021 - 26 Nov 2021	LANDMRK	TAN SRI ZAKARIA BIN ABDUL HAMID [DIR/CEO]	-971	2,112	0.315
6 Jan 2022 - 06 Jan 2022 5 Jan 2022 - 05 Jan 2022	LATITUD	SAMARANG UCITS - SAMARANG ASIAN PROSPERITY [SSH]  SAMARANG UCITS - SAMARANG ASIAN PROSPERITY [SSH]	5 21	14,041	7.226
4 Jan 2022 - 04 Jan 2022	LATITUD	SAMARANG UCITS - SAMARANG ASIAN PROSPERITY [SSH]	5	14,015	7.213
3 Jan 2022 - 03 Jan 2022	LATITUD	SAMARANG UCITS - SAMARANG ASIAN PROSPERITY [SSH]	3	14,010	7.21
1 Dec 2021 - 31 Dec 2021 3 Jan 2022 - 03 Jan 2022	LATITUD	SAMARANG UCITS - SAMARANG ASIAN PROSPERITY [SSH]  DATUK LIM TONG LEE [DIR/CEO]	5 250	14,007 750	0.048
9 Dec 2021 - 30 Dec 2021	LHI	MR LAU CHIA NGUANG [DIR/CEO]	202	58,836	1.612
4 Jan 2022 - 04 Jan 2022	LITRAK	EMPLOYEES PROVIDENT FUND BOARD [SSH]	22	29,547	5.545
3 Jan 2022 - 03 Jan 2022 0 Dec 2021 - 30 Dec 2021	LITRAK	EMPLOYEES PROVIDENT FUND BOARD [SSH]  EMPLOYEES PROVIDENT FUND BOARD [SSH]	237	29,525 29,288	5.54
9 Dec 2021 - 29 Dec 2021	LITRAK	EMPLOYEES PROVIDENT FUND BOARD [35H]  EMPLOYEES PROVIDENT FUND BOARD [SSH]	97	29,268	5.493
7 Jan 2022 - 07 Jan 2022	LKL	MR LIM MING CHANG [DIR/CEO]	28,000	29,700	3.673
5 Jan 2022 - 05 Jan 2022 3 May 2015 - 13 May 2015	MALAKOF MALAKOF	KUMPULAN WANG PERSARAAN (DIPERBADANKAN) ("KWAP") [SSH]  TAN SRI DATUK DR IR. AHMAD TAJUDDIN BIN ALI [DIR/CEO]	-754 50	447,065 50	9.148
Dec 2021 - 31 Dec 2021	MASTER	DATO' SERI KHOR TENG TONG [DIR/CEO]	28	1,504	2.75
3 Jan 2022 - 03 Jan 2022	MATRIX	EMPLOYEES PROVIDENT FUND BOARD [SSH]	-122	76,850	9.212
Dec 2021 - 30 Dec 2021 Dec 2021 - 29 Dec 2021	MATRIX MATRIX	EMPLOYEES PROVIDENT FUND BOARD [SSH]  EMPLOYEES PROVIDENT FUND BOARD [SSH]	-400 -42	76,972 77,372	9.22
1 Dec 2021 - 31 Dec 2021	MAXIS	EMPLOYEES PROVIDENT FUND BOARD (25T)  EMPLOYEES PROVIDENT FUND BOARD (25T) [SSH]	6,189	941,859	12.03
0 Dec 2021 - 30 Dec 2021	MAXIS	EMPLOYEES PROVIDENT FUND BOARD ("EPF BOARD") [SSH]	108	935,670	11.95
Dec 2021 - 29 Dec 2021 Dec 2021 - 31 Dec 2021	MAXIS MAYBANK	EMPLOYEES PROVIDENT FUND BOARD ('EPF BOARD') [SSH]  EMPLOYEES PROVIDENT FUND BOARD (SSH]	736 5,259	935,562 1,689,814	11.99
D Dec 2021 - 30 Dec 2021	MAYBANK	EMPLOYEES PROVIDENT FUND BOARD [SSH]	1,864	1,684,555	14.18
9 Dec 2021 - 29 Dec 2021	MAYBANK	EMPLOYEES PROVIDENT FUND BOARD [SSH]	983	1,682,691	14.16
5 Jan 2022 - 05 Jan 2022 1 Dec 2021 - 31 Dec 2021	MBMR MBMR	LEMBAGA TABUNG HAJI [SSH]  EMPLOYEES PROVIDENT FUND BOARD [SSH]	-89 101	20,509 36,100	9.235
D Dec 2021 - 30 Dec 2021	MBMR	EMPLOYEES PROVIDENT FUND BOARD [SSH]	429	35,999	9.21
9 Dec 2021 - 29 Dec 2021	MBMR	EMPLOYEES PROVIDENT FUND BOARD [SSH]	425	35,570	9.1
4 Jan 2022 - 04 Jan 2022 1 Dec 2021 - 31 Dec 2021	MISC	EMPLOYEES PROVIDENT FUND BOARD [SSH]  EMPLOYEES PROVIDENT FUND BOARD [SSH]	1,470	549,931 549,884	12.32
D Dec 2021 - 30 Dec 2021	MISC	EMPLOYEES PROVIDENT FUND BOARD [SSH]	764	548,414	12.29
9 Dec 2021 - 29 Dec 2021	MISC	EMPLOYEES PROVIDENT FUND BOARD [SSH]	532	547,650	12.27
8 Dec 2021 - 28 Dec 2021 1 Dec 2021 - 04 Jan 2022	MISC	EMPLOYEES PROVIDENT FUND BOARD [SSH]  DATO' DR MOHD AMINUDDIN BIN MOHD ROUSE [DIR/CEO]	-200	547,118	0.023
1 Dec 2021 - 31 Dec 2021	MSNIAGA	SHAPADU CAPITAL SDN. BHD. [SSH]	86	15,341	25.39
5 Jan 2022 - 05 Jan 2022	MTOUCHE	MORGAN STANLEY (SSH)	-0.001	59,612	6.433
5 Jan 2022 - 05 Jan 2022 7 Dec 2021 - 27 Dec 2021	MTOUCHE	MITSUBISHI UFJ FINANCIAL GROUP INC [SSH]  MORGAN STANLEY [SSH]	-0.001 59,612	59,612 59,612	6.433
3 Jan 2022 - 03 Jan 2022	MYEG	KUMPULAN WANG PERSARAAN (DIPERBADANKAN) [SSH]	832	508,523	6.875
D Dec 2021 - 31 Dec 2021	MYTECH	MR CHOO WENG WAH [DIR/CEO]	-150 78	850	9.609
1 Dec 2021 - 31 Dec 2021 0 Dec 2021 - 30 Dec 2021	NESTLE	EMPLOYEES PROVIDENT FUND BOARD [SSH]  EMPLOYEES PROVIDENT FUND BOARD [SSH]	33	22,534	9.576
9 Dec 2021 - 29 Dec 2021	NESTLE	EMPLOYEES PROVIDENT FUND BOARD [SSH]	58	22,423	9.562
4 Jan 2022 - 06 Jan 2022 0 Dec 2021 - 03 Jan 2022	NEXGRAM NEXGRAM	OZURA FIRSTLOGIX SDN BHD [SSH] OZURA FIRSTLOGIX SDN BHD [SSH]	-4,010 -5,274	430,020 434,030	9.742
3 Dec 2021 - 29 Dec 2021	NEXGRAM	OZURA FIRSTLOGIX SDN BHD [SSH]	-2,433	439,304	9.952
3 Jan 2022 - 03 Jan 2022	NWP	DATO' SRI KEE SOON LING [DIR/CEO]	-6,400	48,600	9.232
	NWP	DATO' SRI KEE SOON LING [SSH]  DATO' SIEW KA WEI [SSH]	-6,400	48,600 100,805	9.232
	NIVI FX		30		56.23
3 Jan 2022 - 04 Jan 2022	NYLEX NYLEX	DATO' SIEW KA WEI [DIR/CEO]	30 30	100,805	_
3 Jan 2022 - 04 Jan 2022 3 Jan 2022 - 04 Jan 2022 0 Dec 2021 - 31 Dec 2021	NYLEX NYLEX	DATO' SIEW KA WEI [DIR/CEO] DATO' SIEW KA WEI [DIR/CEO]	30 64	100,775	56.20
3 Jan 2022 - 04 Jan 2022 3 Jan 2022 - 04 Jan 2022 0 Dec 2021 - 31 Dec 2021 0 Dec 2021 - 31 Dec 2021	NYLEX	DATO' SIEW KA WEI [DIR/CEO]	30		56.20 56.20
8 Jan 2022 - 04 Jan 2022 8 Jan 2022 - 04 Jan 2022 0 Dec 2021 - 31 Dec 2021 0 Dec 2021 - 31 Dec 2021 5 Jan 2022 - 05 Jan 2022	NYLEX NYLEX NYLEX	DATO' SIEW KA WEI [DIR/CEO] DATO' SIEW KA WEI [DIR/CEO] DATO' SIEW KA WEI [SSH]	30 64 64	100,775	56.20 56.20 56.20
8 Jan 2022 - 04 Jan 2022 8 Jan 2022 - 04 Jan 2022 0 Dec 2021 - 31 Dec 2021 0 Dec 2021 - 31 Dec 2021 5 Jan 2022 - 05 Jan 2022 8 May 2021 - 28 May 2021 1 Dec 2021 - 03 Jan 2022	NYLEX NYLEX NYLEX OCK OIB OSKVI	DATO' SIEW KA WEI [DIR/CEO]  DATO' SIEW KA WEI [DIR/CEO]  DATO' SIEW KA WEI [SSH]  LEMBAGA TABUNG ANGKATAN TENTERA [SSH]  LOW PING KUN [DIR/CEO]  TAN SRI ONG LEONG HUAT @ WONG JOO HWA [SSH]	30 64 64 -200 11,396 315	100,775 100,775 107,693 11,396 128,584	56.20 56.20 56.20 10.20 7.359 65.49
8 Jan 2022 - 04 Jan 2022 8 Jan 2022 - 04 Jan 2022 0 Dec 2021 - 31 Dec 2021 0 Dec 2021 - 31 Dec 2021 5 Jan 2022 - 05 Jan 2022 8 May 2021 - 28 May 2021 1 Dec 2021 - 03 Jan 2022 1 Dec 2021 - 03 Jan 2022	NYLEX NYLEX NYLEX OCK OIB	DATO' SIEW KA WEI (DIR/CEO]  DATO' SIEW KA WEI (DIR/CEO]  DATO' SIEW KA WEI (SSH)  LEMBAGA TABUNG ANGKATAN TENTERA (SSH)  LOW PING KUN (DIR/CEO)	30 64 64 -200 11,396	100,775 100,775 107,693 11,396	56.22 56.20 56.20 10.21 7.359 65.45
8 Jan 2022 - 04 Jan 2022 8 Jan 2022 - 04 Jan 2022 0 Dec 2021 - 31 Dec 2021 0 Dec 2021 - 31 Dec 2021 5 Jan 2022 - 05 Jan 2022 8 May 2021 - 28 May 2021 1 Dec 2021 - 03 Jan 2022 1 Dec 2021 - 03 Jan 2022 7 Jan 2022 - 07 Jan 2022 8 Jan 2022 - 03 Jan 2022	NYLEX NYLEX NYLEX OCK OIB OSKVI OSKVI P&O PADINI	DATO' SIEW KA WEI [DIR/CEO]  DATO' SIEW KA WEI [DIR/CEO]  DATO' SIEW KA WEI [SSH]  LEMBAGA TABUNG ANGKATAN TENTERA [SSH]  LOW PING KUN [DIR/CEO]  TAN SRI ONG LEONG HUAT @ WONG JOO HWA [SSH]  OSK EQUITY HOLDINGS SDN. BHD. [SSH]  MR CHAN HUA ENG [DIR/CEO]  EMPLOYEES PROVIDENT FUND BOARD [SSH]	30 64 64 -200 11,396 315 315 5,612 -105	100,775 100,775 107,693 11,396 128,584 128,121 974 37,806	56.22 56.20 10.2 7.359 65.49 65.22 0.348 5.746
B Jan 2022 - 04 Jan 2022 B Jan 2022 - 04 Jan 2022 D Dec 2021 - 31 Dec 2021 D Dec 2021 - 31 Dec 2021 D Dec 2021 - 31 Dec 2021 E Jan 2022 - 05 Jan 2022 B May 2021 - 28 May 2021 D Dec 2021 - 03 Jan 2022 J Jan 2022 - 07 Jan 2022 B Jan 2022 - 07 Jan 2022 B Jan 2022 - 03 Jan 2022	NYLEX NYLEX NYLEX OCK OIB OSKVI OSKVI P&O PADINI	DATO' SIEW KA WEI [DIR/CEO]  DATO' SIEW KA WEI [DIR/CEO]  DATO' SIEW KA WEI [SSH]  LEMBAGA TABUNG ANGKATAN TENTERA [SSH]  LOW PING KUN [DIR/CEO]  TAN SRI ONG LEONG HUAT @ WONG JOO HWA [SSH]  OSK EQUITY HOLDINGS SDN. BHD. [SSH]  MR CHAN HUA ENG [DIR/CEO]  EMPLOYEES PROVIDENT FUND BOARD [SSH]  EMPLOYEES PROVIDENT FUND BOARD [SSH]	30 64 64 -200 11,396 315 315 5,612 -105 38	100,775 100,775 107,693 11,396 128,584 128,121 974 37,806 37,912	56.22 56.20 10.21 7.359 65.45 65.22 0.348 5.746
B Jan 2022 - 04 Jan 2022 B Jan 2022 - 04 Jan 2022 D Dec 2021 - 31 Dec 2021 D Dec 2021 - 31 Dec 2021 D Dec 2021 - 31 Dec 2022 B May 2021 - 28 May 2021 D Dec 2021 - 03 Jan 2022 D Dec 2021 - 03 Jan 2022 J Jan 2022 - 07 Jan 2022 B Jan 2022 - 03 Jan 2022 J Dec 2021 - 31 Dec 2021 D Dec 2021 - 31 Dec 2021 D Dec 2021 - 31 Dec 2021	NYLEX NYLEX NYLEX OCK OIB OSKVI OSKVI P&O PADINI	DATO' SIEW KA WEI [DIR/CEO]  DATO' SIEW KA WEI [DIR/CEO]  DATO' SIEW KA WEI [SSH]  LEMBAGA TABUNG ANGKATAN TENTERA [SSH]  LOW PING KUN [DIR/CEO]  TAN SRI ONG LEONG HUAT @ WONG JOO HWA [SSH]  OSK EQUITY HOLDINGS SDN. BHD. [SSH]  MR CHAN HUA ENG [DIR/CEO]  EMPLOYEES PROVIDENT FUND BOARD [SSH]	30 64 64 -200 11,396 315 315 5,612 -105	100,775 100,775 107,693 11,396 128,584 128,121 974 37,806	56.22 56.20 10.21 7.359 65.49 65.22 0.348 5.746 5.762
8 Jan 2022 - 04 Jan 2022 8 Jan 2022 - 04 Jan 2022 0 Dec 2021 - 31 Dec 2021 0 Dec 2021 - 31 Dec 2021 0 Dec 2021 - 31 Dec 2021 3 May 2021 - 28 May 2021 1 Dec 2021 - 03 Jan 2022 7 Jan 2022 - 07 Jan 2022 2 Jan 2022 - 07 Jan 2022 1 Dec 2021 - 31 Dec 2021 0 Dec 2021 - 30 Dec 2021 0 Dec 2021 - 30 Dec 2021	NYLEX NYLEX OCK OIB OSKVI OSKVI PADINI PADINI PADINI PADINI PANSAR-PA	DATO' SIEW KA WEI [DIR/CEO]  DATO' SIEW KA WEI [DIR/CEO]  DATO' SIEW KA WEI [DIR/CEO]  DATO' SIEW KA WEI [SSH]  LEMBAGA TABUNG ANGKATAN TENTERA [SSH]  LOW PING KUN [DIR/CEO]  TAN SRI ONG LEONG HUAT @ WONG JOO HWA [SSH]  OSK EQUITY HOLDINGS SDN. BHD. [SSH]  MR CHAN HUA ENG [DIR/CEO]  EMPLOYEES PROVIDENT FUND BOARD [SSH]  LING LEE CHUON @ JAMES LING CHUNG [DIR/CEO]	30 64 -200 11,396 315 315 5,612 -105 38 120 270 45	100,775 100,775 107,693 11,396 128,584 128,121 974 37,806 37,912 37,874 37,755 105,166	56.22 56.20 10.21 7.355 65.49 65.22 0.348 5.746 5.762 5.753 45.89
3 Jan 2022 - 04 Jan 2022 3 Jan 2022 - 04 Jan 2022 0 Dec 2021 - 31 Dec 2021 0 Dec 2021 - 31 Dec 2021 0 Dec 2021 - 31 Dec 2021 1 Jec 2021 - 28 May 2021 1 Dec 2021 - 03 Jan 2022 1 Dec 2021 - 03 Jan 2022 2 Jan 2022 - 07 Jan 2022 3 Jan 2022 - 07 Jan 2022 1 Dec 2021 - 31 Dec 2021 0 Dec 2021 - 31 Dec 2021 0 Dec 2021 - 31 Dec 2021 0 Dec 2021 - 30 Dec 2021 1 Dec 2021 - 30 Dec 2021 1 Dec 2021 - 31 Dec 2021 1 Dec 2021 - 31 Dec 2021	NYLEX NYLEX OCK OIB OSKVI OSKVI P&O PADINI	DATO' SIEW KA WEI [DIR/CEO]  DATO' SIEW KA WEI [DIR/CEO]  DATO' SIEW KA WEI [DIR/CEO]  DATO' SIEW KA WEI [SSH]  LEMBAGA TABUNG ANGKATAN TENTERA [SSH]  LOW PING KUN [DIR/CEO]  TAN SRI ONG LEONG HUAT @ WONG JOO HWA [SSH]  OSK EQUITY HOLDINGS SDN. BHD. [SSH]  MR CHAN HUA ENG [DIR/CEO]  EMPLOYEES PROVIDENT FUND BOARD [SSH]  LING LEE CHUON @ JAMES LING CHUNG [DIR/CEO]  MR CHOW ZEE NENG [DIR/CEO]	30 64 64 -200 11,396 315 5,612 -105 38 120 270 45 -684	100,775 100,775 107,693 11,396 128,584 128,121 974 37,806 37,912 37,874 37,755 105,166 2,974	56.22 56.22 56.22 10.2 7.35 65.4 65.2 0.34 5.76 5.76 5.75 5.73 45.88 0.68
3 Jan 2022 - 04 Jan 2022 3 Jan 2022 - 04 Jan 2022 0 Dec 2021 - 31 Dec 2021 0 Dec 2021 - 31 Dec 2021 5 Jan 2022 - 05 Jan 2022 8 May 2021 - 28 May 2021 1 Dec 2021 - 03 Jan 2022 1 Dec 2021 - 03 Jan 2022 2 Jan 2022 - 07 Jan 2022 8 Jan 2022 - 07 Jan 2022 1 Dec 2021 - 31 Dec 2021	NYLEX NYLEX OCK OIB OSKVI OSKVI PADINI PADINI PADINI PADINI PANSAR-PA	DATO' SIEW KA WEI [DIR/CEO]  DATO' SIEW KA WEI [DIR/CEO]  DATO' SIEW KA WEI [DIR/CEO]  DATO' SIEW KA WEI [SSH]  LEMBAGA TABUNG ANGKATAN TENTERA [SSH]  LOW PING KUN [DIR/CEO]  TAN SRI ONG LEONG HUAT @ WONG JOO HWA [SSH]  OSK EQUITY HOLDINGS SDN. BHD. [SSH]  MR CHAN HUA ENG [DIR/CEO]  EMPLOYEES PROVIDENT FUND BOARD [SSH]  LING LEE CHUON @ JAMES LING CHUNG [DIR/CEO]	30 64 -200 11,396 315 315 5,612 -105 38 120 270 45	100,775 100,775 107,693 11,396 128,584 128,121 974 37,806 37,912 37,874 37,755 105,166	56.22 56.22 10.2 7.359 65.4 5.762 5.762 5.752 45.8 9.688 7.26
3 Jan 2022 - 04 Jan 2022 3 Jan 2022 - 04 Jan 2022 0 Dec 2021 - 31 Dec 2021 0 Dec 2021 - 31 Dec 2021 5 Jan 2022 - 05 Jan 2022 8 May 2021 - 28 May 2021 1 Dec 2021 - 03 Jan 2022 1 Dec 2021 - 03 Jan 2022 7 Jan 2022 - 07 Jan 2022 1 Dec 2021 - 03 Jan 2022 1 Dec 2021 - 31 Dec 2021 1 Dec 2021 - 30 Dec 2021 1 Dec 2021 - 30 Dec 2021 1 Dec 2021 - 31 Dec 2021 1 Jan 2022 - 05 Jan 2022 1 Jan 2022 - 05 Jan 2022 1 Jan 2022 - 03 Jan 2022 2 Dec 2021 - 30 Dec 2021	NYLEX NYLEX NYLEX OCK OIB OSKVI P&O PADINI PADINI PADINI PADINI PADINI PADINI PANSAR-PA PARLO PASUKGB PAVREIT	DATO' SIEW KA WEI [DIR/CEO]  DATO' SIEW KA WEI [DIR/CEO]  DATO' SIEW KA WEI [SSH]  LEMBAGA TABUNG ANGKATAN TENTERA [SSH]  LOW PING KUN [DIR/CEO]  TAN SRI ONG LEONG HUAT @ WONG JOO HWA [SSH]  OSK EQUITY HOLDINGS SDN. BHD. [SSH]  MR CHAN HUA ENG [DIR/CEO]  EMPLOYEES PROVIDENT FUND BOARD [SSH]  EMPLOYEES PROVIDENT FUND BOARD [SSH]  EMPLOYEES PROVIDENT FUND BOARD [SSH]  LING LEE CHUON @ JAMES LING CHUNG [DIR/CEO]  MR CHOW ZEE NENG [DIR/CEO]  MR LIM PAK HONG [SSH]  EMPLOYEES PROVIDENT FUND BOARD [SSH]	30 64 64 -200 11,396 315 315 5,612 -105 38 120 270 45 -684 -128,036 50 75	100,775 100,775 107,693 11,396 128,584 128,121 974 37,806 37,912 37,814 37,755 105,166 2,974 103,442 301,444 301,394	56.22 56.22 10.2 7.359 65.44 65.22 0.348 5.746 5.756 5.757 45.88 0.68 7.26 9.883 9.883
B Jan 2022 - 04 Jan 2022 B Jan 2022 - 04 Jan 2022 D Dec 2021 - 31 Dec 2021 D Dec 2021 - 31 Dec 2021 D Dec 2021 - 31 Dec 2021 J Dec 2021 - 32 Dec 2021 D Dec 2021 - 32 Dec 2021 D Dec 2021 - 03 Jan 2022 J Jan 2022 - 07 Jan 2022 B Jan 2022 - 03 Jan 2022 J Dec 2021 - 31 Dec 2021 D Dec 2021 - 30 Dec 2021 D Dec 2021 - 30 Dec 2021 D Dec 2021 - 31 Dec 2021	NYLEX NYLEX OCK OIB OSKVI OSKVI P&O PADINI PADINI PADINI PADINI PANSAR-PA PARLO PASUKGB PAVREIT	DATO' SIEW KA WEI [DIR/CEO]  DATO' SIEW KA WEI [DIR/CEO]  DATO' SIEW KA WEI [SSH]  LEMBAGA TABUNG ANGKATAN TENTERA [SSH]  LOW PING KUN [DIR/CEO]  TAN SRI ONG LEONG HUAT @ WONG JOO HWA [SSH]  OSK EQUITY HOLDINGS SDN. BHD. [SSH]  MR CHAN HUA ENG [DIR/CEO]  EMPLOYEES PROVIDENT FUND BOARD [SSH]  LING LEE CHUON @ JAMES LING CHUNG [DIR/CEO]  MR CHOW ZEE NENG [DIR/CEO]  MR LIM PAK HONG [SSH]  EMPLOYEES PROVIDENT FUND BOARD [SSH]	30 64 64 -200 11,396 315 315 5,612 -105 38 120 270 45 -684 -128,036 50	100,775 100,775 107,693 11,396 128,584 128,121 974 37,806 37,912 37,874 37,755 105,166 2,974 103,442 301,444	56.22 56.22 10.2 7.359 65.4 65.2 0.348 5.746 5.75 5.75 5.739 45.89 0.68 7.26 9.883 9.885 9.875
B Jan 2022 - 04 Jan 2022 B Jan 2022 - 04 Jan 2022 D Dec 2021 - 31 Dec 2021 D Dec 2021 - 31 Dec 2021 D Dec 2021 - 31 Dec 2022 B May 2021 - 28 May 2021 D Dec 2021 - 03 Jan 2022 D Dec 2021 - 03 Jan 2022 J Jan 2022 - 07 Jan 2022 B Jan 2022 - 03 Jan 2022 J Dec 2021 - 31 Dec 2021 D Dec 2021 - 31 Dec 2021 D Dec 2021 - 31 Dec 2021 D Dec 2021 - 30 Dec 2021 D Dec 2021 - 31 Dec 2021 D Dec 2021 - 31 Dec 2021 D Dec 2021 - 31 Dec 2021 D Dec 2021 - 30 Dec 2021	NYLEX NYLEX NYLEX OCK OIB OSKVI P&O PADINI PADINI PADINI PADINI PADINI PANSAR-PA PARLO PASUKGB PAVREIT PAVREIT	DATO' SIEW KA WEI [DIR/CEO]  DATO' SIEW KA WEI [DIR/CEO]  DATO' SIEW KA WEI [DIR/CEO]  DATO' SIEW KA WEI [SSH]  LEMBAGA TABUNG ANGKATAN TENTERA [SSH]  LOW PING KUN [DIR/CEO]  TAN SRI ONG LEONG HUAT @ WONG JOO HWA [SSH]  OSK EQUITY HOLDINGS SDN. BHD. [SSH]  MR CHAN HUA ENG [DIR/CEO]  EMPLOYEES PROVIDENT FUND BOARD [SSH]  LING LEE CHUON @ JAMES LING CHUNG [DIR/CEO]  MR CHOW ZEE NENG [DIR/CEO]  MR LIM PAK HONG [SSH]  EMPLOYEES PROVIDENT FUND BOARD [SSH]	30 64 64 -200 11,396 315 315 -105 38 120 270 45 -684 -128,036 50 75 300	100,775 100,775 107,693 11,396 128,584 128,121 974 37,806 37,912 37,874 37,755 105,166 2,974 103,442 301,344 301,394	56.22 56.20 10.2 7.355 65.44 65.22 0.348 5.762 5.755 5.733 45.88 7.26 9.883 9.883 9.875 15.44
B Jan 2022 - 04 Jan 2022 B Jan 2022 - 04 Jan 2022 D Dec 2021 - 31 Dec 2021 D Dec 2021 - 31 Dec 2021 D Dec 2021 - 31 Dec 2021 D Dec 2021 - 03 Jan 2022 B May 2021 - 03 Jan 2022 J Jan 2022 - 07 Jan 2022 J Jan 2022 - 07 Jan 2022 J Jan 2022 - 07 Jan 2022 J Dec 2021 - 31 Dec 2021 D Dec 2021 - 30 Dec 2021 D Dec 2021 - 31 Dec 2021 D Dec 2021 - 30 Dec 2021 D Dec 2021 - 31 Dec 2021	NYLEX NYLEX NYLEX OCK OIB OSKVI OSKVI PADINI PADINI PADINI PADINI PANSAR-PA PARLO PASUKGB PAVREIT PAVREIT PBBANK PBBANK	DATO'SIEW KA WEI [DIR/CEO]  DATO'SIEW KA WEI [DIR/CEO]  DATO'SIEW KA WEI [DIR/CEO]  DATO'SIEW KA WEI [SSH]  LEMBAGA TABUNG ANGKATAN TENTERA [SSH]  LOW PING KUN [DIR/CEO]  TAN SRI ONG LEONG HUAT @ WONG JOO HWA [SSH]  OSK EQUITY HOLDINGS SDN. BHD. [SSH]  MR CHAN HUA ENG [DIR/CEO]  EMPLOYEES PROVIDENT FUND BOARD [SSH]  LING LEE CHUON @ JAMES LING CHUNG [DIR/CEO]  MR CHOW ZEE NENG [DIR/CEO]  MR LIM PAK HONG [SSH]  EMPLOYEES PROVIDENT FUND BOARD [SSH]	30 64 64 -200 11,396 315 315 5,612 -105 38 120 270 45 -684 -128,036 50 75 300 3,000 6,941 9,000	100,775 100,775 107,693 11,396 128,584 128,121 974 37,806 37,912 37,874 37,755 105,166 2,974 103,442 301,394 301,319 2,994,710 2,994,710 2,994,768	56.22 56.24 65.22 0.344 5.762 5.752 6.88 7.26 9.883 9.875 15.44 15.44 15.34
3 Jan 2022 - 04 Jan 2022 3 Jan 2022 - 04 Jan 2022 0 Dec 2021 - 31 Dec 2021 0 Dec 2021 - 31 Dec 2021 0 Dec 2021 - 31 Dec 2021 1 Dec 2021 - 03 Jan 2022 1 Dec 2021 - 03 Jan 2022 1 Jan 2022 - 07 Jan 2022 2 Jan 2022 - 07 Jan 2022 2 Jan 2022 - 07 Jan 2022 2 Jan 2022 - 07 Jan 2022 1 Dec 2021 - 31 Dec 2021 0 Dec 2021 - 30 Dec 2021 0 Dec 2021 - 30 Dec 2021 1 Dec 2021 - 30 Dec 2021 1 Dec 2021 - 30 Dec 2021 2 Dec 2021 - 30 Dec 2021 2 Dec 2021 - 30 Dec 2021 2 Jan 2022 - 05 Jan 2022 2 Jan 2022 - 05 Jan 2022 3 Jan 2022 - 05 Jan 2022 4 Jan 2022 - 05 Jan 2022 1 Dec 2021 - 30 Dec 2021 2 Dec 2021 - 30 Dec 2021 2 Dec 2021 - 30 Dec 2021 2 Dec 2021 - 31 Dec 2021 2 Dec 2021 - 30 Dec 2021 2 Dec 2021 - 31 Dec 2021 3 Dec 2021 - 30 Dec 2021	NYLEX NYLEX NYLEX OCK OIB OSKVI P&O PADINI PADINI PADINI PADINI PADINI PARLO PASUKGB PAVREIT PAVREIT PBBANK PBBANK	DATO'SIEW KA WEI [DIR/CEO]  DATO'SIEW KA WEI [DIR/CEO]  DATO'SIEW KA WEI [DIR/CEO]  DATO'SIEW KA WEI [SSH]  LEMBAGA TABUNG ANGKATAN TENTERA [SSH]  LOW PING KUN [DIR/CEO]  TAN SRI ONG LEONG HUAT @ WONG JOO HWA [SSH]  OSK EQUITY HOLDINGS SDN. BHD. [SSH]  MR CHAN HUA ENG [DIR/CEO]  EMPLOYEES PROVIDENT FUND BOARD [SSH]  LING LEE CHUON @ JAMES LING CHUNG [DIR/CEO]  MR CHOW ZEE NENG [DIR/CEO]  MR LIM PAK HONG [SSH]  EMPLOYEES PROVIDENT FUND BOARD [SSH]	30 64 64 -200 11,396 315 5,612 -105 38 120 270 45 -684 -128,036 50 75 300 3,000 6,941	100,775 100,775 107,693 11,396 128,584 128,121 974 37,806 37,912 37,874 37,755 105,166 2,974 103,442 301,444 301,394 301,319 2,994,710 2,991,710	56.22 56.24 65.22 0.344 5.762 5.752 6.88 9.88 9.87 15.44 15.34 15.34 15.34
3 Jan 2022 - 04 Jan 2022 3 Jan 2022 - 04 Jan 2022 0 Dec 2021 - 31 Dec 2021 0 Dec 2021 - 31 Dec 2021 1 Dec 2021 - 31 Dec 2021 1 Dec 2021 - 03 Jan 2022 7 Jan 2022 - 05 Jan 2022 7 Jan 2022 - 07 Jan 2022 2 Jan 2022 - 07 Jan 2022 2 Jan 2022 - 07 Jan 2022 3 Jan 2022 - 07 Jan 2022 1 Dec 2021 - 31 Dec 2021 0 Dec 2021 - 31 Dec 2021 0 Dec 2021 - 30 Dec 2021 1 Dec 2021 - 30 Dec 2021 1 Dec 2021 - 30 Dec 2021 2 Dec 2021 - 30 Dec 2021 2 Dec 2021 - 30 Dec 2021 3 Jan 2022 - 05 Jan 2022 3 Jan 2022 - 05 Jan 2022 3 Jan 2022 - 03 Jan 2022 3 Jan 2022 - 03 Jan 2022 3 Dec 2021 - 30 Dec 2021 3 Dec 2021 - 30 Dec 2021 2 Dec 2021 - 30 Dec 2021 3 Dec 2021 - 30 Dec 2021 4 Jan 2022 - 04 Jan 2022 Dec 2021 - 31 Dec 2021 5 Dec 2021 - 31 Dec 2021 6 Dec 2021 - 31 Dec 2021 6 Dec 2021 - 30 Dec 2021 7 Dec 2021 - 30 Dec 2021	NYLEX NYLEX NYLEX OCK OIB OSKVI OSKVI PADINI PADINI PADINI PADINI PANSAR-PA PARLO PASUKGB PAVREIT PAVREIT PBBANK PBBANK PBBANK	DATO'SIEW KA WEI [DIR/CEO]  DATO'SIEW KA WEI [DIR/CEO]  DATO'SIEW KA WEI [DIR/CEO]  DATO'SIEW KA WEI [SSH]  LEMBAGA TABUNG ANGKATAN TENTERA [SSH]  LOW PING KUN [DIR/CEO]  TAN SRI ONG LEONG HUAT @ WONG JOO HWA [SSH]  OSK EQUITY HOLDINGS SDN. BHD. [SSH]  MR CHAN HUA ENG [DIR/CEO]  EMPLOYEES PROVIDENT FUND BOARD [SSH]  LING LEE CHUON @ JAMES LING CHUNG [DIR/CEO]  MR CHOW ZEE NENG [DIR/CEO]  MR LIM PAK HONG [SSH]  EMPLOYEES PROVIDENT FUND BOARD [SSH]	30 64 64 -200 11,396 315 315 5,612 -105 38 120 270 45 -684 -128,036 50 75 300 3,000 6,941 9,000 4,000	100,775 100,775 107,693 11,396 128,584 128,121 974 37,806 37,912 37,874 37,755 105,166 2,974 103,442 301,344 301,319 2,994,710 2,994,710 2,994,768 2,975,768	56.22 56.27 10.2 7.355 65.45 65.45 5.762 5.762 5.753 45.85 9.883 9.874 15.45 15.
3 Jan 2022 - 04 Jan 2022 3 Jan 2022 - 04 Jan 2022 0 Dec 2021 - 31 Dec 2021 0 Dec 2021 - 31 Dec 2021 0 Dec 2021 - 31 Dec 2021 5 Jan 2022 - 05 Jan 2022 8 Jan 2022 - 05 Jan 2022 10 Dec 2021 - 03 Jan 2022 7 Jan 2022 - 07 Jan 2022 8 Jan 2022 - 07 Jan 2022 8 Jan 2022 - 07 Jan 2022 10 Dec 2021 - 30 Dec 2021 10 Dec 2021 - 30 Dec 2021 10 Dec 2021 - 30 Dec 2021 11 Dec 2021 - 30 Dec 2021 12 Dec 2021 - 31 Dec 2021 14 Jan 2022 - 05 Jan 2022 15 Jan 2022 - 05 Jan 2022 16 Jan 2022 - 05 Jan 2022 17 Jan 2022 - 07 Jan 2022 18 Jan 2022 - 08 Jan 2022 19 Jan 2022 - 09 Jan 2022 19 Jan 2022 - 09 Jan 2022 19 Dec 2021 - 30 Dec 2021 19 Dec 2021 - 30 Dec 2021 19 Dec 2021 - 31 Dec 2021 19 Dec 2021 - 30 Dec 2021	NYLEX NYLEX NYLEX OCK OIB OSKVI OSKVI P&O PADINI PADINI PADINI PADINI PADINI PADINI PADINI PADINI PARLO PASUKGB PAVREIT PAVREIT PBBANK PBBANK PBBANK PCHEM PCHEM	DATO'SIEW KA WEI [DIR/CEO]  DATO'SIEW KA WEI [DIR/CEO]  DATO'SIEW KA WEI [DIR/CEO]  DATO'SIEW KA WEI [DIR/CEO]  DATO'SIEW KA WEI [SSH]  LEMBAGA TABUNG ANGKATAN TENTERA [SSH]  LOW PING KUN [DIR/CEO]  TAN SRI ONG LEONG HUAT @ WONG JOO HWA [SSH]  OSK EQUITY HOLDINGS SDN. BHD. [SSH]  MR CHAN HUA ENG [DIR/CEO]  EMPLOYEES PROVIDENT FUND BOARD [SSH]  LING LEE CHUON @ JAMES LING CHUNG [DIR/CEO]  MR CHOW ZEE NENG [DIR/CEO]  MR LIM PAK HONG [SSH]  EMPLOYEES PROVIDENT FUND BOARD [SSH]	30 64 64 -200 11,396 315 5,612 -105 38 120 270 45 -684 -128,036 50 75 300 3,000 6,941 9,000 4,000 261 1,769 1,700	100,775 100,775 107,693 11,396 128,584 128,121 974 37,806 37,912 37,874 37,755 105,166 2,974 103,442 301,444 301,394 301,319 2,994,710 2,994,710 2,994,768 2,975,768 543,245 542,984 541,215	56.22 56.22 7.359 65.49 65.22 0.344 5.766 5.755 5.739 45.89 9.887 9.887 15.44 15.44 15.33 6.799 6.781 6.769 6.781 6.761 6.
3 Jan 2022 - 04 Jan 2022 3 Jan 2022 - 04 Jan 2022 0 Dec 2021 - 31 Dec 2021 0 Dec 2021 - 31 Dec 2021 1 Dec 2021 - 32 Jan 2022 7 Jan 2022 - 07 Jan 2022 8 Jan 2022 - 03 Jan 2022 7 Jan 2022 - 03 Jan 2022 1 Dec 2021 - 31 Dec 2021 1 Dec 2021 - 30 Dec 2021 1 Dec 2021 - 30 Dec 2021 2 Dec 2021 - 31 Dec 2021 2 Dec 2021 - 31 Dec 2021 3 Jan 2022 - 05 Jan 2022 3 Jan 2022 - 05 Jan 2022 3 Jan 2022 - 20 Dec 2021 2 Dec 2021 - 31 Dec 2021 3 Jan 2022 - 05 Jan 2022 3 Dec 2021 - 31 Dec 2021 2 Dec 2021 - 30 Dec 2021 3 Jan 2022 - 04 Jan 2022 1 Dec 2021 - 30 Dec 2021 2 Dec 2021 - 30 Dec 2021 3 Jan 2022 - 04 Jan 2022 1 Dec 2021 - 30 Dec 2021 3 Jan 2022 - 04 Jan 2022 1 Dec 2021 - 30 Dec 2021 3 Jan 2022 - 04 Jan 2022 1 Dec 2021 - 30 Dec 2021 3 Jan 2022 - 04 Jan 2022 1 Dec 2021 - 30 Dec 2021 3 Jan 2022 - 04 Jan 2022	NYLEX NYLEX NYLEX OCK OIB OSKVI OSKVI P&O PADINI PADINI PADINI PADINI PADINI PALINI PALINI PARLO PASUKGB PAVREIT PAVREIT PABANK PBBANK PBBANK PBBANK PCHEM	DATO'SIEW KA WEI [DIR/CEO]  DATO'SIEW KA WEI [DIR/CEO]  DATO'SIEW KA WEI [DIR/CEO]  DATO'SIEW KA WEI [DIR/CEO]  DATO'SIEW KA WEI [SSH]  LEMBAGA TABUNG ANGKATAN TENTERA [SSH]  LOW PING KUN [DIR/CEO]  TAN SRI ONG LEONG HUAT @ WONG JOO HWA [SSH]  OSK EQUITY HOLDINGS SDN. BHD. [SSH]  EMPLOYEES PROVIDENT FUND BOARD [SSH]  LING LEE CHUON @ JAMES LING CHUNG [DIR/CEO]  MR CHOW ZEE NENG [DIR/CEO]  MR LIM PAK HONG [SSH]  EMPLOYEES PROVIDENT FUND BOARD [SSH]	30 64 64 -200 11,396 315 5,612 -105 38 120 270 45 -684 -128,036 50 75 300 3,000 6,941 9,000 4,000 261 1,769	100,775 100,775 107,693 11,396 128,584 128,121 974 37,806 37,912 37,874 37,755 105,166 2,974 103,442 301,444 301,394 301,319 2,994,710 2,994,710 2,994,768 2,975,768 543,245 542,984	56.22 56.22 7.359 65.49 65.22 0.344 5.766 5.755 5.739 45.89 9.887 9.887 15.44 15.44 15.33 6.799 6.781 6.769 6.781 6.761 6.
3 Jan 2022 - 04 Jan 2022 3 Jan 2022 - 04 Jan 2022 0 Dec 2021 - 31 Dec 2021 0 Dec 2021 - 31 Dec 2021 5 Jan 2022 - 05 Jan 2022 3 May 2021 - 28 May 2021 1 Dec 2021 - 03 Jan 2022 1 Dec 2021 - 03 Jan 2022 7 Jan 2022 - 07 Jan 2022 3 Jan 2022 - 07 Jan 2022 3 Jan 2022 - 03 Jan 2022 1 Dec 2021 - 31 Dec 2021 0 Dec 2021 - 31 Dec 2021 0 Dec 2021 - 31 Dec 2021 1 Dec 2021 - 30 Dec 2021 1 Dec 2021 - 30 Dec 2021 2 Jan 2022 - 05 Jan 2022 2 Jan 2022 - 05 Jan 2022 3 Jan 2022 - 05 Jan 2022 1 Dec 2021 - 30 Dec 2021 2 Dec 2021 - 30 Dec 2021 2 Dec 2021 - 30 Dec 2021 2 Dec 2021 - 31 Dec 2021 2 Dec 2021 - 30 Dec 2021 3 Dec 2021 - 30 Dec 2021 3 Dec 2021 - 30 Dec 2021 4 Jan 2022 - 04 Jan 2022 1 Dec 2021 - 30 Dec 2021 2 Dec 2021 - 30 Dec 2021 3 Dec 2021 - 30 Dec 2021 4 Jan 2022 - 04 Jan 2022 1 Dec 2021 - 30 Dec 2021 3 Dec 2021 - 30 Dec 2021 4 Jan 2022 - 04 Jan 2022 1 Dec 2021 - 30 Dec 2021 3 Dec 2021 - 30 Dec 2021 4 Jan 2022 - 04 Jan 2022	NYLEX NYLEX NYLEX OCK OIB OSKVI P&O PADINI PADINI PADINI PADINI PANSAR-PA PARLO PASVREIT PAVREIT PBBANK PBBANK PCHEM PCHEM PCHEM	DATO' SIEW KA WEI [DIR/CEO]  LEMBAGA TABUNG ANGKATAN TENTERA [SSH]  LOW PING KUN [DIR/CEO]  TAN SRI ONG LEONG HUAT @ WONG JOO HWA [SSH]  OSK EQUITY HOLDINGS SDN. BHD. [SSH]  MR CHAN HUA ENG [DIR/CEO]  EMPLOYEES PROVIDENT FUND BOARD [SSH]  EMPLOYEES PROVIDENT FUND BOARD ("EPP BOARD") [SSH]	30 64 64 -200 11,396 315 315 38 120 270 45 -684 -128,036 50 75 300 3,000 6,941 9,000 4,000 261 1,769 1,700 3,549	100,775 100,775 107,693 11,396 128,584 128,121 974 37,806 37,912 37,874 37,755 105,166 2,974 103,442 301,444 301,394 301,319 2,994,710 2,994,710 2,994,768 2,975,768 543,245 542,984 541,215 539,515	56.22 56.20 10.21 7.355 65.44 65.22 0.344 5.746 5.755 5.733 45.81 0.68 7.26 9.883 9.887 15.42 15.44 15.34 15.34 15.34 6.79 6.79 6.78 6.79 6.78 6.79 6.79 6.78 6.79
3 Jan 2022 - 04 Jan 2022 3 Jan 2022 - 04 Jan 2022 3 Jan 2022 - 04 Jan 2022 0 Dec 2021 - 31 Dec 2021 0 Dec 2021 - 31 Dec 2021 1 Dec 2021 - 03 Jan 2022 1 Dec 2021 - 03 Jan 2022 1 Dec 2021 - 03 Jan 2022 2 Jan 2022 - 07 Jan 2022 3 Jan 2022 - 07 Jan 2022 3 Jan 2022 - 07 Jan 2022 1 Dec 2021 - 31 Dec 2021 0 Dec 2021 - 31 Dec 2021 0 Dec 2021 - 30 Dec 2021 1 Dec 2021 - 30 Dec 2021 1 Dec 2021 - 30 Dec 2021 2 Jan 2022 - 05 Jan 2022 2 Jan 2022 - 05 Jan 2022 3 Jan 2022 - 05 Jan 2022 4 Jan 2022 - 05 Jan 2022 3 Jan 2022 - 05 Jan 2022 3 Jan 2022 - 05 Jan 2022 4 Jan 2022 - 05 Jan 2022 4 Jan 2022 - 05 Jan 2022 1 Dec 2021 - 30 Dec 2021 2 Dec 2021 - 30 Dec 2021 2 Dec 2021 - 30 Dec 2021 4 Jan 2022 - 04 Jan 2022 1 Dec 2021 - 30 Dec 2021 2 Dec 2021 - 30 Dec 2021 2 Dec 2021 - 31 Dec 2021 3 Dec 2021 - 31 Dec 2021 4 Jan 2022 - 04 Jan 2022 1 Dec 2021 - 30 Dec 2021 2 Dec 2021 - 31 Dec 2021 3 Dec 2021 - 31 Dec 2021	NYLEX NYLEX NYLEX OCK OIB OSKVI OSKVI PRO PADINI PADINI PADINI PADINI PADINI PANENT PARLO PASUKGB PAVREIT PAVREIT PBBANK PBBANK PCHEM	DATO'SIEW KA WEI [DIR/CEO]  DATO'SIEW KA WEI [DIR/CEO]  DATO'SIEW KA WEI [DIR/CEO]  DATO'SIEW KA WEI [DIR/CEO]  DATO'SIEW KA WEI [SSH]  LEMBAGA TABUNG ANGKATAN TENTERA [SSH]  LOW PING KUN [DIR/CEO]  TAN SRI ONG LEONG HUAT @ WONG JOO HWA [SSH]  OSK EQUITY HOLDINGS SDN. BHD. [SSH]  MR CHAN HUA ENG [DIR/CEO]  EMPLOYEES PROVIDENT FUND BOARD [SSH]  INIG LEE CHUON @ JAMES LING CHUNG [DIR/CEO]  MR CHAN HOW ZEE NENG [DIR/CEO]  MR LIM PAK HONG [SSH]  EMPLOYEES PROVIDENT FUND BOARD ("EPF BOARD") [SSH]	30 64 64 -200 11,396 315 315 38 120 270 45 -684 -128,036 50 75 300 3,000 6,941 9,000 4,000 261 1,769 1,770 3,549 3,700 250 250	100,775 100,775 107,693 11,396 128,584 128,121 974 37,806 37,912 37,874 37,755 105,166 2,974 103,442 301,394 301,319 2,994,710 2,994,710 2,994,768 2,975,768 543,245 542,984 541,215 533,9515 533,966 99,421 99,282	56.22 56.20 10.2 7.355 65.42 65.42 5.766 5.752 5.753 45.88 9.887 9.883 9.887 15.42 15.43 15.44 15.44 16.76 6.78 6.78 6.74 6.
3 Jan 2022 - 04 Jan 2022 3 Jan 2022 - 04 Jan 2022 3 Jan 2022 - 04 Jan 2022 0 Dec 2021 - 31 Dec 2021 0 Dec 2021 - 31 Dec 2021 1 Dec 2021 - 03 Jan 2022 3 May 2021 - 03 Jan 2022 1 Jan 2022 - 05 Jan 2022 2 Jan 2022 - 03 Jan 2022 1 Dec 2021 - 31 Dec 2021 0 Dec 2021 - 30 Dec 2021 0 Dec 2021 - 30 Dec 2021 1 Dec 2021 - 30 Dec 2021 2 Jan 2022 - 05 Jan 2022 3 Jan 2022 - 05 Jan 2022 4 Jan 2022 - 05 Jan 2022 1 Dec 2021 - 30 Dec 2021 2 Dec 2021 - 30 Dec 2021 2 Dec 2021 - 30 Dec 2021 3 Dec 2021 - 30 Dec 2021 4 Jan 2022 - 04 Jan 2022 1 Dec 2021 - 30 Dec 2021 2 Dec 2021 - 31 Dec 2021 2 Dec 2021 - 31 Dec 2021 3 Dec 2021 - 31 Dec 2021 3 Dec 2021 - 30 Dec 2021	NYLEX NYLEX NYLEX OCK OIB OSKVI OSKVI PADINI PADINI PADINI PADINI PADINI PADINI PANSAR-PA PARLO PASUKGB PAVREIT PAVREIT PBBANK PBBANK PBBANK PCHEM	DATO'SIEW KA WEI [DIR/CEO]  DATO'SIEW KA WEI [DIR/CEO]  DATO'SIEW KA WEI [DIR/CEO]  DATO'SIEW KA WEI [DIR/CEO]  DATO'SIEW KA WEI [SSH]  LEMBAGA TABUNG ANGKATAN TENTERA [SSH]  LOW PING KUN [DIR/CEO]  TAN SRI ONG LEONG HUAT @ WONG JOO HWA [SSH]  OSK EQUITY HOLDINGS SDN. BHD. [SSH]  MR CHAN HUA ENG [DIR/CEO]  EMPLOYEES PROVIDENT FUND BOARD [SSH]  INIG LEE CHUON @ JAMES LING CHUNG [DIR/CEO]  MR CHAN HONG [SSH]  EMPLOYEES PROVIDENT FUND BOARD ("EPF BOARD") [SSH]	30 64 64 -200 11,396 315 315 5,612 -105 38 120 270 45 -684 -128,036 50 75 300 3,000 6,941 9,000 4,000 261 1,769 1,769 1,700 3,549 3,700 250 250 864	100,775 100,775 107,693 11,396 128,584 128,121 974 37,876 37,912 37,874 37,755 105,166 2,974 103,442 301,344 301,319 2,994,710 2,994,710 2,994,768 2,975,768 543,245 542,984 541,215 539,515 535,966 99,421 99,282 42,094	56.22 56.20 10.2 56.20 10.2 56.20 10.2 56.20 10.2 56.20 10.2 56.20 10.2 56.20 10.2 56.20 10.2 56.20 10.2 56.20 10.2 56.20 10.3
3 Jan 2022 - 04 Jan 2022 3 Jan 2022 - 04 Jan 2022 3 Jan 2022 - 04 Jan 2022 0 Dec 2021 - 31 Dec 2021 0 Dec 2021 - 31 Dec 2021 1 Dec 2021 - 03 Jan 2022 3 May 2021 - 28 May 2021 1 Dec 2021 - 03 Jan 2022 2 Jan 2022 - 07 Jan 2022 3 Jan 2022 - 07 Jan 2022 3 Jan 2022 - 07 Jan 2022 3 Jan 2022 - 07 Jan 2022 1 Dec 2021 - 31 Dec 2021 0 Dec 2021 - 30 Dec 2021 0 Dec 2021 - 30 Dec 2021 1 Dec 2021 - 30 Dec 2021 1 Dec 2021 - 30 Dec 2021 2 Dec 2021 - 30 Dec 2021 2 Dec 2021 - 30 Dec 2021 3 Jan 2022 - 05 Jan 2022 4 Jan 2022 - 05 Jan 2022 2 Dec 2021 - 30 Dec 2021 3 Jan 2022 - 03 Jan 2022 0 Dec 2021 - 30 Dec 2021 1 Dec 2021 - 30 Dec 2021 2 Dec 2021 - 30 Dec 2021 3 Dec 2021 - 30 Dec 2021 1 Dec 2021 - 31 Dec 2021 2 Dec 2021 - 30 Dec 2021 3 Dec 2021 - 30 Dec 2021 3 Dec 2021 - 30 Dec 2021 4 Jan 2022 - 04 Jan 2022 1 Dec 2021 - 30 Dec 2021 2 Dec 2021 - 30 Dec 2021 3 Jan 2022 - 05 Jan 2022	NYLEX NYLEX NYLEX OCK OIB OSKVI OSKVI PRO PADINI PADINI PADINI PADINI PADINI PANENT PARLO PASUKGB PAVREIT PAVREIT PBBANK PBBANK PCHEM	DATO'SIEW KA WEI [DIR/CEO]  DATO'SIEW KA WEI [DIR/CEO]  DATO'SIEW KA WEI [DIR/CEO]  DATO'SIEW KA WEI [DIR/CEO]  DATO'SIEW KA WEI [SSH]  LEMBAGA TABUNG ANGKATAN TENTERA [SSH]  LOW PING KUN [DIR/CEO]  TAN SRI ONG LEONG HUAT @ WONG JOO HWA [SSH]  OSK EQUITY HOLDINGS SDN. BHD. [SSH]  MR CHAN HUA ENG [DIR/CEO]  EMPLOYEES PROVIDENT FUND BOARD [SSH]  INIG LEE CHUON @ JAMES LING CHUNG [DIR/CEO]  MR CHAN HOW ZEE NENG [DIR/CEO]  MR LIM PAK HONG [SSH]  EMPLOYEES PROVIDENT FUND BOARD ("EPF BOARD") [SSH]	30 64 64 -200 11,396 315 315 38 120 270 45 -684 -128,036 50 75 300 3,000 6,941 9,000 4,000 261 1,769 1,770 3,549 3,700 250 250	100,775 100,775 107,693 11,396 128,584 128,121 974 37,806 37,912 37,874 37,755 105,166 2,974 103,442 301,394 301,319 2,994,710 2,994,710 2,994,768 2,975,768 543,245 542,984 541,215 533,9515 533,966 99,421 99,282	56.22 56.20 10.2 56.20 10.2 56.20 10.2 56.20 10.2 56.20 10.3
3 Jan 2022 - 04 Jan 2022 3 Jan 2022 - 04 Jan 2022 0 Dec 2021 - 31 Dec 2021 0 Dec 2021 - 31 Dec 2021 1 Dec 2021 - 32 Jan 2022 7 Jan 2022 - 07 Jan 2022 8 Jan 2022 - 03 Jan 2022 1 Dec 2021 - 31 Dec 2021 1 Dec 2021 - 31 Dec 2021 1 Dec 2021 - 30 Dec 2021 1 Dec 2021 - 30 Dec 2021 2 Dec 2021 - 31 Dec 2021 2 Jan 2022 - 05 Jan 2022 3 Jan 2022 - 05 Jan 2022 2 Jan 2022 - 05 Jan 2022 2 Jan 2022 - 05 Jan 2022 3 Jan 2022 - 04 Jan 2022 1 Dec 2021 - 30 Dec 2021 2 Dec 2021 - 30 Dec 2021 2 Dec 2021 - 30 Dec 2021 3 Jan 2022 - 04 Jan 2022 1 Dec 2021 - 30 Dec 2021 2 Dec 2021 - 30 Dec 2021 3 Jan 2022 - 04 Jan 2022 1 Dec 2021 - 30 Dec 2021 3 Jan 2022 - 05 Jan 2022	NYLEX NYLEX NYLEX OCK OIB OSKVI OSKVI P&O PADINI PADINI PADINI PADINI PADINI PADINI PADINI PADINI PADINI PARIO PASAR-PA PARLO PASUKGB PAVREIT PBBANK PBBANK PBBANK PCHEM	DATO'SIEW KA WEI [DIR/CEO]  DATO'SIEW KA WEI [DIR/CEO]  DATO'SIEW KA WEI [DIR/CEO]  DATO'SIEW KA WEI [DIR/CEO]  LEMBAGA TABUNG ANGKATAN TENTERA [SSH]  LOW PING KUN [DIR/CEO]  TAN SRI ONG LEONG HUAT @ WONG JOO HWA [SSH]  OSK EQUITY HOLDINGS SDN. BHD. [SSH]  MR CHAN HUA ENG [DIR/CEO]  EMPLOYEES PROVIDENT FUND BOARD [SSH]  EMPLOYEES PROVIDENT FUND BOARD ("EPF BOARD") [SSH]  EMPLOYEES PROVIDENT FUND BOARD [SSH]	30 64 64 -200 11,396 315 315 315 5,612 -105 38 120 270 45 -684 -128,036 50 75 300 3,000 6,941 9,000 4,000 261 1,769 1,700 3,549 3,700 250 250 864 -93 210 300	100,775 100,775 107,693 11,396 128,584 128,121 974 37,806 37,912 37,874 37,755 105,166 2,974 103,442 301,344 301,319 2,994,710 2,994,710 2,994,768 543,245 542,984 541,215 535,516 535,516 994,21 99,82 42,094 41,230 41,322 113,967	56.22 56.20 10.2: 7.355 65.45 65.22 65.22 65.23 45.83 6.88 7.26 9.883 9.883 15.44 15.33 6.79 6.78 6.76 6.74 6.75 6.76
3 Jan 2022 - 04 Jan 2022 3 Jan 2022 - 04 Jan 2022 0 Dec 2021 - 31 Dec 2021 0 Dec 2021 - 31 Dec 2021 1 Dec 2021 - 32 Jan 2022 1 Dec 2021 - 32 Jan 2022 1 Dec 2021 - 32 Jan 2022 1 Dec 2021 - 33 Jan 2022 7 Jan 2022 - 07 Jan 2022 3 Jan 2022 - 03 Jan 2022 1 Dec 2021 - 31 Dec 2021 2 Jan 2022 - 05 Jan 2022 3 Jan 2022 - 04 Jan 2022 1 Dec 2021 - 30 Dec 2021 2 Dec 2021 - 30 Dec 2021 2 Dec 2021 - 30 Dec 2021 2 Dec 2021 - 30 Dec 2021 3 Jan 2022 - 04 Jan 2022 1 Dec 2021 - 30 Dec 2021 2 Dec 2021 - 30 Dec 2021 3 Jan 2022 - 04 Jan 2022 1 Dec 2021 - 30 Dec 2021 3 Jan 2022 - 05 Jan 2022	NYLEX NYLEX NYLEX OCK OIB OSKVI OSKVI P&O PADINI PADINI PADINI PADINI PADINI PASSAR-PA PARLO PASSAR-PA PARLO PASSAR-PA PASUKGB PAVREIT PAVREIT PAVREIT PAVREIT PAVREIT PEBBANK PEBBANK PCHEM PCH	DATO'SIEW KA WEI [DIR/CEO]  DATO'SIEW KA WEI [DIR/CEO]  DATO'SIEW KA WEI [DIR/CEO]  DATO'SIEW KA WEI [DIR/CEO]  LEMBAGA TABUNG ANGKATAN TENTERA [SSH]  LOW PING KUN [DIR/CEO]  TAN SRI ONG LEONG HUAT @ WONG JOO HWA [SSH]  OSK EQUITY HOLDINGS SDN. BHD. [SSH]  MR CHAN HUA ENG [DIR/CEO]  EMPLOYEES PROVIDENT FUND BOARD [SSH]  EMPLOYEES PROVIDENT FUND BOARD ("EPF BOARD") [SSH]  EMPLOYEES PROVIDENT FUND BOARD [SSH]  EMPLOYEES PROVIDENT FUND BOARD ("EPF BOARD") [SSH]  EMPLOYEES PROVIDENT FUND BOARD [SSH]	30 64 64 -200 11,396 315 315 38 120 270 45 -105 38 120 270 45 -684 -128,036 50 75 300 3,000 6,941 9,000 4,000 261 1,769 1,700 3,549 3,700 250 250 250 264 -93 210 300 120	100,775 100,775 107,693 11,396 128,584 128,121 974 37,806 37,912 37,874 37,755 105,166 2,974 103,442 301,444 301,394 301,319 2,994,710 2,994,710 2,994,710 2,994,715 532,515 532,515 535,515 535,515 535,516 99,421 99,421 99,421 99,421 41,230 41,230 41,322 113,667	56.22 56.20 10.21 7.355 65.42 0.344 5.762 5.762 5.762 5.762 5.762 5.762 6.881 9.882 9.875 15.43 15.44 15.33 6.793 6.785 6.746 6.
3 Jan 2022 - 04 Jan 2022 3 Jan 2022 - 04 Jan 2022 3 Jan 2022 - 04 Jan 2022 0 Dec 2021 - 31 Dec 2021 5 Jan 2022 - 05 Jan 2022 3 May 2021 - 28 May 2021 1 Dec 2021 - 03 Jan 2022 1 Dec 2021 - 31 Dec 2021 1 Dec 2021 - 31 Dec 2021 2 Jan 2022 - 05 Jan 2022 3 Jan 2022 - 07 Jan 2022 3 Jan 2022 - 03 Jan 2022 1 Dec 2021 - 31 Dec 2021 2 Dec 2021 - 31 Dec 2021 2 Dec 2021 - 31 Dec 2021 2 Dec 2021 - 30 Dec 2021 3 Jan 2022 - 05 Jan 2022 3 Jan 2022 - 05 Jan 2022 4 Jan 2022 - 05 Jan 2022 3 Jan 2022 - 05 Jan 2022 3 Jan 2022 - 05 Jan 2022 4 Jan 2022 - 05 Jan 2022 3 Jan 2022 - 05 Jan 2022 3 Jan 2022 - 04 Jan 2022 1 Dec 2021 - 30 Dec 2021 4 Jan 2022 - 04 Jan 2022 1 Dec 2021 - 30 Dec 2021 4 Jan 2022 - 04 Jan 2022 1 Dec 2021 - 30 Dec 2021 4 Jan 2022 - 04 Jan 2022 1 Dec 2021 - 30 Dec 2021 4 Jan 2022 - 05 Jan 2022 3 Jan 2022 - 05 Jan 2022	NYLEX NYLEX NYLEX OCK OIB OSKVI OSKVI P&O PADINI PADINI PADINI PADINI PADINI PADINI PADINI PADINI PADINI PARIO PASAR-PA PARLO PASUKGB PAVREIT PBBANK PBBANK PBBANK PCHEM	DATO'SIEW KA WEI [DIR/CEO]  DATO'SIEW KA WEI [DIR/CEO]  DATO'SIEW KA WEI [DIR/CEO]  DATO'SIEW KA WEI [DIR/CEO]  LEMBAGA TABUNG ANGKATAN TENTERA [SSH]  LOW PING KUN [DIR/CEO]  TAN SRI ONG LEONG HUAT @ WONG JOO HWA [SSH]  OSK EQUITY HOLDINGS SDN. BHD. [SSH]  MR CHAN HUA ENG [DIR/CEO]  EMPLOYEES PROVIDENT FUND BOARD [SSH]  EMPLOYEES PROVIDENT FUND BOARD ("EPF BOARD") [SSH]  EMPLOYEES PROVIDENT FUND BOARD [SSH]	30 64 64 -200 11,396 315 315 315 5,612 -105 38 120 270 45 -684 -128,036 50 75 300 3,000 6,941 9,000 4,000 261 1,769 1,700 3,549 3,700 250 250 864 -93 210 300	100,775 100,775 107,693 11,396 128,584 128,121 974 37,806 37,912 37,874 37,755 105,166 2,974 103,442 301,344 301,319 2,994,710 2,994,710 2,994,768 543,245 542,984 541,215 535,516 535,516 994,21 99,82 42,094 41,230 41,322 113,967	56.22 56.20 10.2 7.355 65.42 5.765 5.765 5.765 5.765 5.765 5.765 5.765 5.765 6.726 6.726 6.726 6.726 6.744 6.7 16.44 16.45 16.49
3 Jan 2022 - 03 Jan 2022 3 Jan 2022 - 04 Jan 2022 3 Jan 2022 - 04 Jan 2022 3 Jan 2022 - 04 Jan 2022 3 Jan 2022 - 05 Jan 2022 5 Jan 2022 - 05 Jan 2022 8 May 2021 - 31 Dec 2021 10 Dec 2021 - 32 May 2022 11 Dec 2021 - 33 Jan 2022 12 Jan 2022 - 07 Jan 2022 13 Jan 2022 - 07 Jan 2022 13 Jan 2022 - 07 Jan 2022 14 Jan 2022 - 07 Jan 2022 15 Dec 2021 - 31 Dec 2021 16 Dec 2021 - 30 Dec 2021 17 Dec 2021 - 30 Dec 2021 18 Dec 2021 - 30 Dec 2021 19 Dec 2021 - 30 Dec 2021 19 Dec 2021 - 31 Dec 2021 19 Dec 2021 - 31 Dec 2021 14 Jan 2022 - 05 Jan 2022 15 Jan 2022 - 05 Jan 2022 16 Dec 2021 - 30 Dec 2021 19 Dec 2021 - 30 Dec 2021 10 Dec 2021 - 30 Dec 2021 11 Dec 2021 - 31 Dec 2021 10 Dec 2021 - 31 Dec 2021 10 Dec 2021 - 31 Dec 2021 11 Dec 2021 - 31 Dec 2021 11 Dec 2021 - 31 Dec 2021	NYLEX NYLEX NYLEX NYLEX OCK OIB OSKVI OSKVI PRO PADINI PADINI PADINI PADINI PADINI PANSAR-PA PARLO PASUKGB PAVREIT PAVREIT PAVREIT PAVREIT PAREN PEBANK PEBANK PEBANK PCHEM PC	DATO'SIEW KA WEI [DIR/CEO]  LEMBAGA TABUNG ANGKATAN TENTERA [SSH]  LOW PING KUN [DIR/CEO]  TAN SRI ONG LEONG HUAT @ WONG JOO HWA [SSH]  OSK EQUITY HOLDINGS SDN. BHD. [SSH]  MR CHAN HUA ENG [DIR/CEO]  EMPLOYEES PROVIDENT FUND BOARD [SSH]  EMPLOYEES PROVIDENT FUND BOARD ("EPF BOARD") [SS	30 64 64 -200 11,396 315 315 38 120 270 45 -684 -128,036 50 75 300 3,000 6,941 9,000 4,000 261 1,769 1,700 3,549 3,700 250 250 864 -93 210 300 120 300 -3 3,064	100,775 100,775 107,693 11,396 128,584 128,121 974 37,806 37,912 37,874 37,755 105,166 2,974 103,442 301,344 301,319 2,994,710 2,994,710 2,994,768 543,245 542,984 541,215 539,515 535,966 99,421 99,282 42,094 41,320 41,322 113,967 113,667 113,547 276,833 276,836	9.883 9.882 9.879 15.43 15.41 15.38 15.33 6.791 6.765 6.744 6.7 16.48 5.909 5.788 5.801 11.47 11.44 11.43 13.99 13.99
3 Jan 2022 - 04 Jan 2022 3 Jan 2022 - 04 Jan 2022 0 Dec 2021 - 31 Dec 2021 0 Dec 2021 - 31 Dec 2021 1 Dec 2021 - 03 Jan 2022 1 May 2022 - 05 Jan 2022 1 Dec 2021 - 03 Jan 2022 1 Dec 2021 - 03 Jan 2022 2 Jan 2022 - 07 Jan 2022 3 Jan 2022 - 07 Jan 2022 3 Jan 2022 - 07 Jan 2022 1 Dec 2021 - 31 Dec 2021 0 Dec 2021 - 30 Dec 2021 1 Dec 2021 - 30 Dec 2021 1 Dec 2021 - 30 Dec 2021 2 Jan 2022 - 05 Jan 2022 3 Jan 2022 - 05 Jan 2022 4 Jan 2022 - 05 Jan 2022 1 Dec 2021 - 30 Dec 2021 2 Dec 2021 - 30 Dec 2021 2 Dec 2021 - 30 Dec 2021 3 Jan 2022 - 04 Jan 2022 1 Dec 2021 - 30 Dec 2021 2 Dec 2021 - 30 Dec 2021 3 Dec 2021 - 30 Dec 2021 3 Dec 2021 - 30 Dec 2021 3 Jan 2022 - 05 Jan 2022	NYLEX NYLEX NYLEX NYLEX OCK OIB OSKVI OSKVI PADINI PADINI PADINI PADINI PADINI PADINI PANSAR-PA PARLO PASUKGB PAVREIT PAVREIT PAVREIT PAVREIT PEBANK PBBANK PBBANK PCHEM	DATO'SIEW KA WEI [DIR/CEO]  LEMBAGA TABUNG ANGKATAN TENTERA [SSH]  LOW PING KUN [DIR/CEO]  TAN SRI ONG LEONG HUAT @ WONG JOO HWA [SSH]  OSK EQUITY HOLDINGS SDN. BHD. [SSH]  MR CHAN HUA ENG [DIR/CEO]  EMPLOYEES PROVIDENT FUND BOARD [SSH]  EMPLOYEES PROVIDENT FUND BOARD ("EPF BOARD") [SS	30 64 64 -200 11,396 315 315 337 315 38 120 270 45 -684 -128,036 50 75 300 3,000 6,941 9,000 4,000 261 1,769 1,769 1,700 3,549 3,700 250 250 864 -93 210 300 -3 3,064 -13	100,775 100,775 107,693 11,396 128,584 128,121 974 37,876 37,912 37,874 37,755 105,166 2,974 103,442 301,344 301,319 2,994,710 2,994,710 2,994,768 2,975,768 543,245 542,945 541,215 539,515 535,966 99,421 99,282 42,094 41,230 41,322 113,967 113,647 113,647 113,547 276,833 276,836 207,701	56.22 56.20 10.21 7.355 65.42 65.22 65.25 5.752 5.752 5.753 45.88 9.883 9.875 15.41 15.33 6.791 6.782 6.744 6.7 16.42 5.766 6.744 16.45 5.766 6.744 11.43 11.44 11.45 11.4
3 Jan 2022 - 04 Jan 2022 3 Jan 2022 - 04 Jan 2022 0 Dec 2021 - 31 Dec 2021 5 Jan 2022 - 05 Jan 2022 8 May 2021 - 28 May 2021 1 Dec 2021 - 03 Jan 2022 1 Dec 2021 - 03 Jan 2022 1 Dec 2021 - 03 Jan 2022 2 Jan 2022 - 05 Jan 2022 3 Jan 2022 - 07 Jan 2022 3 Jan 2022 - 07 Jan 2022 3 Jan 2022 - 07 Jan 2022 4 Jan 2022 - 07 Jan 2022 5 Jan 2022 - 07 Jan 2022 5 Jan 2022 - 07 Jan 2022 6 Jan 2022 - 07 Jan 2022 1 Dec 2021 - 30 Dec 2021 5 Dec 2021 - 30 Dec 2021 5 Dec 2021 - 30 Dec 2021 6 Dec 2021 - 30 Dec 2021 6 Dec 2021 - 30 Dec 2021 7 Dec 2021 - 30 Dec 2021 7 Dec 2021 - 30 Dec 2021 8 Dec 2021 - 31 Dec 2021 9 Dec 2021 - 31 Dec 2021 1 Dec 2021 - 31 Dec 2021	NYLEX NYLEX NYLEX NYLEX OCK OIB OSKVI OSKVI PRO PADINI PADINI PADINI PADINI PADINI PANSAR-PA PARLO PASUKGB PAVREIT PAVREIT PAVREIT PAVREIT PAREN PEBANK PEBANK PEBANK PCHEM PC	DATO'SIEW KA WEI [DIR/CEO]  LEMBAGA TABUNG ANGKATAN TENTERA [SSH]  LOW PING KUN [DIR/CEO]  TAN SRI ONG LEONG HUAT @ WONG JOO HWA [SSH]  OSK EQUITY HOLDINGS SDN. BHD. [SSH]  MR CHAN HUA ENG [DIR/CEO]  EMPLOYEES PROVIDENT FUND BOARD [SSH]  EMPLOYEES PROVIDENT FUND BOARD ("EPF BOARD") [SS	30 64 64 -200 11,396 315 315 38 120 270 45 -684 -128,036 50 75 300 3,000 6,941 9,000 4,000 261 1,769 1,700 3,549 3,700 250 250 864 -93 210 300 120 300 -3 3,064	100,775 100,775 107,693 11,396 128,584 128,121 974 37,806 37,912 37,874 37,755 105,166 2,974 103,442 301,344 301,319 2,994,710 2,994,710 2,994,768 543,245 542,984 541,215 539,515 535,966 99,421 99,282 42,094 41,320 41,322 113,967 113,667 113,547 276,833 276,836	56.22 56.20 10.21 7.355 65.42 65.42 5.762 5.752 5.753 45.88 9.887 9.887 9.883 9.887 15.43 15.44 15.33 6.791 6.786 6.786 6.786 6.786 6.786 6.786 6.786 11.44 11.43 11.44 11.43 11.44 11.43 11.44 11.43 11.44 11.43 11.44 11.43 11.44 11.43 11.44 11.43 11.44 11.43 11.44 11.44 11.43 11.44 11.43 11.44 11.43 11.44 11.43 11.44 11.44 11.43 11.44 11.45 11.44 11.45 11.44 11.45 11.44 11.45 11.44 11.45 11.46 11
3 Jan 2022 - 04 Jan 2022 3 Jan 2022 - 04 Jan 2022 3 Jan 2022 - 04 Jan 2022 3 Dec 2021 - 31 Dec 2021 3 Dec 2021 - 31 Dec 2021 3 Dec 2021 - 03 Jan 2022 3 Jan 2022 - 05 Jan 2022 3 Jan 2022 - 07 Jan 2022 3 Jan 2022 - 08 Jan 2022 4 Jan 2022 - 08 Jan 2022 1 Dec 2021 - 31 Dec 2021 3 Dec 2021 - 30 Dec 2021 4 Jan 2022 - 05 Jan 2022 4 Jan 2022 - 05 Jan 2022 3 Jan 2022 - 05 Jan 2022 4 Jan 2022 - 05 Jan 2022 4 Jan 2022 - 05 Jan 2022 4 Jan 2022 - 05 Jan 2022 5 Dec 2021 - 30 Dec 2021 5 Dec 2021 - 31 Dec 2021 5 Dec 2021 - 30 Dec 2021 5 Dec 2021 - 31 Dec 2021 6 Dec 2021 - 31 Dec 2021 6 Dec 2021 - 31 Dec 2021 7 Dec 2021 - 31 Dec 2021 7 Dec 2021 - 30 Dec 2021 8 Jan 2022 - 05 Jan 2022	NYLEX NYLEX NYLEX NYLEX OCK OIB OSKVI OSKVI PADINI PADINI PADINI PADINI PADINI PADINI PANSAR-PA PARLO PASUKGB PAVREIT PAVREIT PAREIT PAREIT PEBANK PBBANK PBBANK PCHEM P	DATO'SIEW KA WEI [DIR/CEO]  TAN SRI ONG LEONG HUAT @ WONG JOO HWA [SSH]  OSK EQUITY HOLDINGS SDN. BHD. [SSH]  MR CHAN HUA ENG [DIR/CEO]  EMPLOYEES PROVIDENT FUND BOARD [SSH]  EMPLOYEES PROVIDENT FUND BOARD ("EPF BOARD") [SSH]  EMPLOYEES PR	30 64 64 -200 11,396 315 315 5,612 -105 38 120 270 45 -684 -128,036 50 75 300 3,000 6,941 9,000 4,000 261 1,769 1,700 3,549 3,700 250 250 864 -93 210 300 -3 3,064 -13 3,46	100,775 100,775 100,775 107,693 11,396 128,584 128,121 974 37,806 37,912 37,874 37,755 105,166 2,974 103,442 301,344 301,319 2,994,710 2,994,710 2,994,768 543,245 542,984 541,215 535,966 99,421 99,282 42,094 41,230 41,322 113,967 113,667 113,667 113,667 113,667 276,833 276,836 207,701	56.22 56.20 10.2: 56.20 10.2: 7.355 65.42 65.22 65.22 65.23 65.42 5.766 5.753 45.88 9.883 9.883 9.875 15.43 15.44 15.38 6.79 6.78 6.78 6.78 6.78 16.44 16.42 16

Effective Change Date	Stock Name	Buyer/ Seller Name [Classification]	Bought / (Sold) ['000]	No. of Sha Trade	
			Total	Total	% Hel
04 Jan 2022 - 04 Jan 2022	PUC	KH LIM CAPITAL SDN BHD [SSH]	87,514	87,514	5.927
04 Jan 2022 - 04 Jan 2022	PUC	DATO' LIM KIM HAI [SSH]	87,514	87,514	5.927
22 Dec 2021 - 29 Dec 2021	PUC	ENCIK WAN HAZREEK PUTRA HUSSAIN YUSUF [DIR/CEO]	2,058	57,882	3.92
04 Jan 2022 - 04 Jan 2022	RHBBANK	EMPLOYEES PROVIDENT FUND BOARD [SSH]	-1,000	1,760,391	42.492
31 Dec 2021 - 31 Dec 2021	RHBBANK	EMPLOYEES PROVIDENT FUND BOARD [SSH]	163	1,761,391	42.516
30 Dec 2021 - 30 Dec 2021	RHBBANK	EMPLOYEES PROVIDENT FUND BOARD [SSH]	1,000	1,761,228	42.51
29 Dec 2021 - 29 Dec 2021	RHBBANK	EMPLOYEES PROVIDENT FUND BOARD [SSH]	628	1,760,228	42.48
03 Jan 2022 - 03 Jan 2022	SCGM	MISS LEE LIH CHYONG [DIR/CEO]	40	48,578	25.22
03 Jan 2022 - 03 Jan 2022	SCGM	MISS LEE LIH CHYONG [SSH]	40	48,578	25.22
03 Jan 2022 - 03 Jan 2022	SCGM	DATO' SRI LEE HOCK SENG [SSH]	40	48,578	25.22
03 Jan 2022 - 03 Jan 2022	SCGM	DATO' SRI LEE HOCK SENG [DIR/CEO]	40	48,578	25.22
05 Jan 2022 - 05 Jan 2022	SCIPACK	SAMARANG UCITS - SAMARANG ASIAN PROSPERITY [SSH]	0.6	17,211	5.257
31 Dec 2021 - 31 Dec 2021	SCIPACK	SAMARANG UCITS - SAMARANG ASIAN PROSPERITY [SSH]	5	17,211	5.257
				-	+
03 Jan 2022 - 03 Jan 2022	SEM	TAN SRI DATO' SERI VINCENT TAN CHEE YIOUN [SSH]	3	500,596	44.44
30 Dec 2021 - 31 Dec 2021	SEM	TAN SRI DATO' SERI VINCENT TAN CHEE YIOUN [SSH]	15	500,593	44.44
04 Jan 2022 - 04 Jan 2022	SIME	EMPLOYEES PROVIDENT FUND BOARD [SSH]	200	619,682	9.1
03 Jan 2022 - 03 Jan 2022	SIME	EMPLOYEES PROVIDENT FUND BOARD [SSH]	301	619,482	9.097
31 Dec 2021 - 31 Dec 2021	SIME	EMPLOYEES PROVIDENT FUND BOARD [SSH]	4,436	619,181	9.093
30 Dec 2021 - 30 Dec 2021	SIME	EMPLOYEES PROVIDENT FUND BOARD [SSH]	1,454	614,746	9.027
28 Dec 2021 - 29 Dec 2021	SIME	EMPLOYEES PROVIDENT FUND BOARD [SSH]	5,924	613,292	9.006
04 Jan 2022 - 04 Jan 2022	SKBSHUT	CHOU LEE SIN [DIR/CEO]	50,335	75,503	57.20
04 Jan 2022 - 04 Jan 2022	SKBSHUT	SIN KHENG LEE [DIR/CEO]	50,335	75,503	57.19
					_
04 Jan 2022 - 04 Jan 2022	SKBSHUT	SIN CHING SAN [DIR/CEO]	45,715	68,573	51.94
04 Jan 2022 - 04 Jan 2022	SKBSHUT	SIN KHENG LEE [SSH]	50,335	6,930	57.19
04 Jan 2022 - 04 Jan 2022	SKBSHUT	CHOU LEE SIN [SSH]	50,335	30	57.19
04 Jan 2022 - 04 Jan 2022	SKBSHUT	SIN CHING SAN [SSH]	45,715	30	51.94
06 Jan 2022 - 06 Jan 2022	SKPRES	KUMPULAN WANG PERSARAAN (DIPERBADANKAN) [SSH]	-200	147,011	9.409
04 Jan 2022 - 04 Jan 2022	SKPRES	KUMPULAN WANG PERSARAAN (DIPERBADANKAN) [SSH]	-363	147,211	9.422
					+
05 Jan 2022 - 05 Jan 2022	SMILE	DATO DR. WONG RUEN YUAN [DIR/CEO]	250	131,706	52.59
05 Jan 2022 - 05 Jan 2022	SMILE	DATO DR. WONG RUEN YUAN [SSH]	250	131,606	52.59
05 Jan 2022 - 05 Jan 2022	SMILE	DATIN WONG CHIEN YUE [DIR/CEO]	250	131,361	52.45
05 Jan 2022 - 05 Jan 2022	SMILE	DATIN WONG CHIEN YUE [SSH]	250	131,361	52.45
05 Jan 2022 - 05 Jan 2022	SMILE	SMILE-LINK RESOURCES (M) SDN BHD [SSH]	225	114,194	45.60
07 Jan 2022 - 07 Jan 2022	SMTRACK	DATUK WIRA JUSTIN LIM HWA TAT [SSH]	29,000	29,000	5.14
	SMTRACK		29,000	29,000	5.14
07 Jan 2022 - 07 Jan 2022		DATUK WIRA JUSTIN LIM HWA TAT [DIR/CEO]		-	+
06 Jan 2022 - 06 Jan 2022	SMTRACK	DATUK SERI TAN CHOON HWA [DIR/CEO]	20,000	30,458	5.399
06 Jan 2022 - 06 Jan 2022	SMTRACK	DATUK SERI TAN CHOON HWA [SSH]	20,000	30,458	5.399
04 Jan 2022 - 04 Jan 2022	SOLUTN	ENCIK MOHD SHAHRIN BIN SAPARIN @ ABD RAHMAN [DIR/CEO]	-100	1,204	0.273
30 Dec 2021 - 31 Dec 2021	SPRITZER	DATO' LIM A HENG @ LIM KOK CHEONG [DIR/CEO]	323	104,814	49.91
30 Dec 2021 - 31 Dec 2021	SPRITZER	DATIN CHUA SHOK TIM @ CHUA SIOK HOON [SSH]	323	104,814	49.92
30 Dec 2021 - 31 Dec 2021	SPRITZER	DATO' LIM A HENG @ LIM KOK CHEONG DPMP JSM JP [SSH]	323	104,814	49.91
30 Dec 2021 - 31 Dec 2021	SPRITZER	DAPE LTD. [SSH]	323	93,233	44.40
30 Dec 2021 - 31 Dec 2021	SPRITZER	MR YONG MING CHONG [SSH]	323	93,233	44.40
30 Dec 2021 - 31 Dec 2021					+
	SPRITZER	DYMON ASIA CAPITAL LTD. [SSH]	323	93,233	44.40
30 Dec 2021 - 31 Dec 2021	SPRITZER	MR TAN KENG SOON [SSH]	323	93,233	44.40
30 Dec 2021 - 31 Dec 2021	SPRITZER	YEE LEE ORGANIZATION BHD. [SSH]	323	88,658	42.22
30 Dec 2021 - 31 Dec 2021	SPRITZER	YOUNG WEI HOLDINGS SDN. BHD. [SSH]	323	88,658	42.22
30 Dec 2021 - 31 Dec 2021	SPRITZER	YELETA HOLDINGS SDN. BHD. [SSH]	323	88,658	42.22
30 Dec 2021 - 31 Dec 2021	SPRITZER	UNIYELEE SDN. BHD. [SSH]	323	88,658	42.22
30 Dec 2021 - 31 Dec 2021	SPRITZER	UNIKAMPAR CREDIT AND LEASING SDN. BHD. [SSH]	323	88,658	42.22
					_
30 Dec 2021 - 31 Dec 2021	SPRITZER	YEE LEE CORPORATION BHD. [SSH]	323	65,846	31.36
30 Dec 2021 - 31 Dec 2021	SPRITZER	DYMON ASIA PRIVATE EQUITY (S.E. ASIA) II LTD [SSH]	323	65,846	31.36
30 Dec 2021 - 31 Dec 2021	SPRITZER	DIAMOND GP HOLDINGS II LTD. [SSH]	323	65,846	31.36
30 Dec 2021 - 31 Dec 2021	SPRITZER	LAYAR TENANG LTD. [SSH]	323	65,846	31.36
30 Dec 2021 - 31 Dec 2021	SPRITZER	LANGIT MAKMUR SDN. BHD. [SSH]	323	65,846	31.36
04 Jan 2022 - 04 Jan 2022	SPSETIA	EMPLOYEES PROVIDENT FUND BOARD [SSH]	1,000	233,951	5.751
03 Jan 2022 - 03 Jan 2022	SPSETIA	EMPLOYEES PROVIDENT FUND BOARD [SSH]	1,000	232,951	5.726
					+
31 Dec 2021 - 31 Dec 2021	SPSETIA	EMPLOYEES PROVIDENT FUND BOARD [SSH]	1,343	232,451	5.714
30 Dec 2021 - 30 Dec 2021	SPSETIA	EMPLOYEES PROVIDENT FUND BOARD [SSH]	1,733	231,107	5.681
29 Dec 2021 - 29 Dec 2021	SPSETIA	EMPLOYEES PROVIDENT FUND BOARD [SSH]	104	229,374	5.639
03 Jan 2022 - 03 Jan 2022	SUNREIT	EMPLOYEES PROVIDENT FUND BOARD [SSH]	55	532,388	15.55
31 Dec 2021 - 31 Dec 2021	SUNREIT	EMPLOYEES PROVIDENT FUND BOARD [SSH]	100	532,334	15.54
30 Dec 2021 - 30 Dec 2021	SUNREIT	EMPLOYEES PROVIDENT FUND BOARD [SSH]	500	532,234	15.54
29 Dec 2021 - 29 Dec 2021	SUNREIT	EMPLOYEES PROVIDENT FUND BOARD [SSH]	500	531,734	15.53
					_
31 Dec 2021 - 31 Dec 2021	SUNWAY	EMPLOYEES PROVIDENT FUND BOARD [SSH]	405	421,774	8.63
30 Dec 2021 - 30 Dec 2021	SUNWAY	EMPLOYEES PROVIDENT FUND BOARD [SSH]	65	421,369	8.62
29 Dec 2021 - 29 Dec 2021	SUNWAY	EMPLOYEES PROVIDENT FUND BOARD [SSH]	263	421,304	8.62
30 Dec 2021 - 31 Dec 2021	SYMLIFE	DATO CHUA HEOK WEE [DIR/CEO]	941	120,281	16.79
30 Dec 2021 - 31 Dec 2021	SYMLIFE	MUAR BAN LEE GROUP BERHAD [SSH]	941	119,981	16.75
30 Dec 2021 - 31 Dec 2021	SYMLIFE	DATO CHUA HEOK WEE [SSH]	941	119,981	16.79
					_
30 Dec 2021 - 31 Dec 2021	SYMLIFE	TAN SRI DATO' SERI TAN KING TAI @ TAN KHOON HAI [DIR/CEO]	1,258	4,617	0.645
04 Jan 2022 - 04 Jan 2022	TAKAFUL	EMPLOYEES PROVIDENT FUND BOARD [SSH]	104	93,267	11.16
03 Jan 2022 - 03 Jan 2022	TAKAFUL	EMPLOYEES PROVIDENT FUND BOARD [SSH]	18	93,163	11.14
31 Dec 2021 - 31 Dec 2021	TAKAFUL	EMPLOYEES PROVIDENT FUND BOARD [SSH]	1,263	93,145	11.14
30 Dec 2021 - 30 Dec 2021	TAKAFUL	EMPLOYEES PROVIDENT FUND BOARD [SSH]	300	92,005	11.01
29 Dec 2021 - 29 Dec 2021	TAKAFUL	EMPLOYEES PROVIDENT FUND BOARD [SSH]	1,209	91,705	10.97
					_
05 Jan 2022 - 05 Jan 2022	TANCO	DATO' SRI ANDREW TAN JUN SUAN [DIR/CEO]	10,000	942,559	56.35
	TANCO	DATO' SRI ANDREW TAN JUN SUAN [SSH]	10,000	942,559	56.35
05 Jan 2022 - 05 Jan 2022					CC 70
· · · · · · · · · · · · · · · · · · ·	TANCO	DATO' SRI ANDREW TAN JUN SUAN [DIR/CEO]	15,000	932,559	55.75
31 Dec 2021 - 31 Dec 2021	TANCO TANCO	DATO' SRI ANDREW TAN JUN SUAN [DIR/CEO]  DATO' SRI ANDREW TAN JUN SUAN [SSH]	15,000 15,000	932,559	55.75
31 Dec 2021 - 31 Dec 2021 31 Dec 2021 - 31 Dec 2021	TANCO	DATO' SRI ANDREW TAN JUN SUAN [SSH]	15,000	932,559	55.75
05 Jan 2022 - 05 Jan 2022 31 Dec 2021 - 31 Dec 2021 31 Dec 2021 - 31 Dec 2021 31 Dec 2021 - 31 Dec 2021 05 Jan 2022 - 05 Jan 2022					_

Page	Notice Period is 02 January 2022 - 08 January 2022							
	Effective Change Date	Con all Manage				No. of Shares After		
Span 2022   Tellan	Stock Name		Buyer/ Seller Name [Classification]	['000]				
Separa 222   TEMEN	05 Jan 2022 - 05 Jan 2022	TENAGA	KUMPULAN WANG PERSARAAN (DIPERBADANKAN) (SSH)					
Company	-					_		
Disp. 2013   Disp. 2021   Disp. 2022   Dis	-	TENAGA		-656		7.37		
Dec. 2011 - Dec. 2011   Marcoust   Marcous	31 Dec 2021 - 31 Dec 2021	TENAGA	KUMPULAN WANG PERSARAAN (DIPERBADANKAN) [SSH]	500	422,712	7.38		
Dec.   2017   100   2017   100   1	04 Jan 2022 - 04 Jan 2022	TIMECOM	EMPLOYEES PROVIDENT FUND BOARD [SSH]	-63	215,591	11.809		
Dec. (2017) -	31 Dec 2021 - 31 Dec 2021	TIMECOM	EMPLOYEES PROVIDENT FUND BOARD [SSH]	572	215,654	11.813		
Dept. 2007-2009-2017   MACKINS   MARINEST MERION PROMOTED PS99   19.00   19.						_		
Spin 2022 - Spin 2022   M.   SEMPLIAN WORK PERSONNEN (PERSONNEN (PERSONNEN (PERSONNEN (PERSONNEN (PERSONNEN (PERSONNEN (PERSONNE)   14   18   18   18   18   18   18   18					-	_		
1969   2002   2003   2003   2004   2004   2005					-	_		
The Page 2011   The April 2011   The A								
150-0221-3   150-0221   1 NV   ADMILAN POWER FERNAMAN GENERAL MICE   150-021   150-0221   150-0222   150-022						_		
Sept. 2021 - 19 to 2021   TW   SEPT. SEP	03 Jan 2022 - 03 Jan 2022	TM	KUMPULAN WANG PERSARAAN (DIPERBADANKAN) [SSH]	62	385,631	10.219		
System 2002	31 Dec 2021 - 31 Dec 2021	TM	KUMPULAN WANG PERSARAAN (DIPERBADANKAN) [SSH]	500	385,569	10.218		
Disp. 2023 - 1 Disp. 2022	29 Dec 2021 - 29 Dec 2021	ТМ	EMPLOYEE PROVIDENT FUND BOARD (EPF BOARD) [SSH]	1,360	707,127	18.738		
10 Per 221 - 10 Per 2021   10 Per 2022   1	04 Jan 2022 - 04 Jan 2022	TOPGLOV	EMPLOYEES PROVIDENT FUND BOARD [SSH]	-2,677	498,966	6.232		
The Control - High York 2022   TOPICS COV   AND SER DELAW SEC PAN (1997)   ASS   2,846,725   3,515	-		EMPLOYEES PROVIDENT FUND BOARD [SSH]		-			
The Section - General 2022   TOPICO OF THE SERIE DELIN WEST CHAIN PROFESSION   4,557   2,844,735   3,515   1,000 (2011 - 10 km) 2022   TOPICO OF PRIMES TROAS SERVI BEESING   4,557   2,844,735   3,515   1,000 (2011 - 10 km) 2022   TOPICO OF PRIMES TROAS SERVI BEESING   4,557   2,844,735   3,515   3,515   3,000 (2011 - 10 km) 2022   TOPICO OF PRIMES TROAS SERVI BEESING   4,557   2,844,735   3,515   3,000 (2011 - 10 km) 2022   TOPICO OF MILLIAM PRIMES DESIGN   4,557   2,444,735   3,515   3,000 (2011 - 10 km) 2022   TOPICO OF MILLIAM PRIMES DESIGN   4,557   2,444,573   3,436   3,000 (2011 - 10 km) 2022   TOPICO OF MILLIAM PRIMES DESIGN   4,557   2,444,573   3,436   3,000 (2011 - 10 km) 2022   TOPICO OF MILLIAM PRIMES DESIGN   4,527   4,445   4,451						_		
The Ce211 - Gale A 222   TOPICO   PAUM STONG SERVINE [SPRIT   4.577   2.444,735   3.515   1.510   2.044,735   3.515	-					_		
19 Pez 2012 - Osign 2022   17 Pez 2013 - OSIGN 2015 Pez 2013 P	-					_		
The Coz21 - 04 jan 2022   TOPOLOV   MALLH MICRO SAN ESH!   4,977   2,444,573   35.51						_		
SECTION   SECT								
Section   Sect						_		
DOI: 02.021-03 DOI: 0.0211   TOPIGLOV	-					_		
SPINE CARD - 2012   1 DIPOLOGY	-					_		
15   15   15   15   15   15   15   15				_	-	_		
569   180222   653   180222   1514					-	_		
55 pin 2022 - 05 pin 2022   TSH	-					_		
55   15   15   15   15   15   15   15	06 Jan 2022 - 06 Jan 2022	TSH	TAN AIK PEN [DIR/CEO]	150	249,749	18.096		
549 pt 2022 - 64 pt 2022   TSH	05 Jan 2022 - 05 Jan 2022	TSH	TAN AIK PEN [SSH]	150	249,599	18.085		
Bay   Dec 2021 - All Jan 2022   SH	05 Jan 2022 - 05 Jan 2022	TSH	TAN AIK PEN [DIR/CEO]	150	249,599	18.085		
1931   10.022 - 0.0 jan 2022	04 Jan 2022 - 04 Jan 2022	TSH	TAN AIK PEN [SSH]	150	249,449	18.074		
33   Dec 2021 - 30   Dec 2021   31   Dec 2021   31   Dec 2021 - 30   Dec 202	04 Jan 2022 - 04 Jan 2022	TSH	TAN AIK PEN [DIR/CEO]	150	249,449	18.074		
ST Dec 2021 - 10 Pac 2022   UMCCA	03 Jan 2022 - 03 Jan 2022	TSH	TAN AIK PEN [SSH]	150	249,299	18.063		
37 Dec 2021 - 04 Jan 2022	03 Jan 2022 - 03 Jan 2022	TSH	TAN AIK PEN [DIR/CEO]	150	249,299	18.063		
33 Jan 2022 - 03 Jan 2022   UOADEV	31 Dec 2021 - 31 Dec 2021	TSH	TAN AIK PEN [SSH]	500	249,149	18.052		
31 Dec 2021 - 31 Dec 2021   UOADEV					-	_		
DA Jan 2022					-	_		
03 jan 2022 - 03 jan 2022					-	_		
September   Sept						_		
31 Dec 2021 - 31 Dec 2021   VSOLAR						_		
27 Dec 2021 - 31 Dec 2021   VSOLAR   AE MULTI HOLDINGS BERHAD [SSH]   24,500   761,655   16,32   27 Dec 2021 - 31 Dec 2021   VSOLAR   AE MULTI HOLDINGS BERHAD [SSH]   24,500   761,655   16,32   27 Dec 2021   VSOLAR   AE MULTI HOLDINGS BERHAD [SSH]   24,500   761,655   16,32   27 Dec 2021   VSOLAR   AE MULTI HOLDINGS BERHAD [SSH]   24,500   761,655   16,32   27 Dec 2021   VSOLAR   AE MULTI HOLDINGS BERHAD [SSH]   24,500   761,655   16,32   27 Dec 2021   VSOLAR   AE MULTI HOLDINGS BERHAD [SSH]   24,600   36,000   4,739   25,436   36,500   4,739   4,739						-		
27 Dec 2021 - 31 Dec 2021						_		
DESTINATION   TAN SRI MUHAMMAD IKMAL OPAT BIN ABDULLAH [SSH]   11,600   1,443,310   52,436   C5 Jan 2022   WIDAD   WIDAD BUSINESS GROUP SDN. BHD. [SSH]   18,900   1,277,594   46,416   C5 Jan 2022   WIDAD   WIDAD BUSINESS GROUP SDN. BHD. [SSH]   -28,000   1,258,694   46,729   C5 Jan 2022   WIDAD   WIDAD BUSINESS GROUP SDN. BHD. [SSH]   -28,000   1,258,694   45,729   C5 Jan 2022   WIDAD   WIDAD BUSINESS GROUP SDN. BHD. [SSH]   -28,000   1,258,694   45,729   C5 Jan 2022   WIDAD   WIDAD BUSINESS GROUP SDN. BHD. [SSH]   -28,000   1,258,694   45,729   C5 Jan 2022   WIDAD   WIDAD BUSINESS GROUP SDN. BHD. [SSH]   -28,000   1,258,694   45,729   C5 Jan 2022   WPRTS   KUMPULAN WANG PERSARAAN (DIPERBADANKAN) [SSH]   -5 Jan 2022   WPRTS   KUMPULAN WANG PERSARAAN (DIPERBADANKAN) [SSH]   -14 Jan 20,006   6,132   C5 Jan 2022   WPRTS   WIDAD BOARD [SSH]   -3 Jan 2022   WPRTS   WIDAD BOARD [SSH]   -1 Jan 20,006   6,132   WPRTS   WIDAD BOARD [SSH]   -1 Jan 20,007   WPRTS   WIDAD BOARD [SSH]   -1 Jan 20,007   WPRTS   WIDAD BOARD [SSH]   -1 Jan 20,007   WIDAD BOARD [SSH]						_		
05 Jan 2022 - 06 Jan 2022   WIDAD   WIDAD BUSINESS GROUP SDN. BHD. [SSH]   18,900   1,277,594   46,416   03 Jan 2022 - 04 Jan 2022   WIDAD   TAN SRI MUHAMMAD IMMAL OPAT BIN ABDULAH [SSH]   -28,000   1,228,694   45,729   06 Jan 2022 - 06 Jan 2022   WIRTS   WIDAD   WIDAD BUSINESS GROUP SDN. BHD. [SSH]   -28,000   1,228,694   45,729   06 Jan 2022 - 06 Jan 2022   WPRTS   KUMPULAN WANG PERSARAAN (DIPERBADANKAN) [SSH]   -25   209,094   6,132   03 Jan 2022   WPRTS   KUMPULAN WANG PERSARAAN (DIPERBADANKAN) [SSH]   -58   231,825   6,798   05 Jan 2022   WPRTS   KUMPULAN WANG PERSARAAN (DIPERBADANKAN) [SSH]   -14   209,068   6,132   03 Jan 2022   04 Jan 2022   WPRTS   KUMPULAN WANG PERSARAAN (DIPERBADANKAN) [SSH]   -34   231,424   6,781   04 Jan 2022 - 04 Jan 2022   WPRTS   KUMPULAN WANG PERSARAAN (DIPERBADANKAN) [SSH]   -34   221,624   6,727   03 Jan 2022   04 Jan 2022   WPRTS   KUMPULAN WANG PERSARAAN (DIPERBADANKAN) [SSH]   -38   208,924   6,127   03 Jan 2022   WPRTS   KUMPULAN WANG PERSARAAN (DIPERBADANKAN) [SSH]   -18   208,634   6,711   03 Jan 2022   WPRTS   EMPLOYEES PROVIDENT FUND BOARD [SSH]   -18   208,643   6,711   03 Jan 2022   WPRTS   KUMPULAN WANG PERSARAAN (DIPERBADANKAN) [SSH]   -68   208,264   6,711   03 Jan 2022   WPRTS   KUMPULAN WANG PERSARAAN (DIPERBADANKAN) [SSH]   -62   229,802   6,739   31 Dec 2021 - 31 Dec 2021   WPRTS   KUMPULAN WANG PERSARAAN (DIPERBADANKAN) [SSH]   -62   229,802   6,739   31 Dec 2021 - 31 Dec 2021   WPRTS   KUMPULAN WANG PERSARAAN (DIPERBADANKAN) [SSH]   -62   229,847   6,114   31 Dec 2021 - 31 Dec 2021   WZSATU-WB   DATO' SENTENCK WONG HAW YEONG [DIPKCEO]   -100   8,450   1,803   1 Dec 2021   WZSATU-WB   DATO' SENTENCK WONG HAW YEONG [DIPKCEO]   -100   8,450   1,803   1 Dec 2021   WZSATU-WB   DATO' SENTENCK WONG HAW YEONG [DIPKCEO]   -100   4,450   4,831   1 Dec 2021   WZSATU-WB   DATO' SENTENCK WONG HAW YEONG [DIPKCEO]   -100   4,405   8,870   3,915   6,121   4,914   4,914   4,914   4,914   4,914   4,914   4,914   4,914   4,914   4,914   4,914   4,914   4,914   4,914   4,91		VS-WB	MR BEH CHERN WEI [DIR/CEO]					
03 Jan 2022 - 04 Jan 2022   WIDAD   TAN SRI MUHAMMAD IKMAL OPAT BIN ABDULLAH [SSH]   -28,000   1,228,690   45,729   63 Jan 2022   WIDAD   WIDAD BUSINESS GROUP SON, BHD. [SSH]   -28,000   1,258,694   45,729   60 Jan 2022   WPRTS   KUMPULAN WANG PERSARAN (DIPERBADNKAN) [SSH]   -28,000   1,258,694   45,729   60 Jan 2022   WPRTS   KUMPULAN WANG PERSARAN (DIPERBADNKAN) [SSH]   -583   231,825   6,798   60 Jan 2022   WPRTS   KUMPULAN WANG PERSARAN (DIPERBADNKAN) [SSH]   -144   209,068   6,132   6,781	05 Jan 2022 - 06 Jan 2022	WIDAD	TAN SRI MUHAMMAD IKMAL OPAT BIN ABDULLAH [SSH]	11,600	1,443,310	52.436		
03 Jan 2022 - 04 Jan 2022   WIDAD   WIDAD   WIDAD BUSINESS GROUP SDN. BHD. [SSH]   -28,000   1,258,694   45,729   06 Jan 2022   WPRTS   KUMPULAN WANG PERSARAAN (DIPERBADANKAN) [SSH]   25   209,094   6,132   04 Jan 2022 - 05 Jan 2022   WPRTS   KUMPULAN WANG PERSARAAN (DIPERBADANKAN) [SSH]   144   209,068   6,132   03 Jan 2022 - 05 Jan 2022   WPRTS   KUMPULAN WANG PERSARAAN (DIPERBADANKAN) [SSH]   144   209,068   6,132   03 Jan 2022 - 04 Jan 2022   WPRTS   KUMPULAN WANG PERSARAAN (DIPERBADANKAN) [SSH]   354   231,242   6,781   04 Jan 2022 - 04 Jan 2022   WPRTS   KUMPULAN WANG PERSARAAN (DIPERBADANKAN) [SSH]   281   208,924   6,127   03 Jan 2022 - 03 Jan 2022   WPRTS   KUMPULAN WANG PERSARAAN (DIPERBADANKAN) [SSH]   1,185   230,888   6,771   1,185   230,888   6,771   1,185   230,888   6,771   1,185   230,882   6,739   1,185   2,185   1,185   1,185   2,185   1,185   1,185   2,185   1,185   1,185   2,185   1	05 Jan 2022 - 06 Jan 2022	WIDAD	WIDAD BUSINESS GROUP SDN. BHD. [SSH]	18,900	1,277,594	46.416		
06 Jan 2022 - 06 Jan 2022         WPRTS         KUMPULAN WANG PERSARAAN (DIPERBADANKAN) [SSH]         25         209,094         6.132           04 Jan 2022 - 04 Jan 2022         WPRTS         EMPLOYEES PROVIDENT FUND BOARD [SSH]         583         231,825         6.798           05 Jan 2022 - 05 Jan 2022         WPRTS         KUMPULAN WANG PERSARAAN (DIPERBADANKAN) [SSH]         144         209,068         6.132           04 Jan 2022 - 04 Jan 2022         WPRTS         KUMPULAN WANG PERSARAAN (DIPERBADANKAN) [SSH]         281         208,924         6.127           03 Jan 2022 - 04 Jan 2022         WPRTS         KUMPULAN WANG PERSARAAN (DIPERBADANKAN) [SSH]         11,85         230,888         6.771           03 Jan 2022 - 04 Jan 2022         WPRTS         KUMPULAN WANG PERSARAAN (DIPERBADANKAN) [SSH]         168         208,643         6.119           03 Jan 2022 - 05 Jan 2022         WPRTS         KUMPULAN WANG PERSARAAN (DIPERBADANKAN) [SSH]         197         208,643         6.114           31 Dec 2021 - 31 Dec 2021         WTK         DATO 'SRI PATKICK WONG HAW YEONG [DIR/CEO]         100         8,450         1.803           31 Dec 2021 - 31 Dec 2021         WZSATU-WB         DATO 'TENGKU ZUBIR BIN TENGKU DATO' UBAIDILLAH [DIR/CEO]         -1,700         2,773         0.272           31 Dec 2021 - 31 Dec 2021         WZSATU-WB <td< td=""><td>03 Jan 2022 - 04 Jan 2022</td><td>WIDAD</td><td>TAN SRI MUHAMMAD IKMAL OPAT BIN ABDULLAH [SSH]</td><td>-28,000</td><td>1,423,610</td><td>51.721</td></td<>	03 Jan 2022 - 04 Jan 2022	WIDAD	TAN SRI MUHAMMAD IKMAL OPAT BIN ABDULLAH [SSH]	-28,000	1,423,610	51.721		
O4 Jan 2022 - O4 Jan 2022   WPRTS   EMPLOYEES PROVIDENT FUND BOARD [SSH]   S83   231,825   6,798	03 Jan 2022 - 04 Jan 2022	WIDAD	WIDAD BUSINESS GROUP SDN. BHD. [SSH]	-28,000	1,258,694	45.729		
05   Jan 2022   O5   Jan 2022   WPRTS   KUMPULAN WANG PERSARAAN (DIPERBADANKAN) [SSH]   144   209,068   6.132   03   Jan 2022   WPRTS   EMPLOYEES PROVIDENT FUND BOARD [SSH]   354   231,242   6.781   04   Jan 2022   WPRTS   KUMPULAN WANG PERSARAAN (DIPERBADANKAN) [SSH]   281   208,924   6.127   03   Jan 2022   WPRTS   EMPLOYEES PROVIDENT FUND BOARD [SSH]   1,185   230,888   6.771   03   Jan 2022   03   Jan 2022   WPRTS   KUMPULAN WANG PERSARAAN (DIPERBADANKAN) [SSH]   168   208,643   6.119   03   Jan 2022   WPRTS   KUMPULAN WANG PERSARAAN (DIPERBADANKAN) [SSH]   168   208,643   6.119   30   Dec 2021   WPRTS   EMPLOYEES PROVIDENT FUND BOARD [SSH]   623   229,802   6.739   31   Dec 2021   31   Dec 2021   WPRTS   EMPLOYEES PROVIDENT FUND BOARD [SSH]   197   208,475   6.114   31   Dec 2021   WPRTS   KUMPULAN WANG PERSARAAN (DIPERBADANKAN) [SSH]   197   208,475   6.114   31   Dec 2021   31   Dec 2021   WFRTS   KUMPULAN WANG PERSARAAN (DIPERBADANKAN) [SSH]   197   208,475   6.114   31   Dec 2021   WFRTS   KUMPULAN WANG PERSARAAN (DIPERBADANKAN) [SSH]   197   208,475   6.114   31   Dec 2021   WFRTS   KUMPULAN WANG PERSARAAN (DIPERBADANKAN) [SSH]   197   208,475   6.114   31   Dec 2021   WFRTS   KUMPULAN WANG PERSARAAN (DIPERBADANKAN) [SSH]   197   208,475   6.114   31   Dec 2021   31   Dec 2021   WZSATU-WA   DATO 'SRI PATRICK WONG HAW YEONG [DIR/CEO]   1,700   2,773   31   Dec 2021   WZSATU-WA   DATO 'SRI PATRICK WONG HAW YEONG [DIR/CEO]   1,700   2,773   2,728   31   Dec 2021   WZSATU-WB   DATO 'SRI TENGKU ZUJIR BIN TENGKU DATO' UBAIDILLAH [DIR/CEO]   145   414   0.448   29   Dec 2021   WZSATU-WB   DATO' SRI TENGKU ZUJIR BIN TENGKU DATO' UBAIDILLAH [DIR/CEO]   145   414   0.448   29   Dec 2021   WZSATU-WB   DATO' SRI TENGKU ZUJIR BIN TENGKU DATO' UBAIDILLAH [DIR/CEO]   1,45   414   0.448   0.4405   6.887   0.4902   0.4902   0.4902   0.4902   0.4902   0.4902   0.4902   0.4902   0.4902   0.4905   0.4902   0.4902   0.4902   0.4902   0.4902   0.4902   0.4902   0.4902   0.4902   0.4902   0.4902   0.4902   0.4902   0.4902	06 Jan 2022 - 06 Jan 2022	WPRTS	KUMPULAN WANG PERSARAAN (DIPERBADANKAN) [SSH]	25	209,094	6.132		
O3 Jan 2022 - O3 Jan 2022   WPRTS   EMPLOYEES PROVIDENT FUND BOARD [SSH]   354   231,242   6.781	04 Jan 2022 - 04 Jan 2022	WPRTS	EMPLOYEES PROVIDENT FUND BOARD [SSH]	583	231,825	6.798		
Dec 2021 - 31 Dec 2021   WPRTS   KUMPULAN WANG PERSARAAN (DIPERBADANKAN) [SSH]   281   208,924   6.127			1 11 1					
31   Dec 2021 - 31 Dec 2021   WPRTS   KUMPULAN WANG PERSARAAN (DIPERBADANKAN) [SSH]   168   208,643   6.119     30 Dec 2021 - 30 Dec 2021   WPRTS   KUMPULAN WANG PERSARAAN (DIPERBADANKAN) [SSH]   168   208,643   6.119     30 Dec 2021 - 30 Dec 2021   WPRTS   KUMPULAN WANG PERSARAAN (DIPERBADANKAN) [SSH]   623   229,802   6.739     31 Dec 2021 - 31 Dec 2021   WPRTS   KUMPULAN WANG PERSARAAN (DIPERBADANKAN) [SSH]   197   208,475   6.114     31 Dec 2021 - 31 Dec 2021   WPRTS   KUMPULAN WANG PERSARAAN (DIPERBADANKAN) [SSH]   197   208,475   6.114     31 Dec 2021 - 31 Dec 2021   WTK   DATO' SRI PATRICK WONG HAW YEONG [DIR/CEO]   100   8,450   1.803     31 Dec 2021 - 31 Dec 2021   WZSATU   DATO' TENGKU ZUBIR BIN TENGKU DATO' UBAIDILLAH [DIR/CEO]   -1,700   2,773   0.272     31 Dec 2021 - 31 Dec 2021   WZSATU-WB   DATO' TENGKU ZUBIR BIN TENGKU DATO' UBAIDILLAH [DIR/CEO]   -490   3,915   6.121     31 Dec 2021 - 31 Dec 2021   WZSATU-WB   DATO' TENGKU ZUBIR BIN TENGKU DATO' UBAIDILLAH [DIR/CEO]   -145   414   0.648     29 Dec 2021 - 29 Dec 2021   WZSATU-WB   DATO' TENGKU ZUBIR BIN TENGKU DATO' UBAIDILLAH [DIR/CEO]   -145   414   0.648     29 Dec 2021 - 29 Dec 2021   WZSATU-WB   DATO' TENGKU ZUBIR BIN TENGKU DATO' UBAIDILLAH [DIR/CEO]   -100   4,405   6.887     30 Jan 2022 - 07 Jan 2022   XL   MR NG MIN LIN [DIR/CEO]   270   10,194   7.684     40 Jan 2022 - 06 Jan 2022   XL   MR NG MIN LIN [DIR/CEO]   220   9,924   7.48     40 Jan 2022 - 06 Jan 2022   XL   MR NG MIN LIN [DIR/CEO]   220   9,924   7.48     40 Jan 2022 - 04 Jan 2022   YINSON   EMPLOYEES PROVIDENT FUND BOARD [SSH]   143   165,934   15,539     30 Dec 2021 - 30 Dec 2021   YINSON   EMPLOYEES PROVIDENT FUND BOARD [SSH]   13   165,431   15,537     30 Dec 2021 - 30 Dec 2021   YINSON   EMPLOYEES PROVIDENT FUND BOARD [SSH]   300   165,792   15,557     30 Jan 2022 - 05 Jan 2022   YSPSAH   MADAM LEE LING CHIN [DIR/CEO]   55   54,666   38,798     30 Dec 2021 - 29 Dec 2021   YINSON   EMPLOYEES PROVIDENT FUND BOARD [SSH]   55   54,666   38,798     30 Jan 2022 - 05 Jan 20						_		
O3 Jan 2022 - 03 Jan 2022   WPRTS   KUMPULAN WANG PERSARAAN (DIPEBBADANKAN) [SSH]   168   208,643   6.119   30 Dec 2021 - 30 Dec 2021   WPRTS   EMPLOYEES PROVIDENT FUND BOARD [SSH]   623   229,802   6.739   31 Dec 2021 - 31 Dec 2021   WPRTS   KUMPULAN WANG PERSARAAN (DIPEBBADANKAN) [SSH]   197   208,475   6.114   31 Dec 2021 - 31 Dec 2021   WTK   DATO'SRI PATRICK WONG HAW YEONG [DIR/CEO]   100   8,450   1.803   10c 2021 - 31 Dec 2021   WZSATU   DATO'SRI PATRICK WONG HAW YEONG [DIR/CEO]   -1,700   2,773   0.272   31 Dec 2021 - 31 Dec 2021   WZSATU   DATO'TENGKU ZUBIR BIN TENGKU DATO'UBAIDILLAH [DIR/CEO]   -300   4,173   2.728   31 Dec 2021 - 31 Dec 2021   WZSATU-WB   DATO'TENGKU ZUBIR BIN TENGKU DATO'UBAIDILLAH [DIR/CEO]   -490   3,915   6.121   31 Dec 2021 - 31 Dec 2021   WZSATU-WB   DATO'TENGKU ZUBIR BIN TENGKU DATO'UBAIDILLAH [DIR/CEO]   -490   3,915   6.121   31 Dec 2021 - 31 Dec 2021   WZSATU-WB   DATO'TENGKU ZUBIR BIN TENGKU DATO'UBAIDILLAH [DIR/CEO]   -490   3,915   6.121   31 Dec 2021 - 31 Dec 2021   WZSATU-WB   DATO'TENGKU ZUBIR BIN TENGKU DATO'UBAIDILLAH [DIR/CEO]   -145   414   0.648   29 Dec 2021 - 29 Dec 2021   WZSATU-WB   DATO'SRI TENGKU UZIR BIN TENGKU DATO'UBAIDILLAH [DIR/CEO]   -300   4,405   6.887   0.7 Jan 2022 - 0.7 Jan 2022   XL   MR NG MIN LIN [DIR/CEO]   270   10,194   7.684   0.7 Jan 2022 - 0.7 Jan 2022   XL   MR NG MIN LIN [DIR/CEO]   270   10,194   7.684   0.7 Jan 2022   0.7 Jan 2022   XL   MR NG MIN LIN [DIR/CEO]   220   9,924   7.48   0.7 Jan 2022   0.7 Jan 2022   XL   MR NG MIN LIN [DIR/CEO]   220   9,924   7.48   0.7 Jan 2022   0.7 Jan 2022   XL   MR NG MIN LIN [DIR/CEO]   220   9,924   7.48   0.7 Jan 2022   0.7 Jan 2022   XL   MR NG MIN LIN [DIR/CEO]   220   9,924   7.48   0.7 Jan 2022   0.7 Jan 2022   XL   MR NG MIN LIN [DIR/CEO]   220   9,924   7.48   0.7 Jan 2022   0.7 Jan 2022   XL   MR NG MIN LIN [DIR/CEO]   220   9,924   7.48   0.7 Jan 2022   0.7 Jan 2022   XL   MR NG MIN LIN [DIR/CEO]   220   9,924   7.48   0.7 Jan 2022   0.7 Jan 2022   XL   MR NG MIN LIN [DIR/CEO]   220						_		
30 Dec 2021 - 30 Dec 2021   WPRTS					-	_		
31 Dec 2021 - 31 Dec 2021   WPRTS   KUMPULAN WANG PERSARAAN (DIPERBADANKAN) [SSH]   197   208,475   6.114   31 Dec 2021 - 31 Dec 2021   WTK   DATO'SRI PATRICK WONG HAW YEONG [DIR/CEO]   100   8,450   1.803   31 Dec 2021 - 31 Dec 2021   WZSATU   DATO'TENGKU ZUBIR BIN TENGKU DATO' UBAIDILLAH [DIR/CEO]   -1,700   2,773   0.272   31 Dec 2021 - 31 Dec 2021   WZSATU-PA   DATO'TENGKU ZUBIR BIN TENGKU DATO' UBAIDILLAH [DIR/CEO]   -300   4,173   2,728   31 Dec 2021 - 31 Dec 2021   WZSATU-WB   DATO'SRI TENGKU JUBIR BIN TENGKU DATO' UBAIDILLAH [DIR/CEO]   -490   3,915   6.121   31 Dec 2021 - 31 Dec 2021   WZSATU-WB   DATO'SRI TENGKU JUBIR BIN TENGKU DATO' UBAIDILLAH [DIR/CEO]   -145   414   0.648   29 Dec 2021 - 29 Dec 2021   WZSATU-WB   DATO'SRI TENGKU UZIR BIN TENGKU DATO' UBAIDILLAH [DIR/CEO]   -145   414   0.648   29 Dec 2021 - 29 Dec 2021   WZSATU-WB   DATO'SRI TENGKU UZIR BIN TENGKU DATO' UBAIDILLAH [DIR/CEO]   -300   4,405   6.887   0.7 Jan 2022 - 0.7 Jan 2022   XL   MR NG MIN LIN [DIR/CEO]   270   10,194   7.684   0.5 Jan 2022 - 0.5 Jan 2022   XL   MR NG MIN LIN [DIR/CEO]   220   9,924   7.48   0.5 Jan 2022 - 0.5 Jan 2022   XL   MR NG MIN LIN [SSH]   220   9,924   7.48   0.5 Jan 2022 - 0.5 Jan 2022   VINSON   EMPLOYEES PROVIDENT FUND BOARD [SSH]   143   165,934   15,579   0.5 Jan 2022 - 0.5 Jan 2022   VINSON   EMPLOYEES PROVIDENT FUND BOARD [SSH]   13   165,431   15,533   2.9 Dec 2021 - 29 Dec 2021   VINSON   EMPLOYEES PROVIDENT FUND BOARD [SSH]   13   165,431   15,533   2.9 Dec 2021 - 29 Dec 2021   VINSON   EMPLOYEES PROVIDENT FUND BOARD [SSH]   300   165,419   15,532   0.5 Jan 2022 - 0.5 Jan 2022   VSPSAH   MADAM LEE LING CHIN [SSH]   55   54,666   38,798   0.5 Jan 2022 - 0.5 Jan 2022   VSPSAH   MADAM LEE LING CHIN [DIR/CEO]   55   54,666   38,798   0.5 Jan 2022 - 0.5 Jan 2022   ZECON   DATUK HAJI ZAINAL ABIDIN BIN HAJI AHMAD [DIR/CEO]   24   63,058   42,779   0.5 Jan 2022 - 0.5 Jan 2022   ZECON   DATUK HAJI ZAINAL ABIDIN BIN HAJI AHMAD [DIR/CEO]   50   63,034   42,821   0.5 Jan 2022 - 0.5 Jan 2022   ZECON   D						_		
31 Dec 2021 - 31 Dec 2021   WTK   DATO'SRI PATRICK WONG HAW YEONG [DIR/CEO]   100   8,450   1.803   31 Dec 2021 - 31 Dec 2021   WZSATU   DATO'TENGKU ZUBIR BIN TENGKU DATO'UBAIDILLAH [DIR/CEO]   -1,700   2,773   0.272   31 Dec 2021 - 31 Dec 2021   WZSATU-PA   DATO'TENGKU ZUBIR BIN TENGKU DATO'UBAIDILLAH [DIR/CEO]   -300   4,173   2.728   31 Dec 2021 - 31 Dec 2021   WZSATU-WB   DATO'SRI TENGKU UZIR BIN TENGKU DATO'UBAIDILLAH [DIR/CEO]   -490   3,915   6,121   31 Dec 2021 - 31 Dec 2021   WZSATU-WB   DATO'SRI TENGKU UZIR BIN TENGKU DATO'UBAIDILLAH [DIR/CEO]   -145   414   0.648   29 Dec 2021 - 29 Dec 2021   WZSATU-WB   DATO'SRI TENGKU UZIR BIN TENGKU DATO'UBAIDILLAH [DIR/CEO]   -300   4,405   6,887   0.7 Jan 2022 - 0.7 Jan 2022   XL   MR NG MIN LIN [DIR/CEO]   270   10,194   7.684   0.65 Jan 2022 - 0.6 Jan 2022   XL   MR NG MIN LIN [DIR/CEO]   220   9,924   7.48   0.6 Jan 2022 - 0.6 Jan 2022   XL   MR NG MIN LIN [DIR/CEO]   220   9,924   7.48   0.6 Jan 2022 - 0.6 Jan 2022   VINSON   EMPLOYEES PROVIDENT FUND BOARD [SSH]   143   165,934   155,579   0.3 Jan 2022 - 0.3 Jan 2022   VINSON   EMPLOYEES PROVIDENT FUND BOARD [SSH]   143   165,431   155,33   2.9 Dec 2021   VINSON   EMPLOYEES PROVIDENT FUND BOARD [SSH]   13   165,431   155,33   2.9 Dec 2021 - 29 Dec 2021   VINSON   EMPLOYEES PROVIDENT FUND BOARD [SSH]   13   165,431   155,33   2.9 Dec 2021 - 29 Dec 2021   VINSON   EMPLOYEES PROVIDENT FUND BOARD [SSH]   15   55   54,666   38.798   0.4 Jan 2022 - 0.5 Jan 2022   VYSSAH   MADAM LEE LING CHIN [SSH]   55   54,666   38.798   0.4 Jan 2022 - 0.5 Jan 2022   VYSSAH   MADAM LEE LING CHIN [SSH]   55   54,666   38.798   0.4 Jan 2022 - 0.5 Jan 2022   ZECON   DATUK HAJI ZAINAL ABIDIN BIN HAJI AHMAD [DIR/CEO]   24   63,058   42,779   0.5 Jan 2022 - 0.4 Jan 2022   ZECON   DATUK HAJI ZAINAL ABIDIN BIN HAJI AHMAD [DIR/CEO]   506   63,034   42,821   0.5 Jan 2022 - 0.4 Jan 2022   ZECON   DATUK HAJI ZAINAL ABIDIN BIN HAJI AHMAD [DIR/CEO]   506   63,034   42,821   0.5 Jan 2022 - 0.4 Jan 2022   ZECON   DATUK HAJI ZAINAL ABIDIN BIN H						_		
31 Dec 2021 - 31 Dec 2021   WZSATU   DATO' TENGKU ZUBIR BIN TENGKU DATO' UBAIDILLAH [DIR/CEO]   -1,700   2,773   0.272						_		
31 Dec 2021 - 31 Dec 2021   WZSATU-PA   DATO' TENGKU ZUBIR BIN TENGKU DATO' UBAIDILLAH [DIR/CEO]   -300   4,173   2,728						_		
31 Dec 2021 - 31 Dec 2021   WZSATU-WB   DATO' SRI TENGKU UZIR BIN TENGKU DATO' UBAIDILLAH [DIR/CEO]   -490   3,915   6.121   31 Dec 2021 - 31 Dec 2021   WZSATU-WB   DATO' TENGKU ZUBIR BIN TENGKU DATO' UBAIDILLAH [DIR/CEO]   -145   414   0.648   29 Dec 2021 - 29 Dec 2021   WZSATU-WB   DATO' SRI TENGKU UZIR BIN TENGKU DATO' UBAIDILLAH [DIR/CEO]   -300   4,405   6.887   07 Jan 2022 - 07 Jan 2022   XL   MR NG MIN LIN [DIR/CEO]   270   10,194   7.684   07 Jan 2022 - 07 Jan 2022   XL   MR NG MIN LIN [DIR/CEO]   270   10,194   7.684   08 Jan 2022 - 06 Jan 2022   XL   MR NG MIN LIN [DIR/CEO]   220   9,924   7.48   06 Jan 2022 - 06 Jan 2022   XL   MR NG MIN LIN [SSH]   220   9,924   7.48   04 Jan 2022 - 04 Jan 2022   YINSON   EMPLOYEES PROVIDENT FUND BOARD [SSH]   143   165,934   15.579   15.567   30 Dec 2021 - 29 Dec 2021   YINSON   EMPLOYEES PROVIDENT FUND BOARD [SSH]   360   165,792   15.567   30 Dec 2021 - 29 Dec 2021   YINSON   EMPLOYEES PROVIDENT FUND BOARD [SSH]   31   165,431   15.533   29 Dec 2021 - 29 Dec 2021   YINSON   EMPLOYEES PROVIDENT FUND BOARD [SSH]   300   165,419   15.532   29 Dec 2021 - 29 Dec 2021   YINSON   EMPLOYEES PROVIDENT FUND BOARD [SSH]   55   54,666   38.798   04 Jan 2022 - 05 Jan 2022   YINSON   EMPLOYEES PROVIDENT FUND BOARD [SSH]   55   54,666   38.798   29 Dec 2021 - 29 Dec 2021   YINSON   EMPLOYEES PROVIDENT FUND BOARD [SSH]   55   54,666   38.798   29 Dec 2021 - 29 Dec 2021   YINSON   EMPLOYEES PROVIDENT FUND BOARD [SSH]   55   54,666   38.798   29 Dec 2021 - 29 Dec 2021   YINSON   EMPLOYEES PROVIDENT FUND BOARD [SSH]   55   54,666   38.798   38.798   38.798   38.798   38.798   38.798   38.798   38.798   38.798   38.798   38.798   38.798   38.798   39.799						_		
31 Dec 2021 - 31 Dec 2021   WZSATU-WB   DATO' TENGKU ZUBIR BIN TENGKU DATO' UBAIDILLAH [DIR/CEO]   -145   414   0.648						_		
29 Dec 2021 - 29 Dec 2021         WZSATU-WB         DATO'SRI TENGKU UZIR BIN TENGKU DATO' UBAIDILLAH [DIR/CEO]         -300         4,405         6,887           07 Jan 2022 - 07 Jan 2022         XL         MR NG MIN LIN [DIR/CEO]         270         10,194         7,684           07 Jan 2022 - 07 Jan 2022         XL         MR NG MIN LIN [SSH]         270         10,194         7,684           06 Jan 2022 - 06 Jan 2022         XL         MR NG MIN LIN [DIR/CEO]         220         9,924         7,48           06 Jan 2022 - 04 Jan 2022         YINSON         EMPLOYEES PROVIDENT FUND BOARD [SSH]         143         165,934         15,579           03 Jan 2022 - 03 Jan 2022         YINSON         EMPLOYEES PROVIDENT FUND BOARD [SSH]         360         165,792         15,567           30 Dec 2021 - 30 Dec 2021         YINSON         EMPLOYEES PROVIDENT FUND BOARD [SSH]         13         165,431         15,533           29 Dec 2021 - 29 Dec 2021         YINSON         EMPLOYEES PROVIDENT FUND BOARD [SSH]         300         165,419         15,532           04 Jan 2022 - 05 Jan 2022         YSPSAH         MADAM LEE LING CHIN [DIR/CEO]         55         54,666         38,798           29 Dec 2021 - 29 Dec 2021         YILPOWR         EMPLOYEES PROVIDENT FUND BOARD [SSH]         -2,208         451,080         5,667						_		
07 Jan 2022 - 07 Jan 2022       XL       MR NG MIN LIN [SSH]       270       10,194       7.684         06 Jan 2022 - 06 Jan 2022       XL       MR NG MIN LIN [DIR/CEO]       220       9,924       7.48         06 Jan 2022 - 06 Jan 2022       XL       MR NG MIN LIN [SSH]       220       9,924       7.48         04 Jan 2022 - 04 Jan 2022       YINSON       EMPLOYEES PROVIDENT FUND BOARD [SSH]       143       165,934       15.579         03 Jan 2022 - 03 Jan 2022       YINSON       EMPLOYEES PROVIDENT FUND BOARD [SSH]       360       165,792       15.567         30 Dec 2021 - 30 Dec 2021       YINSON       EMPLOYEES PROVIDENT FUND BOARD [SSH]       13       165,431       15.532         29 Dec 2021 - 29 Dec 2021       YINSON       EMPLOYEES PROVIDENT FUND BOARD [SSH]       300       165,419       15.532         04 Jan 2022 - 05 Jan 2022       YSPSAH       MADAM LEE LING CHIN [SSH]       55       54,666       38.798         29 Dec 2021 - 29 Dec 2021       YTLPOWR       EMPLOYEES PROVIDENT FUND BOARD [SSH]       -2,208       451,080       5.567         06 Jan 2022 - 05 Jan 2022       YSPSAH       MADAM LEE LING CHIN [DIR/CEO]       55       54,666       38.798         29 Dec 2021 - 29 Dec 2021       YTLPOWR       EMPLOYEES PROVIDENT FUND BOARD [SSH]       -2,208 </td <td>29 Dec 2021 - 29 Dec 2021</td> <td>WZSATU-WB</td> <td>DATO' SRI TENGKU UZIR BIN TENGKU DATO' UBAIDILLAH [DIR/CEO]</td> <td>-300</td> <td>4,405</td> <td>6.887</td>	29 Dec 2021 - 29 Dec 2021	WZSATU-WB	DATO' SRI TENGKU UZIR BIN TENGKU DATO' UBAIDILLAH [DIR/CEO]	-300	4,405	6.887		
06 Jan 2022 - 06 Jan 2022         XL         MR NG MIN LIN [DIR/CEO]         220         9,924         7.48           06 Jan 2022 - 06 Jan 2022         XL         MR NG MIN LIN [SSH]         220         9,924         7.48           04 Jan 2022 - 04 Jan 2022         YINSON         EMPLOYEES PROVIDENT FUND BOARD [SSH]         143         165,934         15.579           03 Jan 2022 - 03 Jan 2022         YINSON         EMPLOYEES PROVIDENT FUND BOARD [SSH]         360         165,792         15.567           30 Dec 2021 - 29 Dec 2021         YINSON         EMPLOYEES PROVIDENT FUND BOARD [SSH]         13         165,431         15.533           29 Dec 2021 - 29 Dec 2021         YINSON         EMPLOYEES PROVIDENT FUND BOARD [SSH]         300         165,419         15.532           04 Jan 2022 - 05 Jan 2022         YSPSAH         MADAM LEE LING CHIN [SSH]         55         54,666         38.798           04 Jan 2022 - 05 Jan 2022         YSPSAH         MADAM LEE LING CHIN [DIR/CEO]         55         54,666         38.798           29 Dec 2021 - 29 Dec 2021         YTLPOWR         EMPLOYEES PROVIDENT FUND BOARD [SSH]         -2,208         451,080         5.567           06 Jan 2022 - 06 Jan 2022         ZECON         DATUK HAJI ZAINAL ABIDIN BIN HAJI AHMAD [SSH]         24         63,058         42.779	07 Jan 2022 - 07 Jan 2022	XL	MR NG MIN LIN [DIR/CEO]	270	10,194	7.684		
06 Jan 2022 - 06 Jan 2022         XL         MR NG MIN LIN [SSH]         220         9,924         7,48           04 Jan 2022 - 04 Jan 2022         YINSON         EMPLOYEES PROVIDENT FUND BOARD [SSH]         143         165,934         15,579           03 Jan 2022 - 03 Jan 2022         YINSON         EMPLOYEES PROVIDENT FUND BOARD [SSH]         360         165,792         15,567           30 Dec 2021 - 30 Dec 2021         YINSON         EMPLOYEES PROVIDENT FUND BOARD [SSH]         13         165,431         15,533           29 Dec 2021 - 29 Dec 2021         YINSON         EMPLOYEES PROVIDENT FUND BOARD [SSH]         300         165,419         15,532           04 Jan 2022 - 05 Jan 2022         YSPSAH         MADAM LEE LING CHIN [SSH]         55         54,666         38,798           04 Jan 2022 - 05 Jan 2022         YSPSAH         MADAM LEE LING CHIN [DIR/CEO]         55         54,666         38,798           29 Dec 2021 - 29 Dec 2021         YTLPOWR         EMPLOYEES PROVIDENT FUND BOARD [SSH]         -2,208         451,080         5.567           06 Jan 2022 - 06 Jan 2022         ZECON         DATUK HAJI ZAINAL ABIDIN BIN HAJI AHMAD [SSH]         24         63,058         42,779           05 Jan 2022 - 05 Jan 2022         ZECON         DATUK HAJI ZAINAL ABIDIN BIN HAJI AHMAD [DIR/CEO]         24         63,058	07 Jan 2022 - 07 Jan 2022	XL	MR NG MIN LIN [SSH]	270	10,194	7.684		
04 Jan 2022 - 04 Jan 2022         YINSON         EMPLOYEES PROVIDENT FUND BOARD [SSH]         143         165,934         15,579           03 Jan 2022 - 03 Jan 2022         YINSON         EMPLOYEES PROVIDENT FUND BOARD [SSH]         360         165,792         15,567           30 Dec 2021 - 30 Dec 2021         YINSON         EMPLOYEES PROVIDENT FUND BOARD [SSH]         13         165,431         15,533           29 Dec 2021 - 29 Dec 2021         YINSON         EMPLOYEES PROVIDENT FUND BOARD [SSH]         300         165,419         15,532           04 Jan 2022 - 05 Jan 2022         YSPSAH         MADAM LEE LING CHIN [SSH]         55         54,666         38,798           04 Jan 2022 - 05 Jan 2022         YSPSAH         MADAM LEE LING CHIN [DIR/CEO]         55         54,666         38,798           29 Dec 2021 - 29 Dec 2021         YTLPOWR         EMPLOYEES PROVIDENT FUND BOARD [SSH]         -2,208         451,080         5.567           06 Jan 2022 - 06 Jan 2022         ZECON         DATUK HAJI ZAINAL ABIDIN BIN HAJI AHMAD [SSH]         24         63,058         42,779           05 Jan 2022 - 05 Jan 2022         ZECON         DATUK HAJI ZAINAL ABIDIN BIN HAJI AHMAD [DIR/CEO]         24         63,058         42,779           05 Jan 2022 - 05 Jan 2022         ZECON         DATUK HAJI ZAINAL ABIDIN BIN HAJI AHMAD [DIR/CEO]         30 </td <td>06 Jan 2022 - 06 Jan 2022</td> <td>XL</td> <td>MR NG MIN LIN [DIR/CEO]</td> <td>220</td> <td>9,924</td> <td>7.48</td>	06 Jan 2022 - 06 Jan 2022	XL	MR NG MIN LIN [DIR/CEO]	220	9,924	7.48		
03 Jan 2022 - 03 Jan 2022         YINSON         EMPLOYEES PROVIDENT FUND BOARD [SSH]         360         165,792         15.567           30 Dec 2021 - 30 Dec 2021         YINSON         EMPLOYEES PROVIDENT FUND BOARD [SSH]         13         165,431         15.533           29 Dec 2021 - 29 Dec 2021         YINSON         EMPLOYEES PROVIDENT FUND BOARD [SSH]         300         165,419         15.532           04 Jan 2022 - 05 Jan 2022         YSPSAH         MADAM LEE LING CHIN [SSH]         55         54,666         38.798           04 Jan 2022 - 05 Jan 2022         YSPSAH         MADAM LEE LING CHIN [DIR/CEO]         55         54,666         38.798           29 Dec 2021 - 29 Dec 2021         YTLPOWR         EMPLOYEES PROVIDENT FUND BOARD [SSH]         -2,208         451,080         5.567           06 Jan 2022 - 06 Jan 2022         ZECON         DATUK HAJI ZAINAL ABIDIN BIN HAJI AHMAD [SSH]         24         63,058         42,779           05 Jan 2022 - 05 Jan 2022         ZECON         DATUK HAJI ZAINAL ABIDIN BIN HAJI AHMAD [DIR/CEO]         24         63,058         42,779           05 Jan 2022 - 04 Jan 2022         ZECON         DATUK HAJI ZAINAL ABIDIN BIN HAJI AHMAD [DIR/CEO]         30         12,701         8.616           03 Jan 2022 - 04 Jan 2022         ZECON         DATUK HAJI ZAINAL ABIDIN BIN HAJI AHMAD [DIR/CEO]	06 Jan 2022 - 06 Jan 2022	XL	MR NG MIN LIN [SSH]	220	9,924	7.48		
30 Dec 2021 - 30 Dec 2021         YINSON         EMPLOYEES PROVIDENT FUND BOARD [SSH]         13         165,431         15,533           29 Dec 2021 - 29 Dec 2021         YINSON         EMPLOYEES PROVIDENT FUND BOARD [SSH]         300         165,419         15,532           04 Jan 2022 - 05 Jan 2022         YSPSAH         MADAM LEE LING CHIN [SSH]         55         54,666         38,798           04 Jan 2022 - 05 Jan 2022         YSPSAH         MADAM LEE LING CHIN [DIR/CEO]         55         54,666         38,798           29 Dec 2021 - 29 Dec 2021         YTLPOWR         EMPLOYEES PROVIDENT FUND BOARD [SSH]         -2,208         451,080         5,567           06 Jan 2022 - 06 Jan 2022         ZECON         DATUK HAJI ZAINAL ABIDIN BIN HAJI AHMAD [SSH]         24         63,058         42,779           05 Jan 2022 - 05 Jan 2022         ZECON         DATUK HAJI ZAINAL ABIDIN BIN HAJI AHMAD [DIR/CEO]         24         63,058         42,779           05 Jan 2022 - 05 Jan 2022         ZECON         ENCIK SAZALI BIN MD SALLEH [DIR/CEO]         30         12,701         8.616           03 Jan 2022 - 04 Jan 2022         ZECON         DATUK HAJI ZAINAL ABIDIN BIN HAJI AHMAD [DIR/CEO]         506         63,034         42,821           03 Jan 2022 - 04 Jan 2022         ZECON         DATUK HAJI ZAINAL ABIDIN BIN HAJI AHMAD [SSH]         5	04 Jan 2022 - 04 Jan 2022	YINSON	EMPLOYEES PROVIDENT FUND BOARD [SSH]	143	165,934	15.579		
29 Dec 2021 - 29 Dec 2021         YINSON         EMPLOYEES PROVIDENT FUND BOARD [SSH]         300         165,419         15,532           04 Jan 2022 - 05 Jan 2022         YSPSAH         MADAM LEE LING CHIN [SSH]         55         54,666         38,798           04 Jan 2022 - 05 Jan 2022         YSPSAH         MADAM LEE LING CHIN [DIR/CEO]         55         54,666         38,798           29 Dec 2021 - 29 Dec 2021         YTLPOWR         EMPLOYEES PROVIDENT FUND BOARD [SSH]         -2,208         451,080         5.567           06 Jan 2022 - 06 Jan 2022         ZECON         DATUK HAJI ZAINAL ABIDIN BIN HAJI AHMAD [SSH]         24         63,058         42,779           05 Jan 2022 - 05 Jan 2022         ZECON         DATUK HAJI ZAINAL ABIDIN BIN HAJI AHMAD [DIR/CEO]         24         63,058         42,779           05 Jan 2022 - 04 Jan 2022         ZECON         ENCIK SAZALI BIN MD SALLEH [DIR/CEO]         30         12,701         8.616           03 Jan 2022 - 04 Jan 2022         ZECON         DATUK HAJI ZAINAL ABIDIN BIN HAJI AHMAD [DIR/CEO]         506         63,034         42,821           03 Jan 2022 - 04 Jan 2022         ZECON         DATUK HAJI ZAINAL ABIDIN BIN HAJI AHMAD [SSH]         506         63,034         42,821						_		
04 Jan 2022 - 05 Jan 2022         YSPSAH         MADAM LEE LING CHIN [SSH]         55         54,666         38.798           04 Jan 2022 - 05 Jan 2022         YSPSAH         MADAM LEE LING CHIN [DIR/CEO]         55         54,666         38.798           29 Dec 2021 - 29 Dec 2021         YTLPOWR         EMPLOYEES PROVIDENT FUND BOARD [SSH]         -2,208         451,080         5.567           06 Jan 2022 - 06 Jan 2022         ZECON         DATUK HAJI ZAINAL ABIDIN BIN HAJI AHMAD [SSH]         24         63,058         42.779           05 Jan 2022 - 05 Jan 2022         ZECON         DATUK HAJI ZAINAL ABIDIN BIN HAJI AHMAD [DIR/CEO]         30         12,701         8.616           03 Jan 2022 - 04 Jan 2022         ZECON         DATUK HAJI ZAINAL ABIDIN BIN HAJI AHMAD [DIR/CEO]         506         63,034         42.821           03 Jan 2022 - 04 Jan 2022         ZECON         DATUK HAJI ZAINAL ABIDIN BIN HAJI AHMAD [SSH]         506         63,034         42.821						_		
04 Jan 2022 - 05 Jan 2022         YSPSAH         MADAM LEE LING CHIN [DIR/CEO]         55         54,666         38.798           29 Dec 2021 - 29 Dec 2021         YTLPOWR         EMPLOYEES PROVIDENT FUND BOARD [SSH]         -2,208         451,080         5.567           06 Jan 2022 - 06 Jan 2022         ZECON         DATUK HAJI ZAINAL ABIDIN BIN HAJI AHMAD [SSH]         24         63,058         42,779           06 Jan 2022 - 06 Jan 2022         ZECON         DATUK HAJI ZAINAL ABIDIN BIN HAJI AHMAD [DIR/CEO]         24         63,058         42,779           05 Jan 2022 - 05 Jan 2022         ZECON         ENCIK SAZALI BIN MD SALLEH [DIR/CEO]         30         12,701         8.616           03 Jan 2022 - 04 Jan 2022         ZECON         DATUK HAJI ZAINAL ABIDIN BIN HAJI AHMAD [DIR/CEO]         506         63,034         42,821           03 Jan 2022 - 04 Jan 2022         ZECON         DATUK HAJI ZAINAL ABIDIN BIN HAJI AHMAD [SSH]         506         63,034         42,821								
29 Dec 2021 - 29 Dec 2021         YTLPOWR         EMPLOYEES PROVIDENT FUND BOARD [SSH]         -2,208         451,080         5.567           06 Jan 2022 - 06 Jan 2022         ZECON         DATUK HAJI ZAINAL ABIDIN BIN HAJI AHMAD [SSH]         24         63,058         42,779           06 Jan 2022 - 06 Jan 2022         ZECON         DATUK HAJI ZAINAL ABIDIN BIN HAJI AHMAD [DIR/CEO]         24         63,058         42,779           05 Jan 2022 - 05 Jan 2022         ZECON         ENCIK SAZALI BIN MD SALLEH [DIR/CEO]         30         12,701         8.616           03 Jan 2022 - 04 Jan 2022         ZECON         DATUK HAJI ZAINAL ABIDIN BIN HAJI AHMAD [DIR/CEO]         506         63,034         42,821           03 Jan 2022 - 04 Jan 2022         ZECON         DATUK HAJI ZAINAL ABIDIN BIN HAJI AHMAD [SSH]         506         63,034         42,821						_		
06 Jan 2022 - 06 Jan 2022         ZECON         DATUK HAJI ZAINAL ABIDIN BIN HAJI AHMAD [SSH]         24         63,058         42,779           06 Jan 2022 - 06 Jan 2022         ZECON         DATUK HAJI ZAINAL ABIDIN BIN HAJI AHMAD [DIR/CEO]         24         63,058         42,779           05 Jan 2022 - 05 Jan 2022         ZECON         ENCIK SAZALI BIN MD SALLEH [DIR/CEO]         30         12,701         8.616           03 Jan 2022 - 04 Jan 2022         ZECON         DATUK HAJI ZAINAL ABIDIN BIN HAJI AHMAD [DIR/CEO]         506         63,034         42,821           03 Jan 2022 - 04 Jan 2022         ZECON         DATUK HAJI ZAINAL ABIDIN BIN HAJI AHMAD [SSH]         506         63,034         42,821						_		
06 Jan 2022 - 06 Jan 2022         ZECON         DATUK HAJI ZAINAL ABIDIN BIN HAJI AHMAD [DIR/CEO]         24         63,058         42,779           05 Jan 2022 - 05 Jan 2022         ZECON         ENCIK SAZALI BIN MD SALLEH [DIR/CEO]         30         12,701         8.616           03 Jan 2022 - 04 Jan 2022         ZECON         DATUK HAJI ZAINAL ABIDIN BIN HAJI AHMAD [DIR/CEO]         506         63,034         42.821           03 Jan 2022 - 04 Jan 2022         ZECON         DATUK HAJI ZAINAL ABIDIN BIN HAJI AHMAD [SSH]         506         63,034         42.821						_		
05 Jan 2022 - 05 Jan 2022         ZECON         ENCIK SAZALI BIN MD SALLEH [DIR/CEO]         30         12,701         8.616           03 Jan 2022 - 04 Jan 2022         ZECON         DATUK HAJI ZAINAL ABIDIN BIN HAJI AHMAD [DIR/CEO]         506         63,034         42.821           03 Jan 2022 - 04 Jan 2022         ZECON         DATUK HAJI ZAINAL ABIDIN BIN HAJI AHMAD [SSH]         506         63,034         42.821						_		
03 Jan 2022 - 04 Jan 2022         ZECON         DATUK HAJI ZAINAL ABIDIN BIN HAJI AHMAD [DIR/CEO]         506         63,034         42.821           03 Jan 2022 - 04 Jan 2022         ZECON         DATUK HAJI ZAINAL ABIDIN BIN HAJI AHMAD [SSH]         506         63,034         42.821						_		
03 Jan 2022 - 04 Jan 2022         ZECON         DATUK HAJI ZAINAL ABIDIN BIN HAJI AHMAD [SSH]         506         63,034         42.821	-					_		
			, , , , , , , , , , , , , , , , , , , ,			_		
29 DEC 2021 - 29 DEC 2021   ZECON   DATUK BULHASSAN BIN DI @ AHMAD BIN DI IDIR/CEOI   1 500   1 500   0 34	29 Dec 2021 - 29 Dec 2021	ZECON	DATUK BOLHASSAN BIN DI @ AHMAD BIN DI [DIR/CEO]	500	500	0.34		

**Disclaimer:** The Information in Insider Activity is extracted from <a href="www.shareinvestor.com/fundamental/insider-trades">www.shareinvestor.com/fundamental/insider-trades</a>. The information on this page is provided as a service to readers. It does not constitute financial advice and/or any investment recommendations. We assume no liability for damages resulting from or arising out of the use of such information. Whilst every effort is made to ensure accuracy, the information presented is not the official record of shareholder filings. Readers are advised to read the original filings on the Bursa Malaysia website at www.bursamalaysia.com







# **Boustead Holdings Berhad**

# **Boustead Holdings Berhad**

The Board of Boustead Holdings Berhad (BSTEAD) is pleased to announce that on 13 January 2022, the Company entered into a Memorandum of Understanding with Accubits Technologies FZ LLE. The purpose of the Memorandum Of Understanding is to strengthen, promote and develop the partnership co-operation between Boustead Holdings Berhad and Accubits Technologies FZ LLE on the basis of equality and mutual benefit. Subject to the terms of the Memorandum Of Understanding and on a non-exclusive basis, each Party shall use commercially reasonable efforts to develop capabilities for real estate asset tokenization and sustainable green energy tokenization.



# **Boustead Plantations Berhad**

On behalf of the Board of Directors **Plantations** of Boustead Plantations Berhad (BPLANT), Affin Hwang Investment Bank Berhad wishes to announce that both Boustead Plantations Berhad and SIPP Power Sdn Bhd, being the purchaser of the Kulai Young Estate, have mutually agreed to extend the Approval Period by another month from 28 December 2021 to 28 January 2022. The rationale for the extension is because of the delay in EPU approval, which had been obtained subsequently on 6 January 2022. Subsequent to a land survey, the size of the land area has been agreed by both parties and the final Disposal Consideration shall be RM428.77 million compared to RM428.82 million as stated in the Announcement, where the adjustment shall be made for the Balance Purchase Price.





# Kejuruteraan Asastera Berhad

Reference is made to the Kejuruteraan Asastera Berhad (KAB)'s announcement dated 7 January 2022 wherein Mercury Securities had, announced that the Company has submitted an application to seek Bursa Securities' approval for an extension of time of 6 months for the Company to complete the Private Placement. On behalf of the Board, Mercury Securities is pleased to announce that Bursa Securities had, vide its letter dated 13 January 2022, approved the Company's application for an extension of time of 6 months until 21 July 2022 for the Company to complete the implementation of the Private Placement.



### **KPI Healthcare Berhad**

KPJ Healthcare Berhad (KPJ) is pleased to announce that Point Zone (M) Sdn Bhd, a wholly owned subsidiary of KPJ Healthcare Berhad, has on 12 January 2022 completed the lodgement of the Sukuk Wakalah Programme with the Securities Commission Malaysia. The Sukuk Proceeds shall be utilised by the KPJ Group for its Shariah-compliant general corporate purposes, which shall comprise financing the expansion, working capital requirements and general corporate purposes of the KPJ Group's healthcare and healthcare related businesses, any existing borrowings/ financings/corporate bonds/Sukuk issues and/or future Sukuk issues/ Shariah-compliant financings incurred in relation thereto. The issuance of Sustainability Sukuk Wakalah may be utilised for the purposes above provided that it shall meet the criteria of the eligible projects as set out in the Sustainability Sukuk Framework and the applicable Sustainability Guidelines/Frameworks under which such Sustainability Sukuk Wakalah are issued.



**ENGINEERS** 

Invest

# **HSS Engineers Berhad**

HSS Engineers Berhad (HSSEB) wishes to announce that SMHB Sdn Bhd had on 12 January 2022 received a signed Supplemental Agreement to the Principal Agreement dated 31 December 2021 from the Client confirming the extension

of SMHB Sdn Bhd's appointment for the construction stage and the revised contract value. Pursuant to the exclusive teaming arrangement between SMHB Sdn Bhd and SMHB Engineering Sdn Bhd, a whollyowned subsidiary of HSS Engineers Berhad, SMHB Sdn Bhd and SMHB Engineering Sdn Bhd will be collaborating exclusively to execute and complete the Contract.

HSS Engineers Berhad (HSSEB) wishes to announce that HSS Integrated Sdn Bhd, an associate of HSS Engineers Berhad, had on 10 January 2022, accepted two Framework Services from Digital Nasional Berhad on the provision of consultancy services in respect of the following;

- (i) Commercial Contract Management for Term Sheets and Access Agreements;
- (ii) RFx and Negotiation for Site Leasing Rate Card and Special Conditions; and
- (iii) Site Management Partner for Post Site Acquisition Activities

Pursuant to the exclusive teaming arrangement between HSS Integrated Sdn Bhd and HSS Engineering Sdn Bhd, a wholly-owned subsidiary of HSS Engineering Berhad, HSS Integrated Sdn Bhd and HSS Engineering Sdn Bhd will be collaborating exclusively to execute and complete the Contract.



### Salcon Berhad

Salcon Berhad (SALCON) wishes to announce that Salcon Engineering Berhad, a wholly-owned subsidiary of Salcon, had on 7 January 2022

entered into a Memorandum of Understanding with Berjaya Infrastructure Sdn Bhd to jointly collaborating their resources to undertake the infrastructure project(s) within and outside Malaysia. The project involved in the operations, maintenance and management of water treatment plants and the supply of potable water to the concession areas in Perak and Kedah as well as overseas in Indonesia and China. Both parties will jointly collaborate their resources to undertake selected infrastructure project(s) within and outside Malaysia with effect from the date of the Memorandum Of Understanding. This strategic partnership with Salcon Engineering Berhad will enable both parties to strengthen their capabilities and seize opportunities to meet critical needs in the water and wastewater



# **Upcoming IPO**

20th Ian 2022

CORAZA INTEGRATED TECHNOLOGY **BERHAD** 

(ACE MARKET)

25th Jan 2022 SENHENG NEW RETAIL BERHAD (MAIN MARKET)



Disclaimer: The information in the Investor Relations page is extracted from individual companies' announcements in www.bursamalaysia.com. The information on this page is provided as a service to readers. We assume no liability for damages resulting from or arising out of the use of such information. Whilst every effort is made to ensure accuracy, the information presented has been simplified for your reading pleasure. Readers are advised to read the original and complete filings on the Bursa Malaysia website at https://www.b



Learn how to identify Hot Stocks using Technical Analysis (TA) and Fundamental Analysis (FA)

> SIGN UP FOR Invest NOW IT'S FREE

Scan me



Via email, every Friday.

Click here

Get market moving news and analyses. Regular columns include Behind The Action and From The Observer

Leaderboard · Shariah Hot Stocks · Shariah Momentum Up Stocks · Non Shariah Hot Stocks · Up Trending Stocks · Growth Stocks · Dividend Stocks Long Companies
 Insider Activity
 Investor Relations
 Regional Markets









# **Over 5 trading days**



ShareInvestor WebPro (www.shareinvestor.com/my)

1. Price > Stock Prices

2. Select Market: NASDAQ / NYSE / IDX / SET / HKEX / SGX (One bourse at a time)

3. select Stocks Tab

4. select Ranking Top Gainers or Top Losers (Over 5 Trading Days)

5. Mouse over Column Layout > select Edit Customs > select Name > select Last Done Price > select 5 Days Change > select 52 Weeks High > select 52 Weeks Low > Mouse Over Column Layout > select Custom



### NASDAQ (USD)

Top Gainers				
Name	Last Done	Change Over 5 Days	52 Weeks High	52 Weeks Low
WILLIS TOWERS WATSON PLC	231.210	+212.140	235.940	226.400
ALPHABET INC	2,782.620	+42.530	3,037.000	1,721.550
IRHYTHM TECHNOLOGIES INC	143.120	+38.510	286.190	41.656
ALPHABET INC	2,771.740	+31.400	3,019.330	1,711.710
BOOKING HOLDINGS INC	2,458.980	+29.010	2,687.290	1,860.730

Top Losers				
Name	Last Done	Change Over 5 Days	52 Weeks High	52 Weeks Low
CREDIT ACCEPTANCE CORPORATION	594.850	-45.690	703.265	320.190
IDEXX LABORATORIES INC	534.200	-42.160	706.950	455.230
MONGODB INC	390.830	-38.850	590.000	238.010
PALO ALTO NETWORKS INC	498.600	-34.310	572.670	479.160
NETFLIX INC	519.200	-34.090	700.989	478.540

### NYSE (USD)

Top	Ga	iners
-----	----	-------

Name	Last Done	Change Over 5 Days	52 Weeks High	52 Weeks Low
BERKSHIRE HATHAWAY INC	483,872.000	+3871.900	485,800.000	341,119.000
AUTOZONE INC	2,048.400	+33.630	2,110.000	1,111.710
MARKEL CORP	1,269.680	+29.010	1,343.560	942.445
HUMANA INC	393.590	+26.060	475.440	351.200
CHARLES RIVER LABORATORIES	351.850	+23.170	460.210	249.480

### **Top Losers**

Name	Last Done	Change Over 5 Days	52 Weeks High	52 Weeks Low
TEXAS PACIFIC LAND CORPORATION	1,127.880	-130.030	1,773.950	785.000
SHOPIFY INC	1,064.360	-104.570	1,762.918	1,005.140
CABLE ONE INC	1,565.590	-103.410	2,136.135	1,559.975
METTLER-TOLEDO INTERNATIONAL INC	1,503.690	-99.160	1,714.750	1,033.400
CHIPOTLE MEXICAN GRILL	1,507.430	-90.380	1,958.545	1,256.265

### IDX (Rupiah)

Top Gainers				
Name	Last Done	Change Over 5 Days	52 Weeks High	52 Weeks Low
BAYAN RESOURCES TBK.	29,500.000	+3200.000	30,375.000	12,000.000
GUDANG GARAM TBK.	32,250.000	+1350.000	47,250.000	29,925.000
BANK MEGA TBK.	9,625.000	+1075.000	15,000.000	7,300.000
ALLO BANK INDONESIA TBK.	6,475.000	+1020.763	8,100.000	131.071
INDO TAMBANGRAYA MEGAH TBK.	20,600.000	+975.000	27,750.000	11,425.000

Top Losers				
Name	Last Done	Change Over 5 Days	52 Weeks High	52 Weeks Low
DCI INDONESIA TBK.	40,425.000	-8,250.000	4,780.000	525.000
DIAN SWASTATIKA SENTOSA TBK	46,000.000	-3,950.000	22,500.000	12,775.000
UNGGUL INDAH CAHAYA TBK.	12,750.000	-1,400.000	14,600.000	4,010.000
BANK JAGO TBK.	17,375.000	-1,175.000	19,150.000	3,632.459
GOLDEN ENERGY MINES TBK.	6,925.000	-1,025.000	9,650.000	2,550.000

## SET (Thai Baht)

o	g	G	a	i	n	e	r	•
_	г	_	•	•	•••	•	•	۰

Name	Last Done	Change Over 5 Days	52 Weeks High	52 Weeks Low
JTS	172.000	+38.000	185.000	1.890
DELTA	414.000	+20.000	790.000	286.000
TBSP	47.250	+14.750	50.000	8.950
SFP	124.500	+10.500	134.000	98.000
SCC	390.000	+8.000	474.000	364.000

### **Top Losers**

Name	Last Done	Change Over 5 Days	52 Weeks High	52 Weeks Low
TIPH	71.750	-15.750	90.000	31.750
BBIK	72.500	-9.750	90.000	27.500
BKI	272.000	-5.000	308.000	263.000
INSURE	40.250	-4.500	48.000	22.000
TVI	27.750	-4.500	33.750	4.000

# HKEX (HKD)

### **Top Gainers**

Name	Last Done	Change Over 5 Days	52 Weeks High	52 Weeks Low
JD.COM INC	293.200	+36.600	422.800	236.400
TENCENT HOLDINGS LIMITED	475.200	+32.200	775.500	412.200
ZTO EXPRESS (CAYMAN) INC	245.000	+29.600	299.000	190.000
BILIBILI INC	315.800	+29.000	1,052.000	279.000
MEITUAN	226.200	+24.000	460.000	183.200

Top Losers				
Name	Last Done	Change Over 5 Days	52 Weeks High	52 Weeks Low
SEAZEN GROUP LTD	0.087	-113.913	151.000	0.016
ANGELALIGN TECHNOLOGY INC	229.200	-13.200	490.000	228.000
BRII BIOSCIENCES L	25.300	-8.400	52.600	17.300
IMMUNOTECH BIOPHARM LTD	9.180	-7.600	22.450	8.610
SHANGHAI BIO-HEART BIOLOGICAL TECHN	30.000	-7.450	39.050	18.320

### SGX (SGD)

### Top Gainers

•				
Name	Last Done	Change Over 5 Days	52 Weeks High	52 Weeks Low
DBS	35.500	+1.680	35.700	24.810
UOB	29.180	+1.480	29.600	23.080
JMH USD	58.730	+0.970	68.880	49.130
OCBC BANK	12.240	+0.560	12.770	10.170
DIGILIFE TECH	1.880	+0.310	3.000	1.140

### **Top Losers**

TOP LOSCIS				
Name	Last Done	Change Over 5 Days	52 Weeks High	52 Weeks Low
IFAST	7.720	-0.450	10.100	3.980
VENTURE	17.880	-0.250	20.790	17.370
ISETAN	3.700	-0.180	4.780	3.000
NANOFILM	3.440	-0.160	6.670	3.340
DAIRYFARM USD	2.860	-0.110	4.800	2.630