

A Weekly e-Publication by SHAREINVESTOR.com

ISSUE

164
FRIDAY
07 JULY
2023



Brand Finance®





Malaysia 100 2023

The annual report on the most valuable and strongest Malaysian brands May 2023

(page 23-33)

34 BNM's MPC Maintains Policy Rate at 3%

39 MSWG Al In Investing

0	4	LE.	AD	ERE	BOA	RD
-	- 2-2	/= :				
_	1	OLI	LAF	LAI	111	T (

O6 SHARIAH HOT STOCKS

07 COMPANY SPOTLIGHT

08 SHARIAH MOMENTUM UP STOCKS

10 NON SHARIAH HOT STOCKS

12 UP TRENDING STOCKS

14 VALUE STOCKS

16 GROWTH STOCKS

18 DIVIDEND STOCKS

20 BROKERS' CALL

21 LONG COMPANIES

23 Brand Finance Malaysia 100 2023 34 MARKET SENTIMENTS

38 REGIONAL MARKETS

39 FROM THE OBSERVER

43 INSIDER ACTIVITY

46 INVESTOR RELATIONS

49 CAREERS AT SHAREINVESTOR



INVESTOR PLATFORMS

Director

Darren Chong

darren.chong@shareinvestor.com

Business Development Manager Jay Cheong

jay.cheong.@shareinvestor.com

Senior Executive

Daniel Wong

daniel.wong@shareinvestor.com

Executive

Farah Azwani

farah.azwani@shareinvestor.com

Executive

Tan Yong Sheng

yongsheng.tan@shareinvestor.com

ADMIN & OPERATIONS

Senior Executive

Watie Nordin

watie.nordin@shareinvestor.com

Executive

Silas Emmanuel Joseph

silas.joseph@shareinvestor.com

INVESTOR RELATIONS

Group Managing Director & Publisher

Edward Stanislaus

edward@shareinvestor.com

Director

Elizabeth Tan

elizabeth.tan@shareinvestor.com

Senior Manager

Letticia Wong

letticia.wong@shareinvestor.com

PROCESS AUTOMATION & DATA ANALYTICS

Data Analyst

Nickson Aw

Group MD

SHAREINVESTOR HOLDINGS **BOARD OF DIRECTORS**

Chairman | Patrick Daniel | Christopher Lee **Group CEO Group COO** | Lim Dau Hee **Group CFO** Teo Siew May

Shanison Lin



GIVE A MAN A FISH AND YOU FEED HIM FOR A DAY; TEACH A MAN TO FISH AND YOU FEED HIM FOR A LIFETIME

ShareInvestor Malaysia Sdn. Bhd.

(200001023956) (526564-M)

Unit No. DF2-07-03A. Level 7,

Persoft Tower, 6B Persiaran Tropicana, 47410 Petaling Jaya, Selangor Darul Ehsan.

Hotline: 603 7803 1791 Mobile : 011 6343 8939

Website: www.ShareInvestor.com.my www.ShareInvestorHoldings.com

www.Facebook.com/ShareInvestorMalaysia

ADVERTISEMENT ENQUIRY

bulthaup takes care of the details so that you can enjoy a harmonious environment.



XTRA

XTRA FURNITURE SDN BHD The Gardens Mall, Mid Valley City xtrafurniture.com/bulthaup fb.com/bulthaupmalaysia









Invest through RHBAM MyInvest and stand a chance to win a Proton X50!

With RHBAM MyInvest, it is easier for you to enjoy Proton X50 or Touch 'n Go e-Vouchers.

Terms & Conditions apply.

Take your investments further with our Unit Trust benefits.



Diversify your investment portfolio



Flexibility to meet changing investment needs and risk tolerance



Affordable with minimum investment of RM100 in certain funds



Professional management

Grand Prize



Consolation Prize



Touch 'n Go e-Vouchers worth RM500 each

How to enter and win via RHBAM MyInvest

Requirement	Number of Campaign Entries	
Every RM500 subscription per fund	1	

Campaign Period: 1 March 2023 - 31 August 2023



Scan here for more information.

Get in touch with RHB Asset Management.

Log on to rhbgroup.com/myinvest



Visuals shown above are for illustration purposes only.

Investment Disclaimer: This campaign advertisement is for general information only. The information is based on certain assumptions, information and conditions available as at the date of this campaign advertisement and may be subject to change at any time without notice. Investors should consider the fees and charges involved. Investors should also note that investment is subject to investment risks, the price of units may go down as well as up. It is possible to lose the principal amount invested. Investors are advised that investments are subject to investment risk and that there can be no guarantee that any investment objectives will be achieved. Investors should conduct their own assessment before investing and seek professional advice, where necessary and should read and understand the contents of the disclosure documents or any relevant

agreement or contract before investing. Investors should not make an investment decision based solely on this document. This campaign advertisement has not been reviewed by the Securities Commission Malaysia.



www.shareinvestor.com - market data at your fingertips



ShareInvestor WebPro (www.shareinvestor.com/my) Prices > Stock Prices > Bursa > click Stocks tab

- 1. mouse over Ranking > select Top Active > all Shariah stocks are denoted with an [S] > mouse over Column Layout > select Edit Customs > select Name > select Volume > select Last Done Price > Mouse Over Column Layout > select Custom
- 2. mouse over Ranking > select Top Turnover > all Shariah stocks are denoted with an [S] > mouse over Column Layout > select Edit Customs > select Name > select Last Done Price > select Value > Mouse Over Column Layout > select Custom
- 3. mouse over Ranking > select Top Gainers (Over 5 Trading Days) > mouse over Column Layout > select Edit Customs > select Name > select Last Done Price > select 5 Days Change > select 5 Days % Change > Mouse Over Column Layout > select Custom
- 4. mouse over Ranking > select Top Losers (Over 5 Trading
- 5. mouse over Ranking > select Top % Gainers (Over 5 Trading Days)
- 6. mouse over Ranking > select Top % Losers (Over 5 Trading Days)

Shariah Top Actives (as at Yesterday)

Name	Price (RM)	Volume
WIDAD [S]	0.420	770,214.000
JADEM [S]	0.225	712,557.000
BTM [S]	0.100	524,666.000
SCIB [S]	0.465	517,551.000
MYEG [S]	0.730	474,202.000
CAPITALA [S]	0.835	439,173.000
MBSB [S]	0.705	437,500.000
KOMARK [S]	0.050	396,759.000
TOPGLOV [S]	0.850	329,679.000
ARTRONIQ [S]	0.710	308,438.000

Shariah Top Turnover (as at Yesterday)

Name	Price (RM)	Value (RM)
TENAGA [S]	9.070	45,104,065
PCHEM [S]	5.970	37,704,887
CAPITALA [S]	0.835	36,625,017
MYEG [S]	0.730	34,666,583
WIDAD [S]	0.420	32,347,356
MBSB [S]	0.705	31,289,684
TOPGLOV [S]	0.850	28,225,183
SCIB [S]	0.465	24,376,321
SUNVIEW [S]	0.950	24,218,424
NAIM [S]	0.930	22,229,037

Top Gainers (over 5 Trading days as at Yesterday)

Name	Price (RM)	Change (RM)
HEXTECH	27.600	+1.380
MPI	28.840	+0.840
KLK	22.840	+0.680
BKAWAN	21.300	+0.580
RAPID	21.820	+0.440
EG	1.400	+0.350
UTDPLT	15.700	+0.340
NAIM	0.930	+0.335
PANAMY	20.100	+0.320
SAM	4.950	+0.320

Top % Gainers (over 5 Trading days as at Yesterday)

Name	Price (RM)	Change (%)
AT	0.010	+100.00
SCOMIES	0.045	+80.00
NAIM	0.930	+56.30
DOLPHIN	0.015	+50.00
JOE	0.015	+50.00
MTRONIC	0.015	+50.00
PPJACK	0.955	+34.51
EG	1.400	+33.33
FOCUS	0.020	+33.33
СННВ	0.420	+29.23

Top Losers (over 5 Trading days as at Yesterday)

Name	Price (RM)	Change (RM)
DLADY	20.800	-1.720
HLFG	17.240	-0.420
HEIM	25.820	-0.300
DKSH	4.770	-0.280
CARLSBG	20.240	-0.240
FFB	1.100	-0.190
PERTAMA	2.600	-0.190
SKPRES	0.965	-0.165
CDB	4.110	-0.160
F&N	25.200	-0.160

Top % Losers (over 5 Trading days as at Yesterday)

Name	Price (RM)	Change (%)
KGROUP	0.005	-50.00
IMPIANA	0.050	-33.33
XOX	0.010	-33.33
XOXNET	0.025	-28.57
JADI	0.035	-22.22
CRG	0.200	-20.00
G3	0.020	-20.00
SWSCAP	0.225	-19.64
IQZAN	0.025	-16.67
SRIDGE	0.510	-16.39

Disclaimer: The information on this page is provided as a service to readers. It does not constitute financial advice and/or any investment recommendations. Past performance is not indicative of future

Welcome to

INVEST FAIR VIRTUAL BOOTHS




Kapital DX Sdn Bhd











Private Pension

Administrator

TED Optimus



Click here for more details



ORGANISED BY:













Price & Volume Distribution Charts (as at Yesterday)

Technical Analysis

DEFINITION: Shariah compliant stocks with Technical Analysis showing 5-days & 10-days Moving Average Price below Yesterday's Close over past 3 days and with Volume Spike.

CHART GUIDE: Volume Distribution Chart is a statistical interpretation of the current sentiment on each stock in graphical format. The highest bar categorized as >150k is likely to be traded by institutions or super dealers, while the lowest bar categorized as <15k usually represents retail investors. "Buy Up" refers to more buyers snatching up the lots queued at selling price. "Sell Down" refers to sellers selling their shares to the buying queue





ShareInvestor WebPro > Screener > Market Screener (FA &

TA)>select BURSA>add criteria

- > click Add Critaria
- Technical Analysis Conditions tab select (i) Moving Average Below Close (ii) Volume Spike
- Fundamental Analysis Conditions tab >select (iii) Revenue
 Prices & Other Conditions tab > select (iv) Is Shariah Compliant
- Prices & Other Conditions tab > select (iv) Is Shariah Compliar
 Technical Analysis Conditions tab select (v) Moving Average
- Prices & Other Conditions tab > select (vi) Last Done Price
- Technical Analysis Conditions tab select (vii) Moving Average Below Close

B. Conditions (Criteria Filters)

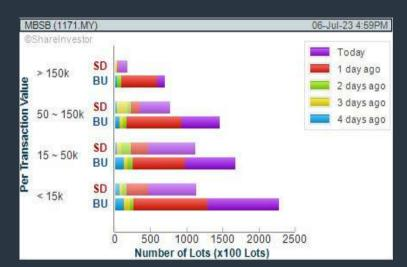
- Moving Average Below Close select (MA) type (5) below close price for type (3) days
- 2. Volume Spike Volume type (1) greater than type (5) days average 3. Revenue (*000) select (more than) type (1) for the past select (1)
- 3. Revenue ("000) select (more than) type (1) for the past select (1) financial year(s)
- 4. Is Shariah Compliant select Yes
- 5. Moving Average Below Close select (MA) type (10) below close price for type (3) days
- 6. Last Done Price select (more than) type (0.3)
- 7. Moving Average Below Close select (EMA) type (5) below close price for type (3) days
- > click Save Template > Create New Template type (Shariah Hot Stocks) > click Create
- > click Save Template as > select Shariah Hot Stocks >
- > click Screen Now (may take a few minutes)
- > Sort By: Select (Vol) Select (Desc)
- > Mouse over stock name > Charts > click C² Charts or Volume Distribution

Analysis 🕦

MBSB BANK BERHAD (1171)

C² Chart

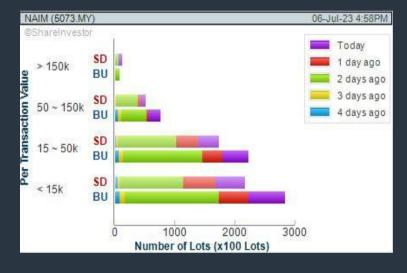




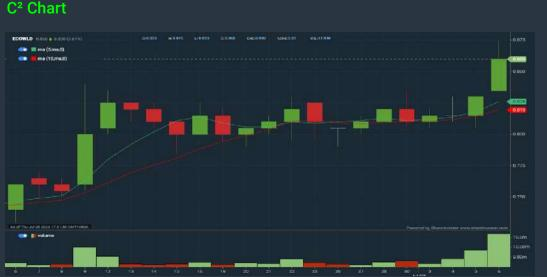
NAIM HOLDINGS BERHAD (5073) C² Chart



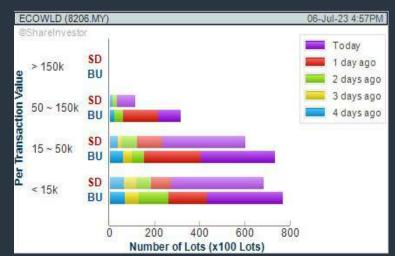




ECO WORLD DEVELOPMENT GROUP BERHAD (8206)







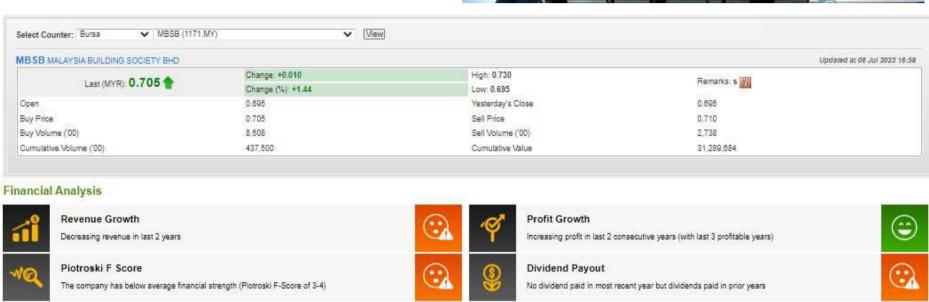
Disclaimer: The information on this page is provided as a service to readers. It does not constitute financial advice and/or any investment recommendations. Past performance is not indicative of future results. We assume no liability for damages resulting from or arising out of the use of such information. It would be best if you did your own research to make your personal investment decisions wisely or consult a licenced investment advisor.




COMPANY BACKGROUND

MBSB Bank Berhad is a full-fledged Islamic Bank. MBSB provides Consumer Banking, Business Banking, Trade Financing-I and Investment Holding. It practices Shariah Contracts and Concepts.









Be Allert

Watch Out

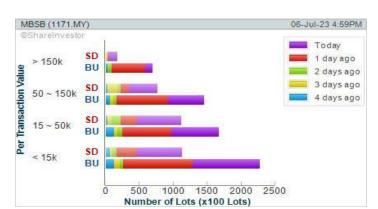


WebPro 9-Days Free Trial Registration (worth RM9) Sign Up Now



Key Statistics with Total Shareholder Returns





Disclaimer: The information on this page is provided as a service to readers. It does not constitute financial advice and/or any investment recommendations. Past performance is not indicative of future results. We assume no liability for damages resulting from or arising out of the use of such information. It would be best if you did your own research to make your personal investment decisions wisely or consult a licenced investment advisor.



Price & Volume Distribution Charts (as at Yesterday)

Technical Analysis

DEFINITION: Shariah compliant stocks with Technical Analysis showing Bullish Momentum and Price Uptrend. The share price closed at the highest price yesterday. The typical price was higher than the previous day's typical price.

CHART GUIDE: Volume Distribution Chart is a statistical interpretation of the current sentiment on each stock in graphical format. The highest bar categorized as >150k is likely to be traded by institutions or super dealers, while the lowest bar categorized as <15k usually represents retail investors. "Buy Up" refers to more buyers snatching up the lots queued at selling price. "Sell Down" refers to sellers selling their shares to the buying queue.

SHAREINVESTOR **WEBPR** step-by-step GUIDE ShareInvestor WebPro > Screener > Market Screener (FA &

TA)>select BURSA>add criteria

A. Criteria

- > click Add Criteria
- Fundamental Analysis Conditions tab >select (i) Revenue · Technical Analysis Conditions tab select (ii) Average Volume
- Prices & Other Conditions tab > select (iii) Last Done Price
- Prices & Other Conditions tab > select (iv) Is Shariah Compliant
- Technical Analysis Conditions tab select (v) RSI Overbought
- · Technical Analysis Conditions tab select (vi) Moving Average
- · Technical Analysis Conditions tab select (vii) CCI Overbought
- **B. Conditions (Criteria Filters)**
- 1. Revenue ("000) select (more than) type (1) for the past select (1) financial year(s)
- 2. Average Volume type (1) days average volume greater than type
- 3. Last Done Price select (more than) type (0.3)
- 4. Is Shariah Compliant select Yes 5. RSI Overbought select RSI 1 above 99 for 1 days
- 6. Moving Average Below Close select (MA) type (10) below close price for type (1) days
- 7. CCI Overbought select CCI (2) above (0) for (1) days
- > click Save Template > Create New Template type
- (Shariah Momentum Up Stocks) > click Create click Save Template as > select Shariah Momentum Up Stocks > click Save
- > click Screen Now (may take a few minutes)

Sort By: Select (Vol) Select (Desc)

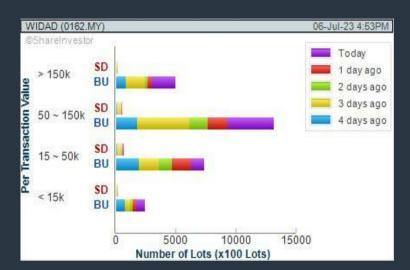
or Volume Distribution

Analysis

WIDAD GROUP BERHAD (0162)

C² Chart

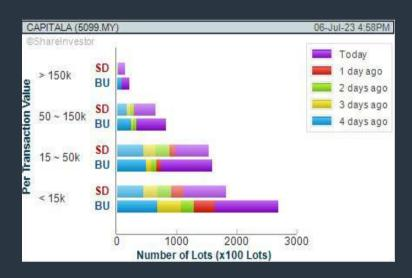




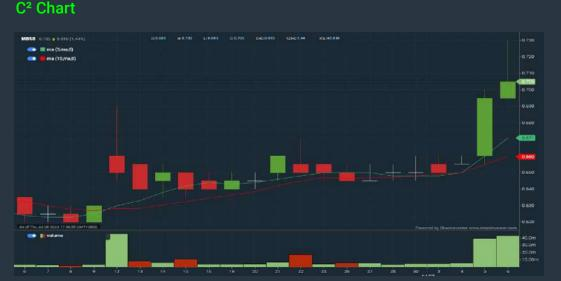
CAPITAL A BERHAD (5099)



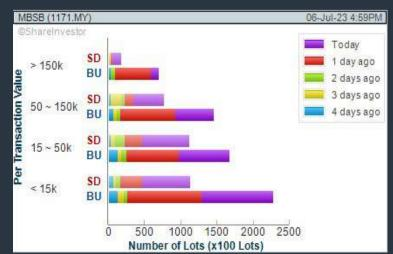




MBSB BANK BERHAD (1171)







Disclaimer: The information on this page is provided as a service to readers. It does not constitute financial advice and/or any investment recommendations. Past performance is not indicative of future







Bahasa Malaysia

Intermediate

Equities

Pelaburan Saham Tn. Faizal Yusop



12 Julai (Rabu) / 9-10 mlm

Butiran Webinar:

- Apa itu IPO?
- Kenapa syarikat terbitkan IPO?
- Struktur IPO dulu dan kini
- Kajian prestasi IPO terkini
- Senarai saham IPO 2023





Price & Volume Distribution Charts (as at Yesterday)

Technical Analysis

DEFINITION: Stocks with Technical Analysis showing 5-days & 10-days Moving Average Price below Close over past 1 days and with Volume Spike

CHART GUIDE: Volume Distribution Chart is a statistical interpretation of the current sentiment on each stock in graphical format. The highest bar categorized as >150k is likely to be traded by institutions or super dealers, while the lowest bar categorized as <15k usually represents retail investors. "Buy Up" refers to more buyers snatching up the lots queued at selling price. "Sell Down" refers to sellers selling their shares to the buying queue.

SHAREINVESTOR **WEBPR** step-by-step **GUIDE** ShareInvestor WebPro > Screener > Market Screener (FA & TA) > select BURSA > add criteria

- > click Add Criteria
- Technical Analysis Conditions tab select (i) Moving Average Below Close (ii) Volume Spike
- · Fundamental Ánalysis Conditions tab >select (iii) Revenue · Prices & Other Conditions tab > select (iv) Is Shariah Compliant
- · Technical Analysis Conditions tab select (v) Moving Average Relow Close
- · Prices & Other Conditions tab > select (vi) Last Done Price
- · Technical Analysis Conditions tab select (vii) Moving Average

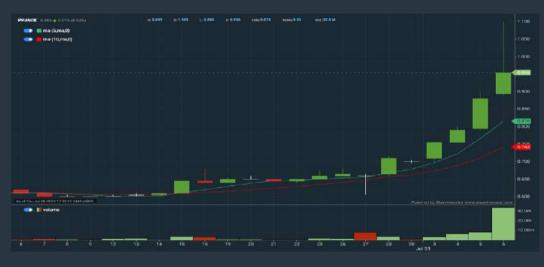
B. Conditions (Criteria Filters)

- . Moving Average Below Close select (MA) type (5) below close price for type (3) days
- 2. Volume Spike Volume type (1) greater than type (5) days average
- 3. Revenue ("000) select (more than) type (1) for the past select (1) financial year(s)
- 4. Is Shariah Compliant select NO
- 5. Moving Average Below Close select (MA) type (10) below close
- 6. Last Done Price select (more than) type (0.3)
 7. Moving Average Below Close select (EMA) type (5) below close
- > click Save Template > Create New Template type (Non-Shariah Hot Stocks) > click Create
- click Save Template as > select Non-Shariah Hot Stocks > click Save
- Sort By: Select (Vol) Select (Desc)

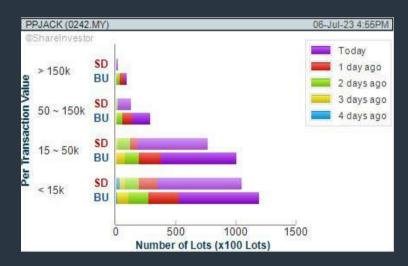
Mouse over stock name > Charts > click C2 Charts tab

PAPPAJACK BERHAD (0242)

C² Chart



Analysis

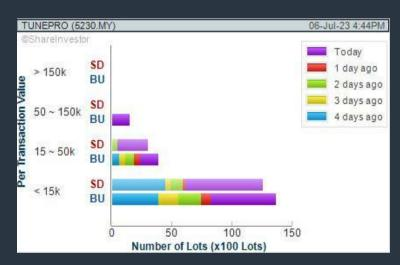


TUNE PROTECT GROUP BERHAD (5230)

C² Chart





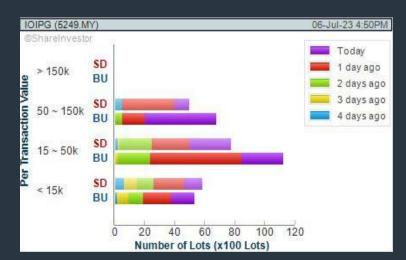


IOI PROPERTIES GROUP BERHAD (5249)

C² Chart







Disclaimer: The information on this page is provided as a service to readers. It does not constitute financial advice and/or any investment recommendations. Past performance is not indicative of future



8 Markets Data

Get access to data from Bursa, NYSE, Nasdaq, HKEX, SGX, IDX, SET & ASX

Management

- Profit & Loss Summary
- Stock Alert
- News & Events filtering
- Customizable column layout

Financial Analysis Statement

- Profit & Loss
- Balance Sheet
- Cash Flow Statement
- More than 20 Financial Ratios
- Dividend Analysis

Technical Charting

▶ C² chart (Customisable & Comprehensive)

Brokers' Call

Intrinsic Value Calculator

FactSheet

- Key Stock Information
- Ownership
- Consensus Estimates
- Annual Report
- Historical Price
- Insider Trades

What's new on WebPro (Stable Release 12.1.0)

In our effort to keep our platform at the forefront of trading technology, we have added on some new features onto our C2 Chart in WebPro

ADDITIONAL NEW FEATURES:

- Anchor selector for AVWAP, PVAT, and PAV indicators
- Volume profile indicator by date range
- **Moving Average Cross indicator**
- Guppy Multiple Moving Average (GMMA) indicator
- GoNoGo Trend Signal indicators
- SignallQ

So what are you waiting for? Head to our platform today and check out our new trading chart features and indicators. We're confident that you'll love the improvements we've made and that they'll help you become a more successful trader.

> Click here to start your 9 days FREE trial (Valued at RM10)





Price & Volume Distribution Charts (Over 5 trading days as at Yesterday)

Technical Analysis

DEFINITION: Stocks with Technical Analysis showing Bullish Momentum and Price Uptrend

CHART GUIDE: Volume Distribution Chart is a statistical interpretation of the current sentiment on each stock in graphical format. The highest bar categorized as >150k is likely to be traded by institutions or super dealers, while the lowest bar categorized as <15k usually represents retail investors. "Buy Up" refers to more buyers snatching up the lots queued at selling price. "Sell Down" refers to sellers selling their shares to the buying queue.

SHAREINVESTOR **WEBPR** step-by-step

ShareInvestor WebPro > Screener > Market Screener (FA & TA) > select BURSA > add criteria

- > click Add Criteria
- Fundamental Analysis Conditions tab >select (i) Revenue
- · Technical Analysis Conditions tab select (ii) Moving Average
- Technical Analysis Conditions tab select (iii) Average Volume Prices & Other Conditions tab > select (iv) Last Done Price
- · Technical Analysis Conditions tab select (v) Moving Average
- Technical Analysis Conditions tab select (v) Moving Average

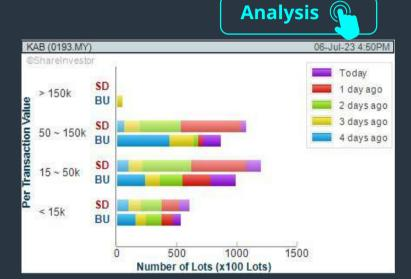
B. Conditions

- 1. Revenue select (more than) type (1) for the past select (1) financial
- 2. Moving Average Below Close select (MA) type (20) below close price for type (1) days
- 3. Average Volume type (5) days average volume type (10000) lots
- 4. Last Done Price select (more than) type (0.3) 5. Moving Average Below Close - select (MA) type (10) below close
- 6. Moving Average Bullish Crossover select (MA) type (5) crossed above select (MA) type (10)
- > click Save Template > Create New Template type (Non-Shariah Up-Trending Stocks) > click Create Click Save Template As > select Non-Shariah Up Trending Stocks > click Save
- > click Screen Now (may take a few minutes) Sort By: Select (Vol) Select (Desc)
- Mouse over stock name > Charts > click C2 Charts tab

KINERGY ADVANCEMENT BERHAD (0193)



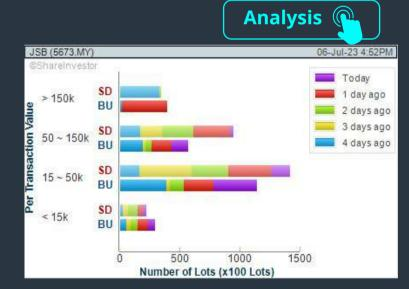




JENTAYU SUSTAINABLES BERHAD (5673)

C² Chart

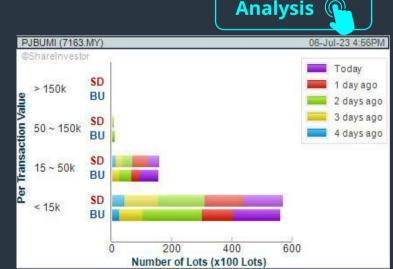




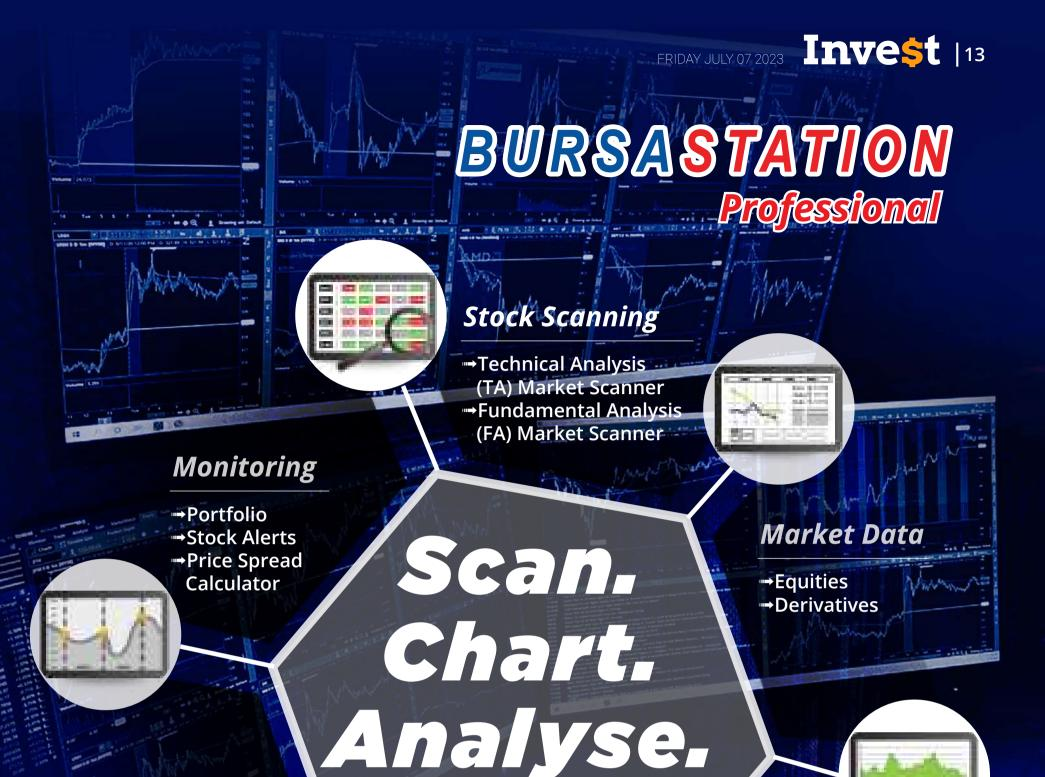
PJBUMI BERHAD (7163)

C² Chart





Disclaimer: The information on this page is provided as a service to readers. It does not constitute financial advice and/or any investment recommendations. Past performance is not indicative of future



Charts

- **→Intraday Charts**
- **→Interactive Charts**
- **→**Historical Charts
- →Volume Distribution Charts



Be The Intelligent Investor

Fundamentals

- **→** Factsheets
- **→** Financials
- **→**Insider Trades



Price Movements

- **→**Streaming Prices
- **™**Time & Sales
- **→**Trade Summary Matrix
- **→Quote Movements**
- →5 Levels Market Depth
- Historical Price Download

Brought to you as a collaborative effort by ShareInvestor and Bursa Malaysia, **BursaStation Professional** is designed with you, the user, in mind, as a user-friendly yet full of powerful features that will appeal to investors/traders who need instant access to fundamental, technical, and trading data, anytime, anywhere. **BursaStation Professional** is a state-of-the-art Stock Market Tracker with Charting Software that places in your hands the power to make better investment decisions.

CLICK HERE TO START YOUR 14-DAYS FREE TRIAL



Price & Total Shareholder Return (as at Yesterday)

Fundamental Analysis

DEFINITION: Share price of a company trading at a lower price as compared to its fundamentals (FA) such as financial performance and dividend, allowing it to be attractive to value investors.

CHART GUIDE: Total Shareholder Return (TSR) combines share price appreciation and dividend distributions paid to show the total return to the shareholder expressed as a percentage.



ShareInvestor WebPro > Screener > Market Screener (FA & TA) > select BURSA > add criteria

- > click Add Criteria
- Fundamental Analysis Conditions tab (i) Price Earnings Ratio
- · Fundamental Analysis Conditions tab >select (ii) CAGR of Net Earn-
- Fundamental Analysis Conditions tab >select (iii) Net Debt To Equity • Fundamental Analysis Conditions tab >select (iv) Return On Equity

B. Conditions

- 1. Price Earnings Ratio select (less than) type (15) times now 2. CAGR of Net Earnings - select (more than) type (10) % for the
- past type (3) financial year(s) 3. Net Debt To Equity - select (less than) type (1) for the past select (1) financial year(s)
- 4. Return On Equity (ROE) select (more than) type (10) % for the
- past select (1) financial year(s)
- > click Save Template > Create New Template type (Value Stock) > click Create
- > click Save Template as > select Value Companies >
- > click Screen Now (may take a few minutes)
- Sort by: Select (PE Ratio) Select (Ascending) > Mouse over stock name > Factsheet > looking for
- Total Shareholder Return

SUNMOW HOLDING BERHAD (03050)

C² Chart



Analysis

SUNMOW (03	050.MY)				
Period		Dividend Capital Received Appreciation		Total Shareholder Return	
	5 Days	¥	+0.050	L.	+4.76 %
Short Term Return	10 Days	8	+0.110		+11.11%
	20 Days	8	+0.110	•	+11.11 %
	3 Months	8	+0.470		+74.60 %
Medium Term Return	6 Months	•	+0.200		+22.22 %
	1 Year		+0.220		+25.00 %
Annualised Return	Annualised	*			+25.00 %

LINGKARAN TRANS KOTA HOLDINGS (6645)

C² Chart





Period		Dividend Capital Received Appreciation		Total Shareholder Return	
	5 Days	19	98		19
Short Term Return	10 Days	*	-0 005	1	-0.98%
	20 Days	*	*		12
	3 Months		+0.015	l l	+3,06 %
Medium Term Return	6 Months	(*)	-0.010		4.94%
	1 Year		+0.067	r	+15.30 %
	2 Years	0.250	+0.167		+123.37 %
Long Term Return	3 Years	0.450	+0.121		+148,70 %
	5 Years	0.950	+0.130		+288.00 %
Annualised Return	Annualised	*	28		+31.15 %

SCGM BERHAD (7247)

C² Chart





SCGM (7247.MY)						
Period			Capital Appreciation	Total Shareholder Return		
	5 Days	8	-0.010	į.	-5.71 W	
Short Term Return	10 Days	8	4.025	(I	4.17 %	
	20 Days	8	4.005	1	-0.86 %	
	3 Months		+0.010	1	+1.77 %	
Medium Term Return	6 Months	8	+0.070		+10,88 %	
	1 Year	101	+0.007	(+1.23 %	
	2 Years	0.068	4.040	1	+4.55 %	
Long Term Return	3 Years	0.141	+6 049		+36.12 %	
	5 Years	0.173	+0.267		+142,86 %	
Annualised Return	Annualised	8			+19.42 %	

Disclaimer: The information on this page is provided as a service to readers. It does not constitute financial advice and/or any investment recommendations. Past performance is not indicative of future

MAKE BETTER TRADING STRATEGIES

SHAREINVESTOR

STATION



8 Markets Data

▶ Get access to data from Bursa, NYSE, Nasdag, HKEX, SGX, IDX, SET & ASX

Intraday Data

- Market Depth
- Trade Summary Matrix & Chart
- Times & Sales
- Intraday Market Ticker

Market Screener

- ▶ 96 criteria ranging from FA, TA, Consensus Estimate
- Real-time Data

Dynamic Chart

- ▶ Candlestick Pattern Recognition
- 111 Indicators

0

- > 39 Drawing Tools
- ▶ Performance Comparison Chart

Power Frame

 Combining few Dynamic Charts together with intraday information in one frame

Technical Analysis

Fundamental Analysis

Financial Analysis Statement

- Profit & Loss
- Balance Sheet
- Cash Flow Statement
- More than 20 Financial Ratios
- Dividend Analysis

Start your 18 days FREE trial now (Valued at RM82)



FactSheet

- Key Stock Information
- Ownership
- Consensus Estimates
- Annual Report
- Historical Price
- Insider Trades





Price & Total Shareholder Return (as at Yesterday)

Fundamental Analysis

DEFINITION: Company revenue is growing and making good quality of earnings with positive Free Cash Flow.

CHART GUIDE: Total Shareholder Return (TSR) combines share price appreciation and distributions paid to show the total return to the shareholder expressed as a percentage.



ShareInvestor WebPro > Screener > Market Screener (FA & TA) > select BURSA > add criteria

- A.Criteria
- 1.Fundamental Analysis Conditions tab >select (i) Free Cash Flow, (ii) Revenue Growth, (iii) Gross Profit (Earnings) Margin, (iv) Quality of Earnings, (v) Total Shareholder Returns,
- > click Add Criteria
- 2. Fundamental Analysis Conditions tab > select (vi) Total Shareholder Returns
- > click Add Criteria

B.Conditions (Criteria Filters)

- 1.Free Cash Flow select (more than) type (1) for the past select (1) financial year(s)
- 2. Revenue Growth select (more than) type (1) for the past select (1) financial year(s)
- 3.Gross Profit (Earnings) Margin select (more than) type (30) % for the past select (1) financial year(s)
- 4.Quality of Earnings select (more than) type (1) for the past select
- (1) financial year(s) 5.Total Shareholder Return - select (more than) type (5) % for the
- past select (3) financial year(s) 6.Total Shareholder Return – select (more than) type (5) % for the past select (5) financial year(s)
- > click Save Template > Create New Template type (Growth Companies) > click Create
- > click Save Template as > select Growth Companies > click Save
- > click Screen Now (may take a few minutes)
- > Sort By: Select (Revenue Growth) Select (Desc)
- > Mouse over stock name > Factsheet > looking for **Total Shareholder Return**

Analysis

CLASSIC SCENIC BERHAD (7202)



Period		Dividend Capital Received Appreciation		Total Shareholder Return	
	5 Days	12	-0.005	La Company	-1.15 %
Short Term Return	10 Days	15	-0.005	l.	-1.15 %
	20 Days	9	-0.015	1	3.27 %
	3 Months	9	-0 173	_	-28.69 5
Medium Term Return	6 Months	192	-0310		-41.89 5
	1 Year	(9	-0 007	1	-1.60 %
	2 Years	906	-0 083	_	-16.18 9
Long Term Return	3 Years	0.030	+0.203		+102.64
	5 Years	0.140	-0.040		+20.51
Annualised Return	Annualised	206		•	+3.80 %

FOCUS POINT HOLDINGS BERHAD (0157)





FOCUSP (0157	7.MY)				
Period		Dividend Received	Capital Appreciation	Total Shareholder Return	
	5 Days	12	1945)		- 61
Short Term Return	10 Days		-0.045	i i	-5.45 %
	20 Days	Or .	+0.040	ı	+5.41 %
	3 Months	127	-0 041	ĺ	4.59 %
Medium Term Return	6 Months	18	+0.091	1	+13.21 %
	1 Year	ē.	+0.280	•	+56,00 %
	2 Years	152	+0.219	•	+39.04 %
Long Term Return	3 Years	84	+0.580		+290.00 %
	5 Years	0.035	+0.695		+870.24 %
Annualised Return	Annualised	i.e	141		+57.53 %

IGB BERHAD (5606)





IGBB (5606.MY)					
Period	Period		Capital Appreciation	Total Shareholder Return	
	5 Days	9	-0.030	į	-1.51 %
Short Term Return	10 Days	٠	-0.010		-0.51%
	20 Days	-	48.913		40.67 %
	3 Months		-0.067	į.	331%
Medium Term Return	6 Months	+	+6.440		+28.95 %
	1 Year	ă.	+0.430		+32.43 %
	2 Years	0.193	+0.620	_	+60.67 %
Long Term Return	3 Years	0.279	+1.535		+497.07 %
	5 Years	0.603	+1.549		+523.60 %
Annualised Return	Annualised	44			+44.21 %

Disclaimer: The information on this page is provided as a service to readers. It does not constitute financial advice and/or any investment recommendations. Past performance is not indicative of future

Introducing



by SHAREINVESTOR®

General Meeting Suite (GM Suite), an end-to-end technology system to facilitate hybrid, virtual or physical Annual General Meetings.

THE GOLD STANDARD SOLUTION FOR AGM/EGM





Price & Total Shareholder Return (as at Yesterday)

Fundamental Analysis

DEFINITION: Company is paying out dividend with low or moderate leverage.

CHART GUIDE: Total Shareholder Return (TSR) combines share price appreciation and distributions paid to show the total return to the shareholder expressed as a percentage.





ShareInvestor WebPro > Screener > Market Screener (FA & TA) > select BURSA > add criteria

A. Criteria

- > click Add Criteria
- Fundamental Analysis Conditions tab >select (i) Dividend Yield Fundamental Analysis Conditions tab >select (ii) Dividend Payout
- (Historical) Fundamental Analysis Conditions tab >select (iii) Total Debt To
- Equity
- Fundamental Analysis Conditions tab >select (iv) Total Shareholder Returns
- Fundamental Analysis Conditions tab >select (v) Total Shareholder Returns
- Fundamental Analysis Conditions tab / >select (vi) CAGR of Dividend Per Share
- Fundamental Analysis Conditions tab >select (vii) CAGR of Dividend Per Share

B. Conditions (Criteria Filters)

- 1. Dividend Yield select (more than) type (1) % for the past select (1)
- 2. Dividend Payout (Historical) select (between) type (0.5) to type (1) times for the past select (1) financial year(s)
- 3. Total Debt to Equity select (less than) type (1) for the past select (1) financial year(s)
- 4. Total Shareholder Return - select (more than) type (5) % for the past select (3) financial year(s)
- 5. Total Shareholder Return - select (more than) type (5) % for the past select (5) financial year(s)
- (30) % for the past select (5) financial year(s) 7. CAGR of Dividend Per Share – select (more than) type (1) % for the past select (5) financial year(s)
- > click Save Template > Create New Template type
- (Dividend Companies) > click Create
- > click Save Template as > select Dividend Companies >
- > click Screen Now (may take a few minutes)
- > Sort By: Select (Dividend Yield) Select (Desc)
- > Mouse over stock name > Factsheet > looking for Total Shareholder Return

UNITED PLANTATIONS BERHAD (2089)

C² Chart



Analysis

UTDPLT (2089	.MY)				
Period		Dividend Received	Capital Appreciation	Total Shareholder Return	
	5 Days	12	+0.340	l l	+2.21 %
Short Term Return	10 Days	15	+0.700	•	+4.67 %
	20 Days	9	+0.540	•	+3.56 %
	3 Months	192	-0.265	1	-1.66 %
Medium Term Return	6 Months	192	+0.716		+4.78 %
	1 Year		+2.071	-	+15.20 %
	2 Years	1.150	+2.468		+27.34 %
Long Term Return	3 Years	2.000	+3.205		+41.86 %
	5 Years	4.750	+4.038		+75.36 %
Annualised Return	Annualised	88	*		+11.89 %

FORMOSA PROSONIC INDUSTRIES (9172)

C² Chart





FPI (9172.MY)					
Period		Dividend Received	Capital Appreciation	Total Shareholder Return	
	5 Days	1	+0.030	1	+1.27 %
Short Term Return	10 Days	82	820		- 28
	20 Days	82	-0.010		-0.41%
	3 Months	82	-0610	- (-20.27 %
Medium Term Return	6 Months	12	-0 820	1 -	-25.47 %
	1 Year	82	-0.280	•	-10.45 %
	2 Years	0.200	-0.270	1.0	-2.62%
Long Term Return	3 Years	0.345	+0.910		+83.89 %
	5 Years	0.550	+1.110	page 1	+128.68 %
Annualised Return	Annualised	82	920		+17.99 %

JAYCORP BERHAD (7152)

C² Chart





AYCORP (715	2.MY)				
Period		Dividend Received	Capital Appreciation	Total Shareholder Return	
	5 Days	12	0.005	I	-0.72 %
Short Term Return	10 Days	19	-0.010	l l	-1.44%
20 Da	20 Days	ж	-0.006	ı	43.72 %
Medium Term Return	3 Months	14	-0.020	I	-2.84 %
	6 Months		-0 02S	ı	3.52%
	1 Year	.5	-0 005	ı	0.72%
	2 Years	0.055	-0.150		-11.36 %
Long Term Return	3 Years	0.205	+0.232		+96.47 %
	5 Years	0.355	+0.272		+151.821
Annualised Return	Annualised	12	0		+20.29 %





Made of Stories

by people who design, craft and live. Handmade with love in Italy to last generations, since 1912.

poltronafrau.com

Scan to activate the augmented reality experience.





BROKERS' CALL

FRIDAY JULY 07 2023 Invest | 20

Week: 30 June 2023 – 6 July 2023		More Bro	okers' Call
AMINVESTMENT BANK See More	Call	Target Price	Release Date
Duopharma Biotech Berhad (7148)	BUY	RM1.95	04 Jul 2023
FGV Holdings Berhad (5222)	HOLD	RM1.35	03 Jul 2023
Kim Loong Resources Berhad (5027)	HOLD	RM1.70	30 Jun 2023
LPI Capital Berhad (8621)	HOLD	RM12.70	30 Jun 2023
APEX See More	Call	Target Price	Release Date
Aurelius Technologies Berhad (5302)	BUY	RM2.90	30 Jun 2023
BIMB SECURITIES SDN BHD See More	Call	Target Price	Release Date
UMW Holdings Berhad (4588)	BUY	RM4.570	06 Jul 2023
CGS CIMB See More	Call	Target Price	Release Date
QL Resources Berhad (7084)	ADD	RM6.10	30 Jun 2023
KENANGA See More	Call	Target Price	Release Date
Sunway Construction Group Berhad (5263)	OUTPERFORM	RM2.13	04 Jul 2023
Yinson Holdings Berhad (7293)	OUTPERFORM	RM3.65	03 Jul 2023
MALACCA SECURITIES SDN BHD See More	Call	Target Price	Release Date
Kim Loong Resources Berhad (5027)	HOLD	RM1.89	30 Jun 2023
MIDF See More	Call	Target Price	Release Date
Affin Bank Berhad (5185)	NEUTRAL	RM1.82	06 Jul 2023
S P Setia Berhad (8664)	BUY	RM0.71	06 Jul 2023

UOB KAYHIAN See More	Call	Target Price	Release Date
Carlsberg Brewery Malaysia Berhad (2836)	BUY	DM27.00	05 Jul 2022
Carisberg Diewery Malaysia Derriad (2030)	DUT	RM27.00	05 Jul 2023
Eastern & Oriental Berhad (3417)	BUY	RM0.40	05 Jul 2023
EG Industries Berhad (8907)	BUY	RM1.46	04 Jul 2023
KUB Malaysia Berhad (6874)	BUY	RM0.63	05 Jul 2023
Telekom Malaysia Berhad (4863)	BUY	RM5.88	04 Jul 2023

LONG COMPANIES

FRIDAY JULY 07 2023



DEFINITION: Top 8 stocks with Technical Analysis plus Pattern Matching by 60 pre-defined indicators by the system showing a higher probability of bullish sentiment on the share price.



ShareInvestor WebPro > Screener > Predefined TA Screens > select market BURSA > Most Long Signals > click Scan Results or mouse over each company



JIANKUN INTERNATIONAL BERHAD (8923.MY)

JIANKUN

Price updated at 06 Jul 2023 16:57

Change: -0.005 Volume: **3,095** Last: **0.205** Range: **0.205 - 0.205** Change (%): -2.38

TA Scanner Results based on historical data up to 06 Jul 2023

Condition	Signal	Explanation
Accumulation Distribution: Bullish Accumulation Distribution	Long	Accumulation distribution increasing for the last 7 days
Bollinger Band: Bullish Long Term Volatility Breakout and Trending	Long	 Close price above upper bollinger band(33,1). Volume above average volume(50). Average volume(50) is above 300,000.
Bollinger Band: Bullish Lower Bollinger Band Support	Long	 Low 1 day ago below lower bollinger band(20,2). Close above close 1 day ago. Average volume(5) is above 100,000.
Bollinger Band: Bullish Short Term Volatility Breakout and Trending	Long	 Close price above upper bollinger band(33,1). Volume above average volume(10). Average volume(10) is above 300,000.
Bollinger Band: High Above Upper Bollinger Band	Neutral	 High above upper bollinger band(14,2). Average volume(5) is above 100,000.
CCI: Bearish CCI Overbought And Reversing	Short	1. CCI(26) above 100 and CCI(26) 1 day ago increasing for the last 3 days. 2. CCI(26) below CCI(26) 1 day ago
DM: Bullish Directional Movement	Long	-DI(14) crossed below +DI(14)
Donchian Channels: High Above Upper Donchian Channels	Long	High crossed above the upper Donchian Channel(14,4)
Parabolic SAR: Bearish Parabolic SAR Reversal	Neutral	 Parabolic SAR 1 day ago above close price 1 day ago for the last 5 days. Parabolic SAR below close price
RSI: Short Term RSI 50 Bullish Crossover	Long	1. RSI(20) crossed above 50 within the last 1 day and RSI(20) 1 day ago below 50 for the last 5 days. 2. Volume above average volume(125). 3. Average volume(5) is above 100,000.



CUSCAPI BERHAD (0051.MY)

CUSCAPI

Price updated at 06 Jul 2023 16:59

Change: -0.005 Volume: **18,020** Last: **0.170** Range: **0.165 - 0.175** Change (%): **-2.86**

TA Scanner Results based on historical data up to 06 Jul 2023

Condition	Signal	Explanation
Bollinger Band: Bullish Long Term Volatility Breakout and Trending	Long	 Close price above upper bollinger band(33,1). Volume above average volume(50). Average volume(50) is above 300,000.
Bollinger Band: Bullish Short Term Volatility Breakout and Trending	Long	 Close price above upper bollinger band(33,1). Volume above average volume(10). Average volume(10) is above 300,000.
DM: Bullish Directional Movement	Long	-DI(14) crossed below +DI(14)
MACD: Bullish MACD Crossover	Long	1. MACD(12,26) diff line crossed above the MACD(12,26) signal line. 2. MACD Histogram(12,26) is above 0.
RSI: Short Term RSI 50 Bullish Crossover	Long	1. RSI(20) crossed above 50 within the last 1 day and RSI(20) 1 day ago below 50 for the last 5 days. 2. Volume above average volume(125). 3. Average volume(5) is above 100,000.

ECONFRAME BERHAD

EFRAME

Price updated at 06 Jul 2023 16:58

Last: 0.925	Change: -0.005	Volume: 10,883
Last: 0.925	Change (%): -0.54	Range: 0.905 - 0.935

TA Scanner Results based on historical data up to 06 Jul 2023

Condition	Signal	Explanation
Bollinger Band: Bullish Short Term Volatility Breakout and Trending	Long	 Close price above upper bollinger band(33,1). Volume above average volume(10). Average volume(10) is above 300,000.
Bollinger Band: High Above Upper Bollinger Band	Neutral	 High above upper bollinger band(14,2). Average volume(5) is above 100,000.
DM: Bullish Directional Movement	Long	-DI(14) crossed below +DI(14)
Donchian Channels: High Above Upper Donchian Channels	Long	High crossed above the upper Donchian Channel(14,4)
MA: Bullish Price Crossover	Long	 Close price crossed above MA(40) within the last 1 day. Previous day close price is below the MA(10) for the last 5 days
RSI: Short Term RSI 50 Bullish Crossover	Long	1. RSI(20) crossed above 50 within the last 1 day and RSI(20) 1 day ago below 50 for the last 5 days. 2. Volume above average volume(125). 3. Average volume(5) is above 100,000.
Volume: Volume Spike	Long	 Volume is more than 500% above average volume(10). Volume above 200000. Close price above 0.10
Williams %R: Bearish Williams %R	Short	1. Williams %R(26) between 0 and -20. 2. Average volume(5) is above 100,000.



MALAYSIA BUILDING SOCIETY BERHAD (1171.MY)

Price updated at 06 Jul 2023 16:59

Last: 0.705	Change: +0.010	Volume: 437,500
Last: U./U3	Change (%): +1.44	Range: 0.695 - 0.730

TA Scanner Results based on historical data up to 06 Jul 2023

TA Scanner Results based on historical data up to 00 Jul 2023						
Condition	Signal	Explanation				
Bollinger Band: High Above Upper Bollinger Band	Neutral	 High above upper bollinger band(14,2). Average volume(5) is above 100,000. 				
CCI: Bearish CCI Overbought And Reversing	Short	1. CCI(26) above 100 and CCI(26) 1 day ago increasing for the last 3 days. 2. CCI(26) below CCI(26) 1 day ago				
Donchian Channels: High Above Upper Donchian Channels	Long	High crossed above the upper Donchian Channel(14,4)				
Price: New 52 Week High	Long	 Stock reach a new 52 week high. Average volume(30) is above 50000. 				
Volume: 10 Days large value Buy Up trade	Long	1. 150K value Buy Up greater than Sell Down by 20% for 10 days. 2. 50K-100K value Buy Up greater than Sell Down by 20% for 10 days. 3. Average volume(10) is above 1000000				
Volume: 5 Days large value Buy Up trade	Long	1. 150K value Buy Up greater than Sell Down by 20% for 5 days. 2. 50K-100K value Buy Up greater than Sell Down by 20% for 5 days. 3. Average volume(10) is above 1000000				
Williams %R: Bearish Williams %R	Short	1. Williams %R(26) between 0 and -20. 2. Average volume(5) is above 100,000.				

Disclaimer: The information on this page is provided as a service to readers. It does not constitute financial advice and/or any investment recommendations. Past performance is not indicative of future results. We assume no liability for damages resulting from or arising out of the use of such information. It would be best if you did your own research to make your personal investment decisions wisely or consult a licenced investment advisor.





SIME DARBY PROPERTY BERHAD (5288.MY)

SIMEPROP

Price updated at 06 Jul 2023 16:57

Volume: **45,347** Change: **-0.005** Last: **0.475** Change (%): -1.04 Range: **0.470 - 0.485**

TA Scanner Results based on historical data up to 06 Jul 2023

Condition	Signal	Explanation
Bollinger Band: Bullish Long Term Volatility Breakout and Trending	Long	 Close price above upper bollinger band(33,1). Volume above average volume(50). Average volume(50) is above 300,000.
Bollinger Band: Bullish Short Term Volatility Breakout and Trending	Long	 Close price above upper bollinger band(33,1). Volume above average volume(10). Average volume(10) is above 300,000.
Bollinger Band: High Above Upper Bollinger Band	Neutral	 High above upper bollinger band(14,2). Average volume(5) is above 100,000.
Candlestick: Bullish Engulfing	Long	Bullish: Engulfing
Donchian Channels: High Above Upper Donchian Channels	Long	High crossed above the upper Donchian Channel(14,4)
MA: Medium Term Bullish Moving Average Crossover	Long	MA(25) crossed above MA(50) within the last 1 day.
Parabolic SAR: Bearish Parabolic SAR Reversal	Neutral	Parabolic SAR 1 day ago above close price 1 day ago for the last 5 days. Parabolic SAR below close price
Williams %R: Bearish Williams %R	Short	1. Williams %R(26) between 0 and -20. 2. Average volume(5) is above 100,000.

EVERSENDAI CORPORATION BERHAD (5205.MY)

SENDAI

Price updated at 06 Jul 2023 16:59

	Change: -	Volume: 17,520
Last: 0.145	Change (%): -	Range: 0.140 - 0.155

TA Scanner Results based on historical data up to 06 Jul 2023

Condition	Signal	Explanation
Bollinger Band: Bullish Long Term Volatility Breakout and Trending	Long	 Close price above upper bollinger band(33,1). Volume above average volume(50). Average volume(50) is above 300,000.
Bollinger Band: Bullish Short Term Volatility Breakout and Trending	Long	 Close price above upper bollinger band(33,1). Volume above average volume(10). Average volume(10) is above 300,000.
Bollinger Band: High Above Upper Bollinger Band	Neutral	1. High above upper bollinger band(14,2). 2. Average volume(5) is above 100,000.
Donchian Channels: High Above Upper Donchian Channels	Long	High crossed above the upper Donchian Channel (14,4)
MACD: Bullish MACD Crossover	Long	1. MACD(12,26) diff line crossed above the MACD(12,26) signal line. 2. MACD Histogram(12,26) is above 0.
Parabolic SAR: Bearish Parabolic SAR Reversal	Neutral	Parabolic SAR 1 day ago above close price 1 day ago for the last 5 days. Parabolic SAR below close price
Volume: Volume Spike	Long	1. Volume is more than 500% above average volume(10). 2. Volume above 200000. 3. Close price above 0.10
Williams %R: Bearish Williams %R	Short	1. Williams %R(26) between 0 and -20. 2. Average volume(5) is above 100,000.

Disclaimer: The information on this page is provided as a service to readers. It does not constitute financial advice and/or any investment recommendations. Past performance is not indicative of future results. We assume no liability for damages resulting from or arising out of the use of such information. It would be best if you did your own research to make your personal investment decisions wisely or consult a licenced investment advisor.

SDS GROUP BERHAD (0212.MY)

SDS

Price updated at 06 Jul 2023 16:58

Last: 0.675	Change: -0.015	Volume: 62,590
Last: U.073	Change (%): -2.17	Range: 0.660 - 0.735

TA Scanner Results based on historical data up to 06 Jul 2023

Condition	Signal	Explanation
Bollinger Band: Bullish Long Term Volatility Breakout and Trending	Long	1. Close price above upper bollinger band(33,1). 2. Volume above average volume(50). 3. Average volume(50) is above 300,000.
Bollinger Band: Bullish Short Term Volatility Breakout and Trending	Long	 Close price above upper bollinger band(33,1). Volume above average volume(10). Average volume(10) is above 300,000.
Bollinger Band: High Above Upper Bollinger Band	Neutral	 High above upper bollinger band(14,2). Average volume(5) is above 100,000.
CCI: Bearish CCI Overbought And Reversing	Short	1. CCI(26) above 100 and CCI(26) 1 day ago increasing for the last 3 days. 2. CCI(26) below CCI(26) 1 day ago
Donchian Channels: High Above Upper Donchian Channels	Long	High crossed above the upper Donchian Channel(14,4)
MA: Short Term Bullish Moving Average Crossover	Long	MA(10) crossed above MA(15) within the last 1 day.
RSI: Short Term RSI 50 Bullish Crossover	Long	1. RSI(20) crossed above 50 within the last 1 day and RSI(20) 1 day ago below 50 for the last 5 days. 2. Volume above average volume(125). 3. Average volume(5) is above 100,000.
Williams %R: Bearish Williams %R	Short	1. Williams %R(26) between 0 and -20. 2. Average volume(5) is above 100,000.



JISHAN BERHAD (03040.MY)

JISHAN

Price updated at 06 Jul 2023 16:14

0 200	Change: -	Volume: 1,500
Last: 0.390	Change (%): -	Range: 0.390 - 0.390

TA Scanner Results based on historical data up to 06 Jul 2023

Condition Signal Explanation						
Bollinger Band: High Above Upper Bollinger Band	Neutral	 High above upper bollinger band(14,2). Average volume(5) is above 100,000. 				
DM: Bullish Directional Movement	Long	-DI(14) crossed below +DI(14)				
Donchian Channels: High Above Upper Donchian Channels	Long	High crossed above the upper Donchian Channel (14,4)				
MA: Short Term Bullish Moving Average Crossover	Long	MA(10) crossed above MA(15) within the last 1 day.				
RSI: Short Term RSI 50 Bullish Crossover	Long	1. RSI(20) crossed above 50 within the last 1 day and RSI(20) 1 day ago below 50 for the last 5 days. 2. Volume above average volume(125). 3. Average volume(5) is above 100,000.				
Stochastic: Fast Stochastic Buy Signal	Long	1. Fast Stochastic(15,5) %K crossed above 20. 2. Fast Stochastic(15,5) %K 1 day ago was below 20 for the last 5 days. 3. Average volume(30) is above 50000				
Volume: Volume Spike	Long	 Volume is more than 500% above average volume(10). Volume above 200000. Close price above 0.10 				

Brand Finance®





Malaysia 100 2023

The annual report on the most valuable and strongest Malaysian brands May 2023

Foreword.



Alex Haigh Managing Director, **Brand Finance** Asia Pacific

What makes a brand valuable? That is the question this study answers.

A commitment to customers, cutting edge technology, new approaches to service delivery, an understanding of market needs and the capability to take advantage of them are all root causes of why brands rise and fall in our rankings.

Ultimately, however, it is not Brand Finance but customers and other stakeholders that decide how valuable a brand is. They do this by voting with their minds and feet to choose which brands are their favourites.

With this in mind, Brand Finance's brand valuation study starts with a deep review of what people think about brands. We study the views of over 100,000 respondents worldwide including over 25,000 in the Asia Pacific region covering brand awareness, consideration and many measures of brand reputation. This produces an understanding of a brand strength.

Given that at Brand Finance, our reason for being is to "bridge the gap between marketing and finance" to help communicate the benefits of marketing and branding to financial teams the next step is to combine this analysis of brand perceptions with financial analysis of the business the brand is used for. This enables us to define the brand value.

By conducting these two phases together, we as brand managers are able to identify what are the root causes of brand value in order to guide brands' positioning, their promotional activities, their products, services and prices and their approach for all other manner of marketing tool.

By valuing brands, we provide a mutually intelligible language for marketing and finance teams. Marketers then have the ability to communicate the significance of what they do, and boards can use the information to chart a course that maximises profits.

Without knowing the precise, financial value of an asset, how can you know if you are maximising your returns? If you are intending to license a brand, how can you know you are getting a fair price? If you are intending to sell, how do you know what the right time is? How do you decide which brands to discontinue, whether to rebrand and how to arrange your brand architecture? How do you know how much to spend behind each brand?

Brand Finance has conducted thousands of brand and branded business valuations to help answer these questions.

And answering them is particularly important in our region. Understanding the value that brands bring and maximising it will help bring growth, profitability and worldwide

We hope you find this study and its associated analyses interesting, and that it enables you to explain and improve the value of brands in businesses you are working in or advising. If you need any help in doing so, the team and I are here to continue the conversation with you.





Brand Value Ranking (USDm).

Top 100 most valuable Malaysian brands 1-50

2023 Rank	2022 Rank		Brand	Sector	2023 Brand Value	Brand Value Change	2022 Brand Value	2023 Brand Rating	2022 Brand Rating
1	1	+	PETRONAS	Oil & Gas	12,712	-7%	13,596	AAA	AAA
2	3	1	Maybank	Banking	3,946	+1%	3,903	AAA	AAA
3	2	+	Genting	Leisure & Tourism	3,623	-19%	4,493	AAA-	AAA
4	4	←	CIMB	Banking	2,492	+7%	2,333	AA+	AAA-
5	6	1	Sime Darby	Conglomerates	2,103	-3%	2,177	AA	AA
6	5	•	Tenaga Nasional	Utilities	1,853	-17%	2,238	AAA-	AAA-
7	7	+	Public Bank	Banking	1,812	-5%	1,905	AAA	AAA
8	9	1	airasia	Airlines	1,343	-7%	1,444	AAA-	AAA-
9	8	+	Maxis	Telecoms	1,223	-17%	1,474	AA+	AAA-
10	10	←	TM	Telecoms	1,019	-6%	1,083	AAA-	AAA-
11	11	+	RHB Bank	Banking	•	•			
12	12	←	YTL	Engineering & Construction					
13	14	1	Hong Leong Financial	Banking	•	•			
14	13	•	DiGi	Telecoms	•				
15	16	1	101	Conglomerates	•	•			
16	17	1	Axiata	Telecoms	•	•	0	a	
17	15	1	Celcom	Telecoms	•	•	1		
18	19	1	Sunway	Conglomerates	•				
19	21	1	Berjaya	Leisure & Tourism	•	•			
20	27	1	AmBank	Banking	•				
21	24	1	Gamuda	Engineering & Construction	•	•		a	
22	31	1	Batu Kawan	Chemicals	•				
23	18	+	Astro Malaysia	Media	•	•			
24	23	•	Berjaya Land	Hotels	•				
25	35	1	Bank Rakyat	Banking	•			•	
26	22	•	MISC	Logistics	•				
27	26	+	KLK	Food	•	•	•	a	
28	25	•	Felda Global Ventures	Food	•	a			
29	28	+	U Mobile	Telecoms	•	•	a		
30	30	+	Hap Seng	Conglomerates	•	<u> </u>			
31	20	+	Top Glove	Chemicals	•	•	•		
32	29	+	IJM	Engineering & Construction	•	a	a		
33	32	+	Bank Islam	Banking	•	<u> </u>			
34	34	+	Dutch Lady Milk	Food	•	<u> </u>	•		
35	33	1	Setia	Real Estate	1	•	a		•
36	51	1	Alliance Bank	Banking	•	•	•	•	•
37	39	1	Scientex	Chemicals		•	<u> </u>	•	•
38	38	+	100 Plus	Soft Drinks	•	•	•	•	•
39	44	1	Malaysia Airlines	Airlines	•	•	1	a	
40	40	+	Affin Bank	Banking	•	•	•	•	•
41	42	1	TIME dotCom	Telecoms	•	•	1	<u></u>	
42	47	1	Eco World	Real Estate	•	•	<u> </u>	•	•
43	37	+	Proton	Automobiles	•	•	<u> </u>	•	•
44	41	+	Padini	Retail	•	•	<u> </u>	•	•
45	50	1	Etiqa	Insurance	•	•	<u> </u>	•	•
46	45	+	Boustead	Conglomerates	•	•	<u> </u>	•	•
47	43	•	Takaful Malaysia	Insurance	•	•	<u> </u>	•	•
48	36	+	Sapura Energy	Oil & Gas	•	•	<u> </u>	•	•
49	58	1	QL Resources	Food	•	•	<u> </u>	•	•
50	48	•	Magnum	Leisure & Tourism		۵			



Brand Value Ranking.

Top 100 most valuable Malaysian brands 51-100

2023 Rank	2022 Rank		Brand	Sector	2023 Brand Value	Brand Value Change	2022 Brand Value	2023 Brand Rating	2022 Brand Rating
51	46	+	Kossan	Chemicals	<u> </u>	a	•		
52	53	1	KPJ Healthcare	Healthcare Facilities	<u> </u>	a	a	0	0
53	61	1	UEM	Conglomerates	<u> </u>	₽	a		0
54	52	+	Parkson	Retail	0	₽	•	•	•
55	54	+	Malakoff	Utilities	0	a	0		
56	49	+	Hartalega	Chemicals	0			Ω.	
57	57	←	Press Metal	Mining, Metals & Minerals	0				
58	56	•	Mah Sing	Real Estate	<u> </u>				
59	62	1	UMW	Conglomerates	<u> </u>	•	•		
60	74	1	LPI Capital	Insurance	<u></u>				
61	60	•	Gas Malaysia	Utilities	<u> </u>	a	<u></u>		<u></u>
62	65	1	Matrix Concepts	Real Estate	<u> </u>	a	a		
63	63	+	MBSB	Banking		a	•		
64	55	•	Pos Malaysia	Logistics	<u> </u>	a	a		
65	59	•	V.S. Industry	Tech	<u> </u>	a	<u></u>		
66	77	1	Bank Muamalat	Banking		a	a		
67	76	1	FFM Group	Food		a	a		•
68	64	•	Tropicana	Real Estate	•				
69	72	1	Yes	Telecoms	<u> </u>	0	•		
70	69	•	DRB-Hicom	Automobiles	<u> </u>				
71	66	+	Westports	Commercial Services	<u> </u>	a	<u></u>		
72	67	•	IHH	Healthcare Facilities	•				
73	71	•	Malayan Flour Mills	Food	<u> </u>	a	•		
74	73	•	OSK	Conglomerates	<u> </u>	•	•		
75	-	New	Dumex	Food	•	a	a		•
76	68	•	Malaysia Airports	Airports	<u> </u>	a	•		
77	75	+	Pantai	Healthcare Facilities		a	a		a
78	78	←	Bursa Malaysia	Exchanges		a	a		•
79	81	1	UOA Development	Real Estate		a	•		•
80	79	+	Dialog	Oil & Gas	<u> </u>	a	a		
81	84	1	Malaysian Reinsurance	Insurance	<u> </u>	a	a		
82	82	←	Cahya Mata Sarawak	Engineering & Construction	<u> </u>	a	a		
83	83	←	Unifi	Telecoms	<u> </u>	a	a		
84	70	+	Media Prima	Media	<u> </u>	a	<u></u>		
85	86	1	Guan Chong	Food	<u> </u>	a	a		
86	85	+	Bumi Armada	Oil & Gas	•	•			•
87	80	+	Takaful IKHLAS	Insurance	•	•			
88	88	←	MCIS Life	Insurance	•	•			۵
89	90	1	Kulim Malaysia	Food	<u> </u>	a	<u></u>		
90	95	1	United Plantations	Food		•			۵
91	87	•	Bonia	Retail	<u> </u>	a	a		
92	91	•	Eastern & Oriental	Real Estate	<u> </u>	•	•		
93	92	•	Wah Seong	Engineering & Construction	•	1			•
94	93	•	MSM	Food	•	•			•
95	-	New	Ancom	Chemicals	•	0			
96	98	1	MMC	Conglomerates	0	a			
97	94	+	Star Publications (Malaysia)	Media	•	•			
98	100	1	Tan Chong Motor	Automobiles	1			•	Ω
99	-	New	Masteel	Mining, Metals & Minerals	•				0
100	97	+	Cagamas	Commercial Services		•	•	•	0

Smaller banks key winners in top 100 Malaysian brand rankings

- + Bank Rakyat, Alliance Bank and Bank Muamalat post double-digit improvements in brand value and ranking
- + PETRONAS defends Malaysia's most valuable brand title for 13th year; also bags strongest brand accolade
- + Bank Rakyat (up 49%) claims fastest growing brand in Malaysia title
- + Dumex, Ancom and Masteel make their first appearance in Malaysia's most valuable brands ranking



Bank Rakyat, Alliance Bank and Bank Muamalat post double-digit improvements in brand value and ranking

Among the most valuable brands in Malaysia, three banking brands charted a double-digit improvement in brand value and ranking this year – Bank Rakyat (brand value up 49% to \$382.73 million), Alliance Bank (brand value up 48% to \$240.3 million) and Bank Muamalat (brand value up to 26% to \$82.41 million) exhibiting an uptick reversal amidst a year marked by economic and geopolitical uncertainty.

Bank Rakyat, also the fastest growing brand in Malaysia in our rankings, jumped up the rankings by 10 spots to 25th position. The brand recorded a growth of 3.42% in its core operating income to RM5.90 billion (\$1.30 billion) at the end of 2022. Stronger financing growth in both its retail and business financing

segments flourished, contributing to the increase in brand value.

In 2023, it announced plans to digitalise its banking services, launching various new digital initiatives such as QR Pay to enhance convenience of banking transactions. Bank Rakyat has also been proactive in promoting sustainability initiatives by incentivising its customers to adopt renewable energy.

Alliance Bank rose 15 spots in our rankings to 36th position. The brand posted a 2.5% year-on-year increase in revenue, achieving an impressive RM1.25 billion (\$274 million) by the end of the 2022 financial year.

Top 10 Most Valuable Malaysian Brands

© Brand Finance Plc 2023













USD12.7 bn -6.5%



USD3.9 bn +1.1%



USD3.6 bn -19.4%



USD2.5 bn +6.8%



USD2.1 bn -3.4%













USD1.9 bn -17.2%



USD1.8 bn -4.9%




USD1.3 bn -7.0%



USD1.2 bn -17.0%



USD1.0 bn -5.8%



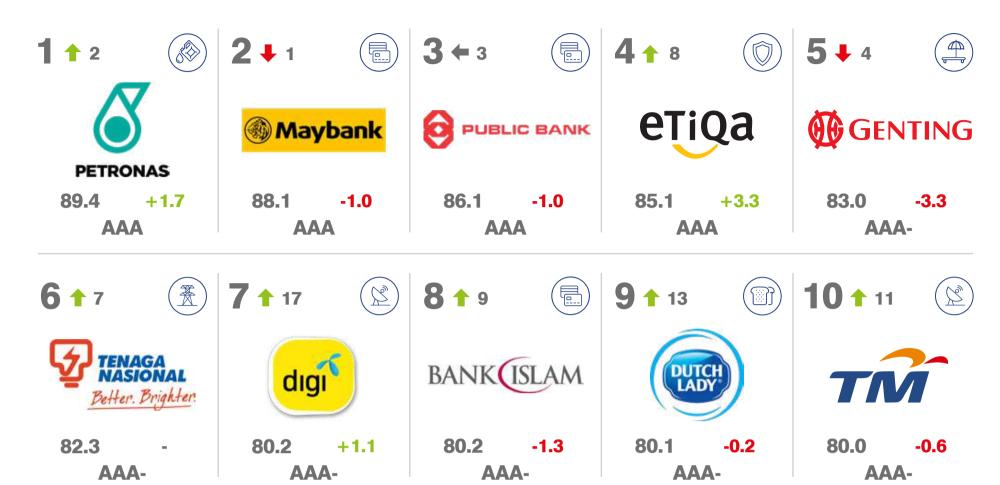
Its revenue was propelled by a higher net interest margin and client-based fee income. The brand continues to expand its SME customer base with the 2022 launch of BizSmart® eTrade, Malaysia's first mobile trade financing submission platform which aids SMEs in managing their business operations effectively. Alliance Bank remains steadfast in its sustainability goals via the incorporation of sustainable financing and embarking on sustainability campaigns to encourage other Malaysian brands to adopt sustainable business practices.

Bank Muamalat's ranking saw a boost of 11 places to claim the 66th position among Malaysia's most valuable brands. The brand is one of Malaysia's leading Islamic banks and specialises in aligning its products and services with Islamic values. It is also highly invested in playing a leading role in pursuing sustainability initiatives. In 2022, Bank Muamalat and utilities brand Malakoff announced a collaboration to promote the adoption of environmental, social and governance (ESG) initiatives in the nation. The two brands have also pledged to fund programmes that harness renewable energy to help businesses and individuals adopt sustainable energy solutions in a bid to help the country in reducing its carbon footprint.



Top 10 Strongest Malaysian Brands

© Brand Finance Plc 2023



PETRONAS defends Malaysia's most valuable brand title for 13th year; also bags strongest brand accolade

PETRONAS has retained the title of Malaysia's most valuable brand for the 13th consecutive year with its brand value dipping slightly by 7% to \$12.7 billion. In addition, it now lays claim to being Malaysia's strongest brand with a Brand Strength Index score improvement of 1.7 points to 89.4 with a corresponding brand strength rating of AAA.

PETRONAS continues to demonstrate resilience in the oil and gas sector despite experiencing an erratic year amidst a macroeconomic climate marked by geopolitical tensions and economic uncertainty. With travel restrictions lifted, Malaysia is expected to host 9.6 million travellers in 2023 and PETRONAS anticipates a surge in demand for fuel across the various sectors aviation, hospitality, food, beverage and transport. As demand for fuel rises, the world is moving towards energy transition, with liquified natural gas (LNG) emerging as the preferred fuel option. Being one of world's largest LNG manufacturers, PETRONAS remains committed to retaining its global market share in LNG manufacturing, solidifying its position as the nation's most valuable and strongest brand.





PETRONAS's resolve in safeguarding its position as a leading global energy supplier is evident in its plans for energy diversification. The brand does this by leveraging its use of renewable energy. In 2022, the brand opened its subsidiary's - PETRONAS Dagangan Bhd (PDB) – first electric vehicle (EV) charging hub and seeks to broaden its EV charging network in Malaysia.

In the middle of the year, PETRONAS also opened its clean energy subsidiary, **Gentari**, to supply the nation with low-carbon, cost-competitive energy in a bid to encourage the use of clean energy in Malaysia.

Gentari also envisions the expansion of its renewable energy capacity from 30 to 40 gigawatts by 2030 in Asia Pacific, with India and Australia as key markets for its expansion. In 2023, PETRONAS acquired the Australian renewables firm, Wirsol Energy, that possesses solar farms and battery energy storage

technologies. Doing so will help PETRONAS advance its aims in harnessing renewable energy.

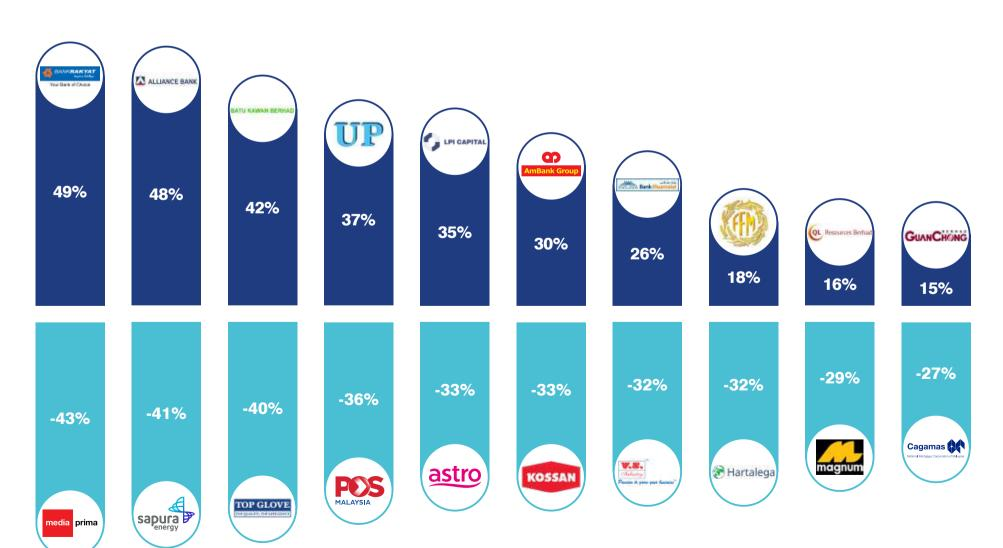
PETRONAS aims to lead the nation towards achieving national sustainability goals. Through the operation of various carbon reduction programmes, the brand reported a 19% decrease in greenhouse gas emissions from its upstream operations in the third quarter of 2022, as compared to the previous year.

Moreover, PETRONAS continues to bolster Malaysia's reforestation efforts through its tree planting initiatives and keeps a lookout for the nation's underprivileged communities, providing almost RM1 billion (\$222.30 million) in assistance to 1.5 million beneficiaries.

In light of its sustainability initiatives, PETRONAS' recorded the highest Sustainability Perceptions Value among brands listed in our rankings at \$1.12 billion.

Brand Value Change 2023-2022 (%)

© Brand Finance Plc 2023





Bank Rakyat (up 49%) claims fastest growing brand in Malaysia title

Bank Rakyat is Malaysia's fastest growing brand with an impressive brand value increase of 49% to \$382.73 million. With this growth, the banking brand soared 10 places past its counterparts in our rankings to be placed as the nation's 25th most valuable brand with a corresponding brand strength of AA+.

Bank Rakyat saw its core operating income rise by 3.42% to RM5.90 billion (\$1.30 billion) at the end of 2022 from RM5.71 billion (\$1.26 billion) the previous year. This was driven by the stronger financing growth in both its retail and business financing businesses.

The brand's total assets grew 1.98%, from RM115.06 billion (\$25.43 billion) in 2021 to RM117.33 billion (\$25.93 billion). This sustained growth was propelled by the increase in gross financing and net growth in treasury assets, which aligned with the brand's business strategy for the year.

Bank Rakyat aims to realise the nation's vision of fostering a robust digital economy in the banking and finance industries. At The Opening Ceremony of Bank Rakyat Technology Week 2023, the brand announced its plans to incorporate the use of digital technologies to enhance its products and services. It followed up by debuting several of its new digital initiatives such as QR Pay, which allows customers to make digital payments seamlessly by scanning a QR code using the iRakyat mobile banking application. This marked a step forward in Bank Rakyat's digitalisation of its banking services.

The brand remains dedicated to its sustainability efforts as it actively promotes the adoption of renewable energy to its customers via its environmental initiatives. In 2022, the financial institution teamed up with solar panel manufacturers for customers to buy solar panel systems via its banking services such as Personal Financing-i and Credit Card-i. The brand also provides an instalment scheme for customers buying electric vehicles as well as housing loans for homes that are acknowledged by the Green Building Index (GBI) to be green buildings.





Dumex, Ancom and Masteel make their first appearance in Malaysia's most valuable brands ranking

This year, three brands hailing from different sectors made their foray into our rankings – **Dumex** (75th position, \$69.24 million brand value), **Ancom** (95th position, \$24.58 million brand value) and Masteel (99th position, \$17.17 million brand value).

Dumex has been a leading nutrition brand in Malaysia since 1958 and is a subsidiary of global food giant **Danone**. Generations of Malaysian children have grown up with Dumex formula milk products and it fits perfectly with Danone's mission to "bring health through food to as many people as possible". Danone has embarked on various sustainable initiatives, such as the incorporation of regenerative dairy farming models, the generation of 70.5% of its electricity from renewables and being the first global food company to set a methane emissions reduction target.

Ancom is one of Malaysia's leading producers of agricultural and industrial chemicals. The brand yielded a 30.5% year-on-year ("YoY") increase in

revenue to RM2.01 billion (\$444.2 million) in 2022. Ancom's impressive performance was driven by its industrial chemicals and agrichemicals businesses that contributed to the bulk of Ancom's revenue last year. The brand's industrial chemicals business flourished due to increasing prices of both Ancom's products and chemical commodities. On the other hand, fears of a global food shortage have caused the demand for agrichemicals to surge - with stakeholders looking to boost their crop production and yield. Ancom continues to prioritise sustainability in its operations via the adoption of energy efficient solutions and seeks to utilise renewable energy in the future.

Mining brand Masteel saw its revenue grow by 12.66% to RM1.78 billion (\$393.37 million) in 2022 as compared to RM1.58 billion (\$349.17 million) in 2021. As the global economy geared up for post-pandemic recovery, demand for steel bars grew. This saw sales volume of steel bars increase, which contributed to growth in the brand's revenue. Masteel continues to take tangible steps towards achieving its sustainability goals via the adoption of environmental, social and governance (ESG) principles into its business operations and the reduction of its carbon emissions.



BANK NEGARA'S MAINTAINS POLICY RATE AT 3%

ank Negara Malaysia's (BNM) Monetary Policy Committee (MPC) has maintained the Overnight Policy Rate (OPR) at 3%. In a statement, BNM said that at the current OPR level, the monetary policy stance is slightly accommodative and remains supportive of the economy. The MPC continues to see limited risks of future financial imbalances but remains vigilant to ongoing developments and will continue to monitor incoming data to inform the assessment on the outlook of domestic inflation and growth. The MPC will ensure that the monetary policy stance remains conducive to sustainable economic growth amid price stability.

The central bank added that the global economy continues to expand, driven by resilient domestic demand supported by strong labour market conditions. Global economic growth, however, remains weighed down by persistent core inflation and higher interest rates. While China's reopening remains supportive of the global economy, its pace of recovery has slowed in recent months.

Globally, headline inflation continues to moderate, but core inflation remains above historical averages. For most central banks, the monetary policy stance is likely to remain tight. The growth outlook remains subject to downside risks, mainly from a slower momentum in major economies, higher-than-anticipated inflation outturns, an escalation of geopolitical tensions, and a sharp tightening in financial market conditions.

Following a strong outturn in the first quarter of the year, the Malaysian economy expanded at a more moderate pace in recent months as exports were weighed down by slower external demand, as expected. Growth for the remainder of the year will continue to be driven by resilient domestic demand.

Household spending continues to be underpinned by favourable labour market conditions, particularly in the domestic-oriented sectors. Tourist arrivals have been steadily improving, and are expected to continue rising, thereby lifting tourism-related activities.

Investment activity will be supported by continued progress of multiyear infrastructure projects. Domestic financial conditions also remain conducive to financial intermediation amid sustained credit growth. While the growth outlook is subject to some downside risks stemming from weaker-than expected global growth, upside risks mainly emanate from domestic factors such as stronger-than-expected tourism activity and faster implementation of projects.

The headline inflation has continued to ease amid lower cost factors. While core inflation has also moderated, it remains elevated relative to the long-term average amid lingering demand and cost factors.

For the second half of 2023, both headline and core inflation are projected to trend lower, broadly within expectations. Risks to the inflation outlook remain highly subject to the degree of persistence in core inflation, changes to domestic policy on subsidies and price controls, as well as global commodity prices and financial market developments.

BURSA MALAYSIA BECOMES SOLE POINT OF REFERENCE FOR INVESTOR RELATIONS MATTERS **FOLLOWING MIRA DISCONTINUATION**

According to Bursa Malaysia chief executive officer Datuk Muhamad Umar Swift, the exchange has assumed the role of Malaysian Investor Relations Association (MIRA), following the discontinuation of the association on July 1. Bursa will serve as the single point of reference for investor relations (IR) matters to prevent redundancy and duplication of functions.

Mira was established in 2007 by Bursa Malaysia to develop and enhance IR capabilities of public listed companies (PLCs) through effective communication and the cultivation of stronger relationships between PLCs and the investor community.

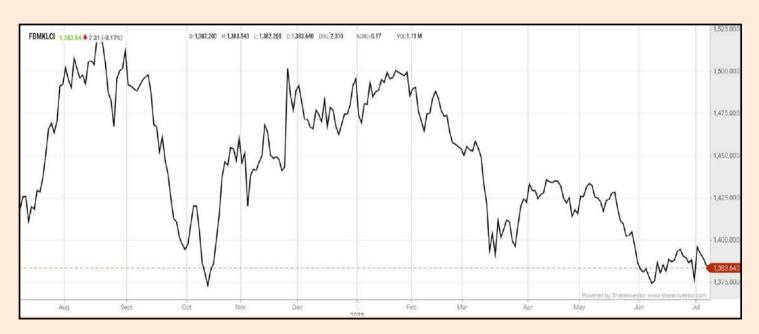
Investor relations practitioners or professionals in Bursa Malaysia PLCs, including former MIRA members, can expect further capacity building support and guidance from the exchange to enhance their skills and knowledge. Bursa Malaysia is pleased to assume the role previously held by MIRA and looks forward to expanding its efforts in advancing PLCs' investor relations capabilities and proactiveness, to raise the PLCs' stature and appeal to investors globally.

Investor relations is a strategic function, to importantly communicate in a credible and engaging manner on the company's performance and growth plans. The exchange is committed to continue providing PLCs and IR practitioners with the necessary knowledge, training or workshops and other essential resources to effectively engage with their shareholders and wider stakeholders.

Bursa Malaysia has been spearheading several initiatives to enhance PLCs' visibility and accessibility to the investment community through more active investor relations engagements. Such notable initiatives to elevate best practices from an IR standpoint include the PLC Transformation Programme, specifically through **Guidebook 3 entitled** Strengthening Stakeholder Management & Investor Relations, as well as the Investor Relations and Public Relations Incentive Programme.

EYE ON THE MARKETS

On Thursday (06July), the Ringgit closed at 4.6630 against the USD and 3.4493 to the Sing Dollar. On Monday (03July), the FBM KLCI opened at 1379.39. As at Friday (07July) 9:00am, the FBM KLCI is down 2.81 points for the week at 1382.20. Over in US, the overnight Dow Jones Industrial Average closed down 366.38 points (-1.07%) to 33,922.26 whilst the NASDAQ shed 112.61 points (-0.82%) to 13,679.04.



KLCI 1 Year Chart



Learn how to identify Hot Stocks using Technical Analysis (TA) and Fundamental Analysis (FA)

SIGN UP FOR Invest IT'S FREE!!!

Clickhere



Invest |38

Over 5 trading days



- ShareInvestor WebPro (www.shareinvestor.com/my)
- Price > Stock Prices
 Select Market: NASDAQ / NYSE / IDX / SET / HKEX / SGX (One bourse at a time)
 select Stocks Tab

4. select Ranking Top Gainers or Top Losers (Over 5 Trading Days)
5. Mouse over Column Layout > select Edit Customs > select Name > select Last Done Price > select 5 Days Change > select 52 Weeks High > select 52 Weeks Low > Mouse Over Column Layout > select Custom

NASDAQ (USD)

Top Gainers					
Name	Last Done	Change Over 5 Days	52 Weeks High	52 Weeks Low	
MICROSTRATEGY	376.550	+36.295	378.270	132.560	
NATIONAL WESTN LIFE GROUP INC	419.980	+19.130	427.960	166.939	
TESLA INC	276.540	+19.040	314.667	101.810	
SUPER MICRO COMPUTER INC	250.530	+14.600	270.180	37.010	
NVIDIA CORP	421.030	+12.810	439.900	108.130	

Top Losers					
Name	Last Done	Change Over 5 Days	52 Weeks High	52 Weeks Low	
BOOKING HOLDINGS INC	2,632.690	-67.640	2,786.850	1,616.850	
ASML HOLDING NV EURO.09 NY REGISTRY SHS 2012	699.310	-25.440	747.130	363.150	
CAVCO INDUSTRIES	272.130	-22.870	318.000	193.910	
ALIGN TECHNOLOGY INC	330.920	-22.720	368.870	172.050	
MONOLITHIC POWER SYSTEM INC	514.490	-21.310	553.640	301.690	

NYSE (USD)

Top damers					
Name	Last Done	Change Over 5 Days	52 Weeks High	52 Weeks Low	
BERKSHIRE HATHAWAY INC	519,800.000	+1,990.000	522,339.950	393,012.250	
BIGLARI HOLDINGS INC	972.000	+22.000	1,058.500	575.260	
NEWMARKET CORP	416.760	+11.930	415.790	280.280	
PAYCOM SOFTWARE INC	323.880	+10.200	402.780	262.115	
SERVICENOW INC	555.830	+7.750	576.680	337.000	

iop Losers				
Name	Last Done	Change Over 5 Days	52 Weeks High	52 Weeks Low
NVR INC	6,081.200	-214.410	6,386.620	3,816.555
CHIPOTLE MEXICAN GRILL	2,093.370	-45.630	2,147.520	1,233.610
FAIR ISAAC CORP	782.400	-14.140	815.640	389.835
MARTIN MARIETTA MATERIALS INC	440.770	-17.060	462.700	298.321
INSPIRE MEDICAL SYSTEMS INC	306.420	-12.780	327.770	159.615

IDX (Rupiah)

Top Gamers					
Name	Last Done	Change Over 5 Days	52 Weeks High	52 Weeks Low	
DIAN SWASTATIKA SENTOSA TBK	41,000.000	+2,200.000	41,000.000	31,700.000	
INDO TAMBANGRAYA MEGAH TBK	25,600.000	+1,475.000	45,650.000	22,125.000	
UNITED TRACTORS	24,050.000	+775.000	36,200.000	22,200.000	
MITRABARA ADIPERDANA TBK	4,900.000	+570.000	11,050.000	4,260.000	
GAJAH TUNGGAL TBK	1,340.000	+530.000	1,415.000	540.000	

TOP LOSETS					
Name	Last Done	Change Over 5 Days	52 Weeks High	52 Weeks Low	
DCI INDONESIA TBK	35,000.000	-2,275.000	43,250.000	33,500.000	
RODA VIVATEX	10,975.000	-675.000	17,000.000	8,000.000	
ADIRA DINAMIKA MULTI FINANCE TBK	10,850.000	-525.000	12,400.000	7,900.000	
BANK MEGA	5,025.000	-375.000	6,500.000	4,720.000	
BANK MULTIARTA SENTOSA TBK	3,050.000	-340.000	4,400.000	3,010.000	

SET (Thai Baht)

Top Gainers				
Name	Last Done	Change Over 5 Days	52 Weeks High	52 Weeks Low
BBIK	112.000	+11.500	143.500	57.750
BTNC	45.000	+9.000	61.000	10.000
TNL	41.000	+7.500	49.750	21.016
ADVANC	216.000	+5.000	222.000	181.500
KBANK	131.500	+3.500	158.500	124.500

Top Losers					
Name	Last Done	Change Over 5 Days	52 Weeks High	52 Weeks Low	
STANLY	197.000	-16.000	226.000	164.500	
AEONTS	170.000	-15.000	208.000	152.000	
FE	179.000	-6.000	220.000	170.000	
SISB	34.750	-4.000	41.500	10.500	
METCO	232.000	-3.000	298.000	224.000	

HKEX (HKD)

lop Gainers					
Name	Last Done	Change Over 5 Days	52 Weeks High	52 Weeks Low	
BYD COMPANY LIMITED	262.400	+14.600	330.000	161.700	
BYD COMPANY LIMITED	243.600	+14.400	245.200	228.400	
XPENG INC	57.600	+12.300	131.200	24.750	
ORIENT OVERSEAS INT	112.400	+9.600	279.400	92.150	
MOG DIGITECH HOLDINGS LTD	94.250	+8.200	94.250	1.640	

Top Losers					
Name	Last Done	Change Over 5 Days	52 Weeks High	52 Weeks Low	
HONG KONG EXCHANGES & CLEARING	290.000	-9.000	382.400	208.200	
HONG KONG EXCHANGES & CLEARING	269.200	-7.200	289.000	267.000	
JS GLOBAL LIFESTYLE COMPANY LTD	1.270	-7.080	11.280	1.190	
TENCENT HOLDINGS LIMITED	326.800	-6.800	416.600	188.213	
CLOUD MUSIC INC	79.000	-6.750	115.200	50.650	

SGX (SGD)

Top Gainers				
Name	Last Done	Change Over 5 Days	52 Weeks High	52 Weeks Low
PLATOCAPITAL	2.880	+0.730	2.880	0.690
NIO INC. USD OV	9.970	+0.720	22.810	7.420
SHANGRI-LA HKD	6.280	+0.410	8.400	4.300
MICRO-MECHANICS	1.870	+0.140	3.246	1.660
UOL	6.600	+0.130	7.538	5.925

Top Losers				
Name	Last Done	Change Over 5 Days	52 Weeks High	52 Weeks Low
JMH USD	48.700	-3.020	57.800	42.600
DBS	30.710	-0.810	35.855	29.176
SIA	7.210	-0.290	8.050	4.990
SGX	9.280	-0.270	10.030	8.160
VENTURE	14.620	-0.270	18.750	14.540

Disclaimer: The information on this page is provided as a service to readers. It does not constitute financial advice and/or any investment recommendations. Past performance is not indicative of future results. We assume no liability for damages resulting from or arising out of the use of such information. It would be best if you did your own research to make your personal investment decisions wisely or consult a licenced investment advisor.

AIIN INVESTING



Devanesan Evanson

Chief Executive Officer, Minority **Shareholders Watch** Group

Artificial intelligence (AI), thanks to the popularity of ChatGPT, has shown the world how modern technology can disrupt and revolutionise various industries. The rise of Al has put the limelight on machine learning and how AI applications can be used in the financial industry, including investments.

The adoption of AI technologies in the financial services sector has increased significantly. The Securities Commission Malaysia has launched several initiatives to promote fintech adoption, including AI. These initiatives include regulatory sandboxes, which allow fintech companies to test their products and services in a controlled environment, and positioning Malaysia as a fintech hub to support the development and growth of fintech companies in Malaysia.

The use of AI in Malaysia is expected to grow rapidly over the next few years, driven by government initiatives and increasing investment in Al-related research and

development. As AI technology becomes more widely available and accessible, more investors are believed to incorporate AI tools and platforms in their investments.

THE USE OF CHATGPT IN INVESTMENTS

While major funds have used AI for years to support their investment decisions, but the emergence of ChatGPT thrusts the technology in the hands of the general public, with the potential to guide retail investors:

- Provide information on investing: ChatGPT can provide general information about the investing process, such as how to evaluate the financial performance of PLCs and how to make informed investment decisions.
- Analysis of PLCs: ChatGPT can provide analysis of PLCs, including information on their financial performance, recent news and events, and potential risks and opportunities.
- Guidance on investment strategies: Based on an investor's investment objectives, risk tolerance, and other factors, ChatGPT can guide investment strategies and approaches that are suitable for him/ her.
- Monitoring of PLCs: ChatGPT can monitor PLCs and alert investors on significant developments that could affect their investments.
- Answering investor queries: ChatGPT can answer queries related to investing in Malaysia and provide additional resources or information as required.

BENEFITS OF USING AI IN INVESTING

There are several benefits of using AI in investing, including:

• Improved accuracy: All algorithms can process vast amounts of data and identify patterns and trends that may not be immediately apparent to human analysts. By analysing large datasets, All can identify investment opportunities and risks with greater accuracy and precision, leading to more informed investment decisions.



- · Faster decision making: Al algorithms can analyse information in real-time, allowing investors to make quicker and more informed investment decisions. This is particularly beneficial in fast-moving markets, where even a small delay in decision-making can result in missed opportunities or losses.
- Enhanced efficiency: Al tools can automate many time-consuming and repetitive tasks involved in investment analysis, such as data entry, data cleaning, and report generation. This allows investors to focus on higher-level analysis and decision-making, improving overall efficiency and productivity.
- Improved risk management: Al algorithms can help investors identify and manage risks more effectively by analysing various factors, such as market trends, financial performance, and external events. This can help investors develop more robust risk management strategies and mitigate potential losses.
- · Increased personalization: Al-powered platforms such as roboadvisors can provide personalised investment advice based on an investor's goals, risk tolerance, and other factors. This can help investors build diversified investment portfolios that are tailored to their specific needs and preferences.

AI TOOLS FOR INVESTORS

Other than ChatGPT, there are other AI tools that can help investors make informed investment decisions:

• Stock screeners: Al-powered stock screeners can help investors find potential investment opportunities based on specific criteria, such as market capitalisation, price-to-earnings ratio, and dividend yield. Some examples of stock screeners include Yahoo Finance, Investing.com, MarketWatch, ShareInvestor, TradingView, KLSE Screener, iSaham Screener.

- · Sentiment analysis tools: Sentiment analysis tools use natural language processing algorithms to analyse news articles, social media posts, and other sources of information to determine the sentiment around a particular stock or company. Investors can use sentiment analysis tools to gauge market sentiment and identify potential risks and opportunities. Examples of sentiment analysis tools include Acuity Trading and Brand24.
- · Robo-advisors: Robo-advisors are Al-powered platforms that provide automated investment advice based on an investor's goals, risk tolerance, and other factors. Roboadvisors can help investors build diversified investment portfolios and manage their investments more efficiently. Some examples of robo-advisors include StashAway, Wahed Invest, and MyTHEO.
- Trading bots: Trading bots are AI-powered algorithms that automatically execute trades based on specific rules and parameters. Investors can use trading bots to automate their trading strategies and take advantage of market opportunities more quickly. Examples of trading bots include Wyden and 3Commas.

Overall, the benefits of using AI in investing are numerous and can lead to more informed decision-making, improved efficiency, and better risk management. However, it is important to note that ChatGPT cannot offer personalised investment advice or make specific investment recommendations. And while AI tools can be useful for investors, they should not be relied upon solely for investment decisions. It is always best to seek the advice of a qualified financial advisor before making any investment decisions.

AI, part of the digitalisation of financial services, will accelerate as technological advancements grow. The Malaysian financial sector must continue to meet milestones in its digital transformation journey, and AI will play a crucial role in this as the country prepares for the commencement of its first five digital banks.

MSWG Team



DEFINITION: Insider Activity shows the trades made by substantial shareholders or directors of the company. Purchases by the directors and company share buyback may indicate the share price is undervalued and brings confidence to the price trend of the share price.



ShareInvestor WebPro > Fundamental > Insider Trades > click Search tab > Select Bursa > click Stock name > scroll up and leave at <Select Counter> Type Date Range for Announcement Date > click Search

Notice Period is 25th Jur	ne – 1st July	2023				
	a		Bought /	No. of Shares		
Effective Change Date	Stock Name	Buyer/ Seller Name [Classification]	(Sold) ['000]	After Trade ['000]		
	Italiic		Total	Total	% Held	
26 JUN 2023 - 26 JUN 2023	ABMB	EMPLOYEES PROVIDENT FUND BOARD [SSH]	60	159,303	10.29	
23 JUN 2023 - 23 JUN 2023	ABMB	EMPLOYEES PROVIDENT FUND BOARD [SSH]	300	159,243	10.286	
22 JUN 2023 - 22 JUN 2023	ABMB	EMPLOYEES PROVIDENT FUND BOARD [SSH]	200	158,943	10.267	
21 JUN 2023 - 21 JUN 2023	ABMB	EMPLOYEES PROVIDENT FUND BOARD [SSH]	189	158,743	10.254	
26 JUN 2023 - 26 JUN 2023	AIRPORT	EMPLOYEES PROVIDENT FUND BOARD [SSH]	-826	218,726	13.109	
23 JUN 2023 - 23 JUN 2023	AIRPORT	EMPLOYEES PROVIDENT FUND BOARD [SSH]	-186	219,552	13.158	
22 JUN 2023 - 22 JUN 2023	AIRPORT	EMPLOYEES PROVIDENT FUND BOARD [SSH]	-801	219,738	13.169	
21 JUN 2023 - 21 JUN 2023	AIRPORT	EMPLOYEES PROVIDENT FUND BOARD [SSH]	-678	220,540	13.217	
26 JUN 2023 - 26 JUN 2023	ALLIANZ	EMPLOYEES PROVIDENT FUND BOARD [SSH]	-4	12,934	7.268	
23 JUN 2023 - 23 JUN 2023	ALLIANZ	EMPLOYEES PROVIDENT FUND BOARD [SSH]	-11	12938	7.27	
22 JUN 2023 - 22 JUN 2023	ALLIANZ	EMPLOYEES PROVIDENT FUND BOARD [SSH]	-3	12949	7.276	
21 JUN 2023 - 21 JUN 2023	ALLIANZ	EMPLOYEES PROVIDENT FUND BOARD [SSH]	-27	12952	7.277	
23 JUN 2023 - 23 JUN 2023	ANCOMNY	DATO' SIEW KA WEI [DIR/CEO]	-2,500	190,043	20.356	
23 JUN 2023 - 23 JUN 2023	ANCOMNY	DATO' SIEW KA WEI [SSH]	-2,500	190,043	20.356	
23 JUN 2023 - 27 JUN 2023	ANCOMNY	MR LEE CHEUN WEI [DIR/CEO]	2,750	76,207	8.163	
			-			
23 JUN 2023 - 27 JUN 2023	ANCOMNY	MR LEE CHEUN WEI [SSH]	2,750	76,207	8.163	
28 JUN 2023 - 28 JUN 2023	ASTINO	MR NG HUNG WENG [DIR/CEO]	200	2,257	0.461	
23 JUN 2023 - 23 JUN 2023	ASTINO	MR NG HUNG WENG [DIR/CEO]	53	2,057	0.42	
27 JUN 2023 - 27 JUN 2023	AURO	MR WU WAI KONG [SSH]	6,000	55,839	9.643	
26 JUN 2023 - 26 JUN 2023	AXIATA	EMPLOYEES PROVIDENT FUND BOARD [SSH]	3,000	1,592,690	17.352	
23 JUN 2023 - 23 JUN 2023	AXIATA	EMPLOYEES PROVIDENT FUND BOARD [SSH]	1,261	1,589,690	17.319	
22 JUN 2023 - 22 JUN 2023	AXIATA	EMPLOYEES PROVIDENT FUND BOARD [SSH]	3,000	1,588,429	17.305	
21 JUN 2023 - 21 JUN 2023	AXIATA	EMPLOYEES PROVIDENT FUND BOARD [SSH]	2,217	1,585,429	17.272	
26 JUN 2023 - 26 JUN 2023	AXTERIA	MR WOO WAI ONN @ FOO WAI ONN [DIR/CEO]	18,000	164,169	22.904	
26 JUN 2023 - 26 JUN 2023	AXTERIA	MR WOO WAI ONN @ FOO WAI ONN [SSH]	18,000	164,169	22.904	
26 JUN 2023 - 26 JUN 2023	AXTERIA	MR YEE WEI MENG [DIR/CEO]	-18,000	36,067	5.032	
26 JUN 2023 - 26 JUN 2023	AXTERIA	MR YEE WEI MENG [SSH]	-18,000	36,067	5.032	
23 JUN 2023 - 23 JUN 2023	BAHVEST	INNOSABAH CAPITAL HOLDINGS SDN BHD [SSH]	1,000	91,683	7.395	
23 JUN 2023 - 23 JUN 2023	BAHVEST	INNOSABAH CAPITAL HOLDINGS SDN BHD [SSH]	1,000	90,683	7.395	
26 JUN 2023 - 26 JUN 2023	BAUTO	EMPLOYEES PROVIDENT FUND BOARD [SSH]	-300	119,302	10.218	
23 JUN 2023 - 23 JUN 2023	BAUTO	EMPLOYEES PROVIDENT FUND BOARD [SSH]	-256	119,602	10.244	
23 JUN 2023 - 23 JUN 2023	BAUTO	DATO' AMER HAMZAH BIN AHMAD [SSH]	30	176,585	15.124	
23 JUN 2023 - 23 JUN 2023	BAUTO	DATO' LEE KOK CHUAN [DIR/CEO]	30	176,044	15.077	
23 JUN 2023 - 23 JUN 2023	BAUTO	DATO' LEE KOK CHUAN [SSH]	30	176,044	15.077	
23 JUN 2023 - 23 JUN 2023	BAUTO	DYNAMIC MILESTONE SDN BHD [SSH]	30	172,141	14.743	
23 JUN 2023 - 23 JUN 2023	BAUTO	TAN SRI DATO' SRI YEOH CHOON SAN [DIR/CEO]	30	176,176	15.089	
23 JUN 2023 - 23 JUN 2023	BAUTO	TAN SRI DATO' SRI YEOH CHOON SAN [SSH]	30	176,176	15.089	
22 JUN 2023 - 22 JUN 2023	BAUTO	EMPLOYEES PROVIDENT FUND BOARD [SSH]	-1,223	119,857	10.265	
21 JUN 2023 - 21 JUN 2023	BAUTO	EMPLOYEES PROVIDENT FUND BOARD [SSH]	-1,040	121,080	10.37	
26 JUN 2023 - 26 JUN 2023	BIMB	EMPLOYEES PROVIDENT FUND BOARD [SSH]	504	360,198	15.892	
26 JUN 2023 - 26 JUN 2023	BINTAI	MR WONG SENG LIANG [DIR/CEO]	666	2,666	0.284	
23 JUN 2023 - 23 JUN 2023	BINTAI	DATUK NG CHOON KOON [DIR/CEO]	4,000	46,104	4.913	
23 JUN 2023 - 26 JUN 2023	BINTAI	DATUK TAY CHOR HAN [DIR/CEO]	2,000	68,339	7.282	
23 JUN 2023 - 26 JUN 2023	BINTAI	DATUK TAY CHOR HAN [SSH]	2,000	68,339	7.282	
23 JUN 2023 - 23 JUN 2023	BINTAI	MR KU CHONG HONG [DIR/CEO]	200	1,030	0.11	
27 JUN 2023 - 28 JUN 2023	BIOHLDG	MR HON TIAN KOK @ WILLIAM [DIR/CEO]	26,000	46,000	3.275	
28 JUN 2023 - 28 JUN 2023	BJCORP	MR LIM KUANG WANG [SSH]	-10,000	360,000	6.448	
27 JUN 2023 - 28 JUN 2023	BJCORP	TAN SRI DATO' SERI VINCENT TAN CHEE YIOUN [SSH]	19,800	958,114	17.159	
22 JUN 2023 - 22 JUN 2023	BJFOOD	BERJAYA CORPORATION BERHAD [SSH]	7,464	940,274	53.599	
22 JUN 2023 - 22 JUN 2023	BJFOOD	BERJAYA GROUP BERHAD [SSH]	7,464	940,274	53.599	
22 JUN 2023 - 22 JUN 2023	BJFOOD	JUARA SEJATI SDN BHD [SSH]	7,464	201,271	11.473	
27 JUN 2023 - 27 JUN 2023	BJLAND	BERJAYA CAPITAL BERHAD [SSH]	16,912	290,768	5.909	
27 JUN 2023 - 27 JUN 2023	BJLAND	BERJAYA CORPORATION BERHAD [SSH]	16,912	4,001,250	81.318	
27 JUN 2023 - 27 JUN 2023	BJLAND	BERJAYA GROUP BERHAD [SSH]	16,912	3,583,150	72.821	
27 JUN 2023 - 27 JUN 2023	BJLAND	BIZURAI BIJAK (M) SDN BHD [SSH]	16,912	897,454	18.239	
27 JUN 2023 - 27 JUN 2023	BJLAND	JUARA SEJATI SDN BHD [SSH]	16,912	1,722,129	34.999	
30 JUN 2023 - 30 JUN 2023	BORNOIL	DATUK JOSEPH LEE YOK MIN @ AMBROSE [DIR/CEO]	17,600	1,633,634	14.021	
22 JUN 2023 - 23 JUN 2023	CEPAT	DATIN SERI OOI AH THIN [SSH]	99	119,737	38.75	
22 JUN 2023 - 23 JUN 2023	CEPAT	DATO' MAH POOI SOO REALTY SDN. BHD. [SSH]	99	119,737	38.75	
22 JUN 2023 - 23 JUN 2023	CEPAT	DATO' SERI MAH KING SENG [DIR/CEO]	99	119,737	38.75	
22 JUN 2023 - 23 JUN 2023	CEPAT	DATO' SERI MAH KING SENG [SSH]	99	119,737	38.75	
22 JUN 2023 - 23 JUN 2023	CEPAT	MHC PLANTATIONS BHD. [SSH]	99	119,737	38.75	
22 JUN 2023 - 23 JUN 2023	CEPAT	TAN SRI DR MAH KING THIAN @ MAH KING THIAM	99	119,737	38.75	
20011 2020	JE. 71	[DIR/CEO]	,	,,,,,,,,	55.75	
22 JUN 2023 - 23 JUN 2023	CEPAT	TAN SRI DR MAH KING THIAN @ MAH KING THIAM	99	119,737	38.75	
		[SSH]				

Notice Period is 25th June – 1st July 2023										
Effective Change Date	Stock Name	Buyer/ Seller Name [Classification]	Bought / (Sold) ['000]	No. of Shares After Trade ['000]						
			Total	Total	% Held					
26 JUN 2023 - 26 JUN 2023	CHGP	MR KHOR KAI FU [DIR/CEO]	50	50	0.009					
23 JUN 2023 - 23 JUN 2023	CHGP	CHIN HIN GROUP BERHAD [SSH]	139	307,968	56.117					
23 JUN 2023 - 23 JUN 2023	CHGP	DATUK SERI CHIAU BENG TEIK [DIR/CEO]	139	307,968	56.117					
23 JUN 2023 - 23 JUN 2023	CHGP	DATUK SERI CHIAU BENG TEIK [SSH]	139	307,968	56.117					
23 JUN 2023 - 23 JUN 2023	CHGP	DIVINE INVENTIONS SDN BHD [SSH]	139	307,968	56.117					
23 JUN 2023 - 23 JUN 2023	CHGP	MR CHIAU HAW CHOON [DIR/CEO]	139	307,968	56.117					
23 JUN 2023 - 23 JUN 2023	CHGP	MR CHIAU HAW CHOON [SSH]	139	307,968	56.117					
23 JUN 2023 - 23 JUN 2023	CHGP	PP CHIN HIN REALTY SDN BHD [SSH]	139	307,968	56.117					
23 JUN 2023 - 23 JUN 2023	CHUAN	DATO LIM KHOON HENG [DIR/CEO]	1,574	51,854	30.743					
23 JUN 2023 - 23 JUN 2023	CHUAN	DATO LIM KHOON HENG [SSH]	1,574	51,854	30.743					
23 JUN 2023 - 23 JUN 2023	CHUAN	DATO LIM LOONG HENG [DIR/CEO]	1,574	35,984	21.334					
23 JUN 2023 - 23 JUN 2023	CHUAN	DATO LIM LOONG HENG [SSH]	1,574	35,984	21.334					
23 JUN 2023 - 23 JUN 2023	CHUAN	LIM KIM CHUAN & SONS HOLDINGS SDN. BHD. [SSH]	1,574	15,833	9.387					
22 JUN 2023 - 22 JUN 2023	CIMB	EMPLOYEES PROVIDENT FUND BOARD [SSH]	-13	1,503,487	14.1					
20 JUN 2023 - 20 JUN 2023	CIMB	EMPLOYEES PROVIDENT FUND BOARD [SSH]	787	1,503,500	14.1					
27 JUN 2023 - 27 JUN 2023	стоѕ	WASATCH ADVISORS LP [SSH]	-148	120,638	5.222					
21 JUN 2023 - 21 JUN 2023	DIALOG	EMPLOYEES PROVIDENT FUND BOARD [SSH]	1,204	835,213	14.8					
26 JUN 2023 - 26 JUN 2023	DLADY	DATIN SERI SUNITA MEI-LIN RAJAKUMAR [DIR/CEO]	1	2	0.003					
26 JUN 2023 - 28 JUN 2023	DSONIC	MR CHEW BEN BEN [SSH]	-41,150	150,727	5.326					
26 JUN 2023 - 26 JUN 2023	ECONBHD	EMPLOYEES PROVIDENT FUND BOARD [SSH]	100	123,368	8.703					
23 JUN 2023 - 23 JUN 2023	ECONBHD	EMPLOYEES PROVIDENT FUND BOARD [SSH]	300	123,268	8.696					
23 JUN 2023 - 23 JUN 2023	ECOWLD	MR LIEW TIAN XIONG [DIR/CEO]	457	216,238	7.344					
23 JUN 2023 - 23 JUN 2023	ECOWLD		457	216,238	7.344					
		MR LIEW TIAN XIONG [SSH]								
26 JUN 2023 - 26 JUN 2023	EMICO	MADAM LIM POH HOON [SSH]	-514	29,791	23.91					
26 JUN 2023 - 26 JUN 2023	EMICO	MR LIM TECK CHYE [DIR/CEO]	-514	29,791	23.91					
26 JUN 2023 - 26 JUN 2023	EMICO	MR LIM TECK CHYE [SSH]	-514	29,791	23.91					
26 JUN 2023 - 26 JUN 2023	EMICO	MR LIM TEIK HIAN [SSH]	-514	29,791	23.91					
26 JUN 2023 - 26 JUN 2023	F&N	EMPLOYEES PROVIDENT FUND BOARD [SSH]	4	42,326	11.54					
28 JUN 2023 - 28 JUN 2023	FAJAR	TAN SRI DATUK TA KIN YAN [SSH]	1,300	88,617	11.949					
26 JUN 2023 - 26 JUN 2023	GAMUDA	EMPLOYEES PROVIDENT FUND BOARD (EPF BOARD) [SSH]	-1,573	376,562	14.15					
23 JUN 2023 - 23 JUN 2023	GAMUDA	EMPLOYEES PROVIDENT FUND BOARD (EPF BOARD) [SSH]	-3,044	378,135	14.21					
22 JUN 2023 - 22 JUN 2023	GAMUDA	EMPLOYEES PROVIDENT FUND BOARD (EPF BOARD) [SSH]	1,446	381,179	14.32					
21 JUN 2023 - 21 JUN 2023	GAMUDA	EMPLOYEES PROVIDENT FUND BOARD (EPF BOARD) [SSH]	732	379,733	14.27					
26 JUN 2023 - 26 JUN 2023	GASMSIA	EMPLOYEES PROVIDENT FUND BOARD [SSH]	129	80,494	6.268					
21 JUN 2023 - 21 JUN 2023	GASMSIA	EMPLOYEES PROVIDENT FUND BOARD [SSH]	9	80,365	6.258					
26 JUN 2023 - 26 JUN 2023	GENETEC	MR TAN MOON TEIK [DIR/CEO]	6,500	45,582	6.024					
26 JUN 2023 - 26 JUN 2023	GENETEC	MR TAN MOON TEIK [SSH]	6,500	45,582	6.024					
26 JUN 2023 - 26 JUN 2023	GIIB	DATO' SRI LIM KOK HAN [SSH]	-35,573	86,355	14.604					
19 JUN 2023 - 19 JUN 2023	GIIB	DATO' SRI LIM KOK HAN [SSH]	-4,000	121,927	20.62					
26 JUN 2023 - 26 JUN 2023	HANDAL	ENCIK YAMANI HAFEZ BIN MUSA [SSH]	365	52,763	19.78					
26 JUN 2023 - 26 JUN 2023	HANDAL	MR SUNILDEEP SINGH DHALIWAL [DIR/CEO]	365	70,980	26.63					
26 JUN 2023 - 26 JUN 2023	HANDAL	MR SUNILDEEP SINGH DHALIWAL [SSH]	365	71,346	26.74					
26 JUN 2023 - 26 JUN 2023	HANDAL	SEAOFFSHORE CAPITAL SDN BHD [SSH]	365	52,763	19.77					
26 JUN 2023 - 26 JUN 2023	HANDAL	SEAOFFSHORE EQUITIES SDN BHD [SSH]	365	52,763	19.78					
26 JUN 2023 - 26 JUN 2023	HANDAL	SEAOFFSHORE PRODUCTION SOLUTIONS SDN BHD [SSH]	365	52,763	19.78					
28 JUN 2023 - 28 JUN 2023	HARNLEN	LNH ENTERPRISE SDN. BHD. [SSH]	500	130,206	23.052					
28 JUN 2023 - 28 JUN 2023	HARNLEN	MR LOW KOK YAOW [DIR/CEO]	500	321,156	56.858					
28 JUN 2023 - 28 JUN 2023	HARNLEN	MR LOW KOK YAOW [SSH]	500	321,156	56.858					
28 JUN 2023 - 28 JUN 2023	HARNLEN	MR LOW KOK YONG [DIR/CEO]	500	322,151	57.035					
28 JUN 2023 - 28 JUN 2023	HARNLEN	MR LOW KOK YONG [SSH]	500	322,151	57.035					
28 JUN 2023 - 28 JUN 2023	HARNLEN	MR LOW KUECK SHIN [DIR/CEO]	500	309,469	54.789					
28 JUN 2023 - 28 JUN 2023	HARNLEN	MR LOW KUECK SHIN [SSH]	500	309,339	54.766					
28 JUN 2023 - 28 JUN 2023	HARNLEN	MR LOW KUEK KONG [DIR/CEO]	500	309,339	54.766					
28 JUN 2023 - 28 JUN 2023	HARNLEN	MR LOW KUEK KONG [SSH]	500	309,339	54.766					
28 JUN 2023 - 28 JUN 2023	HARNLEN	MR LOW KWEK LEE [DIR/CEO]	200	309,299	54.759					
28 JUN 2023 - 28 JUN 2023	HARNLEN	MR LOW KWEK LEE [DIR/GEO]	200	309,299	54.759					
28 JUN 2023 - 28 JUN 2023	HARNLEN	MR LOW QUEK KIONG [DIR/CEO]	300	325,780	57.677					
28 JUN 2023 - 28 JUN 2023	HARNLEN	MR LOW QUEK KIONG [SSH]	300	325,780	57.677					
28 JUN 2023 - 28 JUN 2023	HARNLEN HARNLEN	PUAN SRI DATIN CHAN PUI LEORN [DIR/CEO]	500	322,183	57.04					
28 JUN 2023 - 28 JUN 2023	HARNLEN	PUAN SRI DATIN CHAN PUI LEORN [SSH]	500	322,183	57.04					
28 JUN 2023 - 28 JUN 2023	HARNLEN	TAN SRI LOW NAM HUI [SSH]	500	308,299	54.582					
26 JUN 2023 - 26 JUN 2023	HCK	HIICHIIKOK EQUITIES SDN BHD [SSH]	9,375	257,298	51.423					

Disclaimer: The Information in Insider Activity is extracted from www.shareinvestor.com/fundamental/insider_trades. The information on this page is provided as a service to readers. It does not constitute financial advice and/or any investment recommendations. We assume no liability for damages resulting from or arising out of the use of such information. Whilst every effort is made to ensure accuracy, the information presented is not the official record of shareholder filings. Readers are advised to read the original filings on the Bursa Malaysia website at www.bursamalaysia.com

PURNELL

ESCAPEII FORGED CARBON

CONTRACTOR OF THE PROPERTY OF



PURNELL



Notice Period is 25th June - 1st July 2023						Notice Period is 25th June – 1st July 2023					
Effective Change Date	Stock Name	Buyer/ Seller Name [Classification]	Bought / (Sold) ['000] Total	No. of S After Trac Total		Effective Change Date	Stock Name	Buyer/ Seller Name [Classification]	Bought / (Sold) ['000] Total	No. of S After Tra Total	
26 JUN 2023 - 26 JUN 2023	нск	TAN SRI HII CHII KOK @ HII CHEE KOK [DIR/CEO]	9,375	259,348	51.833	26 JUN 2023 - 26 JUN 2023	MAYBANK	EMPLOYEES PROVIDENT FUND BOARD [SSH]	-647	1,605,191	13.317
26 JUN 2023 - 26 JUN 2023	HCK	TAN SRI HII CHII KOK @ HII CHEE KOK [SSH]	9,375	259,348	51.833	23 JUN 2023 - 23 JUN 2023	MAYBANK	AMANAHRAYA TRUSTEES BERHAD - AMANAH SAHAM BUMIPUTERA [SSH]	-153	3,817,562	31.67
26 JUN 2023 - 26 JUN 2023	HCK-WA	TAN SRI HII CHII KOK @ HII CHEE KOK [DIR/CEO]	9,375	36,573	27.546	23 JUN 2023 - 23 JUN 2023	MAYBANK	PERMODALAN NASIONAL BERHAD [SSH]	1,958	830,818	6.892
28 JUN 2023 - 28 JUN 2023	HEXIND	DATO' ONG CHOO MENG [SSH]	-71,429 -71,420	1,662,889	59.929	23 JUN 2023 - 23 JUN 2023	MAYBANK	YAYASAN PELABURAN BUMIPUTRA ("YPB") [SSH]	1,958	830,818	6.892
28 JUN 2023 - 28 JUN 2023 28 JUN 2023 - 28 JUN 2023	HEXIND	DATO' ONG SOON HO [SSH] HEXTAR HOLDINGS SDN BHD [SSH]	-71,429 -71,429	1,646,456 1,646,456	59.929	22 JUN 2023 - 22 JUN 2023	MAYBANK	EMPLOYEES PROVIDENT FUND BOARD [SSH]	-1,408	1,605,838	13.322
26 JUN 2023 - 26 JUN 2023	HLBANK	EMPLOYEES PROVIDENT FUND BOARD [SSH]	134	223,614	10.717	22 JUN 2023 - 22 JUN 2023	MAYBANK	AMANAHRAYA TRUSTEES BERHAD - AMANAH SAHAM BUMIPUTERA [SSH]	-1,939	3,817,715	31.671
23 JUN 2023 - 23 JUN 2023	HLBANK	EMPLOYEES PROVIDENT FUND BOARD [SSH]	213	223,480	10.71	22 JUN 2023 - 22 JUN 2023	MAYBANK	PERMODALAN NASIONAL BERHAD [SSH]	1,000	828,861	6.876
22 JUN 2023 - 22 JUN 2023	HLBANK	EMPLOYEES PROVIDENT FUND BOARD [SSH]	61	223,267	10.7	22 JUN 2023 - 22 JUN 2023	MAYBANK	YAYASAN PELABURAN BUMIPUTRA ("YPB") [SSH]	1,000	828,861	6.876
21 JUN 2023 - 21 JUN 2023	HLBANK	EMPLOYEES PROVIDENT FUND BOARD [SSH]	-536	223,206	10.697	21 JUN 2023 - 21 JUN 2023	MAYBANK	EMPLOYEES PROVIDENT FUND BOARD [SSH]	-550	1,607,246	13.334
27 JUN 2023 - 27 JUN 2023	HONGSENG	DALPHON LIMITED [SSH]	-150,383	479,900	9.394	23 JUN 2023 - 23 JUN 2023	MBMR	EMPLOYEES PROVIDENT FUND BOARD [SSH]	-0.3	31,856	8.15
27 JUN 2023 - 27 JUN 2023 27 JUN 2023 - 27 JUN 2023	HONGSENG HONGSENG	DATO' SERI TEOH HAI HIN [DIR/CEO] DATO' SERI TEOH HAI HIN [SSH]	-150,383 -150,383	479,900 479,900	9.394	21 JUN 2023 - 21 JUN 2023 26 JUN 2023 - 26 JUN 2023	MBMR MFCB	EMPLOYEES PROVIDENT FUND BOARD [SSH] MR YEOW SEE YUEN [DIR/CEO]	-24	31,856 9,601	8.15 1.017
27 JUN 2023 - 27 JUN 2023	HONGSENG	MR LESTER CHIN KENT LAKE [DIR/CEO]	100,000	692,228	13.551	22 JUN 2023 - 22 JUN 2023	MFCB	MR YEOW SEE YUEN [DIR/CEO]	58	9,592	1.016
27 JUN 2023 - 27 JUN 2023	HONGSENG	MR LESTER CHIN KENT LAKE [SSH]	100,000	692,228	13.551	26 JUN 2023 - 26 JUN 2023	MICROLN	TAN SRI JAGANATH DEREK STEVEN SABAPATHY	-200	17,868	1.666
27 JUN 2023 - 27 JUN 2023	HONGSENG	RADIANCE DYNASTY SDN. BHD. [SSH]	100,000	684,724	13.404	27 JUN 2023 - 28 JUN 2023	MINDA	[DIR/CEO] SPECIAL FLAGSHIP HOLDINGS SDN BHD [SSH]	120,002	976,588	58.163
30 JUN 2023 - 30 JUN 2023	HUAYANG	TAN SRI DATO' SERI DR TING CHEW PEH [DIR/CEO]	50	1,217	0.27	27 JUN 2023 - 28 JUN 2023	MINDA	TAN SRI DATO' DR PALANIAPPAN A/L RAMANATHAN	120,002	976,588	58.163
30 JUN 2023 - 30 JUN 2023 28 JUN 2023 - 28 JUN 2023	HUBLINE	BNDM INCORPORATED HOLDINGS SDN. BHD. [SSH] DATO RICHARD WEE LIANG HUAT @ RICHARD WEE	-16,200 -16,200	862,701 862,773	20.11			CHETTIAR [DIR/CEO]			
26 JUN 2023 - 26 JUN 2023	HUBLINE	LIANG CHIAT [DIR/CEO]	-10,200	802,773	20.112	27 JUN 2023 - 28 JUN 2023	MINDA	TAN SRI DATO' DR PALANIAPPAN A/L RAMANATHAN CHETTIAR [SSH]	120,002	976,588	58.163
28 JUN 2023 - 28 JUN 2023	HUBLINE	DATO RICHARD WEE LIANG HUAT @ RICHARD WEE LIANG CHIAT [SSH]	-16,200	862,773	20.112	23 JUN 2023 - 23 JUN 2023	MINDA	SPECIAL FLAGSHIP HOLDINGS SDN BHD [SSH]	0.5	856,586	51.016
28 JUN 2023 - 28 JUN 2023	HUBLINE	MADAM LAU SWEE ENG [SSH]	16,200	606,041	14.127	23 JUN 2023 - 23 JUN 2023	MINDA	TAN SRI DATO' DR PALANIAPPAN A/L RAMANATHAN CHETTIAR [DIR/CEO]	0.5	856,586	51.016
28 JUN 2023 - 28 JUN 2023 28 JUN 2023 - 28 JUN 2023	HUBLINE	MISS KATRINA LING SHIEK NGEE [DIR/CEO] MISS KATRINA LING SHIEK NGEE [SSH]	16,200 16,200	606,041	14.127	23 JUN 2023 - 23 JUN 2023	MINDA	TAN SRI DATO' DR PALANIAPPAN A/L RAMANATHAN CHETTIAR [SSH]	0.5	856,586	51.016
28 JUN 2023 - 28 JUN 2023 28 JUN 2023 - 28 JUN 2023	HUBLINE	MR BERNARD LING ING TAH [SSH]	16,200	606,041	14.127	26 JUN 2023 - 26 JUN 2023	MISC	EMPLOYEES PROVIDENT FUND BOARD [SSH]	-42	565,985	12.68
28 JUN 2023 - 28 JUN 2023	HUBLINE	MR LING LI KUANG [DIR/CEO]	16,200	606,041	14.127	23 JUN 2023 - 23 JUN 2023	MISC	EMPLOYEES PROVIDENT FUND BOARD [SSH]	-205	566,027	12.681
28 JUN 2023 - 28 JUN 2023	HUBLINE	MR LING LI KUANG [SSH]	16,200	606,041	14.127	22 JUN 2023 - 22 JUN 2023	MISC	EMPLOYEES PROVIDENT FUND BOARD [SSH]	-62	566,232	12.685
28 JUN 2023 - 28 JUN 2023	HUBLINE	MR ROYSTON LING ING DING [DIR/CEO]	16,200	606,041	14.127	21 JUN 2023 - 21 JUN 2023 26 JUN 2023 - 27 JUN 2023	MISC MNHLDG	EMPLOYEES PROVIDENT FUND BOARD [SSH] DATO' TOH ENG KEAT [DIR/CEO]	-48 177	566,294 89,687	12.687 21.942
28 JUN 2023 - 28 JUN 2023	HUBLINE	MR ROYSTON LING ING DING [SSH]	16,200	606,041	14.127	26 JUN 2023 - 27 JUN 2023	MNHLDG	DATO TOH ENG KEAT [SIN/CEO]	177	89,687	21.942
27 JUN 2023 - 27 JUN 2023 22 JUN 2023 - 23 JUN 2023	IGBB IGBB	TAN CHIN NAM SDN BHD ("TCNSB") [SSH] TAN CHIN NAM SDN BHD ("TCNSB") [SSH]	19	656,915 656,895	48.677 48.673	23 JUN 2023 - 23 JUN 2023	MUIIND	KKP ENTERPRISES SDN BHD [SSH]	-60,000	244,348	7.575
15 JUN 2023 - 15 JUN 2023	IGBB	HSBC ASIA HOLDINGS LIMITED (HAHO) [SSH]	0.001	109,532	8.116	23 JUN 2023 - 23 JUN 2023	MUIIND	KKP HOLDINGS SDN BHD [SSH]	-60,000	1,335,355	41.396
15 JUN 2023 - 15 JUN 2023	IGBB	HSBC HOLDINGS PLC (HGHQ) [SSH]	0.001	109,532	8.116	23 JUN 2023 - 23 JUN 2023	MUIIND	SOO LAY HOLDINGS SDN BHD [SSH]	-60,000	1,335,355	41.396
15 JUN 2023 - 15 JUN 2023	IGBB	HSBC INTERNATIONAL TRUSTEE (HOLDINGS) PTE. LTD. (HTHL) [SSH]	0.001	109,532	8.116	23 JUN 2023 - 23 JUN 2023	MUIIND	TAN SRI DATO' KHOO KAY PENG [SSH]	-60,000	1,335,355	41.396
15 JUN 2023 - 15 JUN 2023	IGBB	HSBC INTERNATIONAL TRUSTEE LIMITED (HKIT) [SSH]	0.001	109,532	8.116	27 JUN 2023 - 27 JUN 2023 27 JUN 2023 - 27 JUN 2023	NCT	DATO' SRI YAP NGAN CHOY [DIR/CEO] DATO' SRI YAP NGAN CHOY [SSH]	101,858	798,233 798,233	54.27 54.27
15 JUN 2023 - 15 JUN 2023	IGBB	THE HONGKONG AND SHANGHAI BANKING CORPORA-	0.001	109,532	8.116	27 JUN 2023 - 27 JUN 2023	NCT	DATO' YAP FOOK CHOY [DIR/CEO]	101,858	793,050	53.918
28 JUN 2023 - 28 JUN 2023	IGBREIT	TION LIMITED (HBAP) [SSH] KUMPULAN WANG PERSARAAN (DIPERBADANKAN)	280	264,053	7.346	27 JUN 2023 - 27 JUN 2023	NCT	DATO' YAP FOOK CHOY [SSH]	101,858	793,050	53.918
		[SSH]				27 JUN 2023 - 27 JUN 2023	NCT	YBG YAP CONSOLIDATED SDN. BHD. [SSH]	101,858	786,730	53.488
26 JUN 2023 - 26 JUN 2023	IGBREIT	EMPLOYEES PROVIDENT FUND BOARD ("EPF BOARD") [SSH]	495	416,262	11.581	26 JUN 2023 - 28 JUN 2023	NCT	DATUK SERI CHIAU BENG TEIK [SSH]	1,809	95,314	6.481
26 JUN 2023 - 26 JUN 2023	IHH	EMPLOYEES PROVIDENT FUND BOARD [SSH]	-187	895,457	10.168	26 JUN 2023 - 26 JUN 2023 23 JUN 2023 - 23 JUN 2023	NESTLE NESTLE	EMPLOYEES PROVIDENT FUND BOARD [SSH] EMPLOYEES PROVIDENT FUND BOARD [SSH]	-37	21,463	9.152 9.168
23 JUN 2023 - 23 JUN 2023	IHH	EMPLOYEES PROVIDENT FUND BOARD [SSH]	400	895,644	10.17	22 JUN 2023 - 22 JUN 2023	NESTLE	EMPLOYEES PROVIDENT FUND BOARD [SSH]	-4	21,469	9.155
27 JUN 2023 - 27 JUN 2023	IJM	KUMPULAN WANG PERSARAAN (DIPERBADANKAN) [SSH]	-280	295,849	8.431	21 JUN 2023 - 21 JUN 2023	NESTLE	EMPLOYEES PROVIDENT FUND BOARD [SSH]	-0.2	21,473	9.157
27 JUN 2023 - 27 JUN 2023	IMPIANA	DATO' HOO VOON HIM [DIR/CEO]	2,000	6,436	1.295	20 JUN 2023 - 20 JUN 2023	NESTLE	EMPLOYEES PROVIDENT FUND BOARD [SSH]	-0.5	21,473	9.157
28 JUN 2023 - 28 JUN 2023	INARI	KUMPULAN WANG PERSARAAN (DIPERBADANKAN) [SSH]	65	348,575	9.337	21 JUN 2023 - 23 JUN 2023	NEXGRAM	MIDLAND SANDS SDN BHD [SSH]	-18,755	36,279	5.592
27 JUN 2023 - 27 JUN 2023	INARI	KUMPULAN WANG PERSARAAN (DIPERBADANKAN) [SSH]	241	348,509	9.336	27 JUN 2023 - 27 JUN 2023 27 JUN 2023 - 27 JUN 2023	NGGB NGGB	DATO' LIM THIAM HUAT [DIR/CEO] DATO' LIM THIAM HUAT [SSH]	3,400	120,562	14.089
23 JUN 2023 - 23 JUN 2023	INARI	EMPLOYEES PROVIDENT FUND BOARD [SSH]	132	411,508	11.024	27 JUN 2023 - 27 JUN 2023	NGGB	MISS LIM KAH YEE [DIR/CEO]	3,400	93,530	10.93
26 JUN 2023 - 26 JUN 2023	INARI	KUMPULAN WANG PERSARAAN (DIPERBADANKAN)	350	348,268	9.329	27 JUN 2023 - 27 JUN 2023	NGGB	MISS LIM KAH YEE [SSH]	3,400	93,530	10.93
22 JUN 2023 - 22 JUN 2023	INARI	[SSH] EMPLOYEES PROVIDENT FUND BOARD [SSH]	1,210	411,376	11.02	27 JUN 2023 - 27 JUN 2023	NGGB	MISS LIM KAH YEN [DIR/CEO]	3,400	109,227	12.764
23 JUN 2023 - 23 JUN 2023	INARI	KUMPULAN WANG PERSARAAN (DIPERBADANKAN)	329	347,918	9.32	27 JUN 2023 - 27 JUN 2023	NGGB	MISS LIM KAH YEN [SSH]	3,400	109,227	12.764
21 JUN 2023 - 21 JUN 2023	INARI	[SSH]	185	410,166	10.988	26 JUN 2023 - 27 JUN 2023 28 JUN 2023 - 30 JUN 2023	NOVAMSC OPCOM	MR OOI KENG THYE [SSH] DATO' ONG CHOO MENG [SSH]	3,000	183044	15.431 29.116
22 JUN 2023 - 22 JUN 2023	JETSON	EMPLOYEES PROVIDENT FUND BOARD [SSH] MR KINGTON TONG KUM LOONG [DIR/CEO]	-2,175	71,855	26.815	26 JUN 2023 - 26 JUN 2023	ORIENT	EMPLOYEE PROVIDENT FUND BOARD [SSH]	-10	55,058	8.875
22 JUN 2023 - 22 JUN 2023	JETSON	MR KINGTON TONG KUM LOONG [SSH]	-2,175	71,855	26.815	23 JUN 2023 - 23 JUN 2023	ORIENT	EMPLOYEE PROVIDENT FUND BOARD [SSH]	-10	55,068	8.877
26 JUN 2023 - 26 JUN 2023	JIANKUN	MR TERENCE CHEAH EU LEE [DIR/CEO]	2,787	7,754	2.151	21 JUN 2023 - 21 JUN 2023	ORIENT	EMPLOYEE PROVIDENT FUND BOARD [SSH]	-3	55,077	8.878
22 JUN 2023 - 22 JUN 2023	KLK	EMPLOYEES PROVIDENT FUND BOARD [SSH]	-17	120,670	11.189	23 JUN 2023 - 23 JUN 2023	PBBANK	EMPLOYEES PROVIDENT FUND BOARD [SSH]	500	2,935,736	15.12
22 JUN 2023 - 22 JUN 2023 27 JUN 2023 - 27 JUN 2023	KOMARK KOSSAN	KEY ALLIANCE GROUP BERHAD [SSH] ABRDN HOLDINGS LIMITED (FORMERLY KNOWN AS	130,000	231,718 139,303	20.069 5.459	23 JUN 2023 - 23 JUN 2023 23 JUN 2023 - 23 JUN 2023	PENERGY	OBYU HOLDINGS SDN. BHD. [SSH] SHOREFIELD RESOURCES SDN. BHD. [SSH]	65	96,719 96,719	30.136
		ABERDEEN ASSET MANAGEMENT PLC) [SSH]		·		23 JUN 2023 - 23 JUN 2023	PENERGY	SHOREFIELD SDN. BHD. [SSH]	65	96,719	30.136
27 JUN 2023 - 27 JUN 2023	KOSSAN	ABRDN MALAYSIA SDN BHD [SSH]	460	136,898	5.365	23 JUN 2023 - 23 JUN 2023	PENERGY	TAN SRI BUSTARI BIN YUSUF [SSH]	65	96,719	30.136
27 JUN 2023 - 27 JUN 2023 26 JUN 2023 - 26 JUN 2023	KOSSAN	ABRDN PLC [SSH] ABRDN HOLDINGS LIMITED (FORMERLY KNOWN AS	460 571	139,303 138,843	5.459	22 JUN 2023 - 22 JUN 2023	PENTA	EMPLOYEES PROVIDENT FUND BOARD [SSH]	152	48,296	6.79
		ABERDEEN ASSET MANAGEMENT PLC) [SSH]		·		23 JUN 2023 - 23 JUN 2023 23 JUN 2023 - 23 JUN 2023	PERTAMA PERTAMA	TUN DATO' SERI ZAKI BIN TUN AZMI [DIR/CEO] TUN DATO' SERI ZAKI BIN TUN AZMI [SSH]	-6,000 -6,000	53,860 44,000	12.33
26 JUN 2023 - 26 JUN 2023 26 JUN 2023 - 26 JUN 2023	KOSSAN	ABRDN MALAYSIA SDN BHD [SSH] ABRDN PLC [SSH]	571 571	136,438 138,843	5.347	23 JUN 2023 - 23 JUN 2023	PERTAMA	ENCIK SABRI BIN AB RAHMAN [DIR/CEO]	-6,000	64,360	14.734
23 JUN 2023 - 23 JUN 2023	LBS	TAN SRI DATO' SRI IR. LIM HOCK SAN JP [DIR/CEO]	50	606,572	39.37	23 JUN 2023 - 23 JUN 2023	PERTAMA	ENCIK SABRI BIN AB RAHMAN [SSH]	-6,000	64,360	14.734
23 JUN 2023 - 23 JUN 2023	LBS	TAN SRI DATO' SRI IR. LIM HOCK SAN JP [SSH]	50	601,819	39.061	23 JUN 2023 - 23 JUN 2023	PERTAMA	MYPAY CAPITAL SDN. BHD. [SSH]	-6,000	44,000	10.073
28 JUN 2023 - 28 JUN 2023	LEESK	DATO' LEE KONG SIM [SSH]	-3,000	98,859	61.246	26 JUN 2023 - 26 JUN 2023 23 JUN 2023 - 23 JUN 2023	PETGAS PETGAS	EMPLOYEES PROVIDENT FUND BOARD [SSH] EMPLOYEES PROVIDENT FUND BOARD [SSH]	-93 96	281,120 281,213	14.207
27 JUN 2023 - 27 JUN 2023	LSH	DATUK LIM KENG GUAN [DIR/CEO]	-29	573,322	81.166	23 JUN 2023 - 23 JUN 2023 22 JUN 2023 - 22 JUN 2023	PETGAS	EMPLOYEES PROVIDENT FUND BOARD [SSH]	71	281,213	14.212
27 JUN 2023 - 27 JUN 2023 27 JUN 2023 - 27 JUN 2023	LSH	DATUK LIM KENG GUAN [SSH] MADAM LIM PAK LIAN [DIR/CEO]	-29 -100	573,322 573,251	81.166 81.156	21 JUN 2023 - 21 JUN 2023	PETGAS	EMPLOYEES PROVIDENT FUND BOARD [SSH]	64	281,045	14.203
27 JUN 2023 - 27 JUN 2023	LSH	MADAM LIM PAK LIAN [SSH]	-100	573,251	81.156	27 JUN 2023 - 27 JUN 2023	PJBUMI	PUAN HAFIDAH BINTI PAWANCHIK [SSH]	90	4,523	5.516
27 JUN 2023 - 27 JUN 2023	LSH	MR LIM KENG HUN [DIR/CEO]	-100	573,251	81.156	22 JUN 2023 - 22 JUN 2023	PMBTECH	DATO' KOON POH TAT [DIR/CEO]	678	84,338	6.687
27 JUN 2023 - 27 JUN 2023	LSH	MR LIM KENG HUN [SSH]	-100	573,251	81.156	22 JUN 2023 - 22 JUN 2023 22 JUN 2023 - 22 JUN 2023	PMBTECH PMB-	DATO' KOON POH TAT [SSH] DATO' KOON POH TAT [DIR/CEO]	113	84,338 113	6.687 3.602
27 JUN 2023 - 27 JUN 2023	LSH	TAN SRI DATUK SERI LIM KENG CHENG [DIR/CEO]	-71 -71	573,251 573,251	81.156		TECH-WA				
27 JUN 2023 - 27 JUN 2023 27 JUN 2023 - 27 JUN 2023	LSH M&A	TAN SRI DATUK SERI LIM KENG CHENG [SSH] DATO' SRI CHEE HONG LEONG JP [DIR/CEO]	-71 20,578	573,251 61,735	3.089	26 JUN 2023 - 26 JUN 2023	PPB	EMPLOYEES PROVIDENT FUND BOARD [SSH]	78	143,318	10.074
27 JUN 2023 - 27 JUN 2023	M&A	DATO' SRI THONG KOK KHEE [SSH]	146,110	1,205,216	60.3	23 JUN 2023 - 23 JUN 2023 22 JUN 2023 - 22 JUN 2023	PPB PPB	EMPLOYEES PROVIDENT FUND BOARD [SSH] EMPLOYEES PROVIDENT FUND BOARD [SSH]	-852	143,240 142,740	10.069
27 JUN 2023 - 27 JUN 2023	M&A	DATO' WONG GIAN KUI [DIR/CEO]	2,000	2,000	0.1	21 JUN 2023 - 21 JUN 2023	PPB	EMPLOYEES PROVIDENT FUND BOARD [SSH]	173	143,592	10.034
27 JUN 2023 - 27 JUN 2023	M&A	DATUK TAN CHOON PEOW [DIR/CEO]	30,000	30,000	1.501	30 JUN 2023 - 30 JUN 2023	PTRANS	DATIN SRI LIM SOW KENG [SSH]	-400	216,922	29.861
27 JUN 2023 - 27 JUN 2023 27 JUN 2023 - 27 JUN 2023	M&A M&A	INSAS BERHAD [SSH] INSAS PLAZA SDN BHD [SSH]	1,243	1,205,216 192,398	9.63	30 JUN 2023 - 30 JUN 2023	PTRANS	DATO' SRI CHEONG KONG FITT [DIR/CEO]	-400	216,922	29.861
27 JUN 2023 - 27 JUN 2023 27 JUN 2023 - 27 JUN 2023	M&A M&A	YAM TENGKU PUTERI [DIR/CEO]	1,150	1,150	0.058	30 JUN 2023 - 30 JUN 2023	PTRANS PTRB	DATO' SRI CHEONG KONG FITT [SSH]	-400 -3.701	216,922	29.861
			76	115,479	26.64	28 JUN 2023 - 28 JUN 2023	PTRB	MR HENG CHANG HOOL [CIT]	-3,701	376,319	70.337
28 JUN 2023 - 28 JUN 2023	MAGNI	MR TAN POAY SENG [DIR/CEO]	70			28 JUN 2023 - 28 JUN 2023		MR HENG CHANG HOUI [SSHI	-3,701	376,319	/0.33/
	MAGNI MAGNI	MR TAN POAY SENG [DIR/CEO] MR TAN POAY SENG [DIR/CEO]	213	115,403	26.62	28 JUN 2023 - 28 JUN 2023 23 JUN 2023 - 23 JUN 2023	PWROOT	MR HENG CHANG HOOI [SSH] MR WONG TAK KEONG [DIR/CEO]	-3,701 896	376,319 51,731	11.342

Manuface	Notice Period is 25th Jur	ne – 1st July	2023				Notice Period is 25th Jur	ne – 1st July	y 2023			
No. Part P		Bought / No. of Shares										
Manufact	Effective Change Date		Buyer/ Seller Name [Classification]				Effective Change Date		Buyer/ Seller Name [Classification]			
Mathematical Math	27 JUN 2023 - 27 JUN 2023	RGB	DATO' SERI CHUAH KIM SEAH [SSH]				23 JUN 2023 - 26 JUN 2023	SSB8	TAN SRI DATUK SERI GAN YU CHAI [SSH]			
MARS	27 JUN 2023 - 27 JUN 2023	RGB	DATO' SERI CHUAH KIM SEAH [DIR/CEO]	2,500	464,063	30.117	23 JUN 2023 - 23 JUN 2023	STRAITS		600	79,337	8.421
March Marc	28 JUN 2023 - 28 JUN 2023	RHBBANK		883	250,036	5.833	22 JUN 2023 - 22 JUN 2023	SUNREIT		829	523,479	15.285
Mathematical Math	26 JUN 2023 - 26 JUN 2023	RHBBANK	EMPLOYEES PROVIDENT FUND BOARD [SSH]	576	1,748,036	40.781	27 JUN 2023 - 28 JUN 2023	SUNWAY	MADAM SARENA CHEAH YEAN TIH [DIR/CEO]	2,272	3,221,936	65.03
Mathematical Math	23 JUN 2023 - 23 JUN 2023											-
Mathematical Math												-
Mathematical Math												_
Column	26 JUN 2023 - 26 JUN 2023	RL	DATO' WAN HASSAN BIN MOHD JAMIL [SSH]	-10,000	72,123	24.832	07 HIN 0000 00 HIN 0000	OLINIUM.		0.070	0.006.100	65.10
Mathematical Math	26 JUN 2023 - 26 JUN 2023						27 JUN 2023 - 28 JUN 2023	SUNWAY		2,272	3,226,189	65.12
Mathematical Math	26 JUN 2023 - 26 JUN 2023						27 JUN 2023 - 28 JUN 2023	SUNWAY		2,272	3,226,189	65.12
Company	26 JUN 2023 - 26 JUN 2023						23 JUN 2023 - 26 JUN 2023	SUNWAY	MADAM SARENA CHEAH YEAN TIH [DIR/CEO]	2,496	3219664	64.99
Mathematical Math	26 JUN 2023 - 26 JUN 2023	SAPIND	мк кон кок нооі [ssh]	1	6,464	8.882						-
March Marc	23 JUN 2023 - 23 JUN 2023									-		-
Mathematical Math										-		-
Manufact	23 JUN 2023 - 23 JUN 2023						22 2022 26 2022	CLINIWAY		2.406	2222017	65.07
Marchiele Marc	23 JUN 2023 - 23 JUN 2023	SCICOM	SREEKUMAR A/L P NARAYANA PILLAI [SSH]	60,000	43,519	12.243	23 JUN 2023 - 26 JUN 2023	SUNWAY		2,490	3223917	65.07
No.							23 JUN 2023 - 26 JUN 2023	SUNWAY		2,496	3223917	65.07
Marcia M							26 JUN 2023 - 26 JUN 2023	SWSCAP	DR LOH YEE FEEI [DIR/CEO]	400	1811	0.658
Column C	26 JUN 2023 - 27 JUN 2023											-
Manufact	26 JUN 2023 - 27 JUN 2023											_
20.000 1												_
1.00	22 JUN 2023 - 23 JUN 2023											_
1966 1966	22 JUN 2023 - 23 JUN 2023 22 JUN 2023 - 23 JUN 2023											-
												-
2.00 1.00	23 JUN 2023 - 23 JUN 2023		MR LEE CHOR MIN [DIR/CEO]									-
. 1. A. M. 1900	22 JUN 2023 - 23 JUN 2023											
2.0. 2.0.							23 JUN 2023 - 23 JUN 2023	TAFI	DATO' SRI AZLAN BIN AZMI [DIR/CEO]	73	202755	53.437
1964 1965												
PATTERN PATT	22 JUN 2023 - 23 JUN 2023	SEM	JUARA SEJATI SDN BHD [SSH]	17,525	104,664	9.429						
Security	22 JUN 2023 - 23 JUN 2023	SEM	TERAS MEWAH SDN BHD [SSH]	17,525	86,164	7.762			1111			_
20.00 20.0	26 JUN 2023 - 26 JUN 2023									-		_
20.00000000000000000000000000000000000							22 JUN 2023 - 22 JUN 2023	TAFI	DATO' SRI ANDREW LIM ENG GUAN [SSH]	200,000	211565	55.759
14 15 15 15 15 15 15 15												_
March Marc	23 JUN 2023 - 23 JUN 2023	SFPTECH	MISS CHAN FOONG PING [DIR/CEO]	600	900	0.038			****			_
2			MISS YEOH SU HUI [DIR/CEO]		900	0.038				-		
2018-10-23-1-3-1-3-3-3-3-3-3-3-3-3-3-3-3-3-3-3-												_
2.000							26 JUN 2023 - 26 JUN 2023	TANCO	DATO' SRI ANDREW TAN JUN SUAN [SSH]	500	961634	50.592
1.00 1.00												
2.4.0.0.0.0.0.0.0.0.0.0.0.0.0.0.0.0.0.0.	21 JUN 2023 - 21 JUN 2023	SIME	EMPLOYEES PROVIDENT FUND BOARD [SSH]	817	938,611	13.771						
2												-
Part							28 JUN 2023 - 28 JUN 2023	TIMECOM		490	104875	5.704
1.00 1.00							27 JUN 2023 - 27 JUN 2023	TIMECOM		1.663	104385	5.678
Authors Author	26 JUN 2023 - 26 JUN 2023	SKHAWK	DATO SHARMAN KRISTY A/L MICHAEL [SSH]	-35,200	35,360	22.1			("KWAP") [SSH]			
2	28 JUN 2023 - 28 JUN 2023	SKPRES		-55	134,254	8.593	26 JUN 2023 - 26 JUN 2023	TIMECOM		-183	102722	5.587
1.00 1.00	27 JUN 2023 - 27 JUN 2023	SKPRES	KUMPULAN WANG PERSARAAN (DIPERBADANKAN)	-100	134,309	8.596	23 JUN 2023 - 23 JUN 2023	TIMECOM		165	102905	5.597
1988 1988	21 JUN 2023 - 21 JUN 2023	SKPRES		332	123 091	7 879	21 JUN 2023 - 21 JUN 2023	TIMECOM		-1,114	131760	7.166
1.00 1.00	21 JUN 2023 - 21 JUN 2023						22 JUN 2023 - 22 JUN 2023	ТМ		683	604356	15.813
1.4 May 1.2	21 JUN 2023 - 21 JUN 2023	SPRITZER	DIAMOND GP HOLDINGS LTD. [SSH]	13,694	41,081	12.867	23 JUN 2023 - 23 JUN 2023	ТМ		-100	414924	10.856
Separation Sep	21 JUN 2023 - 21 JUN 2023								[SSH]			
2 13 13 13 13 13 13 13							21 JUN 2023 - 21 JUN 2023	ТМ		438	603673	15.795
2	21 JUN 2023 - 21 JUN 2023 21 JUN 2023 - 21 JUN 2023						27 JUN 2023 - 27 JUN 2023	TROP	T SHARES 1 SDN BHD [SSH]	137,678	309113	13.639
2 11 11 12 13 14 15 15 15 15 15 15 15	21 JUN 2023 - 21 JUN 2023		TASIK PUNCAK HOLDINGS LTD. (AS GENERAL PART-									
2 11 11 12 13 14 15 15 15 15 15 15 15	21 JUN 2023 - 21 JUN 2023	SPRITZER		1,125	108,812	50.593						
21 JUN 2023 - 21 JUN 2023 SPRITZER DATTO LIAN A HENG & LIM KOK HEONG DPMP JSM 40,026 161,531 5,993 5,993 21 JUN 2023 - 21 JUN 2023 SPRITZER DATTO LIAN A HENG & LIM KOK HEONG DPMP JSM 40,026 113,595 5,993 21 JUN 2023 - 21 JUN 2023 SPRITZER DATTO LIAN A HENG & LIM KOK HEONG DPMP JSM 40,026 113,595 5,993 21 JUN 2023 - 21 JUN 2023 SPRITZER DATTO LIAN A HENG & LIM KOK HEONG DPMP JSM 40,026 113,595 5,993 21 JUN 2023 - 21 JUN 2023 SPRITZER DATTO LIAN A HENG & LIM KOK HEONG DPMP JSM 40,026 113,595 5,993 21 JUN 2023 - 21 JUN 2023 SPRITZER DATTO LIAN A HENG & LIM KOK HEONG DIGNICCO 5,817 161,531 5,993 5,993 21 JUN 2023 - 21 JUN 2023 SPRITZER DATTO LIAN A HENG & LIM KOK HEONG DIGNICCO 5,817 161,531 5,993 21 JUN 2023 - 21 JUN 2023 SPRITZER DATTO LIAN A HENG & LIM KOK HEONG DIGNICCO 5,817 161,531 5,993 21 JUN 2023 - 21 JUN 2023 SPRITZER DATTO LIAN KOK BOON DIGNICCO 5,817 17,482 6,466 21 JUN 2023 - 21 JUN 2023 SPRITZER DATTO LIAN KOK BOON DISNICO 5,993 2,	21 JUN 2023 - 21 JUN 2023											_
21 JUN 2023 - 21 JUN 2023 SPRITZER JATO LIM A HENG @ LIM KOK CHEONO DPMP JSM JSS SS SS SPRITZER JATO LIM A HENG @ LIM KOK CHEONO DPMP JSM JSS SS SS SPRITZER JATO LIM A HENG @ LIM KOK CHEONO DPMP JSM JSS SS SS SPRITZER JATO LIM A HENG @ LIM KOK CHEONO DPMP JSM JSS SS SS SS SPRITZER JATO LIM A HENG @ LIM KOK CHEONO DPMP JSM JSS SS SS SS SPRITZER JATO LIM A HENG @ LIM KOK CHEONO DPMP JSM JSS SS SS SS SPRITZER JATO LIM A HENG @ LIM KOK CHEONO DPMP JSM JSS SS	21 JUN 2023 - 21 JUN 2023	SPRITZER	DATIN LAI YIN LENG [SSH]	117	13,752	6.406						-
21 JUN 2023 - 21	21 JUN 2023 - 21 JUN 2023											-
2 JUN 2023 - 2 JUN 2023 SPRITZER DATO LIM A HENG @LIM KOK CHEONG [DRYCEO] 4,8026 11,505 50,593 2 JUN 2023 SPRITZER DATO LIM A HENG @LIM KOK CHEONG [DRYCEO] 4,8026 11,505 50,593 2 JUN 2023 SPRITZER DATO LIM A HENG @LIM KOK CHEONG [DRYCEO] 5,817 10,5131 50,593 2 JUN 2023 SPRITZER DATO LIM A CHEONG @LIM KOK CHEONG [DRYCEO] 2,971 20,453 6,466 2 JUN 2023 - 2 JUN 2023 SPRITZER DATO LIM KOK BOON [DRYCEO] 2,971 20,453 6,466 2 JUN 2023 SPRITZER DATO LIM KOK BOON [DRYCEO] 3,847 17,482 6,466 2 JUN 2023 SPRITZER DATO LIM KOK BOON [DRYCEO] 3,847 17,482 6,466 2 JUN 2023 SPRITZER DATO LIM KOK BOON [DRYCEO] 3,847 17,482 6,466 2 JUN 2023 SPRITZER DATO LIM KOK BOON [DRYCEO] 3,847 17,482 6,466 2 JUN 2023 SPRITZER DATO LIM KOK BOON [DRYCEO] 3,847 17,482 6,466 2 JUN 2023 SPRITZER DATO LIM KOK BOON [DRYCEO] 3,847 17,482 6,466 2 JUN 2023 SPRITZER DATO LIM KOK BOON [DRYCEO] 3,847 17,482 6,466 2 JUN 2023 SPRITZER DATO LIM KOK BOON [DRYCEO] 3,847 17,482 6,466 2 JUN 2023 SPRITZER DATO LIM KOK BOON [DRYCEO] 3,847 17,482 6,466 2 JUN 2023 SPRITZER DATO LIM KOK BOON [DRYCEO] 3,847 17,482 6,466 2 JUN 2023 SPRITZER DATO LIM KOK BOON [DRYCEO] 3,847 17,482 6,466 2 JUN 2023 SPRITZER DATO LIM KOK BOON [DRYCEO] 3,847 17,482 6,466 2 JUN 2023 SPRITZER DATO LIM KOK BOON [DRYCEO] 3,847 17,482 6,466 2 JUN 2023 SPRITZER DATO LIM KOK BOON [DRYCEO] 3,847 17,482 6,466 2 JUN 2023 SPRITZER MEL MASKN [DRYCEO] 3,847 17,482 6,466 2 JUN 2023 SPRITZER MEL MASKN [DRYCEO] 3,847 1,484 2,211 2,444	21 JUN 2023 - 21 JUN 2023	SPRITZER		48,026	161,531	50.593						_
21 JUN 2023 - 21 JUN 2023 SPRITZER 2 DATO LIM A HENG © LIM KOK CHEONG [DIR/CEO] 5.817 11531 50.593 12 JUN 2023 - 21 JUN 2023 SPRITZER 2 DATO LIM A HENG © LIM KOK CHEONG [DIR/CEO] 2.971 20.453 6.406 12 JUN 2023 - 21 JUN 2023 SPRITZER 2 DATO LIM KOK BOON [IBR/CEO] 3.847 17.482 6.406 12 JUN 2023 - 21 JUN 2023 SPRITZER 3 DATO LIM KOK BOON [IBR/CEO] 3.847 17.482 6.406 12 JUN 2023 - 21 JUN 2023 SPRITZER 3 DATO LIM KOK BOON [IBR/CEO] 3.847 17.482 6.406 12 JUN 2023 - 21 JUN 2023 SPRITZER 3 DATO LIM KOK BOON [IBR/CEO] 3.847 17.482 6.406 12 JUN 2023 - 21 JUN 2023 SPRITZER 3 DATO LIM KOK BOON [IBR/CEO] 3.847 17.482 6.406 12 JUN 2023 - 21 JUN 2023 SPRITZER 3 DATO LIM KOK BOON [IBR/CEO] 3.847 17.482 6.406 12 JUN 2023 - 21 JUN 2023 SPRITZER 4 DATO LIM KOK BOON [ISR-I] 3.847 17.482 6.406 12 JUN 2023 - 21 JUN 2023 SPRITZER 4 DATO LIM KOK BOON [ISR-I] 3.847 17.482 6.406 12 JUN 2023 - 21 JUN 2023 SPRITZER 5 DATO LIM KOK BOON [ISR-I] 3.847 17.482 6.406 12 JUN 2023 - 21 JUN 2023 SPRITZER 5 DATO LIM KOK BOON [ISR-I] 3.847 17.482 6.406 12 JUN 2023 - 21 JUN 2023 SPRITZER 5 DATO LIM KOK BOON [ISR-I] 3.847 17.482 6.406 12 JUN 2023 - 21 JUN 2023 SPRITZER 6 DATO LIM KOK BOON [ISR-I] 3.847 17.482 6.406 12 JUN 2023 - 21 JUN 2023 SPRITZER 6 DATO LIM KOK BOON [ISR-I] 3.847 18.484	21 JUN 2023 - 21 JUN 2023	SPRITZER		5,817	113,505	50.593						_
2 JUN 2023 - 2 JUN 2023 SPRITZER DATO LIM KOK BOON [DIR/CEG] 5,817 20,453 6,466 2 JUN 2023 - 2 JUN 2023 SPRITZER DATO LIM KOK BOON [DIR/CEG] 3,847 7,482 6,406 2 JUN 2023 - 2 JUN 2023 SPRITZER DATO LIM KOK BOON [DIR/CEG] 3,847 7,482 6,406 2 JUN 2023 - 2 JUN 2023 SPRITZER DATO LIM KOK BOON [SSH] 2,971 20,453 6,406 2 JUN 2023 - 2 JUN 2023 SPRITZER DATO LIM KOK BOON [SSH] 2,971 20,453 6,406 2 JUN 2023 - 2 JUN 2023 SPRITZER DATO LIM KOK BOON [SSH] 3,847 7,482 6,406 2 JUN 2023 - 2 JUN 2023 SPRITZER DATO LIM KOK BOON [SSH] 3,847 7,482 6,406 2 JUN 2023 - 2 JUN 2023 SPRITZER DATO LIM KOK BOON [SSH] 3,847 7,482 6,406 2 JUN 2023 - 2 JUN 2023 SPRITZER LANGIT MAKMUR SON BON [SSH] 3,847 3,154	21 JUN 2023 - 21 JUN 2023	SPRITZER		48,026	113,505	50.593	21 JUN 2023 - 21 JUN 2023	UMW	EMPLOYEES PROVIDENT FUND BOARD [SSH]	3	108361	9.275
2 JUN 2023 - 27 JUN 2023 SPRITZER DATO LIM KOK BOON [DIR/CEG] 3,847 17,482 6.406 2 JUN 2023 - 27 JUN 2023 SPRITZER DATO LIM KOK BOON [DIR/CEG] 3,847 17,482 6.406 2 JUN 2023 - 27 JUN 2023 SPRITZER DATO LIM KOK BOON [SSH] 3,847 17,482 6.406 2 JUN 2023 - 27 JUN 2023 SPRITZER DATO LIM KOK BOON [SSH] 3,847 17,482 6.406 2 JUN 2023 - 27 JUN 2023 SPRITZER DATO LIM KOK BOON [SSH] 3,847 17,482 6.406 2 JUN 2023 - 27 JUN 2023 SPRITZER DATO LIM KOK BOON [SSH] 3,847 17,482 6.406 2 JUN 2023 - 27 JUN 2023 SPRITZER DATO LIM KOK BOON [SSH] 3,835 100.616 31.514 2 JUN 2023 - 27 JUN 2023 SPRITZER DATO LIM KOK BOON [SSH] 3,835 100.616 31.514 2 JUN 2023 - 27 JUN 2023 SPRITZER DATO LIM KOK BOON [SSH] 3,835 100.616 31.514 2 JUN 2023 - 27 JUN 2023 SPRITZER DATO LIM KOK BOON [SSH] 3,845 100.616 31.514 2 JUN 2023 - 27 JUN 2023 SPRITZER DATO LIM KOK BOON [SSH] 3,845 100.616 31.514 2 JUN 2023 - 27 JUN 2023 SPRITZER DATO LIM KOK BOON [SSH] 3,845 100.616 31.514 2 JUN 2023 - 27 JUN 2023 SPRITZER DATO LIM SPIN LEE [DIR/CEG] 95 2,866 0.899 2 JUN 2023 - 27 JUN 2023 SPRITZER DATO LIM SPIN LEE [DIR/CEG] 919 4,641 2,634 2 JUN 2023 - 27 JUN 2023 SPRITZER DATO LIM SPIN LEE [DIR/CEG] 1,848 4 2,231 2 JUN 2023 - 27 JUN 2023 SPRITZER DATO LIM KOK BOON [SSH] 44,945 13,4834 4 2,231 2 JUN 2023 - 27 JUN 2023 SPRITZER VELEC CORPORATION BHD [SSH] 44,945 13,4834 4 2,231 2 JUN 2023 - 27 JUN 2023 SPRITZER VELEC CORPORATION BHD [SSH] 44,945 13,4834 4 2,231 2 JUN 2023 - 27 JUN 2023 SPRITZER VELEC CORPORATION BHD [SSH] 44,945 13,4834 4 2,231 2 JUN 2023 - 27 JUN 2023 SPRITZER VELEC CORPORATION BHD [SSH] 44,945 13,4834 4 2,231 2 JUN 2023 - 27 JUN 2023 SPRITZER VELEC CORPORATION BHD [SSH] 44,945 13,4834 4 2,231 2 JUN 2023 - 27 JUN 2023 SPRITZER VELEC CORPORATION BHD [SSH] 44,945 13,4834 4 2,231 2 JUN 2023 - 27 JUN 2023 SPRITZER VELEC CORPORATION BHD [SSH] 44,945 13,4834 4 2,231 2 JUN 2023 - 27 JUN 2023 SPRITZER VELEC CORPORATION BHD [SSH] 44,945 13,4834 4 2,231 2 JUN 2023 - 27 JUN 2023 SPRITZER VELEC CORPORATION BHD [SSH] 44,945 13,4834 4 2,231 2 JUN 2023 - 27 JUN 2023	21 JUN 2023 - 21 JUN 2023											_
21 JUN 2023 - 21 JUN 2023 SPRITZER DATO LIM KOK BOON [SSH] 2971 20.453 6.406 21 JUN 2023 - 21 JUN 2023 SPRITZER DATO LIM KOK BOON [SSH] 3,847 17.482 6.406 21 JUN 2023 - 21 JUN 2023 SPRITZER DATO LIM KOK BOON [SSH] 3,847 17.482 6.406 21 JUN 2023 - 21 JUN 2023 SPRITZER MR CHOK HOOL & CHOK YIN FATT DIRIZCEO] 95 286 0.089 22 JUN 2023 - 21 JUN 2023 SPRITZER MR CHOK HOOL & CHOK YIN FATT DIRIZCEO] 95 286 0.089 22 JUN 2023 - 21 JUN 2023 SPRITZER MR LMS SANG [DIRIZCEO] 97 2.217 0.694 2.634 2.634 2.217	21 JUN 2023 - 21 JUN 2023											_
2.9 Jun 2023 - 21 Jun 2023 - 5 PRITZER DATO LIM KOK BOON [SSH] 3,847 17.482 6.406 21.0 Jun 2023 - 21 Jun 2023 5 PRITZER LANGIT MAKMUR SDN. BHD. [SSH] 3,847 17.482 6.406 22.0 Jun 2023 - 21 Jun 2023 5 PRITZER LANGIT MAKMUR SDN. BHD. [SSH] 3,839 100.616 31.514 22.0 Jun 2023 - 21 Jun 2023 5 PRITZER KR. CHOK HOOA @ CHOK YIN FATT [DIK/CEO] 5 28.6 0.089 22.1 Jun 2023 5 PRITZER KR. CHOK HOOA @ CHOK YIN FATT [DIK/CEO] 5 28.6 0.089 22.1 Jun 2023 - 21 Jun 2023 5 PRITZER KR. LAM SANG [DIK/CEO] 7.39 22.1 Jun 2023 2 Jun 2023 - 21 Jun 2023 5 PRITZER KR. LAM SANG [DIK/CEO] 1.883 8.407 2.634 2.231	21 JUN 2023 - 21 JUN 2023											-
21 JUN 2023 - 21 JUN 2023 SPRITZER	21 JUN 2023 - 21 JUN 2023 21 JUN 2023 - 21 JUN 2023											_
21 JUN 2023 - 21 JUN 2023 SPRITZER MR LAM SANG [DIR/CEO] 739 2,217 0.694 2.104 2.023 SPRITZER MR LIM SENG LEE [DIR/CEO] 739 2,217 0.694 2.104 2.023 SPRITZER MR LIM SENG LEE [DIR/CEO] 1,883 8,407 2,634 2.21 JUN 2023 SPRITZER MR LIM SENG LEE [DIR/CEO] 1,883 8,407 2,634 2.21 JUN 2023 SPRITZER MR LIM SENG LEE [DIR/CEO] 1,883 8,407 2,634 2.21 JUN 2023 SPRITZER UNIKAMPAR CREDIT AND LEASING SDN. BHD. [SSH] 919 134,834 42,231 2.1 JUN 2023 - 21 JUN 2023 SPRITZER UNIVELEE SDN. BHD. [SSH] 44,945 134,834 42,231 2.1 JUN 2023 - 21 JUN 2023 SPRITZER YEE LEE CORPORATION BHD. [SSH] 44,945 134,834 42,231 2.1 JUN 2023 - 21 JUN 2023 SPRITZER YEE LEE ORGANIZATION BHD. [SSH] 44,945 134,834 42,231 2.1 JUN 2023 - 21 JUN 2023 SPRITZER YEL LETA HOLDINGS SDN. BHD. [SSH] 44,945 134,834 42,231 2.1 JUN 2023 - 21 JUN 2023 SPRITZER YEL LETA HOLDINGS SDN. BHD. [SSH] 44,945 134,834 42,231 2.1 JUN 2023 SPRITZER YEL LETA HOLDINGS SDN. BHD. [SSH] 44,945 134,834 42,231 2.1 JUN 2023 - 21 JUN 2023 SPRITZER YEL LETA HOLDINGS SDN. BHD. [SSH] 44,945 134,834 42,231 2.1 JUN 2023 SPRITZER YEL LETA HOLDINGS SDN. BHD. [SSH] 44,945 134,834 42,231 2.1 JUN 2023 SPRITZER YEL LETA HOLDINGS SDN. BHD. [SSH] 44,945 134,834 42,231 2.1 JUN 2023 SPRITZER YEL LETA HOLDINGS SDN. BHD. [SSH] 44,945 134,834 42,231 2.1 JUN 2023 SPRITZER YEL LETA HOLDINGS SDN. BHD. [SSH] 44,945 134,834 42,231 2.1 JUN 2023 SPRITZER YEL LETA HOLDINGS SDN. BHD. [SSH] 44,945 134,834 42,231 2.1 JUN 2023 SPRITZER YEL LETA HOLDINGS SDN. BHD. [SSH] 44,945 134,834 42,231 2.1 JUN 2023 SPRITZER YEL LETA HOLDINGS SDN. BHD. [SSH] 44,945 134,834 42,231 2.1 JUN 2023 SPRITZER YEL LETA HOLDINGS SDN. BHD. [SSH] 44,945 134,834 42,231 2.1 JUN 2023 SPRITZER YEL LETA HOLDINGS SDN. BHD. [SSH] 44,945 134,834 42,231 2.1 JUN 2023 SPRITZER YEL LETA HOLDINGS SDN. BHD. [SSH] 44,945 134,834 42,231 2.1 JUN 2023 SPRITZER YEL LETA HOLDINGS SDN. BHD. [SSH] 44,945 134,834 42,231 2.1 JUN 2023 SPRITZER YEL LETA HOLDINGS SDN. BHD. [SSH] 44,945 134,834 42,231 2.1 JUN 2023 SPRITZER YEL LETA HOLDINGS SDN. BHD. [SSH] 44,945 134,834 4	21 JUN 2023 - 21 JUN 2023											_
21 JUN 2023 - 21 JUN 2023 SPRITZER MR LIM SENG LEE [DIR/CEO] 919 4,641 2,634 21 JUN 2023 - 21 JUN 2023 SPRITZER WR LIM SENG LEE [DIR/CEO] 1,883 8,407 2,634 22 JUN 2023 SPRITZER UNIKAMPAR CREDIT AND LEASING SDN. BHD. [SSH] 919 134,834 42,231 21 JUN 2023 - 21 JUN 2023 SPRITZER UNIKAMPAR CREDIT AND LEASING SDN. BHD. [SSH] 44,945 134,834 42,231 21 JUN 2023 - 21 JUN 2023 SPRITZER VEE LEE CORPORATION BHD. [SSH] 44,945 134,834 42,231 21 JUN 2023 - 21 JUN 2023 SPRITZER VEE LEE CORPORATION BHD. [SSH] 44,945 134,834 42,231 21 JUN 2023 - 21 JUN 2023 SPRITZER VEE LEE CORPORATION BHD. [SSH] 44,945 134,834 42,231 21 JUN 2023 - 21 JUN 2023 SPRITZER VEE LEE CORPORATION BHD. [SSH] 44,945 134,834 42,231 21 JUN 2023 - 21 JUN 2023 SPRITZER VEE LEE CORPORATION BHD. [SSH] 44,945 134,834 42,231 21 JUN 2023 - 21 JUN 2023 SPRITZER VEE LEE CORPORATION BHD. [SSH] 44,945 134,834 42,231 21 JUN 2023 - 21 JUN 2023 SPRITZER VEE LEE CORPORATION BHD. [SSH] 44,945 134,834 42,231 21 JUN 2023 - 21 JUN 2023 SPRITZER VEE LEE CORPORATION BHD. [SSH] 44,945 134,834 42,231 21 JUN 2023 - 21 JUN 2023 SPRITZER VEE LEE CORPORATION BHD. [SSH] 44,945 134,834 42,231 21 JUN 2023 - 21 JUN 2023 SPRITZER VEE LEE CORPORATION BHD. [SSH] 44,945 134,834 42,231 21 JUN 2023 - 21 JUN 2023 SPRITZER VEE LEE CORPORATION BHD. [SSH] 44,945 134,834 42,231 21 JUN 2023 - 21 JUN 2023 SPRITZER VELETA HOLDINGS SDN. BHD. [SSH] 44,945 134,834 42,231 21 JUN 2023 - 21 JUN 2023 SPRITZER VELETA HOLDINGS SDN. BHD. [SSH] 44,945 134,834 42,231 21 JUN 2023 - 21 JUN 2023 SPRITZER VELETA HOLDINGS SDN. BHD. [SSH] 44,945 134,834 42,231 21 JUN 2023 SPRITZER VELETA HOLDINGS SDN. BHD. [SSH] 44,945 134,834 42,231 21 JUN 2023 - 21 JUN 2023 SPRITZER VELETA HOLDINGS SDN. BHD. [SSH] 44,945 134,834 42,231 21 JUN 2023 SPRITZER VELETA HOLDINGS SDN. BHD. [SSH] 44,945 134,834 42,231 21 JUN 2023 SPRITZER VELETA HOLDINGS SDN. BHD. [SSH] 44,945 134,834 42,231 21 JUN 2023 - 21 JUN 2023 SPRITZER VELETA HOLDINGS SDN. BHD. [SSH] 44,945 134,834 42,231 21 JUN 2023 SPRITZER VELETA HOLDINGS SDN. BHD. [SSH] 44,945 134,8	21 JUN 2023 - 21 JUN 2023											_
21 JUN 2023 - 21 JUN 2023 SPRITZER MR LIM SENG LEE [DIR/CEO] 1,883 8,407 2,634 21 JUN 2023 - 21 JUN 2023 SPRITZER UNIKAMPAR CREDIT AND LEASING SDN. BHD. [SSH] 919 134,834 42.231 21 JUN 2023 - 21 JUN 2023 - 21 JUN 2023 SPRITZER UNIKAMPAR CREDIT AND LEASING SDN. BHD. [SSH] 44,945 134834 42.231 21 JUN 2023 - 21 JUN 2023 - 21 JUN 2023 SPRITZER VEE LEE CORPORATION BHD. [SSH] 44,945 134,834 42.231 21 JUN 2023 - 21 JUN 2023 SPRITZER YEE LEE ORGANIZATION BHD. [SSH] 44,945 134,834 42.231 21 JUN 2023 - 21 JUN 2023 SPRITZER YEE LEE ORGANIZATION BHD. [SSH] 44,945 134,834 42.231 21 JUN 2023 - 21 JUN 2023 SPRITZER YEE LEE ORGANIZATION BHD. [SSH] 44,945 134,834 42.231 21 JUN 2023 - 21 JUN 2023 SPRITZER YEE LEE ORGANIZATION BHD. [SSH] 44,945 134,834 42.231 21 JUN 2023 - 21 JUN 2023 SPRITZER YEE LEE ORGANIZATION BHD. [SSH] 44,945 134,834 42.231 21 JUN 2023 - 21 JUN 2023 SPRITZER YEE LEE ORGANIZATION BHD. [SSH] 44,945 134,834 42.231 21 JUN 2023 - 21 JUN 2023 SPRITZER YEE LEE ORGANIZATION BHD. [SSH] 44,945 134,834 42.231 21 JUN 2023 - 21 JUN 2023 SPRITZER YEE LEE ORGANIZATION BHD. [SSH] 44,945 134,834 42.231 21 JUN 2023 - 21 JUN 2023 SPRITZER YEE LEE ORGANIZATION BHD. [SSH] 44,945 134,834 42.231 21 JUN 2023 - 21 JUN 2023 SPRITZER YEE LEE ORGANIZATION BHD. [SSH] 44,945 134,834 42.231 21 JUN 2023 - 21 JUN 2023 SPRITZER YEE LEE ORGANIZATION BHD. [SSH] 44,945 134,834 42.231 21 JUN 2023 - 21 JUN 2023 SPRITZER YEE LEE ORGANIZATION BHD. [SSH] 44,945 134,834 42.231 21 JUN 2023 - 21 JUN 2023 SPRITZER YELETA HOLDINGS SDN. BHD. [SSH] 44,945 134,834 42.231 21 JUN 2023 - 21 JUN 2023 SPRITZER YELETA HOLDINGS SDN. BHD. [SSH] 44,945 134,834 42.231 21 JUN 2023 - 21 JUN 2023 SPRITZER YELETA HOLDINGS SDN. BHD. [SSH] 44,945 134,834 42.231 21 JUN 2023 - 21 JUN 2023 SPRITZER YELETA HOLDINGS SDN. BHD. [SSH] 44,945 134,834 42.231 21 JUN 2023 - 21 JUN 2023 SPRITZER YELETA HOLDINGS SDN. BHD. [SSH] 44,945 134,834 42.231 21 JUN 2023 - 21 JUN 2023 SPRITZER YELETA HOLDINGS SDN. BHD. [SSH] 44,945 134,834 42.231 21 JUN 2023 - 21 JUN 2023 SPRITZER YELETA HOLDING	21 JUN 2023 - 21 JUN 2023											_
21 JUN 2023 - 21 JUN 2023 SPRITZER UNIVELEE SDN. BHD. [SSH] 44,945 134834 42.231 22 JUN 2023 - 22 JUN 2023 SPRITZER VEE LEC CORPORATION BHD. [SSH] 44,945 100616 31.514 21 JUN 2023 - 21 JUN 2023 - 21 JUN 2023 - 21 JUN 2023 SPRITZER YEE LEE ORGANIZATION BHD. [SSH] 44,945 134,834 42.231 21 JUN 2023 - 21 JUN 2023 SPRITZER YEELE ORGANIZATION BHD. [SSH] 44,945 134,834 42.231 21 JUN 2023 - 21 JUN 2023 - 21 JUN 2023 - 21 JUN 2023 - 21 JUN 2023 SPRITZER YELETA HOLDINGS SDN. BHD. [SSH] 44,945 134,834 42.231 21 JUN 2023 - 21 JUN 2023 - 21 JUN 2023 SPRITZER YELETA HOLDINGS SDN. BHD. [SSH] 44,945 134,834 42.231 21 JUN 2023 - 21 JUN 2023 SPRITZER YOUNG WEI HOLDINGS SDN. BHD. [SSH] 44,945 134,834 42.231 21 JUN 2023 - 21 JUN 2023 SPRITZER YOUNG WEI HOLDINGS SDN. BHD. [SSH] 44,945 134,834 42.231 21 JUN 2023 - 21 JUN 2023 SPRITZER YOUNG WEI HOLDINGS SDN. BHD. [SSH] 44,945 134,834 42.231 21 JUN 2023 - 21 JUN 2023 SPRITZER YOUNG WEI HOLDINGS SDN. BHD. [SSH] 44,945 134,834 42.231 21 JUN 2023 - 21 JUN 2023 SPRITZER YOUNG WEI HOLDINGS SDN. BHD. [SSH] 44,945 134,834 42.231 22 JUN 2023 - 23 JUN 2023 SPRITZER YOUNG WEI HOLDINGS SDN. BHD. [SSH] 44,945 134,834 42.231 24 JUN 2023 - 24 JUN 2023 SPRITZER YOUNG WEI HOLDINGS SDN. BHD. [SSH] 44,945 134,834 42.231 24 JUN 2023 - 25 JUN 2023 - 25 JUN 2023 SPRITZER YOUNG WEI HOLDINGS SDN. BHD. [SSH] 44,945 134,834 42.231 24 JUN 2023 - 25 JUN 2023 - 25 JUN 2023 SPRITZER YOUNG WEI HOLDINGS SDN. BHD. [SSH] 44,945 134,834 42.231 24 JUN 2023 - 25 JUN 2023 SPRITZER YOUNG WEI HOLDINGS SDN. BHD. [SSH] 44,945 134,834 42.231 24 JUN 2023 - 25 JUN 2023 SPRITZER YOUNG WEI HOLDINGS SDN. BHD. [SSH] 44,945 134,834 42.231 24 JUN 2023 - 25 JUN 2023 SPRITZER YOUNG WEI HOLDINGS SDN. BHD. [SSH] 44,945 134,834 42.231 24 JUN 2023 SPRITZER YOUNG WEI HOLDINGS SDN. BHD. [SSH] 44,945 134,834 42.231 24 JUN 2023 SPRITZER YOUNG WEI HOLDINGS SDN. BHD. [SSH] 44,945 134,834 42.231 24 JUN 2023 SPRITZER YOUNG WEI HOLDINGS SDN. BHD. [SSH] 44,945 134,834 42.231 24 J												_
21 JUN 2023 - 21 JUN 2023 SPRITZER VEE LEC CORPORATION BHD. [SSH] 44,945 100616 31.514 21 JUN 2023 - 21 JUN 2023 SPRITZER YEE LEC HOLDINGS SDN. BHD. [SSH] 44,945 100616 31.514 21 JUN 2023 - 21 JUN 2023 SPRITZER YEE LEC HOLDINGS SDN. BHD. [SSH] 44,945 34217 10.717 21 JUN 2023 - 21 JUN 2023 SPRITZER YEE LEC HOLDINGS SDN. BHD. [SSH] 44,945 134,834 42.231 21 JUN 2023 - 21 JUN 2023 SPRITZER YEE LEC HOLDINGS SDN. BHD. [SSH] 44,945 134,834 42.231 21 JUN 2023 - 21 JUN 2023 SPRITZER YELETA HOLDINGS SDN. BHD. [SSH] 44,945 134,834 42.231 21 JUN 2023 - 21 JUN 2023 SPRITZER YOUNG WEI HOLDINGS SDN. BHD. [SSH] 44,945 134,834 42.231 21 JUN 2023 - 21 JUN 2023 SPRITZER YOUNG WEI HOLDINGS SDN. BHD. [SSH] 44,945 134,834 42.231 21 JUN 2023 - 25 JUN 2023 SPRITZER YOUNG WEI HOLDINGS SDN. BHD. [SSH] 44,945 134,834 42.231 26 JUN 2023 - 25 JUN 2023 SPRITZER YOUNG WEI HOLDINGS SDN. BHD. [SSH] 44,945 134,834 42.231 26 JUN 2023 - 25 JUN 2023 SPRITZER YOUNG WEI HOLDINGS SDN. BHD. [SSH] 44,945 134,834 42.231 26 JUN 2023 - 25 JUN 2023 SPRITZER YOUNG WEI HOLDINGS SDN. BHD. [SSH] 44,945 134,834 42.231 26 JUN 2023 - 25 JUN 2023 SPRITZER YOUNG WEI HOLDINGS SDN. BHD. [SSH] 44,945 134,834 42.231 26 JUN 2023 - 25 JUN 2023 SPRITZER YOUNG WEI HOLDINGS SDN. BHD. [SSH] 44,945 134,834 42.231 26 JUN 2023 - 25 JUN 2023 SPRITZER YOUNG WEI HOLDINGS SDN. BHD. [SSH] 44,945 134,834 42.231 27 JUN 2023 SPRITZER YOUNG WEI HOLDINGS SDN. BHD. [SSH] 44,945 134,834 42.231 27 JUN 2023 SPRITZER YOUNG WEI HOLDINGS SDN. BHD. [SSH] 44,945 134,834 42.231 27 JUN 2023 SPRITZER YOUNG WEI HOLDINGS SDN. BHD. [SSH] 44,945 134,834 42.231 27 JUN 2023 SPRITZER YOUNG WEI HOLDINGS SDN. BHD. [SSH] 44,945 134,834 42.231 27 JUN 2023 SPRITZER YOUNG WEI HOLDINGS SDN. BHD. [SSH] 44,945 134,834 42.231 27 JUN 2023 SPRITZER YOUNG WEI HOLDINGS SDN. BHD. [SSH] 44,945 134,834 42.231 27 JUN 2023 SPRITZER YOUNG WEI HOLDINGS SDN. BHD. [SSH] 44,945 134,834 42.231 27 JUN 2023 SPRITZER YOUNG WEI HOLDINGS SDN. BHD. [SSH] 44,945 134,834 42.231 27 JUN 2023 SPRITZER YOUNG WEI HOLDINGS SDN. BHD. [SSH] 44,94	21 JUN 2023 - 21 JUN 2023 21 JUN 2023 - 21 JUN 2023						27 JUN 2023 - 27 JUN 2023	VS-WB		-20	87397	
21 JUN 2023 - 21 JUN 2023 SPRITZER YEE LEE CORPORATION BHD. [SSH] 44,945 10616 31.514 26 JUN 2023 - 26 JUN 2023 SPRITZER YEE LEE HOLDINGS SDN. BHD. [SSH] 44,945 34217 10.717 21 JUN 2023 - 21 JUN 2023 SPRITZER YEE LEE ORGANIZATION BHD. [SSH] 44,945 134,834 42.231 26 JUN 2023 - 21 JUN 2023 SPRITZER YELETA HOLDINGS SDN. BHD. [SSH] 44,945 134,834 42.231 27 JUN 2023 - 21 JUN 2023 SPRITZER YOUNG WEI HOLDINGS SDN. BHD. [SSH] 44,945 134,834 42.231 28 JUN 2023 - 23 JUN 2023 SPRITZER YOUNG WEI HOLDINGS SDN. BHD. [SSH] 44,945 134,834 42.231 28 JUN 2023 - 25 JUN 2023 SPRITZER YOUNG WEI HOLDINGS SDN. BHD. [SSH] 44,945 134,834 42.231 28 JUN 2023 - 25 JUN 2023 SPRITZER YOUNG WEI HOLDINGS SDN. BHD. [SSH] 44,945 134,834 42.231 28 JUN 2023 - 26 JUN 2023 SPRITZER YOUNG WEI HOLDINGS SDN. BHD. [SSH] 44,945 134,834 42.231 28 JUN 2023 - 26 JUN 2023 SPRITZER YOUNG WEI HOLDINGS SDN. BHD. [SSH] 44,945 134,834 42.231 28 JUN 2023 - 26 JUN 2023 SPRITZER YOUNG WEI HOLDINGS SDN. BHD. [SSH] 44,945 134,834 42.231 28 JUN 2023 - 26 JUN 2023 SPRITZER YOUNG WEI HOLDINGS SDN. BHD. [SSH] 44,945 134,834 42.231 28 JUN 2023 - 26 JUN 2023 SPRITZER YOUNG WEI HOLDINGS SDN. BHD. [SSH] 44,945 134,834 42.231 28 JUN 2023 - 26 JUN 2023 - 26 JUN 2023 YINSON EMPLOYEES PROVIDENT FUND BOARD [SSH] 2,595 481544 16.567 26 JUN 2023 - 26 JUN 2023 ZECON DATUK HAJI ZAINAL ABIDIN BIN HAJI AHMAD [SSH] 8 63625 39,164		-										_
21 JUN 2023 - 21 JUN 2023 SPRITZER YEE LEG ORGANIZATION BHD. [SSH] 44,945 34217 10,717 21 JUN 2023 - 21 JUN 2023 SPRITZER YEE LEG ORGANIZATION BHD. [SSH] 44,945 134,834 42,231 26 JUN 2023 - 21 JUN 2023 SPRITZER YELETA HOLDINGS SDN. BHD. [SSH] 44,945 134,834 42,231 27 JUN 2023 - 21 JUN 2023 SPRITZER YOUNG WEI HOLDINGS SDN. BHD. [SSH] 44,945 134,834 42,231 28 JUN 2023 - 23 JUN 2023 SPRITZER YOUNG WEI HOLDINGS SDN. BHD. [SSH] 44,945 134,834 42,231 28 JUN 2023 - 23 JUN 2023 SPRITZER YOUNG WEI HOLDINGS SDN. BHD. [SSH] 44,945 134,834 42,231 28 JUN 2023 - 25 JUN 2023 SPRITZER YOUNG WEI HOLDINGS SDN. BHD. [SSH] 44,945 134,834 42,231 28 JUN 2023 - 26 JUN 2023 WIDAD TAN SRI MUHAMMAD IKMAL OPAT BIN ABDULLAH -2,013 1243510 42,53 42,53 42,53 42,53 42,53 43,54 42,54	21 JUN 2023 - 21 JUN 2023											_
21 JUN 2023 - 21 JUN 2023 SPRITZER YELETA HOLDINGS SDN. BHD. [SSH] 44,945 134,834 42.231 23 JUN 2023 - 22 JUN 2023 SPRITZER YOUNG WEI HOLDINGS SDN. BHD. [SSH] 44,945 134,834 42.231 26 JUN 2023 - 26 JUN 2023 SPSETIA EMPLOYEES PROVIDENT FUND BOARD [SSH] 582 233,830 5.731 26 JUN 2023 - 27 JUN 2023 SSB8 MR CHAI THAM POH [DIR/CEO] -2,500 14,040 0.618 23 JUN 2023 - 26 JUN 2023 SSB8 SUPER ADVANTAGE PROPERTY SDN BHD [SSH] -272,727 1,212,273 53.343 26 JUN 2023 - 26 JUN 2023 ZEON DATUK HAJI ZAINAL ABIDIN BIN HAJI AHMAD [SSH] 8 63625 39,164	21 JUN 2023 - 21 JUN 2023											_
21 JUN 2023 - 21 JUN 2023 SPRITZER YOUNG WEI HOLDINGS SDN. BHD. [SSH] 44,945 134,834 42.231 26 JUN 2023 - 26 JUN 2023 - 26 JUN 2023 SPSETIA EMPLOYEES PROVIDENT FUND BOARD [SSH] 582 233,830 5.731 26 JUN 2023 - 27 JUN 2023 SSB8 MR CHAI THAM POH [DIR/CEO] -2,500 14,040 0.618 23 JUN 2023 - 26 JUN 20									[SSH]			
26 JUN 2023 - 26 JUN 2023 SPETIA EMPLOYEES PROVIDENT FUND BOARD [SSH] 582 23,830 5.731 26 JUN 2023 - 26 JUN 2023 YINSON EMPLOYEES PROVIDENT FUND BOARD [SSH] 2,595 481544 16.567 27 JUN 2023 - 27 JUN 2023 SSB8 MR CHAI THAM POH [DIR/CEO] -2,500 14,040 0.618 23 JUN 2023 - 26 JUN 2023 SSB8 SUPER ADVANTAGE PROPERTY SDN BHD [SSH] -272,727 1,212,273 53.343 26 JUN 2023 - 26 JUN 2023 ZECON DATUK HAJI ZAINAL ABIDIN BIN HAJI AHMAD [SSH] 8 63625 39,164 39,	21 JUN 2023 - 21 JUN 2023 21 JUN 2023 - 21 JUN 2023						23 JUN 2023 - 23 JUN 2023	WIDAD		-2,013	1243510	42.53
23 JUN 2023 - 26 JUN 2023 SSB8 SUPER ADVANTAGE PROPERTY SDN BHD [SSH] -272,727 1,212,273 53.343	26 JUN 2023 - 26 JUN 2023	SPSETIA										_
23 JUN 2023 - 26 JUN 2023 SSB8 SUPER ADVANTAGE PROPERTY SDN BHD [SSH] -272,727 1,212,273 53.343 26 JUN 2023 - 26 J	27 JUN 2023 - 27 JUN 2023						26 JUN 2023 - 26 JUN 2023	ZECON		8	63625	43.164
	23 JUN 2023 - 26 JUN 2023 23 JUN 2023 - 26 JUN 2023	SSB8 SSB8	SUPER ADVANTAGE PROPERTY SDN BHD [SSH] TAN SRI DATUK SERI GAN YU CHAI [DIR/CEO]	-272,727 -272,727	1,212,273	53.343	26 JUN 2023 - 26 JUN 2023	ZECON	DATUK HAJI ZAINAL ABIDIN BIN HAJI AHMAD [SSH]	8	63625	39.164

AFFIN BANK

On behalf of the Board, Affin Hwang IB wishes to announce that Affin Bank (AFFIN) will be allotting and issuing 72,599,211 new ABB Shares pursuant to the 6th DRP Shares, based on the valid dividend reinvestment forms received by Tricor Investor & Issuing House Services Sdn Bhd, the share registrar of ABB for the 6th DRP, as at 5.00 p.m. on 28 June 2023, being the last time and date to submit the dividend reinvestment forms.



The DRP Shares to be allotted and issued represent approximately 71.10% of the total number of 102,114,560 new ABB Shares that would have been allotted and issued pursuant to the 6th DRP had all the entitled shareholders of ABB elected to reinvest all their respective final dividend entitlement into new ABB Shares.

Barring any unforeseen circumstances, the DRP Shares are expected to be listed on the Main Market of Bursa Securities on 12 July 2023.



Axiata Group Berhad (AXIATA) wishes to announce that pursuant to an application for the Voluntary Dissolution by Suvitech registered with the Department of Business Development on 1 May 2023, Suvitech has

registered the completion of the Voluntary Liquidation process with the Department of Business Development with effect from 4 July 2023. The notification of the completion of the Voluntary Liquidation of Suvitech was received by Suvitech on 4 July 2023.



The Voluntary Liquidation of Suvitech will not have any material effect on the earnings or net assets of the Axiata Group for the financial year ending 31 December 2023. None of the Directors and/or major shareholders of Axiata and/or persons connected to them have any direct or indirect interest in the Voluntary Liquidation of Suvitech. The cost of investment of Suvitech is USD8.4 million (RM36.1 million).



The Board of Directors of Jaya Tiasa Holdings Berhad (JTIASA) wishes to announce that the Company has on 4 July 2023 entered into a conditional Share Sale Agreement

with Tiong Toh Siong Holdings Sdn Bhd, Tiong Toh Siong Enterprises Sdn Bhd and Knightbridge Venture Sdn Bhd to acquire 825,000 ordinary shares representing 55% equity interest in Wealth Houses Development Sdn Bhd for a cash consideration of RM52,250,000 subject to the terms and conditions of the Share Sale Agreement.



The Board of Directors of Sarawak **Consolidated Industries Berhad** (SCIB) wishes to announce that **SCIB Industrialised Building** System Sdn Bhd, a wholly-owned

subsidiary of SCIB, had on 4 July 2023, accepted a letter of award and acceptance for securing an engineering, procurement, construction and commissioning contract from Mindagang Resources Sdn Bhd subject to the terms and conditions as stipulated in the LOA.



Upcoming Population Populat											
NAME OF COMPANY	OFFER	PERIOD	ISSUE PRICE	LISTING	DATE OF						
NAME OF COMEAN	OPENING CLOSING		(Per Ordinary Share)	SOUGHT	LISTING						
KGW GROUP BERHAD	30 Jun 2023	18 Jul 2023	RM0.21	ACE MARKET	1 Aug 2023						
DAYTHREE DIGITAL BERHAD	21 Jun 2023	11 Jul 2023	RM0.30	ACE MARKET	26 Jul 2023						
MYMBN BERHAD	30 Jun 2023	10 Jul 2023	RM0.21	ACE MARKET	25 Jul 2023						
MST GOLF GROUP BERHAD	28 Jun 2023	07 Jul 2023	RM0.81	MAIN MARKET	20 Jul 2023						
DC HEALTHCARE HOLDINGS BERHAD	27 Jun 2023	05 Jul 2023	RM0.25	ACE MARKET	17 Jul 2023						
SKYWORLD DEVELOPMENT BERHAD	20 Jun 2023	27 Jun 2023	RM0.80	MAIN MARKET	10 Jul 2023						

ShareInvestor is a technology based company with a focus on Internet media and we have operations in Malaysia, Singapore and Thailand.

We are the market leader in providing a combination of market data, analysis and news on various platforms to traders and investors.

Our websites include <u>www.shareinvestor.com</u> and <u>www.bursastation.com</u>. More information about our products and services can be found at www.shareinvestorholdings.com

We're looking for Drupal Developers who will be in charge of front-end development and backend/module development. This role requires expertise in PHP, HTML, CSS, JS, and an eye for design aesthetics. The candidates should be familiar and have a passion working with content management systems.

Interested candidates are encouraged to apply with full resume, present and expected salary and a recent photograph. Please send these to hr.my@shareinvestor.com for processing. ShareInvestor regrets that only shortlisted candidates shall be notified.

Drupal Developers (2 vacancies)

Job Responsibilities:

- Active participation in all UI / UX decisions
- Contribute actively to the continuous development and maintenance of development projects
- Enhance Drupal development quality
- Provide solutions to issues and suggestions for improvements.
- Designing and implementing new features to the system
- Ensuring optimal performance

Required Skills:

- At least 3 years of Drupal Theming and Front-End Development experience
- Proficient in PHP, HTML5/XHTML, CSS, Javascript, jQuery, AJAX, XML, Json
- Good Diploma/Degree in Computer Science/Computer Engineering.
- Experience working with Drupal's main modules, such as CTools, Views, Rules, Webform, and so on
- Ability to create custom Drupal modules
- Strong troubleshooting skills to fix bugs

Benefits:

- Career & growth opportunities
- Interesting projects
- Medical Insurance
- Incentives

Ruby on Rails Developer (1 vacancy)

Job Responsibilities:

- Develop quality web-based software modules on schedule with a focus on Ruby and Ruby on Rails applications.
- Explore and utilize the latest web-based technologies.
- Document design specifications, logic concepts and module description.
- Maintain and enhance existing web-based applications.

Required Skills:

- Experience in web-based programming/scripting is essential. Candidate must be able to explain clearly technical aspects of his/her past experiences and projects.
- Passion for programming and desire to learn new languages like Go.
- Good Diploma/Degree in Computer Science/Computer Engineering.
- · Able to work well in a team and be able to follow documentation and coding standards.
- Knowledge in any of the following would be an added advantage
 - Ruby and Ruby on Rails Framework
 - Javascript and jQuery library
 - Go
 - Perl



Application Developer (C++/STL) (1 vacancy)

Job Responsibilities

- Deliver quality software modules on schedule.
- Document design specifications, conceptions, module description.
- Maintain and enhance existing applications.

Required Skills:

- Passion for programming and desire to learn.
- Good Diploma/Degree in Computer Science/Computer Engineering.
- Skills in C++ is essential.
- Experience with Visual Studio, networking stack and Golang would be an advantage.
- Proactive, resourceful and self-motivated with strong analytical skills.
- Good interpersonal, written and communication skills.
- Able to work with little supervision.

Junior **Market** Data Support **Specialist** As a Junior Market Data Support Specialist, you will be involved in reviewing, analysing and collecting accurate and timely financial information on listed companies for our market data information services.

Job Responsibilities

- Collect, compute and analyse relevant financial data of listed companies, organise and present them on the company portal, in timely manner, for the consumption by our subscribers and our corporate clients
- Capture corporate events / actions and translate them to adjustments of impacted financial data
- Research, evaluate, propose new solutions or recommendations for adhoc project requirements that are related to the financial data or the financial fundamentals of listed companies
- Provide support to users' queries related to financial information displayed on our platforms
- Perform any other duties assigned from time to time, including rare occasions of working during weekends

Required Skills

- Minimum academic qualification: Diploma in any finance-related discipline
- Knowledge of basic accounting and financial terms is required
- Flair for data precision / accuracy / quality / thoroughness plus strict adherence to structured data process and timeline is a must
- Proficient in Microsoft Excel
- Team player with pleasant personality
- Proficient in English, oral and written.

Fresh graduates are welcome to apply.