Invest

A free weekly e-Publication by SHAREINVESTOR.com





- O2 ACTIVE RETAIL
 PARTICIPATION & HIGH
 VOLATILITY DRIVE BURSA
 RECORD 1H EARNINGS
- ()4 LEADERBOARD
- 06 BEHIND THE ACTION
- O7 CAREERS AT SHAREINVESTOR

- 08 FROM THE OBSERVER
- 09 SHARIAH HOT STOCKS
- 10 SHARIAH MOMENTUM UP STOCKS
- 11 HOT STOCKS
- 12 UP TRENDING STOCKS

- 13 GROWTH STOCKS
- 14 DIVIDEND STOCKS
- 15 LONG COMPANIES
- 16 INSIDER ACTIVITY
- 20 INVESTOR RELATIONS
- 21 REGIONAL MARKETS

AUREO
G A L L E R Y
by I US ARIBANK

GOLD ART
your alternative investment asset



Explore Your Options →

Invest with Knowledge

Corporate

Managing Director (Malaysia) | Edward Stanislaus & Publisher edward@shareinvestor.com

Sales & Marketing

Director

| Elizabeth Tan

| Letticia Wong

elizabeth.tan@shareinvestor.com

Online IR

Manager

letticia.wong@shareinvestor.com

Advertising & Sponsorship Sales

Manager

| Sharon Lee sharon.lee@shareinvestor.com

Market Data Analytics: (marketdata.my@shareinvestor.com)

Account Manager | Heidee Ahmad

heidee.ahmad@shareinvestor.com | Foo Yong Jui

Assistant Manager

yongjui.foo@shareinvestor.com

Coordinator | Watie Nordin

Market Data Analytics & Editorial

Data Analyst

| Evelyn Yong

Market Data & | Silas Emmanuel Joseph Media Coordinator silas.ioseph@shareinvestor.com

Marketing Communications

Marcomm Manager

| Danny Ng

Creative & Design

Manager Asst. Manager Web Developer

| Andric See | Ivy Yap | Nurul Atiqah

| Aiman Jasmin | Izwan Rusli | Hamed Bohloul

IT Apps

Project Manager Sr. Software Engineer Software Engineer

| Amir Yusoff | Mohd. Qasem | Lian Kok Keong

Finance, Admin & HR

Manager **Accounts Executive**

| Shireen Goh | Jessie Ho

Shareinvestor Holdings Chairman **Group CEO Group COO Group CFO**

| Patrick Daniel | Christopher Lee | Lim Dau Hee | Teo Siew May



GIVE A MAN A FISH AND YOU FEED HIM FOR A DAY; TEACH A MAN TO FISH AND YOU FEED HIM FOR A LIFETIME

SI Portal.com Sdn Bhd (200001023956) (526564-M)

Unit No. DF2-07-03A. Level 7, Persoft Tower, 6B Persiaran Tropicana, 47410 Petaling Jaya, Selangor Darul Ehsan.

Hotline : 603 7803 1791 Mobile : 011 6343 8939 : 603 7803 1792

Website: www.ShareInvestor.com.my www.ShareInvestorHoldings.com www.Facebook.com/ShareInvestorMalaysia

ADVERTISEMENT ENQUIRY

Active retail participation & high volatility drive Bursa record 1H earnings

ccording to Bursa Malaysia Bhd Chairman Tan Sri Abdul Wahid Omar, the exchange expects trading on the stock market to remain vibrant, supported by active retail participation and high volatility in the market. The challenges arising from COVID-19 are likely to continue for at least in the short term, hence the exchange would continue with ongoing initiatives to attract investments and sustain retail participation in its market. Speaking at the virtual media briefing of Bursa Malaysia's first half (H1) financial performance today, he said the high average daily trading value (ADV) momentum of 2020 continued into the H1 of 2021 with ADV increasing by 4.9% to RM4.4 billion. This contributed to the exchange recording a profit after tax of over RM210 million, a 39.4% increase from the previous corresponding period in 2020, and was also the highest ever half-year financial results since listing back in 2005. The global risk-off sentiment that has spurred an outflow by foreign investors from equities is not unique to Malaysia as this was also experienced by other emerging markets in ASEAN. Nonetheless, Malaysia is well positioned for recovery, following the eight COVID-19 fiscal stimulus programmes amounting to RM530 billion as well as the accommodative interest-rate levels have been crucial in supporting the economy. There are three potential upsides to support this view Firstly, Bursa Malaysia's market valuation, with its forward price-to-earnings ratio of 13.3 times being the lowest in the region, makes it an attractive recovery play over the next few months. Secondly, Bursa Malaysia's initial public offering (IPO) pipeline continues to remain healthy across all three markets, having sustained from the strong momentum last year. Year-to-date, there have been 20 new listings from the target of about 31 new listings this year, which include the recent RM1.21 billion listing of CTOS Digital Bhd, the largest IPO this year. And thirdly, the recovery in domestic and major economies appears to be on track, with the ramped-up vaccination rates seen in recent times and the implementation of the National Recovery Plan would facilitate the reopening of the economy.

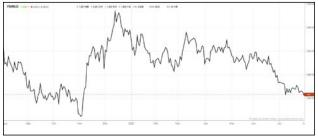
Meanwhile, according to Bursa Malaysia chief executive officer Datuk Muhamad Umar Swift, various relief measures and incentives have been introduced to support listed issuers amidst these challenging times. The exchange will continue to enhance its platform to support the investing community in growing their wealth and managing risk against volatilities. Last May, the exchange launched the Pilot Market Making Program which aims to provide greater liquidity for less traded and illiquid stocks in the marketplace. Net profit rose to RM88.97 million in the second quarter ended June 30, 2021 (Q2 2021) from RM86.23 million in the same quarter last year. Revenue increased to RM196.10 million from RM179.78 million previously. In the coming months, Bursa Malaysia will introduce the after-hours (T+1) trading session for the derivatives market (Night Trading), which will offer greater accessibility and enhance the attractiveness of the Malaysian derivatives market to global players.

PPI for local production up 11.5% y-o-y in June — Dept of Statistics

According to Department of Statistics Malaysia chief statistician Datuk Seri Dr Mohd Uzir Mahidin, the Producer Price Index (PPI) for local production increased 11.5% yearon-year (y-o-y) in June 2021, marking the fifth consecutive month of an upward trend. The mining index increased 64.4% due to higher prices of natural gas, as well as a continuous increase for crude petroleum. The index of agriculture, forestry and fishing inclined at a slower pace of 29.8% because of lower prices of crude palm oil (CPO) and livestock. In addition, the manufacturing index, which was influenced by a rise in prices of primary and construction-related commodities, also showed a significant increase of 6.7%. In terms of the utility indices, water supply rose 1.6%, while electricity and gas supply declined 0.2%. On a monthly basis, the PPI for local production registered a marginal increase of 0.2% in June 2021, compared with 1% in the previous month, in which the increase was supported by the indices of mining (8.2%) and manufacturing (0.8%). However, the agriculture, forestry and fishing; electricity and gas supply; and water supply indices declined 10.5%, 0.8% and 0.2% respectively. Meanwhile, the PPI for local production in the second quarter of 2021 (2Q21) rose 11.3% to 111.3 from 100.0 in the same quarter of the previous year. The increase was contributed by the index of mining (74%), agriculture, forestry and fishing (46%), manufacturing (5%) and water supply (1.4%), while that of electricity and gas supply declined 0.3%. On a quarterly basis, the PPI for local production rose 2.6%, compared with 5.1% in 1Q21. The PPI for local production for all stages of processing recorded an increase in prices for June 2021. The index of crude materials for further processing increased 39.2%, compared with 53.6% in the previous month. The index of intermediate materials, supplies and components also increased 9%, while the finished goods index edged up 0.3%.

Eye On The Markets

This week, on Friday (30July), the Ringgit opened 4.2375 against the USD from 4.2285 on Monday (26July). Meanwhile, the Ringgit was 3.1297 to the Sing Dollar on Friday (30 July). On Monday (26July), the FBM KLCI opened at 1524.47. As at Friday (30July) 10:00am, the FBM KLCI is down 16.44 points for the week at 1508.03. Over in US, the overnight Dow Jones Industrial Average closed up 153.60 points (+0.44%) to 35,084.53 whilst the NASDAQ added 15.70 points (+0.11%) to 14,778.30.



KLCI 1 Year Chart





BursaStation Professional is a state-of-the-art Stock Market Tracker / Share Market Tracker cum Charting Software (Charting Tool) that places in your hands the power to make better investment decisions.

BursaStation is designed with you, the user, in mind, as a user-friendly yet full of powerful features that will appeal to investors/traders who need instant access to fundamental, technical, and trading data, via the Internet, anywhere, anytime.









Intraday Charts



Portfolio Management



World Indices



Bursa news



Financial; Results



Stock Alerts



Dynamic Data Exchange





Leaderboard

www.shareinvestor.com - market data at your fingertips



ShareInvestor WebPro (www.shareinvestor.com/my)

- mouse over Ranking > select Top Active > all Shariah stocks are denoted with an [S] > mouse over Column Layout > select Edit Customs > select Name > select Volume > select Last Done Price > Mouse Over Column Layout > select Custom
- mouse over Ranking > select Top Turnover > all Shariah stocks are denoted with an [S] > mouse over Column Layout > select Edit Customs > select Name > select Last Done Price > select Value > Mouse Over Column Layout > select Custom
 mouse over Ranking > select Top Gainers (Over 5 Trading Days) > mouse over Column Layout > select Edit Customs > select Name
- > select Last Done Price > select 5 Days Change > select 5 Days % Change > Mouse Over Column Layout > select Custom
 4. mouse over Ranking > select Top Losers (Over 5 Trading Days)
 5. mouse over Ranking > select Top % Gainers (Over 5 Trading Days)
 6. mouse over Ranking > select Top % Losers (Over 5 Trading Days)

Shariah Top Actives

(22 22 22 22 22 22 22 22 22 22 22 22 22				
Name	Price (RM)	Volume		
EURO [S]	0.870	1,666,630		
TANCO [S]	0.210	1,653,567		
PUC [S]	0.190	1,523,591		
SOLUTN [S]	0.890	1,278,483		
KANGER [S]	0.065	935,669		
ASB [S]	0.170	891,213		
DNEX [S]	0.740	795,848		
SERBADK [S]	0.410	707,154		
HWATAI [S]	1.150	580,555		
EDARAN [S]	1.160	541,730		

Shariah Top Turnover

Name	Price (RM)	Value (RM)
EURO [S]	0.870	147,057,866
SOLUTN [S]	0.890	99,906,071
TOPGLOV [S]	3.970	71,430,741
HWATAI [S]	1.150	68,485,855
DNEX [S]	0.740	60,128,912
CTOS [S]	1.540	56,046,120
EDARAN [S]	1.160	55,992,846
CAREPLS [S]	1.740	52,758,164
SEDANIA [S]	0.815	45,739,618
BIG [S]	1.610	42,058,447

Top Gainers

5 Trading days as at Yesterday)

Name	Price (RM)	Change (RM)
VITROX	18.900	+1.320
SAM	8.320	+1.220
GENETEC	19.640	+0.920
MPI	42.820	+0.820
UNISEM	8.230	+0.480
KEINHIN	1.260	+0.430
MERCURY	1.330	+0.300
SLVEST	1.440	+0.270
RAPID	8.130	+0.230
TAFI	1.700	+0.230

Top % Gainers

(over 5 Trading days as at Yesterday)

(over 5 Trading days as at resterady)				
Name	Price (RM)	Change (%)		
KEINHIN	1.260	+51.81		
PWORTH	0.015	+50.00		
BCMALL	0.140	+42.86		
JERASIA	0.420	+42.37		
TANCO	0.210	+40.00		
ARTRONIQ	0.425	+34.92		
KYM	0.640	+31.96		
MERCURY	1.330	+29.13		
PAOS	0.505	+23.17		
SLVEST	1.440	+23.08		

Top Losers

Name	Price (RM)	Change (RM)
F&N	24.800	-1.300
HEIM	22.060	-0.940
NESTLE	133.000	-0.900
HLFG	17.160	-0.680
HARTA	7.150	-0.600
WIDETEC	3.530	-0.590
PETDAG	18.280	-0.580
СНЕЕТАН	1.820	-0.520
KLK	19.260	-0.500
HIGHTEC	4.450	-0.480

Top % Losers

5 Trading days as at Yesterday)

(Over 3 Hading days as at re	(over 3 frading days as at resterday)				
Name	Price (RM)	Change (%)			
VSOLAR	0.010	-33.33			
OVERSEA	0.100	-25.93			
EDUSPEC	0.015	-25.00			
ASDION	0.205	-22.64			
СНЕЕТАН	1.820	-22.22			
JOHAN	0.110	-21.43			
MERIDIAN	0.155	-20.51			
EAH	0.020	-20.00			
DATAPRP	1.280	-18.99			
CAREPLS	1.740	-18.69			

Disclaimer: The information on this page is provided as a service to readers. It does not constitute financial advice and/or any investment recommendations. Past performance is not indicative of future results. We assume no liability for damages resulting from or arising out of the use of such information. It would be best if you did your own research to make your personal investment decisions wisely or consult a licenced investment advisor.





C² Chart is WebPro's new feature-packed technical analysis tool for the modern stock investor





Over 100 Indicators

Select your preferred indicators to best suit your technical strategies



Drawing Tools

Multiple drawing tools to easily identify chart patterns



Events Indicators

Key events can be pinned onto your charts for a better overview



Compare Tool

Conveniently compare multiple stock prices at the same time



Historical Data

Extract price data from over 30 years



Over 10 Chart Styles

Various charts to suit your preferred style



No App Needed

Access your charts from any computer or mobile



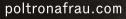
Easy Zoom

Intuitive zooming function on charts



Italian Masterpieces

Infinito∞, Limited Edition table designed by Roberto Lazzeroni Ginger Ale armchair designed by Roberto Lazzeroni











Pankaj C Kumar

Sweeping Changes

Markets

A clampdown by Chinese authorities on certain sectors that the government deemed to be less regulated saw Chinese-related stocks take a beating, led by massive selling in technology, education, property, and the healthcare sector. The authorities published sweeping reforms on the education sector last weekend, which will curtail companies from going public, raising capital, or generating profits.

As markets tumbled, the Chinese authorities were quick to calm markets, by providing more liquidity and emphasized that its measures taken on the education sector was not meant to be extended to other industries. Meanwhile, the Federal Open Committee Meeting (FOMC) was almost a non-event as the Fed reiterated its stance that there is still a long road ahead before the Fed considers its tapering move as conditions for doing so have yet to be met and inflation is likely transitory.

Economy

The International Monetary Fund (IMF) in its quarterly update has maintained its global GDP growth forecast at 6%. Nevertheless, IMF did raise its expectations for developed nations as the vaccination drive is in an advanced stage while nations that are struggling to contain the pandemic and slow inoculation were downgraded. The US economy is now expected to grow by 7% this year and 4.9% in 2022. Emerging Asia's forecast was cut by 1.1 percentage points to 7.5% as IMF lowered India and China's forecast by three and 0.3 percentage pts respectively. For Malaysia, the IMF now expects GDP growth at 4.7% from its April forecast of a 6.5% growth. Growth for 2022 was left unchanged at 6%. Speaking of GDP growth, the US released their advance estimate for the 2Q GDP, which came in at 6.5% y-o-y and missed expectations of an 8.4% jump.

IHS Markit Purchasing Managers' Index (PMI) data point for July was the centre of

attention this week. First out of the block was the Flash Eurozone PMI Composite Output Index which surged to a 21-year high to 60.6 in July from 59.5 in the preceding month. Contrary to market expectations of a 3.4% increase, the US June New Home Sales fell by 6.6% to 676k, the lowest level since April 2020, as median prices for newly built homes surged 6% y-o-y. Meanwhile, US consumers remained upbeat with the Conference Board's July Consumer Confidence rising to 129.1 from 128.9 in the preceding month.

Locally, Malaysia's June inflation data came in slightly below expectations at 3.4% against the forecast of a 3.5% rise, while core inflation remained steady at 0.7% y-o-y. Meanwhile, according to Bank Negara, Malaysia's reserves for the fortnightly period ended July 15 remained steady at US\$111.1bil while in Ringgit terms, the total reserves stood at RM461.82bil, a new record high. Malaysia also reported the June external trade data, which saw exports surging 27.2% y-o-y to RM105.5bil while imports jumped 32.1% to RM83.2bil. Trade surplus rose by 11.7% to RM22.2bil. For the 1H of 2021, Malaysia recorded total exports of RM585.6bil, up 30.2%, while imports increased by 21.1% to RM470.5bil. Total trade surplus for the first half jumped 87.7% to RM115bil.

In other economic news, the Department of Statistics (DoS) released key data in relation to last year's GDP using the income approach. According to DoS, as nominal GDP contracted by 6.4% y-o-y, the compensation to employee component, which has a 37.2% share of the overall GDP, fell by 3% y-o-y, while gross operating surplus, which accounts for 60.1% of the nominal GDP, contracted by 6.9% y-o-y. On the long-awaited 12th Malaysia Plan (12MP), the government is expected to table in Parliament the 5-year plan on 20 September 2021 while Budget 2022 will be tabled on 29 October 2021 in the august house.

Corporate

Kossan Rubber Industries kicked off glove

companies' reporting season for the big-4 with an impressive record-high quarterly net profit of RM1.06bil, up 2.2% on a q-o-q basis, while its revenue too expanded by another 2.1% to hit RM2.24bil. In other news, IJM Corp announced plans to distribute a special dividend of 15 sen per share following the sale of IJM Plantation to Kuala Lumpur Kepong. In contract news, Mercury Industries won a RM450mil 32-month contract for piling, substructure, and superstructure works for a project involving the construction of three 35-storey towers in Johor Bahru.

Equity

Naturally, Beijing's reform measures hit hard on markets this week, especially the Shanghai Composite Index and the Hang Seng Index, which fell by 4.6% and 5.1% respectively. Elsewhere, equity markets closed mixed to lower with losses of between 0.2% and 1.2%, while markets that closed firmer rose by between 0.4% and 1.9%. Shares on Bursa Malaysia were weaker this week on light selling pressure among key heavyweights. The KLCI fell by 14.69 pts week-on-week to close at 1,512.93 pts on Thursday.

For the week ended July 28th, both the local retailers and local institutions were net buyers in the market with an inflow of RM224.5mil and RM14.3mil respectively as foreigners remained net sellers with an outflow of RM238.8mil.

Eye On Week Ahead

Out of the US, the June headline and core Personal Consumption Expenditure (PCE) will be out later today. Next week, the focus will be on the US ISM manufacturing number and the JP Morgan Global Composite PMI to be released on Monday while US ISM services data will be released on Wednesday.

Locally, key banking statistics for June will be released tomorrow while on Monday, IHS Markit will be releasing Malaysia's PMI data point for July.

Pankaj is a former CIO and Head of Research, presently focused on economic, market and corporate analyses. The views expressed here are entirely the writer's own.



ShareInvestor is a technology based company with a focus on Internet media and we have operations in Malaysia, Singapore and Thailand. We are the market leader in providing a combination of market data, analysis and news on various platforms to traders and investors.

> Our websites include <u>www.shareinvestor.com</u> and <u>www.bursastation.com</u>. More information about our products and services can be found at www.shareinvestorholdings.com

We are looking for Developers to join our team, in a challenging, yet fun and fulfilling environment. The successful applicants will leverage on the latest Internet technologies to help create financial applications and platforms for investors, listed companies and financial institutions. Fresh graduates are welcome to apply.

Interested candidates are encouraged to apply with full resume, present and expected salary and a recent photograph. Please send these to hr.my@shareinvestor.com for processing. ShareInvestor regrets that only shortlisted candidates shall be notified.

Ruby on Rails Developer

Application Developer (C++/STL)

Developer

Responsibilities:

- Develop quality web-based software modules on schedule with a focus on Ruby and Ruby on Rails applications.
- Explore and utilize the latest web-based technologies.
- Document design specifications, logic concepts and module description.
- Maintain and enhance existing web-based applications.

Requirements:

- Experience in web-based programming/scripting is essential. Candidate must be able to explain clearly technical aspects of his/her past experiences and projects.
- Passion for programming and desire to learn new languages like Go.
- Good Diploma/Degree in Computer Science/Computer Engineering.
- Able to work well in a team and be able to follow documentation and coding standards.
- Knowledge in any of the following would be an added advantage
- Ruby and Ruby on Rails Framework
- Javascript and jQuery library
- Go
- Perl

Responsibilities:

- Deliver quality software modules on schedule.
- Document design specifications, conceptions, module description.
- Maintain and enhance existing applications.

Requirements:

- Passion for programming and desire to learn.
- · Good Diploma/Degree in Computer Science/Computer Engineering.
- Skills in C++ is essential.
- Experience with Visual Studio, networking stack and Golang would be an advantage.
- · Proactive, resourceful and self-motivated with strong analytical skills.
- · Good interpersonal, written and communication skills.
- Able to work with little supervision.

Responsibilities:

- Develop web applications in PHP
- · Work with Front-End Developers for integration with visuals.
- Perform R&D work based on new ideas and concepts for future requirements and enhancement.
- Use JSON and REST API's for integration
- Advise and consult on technical queries on web development.
- Present ideas and concepts internally and be creative to propose and deliver solutions
- Provide support and maintenance for all related projects.
- Be actively involved in internal discussions, brainstorm-sessions, and other meetings.

Requirements:

- Bachelor's Degree/Diploma in Computer Science; Information Technology or equivalent.
- Minimum 3-5 years of experience working with at least one of the following PHP based frameworks: Drupal, Symfony, WordPress
- Experience with Drupal, AWS & Containerisation (Docker, GitLab, Podman) strongly preferred.
- · Proven experience developing custom modules or framework extensions
- Very comfortable integrating with 3rd party APIs
- Strong skills in PHP, MySQL, BootStrap, HTML, CSS, Javascript/Jquery.
- Excellent communication skills to support healthy relationships with teammates and clients
- Good problem solving capabilities
- Able to showcase PHP projects which the candidate has implemented before.
- Familiar with secure coding practices





Devanesan Evanson

Chief Executive Officer, Minority Shareholders Watch Group

Genetec's astronomical share price spike - 'So, what gives'?

Riding on the electric vehicle (EV) hype, ACE-Market listed Genetec Technology Berhad had seen its share price soaring to the all-time high of RM19.46 on 13 July, before retreating and closing at RM18.72 on 22 July. The recent uptrend in Genetec started in early June when it was traded around RM3.70 per share. Then on 17 June, the company announced that it had secured RM47.9 million worth of contracts related to EV and battery segment (RM42.5 million) as well as hard disk drive, electronics, semiconductor industries (RM5.4 million). Genetec's scope of work involves concept design and detailed drawing, order and receiving of component parts, system fabrication and assembly, software coding and programming, factory set-up and system testing as well as installation, commissioning and acceptance by the customers. Further fuelling the optimism was a non-rated report on the company by CGS-CIMB Research on 28 June. The report noted that the ACE Market-listed company was confident that it can benefit from the growing demand for EV vehicles worldwide. "The group plans to ride on the structural shift in the global automotive industry from internal combustion engine (ICE) towards EV," wrote analysts Walter Aw and Mohd Shanaz Noor Azam in the report.

For its financial year ended 31 March 2021, Genetec's net loss widened to RM4.39 million from a net loss of RM900,000 in the year before, though there was higher revenue of RM98.08 million as compared to RM80.33 million in preceding year. CGS-CIMB analysts further pointed out that while Genetec was lossmaking in FY21, the company was

confident that the worst is over and expects stronger results going forward, backed by a strong orderbook and established relationships with global EV manufacturers. As at the end of FY21, Genetec had net cash of RM27.5 million and RM11.6 million of other investments. It currently has a net tangible asset (NTA) value of RM1.70/share.

UMA query

The astronomical rise in Genetec's share price had caught the attention of Bursa Malaysia. On 13 July, it was slapped with an unusual market activity (UMA) query by Bursa Malaysia - the day it hit an all-time high of RM19.46. In its response to Bursa Malaysia's query on the same day, Genetec said it is unaware of any specific reason behind the unusual trading of its shares apart from its recent announcement on 17 June in relation to the new orders it secured. "As at the date of this announcement, there is no corporate development in relation to the group's business and affairs that have not been previously announced which may account for the trading activity, including those in the stage of negotiation/discussion," noted Genetec. It added that it was not aware of any rumour, report or any other possible explanation for the spike in trading activity, adding that its board confirmed that the company was in compliance with the ACE Market Listing Rules on immediate disclosure obligations.

This is the second time Genetec received a UMA query from the exchange this year. The first one was issued on 18 January.

Conclusion

Bursa Malaysia generally expresses its concern by raising UMA queries on listed issuers whose stock prices are scaling to dizzying heights without well-grounded reasons. This concern is generally accentuated when the company replies that they are not aware of any reasons which could warrant the substantial surge in price and/or volume. Such replies are pieces of information that minority shareholders should consider when making their informed investment decisions. The anecdotal question that minority shareholders should ask themselves is - 'So, what gives?'.

For Genetec, minority shareholders may wish to consider whether the industry prospects (especially the EV prospects), and the resultant potential financial performance, warrant such optimism and astronomical rise in share price within the short time span. Interestingly, the company's largest shareholder and co-founder, Chen Khai Voon has been mopping up Genetec shares from the open market – upping his direct stake from 11.02% on 1 July to 12.155% as of 22 July. He also holds a 7.1% indirect stake in the company.

MSWG would like to remind minority shareholders to exercise due diligence, given that Genetec's stock price has skyrocketed 406% between its closing price of RM3.70 on May 31 and RM18.72 at the time of writing (22 July). Our mantra of informed investment decision making continues to be relevant.

This article appeared in the The Observer, a weekly newsletter published by The Minority Shareholders Watch Group (MSWG) and reproduced here with their permission. Do follow MSWG's Twitter account at @MSWGMalaysia and share your thought on their tweets from time to time.



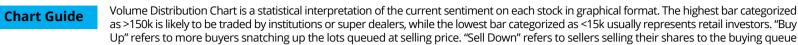
SHARIAH HOT STOCKS

Price & Volume Distribution Charts (As at Yesterday)



Definition

Shariah compliant stocks with Technical Analysis showing the closing price Yesterday is higher than previous closing price and 5-days Moving Average Price with Volume Spike







ShareInvestor WebPro > Screener > Market Screener (FA & TA) > select BURSA

- ndamental Analysis Conditions tab >select (i) Revenue
- Technical Analysis Conditions tab select (ii) Moving Average Below Close (iii) select ADX Trend (iv) select Bullish ADX +DI/-DI (v) select Volume Spike (vi) select RSI Overbought
 Prices & Other Conditions tab > select (vii) Is Shariah Compliant

- > click Add Criteria

 B. Conditions (Criteria Filters)

 Revenue select (more than) type (1) for the past select (1) financial year(s)

 Moving Average Below Close select (MA) type (5) below close price for type (1) days

 ADX Trend ADX type (5) type (1) above type (20) for type (1) days

 Bullish ADX +DI/-DI ADX type (5) type (1): +DI above -DI

 Volume Spike Volume type (1) times greater than type (5) days average

 RSI Overbought RSI type (1) above (99) for (1) days

 Is Shariah Compliant select Vas

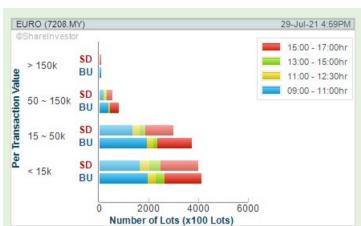
- > click Save Template > Create New Template type (Shariah Hot
- Stocks) > click Create > click Save Template as > select Shariah Hot Stocks > click Save
- > click Screen Now (may take a few minutes) > Sort By: Select (Vol) Select (Desc)
- > Mouse over stock name > Charts > click Interactive Charts or



EURO HOLDINGS BERHAD (7208)

Analysis 🍙



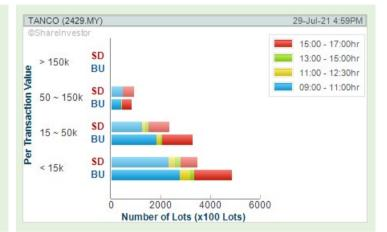




TANCO HOLDINGS BERHAD (2429)





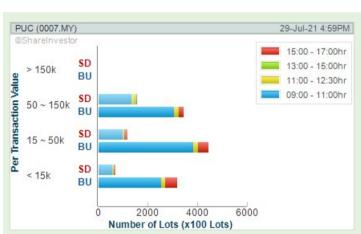




PUC BERHAD (0007)

Analysis 🌊



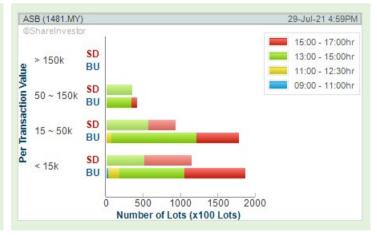




ADVANCE

Analysis @



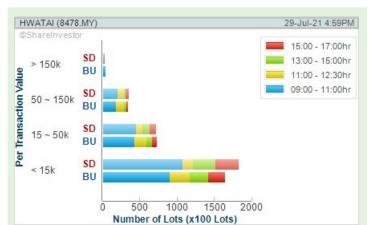




HWA TAI INDUSTRIES BERHAD (8478)

Analysis @





SHARIAH MOMENTUM UP STOCKS

Price & Volume Distribution Charts (As at Yesterday)

Technical Analysis

Definition

Shariah compliant stocks with Technical Analysis showing Bullish Momentum and Price Uptrend. The share price closed at the highest price yesterday. Both the highest and lowest price were higher than the previous day's highest and lowest price.



Volume Distribution Chart is a statistical interpretation of the current sentiment on each stock in graphical format. The highest bar categorized as >150k is likely to be traded by institutions or super dealers, while the lowest bar categorized as <15k usually represents retail investors. "Buy Up" refers to more buyers snatching up the lots queued at selling price. "Sell Down" refers to sellers selling their shares to the buying queue.





ShareInvestor WebPro > Screener > Market Screener (FA & TA) > select BURSA >

- Letteria
 Fundamental Analysis Conditions tab: select (i)Revenue
 Technical Analysis Conditions tab: select (ii) Stochastic Overbrought (iii) select
 Bullish ADX +DI/-DI (iv) select Average Volume (v) select RSI Overbought
 Prices & Other Conditions tab: select (vi) Last Done Price (vii) select Is Shariah

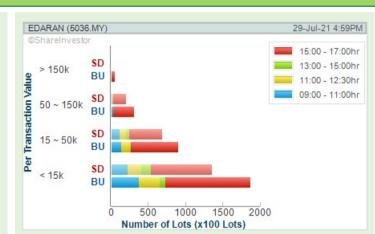
- Revenue select (more than) type (1) for the past select (1) financial year(s) Stochastic Overbrought FatSO type (1), type (1) above type (99) for type (1) days Bullish ADX+DI/-DI ADX Type (1), type (1): +DI above -DI Average Volume type (1) days average volume greater than type (1000) lots RSI Overbought RSI type (1) above (99) for (1) days Last Done Price - select (more than) type (0.3)
- > click Save Template > Create New Template type (Shariah Momentum Up Stocks) > click Create B. Conditions
 - > click Save Template as > select Shariah Momentum Up Stocks >
 - click Save > click Screen Now (may take a few minutes)
 - Sort By: Select (Vol) Select (Desc)
 Mouse over stock name > Charts > click Interactive Charts tab or
 - Volume Distribution



EDARAN BERHAD (5036)

Analysis @



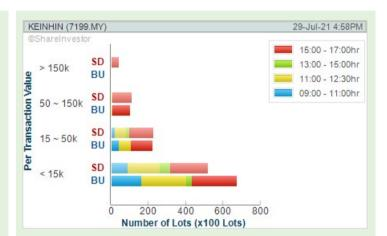




KEIN HING INTERNATIONAL **BERHAD** (7199)





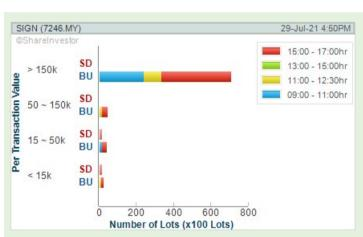





SIGNATURE INTERNATIONAL BERHAD (7246)

Analysis @



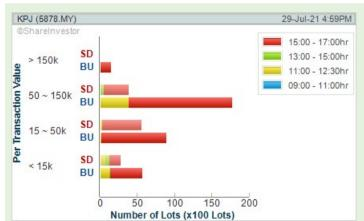




KPJ HEALTHCARE BERHAD (5878)

Analysis



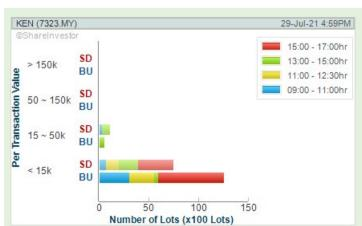




KEN HOLDINGS (7323)

Analysis





HOT STOCKS

Price & Volume Distribution Charts (Over 5 trading days As at Yesterday)

Technical Analysis

Definition

Non-Shariah compliant stocks with Technical Analysis showing the closing price Yesterday is higher than previous closing price and 5-days Moving Average Price with Volume Spike



Chart Guide

Volume Distribution Chart is a statistical interpretation of the current sentiment on each stock in graphical format. The highest bar categorized as >150k is likely to be traded by institutions or super dealers, while the lowest bar categorized as <15k usually represents retail investors. "Buy Up" refers to more buyers snatching up the lots queued at selling price. "Sell Down" refers to sellers selling their shares to the buying queue.



ShareInvestor WebPro > Screener > Market Screener (FA & TA) > select

- Technical Analysis Conditions tab select (ii) Moving Average Below Close (iii) select Volume Spike (iv) select RSI Overbought Price & Other Conditions tab > select (v) Is Shariah Compliant

- **B.Conditions**
- B.Conditions

 Revenue select (more than) type (1) for the past select (1) financial year(s)

 Moving Average Below Close select (MA) type (5) below close price for type (1) days

 Volume Spike Volume type (1) times greater than type (5) days average

 RSI Overbought - RSI type (1) above (99) for (1) days

 Is Shariah Compliant select No

- > click Save Template > Create New Template type (Non-Shariah Hot

- Stocks) > click Create

 > click Save Template as > select Non-Shariah Hot Stocks > click Save

 > click Screen Now (may take a few minutes)

 > Sort By: Select (Vol) Select (Desc)

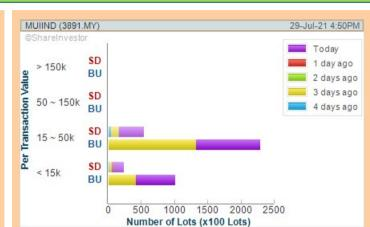
 > Mouse over stock name > Charts > click Interactive Charts tab or Volume



MALAYAN UNITED INDUSTRIES BERHAD (3891)

Analysis @



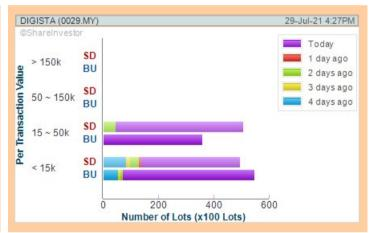




DIGISTAR CORPORATION **BERHAD** (0029)

Analysis @







OLYMPIA INDUSTRIES BERHAD (3018)

Analysis 🙉







BUMI ARMADA **BERHAD** (5210)

Analysis @

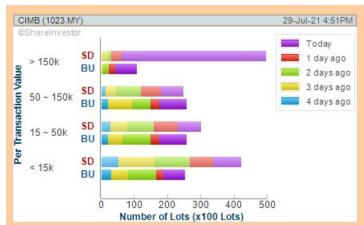




CIMB GROUP HOLDINGS BERHAD (1023)

Analysis





UP TRENDING STOCKS

Price & Volume Distribution Charts (Over 5 trading days As at Yesterday)

Technical Analysis

Definition

Stocks with Technical Analysis showing Bullish Momentum and Price Uptrend.



Volume Distribution Chart is a statistical interpretation of the current sentiment on each stock in graphical format. The highest bar categorized as >150k is likely to be traded by institutions or super dealers, while the lowest bar categorized as <15k usually represents retail investors. "Buy Up" refers to more buyers snatching up the lots queued at selling price. "Sell Down" refers to sellers selling their shares to the buying queue.





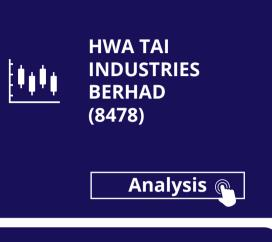
- ndamental Analysis Conditions tab >select (i) Revenue Technical Analysis Conditions tab (ii) select Moving Average Below Close (iii) select Average Volume (iv) select Bullish ADX +DI/-DI (v) select ADX Trend Prices & Other Conditions tab: select (vi) Last Done Price

- Technical Analysis Conditions tab (vii) select Moving Average Below Close
- > click Add Criteria

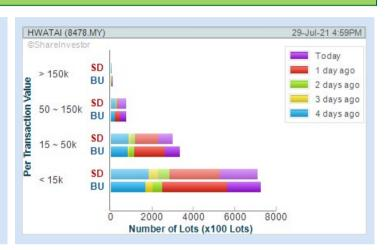
- B. Conditions
 Revenue select (more than) type (1) for the past select (1) financial year(s)
 Moving Average Below Close select (MA) type (20) below close price for type (1) days
 Average Volume type (5) days average volume type (1000) lots
 Last Done Price select (more than) type (0.3)
 Moving Average Below Close select (MA) type (40) below close price for type (1) days
 Bullish ADX ADX type (20) type (1): +DI above -DI
 ADX Trend ADX type (20), type (1) above type (20) for type (1) days

- click Screen Now (may take a few minutes) Sort By: Select (Vol) Select (Desc)
 Mouse over stock name > Charts > click Interactive Charts tab
 or Volume Distribution

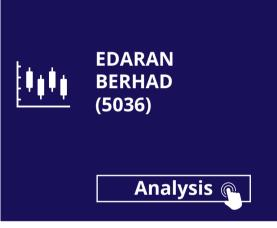
> click Save Template > Create New Template type (Non-Shariah Up-Trending Stocks) > click Create
Click Save Template As > select Non-Shariah Up Trending



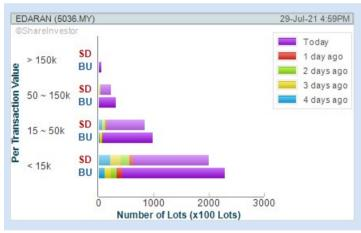




Stocks > click Save

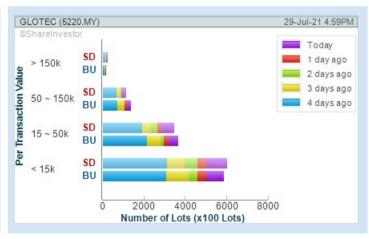






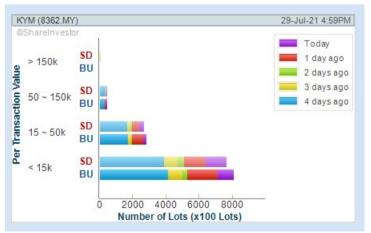






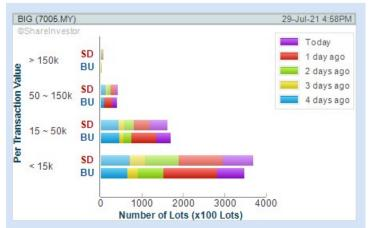












GROWTH STOCKS

Price & Total Shareholder Return (As at Yesterday)

Fundamental Analysis

Definition

A growth company is any company whose business generates significant positive cash flows or earnings which increase at significantly faster rates than the overall economy. A growth company tends to have very profitable reinvestment opportunities for its own retained earnings.



Chart Guide

Total Shareholder Return (TSR) combines share price appreciation and dividends paid to show the total return to the shareholder expressed as a percentage.



ShareInvestor WebPro > Screener > Market Screener (FA & TA) > select BURSA

- Fundamental Analysis Conditions tab > select (i) Free Cash Flow, (ii) Revenue Growth, (iii) Gross Profit (Earnings) Margin, (iv) Quality of Earnings, (v) Total Shareholder Returns,
- ntal Analysis Conditions tab >select (vi) Total Shareholder Returns

- Free Cash Flow select (more than) type (1) for the past select (1) financial year(s)
 Revenue Growth select (more than) type (1) for the past select (1) financial year(s)
 Gross Profit (Earnings) Margin select (more than) type (30) % for the past select (1) financial
- Quality of Earnings select (more than) type (1) for the past select (1) financial year(s)
 Total Shareholder Return select (more than) type (5) % for the past select (3) financial year(s)
 Total Shareholder Return select (more than) type (5) % for the past select (5) financial year(s)
- > click Save Template > Create New Template type (Growth
- Companies) > click Create > click Save Template as > select Growth Companies > click

- Save
 Save
 Save
 Sort By: Select (Revenue Growth) Select (Desc)
 Mouse over stock name > Factsheet > looking for Total Shareholder Return



LAGENDA PROPERTIES BERHAD (7179)









HARTALEGA HOLDINGS BERHAD (5168)

Analysis



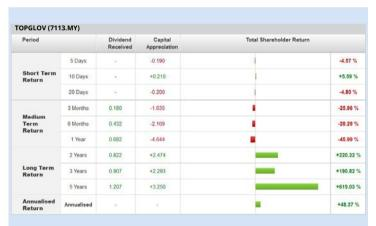




TOP GLOVE CORPORATION BERHAD (7113)










SUPERMAX CORPORATION **BERHAD** (7106)

Analysis @



Period		Dividend Received	Capital Appreciation	Total Shareholder Re	eturn
	5 Days	*	-0.460	1	-12.47 %
Short Term Return	10 Days	- 4	-0.060	1	-1.82 %
	20 Days		-0.070	1	-2.12 %
	3 Months	0.130	-2.480		-41.16 %
Medium Term Return	6 Months	0.168	-3.151		-46.75 %
	1 Year	0.168	-5.855		-62.60 %
	2 Years	0.168	+2.423		+321.07 9
Long Term Return	3 Years	0.203	+2.158		+220.24 9
	5 Years	0.318	+2.722		+598.43 %
Annualised Return	Annualised				+47.51 %





NO (6262.M	Y)				
Period		Dividend Received	Capital Appreciation	Total Shareholder Return	
	5 Days		+0.010	1	+0.97 %
Short Term Return	10 Days		+0.080	-	+8.33 %
	20 Days		+0.075		+7.77 %
Medium Term Return	3 Months	0.020	-0.180	-	-13.11 9
	6 Months	0.060	+0.030	-	+8.91 %
	1 Year	0.105	+0.120		+24.46
	2 Years	0.105	+0.360		+68.38 1
Long Term Return	3 Years	0.115	+0.275		+50.98
	5 Years	0.185	+0.425		+99.19 9
Annualised Return	Annualised			_	+14.78

DIVIDEND STOCKS

Price & Total Shareholder Return (As at Yesterday)

Fundamental Analysis

Definition

A dividend company is any company that pays out regular dividends. It is usually a well-established company with a track record of distributing earnings back to shareholders.

Chart Guide

Total Shareholder Return (TSR) combines share price appreciation and dividends paid to show the total return to the shareholder expressed as a percentage.







ShareInvestor WebPro > Screener > Market Screener (FA & TA) > select

- Fundamental Analysis Conditions tab > select (i) Dividend Yield, (ii) Dividend Payout, (iii) Total Debt To Equity, (iv) Total Shareholder Returns > click Add Criteria
- · Fundamental Analysis Conditions tab >select (v) Total Shareholder Returns
- Dividend Yield select (more than) type (5) % for the past select (1) financial year(s)
 Dividend Payout (Historical) select (more than) type (0.5) times for the past select (1)
- Total Debt To Equity select (less than) type (1) for the past select (1) financial year(s)
 Total Shareholder Return select (more than) type (5) % for the past select (3) financial
- year(s) Total Shareholder Return select (more than) type (5) % for the past select (5) financial
- > click Save Template > Create New Template type (Dividend Companies) > click Create > click Save Template as > select Dividend Companies >

- click Save > click Screen Now (may take a few minutes) > Sort By: Select (Dividend Yield) Select (Desc) > Mouse over stock name > Factsheet > looking for Total Shareholder Return



TALIWORKS CORPORATION BERHAD (8524)

Analysis 🙉







ZHULIAN CORPORATION BERHAD (5131)

Analysis 🙉



Period		Dividend Capital Received Appreciation		Total Shareholder Return	
	5 Days	W	+0.010		+0.53 %
Short Term Return	10 Days		+0.040	1	+2.14 %
	20 Days	~	+0.020		+1.06 %
Medium	3 Months	0.030	-0.010		+1.04 %
	6 Months	0.110	+0.179	_	+16.70 %
Keturn	1 Year	0.170	+0.470		+44.44 9
	2 Years	0.300	+0.386		+43.13 9
Long Term Return	3 Years	0.400	+0.519		+66.07 %
	5 Years	0.540	+0.652		+94.75 %
Annualised Return	Annualised	-		_	+14.26 %



FIMA CORPORATION **BERHAD** (3107)

Analysis 🙉



Period		Dividend Received	Capital Appreciation	Total Shareholder Reti	ım
	5 Days	9	-0.040		-2.00 %
Short Term 10 Days		-0.080	-	-3.92 %	
	20 Days	×.	+0.060		+3.16 %
	3 Months		+0.150	_	+8.29 %
Medium Term Return	6 Months		+0.220	_	+12.64 %
Notur II	1 Year	0.125	+0.320		+27.13 %
	2 Years	0.250	+0.020		+13.92 %
Long Term Return	3 Years	0.375	+0.033		+21.17 %
	5 Years	0.600	-0.290		+13.78 %
Annualised Return	Annualised	-			+2.62 %



BURSA MALAYSIA (1818)

Analysis



Period		Dividend Received	Capital Appreciation	Total Shareholder Re	turn
	5 Days	*	+0.110	1	+1.45 %
Short Term Return	10 Days	*	+0.080		+1.05 %
	20 Days	· ·	-0.210	1	-2.65 %
	3 Months	-	-0.780	-	-9.18 %
Medium Term 6 Months Return	6 Months	9	-1.460	_	-15.90 %
Keturn	1 Year	0.170	-1.880	_	-17.81 %
	2 Years	0.378	+0.970		+19.97 9
Long Term Return	3 Years	0.714	+0.009	-	+9.38 %
	5 Years	1.589	+1.898		+59.89 9
Annualised Return	Annualised			-	+9.84 %



UCHI TECHNOLOGIES BERHAD (7100)

Analysis @



CHITEC (7100	D.MY)				
Period		Dividend Received	Capital Appreciation	Total Shareholder Ret	urn
	5 Days	14	+0.020		+0.65 %
Short Term Return	10 Days	-	+0.050	1	+1.64 %
	20 Days	2.	+0.050	1	+1.64 %
Medium Term 61 Return	3 Months	0.095	-0.080		+0.47 %
	6 Months	0.095	+0.380		+17.46 %
	1 Year	0.170	+0.540	_	+27.73 %
	2 Years	0.330	+0.380	_	+26.10 %
Return	3 Years	0.550	+0.189	_	+25.39 %
	5 Years	0.850	+1.697		+181.54 %
Annualised Return	Annualised				+23.00 %

Long Companies



ShareInvestor WebPro > Screener > Predefined TA Screens > select market BURSA > Most Long Signals > click Scan Results or mouse over each company > Charts > click Interactive Charts for Price & Volume Distribution

Definition

Top 9 stocks with Technical Analysis plus Pattern Matching by 60 pre-defined indicators by the system showing a higher probability of bullish sentiment on the share price.



BSL CORPORATION BERHAD (7221)

BSLCORP

Price updated at 29 Jul 2021 16:58

Last: 1.220	Change: -0.050	Volume: 21,450
	Change (%): -3.94	Range: 1.190 - 1.310

TA Scanner Results based on historical data up to 29 Jul 2021

Condition	Signal	Explanation
Bollinger Band: Bullish Long Term Volatility Breakout and Trending	Long	1. Close price above upper bollinger band(33,1). 2. Volume above average volume(50). 3. Average volume(50) is above 300,000.
Bollinger Band: Bullish Short Term Volatility Breakout and Trending	Long	Close price above upper bollinger band(33,1). Volume above average volume(10). Average volume(10) is above 300,000.
Bollinger Band: High Above Upper Bollinger Band	Neutral	High above upper bollinger band(20,2). Average volume(5) is above 100,000.
CCI: Bearish CCI Overbought And Reversing	Short	1. CCI(26) above 100 and CCI(26) 1 day ago increasing for the last 3 days. 2. CCI(26) below CCI(26) 1 day ago
Donchian Channels: High Above Upper Donchian Channels	Long	High crossed above the upper Donchian Channel(14,4)
MACD: Bullish MACD Crossover	Long	MACD(12,26) diff line crossed above the MACD(12,26) signal line. MACD Histogram(12,26) is above 0.
Price: New 52 Week High	Long	1. Stock reach a new 52 week high. 2. Average volume(30) is above 50000.



HOCK SENG LEE BERHAD (6238)

Price updated at 29 Jul 2021 16:55

Last: 1.020	Change: -0.010	Volume: 1,881
	Change (%): -0.97	Range: 1.020 - 1.040

TA Scanner Results based on historical data up to 29 Jul 2021

Condition	Signal	Explanation
Accumulation Distribution: Bearish Accumulation Distribution	Short	Accumulation distribution decreasing for the last 7 days
Bollinger Band: Bullish Long Term Volatility Breakout and Trending	Long	1. Close price above upper bollinger band(33,1). 2. Volume above average volume(50). 3. Average volume(50) is above 300,000.
Bollinger Band: High Above Upper Bollinger Band	Neutral	1. High above upper bollinger band(20,2). 2. Average volume(5) is above 100,000.
MACD: Bullish MACD Crossover	Long	1. MACD(12,26) diff line crossed above the MACD(12,26) signal line. 2. MACD Histogram(12,26) is above 0.
Stochastic: Fast Stochastic Buy Signal	Long	1. Fast Stochastic(15,5) %K crossed above 20. 2. Fast Stochastic(15,5) %K 1 day ago was below 20 for the last 5 days. 3. Average volume(30) is above 50000
Volume: 10 Days large value Buy Up trade	Long	1. 150K value Buy Up greater than Sell Down by 20% for 10 days. 2. 50K-100K value Buy Up greater than Sell Down by 20% for 10 days. 3. Average volume(10) is above 1000000



KRETAM HOLDINGS **BERHAD (1996)**

KRETAM

Price updated at 29 Jul 2021 16:52

Thee aparted at 25 Jul 2021 10.52			
Last: 0.560	Change: -0.065	Volume: 528	
Last: 0.300	Change (%): -10.40	Range: 0.560 - 0.625	

TA Scarrier Results based of Fristorical data up to 25 jul 2021			
Condition	Signal	Explanation	
Candlestick: Bullish Engulfing	Long	Bullish: Engulfing	
DM: Bullish Directional Movement	Long	-DI(14) crossed below +DI(14)	
Donchian Channels: High Above Upper Donchian Channels	Long	High crossed above the upper Donchian Channel(14,4)	
MA: Long Term Bearish Moving Average Crossover	Short	MA(50) crossed below MA(200) within the last 1 day.	
MA: Short Term Bullish Moving Average Crossover	Long	MA(10) crossed above MA(15) within the last 1 day.	



VINVEST CAPITAL HOLDINGS BERHAD (0069)

VINVEST

Price updated at 29 Jul 2021 16:59

	Last: 0.435	Change: -0.015	Volume: 104,259
L	ast: 0.433	Change (%): -3.33	Range: 0.435 - 0.475

TA Scanner Results based on historical data up to 29 Jul 2021

Condition	Signal	Explanation
Stochastic: Fast Stochastic Buy Signal	Long	Fast Stochastic(15,5) %K crossed above 20. Fast Stochastic(15,5) %K 1 day ago was below 20 for the last 5 days. Average volume(30) is above 50000
Volume: 10 Days large value Buy Up trade	Long	1. 150K value Buy Up greater than Sell Down by 20% for 10 days. 2. 50K-100K value Buy Up greater than Sell Down by 20% for 10 days. 3. Average volume(10) is above 1000000
Volume: 5 Days large value Buy Up trade	Long	1. 150K value Buy Up greater than Sell Down by 20% for 5 days. 2. 50K-100K value Buy Up greater than Sell Down by 20% for 5 days. 3. Average volume(10) is above 1000000
Volume: Consecutive Days Of Decreasing Average Volume	Short	Average Volume(20) has been decreasing over the last 2 week. Average volume(20) is above 50000
Williams %R: Bullish Williams %R	Long	1. Williams %R(26) between -80 and -100. 2. Average volume(5) is above 100,000.



TANCO HOLDINGS BERHAD (2429)

TANCO

Price updated at 29 Jul 2021 16:59

Last: 0.210	Change: +0.045	Volume: 1,653,567
Last: U.2 IU	Change (%): +27.27	Range: 0.165 - 0.225

TA Scanner Results based on historical data up to 29 Jul 2021

Condition	Signal	Explanation
Accumulation Distribution: Bullish Accumulation Distribution	Long	Accumulation distribution increasing for the last 7 days
Bollinger Band: High Above Upper Bollinger Band	Neutral	1. High above upper bollinger band(20,2). 2. Average volume(5) is above 100,000.
Donchian Channels: High Above Upper Donchian Channels	Long	High crossed above the upper Donchian Channel(14,4)
MACD: Bullish MACD Crossover	Long	MACD(12,26) diff line crossed above the MACD(12,26) signal line. MACD Histogram(12,26) is above 0.
Price: New 52 Week High	Long	1. Stock reach a new 52 week high. 2. Average volume(30) is above 50000.



JAKS RESOURCES BERHAD (4723)

JAKS

Price updated at 29 Jul 2021 16:59

Last: 0.510	Change: -0.015	Volume: 234,742
Last: U.5 IU	Change (%): -2.86	Range: 0.505 - 0.530

TA Scanner Results based on historical data up to 29 Jul 2021

Condition	Signal	Explanation
Bollinger Band: Bullish Long Term Volatility Breakout and Trending	Long	1. Close price above upper bollinger band(33,1). 2. Volume above average volume(50). 3. Average volume(50) is above 300,000.
Volume: 10 Days large value Buy Up trade	Long	1. 150K value Buy Up greater than Sell Down by 20% for 10 days. 2. 50K-100K value Buy Up greater than Sell Down by 20% for 10 days. 3. Average volume(10) is above 1000000
Volume: 5 Days large value Buy Up trade	Long	1. 150K value Buy Up greater than Sell Down by 20% for 5 days. 2. 50K-100K value Buy Up greater than Sell Down by 20% for 5 days. 3. Average volume(10) is above 1000000
Williams %R: Bearish Williams %R	Short	1. Williams %R(26) between 0 and -20. 2. Average volume(5) is above 100,000.





SMIS CORPORATION BERHAD (7132)

SMISCOR

Price updated at 29 Jul 2021 16:59

Last: 1.040	Change: +0.135	Volume: 81,144
Last: 1.040	Change (%): +14.92	Range: 0.890 - 1.120

TA Scanner Results based on historical data up to 29 Jul 2021

Condition	Signal	Explanation				
Bollinger Band: Bullish Long Term Volatility Breakout and Trending	Long	Close price above upper bollinger band(33,1). Volume above average volume(50). Average volume(50) is above 300,000.				
Candlestick: Bullish Harami	Long	Bullish: Harami				
Parabolic SAR: Bullish Parabolic SAR Reversal	Neutral	Parabolic SAR 1 day ago below close price 1 day ago for the last 5 days. Parabolic SAR above close price				
Volume: 10 Days large value Buy Up trade	Long	1. 150K value Buy Up greater than Sell Down by 20% for 10 days. 2. 50K-100K value Buy Up greater than Sell Down by 20% for 10 days. 3. Average volume(10) is above 1000000				



FITTERS DIVERSIFIED BERHAD (9318)

FITTERS

Price updated at 29 Jul 2021 16:58

Last: 0.340	Change: -0.025	Volume: 156,028
Last: 0.340	Change (%): -6.85	Range: 0.335 - 0.370

TA Scanner Results based on historical data up to 29 Jul 2021

Condition	Signal	Explanation
Bollinger Band: Bullish Long Term Volatility Breakout and Trending	Long	1. Close price above upper bollinger band(33,1). 2. Volume above average volume(50). 3. Average volume(50) is above 300,000.
Bollinger Band: Bullish Short Term Volatility Breakout and Trending	Long	1. Close price above upper bollinger band(33,1). 2. Volume above average volume(10). 3. Average volume(10) is above 300,000.
Candlestick: Bullish Engulfing	Long	Bullish: Engulfing
Chaikin Volatility: Increasing Chaikin Volatility	Neutral	Chaikin Volatility(10,10) has been increasing for 5 days



HEKTAR REITS (5121)

HEKTAR

Price updated at 29 Jul 2021 16:48

ast: 0.610	Change: -	Volume: 8,063
ast: 0.010	Change (%): -	Range: 0.590 - 0.630
C		1 2024

TA Scanner Results based on historical data up to 29 Jul 2021

Condition	Signal	Explanation			
Bollinger Band: High Above Upper Bollinger Band	Neutral	High above upper bollinger band(20,2). Average volume(5) is above 100,000.			
Donchian Channels: High Above Upper Donchian Channels	Long	High crossed above the upper Donchian Channel(14,4)			
MA: Short Term Bullish Moving Average Crossover	Long	MA(10) crossed above MA(15) within the last 1 day.			
Volume: Volume Spike	Long	1. Volume is more than 500% above average volume(10). 2. Volume above 200000. 3. Close price above 0.10			

Disclaimer: The information on this page is provided as a service to readers. It does not constitute financial advice and/or any investment recommendations. Past performance is not indicative of future results. We assume no liability for damages resulting from or arising out of the use of such information. It would be best if you did your own research to make your personal investment decisions wisely or consult a licenced investment advisor.



Insider Activity

Sign Up for Inve\$t

Definition

Insider Activity shows the trades made by substantial shareholders or directors of the company. Purchases by the directors and company share buyback may indicate the share price is undervalued and brings confidence to the price trend of the share price.



ShareInvestor WebPro > Fundamental > Insider Trades > click Search tab > Select Bursa > **click Stock name** > scroll up and leave at <Select Counter> Type Date Range for Announcement Date > click Search

		uly 2021)	Bought / (Sold)	No. of Shares Afte	
Effective Change Date	Stock Name	Buyer/ Seller Name [Classification]	['000]	Trade	['000]
24 Jul 2024 - 22 Jul 2024	3A	MD TEO KWEE HOCK (CCL)	Total 94	Total 51,351	% He
21 Jul 2021 - 22 Jul 2021 16 Jul 2021 - 19 Jul 2021	ACO	MR TEO KWEE HOCK [SSH] IR DR NG KOK CHIANG [DIR/CEO]	388	688	0.199
22 Jul 2021 - 22 Jul 2021	ACOSTEC	MR TEE KUAN HONG [DIR/CEO]	1,000	1,011	0.199
19 Jul 2021 - 21 Jul 2021	ADVPKG	MR PETER LING EE KONG [SSH]	9	1,960	10.25
19 Jul 2021 - 21 Jul 2021	ADVPKG	MR PETER LING EE KONG [DIR/CEO]	9	1,960	10.25
	ADVPKG	MR PETER LING EE KONG [DIR/CEO]	20	1,960	10.20
15 Jul 2021 - 16 Jul 2021		MR PETER LING EE KONG [DIR/CEO] MR PETER LING EE KONG [SSH]			_
15 Jul 2021 - 16 Jul 2021	ADVPKG		20	1,910	10.20
19 Jul 2021 - 19 Jul 2021	AEON	EMPLOYEES PROVIDENT FUND BOARD [SSH]	-322	155,876	11.10
6 Jul 2021 - 16 Jul 2021	AEON	EMPLOYEES PROVIDENT FUND BOARD [SSH]	-431	156,198	11.12
5 Jul 2021 - 15 Jul 2021	AEON	EMPLOYEES PROVIDENT FUND BOARD [SSH]	160	156,628	11.15
4 Jul 2021 - 14 Jul 2021	AEON	EMPLOYEES PROVIDENT FUND BOARD [SSH]	5	156,468	11.14
5 Jul 2021 - 15 Jul 2021	AEONCR	ABRDN PLC (FORMERLY KNOWN AS STANDARD LIFE ABERDEEN PLC) [SSH]	-505	14,815	5.803
5 Jul 2021 - 15 Jul 2021	AEONCR	ABERDEEN ASSET MANAGEMENT PLC [SSH]	-505	14,815	5.803
6 Jul 2021 - 16 Jul 2021	AIRPORT	EMPLOYEES PROVIDENT FUND BOARD [SSH]	237	250,974	15.12
5 Jul 2021 - 15 Jul 2021	AIRPORT	EMPLOYEES PROVIDENT FUND BOARD [SSH]	275	250,737	15.11
4 Jul 2021 - 14 Jul 2021	AIRPORT	EMPLOYEES PROVIDENT FUND BOARD [SSH]	400	250,462	15.09
6 Jul 2021 - 16 Jul 2021	ALAQAR	EMPLOYEES PROVIDENT FUND BOARD [SSH]	2	82,891	
4 Jul 2021 - 14 Jul 2021	ALAQAR	EMPLOYEES PROVIDENT FUND BOARD [SSH]	542	82,889	
9 Jul 2021 - 19 Jul 2021	ALLIANZ	EMPLOYEES PROVIDENT FUND BOARD [SSH]	0.9	10,744	6.05
5 Jul 2021 - 15 Jul 2021	ALLIANZ	EMPLOYEES PROVIDENT FUND BOARD [SSH]	18	10,743	6.05
4 Jul 2021 - 14 Jul 2021	ALLIANZ	EMPLOYEES PROVIDENT FUND BOARD [SSH]	12	10,725	6.04
5 Jul 2021 - 16 Jul 2021	APM	EMPLOYEES PROVIDENT FUND BOARD [55H]	2	10,575	5.40
9 Jul 2021 - 19 Jul 2021	ASTINO	MR NG BAK SENG [SSH]	69,023	155,302	31.4
-	ASTINO		_		31.4
9 Jul 2021 - 19 Jul 2021		SEAVISION SDN BHD [SSH]	68,173	153,389	-
9 Jul 2021 - 19 Jul 2021	ASTINO	MR NG BACK TENG [DIR/CEO]	17,320	38,970	7.89
9 Jul 2021 - 19 Jul 2021	ASTINO	MR NG BACK TENG [SSH]	17,320	38,970	7.89
9 Jul 2021 - 19 Jul 2021	ASTINO	MR NG HUNG SEH [DIR/CEO]	13,768	30,978	6.27
9 Jul 2021 - 19 Jul 2021	ASTINO	MR NG HUNG SEH [SSH]	13,768	30,978	6.27
9 Jul 2021 - 19 Jul 2021	ASTINO	DR CHEAH SOO JIN [DIR/CEO]	998	2,245	0.45
9 Jul 2021 - 19 Jul 2021	ASTINO	MR NG HUNG WENG [DIR/CEO]	927	2,086	0.42
9 Jul 2021 - 19 Jul 2021	ASTRO	EMPLOYEES PROVIDENT FUND BOARD ("EPF") [SSH]	-572	376,719	7.22
5 Jul 2021 - 16 Jul 2021	ASTRO	EMPLOYEES PROVIDENT FUND BOARD ("EPF") [SSH]	-1,689	377,291	7.23
9 Jul 2021 - 19 Jul 2021	AT	MR MAK SIEW WEI [SSH]	40,000	453,646	10.3
9 Jul 2021 - 19 Jul 2021	AT	MR MAK SIEW WEI [DIR/CEO]	40,000	453,646	10.3
9 Jul 2021 - 19 Jul 2021	AXIATA	EMPLOYEES PROVIDENT FUND BOARD [SSH]	-344	1,566,986	17.0
5 Jul 2021 - 15 Jul 2021	AXIATA	EMPLOYEES PROVIDENT FUND BOARD [SSH]	-370	1,567,330	17.0
4 Jul 2021 - 14 Jul 2021	AXIATA	EMPLOYEES PROVIDENT FUND BOARD [SSH]	-1,586	1,567,699	17.0
1 Jul 2021 - 21 Jul 2021	AXREIT	KUMPULAN WANG PERSARAAN (DIPERBADANKAN) [SSH]	22	175,452	12.1
6 Jul 2021 - 16 Jul 2021	AXREIT	KUMPULAN WANG PERSARAAN (DIPERBADANKAN) [SSH]	150	175,430	12.1
	BAUTO	KUMPULAN WANG PERSARAAN (DIPERBADANKAN) [SSH]	-245	173,430	12.1
2 Jul 2021 - 22 Jul 2021				50.056	F 04
1 Jul 2021 - 21 Jul 2021	BAUTO	KUMPULAN WANG PERSARAAN (DIPERBADANKAN) [SSH]	-134	58,256	5.01
9 Jul 2021 - 19 Jul 2021	BAUTO	DATO' AMER HAMZAH BIN AHMAD [SSH]	20	170,408	14.6
9 Jul 2021 - 19 Jul 2021	BAUTO	DATO' SRI YEOH CHOON SAN [SSH]	20	169,452	14.5
9 Jul 2021 - 19 Jul 2021	BAUTO	DATO' SRI YEOH CHOON SAN [DIR/CEO]	20	169,452	14.5
9 Jul 2021 - 19 Jul 2021	BAUTO	DATO' LEE KOK CHUAN [SSH]	20	167,915	14.4
9 Jul 2021 - 19 Jul 2021	BAUTO	DATO' LEE KOK CHUAN [DIR/CEO]	20	167,915	14.4
9 Jul 2021 - 19 Jul 2021	BAUTO	DYNAMIC MILESTONE SDN BHD [SSH]	20	165,964	14.2
6 Jul 2021 - 16 Jul 2021	BAUTO	EMPLOYEES PROVIDENT FUND BOARD [SSH]	563	239,667	20.6
9 Jul 2021 - 19 Jul 2021	BAUTO	KUMPULAN WANG PERSARAAN (DIPERBADANKAN) [SSH]	55	58,390	5.02
5 Jul 2021 - 16 Jul 2021	BAUTO	DATO' AMER HAMZAH BIN AHMAD [SSH]	40	170,388	14.6
5 Jul 2021 - 16 Jul 2021	BAUTO	DATO' SRI YEOH CHOON SAN [SSH]	40	169,432	14.5
5 Jul 2021 - 16 Jul 2021	BAUTO	DATO' SRI YEOH CHOON SAN [DIR/CEO]	40	169,432	14.5
5 Jul 2021 - 16 Jul 2021	BAUTO	DATO' LEE KOK CHUAN [SSH]	40	167,895	14.4
5 Jul 2021 - 16 Jul 2021	BAUTO	DATO' LEE KOK CHUAN [DIR/CEO]	40	167,895	14.4
5 Jul 2021 - 16 Jul 2021	BAUTO	DYNAMIC MILESTONE SDN BHD [SSH]	40	165,944	14.2
1 Jul 2021 - 22 Jul 2021	BJCORP-LD	TAN SRI DATO' SERI VINCENT TAN CHEE YIOUN [DIR/CEO]	-1,000	218,506	44.3
5 Jul 2021 - 16 Jul 2021	BJCORP-LD	TAN SRI DATO SERI VINCENT TAN CHEE TIOUN [DIR/CEO]	-1,100	219,506	44.5
	-				_
1 Jul 2021 - 21 Jul 2021	BJFOOD	MR SYDNEY LAWRANCE QUAYS [DIR/CEO]	37	429	0.12
4 Jul 2021 - 16 Jul 2021	BJFOOD	MR SYDNEY LAWRANCE QUAYS [DIR/CEO]	-98	392	0.11
4 Jul 2021 - 19 Jul 2021	BOILERM	MR ADRIAN CHAIR YONG HUANG [DIR/CEO]	45	410	0.07
1 Jul 2021 - 21 Jul 2021	CAELY	DATO' WIRA NG CHUN HAU [DIR/CEO]	159	65,022	25.2
1 Jul 2021 - 21 Jul 2021	CAELY	DATO' WIRA NG CHUN HAU [SSH]	159	65,022	25.2
9 Jul 2021 - 19 Jul 2021	CAELY	DATO' WIRA NG CHUN HAU [SSH]	180	64,864	25.1
9 Jul 2021 - 19 Jul 2021	CAELY	DATO' WIRA NG CHUN HAU [DIR/CEO]	180	64,864	25.1
5 Jul 2021 - 16 Jul 2021	CAELY	DATO' WIRA NG CHUN HAU [DIR/CEO]	440	64,684	25.1
5 Jul 2021 - 16 Jul 2021	CAELY	DATO' WIRA NG CHUN HAU [SSH]	440	64,684	25.1
1 Jul 2021 - 21 Jul 2021	СННВ	TAN SRI LEE KIM TIONG @ LEE KIM YEW [SSH]	1	179,196	65.5
1 jui 2021 - 21 jui 2021					

	ly 2021 - 24 July 2021)			No of Shavor After	
Effective Change Date	Stock Name	Buyer/ Seller Name [Classification]	Bought / (Sold) ['000]	No. of Shares After Trade ['000]	
			Total	Total	% Held
16 Jul 2021 - 16 Jul 2021	СННВ	TAN SRI LEE KIM TIONG @ LEE KIM YEW [DIR/CEO]	2	179,195	65.506
16 Jul 2021 - 16 Jul 2021	СННВ	TAN SRI LEE KIM TIONG @ LEE KIM YEW [SSH]	2	179,195	65.506
19 Jul 2021 - 22 Jul 2021	CHINHIN	DATUK SERI CHIAU BENG TEIK JP [SSH]	-9,271	448,535	53.768
19 Jul 2021 - 22 Jul 2021	CHINHIN	DATUK SERI CHIAU BENG TEIK JP [DIR/CEO]	-9,271	448,535	53.768
19 Jul 2021 - 22 Jul 2021	CHOOBEE	MR LEE SIENG TZI @ VINCENT LEE [DIR/CEO]	-48	1,118	0.856
21 Jul 2021 - 21 Jul 2021	CIHLDG	DATO' SUKUMARAN S/O RAMASAMY [DIR/CEO]	48	3,231	1.994
16 Jul 2021 - 16 Jul 2021 22 Jul 2021 - 22 Jul 2021	CIMEDG	DATO' SUKUMARAN S/O RAMASAMY [DIR/CEO] KUMPULAN WANG PERSARAAN (DIPERBADANKAN) [SSH]	1,193	3,182 672,390	6.71
19 Jul 2021 - 19 Jul 2021	CIMB	EMPLOYEES PROVIDENT FUND BOARD [SSH]	-569	1,551,885	15.5
21 Jul 2021 - 21 Jul 2021	CIMB	KUMPULAN WANG PERSARAAN (DIPERBADANKAN) [SSH]	300	671,197	6.7
16 Jul 2021 - 16 Jul 2021	CIMB	EMPLOYEES PROVIDENT FUND BOARD [SSH]	-1,175	1,552,455	15.5
19 Jul 2021 - 19 Jul 2021	CIMB	KUMPULAN WANG PERSARAAN (DIPERBADANKAN) [SSH]	461	670,897	6.7
16 Jul 2021 - 16 Jul 2021	СІМВ	EMPLOYEES PROVIDENT FUND BOARD [SSH]	-1,383	1,553,629	15.51
16 Jul 2021 - 16 Jul 2021	CIMB	KUMPULAN WANG PERSARAAN (DIPERBADANKAN) [SSH]	138	670,436	6.69
14 Jul 2021 - 14 Jul 2021	CIMB	EMPLOYEES PROVIDENT FUND BOARD [SSH]	1,750	1,555,012	15.53
15 Jul 2021 - 15 Jul 2021	CMMT	EMPLOYEES PROVIDENT FUND BOARD [SSH]	112	286,829	13.59
19 Jul 2021 - 19 Jul 2021	CMSB	EMPLOYEES PROVIDENT FUND BOARD [SSH]	-650	57,291	
16 Jul 2021 - 16 Jul 2021	CMSB	LEMBAGA TABUNG HAJI [SSH]	-50	82,995	
16 Jul 2021 - 16 Jul 2021	CMSB	EMPLOYEES PROVIDENT FUND BOARD [SSH]	-500	57,941	
15 Jul 2021 - 15 Jul 2021	CMSB	EMPLOYEES PROVIDENT FUND BOARD [SSH]	-897	58,441	
22 Jul 2021 - 22 Jul 2021	CNASIA	MADAM TANIA SCIVETTI [DIR/CEO]	-102	102	0.336
21 Jul 2021 - 21 Jul 2021	CRG	DATO' SRI CHIANG FONG YEE [DIR/CEO]	4	247,925	30.773
21 Jul 2021 - 21 Jul 2021 23 Jul 2021 - 23 Jul 2021	CRG	DATO' SRI CHIANG FONG YEE [SSH] MR LAW KIT TAT [DIR/CEO]	500	247,925	30.773 22.508
22 Jul 2021 - 23 Jul 2021	CWG	MR NG TIANG YONG [DIR/CEO]	-100	1,267	1.007
21 Jul 2021 - 22 Jul 2021	DESTINI	DATO' ROZABIL @ ROZAMUJIB BIN ABDUL RAHMAN [SSH]	100	317,156	20.793
21 Jul 2021 - 21 Jul 2021	DESTINI	DATO' ROZABIL @ ROZAMUJIB BIN ABDUL RAHMAN [DIR/CEO]	100	317,156	20.793
19 Jul 2021 - 19 Jul 2021	DESTINI	DATO' ROZABIL @ ROZAMUJIB BIN ABDUL RAHMAN [DIR/CEO]	200	317,056	20.786
19 Jul 2021 - 19 Jul 2021	DESTINI	DATO' ROZABIL @ ROZAMUJIB BIN ABDUL RAHMAN [SSH]	200	317,056	20.786
19 Jul 2021 - 19 Jul 2021	DIALOG	EMPLOYEES PROVIDENT FUND BOARD [SSH]	1,000	664,047	11.77
16 Jul 2021 - 16 Jul 2021	DIALOG	EMPLOYEES PROVIDENT FUND BOARD [SSH]	1,000	663,047	11.75
15 Jul 2021 - 15 Jul 2021	DIALOG	EMPLOYEES PROVIDENT FUND BOARD [SSH]	120	662,047	11.73
14 Jul 2021 - 14 Jul 2021	DIALOG	EMPLOYEES PROVIDENT FUND BOARD [SSH]	328	661,927	11.73
16 Jul 2021 - 16 Jul 2021	DIGI	EMPLOYEES PROVIDENT FUND BOARD [SSH]	400	1,168,507	15.029
19 Jul 2021 - 19 Jul 2021	DPHARMA	EMPLOYEES PROVIDENT FUND BOARD [SSH]	241	58,548	8.289
16 Jul 2021 - 16 Jul 2021	DPHARMA	EMPLOYEES PROVIDENT FUND BOARD [SSH]	-41	58,307	8.255
15 Jul 2021 - 15 Jul 2021	DPHARMA	EMPLOYEES PROVIDENT FUND BOARD [SSH]	-666	58,348	8.261
14 Jul 2021 - 14 Jul 2021	DPHARMA	EMPLOYEES PROVIDENT FUND BOARD [SSH]	384	59,015	8.355
19 Jul 2021 - 19 Jul 2021	DRBHCOM	EMPLOYEES PROVIDENT FUND BOARD [SSH]	146	187,711	9.71
16 Jul 2021 - 16 Jul 2021	DRBHCOM	EMPLOYEES PROVIDENT FUND BOARD [SSH]	32	187,564	9.702
15 Jul 2021 - 15 Jul 2021	DRBHCOM	EMPLOYEES PROVIDENT FUND BOARD [SSH]	0.4	187,533	9.7
14 Jul 2021 - 14 Jul 2021	DRBHCOM	EMPLOYEES PROVIDENT FUND BOARD [SSH]	211	187,532	9.7
19 Jul 2021 - 19 Jul 2021	DSONIC	MR CHEW BEN ESH]		450,760	15.632
14 Jul 2021 - 21 Jul 2021	DSONIC-WA	DATO' WAN MOHD SAFIAIN BIN WAN HASAN [DIR/CEO]	18	24	0.002
09 Jul 2021 - 13 Jul 2021	EATECH	DATUK DATO' ABDUL HAK BIN MD. AMIN [SSH]	-2,000		
16 Jul 2021 - 16 Jul 2021	ECONBHD	EMPLOYEES PROVIDENT FUND BOARD [SSH]	-143	116,960	8.251
15 Jul 2021 - 15 Jul 2021	ECONBHD	EMPLOYEES PROVIDENT FUND BOARD [SSH]	-236	117,103	8.261
14 Jul 2021 - 14 Jul 2021 21 Jul 2021 - 21 Jul 2021	ECONBHD ECOWLD	EMPLOYEES PROVIDENT FUND BOARD [SSH]	-323 -300	117,338	8.278 41.004
21 Jul 2021 - 21 Jul 2021 21 Jul 2021 - 21 Jul 2021	ECOWLD	DATO' LEONG KOK WAH [SSH] DATO' LEONG KOK WAH [DIR/CEO]	-300	1,207,294	41.004
21 Jul 2021 - 21 Jul 2021	ECOWLD	TAN SRI ABDUL RASHID BIN ABDUL MANAF [SSH]	-300	237,375	8.062
21 Jul 2021 - 21 Jul 2021	ECOWLD	ECO WORLD DEVELOPMENT HOLDINGS SDN. BHD. [SSH]	-300	237,375	8.062
21 Jul 2021 - 21 Jul 2021	ECOWLD	TAN SRI ABDUL RASHID BIN ABDUL MANAF [DIR/CEO]	-300	237,375	8.062
16 Jul 2021 - 16 Jul 2021	ECOWLD	DATO' LEONG KOK WAH [DIR/CEO]	-402	361,407	68.788
16 Jul 2021 - 16 Jul 2021	ECOWLD	TAN SRI ABDUL RASHID BIN ABDUL MANAF [DIR/CEO]	-402	200,037	38.074
15 Jul 2021 - 15 Jul 2021	ECOWLD	DATO' LEONG KOK WAH [SSH]	-200	1,207,594	41.014
15 Jul 2021 - 15 Jul 2021	ECOWLD	DATO' LEONG KOK WAH [DIR/CEO]	-200	1,207,594	41.014
15 Jul 2021 - 15 Jul 2021	ECOWLD	TAN SRI DATO' SRI LIEW KEE SIN [DIR/CEO]	200	435,238	14.782
15 Jul 2021 - 15 Jul 2021	ECOWLD	TAN SRI DATO' SRI LIEW KEE SIN [SSH]	200	435,238	14.782
15 Jul 2021 - 15 Jul 2021	ECOWLD	TAN SRI ABDUL RASHID BIN ABDUL MANAF [SSH]	-200	237,675	8.072
15 Jul 2021 - 15 Jul 2021	ECOWLD	ECO WORLD DEVELOPMENT HOLDINGS SDN. BHD. [SSH]	-200	237,675	8.072
15 Jul 2021 - 15 Jul 2021	ECOWLD	TAN SRI ABDUL RASHID BIN ABDUL MANAF [DIR/CEO]	-200	237,675	8.072
15 Jul 2021 - 15 Jul 2021	ECOWLD	PUAN SRI DATIN SRI HOW TENG TENG [SSH]	200	158,250	5.374
19 Jul 2021 - 21 Jul 2021	ECOWLD-WA	DATO' LEONG KOK WAH [DIR/CEO]	-1,818	359,588	68.442
19 Jul 2021 - 21 Jul 2021	ECOWLD-WA	TAN SRI ABDUL RASHID BIN ABDUL MANAF [DIR/CEO]	-1,818	198,219	37.728
19 Jul 2021 - 19 Jul 2021	ECOWLD-WA	MR LIEW TIAN XIONG [DIR/CEO]	-1,500	69,524	13.233
22 Jul 2021 - 22 Jul 2021	EITA	MR LIM JOO SWEE [SSH]	2	40,347	15.518
22 Jul 2021 - 22 Jul 2021	EITA	MR LIM JOO SWEE [DIR/CEO]	2	40,347	15.518

Disclaimer: The Information in Insider Activity is extracted from www.shareinvestor.com/fundamental/insider trades. The information on this page is provided as a service to readers, it does not constitute financial advice and/or any investment recommendations. We assume no liability for damages resulting from or arising out of the use of such information. Whilst every effort is made to ensure accuracy, the information presented is not the official record of shareholder fillings. Readers are advised to read the original fillings on the Bursa Malaysia whether the original fillings on the Bursa Malaysia whether the original fillings of the use of such information.





Notice Period is (18 Ju	ıly 2021 - 24 Ju	uly 2021)			
Effective Change Date	Stock Name	Buyer/ Seller Name [Classification]	Bought / (Sold)	No. of Sha Trade	
Effective change bate	Stock Hume	bayen sener name tenasmeation;	['000] Total	Total	% Held
16 Jul 2021 - 16 Jul 2021 16 Jul 2021 - 16 Jul 2021	EITA EITA	MR LIM JOO SWEE [SSH] MR LIM JOO SWEE [DIR/CEO]	2	40,345 40,345	15.518 15.518
21 Jul 2021 - 21 Jul 2021	EMETALL	DATO' GOH CHENG HUAT [DIR/CEO]	214	109,678	53.84
21 Jul 2021 - 21 Jul 2021	EMETALL	DATIO GOH CHENG HUAT [SSH]	214	109,678	53.84 53.84
21 Jul 2021 - 21 Jul 2021 19 Jul 2021 - 19 Jul 2021	EMETALL	DATIN TAN PAK SAY [SSH] DATIN TAN PAK SAY [SSH]	205	109,678	53.735
19 Jul 2021 - 19 Jul 2021	EMETALL	DATO' GOH CHENG HUAT [DIR/CEO]	205	109,464	53.735
19 Jul 2021 - 19 Jul 2021 16 Jul 2021 - 16 Jul 2021	EMETALL EMETALL	DATO' GOH CHENG HUAT [SSH] DATIN TAN PAK SAY [SSH]	300	109,464	53.735 53.635
16 Jul 2021 - 16 Jul 2021	EMETALL	DATO' GOH CHENG HUAT [SSH]	300	109,259	53.634
16 Jul 2021 - 16 Jul 2021 19 Jul 2021 - 19 Jul 2021	EMETALL	DATO' GOH CHENG HUAT [DIR/CEO] MR CHUA MING HUAT [SSH]	300 150	109,259 11,552	53.634 8.562
19 Jul 2021 - 19 Jul 2021	EWINT-WA	TAN SRI DATO' SRI LIEW KEE SIN [DIR/CEO]	-5,000	111,896	11.656
15 Jul 2021 - 15 Jul 2021	F&N	EMPLOYEES PROVIDENT FUND BOARD [SSH]	42	47,136	12.851
19 Jul 2021 - 19 Jul 2021 15 Jul 2021 - 15 Jul 2021	FARLIM FARLIM	FARLIM HOLDING SDN. BHD. [SSH] FARLIM HOLDING SDN. BHD. [SSH]	-23 -60	69,859 69,882	45.652 45.667
15 Jul 2021 - 16 Jul 2021	FGV	FEDERAL LAND DEVELOPMENT AUTHORITY (FELDA) [SSH]	134	2,866,073	78.562
19 Jul 2021 - 19 Jul 2021 14 Jul 2021 - 14 Jul 2021	GAMUDA	EMPLOYEES PROVIDENT FUND BOARD (EPF BOARD) [SSH] MR LEE YEE LONG [SSH]	200	367,849 26,600	14.63 8.294
27 May 2021 - 27 May 2021	GCB	DATO DR MOHAMAD MUSA BIN MD. JAMIL [SSH]	-3,000	55,372	5.332
27 May 2021 - 27 May 2021	GCB	MISI GALAKAN SDN. BHD. [SSH]	-3,000	55,160	5.312
23 Jul 2021 - 23 Jul 2021 22 Jul 2021 - 22 Jul 2021	GENETEC	MR CHEN KHAI VOON [SSH] MR CHEN KHAI VOON [SSH]	57	9,848	19.454 19.257
21 Jul 2021 - 21 Jul 2021	GENETEC	MR CHEN KHAI VOON [SSH]	62	9,692	19.145
19 Jul 2021 - 19 Jul 2021	GENETEC	MR CHEN KHAI VOON [SSH]	82	9,630	19.023
15 Jul 2021 - 15 Jul 2021 21 Jul 2021 - 21 Jul 2021	GENP	EMPLOYEES PROVIDENT FUND BOARD [SSH] MR THAM CHONG SING [SSH]	-1,000	124,944 165,399	13.926 49.559
16 Jul 2021 - 16 Jul 2021	GTRONIC	EMPLOYEES PROVIDENT FUND BOARD ("EPF BOARD") [SSH]	-356	125,921	
16 Jul 2021 - 19 Jul 2021 15 Jul 2021 - 15 Jul 2021	GTRONIC GTRONIC	LEMBAGA TABUNG HAJI [SSH] EMPLOYEES PROVIDENT FUND BOARD ("EPF BOARD") [SSH]	-2,000 -216	36,237 126,278	
15 Jul 2021 - 15 Jul 2021	GTRONIC	LEMBAGA TABUNG HAJI [SSH]	45	38,237	
15 Jul 2021 - 15 Jul 2021	HARNLEN	MR LOW KUEK KONG [SSH]	-50	118,262	63.73
15 Jul 2021 - 15 Jul 2021 19 Jul 2021 - 19 Jul 2021	HARNLEN HARTA	MR LOW KUEK KONG [DIR/CEO] EMPLOYEES PROVIDENT FUND BOARD [SSH]	-50 -700	118,262 264,927	63.73 7.729
16 Jul 2021 - 16 Jul 2021	HARTA	EMPLOYEES PROVIDENT FUND BOARD [SSH]	-365	265,627	7.75
14 Jul 2021 - 14 Jul 2021	HARTA	EMPLOYEES PROVIDENT FUND BOARD [SSH]	4,410	265,992	7.76
19 Jul 2021 - 19 Jul 2021 19 Jul 2021 - 19 Jul 2021	HHGROUP	MR GOH BOON LEONG [SSH] MR HO WHYE CHONG [DIR/CEO]	1,010	20,079 4,419	14.426 3.175
19 Jul 2021 - 19 Jul 2021	HLBANK	EMPLOYEES PROVIDENT FUND BOARD [SSH]	358	214,315	10.271
16 Jul 2021 - 16 Jul 2021 15 Jul 2021 - 15 Jul 2021	HLBANK	EMPLOYEES PROVIDENT FUND BOARD [SSH] EMPLOYEES PROVIDENT FUND BOARD [SSH]	-507	213,957 213,749	10.254
14 Jul 2021 - 14 Jul 2021	HLBANK	EMPLOYEES PROVIDENT FUND BOARD [SSH]	697	214,256	10.268
19 Jul 2021 - 19 Jul 2021	HOMERIZ-WC	TEE HWEE ING [DIR/CEO]		25,970	31.566
19 Jul 2021 - 19 Jul 2021 19 Jul 2021 - 21 Jul 2021	HOMERIZ-WC	CHUA FEN FATT [DIR/CEO] MADAM TANG SING NGIIK [SSH]	-1,958	25,970 7,632	31.566 59.853
19 Jul 2021 - 21 Jul 2021	IBHD	TAN SRI LIM KIM HONG [DIR/CEO]	67	769,301	67.699
19 Jul 2021 - 21 Jul 2021	IBHD	TAN SRI LIM KIM HONG [SSH]	67	769,301	67.699
19 Jul 2021 - 21 Jul 2021 19 Jul 2021 - 21 Jul 2021	IBHD	SUMUR VENTURES SDN BHD [SSH] SUMURWANG SDN BHD [SSH]	67	735,727 650,137	64.745 57.213
15 Jul 2021 - 16 Jul 2021	IBHD	TAN SRI LIM KIM HONG [DIR/CEO]	83	769,234	67.693
15 Jul 2021 - 16 Jul 2021	IBHD	TAN SRI LIM KIM HONG [SSH]	83	769,234	67.693
15 Jul 2021 - 16 Jul 2021 15 Jul 2021 - 16 Jul 2021	IBHD	SUMUR VENTURES SDN BHD [SSH] SUMURWANG SDN BHD [SSH]	83	735,660 650,070	64.739 57.207
16 Jul 2021 - 16 Jul 2021	ICONIC	DATO TAN KEAN TET [SSH]	1,100	87,448	20.78
16 Jul 2021 - 16 Jul 2021 16 Jul 2021 - 16 Jul 2021	ICONIC	DATO TAN KEAN TET [DIR/CEO] MR TAN CHO CHIA [DIR/CEO]	1,100	87,448 38,108	20.78 9.056
16 Jul 2021 - 16 Jul 2021	ICONIC	MR TAN CHO CHIA [SSH]	1,100	38,108	9.056
21 Jul 2021 - 21 Jul 2021	IGBB	TAN CHIN NAM SDN BHD (SSH)	75	434,338	48.357
21 Jul 2021 - 21 Jul 2021 21 Jul 2021 - 21 Jul 2021	IGBB	DATO' SERI ROBERT TAN CHUNG MENG [SSH] DATO' SERI ROBERT TAN CHUNG MENG [DIR/CEO]	75	268,605 268,605	29.905 29.905
21 Jul 2021 - 21 Jul 2021	IGBB	MISS PAULINE TAN SUAT MING [SSH]	75	263,730	29.363
21 Jul 2021 - 21 Jul 2021	IGBB IGBB	TAN KIM YEOW SDN. BHD. [SSH]	75 75	263,375	29.323
21 Jul 2021 - 21 Jul 2021 21 Jul 2021 - 21 Jul 2021	IGBB	MR TONY TAN CHOON KEAT [SSH] WAH SEONG (MALAYA) TRADING CO SDN BHD [SSH]	75	263,375 175,258	19.513
16 Jul 2021 - 19 Jul 2021	IGBB	TAN CHIN NAM SDN BHD [SSH]	33	434,263	48.345
16 Jul 2021 - 19 Jul 2021 16 Jul 2021 - 19 Jul 2021	IGBB IGBB	DATO' SERI ROBERT TAN CHUNG MENG [DIR/CEO] DATO' SERI ROBERT TAN CHUNG MENG [SSH]	33	268,530 268,530	29.894 29.894
16 Jul 2021 - 19 Jul 2021	IGBB	MISS PAULINE TAN SUAT MING [SSH]	33	263,655	29.352
16 Jul 2021 - 19 Jul 2021	IGBB	TAN KIM YEOW SDN. BHD. [SSH] MR TONY TAN CHOON KEAT [SSH]	33	263,300	29.312
16 Jul 2021 - 19 Jul 2021 16 Jul 2021 - 19 Jul 2021	IGBB	MR TONY TAN CHOON KEAT [SSH] WAH SEONG (MALAYA) TRADING CO SDN BHD [SSH]	33	263,300 175,183	29.312 19.502
22 Jul 2021 - 22 Jul 2021	IGBREIT	KUMPULAN WANG PERSARAAN (DIPERBADANKAN) [SSH]	-42	267,889	7.511
21 Jul 2021 - 21 Jul 2021 16 Jul 2021 - 16 Jul 2021	IGBREIT	KUMPULAN WANG PERSARAAN (DIPERBADANKAN) [SSH] EMPLOYEES PROVIDENT FUND BOARD ("EPF BOARD") [SSH]	-113 195	267,931 374,169	7.512
19 Jul 2021 - 19 Jul 2021	IGBREIT	KUMPULAN WANG PERSARAAN (DIPERBADANKAN) [SSH]	-80	268,044	7.515
15 Jul 2021 - 15 Jul 2021	IGBREIT	EMPLOYEES PROVIDENT FUND BOARD ("EPF BOARD") [SSH]	69	373,974	10.486
16 Jul 2021 - 16 Jul 2021 14 Jul 2021 - 14 Jul 2021	IGBREIT	KUMPULAN WANG PERSARAAN (DIPERBADANKAN) [SSH] EMPLOYEES PROVIDENT FUND BOARD ("EPF BOARD") [SSH]	-448 30	268,123 373,905	7.517
19 Jul 2021 - 19 Jul 2021	ІНН	EMPLOYEES PROVIDENT FUND BOARD [SSH]	-1,146	831,838	9.475
16 Jul 2021 - 16 Jul 2021 15 Jul 2021 - 15 Jul 2021	IHH	EMPLOYEES PROVIDENT FUND BOARD [SSH] EMPLOYEES PROVIDENT FUND BOARD [SSH]	-158	832,984	9.488
14 Jul 2021 - 15 Jul 2021 14 Jul 2021 - 14 Jul 2021	ІНН	EMPLOYEES PROVIDENT FUND BOARD [SSH] EMPLOYEES PROVIDENT FUND BOARD [SSH]	-2,500 -241	833,143 835,643	9.49
19 Jul 2021 - 19 Jul 2021	IJМ	EMPLOYEES PROVIDENT FUND BOARD [SSH]	90	599,721	16.656
21 Jul 2021 - 21 Jul 2021 16 Jul 2021 - 16 Jul 2021	IJМ	TAN SRI DATO' TAN BOON SENG @ KRISHNAN [DIR/CEO] KUMPULAN WANG PERSARAAN (DIPERBADANKAN) [SSH]	50 -1,000	8,215 334,759	0.228 9.295
21 Jul 2021 - 21 Jul 2021	IMPIANA	DATO' SERI ISMAIL @ FAROUK BIN ABDULLAH [SSH]	-240	619,009	50.071
21 Jul 2021 - 21 Jul 2021	IMPIANA	DATO' SERI ISMAIL @ FAROUK BIN ABDULLAH [DIR/CEO]	-240	619,009	50.071
22 Jul 2021 - 22 Jul 2021 19 Jul 2021 - 19 Jul 2021	INARI	KUMPULAN WANG PERSARAAN (DIPERBADANKAN) [SSH] EMPLOYEES PROVIDENT FUND BOARD [SSH]	2,150	343,046 269,989	10.251 8.068
21 Jul 2021 - 21 Jul 2021	INARI	KUMPULAN WANG PERSARAAN (DIPERBADANKAN) [SSH]	1,412	340,896	10.187
15 Jul 2021 - 15 Jul 2021	INARI	EMPLOYEES PROVIDENT FUND BOARD [SSH]	-156	271,750	8.121
14 Jul 2021 - 14 Jul 2021 14 Jul 2021 - 16 Jul 2021	INARI	EMPLOYEES PROVIDENT FUND BOARD [SSH] BLUEMOUNT INVESTMENT FUND SPC [SSH]	-3,000 -11,788	271,907 38,212	8.125 12.736
22 Jul 2021 - 22 Jul 2021	JADEM	DATO KHOO YIK CHOU [DIR/CEO]	30	132	0.094
21 Jul 2021 - 21 Jul 2021	JADEM	DATO KHOO YIK CHOU [DIR/CEO]	30	102	0.073
16 Jul 2021 - 16 Jul 2021 22 Jul 2021 - 22 Jul 2021	JADEM JIANKUN	DATO KHOO YIK CHOU [DIR/CEO] WAI AI LOO [SSH]	-12,150	72	0.051
23 Jul 2021 - 23 Jul 2021	KAB	DATO' LAI KENG ONN [DIR/CEO]		659,721	38.995
23 Jul 2021 - 23 Jul 2021	KAB	DATO' LAI KENG ONN [SSH]		659,721	38.995

22 Jul 2021 - 22 Jul 2021	KAB KAB KAB KAB KAB KAB KAB KAB	STOCQTECH SDN. BHD. [SSH] FAITH CHOW POH TEN [SSH] KINGTON TONG KUM LOONG [SSH] KINGTON TONG KUM LOONG [SSH] KINGTON TONG KUM LOONG [SSH] DATUK NG YENG KENG [DIR/CEO] DATUK NG YENG KENG [DIR/CEO] MISS GOH MAY LEE [SSH] MR NG CHIN KANG [SSH] KIA LIM TIMBER TRADING SDN. BHD. [SSH] MR NG CHIN KANG [DIR/CEO] NG HOO TEE HOLDINGS SDN. BHD. [SSH] MISS GOH MAY LEE [SSH] MISS GOH MAY LEE [SSH] MISS GOH MAY LEE [SSH] KIA LIM TIMBER TRADING SDN. BHD. [SSH] MISS GOH MAY LEE [SSH] KIA LIM TIMBER TRADING SDN. BHD. [SSH] MR NG CHIN KANG [DIR/CEO] MR NG CHIN KANG [SSH] NG HOO TEE HOLDINGS SDN. BHD. [SSH] MISS GOH MAY LEE [SSH] KIA LIM TIMBER TRADING SDN. BHD. [SSH] MR NG CHIN KANG [SSH] NG HOO TEE HOLDINGS SDN. BHD. [SSH] MISS GOH MAY LEE [SSH] KIA LIM TIMBER TRADING SDN. BHD. [SSH] MR NG CHIN KANG [DIR/CEO] DATUK NG YENG KENG [SSH] KIA LIM TIMBER TRADING SDN. BHD. [SSH] MR NG CHIN KANG [DIR/CEO] MR NG CHIN KANG [DIR/CEO] MR NG CHIN KANG [SSH] NG HOO TEE HOLDINGS SDN. BHD. [SSH] DATO' LEE HAU HIAN [DIR/CEO] DATO' LEE HAU HIAN [SSH] TAN SRI DATO' SERI LEE OI HIAN [DIR/CEO]	(1000) Total 106,650 61,699 -61,699 -7,000 -50 -50 -50 -50 -50 -150 -150 -150 -150 -150 -150 -150 -150 -150 -50	106,650 203,520 146,089 29,642 29,642 28,725 12,512 12,512 12,512 12,512 5,448 29,692 29,692 28,775 12,562 12,562 12,562 12,562 12,562 29,842 29,842 29,842 29,842 29,842 29,842 12,712 12,712	8.635 47.858 47.858 47.858 46.377 20.201 20.201 20.201 8.796 47.939 46.458 20.281 20.281 20.281 48.181 48.181 46.7
19 Jul 2021 - 19 Jul 2021 19 Jul 2021 - 19 Jul 2021 14 Jul 2021 - 14 Jul 2021 22 Jul 2021 - 22 Jul 2021 22 Jul 2021 - 21 Jul 2021 21 Jul 2021 - 19 Jul 2021 21 Jul 2021 - 19 Jul 2021 19 Jul 2021 - 16 Jul 2021 19 Jul 2021 - 16 Jul 2021 10 Jul 2021 - 16 Jul 2021 11 Jul 2021 - 17 Jul 2021 12 Jul 2021 - 19 Jul 2021 11 Jul 2021 - 19 Jul 2021 11 Jul 2021 - 19 Jul 2021 11 Jul 2021 - 19 Jul 2021 12 Jul 2021 - 19 Jul 2021 12 Jul 2021 - 19 Jul 2021 13 Jul 2021 - 19 Jul 2021 14 Jul 2021 - 19 Jul 2021 14 Jul 2021 - 19 Jul 2021 15 Jul 2021 - 19 Jul 2021 19 Jul 2021 - 21 Jul 2021 19 Jul 2021 - 22 Jul 2021 22 Jul 2021 - 22 Jul 2021	KAB KAB KAB KAB KIALIM KI	FAITH CHOW POH TEN [SSH] KINGTON TONG KUM LOONG [SSH] KINGTON TONG KUM LOONG [SSH] DATUK NG YENG KENG [DIR/CEO] DATUK NG YENG KENG [DIR/CEO] DATUK NG YENG KENG [SSH] MISS GOH MAY LEE [SSH] MR NG CHIN KANG [SSH] KIA LIM TIMBER TRADING SDN. BHD. [SSH] MR NG CHIN KANG [DIR/CEO] NG HOO TEE HOLDINGS SDN. BHD. [SSH] DATUK NG YENG KENG [DIR/CEO] DATUK NG YENG KENG [DIR/CEO] MR NG CHIN KANG [DIR/CEO] DATUK NG YENG KENG [SSH] NG HOO TEE HOLDINGS SDN. BHD. [SSH] DATUK NG YENG KENG [SSH] MISS GOH MAY LEE [SSH] KIA LIM TIMBER TRADING SDN. BHD. [SSH] DATUK NG YENG KENG [DIR/CEO] DATUK NG YENG KENG [SSH] MISS GOH MAY LEE [SSH] KIA LIM TIMBER TRADING SDN. BHD. [SSH] MR NG CHIN KANG [DIR/CEO] MR NG CHIN KANG [DIR/CEO] MR NG CHIN KANG [SSH] NG HOO TEE HOLDINGS SDN. BHD. [SSH] DATO' LEE HAU HIAN [DIR/CEO] DATO' LEE HAU HIAN [DIR/CEO]	61,699 -61,699 -7,000 -50 -50 -50 -50 -50 -50 -150 -150 -1	203,520 146,089 29,642 29,642 28,725 12,512 12,512 12,512 5,448 29,692 28,775 12,562 12,562 12,562 12,562 29,842 29,842 29,842 28,925 12,712	12.029 8.635 47.858 46.377 20.201 20.201 20.201 47.939 46.458 20.281 20.281 8.877 48.181 48.181
19 Jul 2021 - 19 Jul 2021 14 Jul 2021 - 14 Jul 2021 122 Jul 2021 - 22 Jul 2021 123 Jul 2021 - 22 Jul 2021 124 Jul 2021 - 21 Jul 2021 125 Jul 2021 - 21 Jul 2021 126 Jul 2021 - 21 Jul 2021 127 Jul 2021 - 21 Jul 2021 127 Jul 2021 - 21 Jul 2021 128 Jul 2021 - 21 Jul 2021 129 Jul 2021 - 21 Jul 2021 129 Jul 2021 - 21 Jul 2021 120 Jul 2021 - 21 Jul 2021 129 Jul 2021 - 19 Jul 2021 139 Jul 2021 - 19 Jul 2021 149 Jul 2021 - 19 Jul 2021 149 Jul 2021 - 19 Jul 2021 159 Jul 2021 - 19 Jul 2021 159 Jul 2021 - 19 Jul 2021 159 Jul 2021 - 19 Jul 2021 161 Jul 2021 - 16 Jul 2021 161 Jul 2021 - 19 Jul 2021 171 Jul 2021 - 19 Jul 2	KAB KIALIM KIALI	KINGTON TONG KUM LOONG [SSH] KINGTON TONG KUM LOONG [SSH] DATUK NG YENG KENG [DIR/CEO] DATUK NG YENG KENG [SSH] MISS GOH MAY LEE [SSH] MR NG CHIN KANG [SSH] KIA LIM TIMBER TRADING SDN. BHD. [SSH] MR NG CHIN KANG [DIR/CEO] NG HOO TEE HOLDINGS SDN. BHD. [SSH] DATUK NG YENG KENG [DIR/CEO] DATUK NG YENG KENG [DIR/CEO] MR NG CHIN KANG [DIR/CEO] DATUK NG YENG KENG [SSH] MISS GOH MAY LEE [SSH] NG HOO TEE HOLDINGS SDN. BHD. [SSH] DATUK NG YENG KENG [DIR/CEO] DATUK NG YENG KENG [DIR/CEO] DATUK NG YENG KENG [SSH] MISS GOH MAY LEE [SSH] KIA LIM TIMBER TRADING SDN. BHD. [SSH] MR NG CHIN KANG [DIR/CEO] MR NG CHIN KANG [DIR/CEO] MR NG CHIN KANG [DIR/CEO] MR NG CHIN KANG [SSH] NG HOO TEE HOLDINGS SDN. BHD. [SSH] NG HOO TEE HOLDINGS SDN. BHD. [SSH] NG HOO TEE HOLDINGS SDN. BHD. [SSH] DATO' LEE HAU HIAN [DIR/CEO] DATO' LEE HAU HIAN [DIR/CEO]	-7,000 -50 -50 -50 -50 -50 -50 -50 -150 -15	146,089 29,642 29,642 28,725 12,512 12,512 12,512 5,448 29,692 28,775 12,562 12,562 12,562 12,562 29,842 29,842 29,842 29,842 12,712	47.858 47.858 46.377 20.201 20.201 8.796 47.939 46.458 20.281 8.877 48.181 48.181
22 Jul 2021 - 22 Jul 2021 21 Jul 2021 - 21 Jul 2021 21 Jul 2021 - 19 Jul 2021 21 Jul 2021 - 19 Jul 2021 19 Jul 2021 - 16 Jul 2021 16 Jul 2021 - 16 Jul 2021 17 Jul 2021 - 19 Jul 2021 18 Jul 2021 - 19 Jul 2021 19 Jul 2021 - 19 Jul 2021 22 Jul 2021 - 22 Jul 2021	KIALIM KI	DATUK NG YENG KENG [DIR/CEO] DATUK NG YENG KENG [SSH] MISS GOH MAY LEE [SSH] MR NG CHIN KANG [SSH] KIA LIM TIMBER TRADING SDN. BHD. [SSH] MR NG CHIN KANG [DIR/CEO] NG HOO TEE HOLDINGS SDN. BHD. [SSH] DATUK NG YENG KENG [DIR/CEO] DATUK NG YENG KENG [SSH] MISS GOH MAY LEE [SSH] KIA LIM TIMBER TRADING SDN. BHD. [SSH] MR NG CHIN KANG [DIR/CEO] MR NG CHIN KANG [DIR/CEO] DATUK NG YENG KENG [SSH] MISS GOH MAY LEE [SSH] KIA LIM TIMBER TRADING SDN. BHD. [SSH] MR NG CHIN KANG [DIR/CEO] MR NG CHIN KANG [DIR/CEO] MR NG CHIN KANG [DIR/CEO] MR NG CHIN KANG [SSH] NG HOO TEE HOLDINGS SDN. BHD. [SSH] NG HOO TEE HOLDINGS SDN. BHD. [SSH] DATO' LEE HAU HIAN [DIR/CEO] DATO' LEE HAU HIAN [DIR/CEO]	-50 -50 -50 -50 -50 -50 -50 -50 -150 -15	29,642 29,642 28,725 12,512 12,512 12,512 5,448 29,692 28,775 12,562 12,562 12,562 12,562 29,842 29,842 29,842 29,842 28,925 12,712	47.858 47.858 46.377 20.201 20.201 8.796 47.939 46.458 20.281 8.877 48.181 48.181
22 Jul 2021 - 22 Jul 2021 21 Jul 2021 - 21 Jul 2021 21 Jul 2021 - 19 Jul 2021 21 Jul 2021 - 19 Jul 2021 19 Jul 2021 - 16 Jul 2021 16 Jul 2021 - 16 Jul 2021 17 Jul 2021 - 19 Jul 2021 18 Jul 2021 - 19 Jul 2021 19 Jul 2021 - 21 Jul 2021 22 Jul 2021 - 22 Jul 2021	KIALIM KI	DATUK NG YENG KENG [SSH] MISS GOH MAY LEE [SSH] MR NG CHIN KANG [SSH] KIA LIM TIMBER TRADING SDN. BHD. [SSH] MR NG CHIN KANG [DIR/CEO] NG HOO TEE HOLDINGS SDN. BHD. [SSH] DATUK NG YENG KENG [DIR/CEO] DATUK NG YENG KENG [SSH] MISS GOH MAY LEE [SSH] KIA LIM TIMBER TRADING SDN. BHD. [SSH] MR NG CHIN KANG [DIR/CEO] MR NG CHIN KANG [SSH] NG HOO TEE HOLDINGS SDN. BHD. [SSH] DATUK NG YENG KENG [DIR/CEO] DATUK NG YENG KENG [SSH] MISS GOH MAY LEE [SSH] KIA LIM TIMBER TRADING SDN. BHD. [SSH] DATUK NG YENG KENG [SSH] MISS GOH MAY LEE [SSH] KIA LIM TIMBER TRADING SDN. BHD. [SSH] MR NG CHIN KANG [DIR/CEO] MR NG CHIN KANG [SSH] NG HOO TEE HOLDINGS SDN. BHD. [SSH] MR NG CHIN KANG [SSH] NG HOO TEE HOLDINGS SDN. BHD. [SSH] DATO' LEE HAU HIAN [DIR/CEO] DATO' LEE HAU HIAN [DIR/CEO]	-50 -50 -50 -50 -50 -50 -50 -150 -150 -1	29,642 28,725 12,512 12,512 12,512 5,448 29,692 29,692 28,775 12,562 12,562 12,562 12,562 29,842 29,842 29,842 28,925 12,712	47.858 46.377 20.201 20.201 8.796 47.939 46.458 20.281 20.281 8.877 48.181
22 Jul 2021 - 22 Jul 2021 21 Jul 2021 - 21 Jul 2021 21 Jul 2021 - 19 Jul 2021 21 Jul 2021 - 19 Jul 2021 19 Jul 2021 - 16 Jul 2021 19 Jul 2021 - 16 Jul 2021 16 Jul 2021 - 16 Jul 2021 17 Jul 2021 - 16 Jul 2021 18 Jul 2021 - 19 Jul 2021 19 Jul 2021 - 19 Jul 2021 19 Jul 2021 - 19 Jul 2021 11 Jul 2021 - 19 Jul 2021 11 Jul 2021 - 19 Jul 2021 12 Jul 2021 - 19 Jul 2021 19 Jul 2021 - 19 Jul 2021 22 Jul 2021 - 22 Jul 2021	KIALIM KI	MR NG CHIN KANG [SSH] KIA LIM TIMBER TRADING SDN. BHD. [SSH] MR NG CHIN KANG [DIR/CEO] NG HOO TEE HOLDINGS SDN. BHD. [SSH] DATUK NG YENG KENG [DIR/CEO] DATUK NG YENG KENG [SSH] MISS GOH MAY LEE [SSH] KIA LIM TIMBER TRADING SDN. BHD. [SSH] MR NG CHIN KANG [DIR/CEO] MR NG CHIN KANG [SSH] NG HOO TEE HOLDINGS SDN. BHD. [SSH] MISS GOH MAY LEE [SSH] KIA LIM TIMBER TRADING SDN. BHD. [SSH] DATUK NG YENG KENG [DIR/CEO] DATUK NG YENG KENG [SSH] MISS GOH MAY LEE [SSH] KIA LIM TIMBER TRADING SDN. BHD. [SSH] MR NG CHIN KANG [DIR/CEO] MR NG CHIN KANG [DIR/CEO] MR NG CHIN KANG [SSH] NG HOO TEE HOLDINGS SDN. BHD. [SSH] DATO' LEE HAU HIAN [DIR/CEO] DATO' LEE HAU HIAN [DIR/CEO]	-50 -50 -50 -150 -150 -150 -150 -150 -15	12,512 12,512 12,512 5,448 29,692 29,692 28,775 12,562 12,562 12,562 29,842 29,842 29,842 28,925 12,712	20.201 20.201 20.201 8.796 47.939 46.458 20.281 20.281 20.281 8.877 48.181
22 Jul 2021 - 22 Jul 2021 21 Jul 2021 - 21 Jul 2021 21 Jul 2021 - 19 Jul 2021 21 Jul 2021 - 19 Jul 2021 19 Jul 2021 - 16 Jul 2021 19 Jul 2021 - 16 Jul 2021 10 Jul 2021 - 16 Jul 2021 116 Jul 2021 - 16 Jul 2021 117 Jul 2021 - 16 Jul 2021 119 Jul 2021 - 16 Jul 2021 110 Jul 2021 - 16 Jul 2021 110 Jul 2021 - 16 Jul 2021 110 Jul 2021 - 17 Jul 2021 110 Jul 2021 - 19 Jul 2021 120 Jul 2021 - 22 Jul 2021 120 Jul 2021 - 22 Jul 2021 122 Jul 2021 - 22 Jul 2021	KIALIM KI	KIA LIM TIMBER TRADING SDN. BHD. [SSH] MR NG CHIN KANG [DIR/CEO] NG HOO TEE HOLDINGS SDN. BHD. [SSH] DATUK NG YENG KENG [DIR/CEO] DATUK NG YENG KENG [SSH] MISS GOH MAY LEE [SSH] KIA LIM TIMBER TRADING SDN. BHD. [SSH] MR NG CHIN KANG [DIR/CEO] MR NG CHIN KANG [SSH] NG HOO TEE HOLDINGS SDN. BHD. [SSH] MISS GOH MAY LEE [SSH] MISS GOH MAY LEE [SSH] MISS GOH MAY LEE [SSH] KIA LIM TIMBER TRADING SDN. BHD. [SSH] MR NG CHIN KANG [DIR/CEO] MR NG CHIN KANG [DIR/CEO] MR NG CHIN KANG [DIR/CEO] MR NG CHIN KANG [SSH] NG HOO TEE HOLDINGS SDN. BHD. [SSH] DATO' LEE HAU HIAN [DIR/CEO] DATO' LEE HAU HIAN [DIR/CEO]	-50 -50 -50 -150 -150 -150 -150 -150 -15	12,512 12,512 5,448 29,692 29,692 28,775 12,562 12,562 12,562 12,562 29,842 29,842 29,842 28,925 12,712	20.201 20.201 8.796 47.939 46.458 20.281 20.281 20.281 8.877 48.181
22 Jul 2021 - 22 Jul 2021 22 Jul 2021 - 22 Jul 2021 21 Jul 2021 - 21 Jul 2021 21 Jul 2021 - 19 Jul 2021 19 Jul 2021 - 16 Jul 2021 19 Jul 2021 - 16 Jul 2021 10 Jul 2021 - 16 Jul 2021 16 Jul 2021 - 16 Jul 2021 17 Jul 2021 - 16 Jul 2021 18 Jul 2021 - 16 Jul 2021 19 Jul 2021 - 19 Jul 2021 14 Jul 2021 - 19 Jul 2021 14 Jul 2021 - 19 Jul 2021 14 Jul 2021 - 19 Jul 2021 19 Jul 2021 - 19 Jul 2021 22 Jul 2021 - 22 Jul 2021	KIALIM KI	MR NG CHIN KANG [DIR/CEO] NG HOO TEE HOLDINGS SDN. BHD. [SSH] DATUK NG YENG KENG [DIR/CEO] DATUK NG YENG KENG [SSH] MISS GOH MAY LEE [SSH] KIA LIM TIMBER TRADING SDN. BHD. [SSH] MR NG CHIN KANG [DIR/CEO] MR NG CHIN KANG [SSH] NG HOO TEE HOLDINGS SDN. BHD. [SSH] DATUK NG YENG KENG [DIR/CEO] DATUK NG YENG KENG [SSH] MISS GOH MAY LEE [SSH] KIA LIM TIMBER TRADING SDN. BHD. [SSH] MR NG CHIN KANG [DIR/CEO] MR NG CHIN KANG [DIR/CEO] MR NG CHIN KANG [SSH] NG HOO TEE HOLDINGS SDN. BHD. [SSH] NG HOO TEE HOLDINGS SDN. BHD. [SSH] DATO' LEE HAU HIAN [DIR/CEO] DATO' LEE HAU HIAN [SSH]	-50 -50 -150 -150 -150 -150 -150 -150 -1	12,512 5,448 29,692 29,692 28,775 12,562 12,562 12,562 5,498 29,842 29,842 28,925 12,712	20.201 8.796 47.939 47.939 46.458 20.281 20.281 20.281 8.877 48.181
21 Jul 2021 - 21 Jul 2021 22 Jul 2021 - 21 Jul 2021 23 Jul 2021 - 21 Jul 2021 24 Jul 2021 - 21 Jul 2021 25 Jul 2021 - 21 Jul 2021 26 Jul 2021 - 21 Jul 2021 27 Jul 2021 - 21 Jul 2021 28 Jul 2021 - 21 Jul 2021 29 Jul 2021 - 19 Jul 2021 19 Jul 2021 - 16 Jul 2021 19 Jul 2021 - 16 Jul 2021 19 Jul 2021 - 16 Jul 2021 16 Jul 2021 - 16 Jul 2021 17 Jul 2021 - 16 Jul 2021 18 Jul 2021 - 16 Jul 2021 19 Jul 2021 - 19 Jul 2021 19 Jul 2021 - 19 Jul 2021 11 Jul 2021 - 19 Jul 2021 12 Jul 2021 - 21 Jul 2021 19 Jul 2021 - 19 Jul 2021 20 Jul 2021 - 22 Jul 2021 22 Jul 2021 - 22 Jul 2021	KIALIM KI	DATUK NG YENG KENG [DIR/CEO] DATUK NG YENG KENG [SSH] MISS GOH MAY LEE [SSH] KIA LIM TIMBER TRADING SDN. BHD. [SSH] MR NG CHIN KANG [DIR/CEO] MR NG CHIN KANG [SSH] NG HOO TEE HOLDINGS SDN. BHD. [SSH] DATUK NG YENG KENG [DIR/CEO] DATUK NG YENG KENG [SSH] MISS GOH MAY LEE [SSH] KIA LIM TIMBER TRADING SDN. BHD. [SSH] MR NG CHIN KANG [DIR/CEO] MR NG CHIN KANG [SSH] NG HOO TEE HOLDINGS SDN. BHD. [SSH] DATO' LEE HAU HIAN [DIR/CEO] DATO' LEE HAU HIAN [DIR/CEO]	-150 -150 -150 -150 -150 -150 -150 -150	29,692 29,692 28,775 12,562 12,562 12,562 5,498 29,842 29,842 28,925 12,712	47.939 47.939 46.458 20.281 20.281 20.281 8.877 48.181
21 Jul 2021 - 21 Jul 2021 21 Jul 2021 - 19 Jul 2021 19 Jul 2021 - 16 Jul 2021 19 Jul 2021 - 16 Jul 2021 10 Jul 2021 - 16 Jul 2021 116 Jul 2021 - 16 Jul 2021 117 Jul 2021 - 16 Jul 2021 119 Jul 2021 - 16 Jul 2021 119 Jul 2021 - 19 Jul 2021 121 Jul 2021 - 19 Jul 2021 121 Jul 2021 - 21 Jul 2021 121 Jul 2021 - 21 Jul 2021 121 Jul 2021 - 19 Jul 2021 122 Jul 2021 - 19 Jul 2021 123 Jul 2021 - 19 Jul 2021 124 Jul 2021 - 19 Jul 2021 125 Jul 2021 - 22 Jul 2021	KIALIM KI	DATUK NG YENG KENG [SSH] MISS GOH MAY LEE [SSH] KIA LIM TIMBER TRADING SDN. BHD. [SSH] MR NG CHIN KANG [DIR/CEO] MR NG CHIN KANG [SSH] NG HOO TEE HOLDINGS SDN. BHD. [SSH] DATUK NG YENG KENG [DIR/CEO] DATUK NG YENG KENG [SSH] MISS GOH MAY LEE [SSH] KIA LIM TIMBER TRADING SDN. BHD. [SSH] MR NG CHIN KANG [DIR/CEO] MR NG CHIN KANG [SSH] NG HOO TEE HOLDINGS SDN. BHD. [SSH] DATO' LEE HAU HIAN [DIR/CEO] DATO' LEE HAU HIAN [DIR/CEO]	-150 -150 -150 -150 -150 -150 -150 -150	29,692 28,775 12,562 12,562 12,562 5,498 29,842 29,842 28,925 12,712	47.939 46.458 20.281 20.281 20.281 8.877 48.181
21 Jul 2021 - 21 Jul 2021 21 Jul 2021 - 19 Jul 2021 19 Jul 2021 - 16 Jul 2021 19 Jul 2021 - 16 Jul 2021 10 Jul 2021 - 16 Jul 2021 116 Jul 2021 - 16 Jul 2021 117 Jul 2021 - 16 Jul 2021 119 Jul 2021 - 16 Jul 2021 119 Jul 2021 - 19 Jul 2021 121 Jul 2021 - 21 Jul 2021 121 Jul 2021 - 21 Jul 2021 121 Jul 2021 - 19 Jul 2021 122 Jul 2021 - 19 Jul 2021 123 Jul 2021 - 19 Jul 2021 124 Jul 2021 - 19 Jul 2021 125 Jul 2021 - 22 Jul 2021 125 Jul 2021 - 22 Jul 2021 122 Jul 2021 - 22 Jul 2021	KIALIM KLK KLK KLK KLK KLK KLK KLK KLK KLK KL	MISS GOH MAY LEE [SSH] KIA LIM TIMBER TRADING SDN. BHD. [SSH] MR NG CHIN KANG [DIR/CEO] MR NG CHIN KANG [SSH] NG HOO TEE HOLDINGS SDN. BHD. [SSH] DATUK NG YENG KENG [DIR/CEO] DATUK NG YENG KENG [SSH] MISS GOH MAY LEE [SSH] KIA LIM TIMBER TRADING SDN. BHD. [SSH] MR NG CHIN KANG [DIR/CEO] MR NG CHIN KANG [SSH] NG HOO TEE HOLDINGS SDN. BHD. [SSH] DATO' LEE HAU HIAN [DIR/CEO] DATO' LEE HAU HIAN [SSH]	-150 -150 -150 -150 -150 -150 -50 -50 -50 -50 -50 -50	28,775 12,562 12,562 12,562 5,498 29,842 29,842 28,925 12,712	46.458 20.281 20.281 20.281 8.877 48.181 48.181
21 Jul 2021 - 21 Jul 2021 21 Jul 2021 - 21 Jul 2021 21 Jul 2021 - 21 Jul 2021 19 Jul 2021 - 19 Jul 2021 19 Jul 2021 - 16 Jul 2021 10 Jul 2021 - 16 Jul 2021 116 Jul 2021 - 16 Jul 2021 117 Jul 2021 - 17 Jul 2021 119 Jul 2021 - 19 Jul 2021 121 Jul 2021 - 19 Jul 2021 121 Jul 2021 - 19 Jul 2021 121 Jul 2021 - 19 Jul 2021 131 Jul 2021 - 19 Jul 2021 141 Jul 2021 - 19 Jul 2021 141 Jul 2021 - 19 Jul 2021 142 Jul 2021 - 19 Jul 2021 143 Jul 2021 - 19 Jul 2021 144 Jul 2021 - 19 Jul 2021 145 Jul 2021 - 19 Jul 2021 145 Jul 2021 - 19 Jul 2021 145 Jul 2021 - 21 Jul 2021 159 Jul 2021 - 19 Jul 2021 159 Jul 2021 - 19 Jul 2021 159 Jul 2021 - 19 Jul 2021 159 Jul 2021 - 22 Jul 2021 122 Jul 2021 - 22 Jul 2021	KIALIM KI	MR NG CHIN KANG [DIR/CEO] MR NG CHIN KANG [SSH] NG HOO TEE HOLDINGS SDN. BHD. [SSH] DATUK NG YENG KENG [DIR/CEO] DATUK NG YENG KENG [SSH] MISS GOH MAY LEE [SSH] KIA LIM TIMBER TRADING SDN. BHD. [SSH] MR NG CHIN KANG [DIR/CEO] MR NG CHIN KANG [SSH] NG HOO TEE HOLDINGS SDN. BHD. [SSH] DATO' LEE HAU HIAN [DIR/CEO] DATO' LEE HAU HIAN [SSH]	-150 -150 -150 -150 -50 -50 -50 -50 -50 -50 -50	12,562 12,562 5,498 29,842 29,842 28,925 12,712	20.281 20.281 8.877 48.181 48.181
21 Jul 2021 - 21 Jul 2021 21 Jul 2021 - 19 Jul 2021 19 Jul 2021 - 16 Jul 2021 10 Jul 2021 - 16 Jul 2021 110 Jul 2021 - 16 Jul 2021 1110 Jul 2021 - 16 Jul 2021 1110 Jul 2021 - 16 Jul 2021 112 Jul 2021 - 16 Jul 2021 113 Jul 2021 - 16 Jul 2021 114 Jul 2021 - 16 Jul 2021 115 Jul 2021 - 16 Jul 2021 116 Jul 2021 - 16 Jul 2021 116 Jul 2021 - 16 Jul 2021 117 Jul 2021 - 16 Jul 2021 118 Jul 2021 - 16 Jul 2021 119 Jul 2021 - 16 Jul 2021 119 Jul 2021 - 19 Jul 2021 121 Jul 2021 - 19 Jul 2021 122 Jul 2021 - 19 Jul 2021 123 Jul 2021 - 19 Jul 2021 124 Jul 2021 - 19 Jul 2021 125 Jul 2021 - 22 Jul 2021 225 Jul 2021 - 22 Jul 2021 227 Jul 2021 - 22 Jul 2021	KIALIM KI	MR NG CHIN KANG [SSH] NG HOO TEE HOLDINGS SDN. BHD. [SSH] DATUK NG YENG KENG [DIR/CEO] DATUK NG YENG KENG [SSH] MISS GOH MAY LEE [SSH] KIA LIM TIMBER TRADING SDN. BHD. [SSH] MR NG CHIN KANG [DIR/CEO] MR NG CHIN KANG [SSH] NG HOO TEE HOLDINGS SDN. BHD. [SSH] DATO' LEE HAU HIAN [DIR/CEO] DATO' LEE HAU HIAN [SSH]	-150 -150 -50 -50 -50 -50 -50 -50 -50	12,562 5,498 29,842 29,842 28,925 12,712	20.281 8.877 48.181 48.181
21 Jul 2021 - 21 Jul 2021 19 Jul 2021 - 19 Jul 2021 19 Jul 2021 - 16 Jul 2021 16 Jul 2021 - 16 Jul 2021 17 Jul 2021 - 17 Jul 2021 18 Jul 2021 - 19 Jul 2021 19 Jul 2021 - 19 Jul 2021 20 Jul 2021 - 22 Jul 2021 22 Jul 2021 - 22 Jul 2021	KIALIM KLK KLK KLK KLK KLK KLK KLK KLK KLK KL	NG HOO TEE HOLDINGS SDN. BHD. [SSH] DATUK NG YENG KENG [DIR/CEO] DATUK NG YENG KENG [SSH] MISS GOH MAY LEE [SSH] KIA LIM TIMBER TRADING SDN. BHD. [SSH] MR NG CHIN KANG [DIR/CEO] MR NG CHIN KANG [SSH] NG HOO TEE HOLDINGS SDN. BHD. [SSH] DATO' LEE HAU HIAN [DIR/CEO] DATO' LEE HAU HIAN [SSH]	-150 -50 -50 -50 -50 -50 -50 -50	5,498 29,842 29,842 28,925 12,712	8.877 48.181 48.181
19 Jul 2021 - 19 Jul 2021 19 Jul 2021 - 16 Jul 2021 16 Jul 2021 - 16 Jul 2021 17 Jul 2021 - 16 Jul 2021 18 Jul 2021 - 16 Jul 2021 19 Jul 2021 - 19 Jul 2021 19 Jul 2021 - 21 Jul 2021 19 Jul 2021 - 19 Jul 2021 20 Jul 2021 - 22 Jul 2021 22 Jul 2021 - 22 Jul 2021	KIALIM KIALIM KIALIM KIALIM KIALIM KIALIM KIALIM KLK KLK KLK KLK KLK KLK KLK KLK KLK KL	DATUK NG YENG KENG [SSH] MISS GOH MAY LEE [SSH] KIA LIM TIMBER TRADING SDN. BHD. [SSH] MR NG CHIN KANG [DIR/CEO] MR NG CHIN KANG [SSH] NG HOO TEE HOLDINGS SDN. BHD. [SSH] DATO' LEE HAU HIAN [DIR/CEO] DATO' LEE HAU HIAN [SSH]	-50 -50 -50 -50 -50 -50	29,842 28,925 12,712	48.181
19 Jul 2021 - 19 Jul 2021 19 Jul 2021 - 16 Jul 2021 16 Jul 2021 - 16 Jul 2021 17 Jul 2021 - 17 Jul 2021 18 Jul 2021 - 19 Jul 2021 19 Jul 2021 - 21 Jul 2021 19 Jul 2021 - 19 Jul 2021 20 Jul 2021 - 22 Jul 2021 22 Jul 2021 - 22 Jul 2021	KIALIM KIALIM KIALIM KIALIM KIALIM KIALIM KLK KLK KLK KLK KLK KLK KLK KLK KLK KL	MISS GOH MAY LEE [SSH] KIA LIM TIMBER TRADING SDN. BHD. [SSH] MR NG CHIN KANG [DIR/CEO] MR NG CHIN KANG [SSH] NG HOO TEE HOLDINGS SDN. BHD. [SSH] DATO' LEE HAU HIAN [DIR/CEO] DATO' LEE HAU HIAN [SSH]	-50 -50 -50 -50 -50	28,925 12,712	
19 Jul 2021 - 19 Jul 2021 19 Jul 2021 - 16 Jul 2021 16 Jul 2021 - 16 Jul 2021 17 Jul 2021 - 16 Jul 2021 18 Jul 2021 - 19 Jul 2021 19 Jul 2021 - 21 Jul 2021 19 Jul 2021 - 19 Jul 2021 20 Jul 2021 - 22 Jul 2021 22 Jul 2021 - 22 Jul 2021	KIALIM KIALIM KIALIM KIALIM KLK KLK KLK KLK KLK KLK KLK KLK KLK KL	KIA LIM TIMBER TRADING SDN. BHD. [SSH] MR NG CHIN KANG [DIR/CEO] MR NG CHIN KANG [SSH] NG HOO TEE HOLDINGS SDN. BHD. [SSH] DATO' LEE HAU HIAN [DIR/CEO] DATO' LEE HAU HIAN [SSH]	-50 -50 -50 -50	12,712	40.7
19 Jul 2021 - 19 Jul 2021 19 Jul 2021 - 19 Jul 2021 16 Jul 2021 - 16 Jul 2021 17 Jul 2021 - 17 Jul 2021 18 Jul 2021 - 19 Jul 2021 19 Jul 2021 - 19 Jul 2021 20 Jul 2021 - 22 Jul 2021 22 Jul 2021 - 22 Jul 2021	KIALIM KIALIM KLK KLK KLK KLK KLK KLK KLK KLK KLK KL	MR NG CHIN KANG [SSH] NG HOO TEE HOLDINGS SDN. BHD. [SSH] DATO' LEE HAU HIAN [DIR/CEO] DATO' LEE HAU HIAN [SSH]	-50 -50	12,712	20.523
19 Jul 2021 - 19 Jul 2021 16 Jul 2021 - 16 Jul 2021 17 Jul 2021 - 16 Jul 2021 18 Jul 2021 - 16 Jul 2021 19 Jul 2021 - 19 Jul 2021 19 Jul 2021 - 21 Jul 2021 19 Jul 2021 - 19 Jul 2021 20 Jul 2021 - 22 Jul 2021 22 Jul 2021 - 22 Jul 2021	KIALIM KLK KLK KLK KLK KLK KLK KLK KLK KLK KL	NG HOO TEE HOLDINGS SDN, BHD, [SSH] DATO' LEE HAU HIAN [DIR/CEO] DATO' LEE HAU HIAN [SSH]	-50		20.524
16 Jul 2021 - 16 Jul 2021 17 Jul 2021 - 16 Jul 2021 18 Jul 2021 - 16 Jul 2021 19 Jul 2021 - 12 Jul 2021 19 Jul 2021 - 21 Jul 2021 19 Jul 2021 - 19 Jul 2021 22 Jul 2021 - 22 Jul 2021	KLK KLK KLK KLK KLK KLK KLK KLK	DATO' LEE HAU HIAN [DIR/CEO] DATO' LEE HAU HIAN [SSH]	_	12,712	20.524
16 Jul 2021 - 16 Jul 2021 17 Jul 2021 - 16 Jul 2021 18 Jul 2021 - 15 Jul 2021 19 Jul 2021 - 21 Jul 2021 19 Jul 2021 - 21 Jul 2021 19 Jul 2021 - 19 Jul 2021 20 Jul 2021 - 22 Jul 2021 22 Jul 2021 - 22 Jul 2021	KLK KLK KLK KLK KLK KLK KLK	DATO' LEE HAU HIAN [SSH]		5,648	9.119 47.356
16 Jul 2021 - 16 Jul 2021 11 Jul 2021 - 14 Jul 2021 12 Jul 2021 - 21 Jul 2021 12 Jul 2021 - 21 Jul 2021 12 Jul 2021 - 21 Jul 2021 19 Jul 2021 - 19 Jul 2021 21 Jul 2021 - 22 Jul 2021 22 Jul 2021 - 22 Jul 2021	KLK KLK KLK KLK KLK	TAN SRI DATO' SERI LEE OI HIAN [DIR/CEO]	30	510,632	47.356
16 Jul 2021 - 16 Jul 2021 16 Jul 2021 - 14 Jul 2021 114 Jul 2021 - 15 Jul 2021 121 Jul 2021 - 21 Jul 2021 121 Jul 2021 - 21 Jul 2021 121 Jul 2021 - 19 Jul 2021 13 Jul 2021 - 19 Jul 2021 14 Jul 2021 - 19 Jul 2021 19 Jul 2021 - 19 Jul 2021 19 Jul 2021 - 19 Jul 2021 19 Jul 2021 - 19 Jul 2021 11 Jul 2021 - 19 Jul 2021 12 Jul 2021 - 22 Jul 2021 22 Jul 2021 - 22 Jul 2021	KLK KLK KLK KLK		30	510,620	47.355
16 Jul 2021 - 16 Jul 2021 114 Jul 2021 - 16 Jul 2021 12 Jul 2021 - 21 Jul 2021 12 Jul 2021 - 21 Jul 2021 12 Jul 2021 - 21 Jul 2021 19 Jul 2021 - 19 Jul 2021 21 Jul 2021 - 22 Jul 2021 22 Jul 2021 - 22 Jul 2021	KLK KLK KLK	TAN SRI DATO' SERI LEE OI HIAN [SSH]	30	510,620	47.355
16 Jul 2021 - 16 Jul 2021 16 Jul 2021 - 14 Jul 2021 114 Jul 2021 - 15 Jul 2021 121 Jul 2021 - 21 Jul 2021 121 Jul 2021 - 21 Jul 2021 121 Jul 2021 - 19 Jul 2021 121 Jul 2021 - 21 Jul 2021 121 Jul 2021 - 21 Jul 2021 122 Jul 2021 - 22 Jul 2021	KLK KLK	CUBIC CRYSTAL CORPORATION [SSH] HIGH QUEST HOLDINGS SDN BHD [SSH]	30	510,547 510,547	47.348 47.348
16 Jul 2021 - 16 Jul 2021 16 Jul 2021 - 14 Jul 2021 16 Jul 2021 - 15 Jul 2021 114 Jul 2021 - 15 Jul 2021 121 Jul 2021 - 21 Jul 2021 121 Jul 2021 - 21 Jul 2021 19 Jul 2021 - 19 Jul 2021 114 Jul 2021 - 19 Jul 2021 12 Jul 2021 - 22 Jul 2021 22 Jul 2021 - 22 Jul 2021	KLK	DI-YI SDN BHD [SSH]	30	510,547	47.348
16 Jul 2021 - 16 Jul 2021 14 Jul 2021 - 14 Jul 2021 14 Jul 2021 - 16 Jul 2021 14 Jul 2021 - 15 Jul 2021 21 Jul 2021 - 21 Jul 2021 21 Jul 2021 - 21 Jul 2021 19 Jul 2021 - 19 Jul 2021 21 Jul 2021 - 22 Jul 2021 22 Jul 2021 - 22 Jul 2021		HIGH QUEST ANSTALT [SSH]	30	510,547	47.348
16 Jul 2021 - 16 Jul 2021 16 Jul 2021 - 16 Jul 2021 14 Jul 2021 - 14 Jul 2021 14 Jul 2021 - 16 Jul 2021 14 Jul 2021 - 16 Jul 2021 14 Jul 2021 - 21 Jul 2021 21 Jul 2021 - 21 Jul 2021 19 Jul 2021 - 19 Jul 2021 21 Jul 2021 - 22 Jul 2021 22 Jul 2021 - 22 Jul 2021	KLK	GRATEFUL BLESSINGS FOUNDATION [SSH]	30	510,547	47.348
16 Jul 2021 - 16 Jul 2021 14 Jul 2021 - 14 Jul 2021 16 Jul 2021 - 16 Jul 2021 16 Jul 2021 - 15 Jul 2021 114 Jul 2021 - 15 Jul 2021 121 Jul 2021 - 21 Jul 2021 121 Jul 2021 - 21 Jul 2021 19 Jul 2021 - 19 Jul 2021 12 Jul 2021 - 22 Jul 2021	KLK	GRATEFUL BLESSINGS INC. [SSH] WAN HIN INVESTMENTS SDN BERHAD [SSH]	30	510,547	47.348 47.346
16 Jul 2021 - 16 Jul 2021 14 Jul 2021 - 15 Jul 2021 21 Jul 2021 - 21 Jul 2021 21 Jul 2021 - 21 Jul 2021 19 Jul 2021 - 19 Jul 2021 16 Jul 2021 - 16 Jul 2021 19 Jul 2021 - 19 Jul 2021 19 Jul 2021 - 19 Jul 2021 14 Jul 2021 - 14 Jul 2021 19 Jul 2021 - 19 Jul 2021 22 Jul 2021 - 22 Jul 2021	KLK	BATU KAWAN BERHAD [SSH]	30	510,069	47.304
14 Jul 2021 - 15 Jul 2021 21 Jul 2021 - 21 Jul 2021 21 Jul 2021 - 21 Jul 2021 21 Jul 2021 - 21 Jul 2021 19 Jul 2021 - 19 Jul 2021 19 Jul 2021 - 16 Jul 2021 19 Jul 2021 - 19 Jul 2021 19 Jul 2021 - 19 Jul 2021 14 Jul 2021 - 19 Jul 2021 19 Jul 2021 - 19 Jul 2021 22 Jul 2021 - 22 Jul 2021	KLK	EMPLOYEES PROVIDENT FUND BOARD [SSH]	203	164,984	15.301
21 Jul 2021 - 21 Jul 2021 21 Jul 2021 - 21 Jul 2021 19 Jul 2021 - 19 Jul 2021 16 Jul 2021 - 16 Jul 2021 19 Jul 2021 - 16 Jul 2021 19 Jul 2021 - 19 Jul 2021 14 Jul 2021 - 14 Jul 2021 19 Jul 2021 - 14 Jul 2021 22 Jul 2021 - 22 Jul 2021	KOSSAN	EMPLOYEES PROVIDENT FUND BOARD [SSH]	-62	224,298	8.79
21 Jul 2021 - 21 Jul 2021 19 Jul 2021 - 19 Jul 2021 16 Jul 2021 - 16 Jul 2021 19 Jul 2021 - 19 Jul 2021 19 Jul 2021 - 19 Jul 2021 14 Jul 2021 - 14 Jul 2021 19 Jul 2021 - 14 Jul 2021 22 Jul 2021 - 22 Jul 2021	KOSSAN	EMPLOYEES PROVIDENT FUND BOARD [SSH] MR PIONG TECK ONN [SSH]	-384	224,360 89,274	8.793 60.343
16 Jul 2021 - 16 Jul 2021 19 Jul 2021 - 19 Jul 2021 19 Jul 2021 - 19 Jul 2021 14 Jul 2021 - 14 Jul 2021 19 Jul 2021 - 14 Jul 2021 22 Jul 2021 - 22 Jul 2021	KOTRA	MR PIONG TECK ONN [DIR/CEO]		89,274	60.343
19 Jul 2021 - 19 Jul 2021 19 Jul 2021 - 19 Jul 2021 14 Jul 2021 - 14 Jul 2021 19 Jul 2021 - 14 Jul 2021 19 Jul 2021 - 19 Jul 2021 22 Jul 2021 - 22 Jul 2021	KPJ	EMPLOYEES PROVIDENT FUND BOARD [SSH]	-4,323	596,147	
19 Jul 2021 - 19 Jul 2021 14 Jul 2021 - 14 Jul 2021 19 Jul 2021 - 19 Jul 2021 22 Jul 2021 - 22 Jul 2021 22 Jul 2021 - 23 Jul 2021 22 Jul 2021 - 22 Jul 2021	KPJ	EMPLOYEES PROVIDENT FUND BOARD [SSH]	-3,000	600,561	
14 Jul 2021 - 14 Jul 2021 19 Jul 2021 - 19 Jul 2021 22 Jul 2021 - 22 Jul 2021 22 Jul 2021 - 23 Jul 2021 22 Jul 2021 - 22 Jul 2021	КРЈ	JOHOR CORPORATION [SSH] WAQAF AN-NUR CORPORATION BERHAD [SSH]	-117	1,963,675 308,356	
22 Jul 2021 - 22 Jul 2021 22 Jul 2021 - 23 Jul 2021 22 Jul 2021 - 22 Jul 2021	KPJ	EMPLOYEES PROVIDENT FUND BOARD [SSH]	-55	603,561	
22 Jul 2021 - 23 Jul 2021 22 Jul 2021 - 22 Jul 2021	KSSC	TSEN KET SHUNG @ KON SHUNG [DIR/CEO]	200	200	0.174
22 Jul 2021 - 22 Jul 2021 22 Jul 2021 - 22 Jul 2021	LATITUD	SAMARANG UCITS - SAMARANG ASIAN PROSPERITY [SSH]	-9	14,036	7.223
22 Jul 2021 - 22 Jul 2021 22 Jul 2021 - 22 Jul 2021 22 Jul 2021 - 22 Jul 2021	LAYHONG	DATO' YAP HOONG CHAI [DIR/CEO]	-50	226,244	34.264
22 Jul 2021 - 22 Jul 2021 22 Jul 2021 - 22 Jul 2021	LBICAP	DATIN LOW WEE CHIN [DIR/CEO] MR RAYMOND NG YEW FOONG [SSH]	-100	58,578 58,578	55.71 55.71
	LBICAP	DATO' NG CHIN HENG [SSH]	-100	58,578	55.71
22 Jul 2021 - 22 Jul 2021	LBICAP	DATIN LOW WEE CHIN [SSH]	-100	58,578	55.71
22 141 2021 22 141 2021	LBICAR	DATO' NG CHIN HENG [DIR/CEO]	-100	58,578	55.71
	LBICAP	MR RAYMOND NG YEW FOONG [DIR/CEO] MISS NG POOI MUN [SSH]	-100	58,578 57,578	55.71 54.76
	LBICAP	MISS NG POOI CHENG [SSH]	-100	57,328	54.52
22 Jul 2021 - 22 Jul 2021	LBICAP	MISS NG POOI YEE [SSH]	-100	57,328	54.52
	LBICAP	DATO' NG TIONG SENG [SSH]	-100	57,328	54.52
22 Jul 2021 - 22 Jul 2021 22 Jul 2021 - 22 Jul 2021	LBICAP	DATIN CHAN LAI HAR [SSH] DATO' NG CHIN HENG [DIR/CEO]	100	57,328 530	1.35
	LBICAP	MR RAYMOND NG YEW FOONG [DIR/CEO]	100	530	1.35
22 Jul 2021 - 22 Jul 2021	LBICAP	DATIN LOW WEE CHIN [DIR/CEO]	100	530	1.35
	LBICAP	DATO'NG CHIN HENG [DIR/CEO]	100	58,678	55.8
	LBICAP	DATO' NG CHIN HENG [SSH] MR RAYMOND NG YEW FOONG [SSH]	100	58,678 58,678	55.8 55.81
19 Jul 2021 - 19 Jul 2021	LBICAP	DATIN LOW WEE CHIN [SSH]	100	58,678	55.8
-	LBICAP	MR RAYMOND NG YEW FOONG [DIR/CEO]	100	57,678	55.81
	LBICAP	MISS NG POOI MUN [SSH] DATIN LOW WEE CHIN [DIR/CEO]	100	57,678 57,678	54.85 55.8
	LBICAP	MISS NG POOI YEE [SSH]	100	57,678	54.61
-	LBICAP	DATO' NG TIONG SENG [SSH]	100	57,428	54.62
19 Jul 2021 - 19 Jul 2021	LBICAP	MISS NG POOI CHENG [SSH]	100	57,428	54.61
19 Jul 2021 - 19 Jul 2021 16 Jul 2021 - 16 Jul 2021	LBICAP	DATIN CHAN LAI HAR [SSH] DATIN LOW WEE CHIN [DIR/CEO]	50	57,428 430	1.09
	LBICAP	DATO' NG CHIN HENG [DIR/CEO]	50	430	1.09
	LBICAP	MR RAYMOND NG YEW FOONG [DIR/CEO]	50	430	1.09
19 Jul 2021 - 21 Jul 2021	MALTON	TAN SRI LIM SIEW CHOON [SSH]	240	220,331	41.718
19 Jul 2021 - 21 Jul 2021 15 Jul 2021 - 16 Jul 2021	MALTON	TAN SRI LIM SIEW CHOON [DIR/CEO] TAN SRI LIM SIEW CHOON [DIR/CEO]	170	220,331	41.718
15 Jul 2021 - 16 Jul 2021	MALTON	TAN SRI LIM SIEW CHOON [DIR/CEO] TAN SRI LIM SIEW CHOON [SSH]	170	220,090	41.673
21 Jul 2021 - 21 Jul 2021	MANULFE	MANULIFE HOLDINGS (BERMUDA) LIMITED [SSH]	4,257	128,932	60.943
21 Jul 2021 - 21 Jul 2021	MANULFE	MANULIFE FINANCIAL CORPORATION [SSH]	4,257	128,932	60.943
21 Jul 2021 - 21 Jul 2021 21 Jul 2021 - 21 Jul 2021	MANULFE	MANULIFE CENTURY HOLDINGS (NETHERLANDS) B.V. [SSH] THE MANUFACTURERS LIFE INSURANCE COMPANY [SSH]	4,257 4,257	128,932 128,932	60.943
21 Jul 2021 - 21 Jul 2021 21 Jul 2021 - 21 Jul 2021	MANULFE	MANULIFE FINANCIAL ASIA LIMITED [SSH]	4,257	128,932	60.943
19 Jul 2021 - 19 Jul 2021	MAYBANK	EMPLOYEES PROVIDENT FUND BOARD [SSH]	-1,200	1,674,753	14.322
16 Jul 2021 - 16 Jul 2021	MAYBANK	EMPLOYEES PROVIDENT FUND BOARD [SSH]	-237	1,675,953	14.333
15 Jul 2021 - 15 Jul 2021 14 Jul 2021 - 14 Jul 2021	MAYBANK	EMPLOYEES PROVIDENT FUND BOARD [SSH] EMPLOYEES PROVIDENT FUND BOARD [SSH]	-1,716	1,676,191	14.335
14 Jul 2021 - 14 Jul 2021 16 Jul 2021 - 16 Jul 2021	MAYBANK	EMPLOYEES PROVIDENT FUND BOARD [SSH] EMPLOYEES PROVIDENT FUND BOARD [SSH]	-20 5	1,677,907 33,469	14.349 8.562
15 Jul 2021 - 15 Jul 2021	MBMR	EMPLOYEES PROVIDENT FUND BOARD [SSH]	40	33,464	8.561
14 Jul 2021 - 14 Jul 2021	MBMR	EMPLOYEES PROVIDENT FUND BOARD [SSH]	78	33,424	8.551
15 Jul 2021 - 15 Jul 2021	MBMR MBMR	DATO' LEE CHIN HWA [SSH]	39	41,378	8.614
15 Jul 2021 - 15 Jul 2021 22 Jul 2021 - 22 Jul 2021	MBMR MBMR MENANG	MR LEE MIN HUAT [DIR/CEO]	-300	18,734 5,340	3.896
22 Jul 2021 - 22 Jul 2021	MBMR MBMR	DATO' TIONG KWING HEE [DIR/CEO]			12.081



Notice Period is (18 Ju	ıly 2021 - 24 Jı	aly 2021)	Bought		
Effective Change Date	Stock Name	Buyer/ Seller Name [Classification]		No. of Sha Trade	
16 Jul 2021 - 16 Jul 2021	MERIDIAN	CDEDIT CHICCE COOLD AC ISSUE	Total	Total	% Held 5.821
15 Jul 2021 - 15 Jul 2021	MERIDIAN	CREDIT SUISSE GROUP AG [SSH] CREDIT SUISSE AG [SSH]	5,626 6,000	43,864 38,237	5.074
15 Jul 2021 - 15 Jul 2021	MERIDIAN	CREDIT SUISSE GROUP AG [SSH]	6,000	38,237	5.074
22 Jul 2021 - 22 Jul 2021	MFLOUR MFLOUR	TUN ARSHAD BIN AYUB [DIR/CEO]	100	73,593 73,593	7.22
22 Jul 2021 - 22 Jul 2021 22 Jul 2021 - 22 Jul 2021	MFLOUR	TUN ARSHAD BIN AYUB [SSH] TUN ARSHAD BIN AYUB [DIR/CEO]	-350	2,697	1.97
19 Jul 2021 - 21 Jul 2021	MGB	DATUK WIRA LIM HOCK GUAN JP [DIR/CEO]	36	280,902	55.995
19 Jul 2021 - 21 Jul 2021	MGB	DATUK WIRA LIM HOCK GUAN JP [SSH]	36	280,902	55.995
19 Jul 2021 - 21 Jul 2021 19 Jul 2021 - 21 Jul 2021	MGB MGB	TAN SRI DATO' SRI LIM HOCK SAN JP [DIR/CEO] TAN SRI DATO' SRI LIM HOCK SAN JP [SSH]	36	280,459 280,459	55.907 55.907
19 Jul 2021 - 21 Jul 2021	MGB	LBS BINA GROUP BERHAD [SSH]	36	279,382	55.692
19 Jul 2021 - 21 Jul 2021	MGB	GATERICH SDN. BHD. [SSH]	36	279,382	55.692
15 Jul 2021 - 16 Jul 2021 15 Jul 2021 - 16 Jul 2021	MGB MGB	DATUK WIRA LIM HOCK GUAN JP [SSH] DATUK WIRA LIM HOCK GUAN JP [DIR/CEO]	75 75	280,866 280,866	55.988 55.988
15 Jul 2021 - 16 Jul 2021	MGB	TAN SRI DATO' SRI LIM HOCK SAN JP [SSH]	75	280,422	55.9
15 Jul 2021 - 16 Jul 2021	MGB	TAN SRI DATO' SRI LIM HOCK SAN JP [DIR/CEO]	75	280,422	55.9
15 Jul 2021 - 16 Jul 2021 15 Jul 2021 - 16 Jul 2021	MGB	GATERICH SDN. BHD. [SSH] LBS BINA GROUP BERHAD [SSH]	75 75	279,346 279,346	55.685 55.685
21 Jul 2021 - 22 Jul 2021	MHCARE	MR TEE SIEW KAI [DIR/CEO]	650	4,269	2.077
15 Jul 2021 - 15 Jul 2021	MICROLN	OMESTI BERHAD [SSH]	110	130,062	53.68
15 Jul 2021 - 15 Jul 2021 16 Jul 2021 - 16 Jul 2021	MICROLN	OMESTI HOLDINGS BERHAD [SSH] MR LOW KHEK HENG @ LOW CHOON HUAT [SSH]	327	130,062	53.68 17.154
19 Jul 2021 - 19 Jul 2021	MISC	EMPLOYEES PROVIDENT FUND BOARD [SSH]	46	506,157	11.34
16 Jul 2021 - 16 Jul 2021	MISC	EMPLOYEES PROVIDENT FUND BOARD [SSH]	80	506,110	11.34
15 Jul 2021 - 15 Jul 2021	MISC	EMPLOYEES PROVIDENT FUND BOARD [SSH]	725	506,030	11.34
16 Jul 2021 - 16 Jul 2021 15 Jul 2021 - 19 Jul 2021	MUDA	KUMPULAN WANG PERSARAAN (DIPERBADANKAN) (KWAP) [SSH] DATO' LIM SOON HUAT [SSH]	1,365	72,776	5.11 23.857
15 Jul 2021 - 16 Jul 2021	MUDA	PRESTIGE ELEGANCE (M) SDN BHD [SSH]	911	67,933	22.269
15 Jul 2021 - 16 Jul 2021	MUDA	DATIN KHOO SAW SIM [SSH]	911	67,933	22.269
15 Jul 2021 - 16 Jul 2021 22 Jul 2021 - 22 Jul 2021	MUDA	ASIA FILE CORPORATION BHD [SSH] MR ANG KIM CHENG @ ANG TENG KOK [SSH]	911	67,933 17,703	22.27 31.377
22 Jul 2021 - 22 Jul 2021 22 Jul 2021 - 22 Jul 2021	мин	MR ANG KIM CHENG @ ANG TENG KOK [SSH] MR ANG KIM CHENG @ ANG TENG KOK [DIR/CEO]	-46 -46	17,703	31.377
22 Jul 2021 - 22 Jul 2021	MUH	MADAM CHEONG CHIEW YOON [SSH]	-46	17,677	31.332
22 Jul 2021 - 22 Jul 2021	MUH	MISS ANG AI WAY [SSH]	-25	16,200	28.713
22 Jul 2021 - 22 Jul 2021 22 Jul 2021 - 22 Jul 2021	MUH	MR ANG HWEI CHYN [SSH] MR ANG HWEI CHYN [DIR/CEO]	-25 -25	16,200 16,200	28.713
22 Jul 2021 - 22 Jul 2021	MUH	INTERASIA BLUECHIP SDN BHD [SSH]	-25	16,200	28.713
22 Jul 2021 - 22 Jul 2021	мин	MISS ANG AI WAY [DIR/CEO]	-25	16,200	28.713
16 Jul 2021 - 16 Jul 2021	NAIM	DATUK ABDUL HAMED BIN SEPAWI [SSH]	-11,000	106,061	21.181
16 Jul 2021 - 16 Jul 2021 16 Jul 2021 - 16 Jul 2021	NAIM	DATUK ABDUL HAMED BIN SEPAWI [DIR/CEO] TAPAK BERINGIN SDN. BHD. [SSH]	-11,000 -11,000	71,632	21.181 14.305
19 Jul 2021 - 19 Jul 2021	NESTLE	EMPLOYEES PROVIDENT FUND BOARD [SSH]	18	21,479	9.159
16 Jul 2021 - 16 Jul 2021	NESTLE	EMPLOYEES PROVIDENT FUND BOARD [SSH]	4	21,461	9.152
15 Jul 2021 - 15 Jul 2021	NESTLE	EMPLOYEES PROVIDENT FUND BOARD [SSH]	4	21,457	9.15
14 Jul 2021 - 14 Jul 2021 22 Jul 2021 - 22 Jul 2021	NESTLE NEXGRAM	EMPLOYEES PROVIDENT FUND BOARD [SSH] DATO' SRI RUSLI BIN AHMAD [DIR/CEO]	1,200	21,454 5,045	9.148 0.186
19 Jul 2021 - 19 Jul 2021	NEXGRAM	OZURA FIRSTLOGIX SDN BHD [SSH]	125,000	331,006	10.255
16 Jul 2021 - 16 Jul 2021	NEXGRAM	OZURA FIRSTLOGIX SDN BHD [SSH]	-12,577	206,006	6.683
15 Jul 2021 - 15 Jul 2021	NEXGRAM	OZURA FIRSTLOGIX SDN BHD [SSH]	-4,758	218,583	7.091
19 Jul 2021 - 19 Jul 2021 22 Jul 2021 - 22 Jul 2021	NEXGRAM NGGB	TUAN HAJI MAZRU BIN MAT YUSOF [DIR/CEO] LING SIEW LUAN (SSH)	18,500	69,400 43,048	2.138 6.187
14 Jul 2021 - 15 Jul 2021	NOTION	MR CHOO WING HONG [SSH]	-15,000	37,583	7.289
14 Jul 2021 - 15 Jul 2021	NOTION	MR CHOO WING HONG [DIR/CEO]	-15,000	37,583	7.289
14 Jul 2021 - 14 Jul 2021	NOTION-WC	MR CHOO WING HONG [DIR/CEO]	-1,589	264.242	50.005
21 Jul 2021 - 21 Jul 2021 21 Jul 2021 - 21 Jul 2021	ORIENT	DATUK LOH KIAN CHONG [DIR/CEO] DATUK LOH KIAN CHONG [SSH]	9	361,212 361,212	58.226 58.226
15 Jul 2021 - 15 Jul 2021	PADINI	EMPLOYEES PROVIDENT FUND BOARD [SSH]	5	37,758	5.739
15 Jul 2021 - 15 Jul 2021	PANSAR-WA	DATO' JAMES TAI CHEONG @ TAI CHIONG [DIR/CEO]	3	151,065	65.99
16 Jul 2021 - 16 Jul 2021	PARLO PASUKGB	MR WING KWONG @ CHAN WING KWONG [DIR/CEO] GP AUTOBAT SDN. BHD. [SSH]	249,720	10,031 249,720	2.3
15 Jul 2021 - 15 Jul 2021 15 Jul 2021 - 15 Jul 2021	PASUKGB	JOE HOLDING BERHAD (FORMERLY KNOWN AS GPA HOLDINGS BERHAD) [SSH]	249,720	249,720	21.58
15 Jul 2021 - 15 Jul 2021	PASUKGB	MR MAK SIEW WEI [DIR/CEO]	46,060	46,070	3.981
15 Jul 2021 - 15 Jul 2021	PASUKGB	MR MAK SIEW WEI [DIR/CEO]	26,868	26,868	4.643
15 Jul 2021 - 15 Jul 2021 15 Jul 2021 - 15 Jul 2021	PASUKGB PASUKGB	MR TEOH KIM HOOI [DIR/CEO] MR TEOH KIM HOOI [DIR/CEO]	3,600 2,100	3,900 2,100	0.337
19 Jul 2021 - 19 Jul 2021	PBBANK	EMPLOYEES PROVIDENT FUND BOARD [SSH]	-522	2,909,242	14.99
16 Jul 2021 - 16 Jul 2021	PBBANK	EMPLOYEES PROVIDENT FUND BOARD [SSH]	2,686	2,909,765	14.99
15 Jul 2021 - 15 Jul 2021	PBBANK	EMPLOYEES PROVIDENT FUND BOARD [SSH]	-357	2,907,079	14.98
14 Jul 2021 - 14 Jul 2021 19 Jul 2021 - 19 Jul 2021	PBBANK PCHEM	EMPLOYEES PROVIDENT FUND BOARD [SSH] EMPLOYEES PROVIDENT FUND BOARD ("EPF BOARD") [SSH]	-1,687	2,907,436 632,003	7.9
16 Jul 2021 - 16 Jul 2021	PCHEM	EMPLOYEES PROVIDENT FUND BOARD ("EPF BOARD") [SSH]	-42	633,690	7.921
15 Jul 2021 - 15 Jul 2021	PCHEM	EMPLOYEES PROVIDENT FUND BOARD ("EPF BOARD") [SSH]	361	633,732	7.922
14 Jul 2021 - 14 Jul 2021 19 Jul 2021 - 19 Jul 2021	PCHEM	EMPLOYEES PROVIDENT FUND BOARD ("EPF BOARD") [SSH] EMPLOYEES PROVIDENT FUND BOARD [SSH]	525 303	633,372 37,147	7.917 5.215
14 Jul 2021 - 14 Jul 2021	PENTA	EMPLOYEES PROVIDENT FUND BOARD [SSH] EMPLOYEES PROVIDENT FUND BOARD [SSH]	-184	36,845	5.215
22 Jul 2021 - 22 Jul 2021	PERTAMA	MR PAN DING [DIR/CEO]	-10,000	170,125	39.257
22 Jul 2021 - 22 Jul 2021	PERTAMA	MR PAN DING [SSH]	-10,000	170,125	39.257
22 Jul 2021 - 22 Jul 2021 16 Jul 2021 - 16 Jul 2021	PERTAMA PERTAMA	GIFTED INVESTMENTS LIMITED [SSH] DATO' ABDEL AZIZ @ ABDUL AZIZ BIN ABU BAKAR [SSH]	-10,000	170,125	39.257
14 Jul 2021 - 14 Jul 2021	PERTAMA	SABRI BIN AB RAHMAN [DIR/CEO]	-25,000	120,860	27.889
14 Jul 2021 - 14 Jul 2021	PERTAMA	SABRI BIN AB RAHMAN [DIR/CEO]	-25,000	120,860	27.889
30 Jun 2021 - 01 Jul 2021	PERTAMA	SIM TZE SHIONG [SSH]	17,598	47,600	10.984
29 Jun 2021 - 29 Jun 2021 19 Jul 2021 - 19 Jul 2021	PETGAS PETGAS	SIM TZE SHIONG [SSH] EMPLOYEES PROVIDENT FUND BOARD ("EPF BOARD") [SSH]	8,678 103	30,002 256,318	6.923 12.954
16 Jul 2021 - 16 Jul 2021	PETGAS	EMPLOYEES PROVIDENT FUND BOARD ("EPF BOARD") [SSH]	2	256,215	12.948
14 Jul 2021 - 14 Jul 2021	PETGAS	EMPLOYEES PROVIDENT FUND BOARD ("EPF BOARD") [SSH]	61	256,213	12.948
21 Jul 2021 - 21 Jul 2021	PIE	MR LOO HOOI BENG [DIR/CEO]	4	4	0.001
16 Jul 2021 - 16 Jul 2021 22 Jul 2021 - 22 Jul 2021	PINEAPP	DATO' LIM LOONG HENG [DIR/CEO] KUMPULAN WANG PERSARAAN (DIPERBADANKAN) ("KWAP") [SSH]	-122 -169	585 43,532	1.206 5.562
19 Jul 2021 - 19 Jul 2021	PPB	EMPLOYEES PROVIDENT FUND BOARD [SSH]	-128	173,227	12.177
16 Jul 2021 - 16 Jul 2021	PPB	EMPLOYEES PROVIDENT FUND BOARD [SSH]	18	173,355	12.186
15 Jul 2021 - 15 Jul 2021	PPB	EMPLOYEES PROVIDENT FUND BOARD [SSH]	21	173,337	12.185
14 Jul 2021 - 14 Jul 2021 21 Jul 2021 - 21 Jul 2021	PPB PRESTAR	EMPLOYEES PROVIDENT FUND BOARD [SSH] FINCIK SHAMSUDIN @ SAMAD RIN KASSIM [DIR/CFO]	9	173,316 330	12.183 0.154
15 Jul 2021 - 21 Jul 2021 15 Jul 2021 - 15 Jul 2021	PRESTAR	ENCIK SHAMSUDIN @ SAMAD BIN KASSIM [DIR/CEO] DATO' LUA CHOON HANN [DIR/CEO]	-253	33,035	0.154
15 Jul 2021 - 15 Jul 2021	PRG	DATO' LUA CHOON HANN [SSH]	-253	32,735	
19 Jul 2021 - 19 Jul 2021	PTRANS	DATO' SRI CHEONG KONG FITT [SSH]		193,573	30.497
19 Jul 2021 - 19 Jul 2021	PTRANS	DATO SRI CHEONG KONG FITT [DIR/CEO]		193,573	30.497
19 Jul 2021 - 19 Jul 2021	PTRANS	DATIN SRI LIM SOW KENG [SSH]		193,573	30.497

Notice Period is (18 Ju	Stock Name	Buyer/ Seller Name [Classification]	Bought / (Sold) ['000]	No. of Sha Trade	[000]
19 Jul 2021 - 19 Jul 2021	PTRANS	CBS LINK SDN BHD [SSH]	-6,150	Total 57,607	% Held
22 Jul 2021 - 22 Jul 2021	QL	MR CHEAH JUW TECK [DIR/CEO]	-,	6,430	0.264
19 Jul 2021 - 19 Jul 2021	QL	EMPLOYEES PROVIDENT FUND BOARD [SSH]	103	204,478	8.402
16 Jul 2021 - 16 Jul 2021 15 Jul 2021 - 15 Jul 2021	QL QL	EMPLOYEES PROVIDENT FUND BOARD [SSH] EMPLOYEES PROVIDENT FUND BOARD [SSH]	-319 -1,345	204,376	8.398 8.411
14 Jul 2021 - 14 Jul 2021	QL	EMPLOYEES PROVIDENT FUND BOARD [SSH]	-65	206,039	8.466
15 Jul 2021 - 15 Jul 2021	RANHILL	LEMBAGA TABUNG HAJI [SSH]			
21 Jul 2021 - 22 Jul 2021	REVENUE	DATUK NG CHEE SIONG [SSH]	-1,560	51,157	11.195
21 Jul 2021 - 22 Jul 2021	REVENUE	DATUK NG CHEE SIONG [DIR/CEO]	-1,560	51,157	11.195
21 Jul 2021 - 22 Jul 2021 19 Jul 2021 - 19 Jul 2021	REVENUE	DATUK NG CHEE SIONG [DIR/CEO] EMPLOYEES PROVIDENT FUND BOARD [SSH]	-2,000 334	1,686,163	4.943 41.446
16 Jul 2021 - 16 Jul 2021	RHBBANK	EMPLOYEES PROVIDENT FUND BOARD [SSH]	146	1,685,830	41.438
15 Jul 2021 - 15 Jul 2021	RHBBANK	EMPLOYEES PROVIDENT FUND BOARD [SSH]	-371	1,685,683	41.434
14 Jul 2021 - 14 Jul 2021	RHBBANK	EMPLOYEES PROVIDENT FUND BOARD [SSH]	-138	1,686,055	41.443
19 Jul 2021 - 21 Jul 2021 19 Jul 2021 - 21 Jul 2021	RL-WA	MR THIEN CHIET CHAI [DIR/CEO] DATO' WAN HASSAN BIN MOHD JAMIL [DIR/CEO]	499	14,707	20.642 19.498
15 Jul 2021 - 16 Jul 2021	RL-WA	MR THIEN CHIET CHAI [DIR/CEO]	540	14,208	19.941
15 Jul 2021 - 16 Jul 2021	RL-WA	DATO'WAN HASSAN BIN MOHD JAMIL [DIR/CEO]	540	13,393	18.797
19 Jul 2021 - 21 Jul 2021	SANICHI	CITA REALITI SDN BHD [SSH]	-600	94,029	6.702
15 Jul 2021 - 16 Jul 2021	SANICHI	CITA REALITI SDN BHD [SSH]	-1,234	94,629	6.744 9.165
21 Jul 2021 - 21 Jul 2021 21 Jul 2021 - 21 Jul 2021	SAUDEE	CREDIT SUISSE AG [SSH] CREDIT SUISSE GROUP AG [SSH]		65,436 65,436	9.165
19 Jul 2021 - 19 Jul 2021	SAUDEE	CREDIT SUISSE GROUP AG [SSH]	2,979	65,436	9.165
19 Jul 2021 - 19 Jul 2021	SAUDEE	CREDIT SUISSE AG [SSH]	2,979	65,436	9.165
16 Jul 2021 - 16 Jul 2021	SAUDEE	CREDIT SUISSE GROUP AG [SSH]	2,733	62,456	8.748
16 Jul 2021 - 16 Jul 2021 15 Jul 2021 - 15 Jul 2021	SAUDEE	CREDIT SUISSE AG [SSH] CREDIT SUISSE AG [SSH]	2,733 3,154	62,456 59,724	8.748 8.382
15 Jul 2021 - 15 Jul 2021 15 Jul 2021 - 15 Jul 2021	SAUDEE	CREDIT SUISSE AG [SSH] CREDIT SUISSE GROUP AG [SSH]	3,154	59,724	8.382
16 Jul 2021 - 16 Jul 2021	SCIB	ENCIK ROSLAND BIN OTHMAN [DIR/CEO]	-1,000	15,899	3.241
16 Jul 2021 - 16 Jul 2021	SCIB	DATU HAJI SOEDIRMAN BIN HAJI AINI [DIR/CEO]	-5	5	0.001
16 Jul 2021 - 16 Jul 2021	SCIB	DATU HAJI SOEDIRMAN BIN HAJI AINI [DIR/CEO]	-6		
19 Jul 2021 - 19 Jul 2021	SCOMNET	MR SHIUE JONG-ZONE A.K.A. JAMES SHIUE [DIR/CEO]	32,614	478,359	63.351
19 Jul 2021 - 19 Jul 2021 19 Jul 2021 - 19 Jul 2021	SCOMNET	MR SHIUE JYH-JEH @ JERRY [SSH] MR WU CHUNG-JUNG [SSH]	32,614	478,359 478,359	63.352 63.351
19 Jul 2021 - 19 Jul 2021	SCOMNET	MR WU CHUNG-JUNG [DIR/CEO]	32,614	478,359	63.351
19 Jul 2021 - 19 Jul 2021	SCOMNET	MR HSUEH CHIH-YU [SSH]	32,614	478,359	63.351
19 Jul 2021 - 19 Jul 2021	SCOMNET	MR HSUEH CHIH-YU [DIR/CEO]	32,614	478,359	63.351
19 Jul 2021 - 19 Jul 2021	SCOMNET	MADAM WU HUEI-CHUNG [SSH]	32,614	478,359	63.351
19 Jul 2021 - 19 Jul 2021 19 Jul 2021 - 19 Jul 2021	SCOMNET	MADAM WU HUEI-CHUNG [DIR/CEO] MR SHIUE JONG-ZONE A.K.A. JAMES SHIUE [SSH]	32,614 32,614	478,359 478,359	63.351
21 Jul 2021 - 21 Jul 2021	SCOPE	MR LIM EE TATT [SSH]	6,619	102,932	8.922
21 Jul 2021 - 21 Jul 2021	SCOPE	MR LIM EE TATT [DIR/CEO]	6,619	102,932	8.922
21 Jul 2021 - 21 Jul 2021	SCOPE	MISS LIM SAW KHIM [SSH]	5,113	98,413	8.53
21 Jul 2021 - 21 Jul 2021	SCOPE	MR LIM EE KEONG [SSH]	5,113	98,413	8.53
21 Jul 2021 - 21 Jul 2021	SCOPE	DATO' LIM CHEE WAH [SSH] WAH LEN ENTERPRISE SDN BHD (SSH)	5,113	98,413	8.53
21 Jul 2021 - 21 Jul 2021 21 Jul 2021 - 21 Jul 2021	SCOPE	MR LEE MIN HUAT [DIR/CEO]	5,113 30,887	98,413 92,099	8.53 7.983
21 Jul 2021 - 21 Jul 2021	SCOPE	MR LEE MIN HUAT [SSH]	30,887	92,099	7.983
21 Jul 2021 - 21 Jul 2021	SCOPE	INVENTEC APPLIANCES CORP. [SSH]	52,444	84,444	7.32
21 Jul 2021 - 21 Jul 2021	SCOPE	MR LIM CHIOW HOO [DIR/CEO]	3,399	68,113	5.904
21 Jul 2021 - 21 Jul 2021	SCOPE	MR LIM CHIOW HOO [SSH]	3,399	68,113	5.904
21 Jul 2021 - 21 Jul 2021 23 Jul 2021 - 23 Jul 2021	SCOPE SERSOL	MR TAN POH HENG [DIR/CEO] TOH HONG CHYE [SSH]	-5,000	525 45,334	0.046 21.051
23 Jul 2021 - 23 Jul 2021	SERSOL	TOH HONG CHYE [DIR/CEO]	-5,000	45,334	21.051
21 Jul 2021 - 21 Jul 2021	SERSOL	TAN FIE JEN [DIR/CEO]	-2,000	200	0.093
19 Jul 2021 - 19 Jul 2021	SHANG	ABRDN PLC (FORMERLY KNOWN AS STANDARD LIFE ABERDEEN PLC) [SSH]	-13	36,746	8.351
19 Jul 2021 - 19 Jul 2021 15 Jul 2021 - 15 Jul 2021	SHANG	ABERDEEN ASSET MANAGEMENT PLC [SSH] ABERDEEN ASSET MANAGEMENT PLC [SSH]	-13	36,746 36,758	8.351 8.354
15 Jul 2021 - 15 Jul 2021	SHANG	ABRDN PLC (FORMERLY KNOWN AS STANDARD LIFE ABERDEEN PLC) [SSH]	-20	36,758	8.354
15 Jul 2021 - 15 Jul 2021	SHANG	ABERDEEN STANDARD INVESTMENTS (ASIA) LIMITED [SSH]	-12	29,146	6.624
16 Jul 2021 - 16 Jul 2021	SIME	EMPLOYEES PROVIDENT FUND BOARD [SSH]	50	646,205	9.5
16 Jul 2021 - 16 Jul 2021	SIME	KUMPULAN WANG PERSARAAN (DIPERBADANKAN) [SSH]	500	470,387	6.914
14 Jul 2021 - 14 Jul 2021 19 Jul 2021 - 19 Jul 2021	SIME	EMPLOYEES PROVIDENT FUND BOARD [SSH] KUMPULAN WANG PERSARAAN (DIPERBADANKAN) [SSH]	-206	646,155 449,251	9.499 6.496
16 Jul 2021 - 16 Jul 2021	SIMEPLT	KUMPULAN WANG PERSARAAN (DIPERBADANKAN) [SSH]	-500	449,457	6.499
19 Jul 2021 - 21 Jul 2021	SLVEST	MR CHIAU HAW CHOON [DIR/CEO]	5,519	172,481	27.207
19 Jul 2021 - 21 Jul 2021	SLVEST	MR CHIAU HAW CHOON [SSH]	5,519	172,481	27.207
19 Jul 2021 - 21 Jul 2021	SLVEST	CHIN HIN GROUP BERHAD [SSH]	5,519	164,981	26.024
19 Jul 2021 - 21 Jul 2021 19 Jul 2021 - 21 Jul 2021	SLVEST	DATIN SERI WONG MEE LENG [SSH] DATUK SERI CHIAU BENG TEIK JP [SSH]	5,519	164,981 164,981	26.024 26.024
19 Jul 2021 - 21 Jul 2021	SLVEST	PP CHIN HIN REALTY SDN. BHD. [SSH]	5,519	164,981	26.024
19 Jul 2021 - 21 Jul 2021	SLVEST	DIVINE INVENTIONS SDN. BHD. [SSH]	5,519	164,981	26.024
19 Jul 2021 - 19 Jul 2021	SMETRIC	MR YONG KIM FUI [DIR/CEO]	-2,439	6,886	1.285
21 Jul 2021 - 21 Jul 2021 21 Jul 2021 - 21 Jul 2021	SMILE	DATO DR. WONG RUEN YUAN [SSH]	200	128,873	51.466
21 Jul 2021 - 21 Jul 2021 21 Jul 2021 - 21 Jul 2021	SMILE	DATO DR. WONG RUEN YUAN [DIR/CEO] DATIN WONG CHIEN YUE [DIR/CEO]	200	128,873 128,528	51.466
21 Jul 2021 - 21 Jul 2021	SMILE	DATIN WONG CHIEN YUE [SSH]	200	128,528	51.327
21 Jul 2021 - 21 Jul 2021	SMILE	SMILE-LINK RESOURCES (M) SDN BHD [SSH]	200	111,691	44.604
16 Jul 2021 - 16 Jul 2021	SMILE	DATO DR. WONG RUEN YUAN [DIR/CEO]	100	128,673	51.386
16 Jul 2021 - 16 Jul 2021	SMILE	DATO DR. WONG RUEN YUAN [SSH]	100	128,673	51.38
16 Jul 2021 - 16 Jul 2021 16 Jul 2021 - 16 Jul 2021	SMILE	DATIN WONG CHIEN YUE [DIR/CEO] DATIN WONG CHIEN YUE [SSH]	100	128,328	51.248
16 Jul 2021 - 16 Jul 2021	SMILE	SMILE LINK RESOURCES (M) SDN. BHD. [SSH]	100	111,491	44.524
16 Jul 2021 - 16 Jul 2021	SNC	DATIN' SRI CHU KIM GUEK [SSH]	-4,350	27,829	26.977
16 Jul 2021 - 16 Jul 2021	SNC	EDWARD SOW YUEN SENG [DIR/CEO]	-4,350	27,829	26.977
16 Jul 2021 - 16 Jul 2021	SNC	DATO' SRI (DR) SOW CHIN CHUAN [SSH]	-4,350	27,829	26.977
16 Jul 2021 - 16 Jul 2021	SNC	EMILY SOW MEI CHET [SSH] DATIN' SRI CHU KIM GUEK [DIR/CEO]	-4,350 -4,350	27,829 27,829	26.977
16 Jul 2021 - 16 Jul 2021		DATO' SRI (DR) SOW CHIN CHUAN [DIR/CEO]	-4,350	27,829	26.97
16 Jul 2021 - 16 Jul 2021 16 Jul 2021 - 16 Jul 2021	SNC		-4,350	27,829	26.97
16 Jul 2021 - 16 Jul 2021 16 Jul 2021 - 16 Jul 2021 16 Jul 2021 - 16 Jul 2021	SNC	EMILY SOW MEI CHET [DIR/CEO]	-4,550		
16 Jul 2021 - 16 Jul 2021 16 Jul 2021 - 16 Jul 2021		EMILY SOW MEI CHET [DIR/CEO] EDWARD SOW YUEN SENG [SSH]	-4,350	27,829	26.97
16 Jul 2021 - 16 Jul 2021 16 Jul 2021 - 16 Jul 2021 16 Jul 2021 - 16 Jul 2021 23 Jul 2021 - 23 Jul 2021	SNC SNC SNTORIA	EDWARD SOW YUEN SENG [SSH] DATO GAN KIM LEONG [DIR/CEO]	-4,350 10	299,553	53.714
16 Jul 2021 - 16 Jul 2021 16 Jul 2021 - 16 Jul 2021 16 Jul 2021 - 16 Jul 2021 23 Jul 2021 - 23 Jul 2021 23 Jul 2021 - 23 Jul 2021	SNC SNC SNTORIA SNTORIA	EDWARD SOW YUEN SENG [SSH] DATO GAN KIM LEONG [DIR/CEO] DATO GAN KIM LEONG [SSH]	-4,350 10 10	299,553 299,553	53.714
16 Jul 2021 - 16 Jul 2021 16 Jul 2021 - 16 Jul 2021 16 Jul 2021 - 16 Jul 2021 23 Jul 2021 - 23 Jul 2021 23 Jul 2021 - 23 Jul 2021 21 Jul 2021 - 21 Jul 2021	SNC SNC SNTORIA SNTORIA	EDWARD SOW YUEN SENG [SSH] DATO GAN KIM LEONG [DIR/CEO] DATO GAN KIM LEONG [SSH] DATO GAN KIM LEONG [DIR/CEO]	-4,350 10 10 3	299,553 299,553 299,543	53.714 53.714 53.714
16 Jul 2021 - 16 Jul 2021 16 Jul 2021 - 16 Jul 2021 16 Jul 2021 - 16 Jul 2021 23 Jul 2021 - 23 Jul 2021 23 Jul 2021 - 23 Jul 2021 21 Jul 2021 - 21 Jul 2021 21 Jul 2021 - 21 Jul 2021	SNC SNC SNTORIA SNTORIA SNTORIA SNTORIA	EDWARD SOW YUEN SENG [SSH] DATO GAN KIM LEONG [DIR/CEO] DATO GAN KIM LEONG [SSH] DATO GAN KIM LEONG [DIR/CEO] DATO GAN KIM LEONG [SSH]	-4,350 10 10 3 3	299,553 299,553 299,543 299,543	53.714 53.714 53.712 53.712
16 Jul 2021 - 16 Jul 2021 16 Jul 2021 - 16 Jul 2021 16 Jul 2021 - 16 Jul 2021 23 Jul 2021 - 23 Jul 2021 23 Jul 2021 - 23 Jul 2021 21 Jul 2021 - 21 Jul 2021	SNC SNC SNTORIA SNTORIA	EDWARD SOW YUEN SENG [SSH] DATO GAN KIM LEONG [DIR/CEO] DATO GAN KIM LEONG [SSH] DATO GAN KIM LEONG [DIR/CEO]	-4,350 10 10 3	299,553 299,553 299,543	53.714 53.714 53.712 53.712 0.296
16 Jul 2021 - 16 Jul 2021 16 Jul 2021 - 16 Jul 2021 16 Jul 2021 - 16 Jul 2021 23 Jul 2021 - 23 Jul 2021 23 Jul 2021 - 23 Jul 2021 21 Jul 2021 - 21 Jul 2021 21 Jul 2021 - 21 Jul 2021 23 Jul 2021 - 21 Jul 2021	SNC SNC SNTORIA SNTORIA SNTORIA SNTORIA SNTORIA SOLUTN	EDWARD SOW YUEN SENG [SSH] DATO GAN KIM LEONG [DIR/CEO] DATO GAN KIM LEONG [SSH] DATO GAN KIM LEONG [DIR/CEO] DATO GAN KIM LEONG [SSH] ENCIK MOHD SHAHRIN BIN SAPARIN [DIR/CEO]	-4,350 10 10 3 3 -25	299,553 299,553 299,543 299,543 1,304	53.714 53.714 53.712



Notice Period is (18 July 2021 - 24 July 2021)						
			Bought / (Sold)	No. of Sha		
Effective Change Date	Stock Name	Buyer/ Seller Name [Classification]		Trade		
24 14 2024 22 14 2024	CODITION	DADE LTD (SCLI)	Total	Total	% Held	
21 Jul 2021 - 22 Jul 2021	SPRITZER SPRITZER	DAPE LTD. [SSH] MR YONG MING CHONG [SSH]	403	92,877	44.234	
21 Jul 2021 - 22 Jul 2021 21 Jul 2021 - 22 Jul 2021	SPRITZER	DYMON ASIA CAPITAL LTD. [SSH]	403	92,877 92,877	44.234	
21 Jul 2021 - 22 Jul 2021 21 Jul 2021 - 22 Jul 2021	SPRITZER	MR TAN KENG SOON [SSH]	403	92,877	44.234	
21 Jul 2021 - 22 Jul 2021 21 Jul 2021 - 22 Jul 2021	SPRITZER	YEE LEE ORGANIZATION BHD. [SSH]	403	88,302	42.055	
21 Jul 2021 - 22 Jul 2021	SPRITZER	YOUNG WEI HOLDINGS SDN. BHD. [SSH]	403	88,302	42.055	
21 Jul 2021 - 22 Jul 2021	SPRITZER	YELETA HOLDINGS SDN. BHD. [SSH]	403	88,302	42.055	
21 Jul 2021 - 22 Jul 2021	SPRITZER	UNIYELEE SDN. BHD. [SSH]	403	88,302	42.055	
21 Jul 2021 - 22 Jul 2021	SPRITZER	UNIKAMPAR CREDIT AND LEASING SDN. BHD. [SSH]	403	88,302	42.055	
21 Jul 2021 - 22 Jul 2021	SPRITZER	YEE LEE CORPORATION BHD. [SSH]	403	65,490	31.19	
21 Jul 2021 - 22 Jul 2021	SPRITZER	DYMON ASIA PRIVATE EQUITY (S.E. ASIA) II LTD [SSH]	403	65,490	31.19	
21 Jul 2021 - 22 Jul 2021	SPRITZER	DIAMOND GP HOLDINGS II LTD. [SSH]	403	65,490	31.19	
21 Jul 2021 - 22 Jul 2021	SPRITZER	LAYAR TENANG LTD. [SSH]	403	65,490	31.19	
21 Jul 2021 - 22 Jul 2021	SPRITZER	LANGIT MAKMUR SDN. BHD. [SSH]	403	65,490	31.19	
16 Jul 2021 - 19 Jul 2021	SPRITZER	DATO' LIM A HENG @ LIM KOK CHEONG [DIR/CEO]	16	104,056	49.558	
16 Jul 2021 - 19 Jul 2021	SPRITZER	DATIN CHUA SHOK TIM @ CHUA SIOK HOON [SSH]	16	104,056	49.558	
16 Jul 2021 - 19 Jul 2021	SPRITZER	DATO' LIM A HENG @ LIM KOK CHEONG DPMP JSM JP [SSH]	16	104,056	49.558	
16 Jul 2021 - 19 Jul 2021	SPRITZER	MR TAN KENG SOON [SSH]	16	92,475	44.042	
16 Jul 2021 - 19 Jul 2021	SPRITZER	MR YONG MING CHONG [SSH]	16	92,475	44.042	
16 Jul 2021 - 19 Jul 2021	SPRITZER	DYMON ASIA CAPITAL LTD. [SSH]	16	92,475	44.042	
16 Jul 2021 - 19 Jul 2021	SPRITZER	DAPE LTD. [SSH]	16	92,475	44.042	
16 Jul 2021 - 19 Jul 2021	SPRITZER	YEE LEE ORGANIZATION BHD. [SSH]	16	87,899	41.863	
16 Jul 2021 - 19 Jul 2021	SPRITZER	YOUNG WEI HOLDINGS SDN. BHD. [SSH]	16	87,899	41.863	
16 Jul 2021 - 19 Jul 2021	SPRITZER	YELETA HOLDINGS SDN. BHD. [SSH]	16	87,899	41.863	
16 Jul 2021 - 19 Jul 2021	SPRITZER	UNIYELEE SDN. BHD. [SSH]	16	87,899	41.863	
16 Jul 2021 - 19 Jul 2021	SPRITZER	UNIKAMPAR CREDIT AND LEASING SDN. BHD. [SSH]	16	87,899	41.863	
16 Jul 2021 - 19 Jul 2021	SPRITZER	YEE LEE CORPORATION BHD. [SSH]	16	65,087	30.999	
16 Jul 2021 - 19 Jul 2021	SPRITZER	DYMON ASIA PRIVATE EQUITY (S.E. ASIA) II LTD [SSH]	16	65,087	30.999	
16 Jul 2021 - 19 Jul 2021	SPRITZER	DIAMOND GP HOLDINGS II LTD. [SSH]	16	65,087	30.999	
16 Jul 2021 - 19 Jul 2021	SPRITZER	LAYAR TENANG LTD. [SSH]	16	65,087	30.999	
16 Jul 2021 - 19 Jul 2021	SPRITZER	LANGIT MAKMUR SDN. BHD. [SSH]	16	65,087	30.999	
21 Jul 2021 - 21 Jul 2021	SPSETIA	AMANAHRAYA TRUSTEES BERHAD - AMANAH SAHAM BUMIPUTERA [SSH]	-1,966	1,042,836	25.635	
19 Jul 2021 - 19 Jul 2021	SPSETIA	EMPLOYEES PROVIDENT FUND BOARD [SSH]	96	233,491	5.74	
21 Jul 2021 - 21 Jul 2021	SPSETIA	KUMPULAN WANG PERSARAAN (DIPERBADANKAN) [SSH]	330	419,287	10.307	
19 Jul 2021 - 19 Jul 2021	SPSETIA	AMANAHRAYA TRUSTEES BERHAD - AMANAH SAHAM BUMIPUTERA [SSH]	-800	1,044,802	25.684	
19 Jul 2021 - 19 Jul 2021 16 Jul 2021 - 16 Jul 2021	SPSETIA SPSETIA	KUMPULAN WANG PERSARAAN (DIPERBADANKAN) [SSH]	522 -1,329	418,957 1,045,602	10.299 25.703	
15 Jul 2021 - 15 Jul 2021	SPSETIA	AMANAHRAYA TRUSTEES BERHAD - AMANAH SAHAM BUMIPUTERA [SSH] AMANAHRAYA TRUSTEES BERHAD - AMANAH SAHAM BUMIPUTERA [SSH]	-1,332	1,046,931	25.736	
16 Jul 2021 - 16 Jul 2021	STRAITS	DATO' SRI HO KAM CHOY [SSH]	950	130,152	16.669	
16 Jul 2021 - 16 Jul 2021	STRAITS	DATO' SRI HO KAM CHOY [DIR/CEO]	950	130,152	16.669	
15 Jul 2021 - 15 Jul 2021	SUCCESS	ABIGAIL P. JOHNSON [SSH]	8	17,580	7.684	
15 Jul 2021 - 15 Jul 2021	SUCCESS	FMR LLC [SSH]	8	17,580	7.684	
16 Jul 2021 - 16 Jul 2021	SUNCON	EMPLOYEES PROVIDENT FUND BOARD [SSH]	2,514	119,063	9.234	
19 Jul 2021 - 19 Jul 2021	SUNWAY	EMPLOYEES PROVIDENT FUND BOARD [SSH]	-107	420,704	8.61	
16 Jul 2021 - 16 Jul 2021	SUNWAY	EMPLOYEES PROVIDENT FUND BOARD [SSH]	-515	420,811	8.61	
15 Jul 2021 - 15 Jul 2021	SUNWAY	EMPLOYEES PROVIDENT FUND BOARD [SSH]	-500	421,326	8.62	
14 Jul 2021 - 14 Jul 2021	SUNWAY	EMPLOYEES PROVIDENT FUND BOARD [SSH]	-750	421,826	8.63	
19 Jul 2021 - 19 Jul 2021	SWKPLNT	URUSHARTA JAMAAH SDN. BHD. [SSH]	-230	18,165	6.51	
21 Jul 2021 - 22 Jul 2021	SYMLIFE	MR LOI CHEE FONG [DIR/CEO]	4,300	19,400	2.973	
16 Jul 2021 - 16 Jul 2021	SYMLIFE	MR LOI CHEE FONG [DIR/CEO]	2,200	15,100	2.314	
22 Jul 2021 - 22 Jul 2021	SYSCORP	MR LING CHIONG SIENG [SSH]	-200	666,843	55.57	
16 Jul 2021 - 16 Jul 2021	SYSCORP	MR LING CHIONG SIENG [SSH]	-280	667,043	55.587	
19 Jul 2021 - 19 Jul 2021	TAANN	EMPLOYEES PROVIDENT FUND BOARD [SSH]	-51	31,136	7.068	
15 Jul 2021 - 15 Jul 2021	TAKAFUL	EMPLOYEES PROVIDENT FUND BOARD [SSH]	25	44,384	5.311	
14 Jul 2021 - 14 Jul 2021	TAKAFUL	EMPLOYEES PROVIDENT FUND BOARD [SSH]	114	44,358	5.308	
19 Jul 2021 - 19 Jul 2021	TAMBUN	MR TEH KIAK SENG [SSH]	22	196,578		
19 Jul 2021 - 19 Jul 2021	TAMBUN	MR TEH KIAK SENG [DIR/CEO]	22	196,578	45.22	
16 Jul 2021 - 16 Jul 2021	TAMBUN	MR TEH KIAK SENG [SSH]	19	196,556		
16 Jul 2021 - 16 Jul 2021	TAMBUN	MR TEH KIAK SENG [DIR/CEO]	19	196,556	45.22	
19 Jul 2021 - 19 Jul 2021	TANCO	MR ANDREW TAN JUN SUAN [SSH]	16,000	871,634	55.926	
19 Jul 2021 - 19 Jul 2021	TANCO	MR ANDREW TAN JUN SUAN [DIR/CEO]	16,000	871,634	55.926	
19 Jul 2021 - 21 Jul 2021	TCHONG	DATO' (DR) KHOR SWEE WAH @ KOH BEE LENG [DIR/CEO]	25	322,590	49.465	
19 Jul 2021 - 21 Jul 2021	TCHONG	DATO' TAN HENG CHEW [DIR/CEO]	25	322,590	49.465	
19 Jul 2021 - 21 Jul 2021	TCHONG	DATO' TAN HENG CHEW [SSH]	25	308,030	47.232	
15 Jul 2021 - 16 Jul 2021	TCHONG	DATO' (DR) KHOR SWEE WAH @ KOH BEE LENG [DIR/CEO]	70	322,565	49.461	
15 Jul 2021 - 16 Jul 2021	TCHONG	DATO' TAN HENG CHEW [DIR/CEO]	70	322,565	49.461	
15 Jul 2021 - 16 Jul 2021	TCHONG	DATO' TAN HENG CHEW [SSH]	70	308,005	47.228	
16 Jul 2021 - 16 Jul 2021	TCS	MR OOI GUAN HOE [DIR/CEO]	50	650	0.181	
19 Jul 2021 - 19 Jul 2021	TENAGA	EMPLOYEES PROVIDENT FUND BOARD [SSH]	-98	1,015,599	17.74	
16 Jul 2021 - 16 Jul 2021	TENAGA	EMPLOYEES PROVIDENT FUND BOARD [SSH]	-211	1,015,697	17.74	
15 Jul 2021 - 15 Jul 2021	TENAGA	EMPLOYEES PROVIDENT FUND BOARD [SSH]	-366	1,015,908	17.74	
14 Jul 2021 - 14 Jul 2021	TENAGA	EMPLOYEES PROVIDENT FUND BOARD [SSH]	-247	1,016,274	17.75	
22 Jul 2021 - 22 Jul 2021	TIMECOM	KUMPULAN WANG PERSARAAN (DIPERBADANKAN) ("KWAP") [SSH]	190	31,202	5.16	
19 Jul 2021 - 19 Jul 2021	TIMECOM	EMPLOYEES PROVIDENT FUND BOARD [SSH]	-15	67,136	11.102	
16 Jul 2021 - 16 Jul 2021	TIMECOM	EMPLOYEES PROVIDENT FUND BOARD [SSH]	-400	67,151	11.105	
15 Jul 2021 - 15 Jul 2021	TIMECOM	EMPLOYEES PROVIDENT FUND BOARD [SSH]	879	67,551	11.171	
16 Jul 2021 - 16 Jul 2021	TIMECOM	KUMPULAN WANG PERSARAAN (DIPERBADANKAN) ("KWAP") [SSH]	-252	31,012	5.129	

Notice Period is (18 July 2021 - 24 July 2021)

Notice Period is (18 Ju	ıly 2021 - 24 Ju	ıly 2021)	Bought		
Effective Change Date	Stock Name	Buyer/ Seller Name [Classification]		No. of Shares After Trade ['000]	
Effective change bate	Stock Hume	buyer/ series (dunic [classification]	['000] Total	Total	% Held
14 Jul 2021 - 14 Jul 2021	TIMECOM	EMPLOYEES PROVIDENT FUND BOARD [SSH]	-44	66,672	11.025
15 Jul 2021 - 15 Jul 2021	TITIJYA-PA	MR LIM POH YIT [DIR/CEO]	-132,000	159,463	22.211
15 Jul 2021 - 15 Jul 2021	TITIJYA-PA	MISS LIM PUAY FUNG [DIR/CEO]	-132,000	159,463	22.211
22 Jul 2021 - 22 Jul 2021	TM	KUMPULAN WANG PERSARAAN (DIPERBADANKAN) [SSH]	469	374,329	9.919
19 Jul 2021 - 19 Jul 2021	ТМ	EMPLOYEE PROVIDENT FUND BOARD (EPF BOARD) [SSH]	80	658,464	17.449
21 Jul 2021 - 21 Jul 2021	TM	KUMPULAN WANG PERSARAAN (DIPERBADANKAN) [SSH]	511	373,859	9.907
19 Jul 2021 - 19 Jul 2021	TM	KUMPULAN WANG PERSARAAN (DIPERBADANKAN) [SSH]	523	373,348	9.894
15 Jul 2021 - 15 Jul 2021	TM	EMPLOYEE PROVIDENT FUND BOARD (EPF BOARD) [SSH]	165	658,385	17.447
16 Jul 2021 - 16 Jul 2021	TM	KUMPULAN WANG PERSARAAN (DIPERBADANKAN) [SSH]	369	372,825	9.88
14 Jul 2021 - 14 Jul 2021	TM	EMPLOYEE PROVIDENT FUND BOARD (EPF BOARD) [SSH]	-1,216	658,220	17.442
21 Jul 2021 - 21 Jul 2021	TNLOGIS	MR CHEN KUOK CHIN [DIR/CEO]	-45	1,551	0.302
15 Jul 2021 - 15 Jul 2021	TOPGLOV	EMPLOYEES PROVIDENT FUND BOARD [SSH]	-106	501,108	6.26
23 Jul 2021 - 23 Jul 2021	TSH	KELVIN TAN AIK PEN [DIR/CEO]	1,000	232,499	16.846
22 Jul 2021 - 22 Jul 2021	TSH	KELVIN TAN AIK PEN [SSH]	1,000	231,499	16.773
22 Jul 2021 - 22 Jul 2021	TSH	KELVIN TAN AIK PEN [DIR/CEO]	1,000	231,499	16.773
21 Jul 2021 - 21 Jul 2021	TSH	KELVIN TAN AIK PEN [SSH]	800	230,499	16.701
21 Jul 2021 - 21 Jul 2021	TSH	KELVIN TAN AIK PEN [DIR/CEO]	800	230,499	16.701
19 Jul 2021 - 19 Jul 2021	TSH	KELVIN TAN AIK PEN [SSH] KELVIN TAN AIK PEN [DIR/CEO]	800	229,699	16.643 16.643
19 Jul 2021 - 19 Jul 2021 16 Jul 2021 - 16 Jul 2021	TSH	KELVIN TAN AIK PEN [DIR/CEO] KELVIN TAN AIK PEN [SSH]	1,000	229,699	16.585
16 Jul 2021 - 16 Jul 2021	UNIMECH	MADAM LIM MEE HWA [SSH]	142	7,947	5.381
16 Jul 2021 - 16 Jul 2021	UNIMECH	MR YEO SENG CHONG [SSH]	142	7,947	5.38
19 Jul 2021 - 19 Jul 2021	UNISEM	MR JOHN CHIA SIN TET [SSH]	-2,688	49,549	5.30
19 Jul 2021 - 19 Jul 2021	UNISEM	MR JOHN CHIA SIN TET [DIR/CEO]	-2,688	49,549	
19 Jul 2021 - 19 Jul 2021	UOADEV	EMPLOYEES PROVIDENT FUND BOARD ("EPF BOARD") [SSH]	160	217,308	10.232
16 Jul 2021 - 16 Jul 2021	UOADEV	EMPLOYEES PROVIDENT FUND BOARD ("EPF BOARD") [SSH] EMPLOYEES PROVIDENT FUND BOARD ("EPF BOARD") [SSH]	109	217,308	10.232
15 Jul 2021 - 15 Jul 2021	UOADEV	EMPLOYEES PROVIDENT FUND BOARD ("EPF BOARD") [SSH]	500	217,039	10.22
14 Jul 2021 - 14 Jul 2021	UOADEV	EMPLOYEES PROVIDENT FUND BOARD ("EPF BOARD") [SSH]	118	216,539	10.196
13 Jul 2021 - 13 Jul 2021	UOADEV	EMPLOYEES PROVIDENT FUND BOARD ("EPF BOARD") [SSH]	2	216,421	10.19
19 Jul 2021 - 19 Jul 2021	UTDPLT	EMPLOYEES PROVIDENT FUND BOARD [SSH]	-24	54,686	13.184
16 Jul 2021 - 16 Jul 2021	UTDPLT	EMPLOYEES PROVIDENT FUND BOARD [SSH]	-12	54,710	13.19
15 Jul 2021 - 15 Jul 2021	UTDPLT	EMPLOYEES PROVIDENT FUND BOARD [SSH]	-0.1	54,722	13.193
22 Jul 2021 - 23 Jul 2021	VS	MR BEH CHERN WEI [DIR/CEO]	-440	136,049	3.572
22 Jul 2021 - 23 Jul 2021	VS	MR BEH CHERN WEI [DIR/CEO]	1,350	29,978	3.935
22 Jul 2021 - 22 Jul 2021	VS	DATO' CHANG LIK SEAN [DIR/CEO]	-200		
21 Jul 2021 - 21 Jul 2021	VS	KUMPULAN WANG PERSARAAN [SSH]	98	338,723	8.892
21 Jul 2021 - 21 Jul 2021	VS	MR CHONG CHIN SIONG [DIR/CEO]	-200	900	0.024
19 Jul 2021 - 19 Jul 2021	VS	KUMPULAN WANG PERSARAAN [SSH]	165	338,625	8.89
19 Jul 2021 - 21 Jul 2021	VS	DATO' CHANG LIK SEAN [DIR/CEO]	-200	200	0.026
16 Jul 2021 - 16 Jul 2021	VS	KUMPULAN WANG PERSARAAN [SSH]	-724	338,459	8.889
19 Jul 2021 - 19 Jul 2021	WARISAN	DATO' TAN HENG CHEW [DIR/CEO]	30	35,245	54.14
19 Jul 2021 - 19 Jul 2021	WARISAN	DATO' TAN HENG CHEW [SSH]	30	32,250	49.539
19 Jul 2021 - 19 Jul 2021	WCEHB	DATUK SERI PANG TEE NAM [SSH]	56,049	282,733	11.645
19 Jul 2021 - 19 Jul 2021	WCEHB	TAN SRI PANG TEE CHEW [SSH]	56,049	280,280	11.544
19 Jul 2021 - 19 Jul 2021	WCEHB	UNITED FRONTIERS HOLDINGS LIMITED [SSH]	56,049	280,245	11.543
22 Jul 2021 - 22 Jul 2021	WCT	TAN SRI LIM SIEW CHOON [SSH]	3,588	362,363	25.57
22 Jul 2021 - 22 Jul 2021	WCT	TAN SRI LIM SIEW CHOON [DIR/CEO]	3,588	362,363	25.57
22 Jul 2021 - 22 Jul 2021	WCT	LEGACY PACIFIC LIMITED [SSH]	2,547	257,220	18.15
22 Jul 2021 - 22 Jul 2021	WCT	DOMINION NEXUS SDN BHD [SSH]	2,547	257,220	18.15
22 Jul 2021 - 22 Jul 2021	WCT	MR GOH CHIN LIONG [DIR/CEO]	148	14,948	1.05
22 Jul 2021 - 22 Jul 2021	WCT	MR LIANG KAI CHONG [DIR/CEO]	42	4,203	0.3
16 Jul 2021 - 16 Jul 2021	WPRTS	TAN SRI MUHAMMAD IKMAL OPAT BIN ABDULLAH [SSH]	4,600 123	1,436,717	52.502 5.609
22 Jul 2021 - 22 Jul 2021	WPRTS	KUMPULAN WANG PERSARAAN (DIPERBADANKAN) [SSH]	35	191,254	5.609
21 Jul 2021 - 21 Jul 2021 16 Jul 2021 - 16 Jul 2021	WPRTS	KUMPULAN WANG PERSARAAN (DIPERBADANKAN) [SSH] EMPLOYEES PROVIDENT FUND BOARD [SSH]	127	191,131 217,735	6.385
19 Jul 2021 - 19 Jul 2021	WPRTS	KUMPULAN WANG PERSARAAN (DIPERBADANKAN) [SSH]	280	191,096	5.604
				190,816	5.596
16 Jul 2021 - 16 Jul 2021	WPRTS	KUMPULAN WANG PERSARAAN (DIPERBADANKAN) (SSH)	596		
16 Jul 2021 - 16 Jul 2021	WPRTS	KUMPULAN WANG PERSARAAN (DIPERBADANKAN) [SSH]	-104	217 608	6 381
15 Jul 2021 - 15 Jul 2021	WPRTS WPRTS WPRTS	EMPLOYEES PROVIDENT FUND BOARD [SSH]	-104 -216	217,608 217,712	6.381
	WPRTS		-104	217,608 217,712 175,290	
15 Jul 2021 - 15 Jul 2021 14 Jul 2021 - 14 Jul 2021	WPRTS WPRTS	EMPLOYEES PROVIDENT FUND BOARD [SSH] EMPLOYEES PROVIDENT FUND BOARD [SSH]	-104 -216	217,712	6.385
15 Jul 2021 - 15 Jul 2021 14 Jul 2021 - 14 Jul 2021 19 Jul 2021 - 21 Jul 2021	WPRTS WPRTS WZSATU	EMPLOYEES PROVIDENT FUND BOARD [SSH] EMPLOYEES PROVIDENT FUND BOARD [SSH] CITAGLOBAL ENERGY RESOURCES SDN. BHD. [SSH]	-104 -216 700	217,712 175,290	6.385 24.599
15 Jul 2021 - 15 Jul 2021 14 Jul 2021 - 14 Jul 2021 19 Jul 2021 - 21 Jul 2021 19 Jul 2021 - 21 Jul 2021	WPRTS WPRTS WZSATU WZSATU	EMPLOYEES PROVIDENT FUND BOARD [SSH] EMPLOYEES PROVIDENT FUND BOARD [SSH] CITAGLOBAL ENERGY RESOURCES SDN. BHD. [SSH] TAN SRI DATO' SRI MOHAMAD NORZA BIN ZAKARIA [SSH]	-104 -216 700 700	217,712 175,290 175,290	6.385 24.599 24.599
15 Jul 2021 - 15 Jul 2021 14 Jul 2021 - 14 Jul 2021 19 Jul 2021 - 21 Jul 2021	WPRTS WPRTS WZSATU WZSATU WZSATU	EMPLOYEES PROVIDENT FUND BOARD [SSH] EMPLOYEES PROVIDENT FUND BOARD [SSH] CITAGLOBAL ENERGY RESOURCES SDN. BHD. [SSH] TAN SRI DATO' SRI MOHAMAD NORZA BIN ZAKARIA [SSH] ENCIK IKHLAS BIN KAMARUDIN [SSH]	-104 -216 700 700 700	217,712 175,290 175,290 175,290	6.385 24.599 24.599 24.599
15 Jul 2021 - 15 Jul 2021 14 Jul 2021 - 14 Jul 2021 19 Jul 2021 - 21 Jul 2021	WPRTS WPRTS WZSATU WZSATU WZSATU WZSATU	EMPLOYEES PROVIDENT FUND BOARD [SSH] EMPLOYEES PROVIDENT FUND BOARD [SSH] CITAGLOBAL ENERGY RESOURCES SDN. BHD. [SSH] TAN SRI DATO' SRI MOHAMAD NORZA BIN ZAKARIA [SSH] ENCIK IKHLAS BIN KAMARUDIN [SSH] CITAGLOBAL SDN. BHD. [SSH]	-104 -216 700 700 700 700	217,712 175,290 175,290 175,290 175,290	6.385 24.599 24.599 24.599 24.599
15 Jul 2021 - 15 Jul 2021 14 Jul 2021 - 14 Jul 2021 19 Jul 2021 - 21 Jul 2021	WPRTS WZSATU WZSATU WZSATU WZSATU WZSATU WZSATU	EMPLOYEES PROVIDENT FUND BOARD [SSH] EMPLOYEES PROVIDENT FUND BOARD [SSH] CITAGLOBAL ENERGY RESOURCES SDN. BHD. [SSH] TAN SRI DATO' SRI MOHAMAD NORZA BIN ZAKARIA [SSH] ENCIK IKHLAS BIN KAMARUDIN [SSH] CITAGLOBAL SDN. BHD. [SSH] ENCIK IKHLAS BIN KAMARUDIN [DIR/CEO]	-104 -216 700 700 700 700 700	217,712 175,290 175,290 175,290 175,290 175,290	6.385 24.599 24.599 24.599 24.599 24.599
15 Jul 2021 - 15 Jul 2021 14 Jul 2021 - 14 Jul 2021 19 Jul 2021 - 21 Jul 2021	WPRTS WPRTS WZSATU WZSATU WZSATU WZSATU WZSATU WZSATU WZSATU WZSATU	EMPLOYEES PROVIDENT FUND BOARD [SSH] EMPLOYEES PROVIDENT FUND BOARD [SSH] CITAGLOBAL ENERGY RESOURCES SDN. BHD. [SSH] TAN SRI DATO' SRI MOHAMAD NORZA BIN ZAKARIA [SSH] ENCIK IKHLAS BIN KAMARUDIN [SSH] CITAGLOBAL SDN. BHD. [SSH] ENCIK IKHLAS BIN KAMARUDIN [DIR/CEO] TAN SRI DATO' SRI MOHAMAD NORZA BIN ZAKARIA [DIR/CEO]	-104 -216 700 700 700 700 700 700	217,712 175,290 175,290 175,290 175,290 175,290	6.385 24.599 24.599 24.599 24.599 24.599 24.599
15 Jul 2021 - 15 Jul 2021 14 Jul 2021 - 14 Jul 2021 19 Jul 2021 - 21 Jul 2021 16 Jul 2021 - 16 Jul 2021	WPRTS WPRTS WZSATU WZSATU WZSATU WZSATU WZSATU WZSATU WZSATU WZSATU XOX	EMPLOYEES PROVIDENT FUND BOARD [SSH] EMPLOYEES PROVIDENT FUND BOARD [SSH] CITAGLOBAL ENERGY RESOURCES SDN. BHD. [SSH] TAN SRI DATO' SRI MOHAMAD NORZA BIN ZAKARIA [SSH] ENCIK IKHLAS BIN KAMARUDIN [SSH] CITAGLOBAL SDN. BHD. [SSH] ENCIK IKHLAS BIN KAMARUDIN [DIR/CEO] TAN SRI DATO' SRI MOHAMAD NORZA BIN ZAKARIA [DIR/CEO] MR TAN SIK EEK [DIR/CEO]	-104 -216 700 700 700 700 700 700 700 34,785	217,712 175,290 175,290 175,290 175,290 175,290 175,290 34,785	6.385 24.599 24.599 24.599 24.599 24.599 24.599 0.88
15 Jul 2021 - 15 Jul 2021 14 Jul 2021 - 14 Jul 2021 19 Jul 2021 - 21 Jul 2021 16 Jul 2021 - 16 Jul 2021 19 Jul 2021 - 16 Jul 2021	WPRTS WPRTS WZSATU WZSATU WZSATU WZSATU WZSATU WZSATU WZSATU WZSATU WZSATU XOX YBS	EMPLOYEES PROVIDENT FUND BOARD [SSH] EMPLOYEES PROVIDENT FUND BOARD [SSH] CITAGLOBAL ENERGY RESOURCES SDN. BHD. [SSH] TAN SRI DATO' SRI MOHAMAD NORZA BIN ZAKARIA [SSH] ENCIK IKHLAS BIN KAMARUDIN [SSH] CITAGLOBAL SDN. BHD. [SSH] ENCIK IKHLAS BIN KAMARUDIN [DIR/CEO] TAN SRI DATO' SRI MOHAMAD NORZA BIN ZAKARIA [DIR/CEO] MR TAN SIK EEK [DIR/CEO] MUSHARAKA TECH VENTURE SDN BHD [SSH]	-104 -216 700 700 700 700 700 700 700 34,785 -50	217,712 175,290 175,290 175,290 175,290 175,290 175,290 175,290 34,785 21,624	6.385 24.599 24.599 24.599 24.599 24.599 24.599 0.88 8.775
15 Jul 2021 - 15 Jul 2021 14 Jul 2021 - 14 Jul 2021 19 Jul 2021 - 21 Jul 2021 16 Jul 2021 - 16 Jul 2021 19 Jul 2021 - 19 Jul 2021 22 Jul 2021 - 22 Jul 2021	WPRTS WPRTS WZSATU WZSATU WZSATU WZSATU WZSATU WZSATU WZSATU WZSATU WZSATU YSSATU XOX YBS YINSON	EMPLOYEES PROVIDENT FUND BOARD [SSH] EMPLOYEES PROVIDENT FUND BOARD [SSH] CITAGLOBAL ENERGY RESOURCES SDN. BHD. [SSH] TAN SRI DATO' SRI MOHAMAD NORZA BIN ZAKARIA [SSH] ENCIK IKHLAS BIN KAMARUDIN [SSH] CITAGLOBAL SDN. BHD. [SSH] ENCIK IKHLAS BIN KAMARUDIN [DIR/CEO] TAN SRI DATO' SRI MOHAMAD NORZA BIN ZAKARIA [DIR/CEO] MR TAN SIK EEK [DIR/CEO] MUSHARAKA TECH VENTURE SDN BHD [SSH] KUMPULAN WANG PERSARAAN (DIPERBADANKAN) [SSH]	-104 -216 -700 -700 -700 -700 -700 -700 -700 -70	217,712 175,290 175,290 175,290 175,290 175,290 175,290 34,785 21,624 97,003	6.385 24.599 24.599 24.599 24.599 24.599 0.88 8.775 9.105
15 Jul 2021 - 15 Jul 2021 14 Jul 2021 - 14 Jul 2021 19 Jul 2021 - 21 Jul 2021 16 Jul 2021 - 16 Jul 2021 19 Jul 2021 - 19 Jul 2021 22 Jul 2021 - 22 Jul 2021 19 Jul 2021 - 19 Jul 2021	WPRTS WPRTS WZSATU WZSATU WZSATU WZSATU WZSATU WZSATU WZSATU YSSATU WZSATU XOX YBS YINSON	EMPLOYEES PROVIDENT FUND BOARD [SSH] EMPLOYEES PROVIDENT FUND BOARD [SSH] CITAGLOBAL ENERGY RESOURCES SDN. BHD. [SSH] TAN SRI DATO' SRI MOHAMAD NORZA BIN ZAKARIA [SSH] ENCIK IKHLAS BIN KAMARUDIN [SSH] CITAGLOBAL SDN. BHD. [SSH] ENCIK IKHLAS BIN KAMARUDIN [DIR/CEO] TAN SRI DATO' SRI MOHAMAD NORZA BIN ZAKARIA [DIR/CEO] MR TAN SIK EEK [DIR/CEO] MUSHARAKA TECH VENTURE SDN BHD [SSH] KUMPULAN WANG PERSARAAN (DIPERBADANKAN) [SSH] EMPLOYEES PROVIDENT FUND BOARD [SSH]	-104 -216 -700 -700 -700 -700 -700 -700 -700 -34,785 -50 -112 -336	217,712 175,290 175,290 175,290 175,290 175,290 175,290 34,785 21,624 97,003 176,573	6.385 24.599 24.599 24.599 24.599 24.599 24.599 0.88 8.775 9.105
15 Jul 2021 - 15 Jul 2021 14 Jul 2021 - 14 Jul 2021 19 Jul 2021 - 21 Jul 2021 16 Jul 2021 - 16 Jul 2021 19 Jul 2021 - 19 Jul 2021 22 Jul 2021 - 22 Jul 2021 19 Jul 2021 - 19 Jul 2021 22 Jul 2021 - 19 Jul 2021	WPRTS WPRTS WZSATU WZSATU WZSATU WZSATU WZSATU WZSATU WZSATU YSSATU WZSATU XOX YBS YINSON YINSON	EMPLOYEES PROVIDENT FUND BOARD [SSH] EMPLOYEES PROVIDENT FUND BOARD [SSH] CITAGLOBAL ENERGY RESOURCES SDN. BHD. [SSH] TAN SRI DATO' SRI MOHAMAD NORZA BIN ZAKARIA [SSH] ENCIK IKHLAS BIN KAMARUDIN [SSH] CITAGLOBAL SDN. BHD. [SSH] ENCIK IKHLAS BIN KAMARUDIN [DIR/CEO] TAN SRI DATO' SRI MOHAMAD NORZA BIN ZAKARIA [DIR/CEO] MR TAN SIK EEK [DIR/CEO] MUSHARAKA TECH VENTURE SDN BHD [SSH] KUMPULAN WANG PERSARAAN (DIPERBADANKAN) [SSH] EMPLOYEES PROVIDENT FUND BOARD [SSH] KUMPULAN WANG PERSARAAN (DIPERBADANKAN) [SSH]	-104 -216 -700 -700 -700 -700 -700 -700 -700 -34,785 -50 -112 -336 -94	217,712 175,290 175,290 175,290 175,290 175,290 175,290 34,785 21,624 97,003 176,573 96,892	6.385 24.599 24.599 24.599 24.599 24.599 24.599 0.88 8.775 9.105 16.574 9.095
15 Jul 2021 - 15 Jul 2021 14 Jul 2021 - 14 Jul 2021 19 Jul 2021 - 21 Jul 2021 16 Jul 2021 - 16 Jul 2021 19 Jul 2021 - 19 Jul 2021 22 Jul 2021 - 22 Jul 2021 19 Jul 2021 - 19 Jul 2021 21 Jul 2021 - 19 Jul 2021 21 Jul 2021 - 21 Jul 2021	WPRTS WPRTS WZSATU WZSATU WZSATU WZSATU WZSATU WZSATU WZSATU YSSATU WZSATU WZSATU XOX YBS YINSON YINSON YINSON YINSON	EMPLOYEES PROVIDENT FUND BOARD [SSH] EMPLOYEES PROVIDENT FUND BOARD [SSH] CITAGLOBAL ENERGY RESOURCES SDN. BHD. [SSH] TAN SRI DATO' SRI MOHAMAD NORZA BIN ZAKARIA [SSH] ENCIK IKHLAS BIN KAMARUDIN [SSH] ENCIK IKHLAS BIN KAMARUDIN [DIR/CEO] TAN SRI DATO' SRI MOHAMAD NORZA BIN ZAKARIA [DIR/CEO] MR TAN SIK EEK [DIR/CEO] MUSHARAKA TECH VENTURE SDN BHD [SSH] KUMPULAN WANG PERSARAAN (DIPERBADANKAN) [SSH] EMPLOYEES PROVIDENT FUND BOARD [SSH] KUMPULAN WANG PERSARAAN (DIPERBADANKAN) [SSH] EMPLOYEES PROVIDENT FUND BOARD [SSH]	-104 -216 -700 -700 -700 -700 -700 -700 -700 -34,785 -50 -112 -336 -94 -296	217,712 175,290 175,290 175,290 175,290 175,290 175,290 34,785 21,624 97,003 176,573 96,892 176,237	6.385 24.599 24.599 24.599 24.599 24.599 24.599 0.88 8.775 9.105 16.574 9.095
15 Jul 2021 - 15 Jul 2021 14 Jul 2021 - 14 Jul 2021 19 Jul 2021 - 21 Jul 2021 16 Jul 2021 - 16 Jul 2021 19 Jul 2021 - 19 Jul 2021 19 Jul 2021 - 19 Jul 2021 22 Jul 2021 - 22 Jul 2021 19 Jul 2021 - 19 Jul 2021 21 Jul 2021 - 21 Jul 2021 21 Jul 2021 - 21 Jul 2021 21 Jul 2021 - 21 Jul 2021	WPRTS WPRTS WZSATU WZSATU WZSATU WZSATU WZSATU WZSATU WZSATU YSSATU WZSATU WZSATU YINSON YINSON YINSON YINSON YINSON	EMPLOYEES PROVIDENT FUND BOARD [SSH] EMPLOYEES PROVIDENT FUND BOARD [SSH] CITAGLOBAL ENERGY RESOURCES SDN. BHD. [SSH] TAN SRI DATO' SRI MOHAMAD NORZA BIN ZAKARIA [SSH] ENCIK IKHLAS BIN KAMARUDIN [SSH] ENCIK IKHLAS BIN KAMARUDIN [DIR/CEO] TAN SRI DATO' SRI MOHAMAD NORZA BIN ZAKARIA [DIR/CEO] MR TAN SIK EEK [DIR/CEO] MUSHARAKA TECH VENTURE SDN BHD [SSH] KUMPULAN WANG PERSARAAN (DIPERBADANKAN) [SSH] EMPLOYEES PROVIDENT FUND BOARD [SSH] KUMPULAN WANG PERSARAAN (DIPERBADANKAN) [SSH] EMPLOYEES PROVIDENT FUND BOARD [SSH] KUMPULAN WANG PERSARAAN (DIPERBADANKAN) [SSH]	-104 -216 -700 -700 -700 -700 -700 -700 -700 -34,785 -50 -112 -336 -94 -296 -61	217,712 175,290 175,290 175,290 175,290 175,290 175,290 34,785 21,624 97,003 176,573 96,892 176,237 96,798	6.385 24.599 24.599 24.599 24.599 24.599 0.88 8.775 9.105 16.574 9.095 16.542 9.086
15 Jul 2021 - 15 Jul 2021 14 Jul 2021 - 14 Jul 2021 19 Jul 2021 - 21 Jul 2021 16 Jul 2021 - 16 Jul 2021 19 Jul 2021 - 19 Jul 2021 19 Jul 2021 - 19 Jul 2021 22 Jul 2021 - 22 Jul 2021 19 Jul 2021 - 19 Jul 2021 21 Jul 2021 - 21 Jul 2021 21 Jul 2021 - 21 Jul 2021 21 Jul 2021 - 21 Jul 2021 16 Jul 2021 - 16 Jul 2021 19 Jul 2021 - 19 Jul 2021	WPRTS WPRTS WZSATU WZSATU WZSATU WZSATU WZSATU WZSATU WZSATU YSSATU WZSATU WZSATU YINSON YINSON YINSON YINSON YINSON YINSON YINSON	EMPLOYEES PROVIDENT FUND BOARD [SSH] EMPLOYEES PROVIDENT FUND BOARD [SSH] CITAGLOBAL ENERGY RESOURCES SDN. BHD. [SSH] TAN SRI DATO' SRI MOHAMAD NORZA BIN ZAKARIA [SSH] ENCIK IKHLAS BIN KAMARUDIN [SSH] ENCIK IKHLAS BIN KAMARUDIN [DIR/CEO] TAN SRI DATO' SRI MOHAMAD NORZA BIN ZAKARIA [DIR/CEO] MR TAN SIK EEK [DIR/CEO] MUSHARAKA TECH VENTURE SDN BHD [SSH] KUMPULAN WANG PERSARAAN (DIPERBADANKAN) [SSH] EMPLOYEES PROVIDENT FUND BOARD [SSH] KUMPULAN WANG PERSARAAN (DIPERBADANKAN) [SSH] EMPLOYEES PROVIDENT FUND BOARD [SSH] KUMPULAN WANG PERSARAAN (DIPERBADANKAN) [SSH] EMPLOYEES PROVIDENT FUND BOARD [SSH] KUMPULAN WANG PERSARAAN (DIPERBADANKAN) [SSH] EMPLOYEES PROVIDENT FUND BOARD [SSH]	-104 -216 -700 -700 -700 -700 -700 -700 -700 -34,785 -50 -112 -336 -94 -296 -61 -214	217,712 175,290 175,290 175,290 175,290 175,290 175,290 34,785 21,624 97,003 176,573 96,892 176,237 96,798	6.385 24.599 24.599 24.599 24.599 24.599 0.88 8.775 9.105 16.574 9.095 16.542 9.086
15 Jul 2021 - 15 Jul 2021 14 Jul 2021 - 14 Jul 2021 19 Jul 2021 - 21 Jul 2021 16 Jul 2021 - 16 Jul 2021 19 Jul 2021 - 19 Jul 2021 22 Jul 2021 - 22 Jul 2021 19 Jul 2021 - 19 Jul 2021 21 Jul 2021 - 21 Jul 2021 21 Jul 2021 - 21 Jul 2021 21 Jul 2021 - 21 Jul 2021 16 Jul 2021 - 16 Jul 2021 19 Jul 2021 - 19 Jul 2021 15 Jul 2021 - 15 Jul 2021	WPRTS WPRTS WZSATU WZSATU WZSATU WZSATU WZSATU WZSATU WZSATU YSSATU WZSATU WZSATU YINSON YINSON YINSON YINSON YINSON YINSON YINSON YINSON YINSON	EMPLOYEES PROVIDENT FUND BOARD [SSH] EMPLOYEES PROVIDENT FUND BOARD [SSH] CITAGLOBAL ENERGY RESOURCES SDN. BHD. [SSH] TAN SRI DATO' SRI MOHAMAD NORZA BIN ZAKARIA [SSH] ENCIK IKHLAS BIN KAMARUDIN [SSH] ENCIK IKHLAS BIN KAMARUDIN [DIR/CEO] TAN SRI DATO' SRI MOHAMAD NORZA BIN ZAKARIA [DIR/CEO] MR TAN SIK EEK [DIR/CEO] MUSHARAKA TECH VENTURE SDN BHD [SSH] KUMPULAN WANG PERSARAAN (DIPERBADANKAN) [SSH] EMPLOYEES PROVIDENT FUND BOARD [SSH] KUMPULAN WANG PERSARAAN (DIPERBADANKAN) [SSH] EMPLOYEES PROVIDENT FUND BOARD [SSH] KUMPULAN WANG PERSARAAN (DIPERBADANKAN) [SSH] EMPLOYEES PROVIDENT FUND BOARD [SSH] KUMPULAN WANG PERSARAAN (DIPERBADANKAN) [SSH] EMPLOYEES PROVIDENT FUND BOARD [SSH] KUMPULAN WANG PERSARAAN (DIPERBADANKAN) [SSH] EMPLOYEES PROVIDENT FUND BOARD [SSH]	-104 -216 -700 -700 -700 -700 -700 -700 -700 -34,785 -50 -112 -336 -94 -296 -61 -214 -57	217,712 175,290 175,290 175,290 175,290 175,290 175,290 34,785 21,624 97,003 176,573 96,892 176,237 96,798 175,941 96,737	6.385 24.599 24.599 24.599 24.599 24.599 0.88 8.775 9.105 16.574 9.095 16.542 9.086 16.515

Disclaimer: The Information in Insider Activity is extracted from www.shareinvestor.com/fundamental/insider trades. The information on this page is provided as a service to readers. It does not constitute financial advice and/or any investment recommendations. We assume no liability for damages resulting from or arising out of the use of such information. Whilst every effort is made to ensure accuracy, the information presented is not the official record of shareholder filings. Readers are advised to read the original filings on the Bursa Malaysia website at www.bursamalaysia.com







Capitaland Malaysia Mall Trust

On behalf of the Board of Capitaland Malaysia Mall Trust (CMMT), CIMB Investment Bank Berhad wishes to announce that the listing application in relation to the issuance of new Capitaland Malaysia Mall Trust Units pursuant to the Distribution Reinvestment Plan has been submitted to Bursa Malaysia Securities Berhad on 27 July 2021.



Kejuteraan Asastera Berhad

The Board of Directors of Kejuteraan Asastera Berhad (KAB) wishes to announce that

its wholly-owned subsidiary, KAB Smart Solar Energy Sdn. Bhd. had on 8 July 2021 and 21 July 2021 entered into Principal Terms Sheet with FT Hose & Hose Sdn. Bhd. and received a Letter of Award from Mydin Wholesale Emporium Sdn. Bhd. respectively to procure, deliver, install, own and operate a Grid Connected Photovoltaic Solar System with an estimated total capacity of 4,971 kWp. The Principal Terms Sheet and Letter Of Award are expected to contribute positively to the future earnings of Kejuteraan Asastera Berhad for the duration of the contracts. There are no foreseeable significant risks other than normal business and operational risk associated with the Principal Terms Sheet and/or the Letter Of Award. None of the Directors and/or major shareholders of the Company or persons connected with them, have any interest, direct or indirect, in the Principal Terms Sheet and/or the Letter Of Award.



Malaysia Building **Society Berhad**

On behalf of the Board of Malaysia Building Society Berhad (MBSB), Maybank IB wishes to announce that based on the valid Dividend in

Respect of the Financial year ended 31 December 2020 received by the Share Registrar, Malaysia Building Society Berhad will be issuing 196,095,257 new MBSB Shares pursuant to the Dividend Reinvestment Plan. The new MBSB Shares to be issued represent approximately 78.72% of the total number of 249,098,620 new MBSB Shares that would have been issued pursuant to the Dividend Reinvestment Plan had all the entitled shareholders of MBSB elected to reinvest the electable portion of their Final Dividend into new MBSB Shares.



MSM Malaysia Holdings Berhad

The Board of Directors of MSM Malaysia Holdings Berhad (MSM) wishes to announce on 28 July 2021,

MSM Malaysia Holdings Berhad had mutually agreed with FGVIF to extend:

- 1. the Cut-Off Date for the satisfaction or waiver as the case may be of the Conditions from 31 August 2021 to 20 September
- 2. the date of Completion from no later than 10 September 2021 to no later than 29 September 2021,

or such other dates as may be mutually agreed by both parties.





GLOBAL **BERHAD**

NEXTGREEN Nextgreen Global Berhad

On behalf of the Board of Nextgreen Global Berhad (NGGB),

TA Securities wishes to announce that the Company proposes to undertake a private placement of up to 37,000,000 Shares to third-party investors to be identified later and at an issue price to be determined later. The total number of 37,000,000 Placement Shares represents:

- (i) approximately 5.32% of the total number of 695,750,018 issued Shares as at the LPD;
- (ii) approximately 4.83% of the total number of 765, 325, 018 enlarged issued Shares, after taking into account the full exercise of the outstanding ESOS Options and full granting and exercise of the remaining ESOS Options that may be granted and exercised pursuant to the maximum allowable amount under the Company's existing ESOS; and
- (iii) approximately 3.83% of the total number of 965,325,018 enlarged issued Shares, after taking into account the full exercise and conversion of the Convertible Securities.



Salcon Berhad

Salcon Berhad (SALCON) wishes to announce that Salcon MMCB AZSB JV Sdn Bhd has been notified by its solicitors today that the Company's

Claims and Pengurusan Aset Air Berhad's Counterclaim in respect of the arbitration proceedings commenced by the Arbitration Notice of 26 August 2020, relating to the works performed by Salcon MMCB AZSB JV Sdn Bhd in respect of the development of the Langat 2 Water Treatment Plant and Water Reticulation System in Selangor Darul Ehsan/Wilayah Persekutuan Kuala Lumpur, have been respectively withdrawn, resulting in the withdrawal of the arbitration proceedings. The Withdrawal of the Arbitration Proceedings is not expected to have any material effect on the earnings, net assets



Johore Tin Berhad

The Board of Directors of Johore Tin Berhad (JOHOTIN) wishes to announce that the Company had on 26 July 2021 received the Notice of Registration of New Name pursuant to Section 28 of the Companies Act 2016 issued by the Companies Commission of Malaysia. Accordingly, the name of the Company has been changed from "Johore Tin

Berhad" to "Able Global Berhad" with effect from 22 July 2021.



Upcoming IPO

20th Sep 2021 IGB COMMERCIAL REAL ESTATE **INVESTMENT TRUST** (MAIN MARKET)



Over 5 trading days



ShareInvestor WebPro (www.shareinvestor.com/my)

1. Price > Stock Prices

2. Select Market: NASDAQ / NYSE / IDX / SET / HKEX / SGX (One bourse at a time)

3. select Stocks Tab

4. select Ranking Top Gainers or Top Losers (Over 5 Trading Days)

5. Mouse over Column Layout > select Edit Customs > select Name > select Last Done Price > select 5 Days Change > select 52 Weeks High > select 52 Weeks Low > Mouse Over Column Layout > select Custom



NASDAQ (USD)

Top Gainers				
Name	Last Done	Change Over 5 Days	52 Weeks High	52 Weeks Low
MICROSTRATEGY	625.010	+69.070	1,315.000	115.870
ALPHABET INC	2,715.550	+55.250	2,765.940	1,402.150
MERCADOLIBRE INC	1,641.520	+50.300	2,020.000	959.870
ALIGN TECHNOLOGY INC	676.980	+38.700	653.860	279.830
MONOLITHIC POWER SYSTEM INC	440.060	+35.060	417.310	235.620

Top Losers				
Name	Last Done	Change Over 5 Days	52 Weeks High	52 Weeks Low
AMAZON COM INC	3,599.920	-56.720	3,773.078	2,871.000
EQUINIX INC	786.380	-34.440	845.620	586.730
FUTU HOLDINGS LIMITED SPON ADS EACH REP 8 ORD SHS CL A	104.880	-29.800	204.250	27.150
NOVOCURE LTD	164.000	-25.930	232.760	66.675
NOVAVAX INC	184.000	-25.890	331.680	76.591

NYSE (USD)

Top Gainers

Name	Last Done	Change Over 5 Days	52 Weeks High	52 Weeks Low
BERKSHIRE HATHAWAY INC	420,676.000	+1676.000	445,000.000	288,610.490
NVR INC	5,244.890	+230.250	5,308.475	3,770.020
METTLER-TOLEDO INTERNATIONAL INC	1,511.700	+52.110	1,501.270	879.690
CHIPOTLE MEXICAN GRILL	1,846.150	+47.750	1,841.523	1,118.145
AON PLC (IE)	263.770	+31.260	265.200	179.520

Top Losers

Name	Last Done	Change Over 5 Days	52 Weeks High	52 Weeks Low
SHOPIFY INC	1,525.000	-69.090	1,650.000	839.400
CABLE ONE INC	1,887.750	-51.140	2,326.800	1,674.350
TEXAS PACIFIC LAND CORPORATION	1,462.990	-45.690	1,773.950	427.690
HUMANA INC	430.750	-32.950	475.440	370.220
WAYFAIR INC	261.950	-26.190	369.000	221.090

IDX (Rupiah)

Top Gainers		
Name	Last Done	Chang Over 5 D
DANK IACO TRK	10 275 000	. 2500

Name	Last Done	Change Over 5 Days	52 Weeks High	52 Weeks Low
BANK JAGO TBK.	18,375.000	+2500.000	18,500.000	1,990.389
TELEFAST INDONESIA TBK.	5,550.000	+930.000	5,975.000	128.000
NFC INDONESIA TBK.	8,025.000	+925.000	2,990.000	1,130.000
BAYAN RESOURCES TBK.	14,500.000	+700.000	16,000.000	11,175.000
INDO TAMBANGRAYA MEGAH TBK.	17,050.000	+600.000	17,275.000	7,400.000

Тор	Losers

<u> </u>				
Name	Last Done	Change Over 5 Days	52 Weeks High	52 Weeks Low
SILOAM INTERNATIONAL HOSPITALS TBK.	8,375.000	-1,825.000	11,150.000	4,230.000
INDOINTERNET TBK.	30,100.000	-1,525.000	47,000.000	8,850.000
GUDANG GARAM TBK.	34,825.000	-1,425.000	55,000.000	32,750.000
INDOCEMENT TUNGGAL PRAKARSA TBK.	9,200.000	-1,200.000	15,975.000	9,200.000
JEMBO CABLE COMPANY TBK.	6,425.000	-975.000	7,000.000	4,810.000

SET (Thai Baht)

Top Gainers

Last Done	Change Over 5 Days	52 Weeks High	52 Weeks Low
17.800	+13.709	17.800	2.597
18.900	+5.200	19.100	1.610
68.750	+5.000	69.500	32.750
167.500	+4.500	212.000	142.000
37.250	+4.250	37.750	21.200
	17.800 18.900 68.750 167.500	17.800 +13.709 18.900 +5.200 68.750 +5.000 167.500 +4.500	Last Done Over 5 Days High 17.800 +13.709 17.800 18.900 +5.200 19.100 68.750 +5.000 69.500 167.500 +4.500 212.000

Top Losers

Name	Last Done	Change Over 5 Days	52 Weeks High	52 Weeks Low
AEONTS	173.000	-15.000	276.000	95.750
DELTA	572.000	-10.000	838.000	103.000
KWC	262.000	-7.000	290.000	257.000
JTS	46.250	-6.750	67.000	1.810
CBG	145.500	-6.000	156.000	104.000

HKEX (HKD)

Top Gainers

p				
Name	Last Done	Change Over 5 Days	52 Weeks High	52 Weeks Low
CANSINOBIO-B	311.000	+15.600	450.000	141.100
BYD COMPANY	231.000	+7.200	278.400	68.800
HUTCHMED	77.600	+6.250	85.800	51.200
HUA HONG SEMI	46.900	+5.450	64.650	21.800
SMIC	26.400	+4.100	33.000	16.740

Top Losers

. op 2000.5				
Name	Last Done	Change Over 5 Days	52 Weeks High	52 Weeks Low
BILIBILI-SW	724.500	-178.000	1,052.000	612.000
TENCENT	492.000	-52.000	775.500	422.000
MEITUAN-W	228.400	-51.400	460.000	190.400
HKEX	500.000	-40.000	587.000	353.600
ZAI LAB-SB	1,194.000	-40.000	1,509.000	602.000

SGX (SGD)

Top Gainers

<u> </u>				
Name	Last Done	Change Over 5 Days	52 Weeks High	52 Weeks Low
UOB	26.280	+0.360	26.840	18.850
DBS	30.500	+0.300	30.880	19.450
CORTINA	2.780	+0.230	3.580	1.316
SIA	5.180	+0.230	5.780	3.200
OCBC BANK	12.320	+0.200	12.770	8.360

Top Losers

TOP LOSCIS				
Name	Last Done	Change Over 5 Days	52 Weeks High	52 Weeks Low
JMH USD	60.680	-1.520	68.880	37.370
IFAST	8.120	-0.980	9.650	1.750
Jardine C&C	20.300	-0.630	23.880	17.630
Wilmar Intl	4.380	-0.160	5.572	3.952
AEM	3.970	-0.150	4.720	3.230