Intest

A free weekly e-Publication by SHAREINVESTOR.com





RHB IB launches Top 20 Small Cap Companies **JEWELS 2021**

> Stricter movement controls will drag recovery plays - CGS-CIMB

- **LEADERBOARD**
- BEHIND THE ACTION
- FROM THE OBSERVER

- 10 **SHARIAH HOT STOCKS**
- SHARIAH MOMENTUM UP 18 LONG COMPANIES **STOCKS**
- **HOT STOCKS**
- UP TRENDING STOCKS
- 16 **GROWTH STOCKS**

- 17 DIVIDEND STOCKS
- **INSIDER ACTIVITY**
- 22 INVESTOR RELATIONS
- 24 REGIONAL MARKETS

AUREO GALLERY by US ARTBANK

GOLD ART

your alternative investment asset



Explore Your Options →

Invest with Knowledge

Corporate

Managing Director (Malaysia) | Edward Stanislaus & Publisher edward@shareinvestor.com

Sales & Marketing

Director

| Elizabeth Tan

elizabeth.tan@shareinvestor.com

Online IR

Manager

| Letticia Wong

letticia.wong@shareinvestor.com

Advertising & Sponsorship Sales

Manager

| Sharon Lee sharon.lee@shareinvestor.com

Market Data Analytics: (marketdata.my@shareinvestor.com)

Account Manager

| Heidee Ahmad

heidee.ahmad@shareinvestor.com

Assistant Manager

| Foo Yong Jui yongjui.foo@shareinvestor.com

Coordinator | Watie Nordin

Market Data Analytics & Editorial

Data Analyst Market Data & | Evelvn Yong

| Silas Emmanuel Joseph Media Coordinator silas.ioseph@shareinvestor.com

Marketing Communications

Marcomm Manager

| Danny Ng

Creative & Design

Manager Asst. Manager Web Developer | Andric See | Ivy Yap | Nurul Atiqah | Aiman Jasmin

| Izwan Rusli | Hamed Bohloul

IT Apps

Project Manager Sr. Software Engineer Software Engineer

| Amir Yusoff | Mohd. Qasem | Lian Kok Keong

Finance, Admin & HR

Manager

| Shireen Goh

Accounts Executive | Jessie Ho

Shareinvestor Holdings

Chairman **Group CEO Group COO Group CFO**

| Patrick Daniel | Christopher Lee | Lim Dau Hee | Teo Siew May



GIVE A MAN A FISH AND YOU FEED HIM FOR A DAY; TEACH A MAN TO FISH AND YOU FEED HIM FOR A LIFETIME

SI Portal.com Sdn Bhd (200001023956) (526564-M)

Unit No. DF2-07-03A. Level 7, Persoft Tower, 6B Persiaran Tropicana, 47410 Petaling Jaya, Selangor Darul Ehsan.

Hotline : 603 7803 1791 Mobile : 011 6343 8939 : 603 7803 1792

Website: www.ShareInvestor.com.my

www.ShareInvestorHoldings.com www.Facebook.com/ShareInvestorMalaysia

ADVERTISEMENT ENQUIRY

RHB IB launches Top 20 Small Cap Companies JEWELS 2021

HB Investment Bank launched its RHB Top 20 Malaysia Small Cap Companies Jewels .2021 featuring new small cap stock ideas for investors to consider. This 17th Edition is part of a larger RHB ASEAN Small Cap yearly compendium from the bank's research teams in Indonesia, Singapore and Thailand. The 20 companies covered in the publication have a market cap limit of less than US\$1bil, covering seven different industry segments. Selection of these Jewels took into consideration factors including the companies' liquidity spread and size, managements' track record, industry fundamentals, earnings growth potential, the long term sustainability of the industry and their commitment to environmental, social, and governance ("ESG") principles. According to Group Managing Director of RHB Banking Group Dato' Khairussaleh Ramli, the past year has seen volatile equity markets following the impact of the COVID-19 pandemic and within that, the adaptability of small cap companies in managing a fluid business environment. Technology, industrial products and services sectors continue to dominate the market, thanks to the inelastic underlying demand and strong investor interest amid the prevailing low interest rate environment. Overall, the small cap index has been encouraging - generating returns of 10.7% YTD as compared to the 9.9% in 2020, and sees this buoyant trend continuing.

The RHB Top 20 Malaysia Small Cap Companies Jewels 2020 Edition outperformed the broader market with a value-weighted holding period return of 100.1%, since its launch in May 2020, against the benchmark FBM70 (+31.1%) and FBMSC (+49.3%). In achieving this, RHB's equity research analysts have been relentless in stock screening initiatives, employing meticulous fundamental analysis and filtering for governance issues amid a backdrop of extreme market conditions. From the selections, 90% were gainers spanning across various sectors and demonstrating the ability to adapt and capitalise on the "new normal" business and economic environment. The RHB Top 20 Malaysia Small Cap Companies Jewels 2021 continues a strong track record spanning the past 17 years in unearthing hidden gems, which has become an RHB trademark garnering a strong investor following. All 20 companies featured in this year's book are outside RHB Research's existing coverage portfolio, as it seeks to uncover even more under-researched gems. The median trailing P/E and ROE of these 2021 Jewels were 21.9x and 4.8% with an average market capitalisation of RM437 mil. The biggest sector representation includes industrial products and services, and consumer.

Stricter movement controls to drag recovery plays - CGS-CIMB

According to CGS-CIMB analysts Ng Lee Fang and Michelle Chia, rising Covid-19 cases, the re-implementation of the movement control order or MCO 3.0 in key cities, together with a slower vaccination pace, will negatively impact

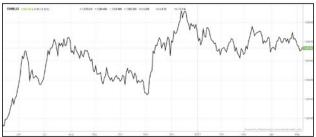
Stricter movement controls will drag recovery plays -**CGS-CIMB**

recovery plays. These will pose earnings risks to real estate investment trust (REIT) players with exposure to hotels and shopping malls such as KLCCP Stapled Group, IGB REIT, Capitaland Malaysia Mall Trust, Pavilion REIT and Sunway REIT. It will also drag tourism-related plays (Genting group), due to inter-district and interstate travel restrictions. The delay in the rollout of the Phase 3 immunisation programme could impact the timeline of when the country can achieve herd immunity and reopen its borders. This could dampen near-term sentiment and prompt investors to profit-take on recovery-play stocks (banks, auto, property, construction and tourism-related plays), on concerns of earnings risks in the near term, and switch to defensive plays (utilities, telco and glove makers). Their KLCI target of 1,699 points is maintained. However, the targeted MCO 3.0 is expected to have a less adverse economic impact compared with MCO 1.0 and 2.0. The MCO 3.0 is likely to be less painful than past iterations, and the daily economic losses is expected to be lower than the near-nationwide MCO 2.0 (loss of RM300 million per day) and marginally higher than the RM150 million per day that was imputed into the baseline scenario under the Conditional Movement Control Order (CMCO). The extension of wage subsidies and cash transfers to June 2021, as well as existing policy support (targeted repayment assistance, EPF withdrawals, and credit facilities), will partially buffer the impact of the latest movement restrictions. Given the limited downside and conservative assumptions on the recovery trajectory, the gross domestic product growth forecast of 5.7% in 2021 is reiterated.

Note From Publisher: In view of Bursa Malaysia being closed from Wednesday 12 May afternoon session onwards for the Hari Raya holidays, Inve\$t will not be published next week.

Eye On The Markets

This week, on Thursday (6May), the Ringgit was 4.1200 against the USD from 4.1043 on Monday (3May). Meanwhile, the Ringgit was 3.0837 to the Sing Dollar on Thursday (6May). On Monday (3May), the FBM KLCI opened at 1602.09. As at Friday (7May) 10:00am, the FBM KLCI is down 19.18 points for the week at 1582.91. Over in US, the overnight Dow Jones Industrial Average closed up 318.19 points (+0.93%) to 34,548.53 whilst the NASDAQ added 50.42 points (+0.37%) to 13,632.84.



KLCI 1 Year Chart

www.sunview.com.my

GO SOLAR SAVE ELECTRICITY

SUNVIEW | DESIGNER OF A SOLAR POWERED FUTURE

We are a leading solar company in Malaysia with operation in ASEAN regions. We are proud to received the Asian GreenTech Fund (AGTF) from a private equity company, which focus development in sustainable energy industry through its financing frameworks to promote green technology in the country. Our services include consultancy, overseeing customers from engineering, procurement, construction, commissioning to financing. We are a TURNKEY system provider and our team has more than 200MW of experience in solar project.



RESIDENTIAL PACKAGE

The residential Solar PV System that installed on your rooftop provides a double cooling effect for your house. Let's switch to Solar Power System, convert sun rays to electricity and reduce your electricity bills up to 80%!



COMMERCIAL & INDUSTRIAL PACKAGE

Zero Capex Scheme help to achieve low operational cost and regain your initial investment when you switch to clean energy.





Reduce Bill

Great ROI





Double Cooling Save



Solutions



Environment

Low Maintenance













Scan the QR code to get FREE Consultation



Leaderboard

<u>www.shareinvestor.com</u> - market data at your fingertips



ShareInvestor WebPro (www.shareinvestor.com/my)

mouse over Ranking > select Top Active > all Shariah stocks are denoted with an [S] > mouse over Column Layout > select Edit Customs > select Name > select Volume > select Last Done Price > Mouse Over Column Layout > select Custom

- mouse over Ranking > select Top Turnover > all Shariah stocks are denoted with an [S] > mouse over Column Layout > select Edit Customs > select Name > select Last Done Price > select Value > Mouse Over Column Layout > select Custom
 mouse over Ranking > select Top Gainers (Over 5 Trading Days) > mouse over Column Layout > select Edit Customs > select Name
- > select Last Done Price > select 5 Days Change > select 5 Days % Change > Mouse Over Column Layout > select Custom

 4. mouse over Ranking > select Top Losers (Over 5 Trading Days)

 5. mouse over Ranking > select Top % Gainers (Over 5 Trading Days)
- 6. mouse over Ranking > select Top % Losers (Over 5 Trading Days)

Shariah Top Actives

Name	Price (RM)	Volume
DATAPRP [S]	1.960	1,148,039
SUPERMX [S]	4.870	1,060,524
CMSB [S]	1.700	804,804
SAUDEE [S]	0.220	735,265
SEDANIA [S]	0.305	731,840
LIONIND [S]	0.935	731,334
CAREPLS [S]	2.230	724,242
TDM [S]	0.315	698,800
MINDA [S]	0.140	680,021
KTG [S]	0.220	650,191

Shariah Top Turnover

Name	Price (RM)	Value (RM)
SUPERMX [S]	4.870	530,692,837
DATAPRP [S]	1.960	228,428,024
CAREPLS [S]	2.230	164,665,639
TOPGLOV [S]	5.060	143,797,052
CMSB [S]	1.700	136,072,105
HARTA [S]	9.250	113,986,290
IHH [S]	5.610	88,312,382
KOSSAN [S]	4.020	77,854,039
LIONIND [S]	0.935	67,228,626
RUBEREX [S]	1.130	47,620,109

Top Gainers

5 Trading days as at Yesterday)

Name	Price (RM)	Change (RM)
TOCEAN [S]	6.40	+33.33
WIDETEC	2.15	+90.27
BKAWAN [S]	18.80	+3.18
LCTITAN [S]	3.46	+15.72
ANNJOO [S]	3.02	+15.71
NESTLE [S]	136.00	+0.29
BAT	14.58	+2.68
HENGYUAN [S]	5.65	+6.81
SSTEEL	1.19	+32.96
SOP [S]	4.04	+7.73

Top % Gainers

Name	Price (RM)	Change (%)
WIDETEC	2.150	+90.27
GPHAROS	0.575	+64.29
TANCO	0.105	+61.54
MTOUCHE	0.255	+53.61
MELEWAR	0.755	+46.60
HHGROUP	0.845	+44.44
LSTEEL	0.800	+34.45
EDUSPEC	0.020	+33.33
MASTEEL	0.845	+33.07
SSTEEL	1.190	+32.96

Top Losers

(over 5 Trading days as at Yesterday)

Name	Price (RM)	Change (RM)
F&N	28.60	-1.96
MPI	38.38	-1.28
SUPERMX	4.88	-0.99
HARTA	9.42	-0.98
PENTA	5.18	-0.76
VITROX	15.36	-0.76
KLK	22.24	-0.56
TOPGLOV	5.14	-0.53
EURO	2.85	-0.48
МІ	3.63	-0.46

Top % Losers

vs as at Yesterday)

(over 5 frading days as at 46	esterday)	
Name	Price (RM)	Change (%)
SRIDGE	0.515	-47.18
FOCUS	0.090	-30.77
PWORTH	0.015	-25.00
SEALINK	0.295	-23.38
SKBSHUT	1.150	-22.82
SCBUILD	0.095	-20.83
MALPAC	1.200	-20.00
NOVAMSC	0.130	-18.75
CNOUHUA	0.045	-18.18
INIX	0.135	-18.18

Disclaimer: The information on this page is provided as a service to readers. It does not constitute financial advice and/or any investment recommendations. Past performance is not indicative of future results. We assume no liability for damages resulting from or arising out of the use of such information. It would be best if you did your own research to make your personal investment decisions wisely or consult a licenced investment advisor.



C² Chart is WebPro's new feature-packed technical analysis tool for the modern stock investor





Over 100 Indicators

Select your preferred indicators to best suit your technical strategies



Drawing Tools

Multiple drawing tools to easily identify chart patterns



Events Indicators

Key events can be pinned onto your charts for a better overview



Compare Tool

Conveniently compare multiple stock prices at the same time



Historical Data

Extract price data from over 30 years



Over 10 Chart Styles

Various charts to suit your preferred style



No App Needed

Access your charts from any computer or mobile



Easy Zoom

Intuitive zooming function on charts

Special feature from INVESTOR-ONE

Singapore REITs with Distribution Yield above 6% for the Past 3 Years

The Distribution Yield, which being expressed as a percentage, is a financial ratio that shows how much a REITs pays out in distribution each year relative to its stock price. A good distribution yield varies depending on market conditions and the REIT's ability to pay the intended distribution. Overall, a distribution yield above 6% is considered ideal, with the current market conditions.

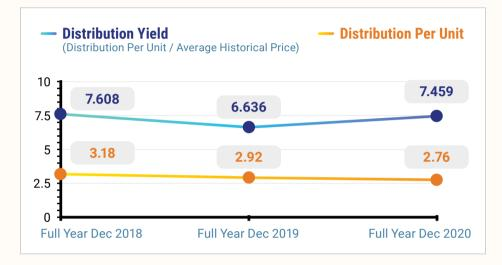


All data are accurate as of 29 April 2021.

For the past 3 financial years, Sabana REIT's total distribution per unit was on a declining trend. However, its distribution yield has risen to 7.4% in FY2020, from 6.6% in FY2019 due to the sharper fall in unit price. That said, investors can look forward to its new opening of NTP+ Mall in 2Q2021. It is a two-story shopping mall opposite Lorong Chuan MRT Station and is part of the ongoing Asset Enhancement Initiative (AEI) at New Tech Park.

Sabana REIT's unit price is last traded at S\$0.425, with a market capitalization of S\$447.56 million.

Click here to find out more about the company profile and key statistics.



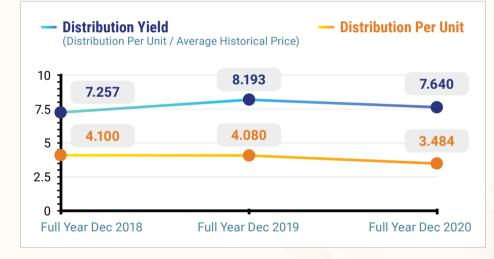


(SGX: CNNU)

For the past 3 financial years, Cromwell European REIT has been able to garner above 7% distribution yield. For FY2020, its distribution yield stood at 7.6%, a slight decline from FY2019's figure of 8.1% as a result of an enlarged number of total units issued.

Cromwell European REIT's unit price is last traded at €0.47, with a market capitalization of €1.31 billion.

Click here to find out more about the company profile and key statistics.





(SGX: BWCU)

EC World REIT's distribution yield was hovering around the 8% mark for the past 3 financial years. However, investors should also take note that the total distribution per unit and distribution yield was on a declining trend.

EC World REIT's unit price is last traded at \$\$0.745, with a market capitalization of S\$601.05 million.

Click here to find out more about the company profile and key statistics.



More investing ideas on SGX listed companies are available at Investor-One, click here to read.

Supported by Singapore Exchange and managed by ShareInvestor, Investor-One is a portal that provides content with a holistic approach to assess companies through a wide array of viewpoint.

Check out the preferred brokers to trade SGX listed companies











Presented by



Pankaj C Kumar

Rates On Hold - For Now

Markets

With rising inflationary pressure, both from headline and core readings, the market's natural fixation as to the response from the central bank continues to dictate markets' direction. This week was no exception as last Friday's US headline and core Personal Consumption Expenditure (PCE) jumped to 2.3% and 1.8% respectively. Although the core PCE remained below the Fed's threshold of 2%, the market remained nervous as to Fed's response to rising inflationary pressure. Hence, when Yellen commented that rates will likely rise as government spending is ramped up and the economy responds with faster growth, it sent equity markets into a tailspin. However, the Treasury Secretary later clarified that she was not predicting or recommending rate hikes, a comment that seems to have calmed some nerves. On rates, central banks in Australia, Thailand, Indonesia, and Malaysia left their respective benchmark rates unchanged.

Economy

US 1Q GDP came in slightly below expectations at 6.4%, mainly driven by consumer spending as stimulus cheques fuelled buying interest on durable goods. Other early 1Q GDP data too were strong with Hong Kong's 1Q GDP surging 7.8% y-o-y while Taiwan posted a growth of 8.16% y-o-y. However, Indonesia remained in recession as 1Q GDP contracted by 0.74% y-o-y. A slew of Purchasing Managers' Index (PMI) too was released the past week with the notable one being the JP Morgan Global Manufacturing PMI, which rose to the highest in 10 years at 55.8 in April while JP Morgan Global Composite PMI surged to an 11-year high to 56.3. However, it was a rather different story for China this time around as both the official manufacturing and non-manufacturing PMI eased to 51.1 and 54.9 in April from

51.9 and 56.3 in March respectively. The US too was weaker than expected as the Institute of Supply Management (ISM) Manufacturing and Non-Manufacturing PMI eased to 60.7 and 62.7 from 64.7 and 63.7 in March respectively. Also for March, US trade numbers continued to show a worrying trend as the trade deficit rose to another record high of US\$74.4bil as exports, with the deficit against China alone accounting for nearly half of it.

Locally, a slew of economic data was also released the past week, starting with the banking sector statistics which showed loan growth for March 2021 at 3.9% y-o-y as household loan growth accelerated to 5.7% y-o-y while the business segment saw a slower pace of increase of 1.4% y-o-y. Malaysia's PMI came in at its fastest pace since the inception of the index series in July 2012 as the April gauge rose to 53.9 from 49.9 in the preceding month. Similarly, the March IPI too saw a strong surge as the index jumped 9.3%, driven by a 12.7% y-o-y and 10.3% y-o-y rise in the manufacturing and electricity components respectively. Manufacturing data for the month too was strong as sales value leapfrogged 15.3% y-o-y to RM126.9bil.

Corporate

Private placements remain the flavour of the season with Sarawak Consolidated Industries Berhad (SCIB) joining in the crowded space of more placement shares with the proposal to raise up to RM227.8mil based on placement size that represents 20% of its existing share base. In other corporate news, Can-One received a notice of unconditional mandatory takeover offer from its majority shareholder at RM2.50 per share. Two of the KLCI indexlinked companies and glovemakers reported record quarterly results. First was Hartalega's 4Q results for the period ended March. 31, which saw their quarterly results surge to a record of RM1.12bil on RM2.3bil revenue, while Supermax's 3Q results for the same quarterly period saw net earnings of RM1.01bil on RM1.94bil in revenue. Nevertheless, glove stocks came under selling pressure this week on concerns of rising capacity and falling average selling price (ASP), which according to Supermax has dropped between 15% and 25%. Corporate Malaysia also saw some rather unusual events this week. Cahya Mata Sarawak (CMS) suspended its Chief Financial Officer (CFO) for 30 days to facilitate investigation on allegation of financial mismanagement. In other news, little-known Seni Jaya saw the resignation of three independent non-executive directors as the company's share price rose while two largest shareholders disposed of a significant amount of shares.

Equity

Interms of the equity market's performance, markets generally closed on a soft note this week as losses ranged from 0.1% to as much as 3.3% on the Nasdaq Composite Index. Markets that were firmer closed between 0.1% and 1% firmer, while a 1.2% gain on the Dow sent the 30-stock index to yet another record high and for the 22nd time this year. Over on Bursa Malaysia, selling pressure among glove stocks saw the KLCI closing the 5-day trading period down by 1.9%. In terms of trading participation, local retailers emerged as the largest segment of net buyers with net buying interest of RM331.1mil, while local institutions' net purchased some RM275.7mil worth of stocks. This saw foreigners again emerging the largest segment of sellers at RM606.8mil.

Next week is a short market week for Bursa Malaysia due to the Hari Raya holidays but the market will not be without key economic events as Malaysia will be releasing the 1Q GDP data for 2021 on Tuesday, May 11.

Pankaj is a former CIO and Head of Research, presently focused on economic, market and corporate analyses. The views expressed here are entirely the writer's own.





9 AWARDS FOR YEAR 2020

Best Overall Equities

Participating Organisation

2nd Runner Up

Best Local Participant

Eng Boon Kian

ıst Runner Up

Best Overall

Bursa Malaysia-i

Participating Organisation

2nd Runner Up

Thank you for your support and recognition

www.cgs-cimb.com.my

Best Retail Derivatives

Trading Participant

2nd Runner Up





Devanesan Evanson Chief Executive Officer, Minority Shareholders Watch Group

The looser correlation of the FBM KLCI to the US Dow Jones Index?

The US market has always been a dominant factor in predicting the direction of the local market. However, the Covid-19 pandemic has changed this equation. The Dow Jones Industrial Average (DJIA) which had a market capitalisation of US\$8.33 trillion (or equivalent to RM 34.4 trillion) as of 31 December 2020, is simply too big to ignore in terms of market economics. The adage that the "world catches a cold when America sneezes" best describes the symbiotic relationship between the US market and world markets. Since the pandemic become widespread around the globe in March 2020, the DJIA had a sharp correction which saw it falling to around the 19,000 points level. However, the correction was short lived. The Dow recovered as the US government put in a slew of measures to rejuvenate the economy including injecting massive stimuli into the economy. What has been baffling to analysts and economists is that despite the ill effects of the pandemic, the Dow continues its meteoric rise. It recorded its all-time high on 16 April 2021 at 34,200 points. Some pundits have attributed this phenomenon to the expectation that the US economy was on the recovery path and investors were confident with the navigation of economy by the Biden administration.

Another factor that has provided a shot in the arm for the Dow was that corporate earnings were recovering

although not to pre-pandemic levels. This has also prompted investors to enter the market. However, the FBM KLCI which has remained range bound between 1550 and 1650 points currently clearly has not been following the Dow which has been registering new highs very often recently. The FBM KLCI recorded its highest level at 1,896 points in in July 2014.

Foreign funds which are crucial to ensure that the Malaysian market is on an upward trajectory have been net sellers in 2021. Since March 2021, foreigners have sold RM1.17 billion worth of Malaysian equities compared to RM5.21 billion worth of stocks in 2020. The local retail market has absorbed this amount which witnessed the volume traded on the FBM KLCI reaching its highest ever levels in 2021.

The current ultra-low interest rate environment around the world has also provided an impetus to the rise in stock market indices. Bank Negara Malaysia (BNM) has kept its Overnight Policy Rate (OPR) steady at 1.75% during its last 4 policy meetings. The low interest rate environment has prompted investors to enter the market as the banks interest rates were just not appealing. As in any purchase, the maxim 'caveat emptor' or buyer beware is applicable.

Investors should exercise caution in investing in an environment sector where risks are aplenty as the economic rebound from the pandemic is still fragile. Previously, investors could take a cue from US markets to make their investment decisions but as the FBM KLCI is more loosely corelated from its US peer, this is not the case anymore.

They must be more inward looking and studying the fundamentals of the companies they plan to invest in. This has never been more crucial. Investors must exercise caution when investing in a market which is flushed with liquidity.

The recent penny stock rally in the Malaysian market, which is based more on speculative reasons, is a case in point where the rally in a few counters is not based on company's fundamental strengths.

Although, the valuation of some Malaysian companies seems stretched now, value can still be found by the discerning investor. However, investors must separate the 'chaff from the wheat' and have the financial muscle to ride out the volatility in the market. - Ranjit Singh, Manager, Corporate Monitoring.

This article appeared in the The Observer, a weekly newsletter published by The Minority Shareholders Watch Group (MSWG) and reproduced here with their permission. Do follow MSWG's Twitter account at @MSWGMalaysia and share your thought on their tweets from time to time.





REITS SYMPOSIUM

15th and 22nd May 2021 | 9am - 3pm

Do you know that SREITs and Property Trust have the *highest yield at 5.8%* vs other asset classes? Join us at the LARGEST Gathering of SREITs and interact with the CEOs and industry experts live!



REGISTER FOR FREE

ORGANIZED BY

SUPPORTED BY

OFFICIAL SOCIAL MEDIA PARTNER









PARTICIPATING REITS





































SHARIAH HOT STOCKS

Price & Volume Distribution Charts (As at Yesterday)

Technical Analysis

Definition

Shariah compliant stocks with Technical Analysis showing the closing price Yesterday is higher than previous closing price and 5-days Moving Average Price with Volume Spike



Volume Distribution Chart is a statistical interpretation of the current sentiment on each stock in graphical format. The highest bar categorized as >150k is likely to be traded by institutions or super dealers, while the lowest bar categorized as <15k usually represents retail investors. "Buy Up" refers to more buyers snatching up the lots queued at selling price. "Sell Down" refers to sellers selling their shares to the buying queue





ShareInvestor WebPro > Screener > Market Screener (FA & TA) > select BURSA

- ndamental Analysis Conditions tab >select (i) Revenue
- Technical Analysis Conditions tab select (ii) Moving Average Below Close (iii) select ADX Trend (iv) select Bullish ADX +DI/-DI (v) select Volume Spike (vi) select RSI Overbought
 Prices & Other Conditions tab > select (vii) Is Shariah Compliant
- **B.Conditions (Criteria Filters)**
- B.Conditions (Criteria Filters)

 Revenue select (more than) type (1) for the past select (1) financial year(s)

 Moving Average Below Close select (MA) type (5) below close price for type (1) days

 ADX Trend ADX type (5) type (1) above type (20) for type (1) days

 Bullish ADX +DI/-DI ADX type (5) type (1): +DI above -DI

 Volume Spike Volume type (1) times greater than type (5) days average

 RSI Overbought RSI type (1) above (99) for (1) days

- Is Shariah Compliant select Yes

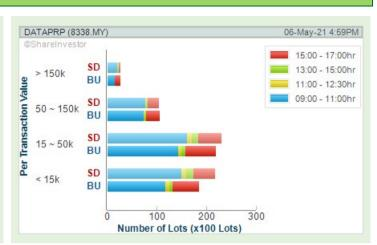
- > click Save Template > Create New Template type (Shariah Hot
- Stocks) > click Create
 click Save Template as > select Shariah Hot Stocks > click Save
 click Screen Now (may take a few minutes)
 Sort By: Select (Vol) Select (Desc)
 Moure agent take names (Bartis > click Interesting Chartes or
- > Mouse over stock name > Charts > click Interactive Charts or

Volume Distribution



DATAPREP HOLDINGS BERHAD (8338)

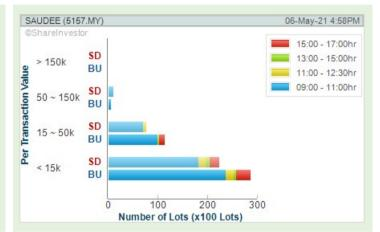






SAUDEE GROUP BERHAD (5157)

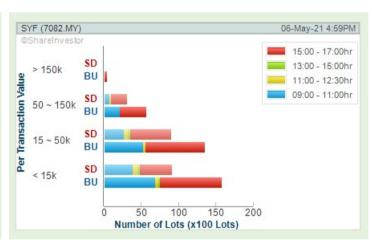






SYF RESOURCES BERHAD (7082)

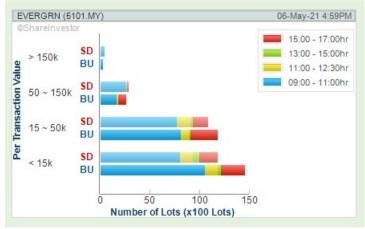






EVERGREEN FIBREBOARD BERHAD (5101)

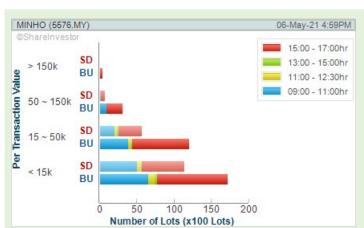






MINHO (M) **BERHAD**











The advanced analytics software designed for today's active traders

Fully Customisable . Powerful Charting .

Multiple Platform Access . High Speed Updates .

Price Movements . Screener (FA & TA)

Jimat

RM288

apabila anda langgani
SHAPEINVESTOR

SHAREINVESTOR STATION

Kod Kupon

MYRAYA21SIS

Tempoh Promosi:

30 April 2021 - 31 Mei 2021

Langgan Sekarang



SHARIAH MOMENTUM UP STOCKS

Price & Volume Distribution Charts (As at Yesterday)

Technical Analysis

Definition

Shariah compliant stocks with Technical Analysis showing Bullish Momentum and Price Uptrend. The share price closed at the highest price yesterday. Both the highest and lowest price were higher than the previous day's highest and lowest price.

Chart Guide

Volume Distribution Chart is a statistical interpretation of the current sentiment on each stock in graphical format. The highest bar categorized as >150k is likely to be traded by institutions or super dealers, while the lowest bar categorized as <15k usually represents retail investors. "Buy Up" refers to more buyers snatching up the lots queued at selling price. "Sell Down" refers to sellers selling their shares to the buying queue.



ShareInvestor WebPro > Screener > Market Screener (FA & TA) > select BURSA >

- Letteria
 Fundamental Analysis Conditions tab: select (i)Revenue
 Technical Analysis Conditions tab: select (ii) Stochastic Overbrought (iii) select
 Bullish ADX +DI/-DI (iv) select Average Volume (v) select RSI Overbought
 Prices & Other Conditions tab: select (vi) Last Done Price (vii) select Is Shariah

- Revenue select (more than) type (1) for the past select (1) financial year(s)
 Stochastic Overbrought FatSO type (1), type (1) above type (99) for type (1) days
 Bullish ADX+DI/-DI ADX Type (1), type (1): +DI above -DI
 Average Volume type (1) days average volume greater than type (1000) lots
 RSI Overbought RSI type (1) above (99) for (1) days

- Last Done Price select (more than) type (0.3)

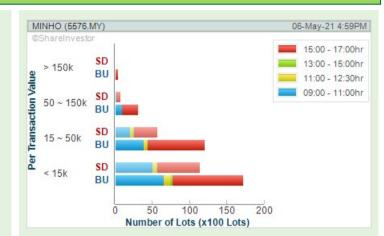
- > click Save Template > Create New Template type (Shariah Momentum Up Stocks) > click Create
- > click Save Template as > select Shariah Momentum Up Stocks >
- click Save > click Screen Now (may take a few minutes)
- Sort By: Select (Vol) Select (Desc)
 Mouse over stock name > Charts > click Interactive Charts tab or

Volume Distribution



MINHO (M) **BERHAD** (5576)

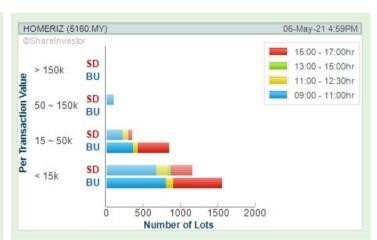






HOMERITZ CORPORATION BERHAD (5160)

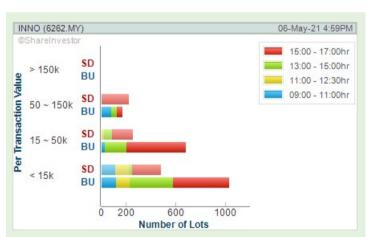






INNOPRISE PLANTATIONS BERHAD (6262)







AXIATA GROUP BERHAD (6888)

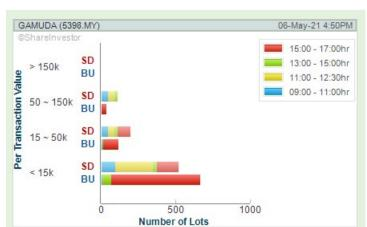






GAMUDA









Stock Market Data
At Your Fingertips

Powerful browser-based market analytics platform. Access from anywhere



Jimat

RMG8

apabila anda langgani

SHAREINVESTOR

WEBPR

Kod Kupon
MYRAYA21WP

Tempoh Promosi:

30 April 2021 - 31 Mei 2021





HOT STOCKS

Price & Volume Distribution Charts (Over 5 trading days As at Yesterday)

Technical Analysis

Definition

Non-Shariah compliant stocks with Technical Analysis showing the closing price Yesterday is higher than previous closing price and 5-days Moving Average Price with Volume Spike

Chart Guide

Volume Distribution Chart is a statistical interpretation of the current sentiment on each stock in graphical format. The highest bar categorized as >150k is likely to be traded by institutions or super dealers, while the lowest bar categorized as <15k usually represents retail investors. "Buy Up" refers to more buyers snatching up the lots queued at selling price. "Sell Down" refers to sellers selling their shares to the buying queue.



ShareInvestor WebPro > Screener > Market Screener (FA & TA) > select

- Fundamental Analysis Conditions tab >select (i) Revenue
- Technical Analysis Conditions tab select (ii) Moving Average Below Close (iii) select Volume Spike (iv) select RSI Overbought Price & Other Conditions tab > select (v) Is Shariah Compliant
- **B.Conditions**

MAYBULK (6077.MY) 31ms

- Revenue select (more than) type (1) for the past select (1) financial year(s)

 Moving Average Below Close select (MA) type (5) below close price for type (1) days

 Volume Spike Volume type (1) times greater than type (5) days average

 RSI Overbought - RSI type (1) above (99) for (1) days

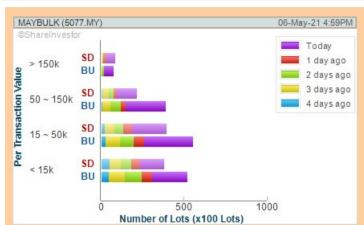
 Is Shariah Compliant select No

- > click Save Template > Create New Template type (Non-Shariah Hot Stocks) > click Create
 > click Save Template as > select Non-Shariah Hot Stocks > click Save
 > click Screen Now (may take a few minutes)
 > Sort By: Select (Vol) Select (Desc)
 > Mouse over stock name > Charts > click Interactive Charts tab or Volume



MALAYSIAN BULK CARRIERS BERHAD (5077)

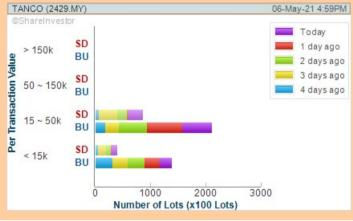






TANCO HOLDINGS BERHAD (2429)

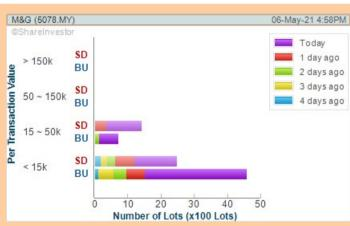






MARINE & GENERAL BERHAD (5078)

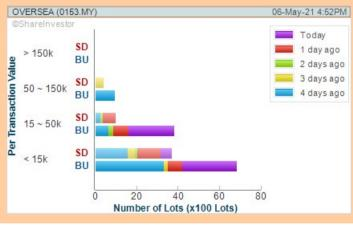






OVERSEA ENTERPRISE BERHAD (0153)

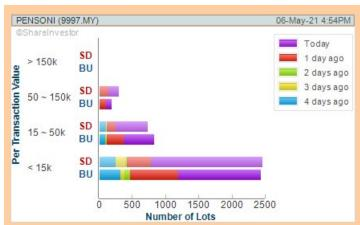






PENSONIC HOLDINGS BERHAD (9997)





UP TRENDING STOCKS

Price & Volume Distribution Charts (Over 5 trading days As at Yesterday)

Technical Analysis

Definition

Stocks with Technical Analysis showing Bullish Momentum and Price Uptrend.

Chart Guide

Volume Distribution Chart is a statistical interpretation of the current sentiment on each stock in graphical format. The highest bar categorized as >150k is likely to be traded by institutions or super dealers, while the lowest bar categorized as <15k usually represents retail investors. "Buy Up" refers to more buyers snatching up the lots queued at selling price. "Sell Down" refers to sellers selling their shares to the buying queue.



- damental Analysis Conditions tab >select (i) Revenue Technical Analysis Conditions tab (ii) select Moving Average Below Close (iii) select Average Volume (iv) select Bullish ADX +DI/-DI (v) select ADX Trend Prices & Other Conditions tab: select (vi) Last Done Price

- Technical Analysis Conditions tab (vii) select Moving Average Below Close

- B. Conditions

 Revenue select (more than) type (1) for the past select (1) financial year(s)

 Moving Average Below Close select (MA) type (20) below close price for type (1) days

 Average Volume type (5) days average volume type (1000) lots

 Last Done Price select (more than) type (0.3)

 Moving Average Below Close select (MA) type (40) below close price for type (1) days

 Bullish ADX ADX type (20) type (1): +DI above -DI

 ADX Trend ADX type (20), type (1) above type (20) for type (1) days

- Stocks > click Save > click Screen Now (may take a few minutes) Sort By: Select (Vol) Select (Desc) Mouse over stock name > Charts > click Interactive Charts tab or Volume Distribution

> click Save Template > Create New Template type (Non-Shariah Up-Trending Stocks) > click Create Click Save Template As > select Non-Shariah Up Trending



MALAYSIAN BULK CARRIERS BERHAD (5077)



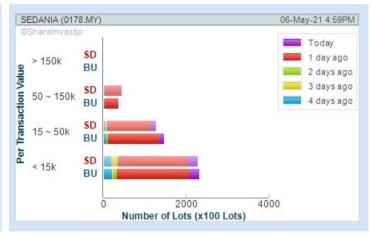


Stocks > click Save



SEDANIA INNOVATOR BERHAD (0178)







LION **INDUSTRIES CORPORATION BERHAD** (4235)

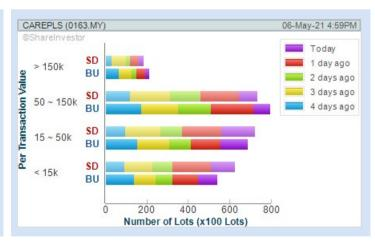






CAREPLUS GROUP BERHAD (0163)

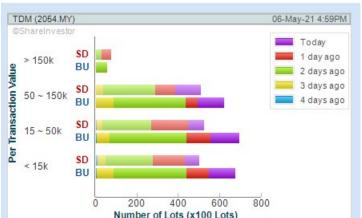






TDM BERHAD (2054)





GROWTH STOCKS

Price & Total Shareholder Return (As at Yesterday)

Fundamental Analysis

Definition

A growth company is any company whose business generates significant positive cash flows or earnings which increase at significantly faster rates than the overall economy. A growth company tends to have very profitable reinvestment opportunities for its own retained earnings.

Chart Guide

Total Shareholder Return (TSR) combines share price appreciation and dividends paid to show the total return to the shareholder expressed as a percentage.



- ShareInvestor WebPro > Screener > Market Screener (FA & TA) > select BURSA
- Fundamental Analysis Conditions tab > select (i) Free Cash Flow, (ii) Revenue Growth, (iii) Gross Profit (Earnings) Margin, (iv) Quality of Earnings, (v) Total Shareholder Returns,
- Fundamental Analysis Conditions tab >select (vi) Total Shareholder Returns

- Free Cash Flow select (more than) type (1) for the past select (1) financial year(s) Revenue Growth select (more than) type (1) for the past select (1) financial year(s) Gross Profit (Earnings) Margin select (more than) type (30) % for the past select (1) financial
- year(s)
 Quality of Earnings select (more than) type (1) for the past select (1) financial year(s)
 Total Shareholder Return select (more than) type (5) % for the past select (3) financial year(s)
 Total Shareholder Return select (more than) type (5) % for the past select (5) financial year(s)
- > click Save Template > Create New Template type (Growth
- Companies) > click Create > click Save Template as > select Growth Companies > click

- Save

 > click Screen Now (may take a few minutes)

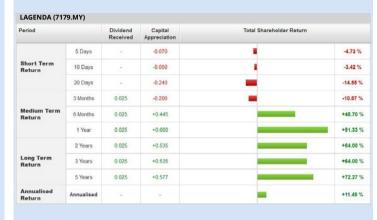
 > Sort By: Select (Revenue Growth) Select (Desc)

 > Mouse over stock name > Factsheet > looking for Total Shareholder Return



LAGENDA PROPERTIES BERHAD (7179)







RUBBEREX CORPORATION (M) BERHAD (7803)



Period		Dividend Capital Received Appreciation		Total Shareholder Return	
	5 Days		-0.230	1	-16.91 %
Short Term Return	10 Days	(4)	-0.270	1	-19.29 %
	20 Days	¥	+0.040		+3.67 %
Medium Term Return 6 Me	3 Months	~	-0.570	4	-33.63 %
	6 Months		-1.150	•	-50.44 %
	1 Year	0	+0.563	-	+99.29 5
	2 Years	0.020	+0.970		+618.75
Long Term Return	3 Years	0.038	+0.943		+524.60
	5 Years	0.075	+0.868		+359.92
Annualised Return	Annualised				+35.69 9



FOCUS DYNAMICS GROUP BERHAD (0116)



Period Dividend Capital		Total Shareholder Return			
Received Appreciation					
	5 Days		-0.040		-30.77 %
Short Term Return	10 Days	-	-0.025		-21.74 %
	20 Days	2	-0.365	-	-80.22 %
Medium Term Return	3 Months	10	-0.565	-	-86.05 %
	6 Months	12	-0.575	-	-86.47 %
	1 Year		-0.123		-57.75 %
	2 Years	- 6	+0.052		+136.84 9
Long Term Return	3 Years	-	+0.045	-	+100.00 *
	5 Years		+0.078		+650.00 1
Annualised Return	Annualised		-		+49.63 %



TOP GLOVE CORPORATION **BERHAD**



Period		Dividend Capital Received Appreciation		Total Shareholder Return	
	5 Days	×	-0.610	1	-10.76 %
Short Term Return	10 Days		-0.390	1	-7.16 %
	20 Days	19	+0.150	ı	+3.05 %
Medium Term	3 Months	0.252	-1.760		-22.11 %
	6 Months	0.417	-3.040		-32.38 %
	1 Year	0.602	+2.700		+139.92 %
	2 Years	0.677	+3.457		+257.89 %
Long Term Return	3 Years	0.797	+3.423		+257.79 %
	5 Years	1.087	+4.192		+608.18 %
Annualised Return	Annualised		4)	•	+47.92 %



SUPERMAX CORPORATION BERHAD (7106)



SUPERMX (71)	06.MY)				
Period		Dividend Capital Received Appreciation		Total Shareholder Return	
	5 Days	14	-1.000	1	-17.04 %
Short Term 10 D	10 Days		-0.670		-12.09 %
	20 Days	-	+0.840	1	+20.84 %
Medium Term Return 6 Month	3 Months	0.038	-1.910		-27.61 %
	6 Months	0.038	-3.970		-44.48 %
	1 Year	0.038	+3.440		+243.22 %
	2 Years	0.038	+4.120	E.	+554.40 %
Long Term Return	3 Years	0.103	+4.145		+585.93 %
	5 Years	0.188	+4.202		+657.19 %
Annualised Return	Annualised				+49.91 %

as a percentage.

DIVIDEND STOCKS

Price & Total Shareholder Return (As at Yesterday)

Fundamental Analysis

Definition

A dividend company is any company that pays out regular dividends. It is usually a well-established company with a track record of distributing earnings back to shareholders. **Chart Guide**

Total Shareholder Return (TSR) combines share price appreciation and dividends paid to show the total return to the shareholder expressed



SHAREINVESTOR
WEBPR

GUIDE

ShareInvestor WebPro > Screener > Market Screener (FA & TA) > select

- Fundamental Analysis Conditions tab > select (i) Dividend Yield, (ii) Dividend Payout, (iii) Total Debt To Equity, (iv) Total Shareholder Returns > click Add Criteria
- · Fundamental Analysis Conditions tab >select (v) Total Shareholder Returns
- Dividend Yield select (more than) type (5) % for the past select (1) financial year(s) Dividend Payout (Historical) select (more than) type (0.5) times for the past select (1)
- Total Debt To Equity select (less than) type (1) for the past select (1) financial year(s)
 Total Shareholder Return select (more than) type (5) % for the past select (3) financial
- year(s) Total Shareholder Return select (more than) type (5) % for the past select (5) financial
- > click Save Template > Create New Template type (Dividend Companies) > click Create > click Save Template as > select Dividend Companies >

- click Save > click Screen Now (may take a few minutes) > Sort By: Select (Dividend Yield) Select (Desc) > Mouse over stock name > Factsheet > looking for Total Shareholder Return



ZHULIAN CORPORATION BERHAD (5131)







TALIWORKS CORPORATION BERHAD (8524)



Period		Dividend Received		Total Shareholder Return	
	5 Days		-0.010	1	-1.18 %
Short Term Return 10 Days 20 Days	10 Days		+0.005		+0.60 %
	20 Days	12	-0.010		-1.18 %
Madium Term	3 Months	0.017	-0.005)	+1.43 %
	6 Months	0.033	+0.030		+7.83 %
	1 Year	0.066	+0.020		+10.65 %
	2 Years	0.119	-0.135	1	-1.65 %
Long Term Return	3 Years	0.183	+0.334		+103.19 *
	5 Years	0.323	-0.005		+37.86 %
Annualised Return	Annualised				+6.63 %



FIMA CORPORATION BERHAD (3107)



Period		Dividend Capital Received Appreciation		Total Shareholder Return	
	5 Days	×	-0.030		-1.66 %
Short Term Return	10 Days		-0.020	1	-1.11.%
	20 Days	Q.	-0.040		-2.20 %
	3 Months		+0.010		+0.56 %
Medium Term 8 Months Return 1 Year	6 Months	0.050	+0.320		+25.34 %
	1 Year	0.125	+0.410		+39.05 %
	2 Years	0.250	-0.160	-	+4.64 %
Long Term Return	3 Years	0.375	-0.128		+12.95 %
	5 Years	0.600	-0.402		+9.07 %
Annualised Return	Annualised		*	•	+1.75 %



PANASONIC MANUFACTURING **MALAYSIA**



PANAMY (371	9.MY)				
Period		Dividend Received	Capital Appreciation	Total Shareholder Ret	urn
	5 Days	(K	-0.360	1	-1.14 %
Short Term Return	10 Days		-0.320	1	-1.02 %
	20 Days	-	+0.760		+2.50 %
	3 Months		+1.080		+3.59 %
Medium Term Return	6 Months	0.150	+2.360		+8.72 %
	1 Year	1.980	-0.180	-	+5.75 %
	2 Years	4.240	-6.680	-	-6.45 %
Long Term Return	3 Years	6.720	-2.992		+10.92 9
	5 Years	9.290	+3.347		+45.43 %
Annualised Return	Annualised			_	+7.78 %



UNITED PLANTATIONS BERHAD (2089)



UTDPLT (2089	.101 1)				
Period		Dividend Received	Capital Appreciation	Total Shareholder Return	1
	5 Days		-0.180		-1.27 %
Short Term Return	10 Days	0.650	-0.161		+3.45 %
	20 Days	0.650	+0.110		+5.46 %
Medium Term Return	3 Months	0.650	+0.226		+6.35 %
	6 Months	0.850	+0.292	-	+8.32 %
	1 Year	0.850	+2.025		+23.97 %
	2 Years	2.200	+1.649		+31.11 9
Long Term Return	3 Years	3.600	+1.863		+44.94 %
	5 Years	6.250	+2.962		+83.31 %
Annualised Return	Annualised		-	_	+12.88 %

\$\ SHAREINVESTOF WEBPR@\\ step-by-step GUIDE

ShareInvestor WebPro > **Screener** > Predefined TA Screens > select market BURSA > Most Long Signals > click Scan Results or mouse over each company > Charts > click Interactive Charts for Price & Volume Distribution

Definition

Top 10 stocks with Technical Analysis plus Pattern Matching by 60 pre-defined indicators by the system showing a higher probability of bullish sentiment on the share price.



CARIMIN PETROLEUM BERHAD (5257)

CARIMIN

Price updated at 06 May 2021 16:59

Last: 0.735	Change: -	Volume: 32,106
Last: U.733	Change (%): -	Range: 0.700 - 0.735

TA Scanner Results based on historical data up to 06 May 2021

Condition	Signal	Explanation
Bollinger Band: Bullish Long Term Volatility Breakout and Trending	Long	Close price above upper bollinger band(33,1). Volume above average volume(50). Average volume(50) is above 300,000.
Bollinger Band: Bullish Short Term Volatility Breakout and Trending	Long	Close price above upper bollinger band(33,1). Volume above average volume(10). Average volume(10) is above 300,000.
Bollinger Band: High Above Upper Bollinger Band	Neutral	High above upper bollinger band(20,2). Average volume(5) is above 100,000.
DM: Bullish Directional Movement	Long	-DI(14) crossed below +DI(14)
Donchian Channels: High Above Upper Donchian Channels	Long	High crossed above the upper Donchian Channel(14,4)
Parabolic SAR: Bearish Parabolic SAR Reversal	Neutral	Parabolic SAR 1 day ago above close price 1 day ago for the last 5 days. Parabolic SAR below close price
RSI: Short Term RSI 50 Bullish Crossover	Long	RSI(20) crossed above 50 within the last 1 day and RSI(20) 1 day ago below 50 for the last 5 days. Volume above average volume(125). Average volume(5) is above 100,000.
Volume: Volume Spike	Long	1. Volume is more than 500% above average volume(10). 2. Volume above 200000. 3. Close price above 0.10
Williams %R: Bearish Williams %R	Short	1. Williams %R(26) between 0 and -20. 2. Average volume(5) is above 100,000.



UZMA BERHAD (7250)

UZMA

Price updated at 06 May 2021 16:58

Last: 0.705	Change: -0.005	Volume: 34,008
Last: 0.705	Change (%): -0.70	Range: 0.675 - 0.705

TA Scanner Results based on historical data up to 06 May 2021

Condition	Signal	Explanation
DM: Bullish Directional Movement	Long	-DI(14) crossed below +DI(14)
MACD: Bullish MACD Crossover	Long	MACD(12,26) diff line crossed above the MACD(12,26) signal line. MACD Histogram(12,26) is above 0.
RSI: Short Term RSI 50 Bullish Crossover	Long	RSI(20) crossed above 50 within the last 1 day and RSI(20) 1 day ago below 50 for the last 5 days. Volume above average volume(125). Average volume(5) is above 100,000.
Volume: 10 Days large value Buy Up trade	Long	1. 150K value Buy Up greater than Sell Down by 20% for 10 days. 2. 50K-100K value Buy Up greater than Sell Down by 20% for 10 days. 3. Average volume(10) is above 1000000
Volume: 5 Days large value Buy Up trade	Long	1. 150K value Buy Up greater than Sell Down by 20% for 5 days. 2. 50K-100K value Buy Up greater than Sell Down by 20% for 5 days. 3. Average volume(10) is above 1000000



STAR MEDIA GROUP BERHAD (6084)

STAR

Price updated at 06 May 2021 16:55

Thee apadeed at 00 ma	, 2021 10.33	
0 400	Change: -0.010	Volume: 15,078
Last: 0.400	Change (%): -2.44	Range: 0.395 - 0.410

TA Scanner Results based on historical data up to 06 May 2021

Condition Signal Expla

Condition	Signal	Explanation
DM: Bullish Directional Movement	Long	-DI(14) crossed below +DI(14)
MA: Medium Term Bearish Moving Average Crossover	Short	MA(25) crossed below MA(50) within the last 1 day.
RSI: Short Term RSI 50 Bullish Crossover	Long	RSI(20) crossed above 50 within the last 1 day and RSI(20) 1 day ago below 50 for the last 5 days. Volume above average volume(125). Average volume(5) is above 100,000.
Stochastic: Fast Stochastic Buy Signal	Long	1. Fast Stochastic(15,5) %K crossed above 20. 2. Fast Stochastic(15,5) %K 1 day ago was below 20 for the last 5 days. 3. Average volume(30) is above 50000
Volume: 10 Days large value Buy Up trade	Long	1. 150K value Buy Up greater than Sell Down by 20% for 10 days. 2. 50K-100K value Buy Up greater than Sell Down by 20% for 10 days. 3. Average volume(10) is above 1000000
Volume: 5 Days large value Buy Up trade	Long	1. 150K value Buy Up greater than Sell Down by 20% for 5 days. 2. 50K-100K value Buy Up greater than Sell Down by 20% for 5 days. 3. Average volume(10) is above 1000000



PANTECH GROUP HOLDINGS BERHAD (5125)

PANTECH

Price updated at 06 May 2021 16:58

. 0 555	Change: -	Volume: 74,665
Last: 0.555	Change (%): -	Range: 0.520 - 0.575

TA Scanner Results based on historical data up to 06 May 2021

Condition	Signal	Explanation
Bollinger Band: High Above Upper Bollinger Band	Neutral	High above upper bollinger band(20,2). Average volume(5) is above 100,000.
Chaikin Volatility: Increasing Chaikin Volatility	Neutral	Chaikin Volatility(10,10) has been increasing for 5 days
Donchian Channels: High Above Upper Donchian Channels	Long	High crossed above the upper Donchian Channel(14,4)
MACD: Bullish MACD Crossover	Long	1. MACD(12,26) diff line crossed above the MACD(12,26) signal line. 2. MACD Histogram(12,26) is above 0.
Price: New 52 Week High	Long	1. Stock reach a new 52 week high. 2. Average volume(30) is above 50000.
Volume: 10 Days large value Buy Up trade	Long	1. 150K value Buy Up greater than Sell Down by 20% for 10 days. 2. 50K-100K value Buy Up greater than Sell Down by 20% for 10 days. 3. Average volume(10) is above 1000000
Volume: 5 Days large value Buy Up trade	Long	1. 150K value Buy Up greater than Sell Down by 20% for 5 days. 2. 50K-100K value Buy Up greater than Sell Down by 20% for 5 days. 3. Average volume(10) is above 1000000



LEADER STEEL HOLDINGS BERHAD (9881)

Explanation

Average volume(10) is above 1000000
 Average Volume(20) has been increasing over the last 2 weeks.

2. Average volume(20) is above 100000 1. Williams %R(26) between 0 and -20. 2. Average volume(5) is above 100,000.

LSTEEL

Price updated at 06 May 2021 16:59

Condition

	0 905	Change: +0.005	Volume: 152,224		
	Last: 0.805	Change (%): +0.63	Range: 0.755 - 0.825		
TA Scanner Results based on historical data up to 06 May 2021					

Signal

Bollinger Band: High Above Upper Bollinger Band 1. High above upper bollinger band(20,2). Neutral 2. Average volume(5) is above 100,000. 1. CCI(26) above 100 and CCI(26) 1 day ago increasing for the last 3 days. 2. CCI(26) below CCI(26) 1 day ago CCI: Bearish CCI Overbought And Reversing Chaikin Volatility: Increasing Chaikin Volatility(10,10) has been Chaikin Volatility increasing for 5 days 1. Stock reach a new 52 week high. 2. Average volume(30) is above 50000. Price: New 52 Week High 1. 150K value Buy Up greater than Sell Down by 20% for 10 days. 2. 50K-100K value Buy Up greater than Sell Down by 20% for 10 days. 3. Average volume(10) is above 1000000 Volume: 10 Days large value Buy Up trade Volume: 5 Days large value Buy Up trade 1. 150K value Buy Up greater than Sell Down by 20% for 5 days. 2. 50K-100K value Buy Up greater than Sell Down by 20% for 5 days.



Williams %R: Bearish Williams %R

Volume: Consecutive Days Of Increasing Average

EURO HOLDINGS BERHAD (7208)

EURO

Price updated at 06 May 2021 16:58

Last:	2 040	Change: -0.160	Volume: 33,727
	2.940	Change (%): -5.16	Range: 2.940 - 3.110

TA Scanner Results based on historical data up to 06 May 2021

Condition	Signal	Explanation
CCI: Bullish CCI Oversold And Reversing	Long	1. CCI(26) below -100 and CCI(26) 1 day ago decreasing for the last 3 days. 2. CCI(26) above CCI(26) 1 day ago
Price: Consecutive Days Loss	Short	Close price has been decreasing over the last 5 days. Average volume(5) is above 100,000.
Volume: 10 Days large value Buy Up trade	Long	1. 150K value Buy Up greater than Sell Down by 20% for 10 days. 2. 50K-100K value Buy Up greater than Sell Down by 20% for 10 days. 3. Average volume(10) is above 1000000
Volume: 5 Days large value Buy Up trade	Long	1. 150K value Buy Up greater than Sell Down by 20% for 5 days. 2. 50K-100K value Buy Up greater than Sell Down by 20% for 5 days. 3. Average volume(10) is above 1000000
Williams %R: Bullish Williams %R	Long	1. Williams %R(26) between -80 and -100. 2. Average volume(5) is above 100,000.

Disclaimer: The information on this page is provided as a service to readers. It does not constitute financial advice and/or any investment recommendations. Past performance is not indicative of future results. We assume no liability for damages resulting from or arising out of the use of such information. It would be best if you did your own research to make your personal investment decisions wisely or consult a licenced investment advisor.



SOUTHERN STEEL BERHAD (5665)

SSTEEL

Price updated at 06 May 2021 16:59

Last: 1.190	Change: +0.020	Volume: 35,108
Last: 1.190	Change (%): +1.71	Range: 1.060 - 1.200

TA Scanner Results based on historical data up to 06 May 2021

Condition	Signal	Explanation
Bollinger Band: High Above Upper Bollinger Band	Neutral	High above upper bollinger band(20,2). Average volume(5) is above 100,000.
CCI: Bearish CCI Overbought And Reversing	Short	1. CCI(26) above 100 and CCI(26) 1 day ago increasing for the last 3 days. 2. CCI(26) below CCI(26) 1 day ago
Price: New 52 Week High	Long	1. Stock reach a new 52 week high. 2. Average volume(30) is above 50000.
Volume: 10 Days large value Buy Up trade	Long	1. 150K value Buy Up greater than Sell Down by 20% for 10 days. 2. 50K-100K value Buy Up greater than Sell Down by 20% for 10 days. 3. Average volume(10) is above 1000000
/olume: 5 Days large value Buy Up trade	Long	1. 150K value Buy Up greater than Sell Down by 20% for 5 days. 2. 50K-100K value Buy Up greater than Sell Down by 20% for 5 days. 3. Average volume(10) is above 1000000
Volume: Consecutive Days Of Increasing Average Volume	Long	Average Volume(20) has been increasing over the last 2 weeks. Average volume(20) is above 100000
Williams %R: Bearish Williams %R	Short	1. Williams %R(26) between 0 and -20. 2. Average volume(5) is above 100,000.



ENGTEX GROUP BERHAD (5056)

ENGTEX

Price updated at 06 May 2021 16:59

Last: 0.865	Change: +0.010	Volume: 251,731		
Last: 0.803	Change (%): +1.17	Range: 0.810 - 0.905		

TA Scanner Results based on historical data up to 06 May 2021

TA Scariner Results based on the	·	3 dp to 00 Mdy 2021
Condition	Signal	Explanation
Bollinger Band: High Above Upper Bollinger Band	Neutral	1. High above upper bollinger band(20,2). 2. Average volume(5) is above 100,000.
Price: New 52 Week High	Long	1. Stock reach a new 52 week high. 2. Average volume(30) is above 50000.
Volume: 10 Days large value Buy Up trade	Long	1. 150K value Buy Up greater than Sell Down by 20% for 10 days. 2. 50K-100K value Buy Up greater than Sell Down by 20% for 10 days. 3. Average volume(10) is above 1000000
Volume: 5 Days large value Buy Up trade	Long	1. 150K value Buy Up greater than Sell Down by 20% for 5 days. 2. 50K-100K value Buy Up greater than Sell Down by 20% for 5 days. 3. Average volume(10) is above 1000000
Volume: Consecutive Days Of Increasing Average Volume	Long	Average Volume(20) has been increasing over the last 2 weeks. Average volume(20) is above 100000
Volume: Volume Spike	Long	Volume is more than 500% above average volume(10). Volume above 200000. Close price above 0.10



DATAPREP HOLDINGS BERHAD (8338)

DATAPRP

Price updated at 06 May 2021 16:59

Last: 1.960	Change: +0.010	Volume: 1,148,039		
Last: 1.960	Change (%): +0.51	Range: 1.680 - 2.200		

TA Scanner Results based on historical data up to 06 May 2021

A Scanner Results based on historical data up to 06 May 2021					
Condition	Signal	Explanation			
Candlestick: Bullish Engulfing	Long	Bullish: Engulfing			
DM: Bullish Directional Movement	Long	-DI(14) crossed below +DI(14)			
Historical Volatility: Increasing Historical Volatility	Neutral	Historical Volatility(100,365) increasing for the last 10 days			
MACD: Bullish MACD Crossover	Long	1. MACD(12,26) diff line crossed above the MACD(12,26) signal line. 2. MACD Histogram(12,26) is above 0.			
Volume: Consecutive Days Of Increasing Average Volume	Long	Average Volume(20) has been increasing over the last 2 weeks. Average volume(20) is above 100000			



PENSONIC HOLDINGS BERHAD (9997)

PENSONI

Price updated at 06 May 2021 16:57

0 0 5 5	Change: +0.035	Volume: 44,279			
Last: 0.855	Change (%): +4.27	Range: 0.820 - 0.890			
TA Scanner Results based on historical data up to 06 May 2021					

Scanner Results based on historical data up to 06 May 2021

Condition	Signal	Explanation
Bollinger Band: Bullish Short Term Volatility Breakout and Trending	Long	Close price above upper bollinger band(33,1). Volume above average volume(10). Average volume(10) is above 300,000.
Bollinger Band: High Above Upper Bollinger Band	Neutral	1. High above upper bollinger band(20,2). 2. Average volume(5) is above 100,000.
Donchian Channels: High Above Upper Donchian Channels	Long	High crossed above the upper Donchian Channel(14,4)
MACD: Bullish MACD Crossover	Long	MACD(12,26) diff line crossed above the MACD(12,26) signal line. MACD Histogram(12,26) is above 0.
Price: New 52 Week High	Long	1. Stock reach a new 52 week high. 2. Average volume(30) is above 50000.



Insider Activity

Definition

Insider Activity shows the trades made by substantial shareholders or directors of the company. Purchases by the directors and company share buyback may indicate the share price is undervalued and brings confidence to the price trend of the share price.



ShareInvestor WebPro > Fundamental > Insider Trades > click Search tab > Select Bursa > **click Stock name** > scroll up and leave at <Select Counter> Type Date Range for Announcement Date > click Search

7 Apr 2021 - 28 Apr 2021 2 Apr 2021 - 22 Apr 2021 7 Apr 2021 - 27 Apr 2021	Stock Name	Buyer/ Seller Name [Classification]	/ (Sold) ['000] Total	No. of Shar Trade [Total	
2 Apr 2021 - 22 Apr 2021	3A		Total	Total	
2 Apr 2021 - 22 Apr 2021	3A				% Не
		MR TEO KWEE HOCK [SSH]	-976	48,113	9.814
7 Apr 2021 - 27 Apr 2021	3A	MR TEO KWEE HOCK [SSH]	28	49,089	10.01
	ADVENTA	MISS KWEK SIEW LENG [DIR/CEO]	-650		-
7 Apr 2021 - 27 Apr 2021	ADVENTA	MR TOH SENG THONG [DIR/CEO]	-140		
7 Apr 2021 - 27 Apr 2021	ADVENTA	DATO DR NORRAESAH BINTI HAJI MOHAMAD [DIR/CEO]	-140		
6 Apr 2021 - 26 Apr 2021	AEON	EMPLOYEES PROVIDENT FUND BOARD [SSH]	-43	166,544	11.86
2 Apr 2021 - 22 Apr 2021	AEON	EMPLOYEES PROVIDENT FUND BOARD [SSH]	-228	166,587	11.86
1 Apr 2021 - 21 Apr 2021	AEON	EMPLOYEES PROVIDENT FUND BOARD [SSH]	-105	166,815	11.8
7 Apr 2021 - 27 Apr 2021	AEONCR	STANDARD LIFE ABERDEEN PLC (REFER TO REMARKS) [SSH]	7	16,255	6.36
7 Apr 2021 - 27 Apr 2021	AEONCR	ABERDEEN ASSET MANAGEMENT PLC [SSH]	7	16,255	6.36
6 Apr 2021 - 26 Apr 2021	AEONCR	STANDARD LIFE ABERDEEN PLC (REFER TO REMARKS) [SSH]	9	16,247	6.36
6 Apr 2021 - 26 Apr 2021	AEONCR	ABERDEEN ASSET MANAGEMENT PLC [SSH]	9	16,247	6.36
2 Apr 2021 - 22 Apr 2021	AEONCR	STANDARD LIFE ABERDEEN PLC (REFER TO REMARKS) [SSH]	15	16,239	6.36
2 Apr 2021 - 22 Apr 2021	AEONCR	ABERDEEN ASSET MANAGEMENT PLC [SSH]	15	16,239	6.36
7 Apr 2021 - 27 Apr 2021	AIRPORT	KUMPULAN WANG PERSARAAN (DIPERBADANKAN) [SSH]	26	91,024	5.48
3 Apr 2021 - 23 Apr 2021	AIRPORT	EMPLOYEES PROVIDENT FUND BOARD [SSH]	853	242,792	14.6
2 Apr 2021 - 22 Apr 2021	AIRPORT	EMPLOYEES PROVIDENT FUND BOARD [SSH]	186	241,940	14.5
2 Apr 2021 - 22 Apr 2021	AIRPORT	KUMPULAN WANG PERSARAAN (DIPERBADANKAN) [SSH]	10	90,998	5.48
1 Apr 2021 - 21 Apr 2021	AIRPORT	EMPLOYEES PROVIDENT FUND BOARD [SSH]	800	241,754	14.5
6 Apr 2021 - 26 Apr 2021	ALLIANZ	EMPLOYEES PROVIDENT FUND BOARD [SSH]	4	10,251	5.78
1 Apr 2021 - 21 Apr 2021	ALLIANZ	EMPLOYEES PROVIDENT FUND BOARD [SSH]	26	10,247	5.78
2 Apr 2021 - 23 Apr 2021	AMTEL	GAINFACTOR SDN. BHD. [SSH]	-297	11,957	12.2
6 Apr 2021 - 26 Apr 2021	AMWAY	EMPLOYEES PROVIDENT FUND BOARD [SSH]	-15	11,106	6.75
3 Apr 2021 - 23 Apr 2021	AMWAY	EMPLOYEES PROVIDENT FUND BOARD [SSH]	-23	11,121	6.76
2 Apr 2021 - 22 Apr 2021	AMWAY	EMPLOYEES PROVIDENT FUND BOARD [SSH]	-4	11,144	6.77
1 Apr 2021 - 21 Apr 2021	AMWAY	EMPLOYEES PROVIDENT FUND BOARD [SSH]	-9	11,148	6.78
6 Apr 2021 - 26 Apr 2021	ANCOMLB	DATO' SIEW KA WEI [DIR/CEO]	-50	162,696	34.3
6 Apr 2021 - 26 Apr 2021	ANCOMLB	DATO' SIEW KA WEI [SSH]	-50	162,696	34.3
1 Apr 2021 - 21 Apr 2021	ANCOMLB	DATO' SIEW KA WEI [SSH]	-50	162,746	34.3
1 Apr 2021 - 21 Apr 2021	ANCOMLB	DATO' SIEW KA WEI [DIR/CEO]	-50	162,746	34.3
7 Apr 2021 - 27 Apr 2021	ANNJOO	DATUK KAMARUDIN BIN MD ALI [DIR/CEO]	-10	80	0.01
6 Apr 2021 - 26 Apr 2021	ANNJOO	DATUK KAMARUDIN BIN MD ALI [DIR/CEO]	-15	90	0.01
3 Apr 2021 - 26 Apr 2021	ANNJOO	MR LIM SENG QWEE [SSH]	-55	255,110	47.2
2 Apr 2021 - 22 Apr 2021	ANNJOO	MR LIM KIEN LIP [DIR/CEO]	5	118	0.02
3 Apr 2021 - 23 Apr 2021	ASIAFLE	FMR LLC [SSH]	69	12,880	6.61
3 Apr 2021 - 23 Apr 2021	ASIAFLE	ABIGAIL P. JOHNSON [SSH]	69	12,880	6.61
3 Apr 2021 - 23 Apr 2021	ASIAFLE	FIDELITY MANAGEMENT & RESEARCH COMPANY LLC [SSH]	69	12,833	6.58
2 Apr 2021 - 22 Apr 2021	ASIAFLE	FMR LLC [SSH]	9	12,811	6.57
2 Apr 2021 - 22 Apr 2021	ASIAFLE	ABIGAIL P. JOHNSON [SSH]	9	12,811	6.57
2 Apr 2021 - 22 Apr 2021	ASIAFLE	FIDELITY MANAGEMENT & RESEARCH COMPANY LLC [SSH]	9	12,764	6.55
6 Apr 2021 - 26 Apr 2021	ASTRO	EMPLOYEES PROVIDENT FUND BOARD ("EPF") [SSH]	-3,000	407,315	7.81
3 Apr 2021 - 23 Apr 2021	ASTRO	EMPLOYEES PROVIDENT FUND BOARD ("EPF") [SSH]	-3,000	410,315	7.86
2 Apr 2021 - 22 Apr 2021	ASTRO	EMPLOYEES PROVIDENT FUND BOARD ("EPF") [SSH]	-1,000	413,315	7.92
7 Apr 2021 - 27 Apr 2021	AWANTEC	MR BALDESH SINGH A/L MANMOHAN SINGH [DIR/CEO]	250	250	7.01
7 Apr 2021 - 27 Apr 2021	AWANTEC	MR CHAN WAN SIEW [DIR/CEO]	96	96	2.70
7 Apr 2021 - 27 Apr 2021	AWANTEC	MISS GINNY YEOW MEI YING [DIR/CEO]	18	18	0.50
7 Apr 2021 - 27 Apr 2021	AWANTEC	PUAN HAFIDAH AMAN BINTI HASHIM [DIR/CEO]	10	10	0.28
7 Apr 2021 - 27 Apr 2021	AWANTEC	PROFESSOR EMERITUS DATO' DR. HASSAN BIN SAID [DIR/CEO]	10	10	0.28
8 Apr 2021 - 28 Apr 2021	AXREIT	KUMPULAN WANG PERSARAAN (DIPERBADANKAN) [SSH]	-260	174,509	12.0
3 Apr 2021 - 23 Apr 2021	AXREIT	EMPLOYEES PROVIDENT FUND BOARD [SSH]	-100	214,135	14.8
Apr 2021 - 26 Apr 2021	AXREIT	KUMPULAN WANG PERSARAAN (DIPERBADANKAN) [SSH]	-80	174,769	12.0
2 Apr 2021 - 22 Apr 2021	AXREIT	EMPLOYEES PROVIDENT FUND BOARD [SSH]	450	214,235	14.8
3 Apr 2021 - 23 Apr 2021	AXREIT	KUMPULAN WANG PERSARAAN (DIPERBADANKAN) [SSH]	-200	174,849	12.0
2 Apr 2021 - 22 Apr 2021	AXREIT	KUMPULAN WANG PERSARAAN (DIPERBADANKAN) [SSH]	-200	175,049	12.1
8 Apr 2021 - 28 Apr 2021	BAUTO	STANDARD LIFE ABERDEEN PLC AND ITS SUBSIDIARIES (REFER TO REMARKS) [SSH]	321	69,803	6.01
8 Apr 2021 - 28 Apr 2021	BAUTO	ABERDEEN ASSET MANAGEMENT PLC [SSH]	321	69,803	6.01
8 Apr 2021 - 28 Apr 2021	BAUTO	ABERDEEN STANDARD INVESTMENTS (MALAYSIA) SDN BHD [SSH]	321	68,606	5.90
7 Apr 2021 - 28 Apr 2021	BAUTO	DATO' AMER HAMZAH BIN AHMAD [SSH]	200	166,725	14.3
7 Apr 2021 - 28 Apr 2021	BAUTO	DATO' SRI YEOH CHOON SAN [DIR/CEO]	200	165,770	14.2
7 Apr 2021 - 28 Apr 2021 7 Apr 2021 - 28 Apr 2021	BAUTO	DATO' SRI YEOH CHOON SAN [SINCEO]	200	165,770	14.2
7 Apr 2021 - 28 Apr 2021 7 Apr 2021 - 28 Apr 2021	BAUTO	DATO' LEE KOK CHUAN [SSH]	300	164,122	14.2
					_
7 Apr 2021 - 28 Apr 2021	BAUTO	DATO' LEE KOK CHUAN [DIR/CEO]	300	164,122	14.1
7 Apr 2021 - 28 Apr 2021	BAUTO	DYNAMIC MILESTONE SDN BHD [SSH]	200	162,281	13.9
	BAUTO	DATO' AMER HAMZAH BIN AHMAD [SSH]	130	166,525	14.3
	BAUTO	DATO' SRI YEOH CHOON SAN [SSH]	130	165,570	14.2
2 Apr 2021 - 23 Apr 2021		DATO' SRI YEOH CHOON SAN [DIR/CEO]	130	165,570	14.2
2 Apr 2021 - 23 Apr 2021 2 Apr 2021 - 23 Apr 2021	BAUTO				
2 Apr 2021 - 23 Apr 2021 2 Apr 2021 - 23 Apr 2021 2 Apr 2021 - 23 Apr 2021 2 Apr 2021 - 23 Apr 2021	BAUTO BAUTO	DATO' LEE KOK CHUAN [DIR/CEO]	130	163,822	14.1
2 Apr 2021 - 23 Apr 2021 2 Apr 2021 - 23 Apr 2021 2 Apr 2021 - 23 Apr 2021			130 130	163,822 163,822	-
2 Apr 2021 - 23 Apr 2021 2 Apr 2021 - 23 Apr 2021 2 Apr 2021 - 23 Apr 2021 2 Apr 2021 - 23 Apr 2021	BAUTO	DATO' LEE KOK CHUAN [DIR/CEO]			14.1 14.1 13.9
2 Apr 2021 - 23 Apr 2021 2 Apr 2021 - 23 Apr 2021	BAUTO	DATO' LEE KOK CHUAN [DIR/CEO] DATO' LEE KOK CHUAN [SSH]	130	163,822	14.1

Effective Change Bath	Stock	Buyoy/ Solloy Name (Classification)	Bought / (Sold)	No. of Sha Trade	
Effective Change Date	Name	Buyer/ Seller Name [Classification]	['000] Total	Total	[000] % He
23 Apr 2021 - 23 Apr 2021	BCMALL	M N C WIRELESS BERHAD [SSH]	31,400	40,900	6.535
26 Apr 2021 - 26 Apr 2021	ВІМВ	EMPLOYEES PROVIDENT FUND BOARD [SSH]	1,710	280,300	13.50
22 Apr 2021 - 22 Apr 2021	BIMB	PERMODALAN NASIONAL BERHAD [SSH]			
22 Apr 2021 - 22 Apr 2021	ВІМВ	YAYASAN PELABURAN BUMIPUTRA [SSH]			
21 Apr 2021 - 21 Apr 2021	BIMB	LEMBAGA TABUNG HAJI [SSH]	12,000	997,114	48.0
21 Apr 2021 - 21 Apr 2021	BIMB	EMPLOYEES PROVIDENT FUND BOARD [SSH]	45,869	278,590	13.4
27 Apr 2021 - 28 Apr 2021	BJCORP	ENCIK ABDUL JALIL BIN ABDUL RASHEED [DIR/CEO]	3,051	142,071	2.82
26 Apr 2021 - 26 Apr 2021	BJCORP	TAN SRI DATO' SERI VINCENT TAN CHEE YIOUN [DIR/CEO]	5,000	2,466,862	49.0
26 Apr 2021 - 26 Apr 2021	BJCORP-LD	TAN SRI DATO' SERI VINCENT TAN CHEE YIOUN [DIR/CEO]	-5,000	320,125	55.8
27 Apr 2021 - 27 Apr 2021	BJFOOD	TAN SRI DATO' SERI VINCENT TAN CHEE YIOUN [SSH]	52	254,734	71.7
7 Apr 2021 - 27 Apr 2021	BONIA	MR CHIANG SANG SEM [DIR/CEO]	123	141,694	70.4
7 Apr 2021 - 27 Apr 2021	BONIA	MR CHIANG SANG SEM [SSH] MISS CHIANG MAY LING [DIR/CEO]	123	131,827	0.10
3 Apr 2021 - 23 Apr 2021 2 Apr 2021 - 23 Apr 2021	BONIA	MR CHIANG SANG SEM [DIR/CEO]	128	141,571	70.4
2 Apr 2021 - 22 Apr 2021	BONIA	DATO' SRI CHIANG FONG SENG [DIR/CEO]	21	5,839	2.90
7 Apr 2021 - 27 Apr 2021	BSTEAD	KUMPULAN WANG PERSARAAN (DIPERBADANKAN) [SSH]	-1,000	162,499	8.0
6 Apr 2021 - 26 Apr 2021	BSTEAD	KUMPULAN WANG PERSARAAN (DIPERBADANKAN) [SSH]	-550	163,499	8.0
3 Apr 2021 - 23 Apr 2021	BSTEAD	KUMPULAN WANG PERSARAAN (DIPERBADANKAN) [SSH]	-1,000	164,049	8.09
2 Apr 2021 - 22 Apr 2021	BSTEAD	KUMPULAN WANG PERSARAAN (DIPERBADANKAN) [SSH]	-500	165,049	8.14
3 Apr 2021 - 23 Apr 2021	BURSA	EMPLOYEES PROVIDENT FUND BOARD [SSH]	1,000	55,541	6.86
1 Apr 2021 - 21 Apr 2021	BURSA	EMPLOYEES PROVIDENT FUND BOARD [SSH]	232	54,541	6.7
6 Apr 2021 - 16 Apr 2021	CAELY	DATO' SRI GOH CHOON KIM [SSH]	7,114	55,852	23.
2 Apr 2021 - 22 Apr 2021	CAELY	DATO' WIRA NG CHUN HAU [DIR/CEO]	150	62,469	26.
2 Apr 2021 - 22 Apr 2021	CAELY	DATO' WIRA NG CHUN HAU [SSH]	150	62,469	26.
8 Apr 2021 - 28 Apr 2021	ССВ	JARDINE CYCLE & CARRIAGE LIMITED [SSH]	132	75,888	75.:
8 Apr 2021 - 28 Apr 2021	ССВ	JARDINE STRATEGIC SINGAPORE PTE LTD [SSH]	132	75,888	75.:
28 Apr 2021 - 28 Apr 2021	ССВ	JARDINE MATHESON HOLDINGS LIMITED [SSH]	132	75,888	75.:
8 Apr 2021 - 28 Apr 2021	ССВ	JSH ASIAN HOLDINGS LIMITED [SSH]	132	75,888	75.:
8 Apr 2021 - 28 Apr 2021	ССВ	JMH INVESTMENTS LIMITED [SSH]	132	75,888	75.:
6 Apr 2021 - 27 Apr 2021	ССВ	JARDINE CYCLE & CARRIAGE LIMITED [SSH]	7,741	75,756	75.
6 Apr 2021 - 27 Apr 2021	ССВ	JSH ASIAN HOLDINGS LIMITED [SSH]	7,741	75,756	75.
6 Apr 2021 - 27 Apr 2021	ССВ	JMH INVESTMENTS LIMITED [SSH]	7,741	75,756	75.
6 Apr 2021 - 27 Apr 2021	ССВ	JARDINE STRATEGIC SINGAPORE PTE LTD [SSH]	7,741	75,756	75.
26 Apr 2021 - 27 Apr 2021	ССВ	JMH INVESTMENTS LIMITED [SSH]	7,741	75,756	75.
26 Apr 2021 - 27 Apr 2021	ССВ	JARDINE STRATEGIC SINGAPORE PTE LTD [SSH]	7,741	75,756	75.
23 Apr 2021 - 23 Apr 2021	ССВ	JSH ASIAN HOLDINGS LIMITED [SSH]	212	68,015	67.
23 Apr 2021 - 23 Apr 2021	ССВ	JMH INVESTMENTS LIMITED [SSH]	212	68,015	67.
23 Apr 2021 - 23 Apr 2021	ССВ	JARDINE CYCLE & CARRIAGE LIMITED [SSH]	212	68,015	67.
23 Apr 2021 - 23 Apr 2021	ССВ	JARDINE STRATEGIC SINGAPORE PTE LTD [SSH]	212	68,015	67.
23 Apr 2021 - 23 Apr 2021	ССВ	JARDINE MATHESON HOLDINGS LIMITED [SSH]	212	68,015	67.
23 Apr 2021 - 23 Apr 2021	ССВ	JARDINE STRATEGIC HOLDINGS LIMITED [SSH]	212	68,015	67.5
27 Apr 2021 - 27 Apr 2021	CEPCO	FA SECURITIES SDN BHD [SSH]	-12	8,845	11.
26 Apr 2021 - 26 Apr 2021	CGB	MR CHEW HIAN TAT [SSH]	100	24,265	26.
22 Apr 2021 - 23 Apr 2021	CGB	MR CHEW HIAN TAT [SSH]	200	24,165	26.
27 Apr 2021 - 27 Apr 2021	CHEETAH	UBS GROUP AG [SSH]	-2	10,034	8.7
27 Apr 2021 - 27 Apr 2021	CHEETAH	UBS AG LONDON [SSH]	-2	10,034	8.7
27 Apr 2021 - 27 Apr 2021	CHEETAH	UBS AG [SSH]	-2	10,034	8.7
26 Apr 2021 - 26 Apr 2021	CHEETAH	UBS AG LONDON [SSH]	2	10,037	8.7
26 Apr 2021 - 26 Apr 2021	CHEETAH	UBS GROUP AG [SSH]	2	10,037	8.7
26 Apr 2021 - 26 Apr 2021	CHEETAH	UBS AG [SSH]	2	10,037	8.7
26 Apr 2021 - 26 Apr 2021	СННВ	TAN SRI LEE KIM TIONG @ LEE KIM YEW [SSH]	2	178,259	65.
26 Apr 2021 - 26 Apr 2021 22 Apr 2021 - 22 Apr 2021	CHHB	TAN SRI LEE KIM TIONG @ LEE KIM YEW [DIR/CEO]	158	178,259	65.
· · · · · · · · · · · · · · · · · · ·	CIHLDG	MR FUNG HEEN CHOON [DIR/CEO]	158	10,558	6.5
22 Apr 2021 - 22 Apr 2021	CIHLDG	MR FUNG HEEN CHOON [SSH]	17,604	1,613,722	16.5
23 Apr 2021 - 23 Apr 2021 22 Apr 2021 - 23 Apr 2021	CIMB	EMPLOYEES PROVIDENT FUND BOARD [SSH] KHAZANAH NASIONAL BERHAD [SSH]	32,316	2,737,063	27.
22 Apr 2021 - 23 Apr 2021	CIMB	KUMPULAN WANG PERSARAAN (DIPERBADANKAN) [SSH]	274	676,154	6.8
26 Apr 2021 - 26 Apr 2021	CMMT	EMPLOYEES PROVIDENT FUND BOARD [SSH]	65	283,477	13.
23 Apr 2021 - 23 Apr 2021	CMMT	EMPLOYEES PROVIDENT FUND BOARD [SSH]	43	283,412	13.
21 Apr 2021 - 21 Apr 2021	CMMT	EMPLOYEES PROVIDENT FUND BOARD [SSH]	86	283,369	13.
26 Apr 2021 - 26 Apr 2021	CMSB	EMPLOYEES PROVIDENT FUND BOARD [SSH]	223	99,706	
23 Apr 2021 - 23 Apr 2021	CMSB	EMPLOYEES PROVIDENT FUND BOARD [SSH]	553	99,483	
3 Apr 2021 - 27 Apr 2021	CMSB	LEMBAGA TABUNG HAJI [SSH]	181	85,466	
11 Apr 2021 - 21 Apr 2021	CMSB	EMPLOYEES PROVIDENT FUND BOARD [SSH]	20	98,930	
26 Apr 2021 - 27 Apr 2021	CRG	DATO' SRI CHIANG FONG YEE [DIR/CEO]	1,139	245,562	30.
26 Apr 2021 - 27 Apr 2021	CRG	DATO' SRI CHIANG FONG YEE [SIN-CEO]	1,139	245,562	30.
28 Apr 2021 - 28 Apr 2021	CUSCAPI	DATUK JAYAKUMAR A/L PANNEER SELVAM [DIR/CEO]	950	202,959	23.
28 Apr 2021 - 28 Apr 2021	CUSCAPI	DATUK JAYAKUMAR A/L PANNEER SELVAM [SSH]	950	202,959	23.0
27 Apr 2021 - 27 Apr 2021	CUSCAPI	DATUK JAYAKUMAR A/L PANNEER SELVAM [SSH]	500	202,009	23.
27 Apr 2021 - 27 Apr 2021	CUSCAPI	DATUK JAYAKUMAR A/L PANNEER SELVAM [DIR/CEO]	500	202,009	23.
6 Apr 2021 - 26 Apr 2021	CUSCAPI	DATUK JAYAKUMAR A/L PANNEER SELVAM [SSH]	500	201,509	23.

Disclaimer: The Information in Insider Activity is extracted from www.shareinvestor.com/fundamental/insider.trades. The information on this page is provided as a service to readers. It does not constitute financial advice and/or any investment recommendations. We assume no liability for damages resulting from or arising out of the use of such information. Whilst every effort is made to ensure accuracy, the information presented is not the official record of shareholder filings. Readers are advised to read the original filings on the Bursa Malaysia website at www.bursamalaysia.com





Notice Period is (25 A	pr 2021 - 1 M	lay 2021)			
Effective Change Date	Stock	Buyer/ Seller Name [Classification]	Bought / (Sold) ['000]	No. of Sha Trade	
	Name		Total	Total	% Held
23 Apr 2021 - 23 Apr 2021 23 Apr 2021 - 23 Apr 2021	CYL	TAN SRI ABU TALIB BIN OTHMAN [DIR/CEO] TAN SRI ABU TALIB BIN OTHMAN [SSH]	-50 -50	15,594 15,594	15.594 15.594
22 Apr 2021 - 22 Apr 2021	CYL	TAN SRI ABU TALIB BIN OTHMAN [SSH]	-0.5	15,644	15.644
22 Apr 2021 - 22 Apr 2021	CYL	TAN SRI ABU TALIB BIN OTHMAN [DIR/CEO]	-0.5	15,644	15.644
28 Apr 2021 - 28 Apr 2021 30 Apr 2021 - 30 Apr 2021	DAIBOCI	SAMARANG UCITS - SAMARANG ASIAN PROSPERITY [SSH] DATO' ROZABIL @ ROZAMUJIB BIN ABDUL RAHMAN [SSH]	7 510	16,559 330,550	5.058 21.671
30 Apr 2021 - 30 Apr 2021	DESTINI	DATO ROZABIL @ ROZAMUJIB BIN ABDUL RAHMAN [DIR/CEO]	510	330,550	21.671
27 Apr 2021 - 27 Apr 2021	DESTINI	DATO' ROZABIL @ ROZAMUJIB BIN ABDUL RAHMAN [SSH]	100	330,040	21.638
27 Apr 2021 - 27 Apr 2021	DESTINI	DATO' ROZABIL @ ROZAMUJIB BIN ABDUL RAHMAN [DIR/CEO]	100	330,040	21.638
26 Apr 2021 - 26 Apr 2021 23 Apr 2021 - 23 Apr 2021	DIALOG	EMPLOYEES PROVIDENT FUND BOARD [SSH] EMPLOYEES PROVIDENT FUND BOARD [SSH]	462 19	605,463	10.73
26 Apr 2021 - 26 Apr 2021	DIALOG	KUMPULAN WANG PERSARAAN (DIPERBADANKAN) [SSH]	261	505,814	8.96
22 Apr 2021 - 22 Apr 2021	DIALOG	EMPLOYEES PROVIDENT FUND BOARD [SSH]	156	604,982	10.72
23 Apr 2021 - 23 Apr 2021 22 Apr 2021 - 22 Apr 2021	DIALOG	KUMPULAN WANG PERSARAAN (DIPERBADANKAN) [SSH] KUMPULAN WANG PERSARAAN (DIPERBADANKAN) [SSH]	104 657	505,553 505,449	8.96 8.95
21 Apr 2021 - 21 Apr 2021	DIALOG	EMPLOYEES PROVIDENT FUND BOARD [SSH]	564	604,826	10.72
21 Apr 2021 - 21 Apr 2021	DIGI	EMPLOYEES PROVIDENT FUND BOARD [SSH]	212	1,157,951	14.893
28 Apr 2021 - 28 Apr 2021	DPHARMA DPHARMA	PERMODALAN NASIONAL BERHAD [SSH] YAYASAN PELABURAN BUMIPUTRA [SSH]	-2,000 -2,000	336,376 336,376	47.643 47.643
28 Apr 2021 - 28 Apr 2021 23 Apr 2021 - 23 Apr 2021	DRBHCOM	EMPLOYEES PROVIDENT FUND BOARD [SSH]	400	179,973	9.309
22 Apr 2021 - 22 Apr 2021	DRBHCOM	EMPLOYEES PROVIDENT FUND BOARD [SSH]	244	179,573	9.289
21 Apr 2021 - 21 Apr 2021	DRBHCOM	EMPLOYEES PROVIDENT FUND BOARD [SSH]	200	179,328	9.276
21 Apr 2021 - 21 Apr 2021 28 Apr 2021 - 28 Apr 2021	DSONIC E&O	URUSHARTA JAMAAH SDN. BHD. [SSH] DATUK TEE ENG HO [DIR/CEO]	795 1,659	235,756 554,885	8.172 38.77
28 Apr 2021 - 28 Apr 2021	E&O	MR TEE ENG SENG [SSH]	1,659	554,601	38.75
28 Apr 2021 - 28 Apr 2021	E&O	DATUK TEE ENG HO [SSH]	1,659	554,601	38.75
28 Apr 2021 - 28 Apr 2021	E&O	DATIN TOH SIEW CHUON [SSH]	1,659	411,459	28.75
28 Apr 2021 - 28 Apr 2021 27 Apr 2021 - 27 Apr 2021	E&O E&O	AMAZING PARADE SDN BHD [SSH] DATUK TEE ENG HO [DIR/CEO]	1,659 1,739	411,175 553,226	28.73 38.65
27 Apr 2021 - 27 Apr 2021	E&O	DATUK TEE ENG HO [SSH]	1,739	552,942	38.63
27 Apr 2021 - 27 Apr 2021	E&O	MR TEE ENG SENG [SSH]	1,739	552,942	38.63
27 Apr 2021 - 27 Apr 2021	E&O	DATIN TOH SIEW CHUON [SSH]	1,739	409,800	28.63
27 Apr 2021 - 27 Apr 2021 26 Apr 2021 - 26 Apr 2021	E&O E&O	AMAZING PARADE SDN BHD [SSH] DATUK TEE ENG HO [DIR/CEO]	1,739 2,761	409,516 551,488	28.61 38.53
26 Apr 2021 - 26 Apr 2021	E&O	DATUK TEE ENG HO [SSH]	2,761	551,203	38.51
26 Apr 2021 - 26 Apr 2021	E&O	MR TEE ENG SENG [SSH]	2,761	551,203	38.51
26 Apr 2021 - 26 Apr 2021 26 Apr 2021 - 26 Apr 2021	E&O	DATIN TOH SIEW CHUON [SSH]	2,761 2,761	408,062 407,777	28.51 28.49
26 Apr 2021 - 26 Apr 2021 23 Apr 2021 - 23 Apr 2021	E&O E&O	AMAZING PARADE SDN BHD [SSH] DATUK TEE ENG HO [DIR/CEO]	2,761 5,813	407,777 548,726	38.34
23 Apr 2021 - 23 Apr 2021	E&O	DATUK TEE ENG HO [SSH]	5,813	548,442	38.32
23 Apr 2021 - 23 Apr 2021	E&O	MR TEE ENG SENG [SSH]	5,813	548,442	38.32
23 Apr 2021 - 23 Apr 2021	E&O	DATIN TOH SIEW CHUON [SSH]	5,813	405,300	28.32
23 Apr 2021 - 23 Apr 2021 22 Apr 2021 - 22 Apr 2021	E&O ECOWLD	AMAZING PARADE SDN BHD [SSH] DATO' LEONG KOK WAH [SSH]	5,813 -900	405,016 1,209,594	28.3 41.082
22 Apr 2021 - 22 Apr 2021	ECOWLD	DATO' LEONG KOK WAH [DIR/CEO]	-900	1,209,594	41.082
22 Apr 2021 - 22 Apr 2021	ECOWLD	ECO WORLD DEVELOPMENT HOLDINGS SDN. BHD. [SSH]	-900	239,675	8.14
22 Apr 2021 - 22 Apr 2021 22 Apr 2021 - 22 Apr 2021	ECOWLD	TAN SRI ABDUL RASHID BIN ABDUL MANAF [DIR/CEO]	-900 -900	239,675	8.14 8.14
26 Apr 2021 - 26 Apr 2021	EKOVEST	TAN SRI ABDUL RASHID BIN ABDUL MANAF [SSH] TAN SRI DATUK SERI LIM KENG CHENG [DIR/CEO]	-134	239,675 108,226	4.015
27 Apr 2021 - 27 Apr 2021	ELKDESA	MR TEOH HOCK CHAI @ TEW HOCK CHAI [SSH]	80	124,850	42.003
27 Apr 2021 - 27 Apr 2021	ELKDESA	MR TEOH HOCK HOCK CHAI [DIR/CEO]	80	124,850	42.003
26 Apr 2021 - 26 Apr 2021 26 Apr 2021 - 26 Apr 2021	ELKDESA ELKDESA	MR TEOH HOCK CHAI @ TEW HOCK CHAI [SSH] MR TEOH HOCK HOCK CHAI [DIR/CEO]	90	124,770 124,770	41.976 41.976
23 Apr 2021 - 23 Apr 2021	ENGTEX	DATO' NG HOOK [SSH]	760	111,867	25.638
23 Apr 2021 - 23 Apr 2021	ENGTEX	DATIN YAP SENG KUAN [DIR/CEO]	760	111,867	25.637
23 Apr 2021 - 23 Apr 2021	ENGTEX	DATO' NG HOOK [DIR/CEO]	760 760	111,867	25.638 25.637
23 Apr 2021 - 23 Apr 2021 28 Apr 2021 - 28 Apr 2021	ESCERAM	DATIN YAP SENG KUAN [SSH] MR WONG FOOK LIN [SSH]	-12,300	111,867 60,928	12.645
28 Apr 2021 - 28 Apr 2021	ESCERAM	MR WONG FOOK LIN [DIR/CEO]	-12,300	60,928	12.645
28 Apr 2021 - 28 Apr 2021	ESCERAM	DATO' KAMAL YP TAN [DIR/CEO]	12,300	37,300	7.742
26 Apr 2021 - 26 Apr 2021 26 Apr 2021 - 26 Apr 2021	ESCERAM ESCERAM	ENCIK ROSLI BIN HAMAT [SSH] ENCIK ROSLAND BIN OTHMAN [SSH]	-3,172 -2,572	44,577 31,318	9.25 7.75
26 Apr 2021 - 26 Apr 2021	F&N	EMPLOYEES PROVIDENT FUND BOARD [SSH]	31	45,970	12.534
23 Apr 2021 - 23 Apr 2021	F&N	EMPLOYEES PROVIDENT FUND BOARD [SSH]	5	45,939	12.525
26 Apr 2021 - 27 Apr 2021	FAJAR	TAN SRI DATUK TA KIN YAN [SSH]	50	36,995	9.977
23 Apr 2021 - 23 Apr 2021 27 Apr 2021 - 27 Apr 2021	FAJAR	TAN SRI DATUK TA KIN YAN [SSH] CREDIT SUISSE AG DUBLIN BRANCH [SSH]	-415,872	36,955	9.966
27 Apr 2021 - 27 Apr 2021	FOCUS	CREDIT SUISSE GROUP AG [SSH]	-417,372		
27 Apr 2021 - 27 Apr 2021	FOCUS	FINTEC GLOBAL BERHAD [SSH]	35,000	1,640,197	25.77
27 Apr 2021 - 27 Apr 2021 26 Apr 2021 - 26 Apr 2021	FOCUS	ASIABIO CAPITAL SDN. BHD. [SSH] CREDIT SUISSE GROUP AG [SSH]	35,000 1,000	1,624,897 420,298	25.53 6.6
23 Apr 2021 - 23 Apr 2021	FOCUS	CREDIT SUISSE GROUP AG [SSH]	500	419,298	6.59
26 Apr 2021 - 26 Apr 2021	FPI	MR KOH MENG CHING [DIR/CEO]	50	170	0.069
23 Apr 2021 - 23 Apr 2021	GCAP	MR LEE POH HIN [SSH]	1 220	26,665	8.637
26 Apr 2021 - 26 Apr 2021 22 Apr 2021 - 22 Apr 2021	GENP	EMPLOYEES PROVIDENT FUND BOARD [SSH] EMPLOYEES PROVIDENT FUND BOARD [SSH]	1,239 136	119,463 118,224	13.315 13.177
21 Apr 2021 - 21 Apr 2021	GENP	EMPLOYEES PROVIDENT FUND BOARD [SSH]	74	118,088	13.162
26 Apr 2021 - 26 Apr 2021	GHLSYS	URUSHARTA JAMAAH SDN BHD [SSH]	-127	58,281	5.106
27 Apr 2021 - 28 Apr 2021 27 Apr 2021 - 28 Apr 2021	GREATEC GREATEC	MR TAN ENG KEE [SSH] MR TAN ENG KEE [DIR/CEO]	96 96	847,629 847,629	67.702 67.702
26 Apr 2021 - 26 Apr 2021	GREATEC	MISS OOI HOOI KIANG [DIR/CEO]	-66	1,708	0.136
30 Apr 2021 - 30 Apr 2021	GTRONIC	GENERAL PRODUCE AGENCY SDN. BERHAD [SSH]	4	52,827	
30 Apr 2021 - 30 Apr 2021	GTRONIC	MR NG KWENG CHONG [DIR/CEO]	4	38,602	5.76
30 Apr 2021 - 30 Apr 2021 26 Apr 2021 - 26 Apr 2021	GTRONIC GTRONIC	MR NG KWENG CHONG [SSH] EMPLOYEES PROVIDENT FUND BOARD ("EPF BOARD") [SSH]	-1,155	35,707 122,380	
23 Apr 2021 - 23 Apr 2021	GTRONIC	EMPLOYEES PROVIDENT FUND BOARD ("EPF BOARD") [SSH] EMPLOYEES PROVIDENT FUND BOARD ("EPF BOARD") [SSH]	1,054	122,380	
22 Apr 2021 - 22 Apr 2021	GTRONIC	EMPLOYEES PROVIDENT FUND BOARD ("EPF BOARD") [SSH]	2,431	122,481	
21 Apr 2021 - 21 Apr 2021	GTRONIC	EMPLOYEES PROVIDENT FUND BOARD ("EPF BOARD") [SSH]	-466	120,050	
26 Apr 2021 - 26 Apr 2021 23 Apr 2021 - 23 Apr 2021	HARTA HARTA	EMPLOYEES PROVIDENT FUND BOARD [SSH] EMPLOYEES PROVIDENT FUND BOARD [SSH]	-4,221 -3,921	244,263 248,484	7.126 7.249
22 Apr 2021 - 23 Apr 2021 22 Apr 2021 - 22 Apr 2021	HARTA	EMPLOYEES PROVIDENT FUND BOARD [SSH] EMPLOYEES PROVIDENT FUND BOARD [SSH]	-8,382	252,405	7.249
21 Apr 2021 - 21 Apr 2021	HARTA	EMPLOYEES PROVIDENT FUND BOARD [SSH]	-582	260,786	7.608
28 Apr 2021 - 28 Apr 2021	HEXTAR	MADAM LEE CHOOI KENG [DIR/CEO]	-171	1,009	0.123
26 Apr 2021 - 26 Apr 2021 23 Apr 2021 - 23 Apr 2021	HLBANK	EMPLOYEES PROVIDENT FUND BOARD [SSH] EMPLOYEES PROVIDENT FUND BOARD [SSH]	-300 -212	216,025 216,325	10.353
22 Apr 2021 - 23 Apr 2021 22 Apr 2021 - 22 Apr 2021	HLBANK	EMPLOYEES PROVIDENT FUND BOARD [SSH] EMPLOYEES PROVIDENT FUND BOARD [SSH]	-212	216,325	10.367
21 Apr 2021 - 21 Apr 2021	HLBANK	EMPLOYEES PROVIDENT FUND BOARD [SSH]	300	216,639	10.382
26 Apr 2021 - 26 Apr 2021	HOHUP	DATO' SRI THONG KOK KHEE [DIR/CEO]	300	72,758	14.703
26 Apr 2021 - 26 Apr 2021 26 Apr 2021 - 26 Apr 2021	HOHUP	DATO' SRI THONG KOK KHEE [SSH] INSAS BERHAD [SSH]	300	72,758 72,705	14.703 14.692
23 Apr 2021 - 23 Apr 2021	HOHUP	DATO' SRI THONG KOK KHEE [SSH]	300	72,703	14.642
23 Apr 2021 - 23 Apr 2021	HOHUP	DATO' SRI THONG KOK KHEE [DIR/CEO]	300	72,458	14.642
23 Apr 2021 - 23 Apr 2021	HOHUP	INSAS BERHAD [SSH]	300	72,405	14.631
30 Apr 2021 - 30 Apr 2021 30 Apr 2021 - 30 Apr 2021	HSL	DATO YU CHEE HOE [DIR/CEO] DATO YU CHEE HOE [SSH]	14	343,504 22,237	62.511
		r Activity is extracted from www.shareinvestor.com/fundamental/ir			

Notice Period is (25 A	pr 2021 - 1 M	lay 2021)			
Effective Change Date	Stock	Buyay/ Sallay Name (Classification)	Bought / (Sold)	No. of Sha Trade	
Effective Change Date	Name	Buyer/ Seller Name [Classification]	['000] Total	Total	% Held
28 Apr 2021 - 28 Apr 2021	HSL	DATO YU CHEE HOE [DIR/CEO]	1	343,490	62.508
28 Apr 2021 - 28 Apr 2021 28 Apr 2021 - 28 Apr 2021	HSL IBHD	DATO YU CHEE HOE [SSH] SUMUR VENTURES SDN BHD [SSH]	795	22,223 721,599	62.508 63.543
28 Apr 2021 - 28 Apr 2021	IBHD	SUMURWANG SDN BHD [SSH]	795	636,009	56.005
27 Apr 2021 - 28 Apr 2021	IBHD	TAN SRI LIM KIM HONG [DIR/CEO]	3,560	751,708	66.194
27 Apr 2021 - 28 Apr 2021	IBHD	TAN SRI LIM KIM HONG [SSH]	3,560	751,708	66.194
28 Apr 2021 - 28 Apr 2021 28 Apr 2021 - 28 Apr 2021	IBHD-PA	TAN SRI LIM KIM HONG [DIR/CEO] TAN SRI LIM KIM HONG [SSH]	145	584,976 584,976	81.056 81.056
28 Apr 2021 - 28 Apr 2021	IBHD-PA	SUMUR VENTURES SDN BHD [SSH]	45	566,627	78.514
28 Apr 2021 - 28 Apr 2021	IBHD-PA	SUMURWANG SDN BHD [SSH]	45	498,300	69.047
22 Apr 2021 - 22 Apr 2021 28 Apr 2021 - 28 Apr 2021	ICTZONE	MR LIM KOK KWANG [DIR/CEO] DATO SERI ROBERT TAN CHUNG MENG [SSH]	2,601	1,000	1.328 54.145
28 Apr 2021 - 28 Apr 2021	IGBREIT	DATO SERI ROBERT TAN CHUNG MENG [DIR/CEO]	2,601	1,931,123	54.145
28 Apr 2021 - 28 Apr 2021	IGBREIT	MR TONY TAN CHOON KEAT [SSH]	2,601	1,916,834	53.744
28 Apr 2021 - 28 Apr 2021 28 Apr 2021 - 28 Apr 2021	IGBREIT	MADAM PAULINE TAN SUAT MING [SSH] TAN KIM YEOW SENDIRIAN BERHAD [SSH]	2,601	1,915,834	53.716 53.716
28 Apr 2021 - 28 Apr 2021	IGBREIT	TAN CHIN NAM SENDIRIAN BERHAD [SSH]	2,601	1,913,834	53.716
28 Apr 2021 - 28 Apr 2021	IGBREIT	IGB BERHAD [SSH]	2,601	1,900,744	53.293
28 Apr 2021 - 28 Apr 2021	IGBREIT	WAH SEONG (MALAYA) TRADING CO SDN BHD [SSH]	2,601	1,900,744	53.293
28 Apr 2021 - 28 Apr 2021 27 Apr 2021 - 27 Apr 2021	IGBREIT	KUMPULAN WANG PERSARAAN (DIPERBADANKAN) [SSH] KUMPULAN WANG PERSARAAN (DIPERBADANKAN) [SSH]	115	266,733	7.478
26 Apr 2021 - 26 Apr 2021	IGBREIT	EMPLOYEES PROVIDENT FUND BOARD ("EPF BOARD") [SSH]		372,468	10.443
23 Apr 2021 - 23 Apr 2021	IGBREIT	EMPLOYEES PROVIDENT FUND BOARD ("EPF BOARD") [SSH]	-127	372,468	10.451
26 Apr 2021 - 26 Apr 2021	IGBREIT	KUMPULAN WANG PERSARAAN (DIPERBADANKAN) [SSH]	50	266,592	7.48
23 Apr 2021 - 23 Apr 2021 23 Apr 2021 - 23 Apr 2021	IGBREIT	KUMPULAN WANG PERSARAAN (DIPERBADANKAN) [SSH] EMPLOYEES PROVIDENT FUND BOARD [SSH]	151	266,542 872,589	7.479 9.939
22 Apr 2021 - 22 Apr 2021	IHH	EMPLOYEES PROVIDENT FUND BOARD [SSH]	66	872,438	9.938
21 Apr 2021 - 21 Apr 2021	IHH	EMPLOYEES PROVIDENT FUND BOARD [SSH]	305	872,372	9.937
26 Apr 2021 - 26 Apr 2021	IJMPLNT	EMPLOYEES PROVIDENT FUND BOARD (SSH)	-210	120,402	13.673
23 Apr 2021 - 23 Apr 2021 22 Apr 2021 - 22 Apr 2021	IJMPLNT	EMPLOYEES PROVIDENT FUND BOARD [SSH] EMPLOYEES PROVIDENT FUND BOARD [SSH]	-31 -115	120,612	13.697
21 Apr 2021 - 21 Apr 2021	IJMPLNT	EMPLOYEES PROVIDENT FUND BOARD [SSH]	-494	120,758	13.713
27 Apr 2021 - 27 Apr 2021	INARI	KUMPULAN WANG PERSARAAN (DIPERBADANKAN) [SSH]	-325	346,355	10.364
26 Apr 2021 - 26 Apr 2021	INARI	EMPLOYEES PROVIDENT FUND BOARD (SSH)	-7,310 -2,155	299,216	8.954
23 Apr 2021 - 23 Apr 2021 26 Apr 2021 - 26 Apr 2021	INARI	EMPLOYEES PROVIDENT FUND BOARD [SSH] KUMPULAN WANG PERSARAAN (DIPERBADANKAN) [SSH]	-2,155 -180	306,525 346,680	9.173
22 Apr 2021 - 22 Apr 2021	INARI	MR FOO KOK SIEW [DIR/CEO]	240	240	0.007
22 Apr 2021 - 22 Apr 2021	IOICORP	EMPLOYEES PROVIDENT FUND BOARD [SSH]	846	834,026	13.322
21 Apr 2021 - 23 Apr 2021	IOIPG	MISS LEE YOKE HAR [DIR/CEO]	2	954	0.018
21 Apr 2021 - 21 Apr 2021 28 Apr 2021 - 28 Apr 2021	KAB	MR ONG YOONG NYOCK [SSH] FAITH CHOW POH TEN [SSH]	53,571 -800	53,571 143,361	5.816 8.473
26 Apr 2021 - 28 Apr 2021	KAB	KINGTON TONG KUM LOONG [SSH]	320	155,278	9.178
26 Apr 2021 - 27 Apr 2021	KAWAN	MR NARESHCHANDRA GORDHANDAS NAGRECHA [SSH]	200	76,802	21.363
26 Apr 2021 - 27 Apr 2021	KAWAN	VG TRUSTEE LIMITED (AS TRUSTEE OF THE NARVEE FOUNDATION) [SSH]	200	73,552	20.459
27 Apr 2021 - 27 Apr 2021 27 Apr 2021 - 27 Apr 2021	KESM	ABERDEEN ASSET MANAGEMENT PLC [SSH] STANDARD LIFE ABERDEEN PLC AND ITS SUBSIDIARIES [SSH]	10	2,232	5.19
22 Apr 2021 - 22 Apr 2021	KESM	ABERDEEN ASSET MANAGEMENT PLC [SSH]	6	2,223	5.168
22 Apr 2021 - 22 Apr 2021	KESM	STANDARD LIFE ABERDEEN PLC AND ITS SUBSIDIARIES [SSH]	6	2,223	5.168
30 Apr 2021 - 30 Apr 2021	KGB	MR SOO YUIT WENG [DIR/CEO]	21	591	0.184
22 Apr 2021 - 22 Apr 2021 21 Apr 2021 - 21 Apr 2021	KLK	EMPLOYEES PROVIDENT FUND BOARD [SSH] EMPLOYEES PROVIDENT FUND BOARD [SSH]	179	163,757 163,514	15.183 15.16
22 Apr 2021 - 26 Apr 2021	KOSSAN	EMPLOYEES PROVIDENT FUND BOARD [SSH]	-22,181	207,778	8.143
16 Apr 2021 - 21 Apr 2021	KOSSAN	EMPLOYEES PROVIDENT FUND BOARD [SSH]	-4,734	229,959	9.012
26 Apr 2021 - 26 Apr 2021	KPJ	EMPLOYEES PROVIDENT FUND BOARD [SSH]	-75	609,743	
22 Apr 2021 - 22 Apr 2021 21 Apr 2021 - 21 Apr 2021	KPJ KPJ	EMPLOYEES PROVIDENT FUND BOARD [SSH] EMPLOYEES PROVIDENT FUND BOARD [SSH]	1,115	609,818	
22 Apr 2021 - 23 Apr 2021	KPSCB	MR KOH POH SENG [SSH]	65	67,730	45.817
22 Apr 2021 - 22 Apr 2021	LBICAP	MR RAYMOND NG YEW FOONG [DIR/CEO]	100	397	1
22 Apr 2021 - 22 Apr 2021	LBICAR	DATIN LOW WEE CHIN [DIR/CEO]	100	397 397	1
22 Apr 2021 - 22 Apr 2021 23 Apr 2021 - 23 Apr 2021	LBICAP	DATO' NG CHIN HENG [DIR/CEO] EMPLOYEES PROVIDENT FUND BOARD (SSH)	100 274	34,059	6.392
08 Mar 2021 - 08 Mar 2021	MAGNA	MISS TAN CHIN YEN [DIR/CEO]	6,332	6,332	1.89
28 Apr 2021 - 28 Apr 2021	MAYBANK	AMANAHRAYA TRUSTEES BERHAD - AMANAH SAHAM BUMIPUTERA [SSH]	-3,100	3,987,156	34.932
26 Apr 2021 - 26 Apr 2021 23 Apr 2021 - 23 Apr 2021	MAYBANK MAYBANK	EMPLOYEES PROVIDENT FUND BOARD [SSH] AMANAHRAYA TRUSTEES BERHAD - AMANAH SAHAM BUMIPUTERA [SSH]	-1,300 -3,215	1,609,031 3,990,256	14.097 34.959
22 Apr 2021 - 22 Apr 2021	MAYBANK	AMANAHRAYA TRUSTEES BERHAD - AMANAH SAHAM BUMIPUTERA [SSH]	-743	3,993,471	34.987
26 Apr 2021 - 28 Apr 2021	MAYBULK	BANK PEMBANGUNAN MALAYSIA BERHAD [SSH]	-11,516	56,282	5.628
22 Apr 2021 - 23 Apr 2021	MAYBULK	BANK PEMBANGUNAN MALAYSIA BERHAD [SSH]	-7,000	67,798	6.78
26 Apr 2021 - 26 Apr 2021 23 Apr 2021 - 23 Apr 2021	MEDIA MEDIA	MORGAN STANLEY [SSH] MORGAN STANLEY [SSH]	-180 -721	139,863 139,953	12.609
22 Apr 2021 - 22 Apr 2021	MEDIA	MORGAN STANLEY [SSH]	-518	140,313	12.65
30 Apr 2021 - 30 Apr 2021	MEGASUN	DATO' SRI LIANG CHEE FONG [DIR/CEO]	13,200	13,200	50.769
30 Apr 2021 - 30 Apr 2021 23 Apr 2021 - 23 Apr 2021	MEGASUN MEGASUN	DATO' YOW MOOI SIN [DIR/CEO] DATO' SRI LIANG CHEE FONG [SSH]	8,800 10,200	8,800 75,927	33.846 14.748
23 Apr 2021 - 23 Apr 2021 23 Apr 2021 - 23 Apr 2021	MEGASUN	DATO' SRI LIANG CHEE FONG [SSH] DATO' SRI LIANG CHEE FONG [DIR/CEO]	10,200	75,927	14.748
23 Apr 2021 - 23 Apr 2021	MEGASUN	DATO YOW MOOI SIN [SSH]	6,800	53,200	10.334
23 Apr 2021 - 23 Apr 2021	MEGASUN	DATO' YOW MOOI SIN [DIR/CEO]	6,800	53,200	10.334
23 Apr 2021 - 23 Apr 2021 23 Apr 2021 - 23 Apr 2021	MEGASUN MEGASUN	DATO' SRI LIANG CHEE FONG [DIR/CEO] DATO' YOW MOOI SIN [DIR/CEO]	-10,200 -6,800		
26 Apr 2021 - 26 Apr 2021	MERIDIAN	DATO TIONG KWING HEE [SSH]	5,500		
27 Apr 2021 - 28 Apr 2021	MICROLN	OMESTI HOLDINGS BERHAD [SSH]	233	127,039	52.65
27 Apr 2021 - 28 Apr 2021	MICROLN	OMESTI BERHAD [SSH]	233	127,039	52.65
22 Apr 2021 - 23 Apr 2021 22 Apr 2021 - 23 Apr 2021	MICROLN	OMESTI BERHAD [SSH] OMESTI HOLDINGS BERHAD [SSH]	102	126,806 126,806	52.553 52.553
22 Apr 2021 - 23 Apr 2021 22 Apr 2021 - 22 Apr 2021	MIKROMB	MR LOW KHEK HENG @ LOW CHOON HUAT [SSH]	-3,200	100,068	16.983
23 Apr 2021 - 23 Apr 2021	MISC	EMPLOYEES PROVIDENT FUND BOARD [SSH]	730	495,328	11.1
22 Apr 2021 - 22 Apr 2021	MISC	EMPLOYEES PROVIDENT FUND BOARD (SSH)	375	494,597	11.08
21 Apr 2021 - 21 Apr 2021 22 Apr 2021 - 22 Apr 2021	MISC	EMPLOYEES PROVIDENT FUND BOARD [SSH] UBS AG [SSH]	90,000	494,222 90,000	5.117
22 Apr 2021 - 22 Apr 2021	MNC	UBS AG LONDON [SSH]	90,000	90,000	5.117
22 Apr 2021 - 22 Apr 2021	MNC	UBS GROUP AG [SSH]	90,000	90,000	5.117
27 Apr 2021 - 27 Apr 2021	MSNIAGA	SHAPADU CAPITAL SDN. BHD. [SSH]	10	14,094	23.333
23 Apr 2021 - 23 Apr 2021 27 Apr 2021 - 28 Apr 2021	MSNIAGA MUDA	SHAPADU CAPITAL SDN. BHD. [SSH] DATO' LIM SOON HUAT [SSH]	92	14,084 65,105	23.317
27 Apr 2021 - 28 Apr 2021	MUDA	PRESTIGE ELEGANCE (M) SDN BHD [SSH]	92	62,588	20.517
27 Apr 2021 - 28 Apr 2021	MUDA	ASIA FILE CORPORATION BHD [SSH]	92	62,588	20.517
27 Apr 2021 - 28 Apr 2021	MUDA	DATIN KHOO SAW SIM [SSH]	92	62,588	20.517
22 Apr 2021 - 22 Apr 2021 22 Apr 2021 - 22 Apr 2021	MUDA	DATO' LIM SOON HUAT [SSH] ASIA FILE CORPORATION BHD [SSH]	17	65,013 62,496	21.312
	MUDA	DATIN KHOO SAW SIM [SSH]	17	62,496	20.487
22 Apr 2021 - 22 Apr 2021					
22 Apr 2021 - 22 Apr 2021 22 Apr 2021 - 22 Apr 2021	MUDA	PRESTIGE ELEGANCE (M) SDN BHD [SSH]	17	62,496	20.487
22 Apr 2021 - 22 Apr 2021 12 Jan 2021 - 23 Apr 2021	MUDA	MISS LIM YEN WEE [SSH]	-10	118,670	38.902
22 Apr 2021 - 22 Apr 2021			_		



Notice Period is (25 A	pr 2021 - 1 N	1ay 2021)	Bought		
Effective Change Date	Stock Name	Buyer/ Seller Name [Classification]	/ (Sold) ['000]	No. of Sha Trade	['000]
22 Apr 2021 - 23 Apr 2021	MUH	MADAM CHEONG CHIEW YOON [SSH]	Total 24	Total 17,635	% Held 31.258
30 Apr 2021 - 30 Apr 2021	MYEG	MR WONG THEAN SOON [SSH]	1,000	1,138,501	31.514
30 Apr 2021 - 30 Apr 2021 30 Apr 2021 - 30 Apr 2021	MYEG MYEG	MR WONG THEAN SOON [DIR/CEO] ASIA INTERNET HOLDINGS SDN. BHD. [SSH]	1,000	1,138,501 743,061	31.514 20.568
26 Apr 2021 - 26 Apr 2021	MYEG	EMPLOYEES PROVIDENT FUND BOARD [SSH]	932	267,519	7.405
23 Apr 2021 - 23 Apr 2021 27 Apr 2021 - 27 Apr 2021	MYEG MYEG	EMPLOYEES PROVIDENT FUND BOARD [SSH] MR WONG THEAN SOON [DIR/CEO]	796 2,202	266,587 1,137,501	7.379 31.486
27 Apr 2021 - 27 Apr 2021 27 Apr 2021 - 27 Apr 2021	MYEG MYEG	MR WONG THEAN SOON [SSH] ASIA INTERNET HOLDINGS SDN. BHD. [SSH]	2,202 902	1,137,501 742,061	31.486 20.54
22 Apr 2021 - 22 Apr 2021	MYEG	EMPLOYEES PROVIDENT FUND BOARD [SSH]	1,604	265,791	7.357
26 Apr 2021 - 26 Apr 2021	MYEG	MR WONG THEAN SOON [SSH]	304	1,135,299	31.425
26 Apr 2021 - 26 Apr 2021 26 Apr 2021 - 26 Apr 2021	MYEG MYEG	MR WONG THEAN SOON [DIR/CEO] ASIA INTERNET HOLDINGS SDN. BHD. [SSH]	304	1,135,299 741,159	31.425 20.515
26 Apr 2021 - 26 Apr 2021	N2N	SBI HOLDINGS INC [SSH]	-55,572		
26 Apr 2021 - 26 Apr 2021 17 Mar 2021 - 17 Mar 2021	N2N N2N	JAPANNEXT CO. LTD. [SSH] MR CHUA HOCK SENG [DIR/CEO]	-76,484 -10	50	0.009
31 Dec 2020 - 31 Dec 2020	N2N	MR CHUA HOCK SENG [DIR/CEO]	-10	60	0.011
23 Apr 2021 - 23 Apr 2021 23 Apr 2021 - 23 Apr 2021	N2N N2N	HUNDSUN HOLDINGS LIMITED [SSH] HUNDSUN TECHNOLOGIES INC. [SSH]	132,056 132,056	132,056 132,056	23.657
26 Apr 2021 - 26 Apr 2021	NESTLE	EMPLOYEES PROVIDENT FUND BOARD [SSH]	-4	20,511	8.747
23 Apr 2021 - 23 Apr 2021 22 Apr 2021 - 22 Apr 2021	NESTLE NESTLE	EMPLOYEES PROVIDENT FUND BOARD [SSH] EMPLOYEES PROVIDENT FUND BOARD [SSH]	10	20,515	8.748 8.744
21 Apr 2021 - 21 Apr 2021	NESTLE	EMPLOYEES PROVIDENT FUND BOARD [SSH]	31	20,498	8.741
27 Apr 2021 - 30 Apr 2021 22 Apr 2021 - 22 Apr 2021	NGGB	DATO' GAN KONG HIOK [SSH] MRS LIM MEE HWA [SSH]	1,345 50	116,472 6,383	7.721
22 Apr 2021 - 22 Apr 2021	NHFATT	MR YEO SENG CHONG [SSH]	50	6,383	7.721
22 Apr 2021 - 22 Apr 2021	NHFATT	YEOMAN CAPITAL MANAGEMENT PTE LTD ("YCMPL") [SSH]	50	5,921	7.162
26 Apr 2021 - 26 Apr 2021 23 Apr 2021 - 23 Apr 2021	OCK OCK	MR OOI KENG THYE [SSH] EMPLOYEES PROVIDENT FUND BOARD [SSH]	27,398 159	84,070 77,633	7.414 7.362
22 Apr 2021 - 22 Apr 2021	OCK	EMPLOYEES PROVIDENT FUND BOARD [SSH]	150	77,474	7.347
28 Apr 2021 - 28 Apr 2021 28 Apr 2021 - 28 Apr 2021	OCNCASH OCNCASH	TAN SIEW CHIN [DIR/CEO] MR TAN SIEW CHIN [SSH]	50	137,279	52.638 52.638
28 Apr 2021 - 28 Apr 2021	OCNCASH	MISS CHEN LEE CHEW [SSH]	50	137,279	52.638
21 Apr 2021 - 21 Apr 2021 26 Apr 2021 - 27 Apr 2021	OMESTI-PB ORIENT	MONTEIRO GERARD CLAIR [DIR/CEO] DATUK LOH KIAN CHONG [SSH]	-500 100	19,457 361,152	18.279 58.216
26 Apr 2021 - 27 Apr 2021	ORIENT	DATUK LOH KIAN CHONG [DIR/CEO]	100	361,152	58.216
21 Apr 2021 - 21 Apr 2021 28 Apr 2021 - 28 Apr 2021	PADINI PANTECH	EMPLOYEES PROVIDENT FUND BOARD [SSH] MR TAN ANG ANG [DIR/CEO]	-85 -1,000	37,667 14,440	5.725 1.914
23 Apr 2021 - 23 Apr 2021	PANTECH	EMPLOYEES PROVIDENT FUND BOARD [SSH]	900	292,785	9.607
26 Apr 2021 - 26 Apr 2021	PBBANK	EMPLOYEES PROVIDENT FUND BOARD [SSH] EMPLOYEES PROVIDENT FUND BOARD [SSHI]	-2,451	2,866,001	14.77
23 Apr 2021 - 23 Apr 2021 22 Apr 2021 - 22 Apr 2021	PBBANK PBBANK	EMPLOYEES PROVIDENT FUND BOARD [SSH] EMPLOYEES PROVIDENT FUND BOARD [SSH]	90	2,868,452 2,868,378	14.78
21 Apr 2021 - 21 Apr 2021	PBBANK	EMPLOYEES PROVIDENT FUND BOARD [SSH]	2,629	2,868,288	14.78
23 Apr 2021 - 23 Apr 2021 22 Apr 2021 - 22 Apr 2021	PCHEM PCHEM	EMPLOYEES PROVIDENT FUND BOARD ("EPF BOARD") [SSH] EMPLOYEES PROVIDENT FUND BOARD ("EPF BOARD") [SSH]	-864 -355	657,695 658,559	8.221 8.232
21 Apr 2021 - 21 Apr 2021	PCHEM	EMPLOYEES PROVIDENT FUND BOARD ("EPF BOARD") [SSH]	-551	658,915	8.236
23 Apr 2021 - 23 Apr 2021 22 Apr 2021 - 22 Apr 2021	PENTA	EMPLOYEES PROVIDENT FUND BOARD [SSH] EMPLOYEES PROVIDENT FUND BOARD [SSH]	-976 -883	38,344 39,319	5.383 5.52
21 Apr 2021 - 21 Apr 2021	PENTA	EMPLOYEES PROVIDENT FUND BOARD [SSH]	-1,364	40,202	5.644
23 Apr 2021 - 26 Apr 2021	PETDAG	TUN DATO' SERI ZAKI BIN TUN AZMI [DIR/CEO] EMPLOYEES PROVIDENT FUND BOARD [SSH]	200	20,530 108,733	4.737 10.945
22 Apr 2021 - 22 Apr 2021 21 Apr 2021 - 21 Apr 2021	PETGAS	EMPLOYEES PROVIDENT FUND BOARD (3SH) EMPLOYEES PROVIDENT FUND BOARD ("EPF BOARD") [SSH]	279	257,437	13.01
22 Apr 2021 - 22 Apr 2021	PMBTECH	KOON POH WENG [SSH]	900	21,265	10.334
22 Apr 2021 - 22 Apr 2021 22 Apr 2021 - 22 Apr 2021	PMBTECH PMBTECH	MADAM CHAN POH CHOO [SSH] MR KOON POH WENG [DIR/CEO]	900	21,265 21,265	10.335
26 Apr 2021 - 26 Apr 2021	PPB	EMPLOYEES PROVIDENT FUND BOARD [SSH]	274	167,996	11.809
23 Apr 2021 - 23 Apr 2021 22 Apr 2021 - 22 Apr 2021	PPB PPB	EMPLOYEES PROVIDENT FUND BOARD [SSH] EMPLOYEES PROVIDENT FUND BOARD [SSH]	-11	167,722 167,733	11.79
21 Apr 2021 - 21 Apr 2021	PPB	EMPLOYEES PROVIDENT FUND BOARD [SSH]	253	167,085	11.745
23 Apr 2021 - 23 Apr 2021 23 Apr 2021 - 23 Apr 2021	PRLEXUS PRLEXUS	MR LAU MONG YING [DIR/CEO] MR LAU MONG YING [SSH]	100	37,900 36,693	21.3
30 Apr 2021 - 30 Apr 2021	PWROOT	MR LOW JUN LEE [SSH]	47,750	47,750	11.3
30 Apr 2021 - 30 Apr 2021	PWROOT	MR LOW JUN LEE [SSH]	7,383	7,383	15.21 8.315
23 Apr 2021 - 23 Apr 2021 22 Apr 2021 - 22 Apr 2021	QL QL	EMPLOYEES PROVIDENT FUND BOARD [SSH] EMPLOYEES PROVIDENT FUND BOARD [SSH]	113 347	202,367	8.315
21 Apr 2021 - 21 Apr 2021	QL	EMPLOYEES PROVIDENT FUND BOARD [SSH]	310	201,907	8.296
30 Apr 2021 - 30 Apr 2021 30 Apr 2021 - 30 Apr 2021	REVENUE	MR NG SHIH CHIOW [DIR/CEO] DATUK NG CHEE SIONG [DIR/CEO]	-3,000 -3,000	10,144	13.344 5.816
27 Apr 2021 - 27 Apr 2021	REVENUE	MR NG SHIH FANG [DIR/CEO]	-2,000	23,274	13.344
26 Apr 2021 - 26 Apr 2021 26 Apr 2021 - 26 Apr 2021	REVENUE REVENUE	MR NG SHIH FANG [DIR/CEO] MR NG SHIH FANG [SSH]	-2,000 -2,000	52,882 52,882	11.864 11.864
23 Apr 2021 - 23 Apr 2021	RGTECH	MR YAP SIN SANG [DIR/CEO]	-2,000	135,463	25.793
23 Apr 2021 - 23 Apr 2021 23 Apr 2021 - 23 Apr 2021	RGTECH RGTECH	PRACTICAL RESOURCES SDN. BHD. [SSH] MR YAP SIN SANG [SSH]	-2,000 -2,000	135,463 135,463	25.793 25.793
26 Apr 2021 - 26 Apr 2021	RHBBANK	EMPLOYEES PROVIDENT FUND BOARD [SSH]	-942	1,655,719	41.289
23 Apr 2021 - 23 Apr 2021 22 Apr 2021 - 22 Apr 2021	RHBBANK	EMPLOYEES PROVIDENT FUND BOARD [SSH] EMPLOYEES PROVIDENT FUND BOARD [SSH]	-946 -738	1,656,660 1,657,606	41.313 41.336
21 Apr 2021 - 21 Apr 2021	RHBBANK	EMPLOYEES PROVIDENT FUND BOARD [SSH] EMPLOYEES PROVIDENT FUND BOARD [SSH]	1,155	1,658,344	41.355
27 Apr 2021 - 27 Apr 2021	RL	MR THIEN CHIET CHAI [SSH]	105,000	128,128	44.957
28 Apr 2021 - 28 Apr 2021 21 Apr 2021 - 21 Apr 2021	SCIB	DATU HAJI MOHIDIN BIN HAJI ISHAK [DIR/CEO] MR SHIUE JONG-ZONE A.K.A. JAMES SHIUE [SSH]	-8 -6,637	68 408,246	0.028 59.599
21 Apr 2021 - 21 Apr 2021	SCOMNET	MR SHIUE JYH-JEH @ JERRY [SSH]	-6,637	408,246	59.6
21 Apr 2021 - 21 Apr 2021 21 Apr 2021 - 21 Apr 2021	SCOMNET SCOMNET	MR WU CHUNG-JUNG [DIR/CEO] MR WU CHUNG-JUNG [SSH]	-6,637 -6,637	408,246 408,246	59.6 59.6
21 Apr 2021 - 21 Apr 2021	SCOMNET	MR HSUEH CHIH-YU [DIR/CEO]	-6,637	408,246	59.599
21 Apr 2021 - 21 Apr 2021 21 Apr 2021 - 21 Apr 2021	SCOMNET SCOMNET	MR HSUEH CHIH-YU [SSH] MADAM WU HUEI-CHUNG [DIR/CEO]	-6,637 -6,637	408,246 408,246	59.599 59.6
21 Apr 2021 - 21 Apr 2021	SCOMNET	MADAM WU HUEI-CHUNG [SSH]	-6,637	408,246	59.6
21 Apr 2021 - 21 Apr 2021	SCOMNET	MR SHIUE JONG-ZONE A.K.A. JAMES SHIUE [DIR/CEO]	-6,637 -3,000	408,246	59.599
19 Apr 2021 - 20 Apr 2021 23 Apr 2021 - 23 Apr 2021	SEDANIA SERBADK	DATUK NASRI BIN NASRUN [SSH] KUMPULAN WANG PERSARAAN [SSH]	-3,000 2,000	17,000 195,035	5.626 5.257
22 Apr 2021 - 22 Apr 2021	SERBADK	EMPLOYEES PROVIDENT FUND BOARD [SSH]	1,119	1,119	3.016
28 Apr 2021 - 28 Apr 2021 23 Apr 2021 - 23 Apr 2021	SIME	AMANAHRAYA TRUSTEES BERHAD - AMANAH SAHAM BUMIPUTERA [SSH] EMPLOYEES PROVIDENT FUND BOARD [SSH]	-587 750	2,843,913 669,048	41.807 9.835
22 Apr 2021 - 22 Apr 2021	SIME	AMANAHRAYA TRUSTEES BERHAD - AMANAH SAHAM BUMIPUTERA [SSH]	-1,000	2,844,500	41.815
21 Apr 2021 - 21 Apr 2021 22 Apr 2021 - 22 Apr 2021	SIME	EMPLOYEES PROVIDENT FUND BOARD [SSH] EMPLOYEES PROVIDENT FUND BOARD [SSH]	-891 662	668,297 1,164,858	9.824
21 Apr 2021 - 21 Apr 2021	SIMEPLT	EMPLOYEES PROVIDENT FUND BOARD [SSH]	1,000	1,164,197	16.91
28 Apr 2021 - 28 Apr 2021 26 Apr 2021 - 26 Apr 2021	SKPRES	KUMPULAN WANG PERSARAAN (DIPERBADANKAN) [SSH]	606 100,059	152,621 100,059	9.769 40.027
26 Apr 2021 - 26 Apr 2021 26 Apr 2021 - 26 Apr 2021	SKPRES SKPRES	DATO' GAN KIM HUAT [DIR/CEO] MR GAN POH SAN [DIR/CEO]	53,390	53,390	21.358
23 Apr 2021 - 23 Apr 2021	SKPRES	EMPLOYEES PROVIDENT FUND BOARD [SSH]	15,698	79,235	5.072
22 Apr 2021 - 22 Apr 2021 22 Apr 2021 - 22 Apr 2021	SKPRES SKPRES	EMPLOYEES PROVIDENT FUND BOARD [SSH] DATO' GAN KIM HUAT [DIR/CEO]	746 125,074	63,537 625,368	5.083
22 Apr 2021 - 22 Apr 2021	SKPRES	DATO' GAN KIM HUAT [SSH]	125,074	625,368	40.027
22 Apr 2021 - 22 Apr 2021 22 Apr 2021 - 22 Apr 2021	SKPRES SKPRES	MR GAN POH SAN [DIR/CEO] MR GAN POH SAN [SSH]	66,737 66,737	333,687 333,687	21.358

Effective Change Date Stock Name		ay 2021) Buyer/ Seller Name [Classification]		No. of Sh Trade	ares Afte ['000]
			['000] Total	Total	% Held
22 Apr 2021 - 22 Apr 2021 22 Apr 2021 - 22 Apr 2021	SKPRES SKPRES	BEYOND IMAGINATION SDN. BHD. [SSH] KUMPULAN WANG PERSARAAN (DIPERBADANKAN) [SSH]	45,061 30,509	225,303 152,015	9.73
22 Apr 2021 - 22 Apr 2021	SKPRES	RENOWN MILLION SDN. BHD. [SSH]	25,442	127,212	8.142
22 Apr 2021 - 22 Apr 2021 23 Apr 2021 - 23 Apr 2021	SKPRES SLVEST-WA	GRACEFUL ASSESSMENT SDN. BHD. [SSH] MR LIM CHIN SIU [DIR/CEO]	18,867 -3,500	94,337 54,038	6.038
27 Apr 2021 - 27 Apr 2021	SMILE	DATO DR. WONG RUEN YUAN [SSH]	50	137,713	54.997
27 Apr 2021 - 27 Apr 2021	SMILE	DATO DR. WONG RUEN YUAN [DIR/CEO] DATIN WONG CHIEN YUE [DIR/CEO]	50	137,713	54.997
27 Apr 2021 - 27 Apr 2021 27 Apr 2021 - 27 Apr 2021	SMILE	DATIN WONG CHIEN YOE [DIRECEO] DATIN WONG CHIEN YUE [SSH]	50	137,368 137,368	54.858 54.858
27 Apr 2021 - 27 Apr 2021	SMILE	SMILE-LINK RESOURCES (M) SDN BHD [SSH]	50	118,131	47.176
22 Apr 2021 - 23 Apr 2021 22 Apr 2021 - 23 Apr 2021	SNC	EMILY SOW MEI CHET [SSH] DATIN SERI CHU KIM GUEK [SSH]	4,900	32,179 32,179	31.254 31.254
22 Apr 2021 - 23 Apr 2021	SNC	DATO' SERI DR SOW CHIN CHUAN [SSH]	4,900	32,179	31.254
22 Apr 2021 - 23 Apr 2021	SNC	EDWARD SOW YUEN SENG [SSH]	4,900	32,179	31.254
26 Apr 2021 - 28 Apr 2021 26 Apr 2021 - 28 Apr 2021	SNTORIA SNTORIA	DATO GAN KIM LEONG [SSH] DATO GAN KIM LEONG [DIR/CEO]	468	298,998	53.615 53.615
28 Apr 2021 - 28 Apr 2021	SOLUTN	MR LIM YONG HEW [DIR/CEO]	200	85,182	21.155
28 Apr 2021 - 28 Apr 2021 28 Apr 2021 - 28 Apr 2021	SOLUTN	MR LIM YONG HEW [SSH] MISS LIM CHIOU KIM [DIR/CEO]	100	85,182 8,262	21.155
27 Apr 2021 - 27 Apr 2021	SOLUTN	MR LIM YONG HEW [DIR/CEO]	1,000	84,982	21.122
27 Apr 2021 - 27 Apr 2021	SOLUTN	MR LIM YONG HEW [SSH]	1,000	84,982	21.122
27 Apr 2021 - 27 Apr 2021 27 Apr 2021 - 27 Apr 2021	SOLUTN-WA SPRITZER	MR LIM YONG HEW [DIR/CEO] FIDELITY MANAGEMENT & RESEARCH COMPANY LLC [SSH]	-1,000 98	7,195	18.97 5.062
27 Apr 2021 - 27 Apr 2021	SPRITZER	ABIGAIL P. JOHNSON [SSH]	98	10,629	5.062
27 Apr 2021 - 27 Apr 2021	SPRITZER	FMR LLC [SSH]	98	10,629	5.062
22 Apr 2021 - 22 Apr 2021 22 Apr 2021 - 22 Apr 2021	SPRITZER SPRITZER	FIDELITY MANAGEMENT & RESEARCH COMPANY LLC [SSH] ABIGAIL P. JOHNSON [SSH]	6	10,530	5.015
22 Apr 2021 - 22 Apr 2021	SPRITZER	FMR LLC [SSH]	6	10,530	5.015
23 Apr 2021 - 23 Apr 2021 22 Apr 2021 - 22 Apr 2021	SPSETIA SPSETIA	EMPLOYEES PROVIDENT FUND BOARD [SSH] EMPLOYEES PROVIDENT FUND BOARD [SSH]	-189 -210	252,733 252,921	6.23
22 Apr 2021 - 22 Apr 2021 21 Apr 2021 - 21 Apr 2021	SPSETIA	EMPLOYEES PROVIDENT FUND BOARD [SSH] EMPLOYEES PROVIDENT FUND BOARD [SSH]	-210	252,921	6.235
27 Apr 2021 - 27 Apr 2021	SRIDGE	SAPPHIRE PAVILION LIMITED [SSH]	11,100	11,100	6.547
23 Apr 2021 - 23 Apr 2021 26 Apr 2021 - 26 Apr 2021	SRIDGE	MR JONATHAN CHONG TEIK CHEH [SSH] EMPLOYEES PROVIDENT FUND BOARD [SSH]	-500 -249	10,922 456,067	6.441 9.33
23 Apr 2021 - 23 Apr 2021	SUNWAY	EMPLOYEES PROVIDENT FUND BOARD [SSH]	-249	456,316	9.33
22 Apr 2021 - 22 Apr 2021	SUNWAY	EMPLOYEES PROVIDENT FUND BOARD [SSH]	-750	456,566	9.34
21 Apr 2021 - 21 Apr 2021 21 Apr 2021 - 21 Apr 2021	TAANN	EMPLOYEES PROVIDENT FUND BOARD [SSH] EMPLOYEES PROVIDENT FUND BOARD [SSH]	-649 32	457,315 36,932	9.35 8.384
7 Apr 2021 - 27 Apr 2021	TAFI	DATO' SRI ANDREW LIM ENG GUAN [DIR/CEO]	155	41,127	53.095
27 Apr 2021 - 27 Apr 2021	TAFI	DATO'SRI ANDREW LIM ENG GUAN [SSH]	155	41,127	53.095
27 Apr 2021 - 27 Apr 2021 27 Apr 2021 - 27 Apr 2021	TAFI	DATO' SRI WONG SZE CHIEN [SSH] DATO' SRI WONG SZE CHIEN [DIR/CEO]	313	40,961	52.88 52.88
26 Apr 2021 - 26 Apr 2021	TAKAFUL	EMPLOYEES PROVIDENT FUND BOARD [SSH]	30	43,880	5.251
23 Apr 2021 - 23 Apr 2021	TAKAFUL	EMPLOYEES PROVIDENT FUND BOARD [SSH]	-141	43,850	5.248
22 Apr 2021 - 22 Apr 2021 21 Apr 2021 - 21 Apr 2021	TAKAFUL	EMPLOYEES PROVIDENT FUND BOARD [SSH] EMPLOYEES PROVIDENT FUND BOARD [SSH]	78 14	43,990 43,912	5.264
26 Apr 2021 - 26 Apr 2021	TAMBUN	MR TEH KIAK SENG [SSH]	763	193,352	
26 Apr 2021 - 26 Apr 2021	TAMBUN	MR TEH KIAK SENG [DIR/CEO]	763	193,352	44.48
23 Apr 2021 - 23 Apr 2021 23 Apr 2021 - 23 Apr 2021	TAMBUN	MR TEH KIAK SENG [DIR/CEO] MR TEH KIAK SENG [SSH]	135	192,589 192,589	44.31
28 Apr 2021 - 28 Apr 2021	TENAGA	KUMPULAN WANG PERSARAAN (DIPERBADANKAN) [SSH]	-26	416,258	7.3
28 Apr 2021 - 28 Apr 2021	TIGER	MR GOH CHING MUN [SSH]	-8,700	379,270	25.825
26 Apr 2021 - 26 Apr 2021 26 Apr 2021 - 26 Apr 2021	TIGER	MR GOH CHING MUN [SSH] EMPLOYEES PROVIDENT FUND BOARD [SSH]	-22,062 204	387,970 71,968	26.417 11.901
23 Apr 2021 - 23 Apr 2021	TIMECOM	EMPLOYEES PROVIDENT FUND BOARD [SSH]	-21	71,765	11.868
26 Apr 2021 - 26 Apr 2021 22 Apr 2021 - 22 Apr 2021	TIMECOM	KUMPULAN WANG PERSARAAN (DIPERBADANKAN) ("KWAP") [SSH] EMPLOYEES PROVIDENT FUND BOARD [SSH]	-80	33,506 71,786	5.54 11.871
23 Apr 2021 - 23 Apr 2021	TIMECOM	KUMPULAN WANG PERSARAAN (DIPERBADANKAN) ("KWAP") [SSH]	50	33,456	5.532
22 Apr 2021 - 22 Apr 2021	TIMECOM	KUMPULAN WANG PERSARAAN (DIPERBADANKAN) ("KWAP") [SSH]	458	33,406	5.524
21 Apr 2021 - 21 Apr 2021 26 Apr 2021 - 26 Apr 2021	TOCEAN	EMPLOYEES PROVIDENT FUND BOARD [SSH] RHB TRUSTEES BERHAD FOR ARECA DYNAMIC GROWTH FUND 7.0 [SSH]	3,500	71,865 3,500	7.76
26 Apr 2021 - 26 Apr 2021	TOPGLOV	EMPLOYEES PROVIDENT FUND BOARD [SSH]	-8,000	482,254	6.025
23 Apr 2021 - 23 Apr 2021	TOPGLOV	EMPLOYEES PROVIDENT FUND BOARD [SSH]	-3,433	490,255	6.125
22 Apr 2021 - 22 Apr 2021 21 Apr 2021 - 21 Apr 2021	TOPGLOV	EMPLOYEES PROVIDENT FUND BOARD [SSH] EMPLOYEES PROVIDENT FUND BOARD [SSH]	-5,829 -700	493,687 499,516	6.168
23 Apr 2021 - 23 Apr 2021	UMCCA	DATO' SRI TEE LIP SIN [DIR/CEO]	17	46,617	22.223
23 Apr 2021 - 23 Apr 2021	UMCCA	MR TEE CHENG HUA [DIR/CEO]	17	43,052	20.524
23 Apr 2021 - 23 Apr 2021 28 Apr 2021 - 28 Apr 2021	UMCCA	PROSPER PALM OIL MILL SDN BHD [SSH] AMANAHRAYA TRUSTEES BERHAD-AMANAH SAHAM BUMIPUTERA [SSH]	-200	24,097 500,930	42.877
7 Apr 2021 - 27 Apr 2021	UMW	KUMPULAN WANG PERSARAAN (DIPERBADANKAN) (KWAP) [SSH]	99	101,218	8.664
23 Apr 2021 - 23 Apr 2021 22 Apr 2021 - 22 Apr 2021	UMW	AMANAHRAYA TRUSTEES BERHAD-AMANAH SAHAM BUMIPUTERA [SSH] EMPLOYEES PROVIDENT FUND BOARD [SSH]	-970 -91	501,130 152,716	42.894 13.072
3 Apr 2021 - 22 Apr 2021	UMW	KUMPULAN WANG PERSARAAN (DIPERBADANKAN) (KWAP) [SSH]	1,000	101,119	8.655
2 Apr 2021 - 22 Apr 2021	UMW	AMANAHRAYA TRUSTEES BERHAD-AMANAH SAHAM BUMIPUTERA [SSH]	-1,062	502,100	42.977
2 Apr 2021 - 22 Apr 2021 1 Apr 2021 - 21 Apr 2021	UMW	KUMPULAN WANG PERSARAAN (DIPERBADANKAN) (KWAP) [SSH] EMPLOYEES PROVIDENT FUND BOARD [SSH]	2,000	100,119 152,808	8.57 13.08
6 Apr 2021 - 26 Apr 2021	UTDPLT	EMPLOYEES PROVIDENT FUND BOARD [SSH]	100	53,769	12.963
6 Apr 2021 - 26 Apr 2021	UTDPLT	MR LOH HANG PAI @ LOW HENG FONG [DIR/CEO]	16	136	0.033
6 Apr 2021 - 26 Apr 2021 3 Apr 2021 - 23 Apr 2021	UTDPLT	DATO' MOHAMAD NASIR BIN AB. LATIF [DIR/CEO] EMPLOYEES PROVIDENT FUND BOARD [SSH]	-116	53,669	0.005 12.94
3 Apr 2021 - 23 Apr 2021	UTDPLT	MR AHMAD RIZA BASIR [DIR/CEO]	1	199	0.048
2 Apr 2021 - 22 Apr 2021 1 Apr 2021 - 21 Apr 2021	UTDPLT	EMPLOYEES PROVIDENT FUND BOARD [SSH] EMPLOYEES PROVIDENT FUND BOARD [SSH]	-300 -371	53,785 54,085	12.967
8 Apr 2021 - 28 Apr 2021	VC	MADAM CHAN SWEE YING [DIR/CEO]	82,259	82,259	30.91
8 Apr 2021 - 28 Apr 2021	VS	KUMPULAN WANG PERSARAAN [SSH]	54	172,130	9.143
7 Apr 2021 - 27 Apr 2021 6 Apr 2021 - 26 Apr 2021	VS VS	KUMPULAN WANG PERSARAAN [SSH] KUMPULAN WANG PERSARAAN [SSH]	367 579	172,075 171,709	9.14
2 Apr 2021 - 22 Apr 2021	VS	KUMPULAN WANG PERSARAAN [SSH]	1,000	171,130	9.09
6 Apr 2021 - 26 Apr 2021	WONG	MR YONG LOV HUAT [SSH]	-100	21,706	19.77
6 Apr 2021 - 26 Apr 2021 2 Apr 2021 - 22 Apr 2021	WONG	MR YONG LOY HUAT [DIR/CEO] MR ONG YOONG NYOCK [SSH]	-100 -20	21,706 37,299	19.77 33.972
6 Apr 2021 - 26 Apr 2021	WPRTS	EMPLOYEES PROVIDENT FUND BOARD [SSH]	-800	218,249	6.4
3 Apr 2021 - 23 Apr 2021	WPRTS	EMPLOYEES PROVIDENT FUND BOARD [SSH]	-1,291	219,049	6.424
2 Apr 2021 - 22 Apr 2021 6 Apr 2021 - 26 Apr 2021	WPRTS	EMPLOYEES PROVIDENT FUND BOARD [SSH] URUSHARTA JAMAAH SDN. BHD. [SSH]	-144 -280	220,340 13,175	6.462 5.786
3 Apr 2021 - 23 Apr 2021	WTHORSE	URUSHARTA JAMAAH SDN. BHD. [SSH]	-300	13,455	5.909
2 Apr 2021 - 22 Apr 2021	WTHORSE	URUSHARTA JAMAAH SDN. BHD. [SSH]	-233	13,755	6.041
3 Apr 2021 - 23 Apr 2021 8 Apr 2021 - 28 Apr 2021	YINSON	DATUK ABDUL GHANI BIN ABDULLAH [SSH] KUMPULAN WANG PERSARAAN (DIPERBADANKAN) [SSH]	300 86	31,771 104,132	6.209 9.774
6 Apr 2021 - 26 Apr 2021	YINSON	EMPLOYEES PROVIDENT FUND BOARD [SSH]	35	166,078	15.588
3 Apr 2021 - 23 Apr 2021	YINSON	EMPLOYEES PROVIDENT FUND BOARD [SSH]	237	166,044	15.585
2 Apr 2021 - 22 Apr 2021 3 Apr 2021 - 23 Apr 2021	YINSON	EMPLOYEES PROVIDENT FUND BOARD [SSH] KUMPULAN WANG PERSARAAN (DIPERBADANKAN) [SSH]	-210	165,806 104,045	9.766
2 Apr 2021 - 22 Apr 2021	YINSON	KUMPULAN WANG PERSARAAN (DIPERBADANKAN) [SSH]	-2	104,255	9.785
1 Apr 2021 - 21 Apr 2021 6 Apr 2021 - 26 Apr 2021	YINSON	EMPLOYEES PROVIDENT FUND BOARD [SSH] EMPLOYEES PROVIDENT FUND BOARD [SSH]	417 -300	165,803 689,834	15.563
	+				_
3 Apr 2021 - 23 Apr 2021	YTL	EMPLOYEES PROVIDENT FUND BOARD [SSH]	-100	690,134	6.294



Avillion Berhad

On behalf of the Board of Avillion Berhad (AVI), RHB Investment Bank wishes to announce that the Company had on 6 May 2021 submitted an application to Bursa Securities for a further extension of time of six (6) months from 21 May 2021 to 21 November 2021 to complete the implementation of the Proposals.





Ayer Holdings Berhad

The Board of Directors of Ayer Holdings Berhad (AYER) wishes to announce that following the announcement made by

Senior Minister Datuk Seri Ismail Sabri Yaakob on 4 May 2021 in relation to the Movement Control Order imposed on six districts in Selangor (effective from 6 May 2021 up to 17 May 2021) and on Kuala Lumpur (effective from 7 May 2021 up to 20 May 2021) to contain the COVID-19 outbreak, the 110th Annual General Meeting ("AGM") of the Company which was scheduled to be held on Tuesday, 11 May 2021 at 2.00 p.m. will be postponed to a later date to be determined in due course. The Board will continue to monitor the evolving situation of COVID-19 in Malaysia before fixing the new AGM date as the safety of our shareholders, advisers and staff who will be attending the forthcoming 110th AGM is of paramount importance to the Company. Besides that, on 26 February 2021, AYER announced that the Board had recommended a first and final dividend of 4.1 sen per ordinary share for the financial year ended 31 December 2020 subject to the approval of the shareholders at the 110th AGM ("Proposed First and Final Dividend"). On 9 April 2021, AYER had further announced the entitlement and payment dates of the Proposed First and Final Dividend. However, due to the postponement of the 110th AGM and as the AGM date remains uncertain, the Board has resolved to reclassify the Proposed First and Final Dividend to an Interim Dividend. All details in connection with the dividend (quantum together with the payment and entitlement dates) shall remain the same. The reclassification of dividend to Interim Dividend is to provide certainty as to the payment date, which does not require approval of shareholders at AGM.



Boustead Plantations Berhad

Boustead Plantations Berhad (BPLANT) intends to seek its shareholders' approval

at the forthcoming Annual General Meeting to be convened at a later date for the Proposed Renewal of Shareholders' Mandate for Recurrent Related Party Transactions of a Revenue or Trading Nature.





AwanBiru Technology Berhad

Referring to AwanBiru Technology Berhad (AWANTEC) announcement dated 2 April 2021 in relation to the Creditors' Voluntary Winding Up of Prestariang Tech Services Sdn. Bhd., a wholly-owned subsidiary of Prestariang Services Sdn. Bhd., which in turn is a subsidiary of the Company. AWANTEC wishes to inform that a fully virtual and live-stream Meeting of the Creditors of PTSSB was held pursuant to Section 449(1) of the Companies Act 2016 from the Broadcast Venue at Securities Services (Holdings) Sdn. Bhd., Level 7, Menara Milenium, Jalan Damanlela, Pusat Bandar Damansara, Damansara Heights, 50490 Kuala Lumpur on 3 May 2021 at 10:00 a.m., whereby Mr. Lim Tian Huat and Mr. Chiang Teng Guan of Messrs. Rodgers Reidy & Co. were appointed as the Joint and Several Liquidators for the Creditors' Voluntary Winding Up of PTSSB by a resolution of the Company and its Creditors. The Company will make the relevant update announcement(s) in relation to the foregoing as and when there are material developments on the same.





Gdex Berhad

The Board of Directors of Gdex Berhad (GDEX) wishes to update that TASCO has started to market the last-mile

logistics as part of their total logistics menu to selected customers. Other discussions to leverage on the joint collaboration are ongoing.





HSS Engineers Berhad

With reference to Bursa Malaysia Securities Berhad's announcement dated 17 February 2021 on the extension of time until 31 May

2021 for the issuance of the Annual Report, HSS Engineers Berhad (HSSEB) hereby announces that the Company will utilise the 1-month extension and ensure that its Annual Report is issued on or before 31 May 2021.



Malaysia Building **Society Berhad**

Malaysia Building Society Berhad (MBSB) wishes to announce that Prudent Legacy Sdn Bhd, a subsidiary of MBSB Development

Sdn Bhd which in turn is a wholly owned subsidiary of MBSB, had on 6 May 2021 been placed under Members' Voluntary Winding-Up in accordance with Section 439(1)(b) of the Companies Act, 2016. Khoo Siew Kiat and Kevin Lee Tuck Yuen of Level 16, Menara LGB, 1 Jalan Wan Kadir, Taman Tun Dr. Ismail, 60000 Kuala Lumpur, Wilayah Persekutuan were appointed as the Liquidator of PLSB to act for the purpose of the Winding-Up. PLSB was incorporated on 9 April 1996 in Malaysia as a property development company. PLSB currently is a dormant entity. The Winding-Up of PLSB does not have material effect on the earnings, gearing or net assets of MBSB for the financial year ending 31 December 2021. None of the Directors or substantial shareholders of MBSB or persons connected to them has any interest, direct or indirect, in the Winding-Up.





MSM Malavsia Holdings Behad

The announcements made by the Company on 30 April 2021 (Ref. No: GA1-29042021-00001) and 5

May 2021 (Ref. No: GA1-05052021-00134) refers. Unless otherwise defined, the terms used herein shall have the same meaning as defined in the announcements dated 30 April 2021 and 5 May 2021. MSM Malaysia Holdings Behad (MSM) wish to clarify that the information provided with regards to the Proposed Disposal of Chuping, Perlis under Item A and D of the announcement dated 5 May 2021 were erroneous.



Naim Holdings Berhad (NAIM) would like to announce that its subsidiary, Jelas Kemuncak Resources Sdn. Bhd. had on 30 April 2021 filed a Writ of Summon and Statement of Claim against Sia Bintangor Holdings Sdn. Bhd.

The Plaintiff's claim against the Defendant are for the following:-

- i) Agreed Debt in the sum of RM15,364,966.23 as at 31 December 2018;
- ii) the sum of RM584,217.60 being 2019-2021 outstanding amount;
- iii) Interest thereon at the rate of 5% per annum from the date of commencement of the action till date of full and final settlement;
- iv) Costs;
- v) Such further and/or other reliefs that the Court deems fit and proper to grant.

The Company will make the necessary announcements to Bursa Malaysia Securities Berhad as and when there are further developments in relation thereto.





Nextgreen Global Berhad

The Board of Directors of Nextgreen Global Berhad (NGGB) wishes to inform that the Company had on 5 May 2021 received Bursa Malaysia Securities Berhad's request for additional information in relation to the Company's announcement made on 3 May 2021.

Reach Energy Berhad

On behalf of the Board of Directors of Reach

Energy Berhad (REACH), we wish to announce that the Company will be seeking shareholders' approval for the proposed amendments to the Clauses in the Company's Constitution. The Circular to Shareholders which sets out details of the above Proposal will be issued in due course.



Disclaimer: The information in the Investor Relations page is extracted from individual companies' announcements in www.bursamalaysia. com. The information on this page is provided as a service to readers. We assume no liability for damages resulting from or arising out of the use of such information. Whilst every effort is made to ensure accuracy, the information presented has been simplified for your reading pleasure. Readers are advised to read the original and complete filings on the Bursa Malaysia website at https://www.bursamalaysia.com/market_information/announcements/company_announcement



Over 5 trading days



ShareInvestor WebPro (www.shareinvestor.com/my)

1. Price > Stock Prices

2. Select Market: NASDAQ / NYSE / IDX / SET / HKEX / SGX (One bourse at a time)

3. select Stocks Tab

4. select Ranking Top Gainers or Top Losers (Over 5 Trading Days)

5. Mouse over Column Layout > select Edit Customs > select Name > select Last Done Price > select 5 Days Change > select 52 Weeks High > select 52 Weeks Low > Mouse Over Column Layout > select Custom

NASDAQ (USD)

Top Gainers				
Name	Last Done	Change Over 5 Days	52 Weeks High	52 Weeks Low
CREDIT ACCEPTANCE CORPORATION	417.270	+22.480	539.000	266.740
HESKA CORP	203.050	+21.510	217.170	68.040
WILLIS TOWERS WATSON PLC	266.510	+18.380	264.610	179.310
KAISER ALUMINUM CORP	137.600	+17.310	132.000	50.490
AMERCO	611.740	+15.110	657.860	273.760

Top Losers				
Name	Last Done	Change Over 5 Days	52 Weeks High	52 Weeks Low
BOOKING HOLDINGS INC	2,279.350	-186.730	2,516.000	1,303.250
AMAZON COM INC	3,306.370	-161.050	3,554.000	2,320.000
MERCADOLIBRE INC	1,446.340	-141.890	2,020.000	610.830
THE TRADE DESK INC	612.300	-136.680	972.800	269.000
ROKU INC	284.180	-72.520	486.720	100.190

NYSE (USD)

Top Gainers

Name	Last Done	Change Over 5 Days	52 Weeks High	52 Weeks Low
BERKSHIRE HATHAWAY INC	435,120.000	+22620.000	435,744.000	250,926.020
NVR INC	5,134.440	+110.530	5,173.760	2,660.000
BLACKROCK INC	867.100	+47.800	867.390	451.350
MEDIFAST INC	267.030	+40.610	279.460	84.750
BIGLARI HOLDINGS INC	683.130	+37.930	795.000	251.000

Top Losers

Name	Last Done	Change Over 5 Days	52 Weeks High	52 Weeks Low
SHOPIFY INC	1,090.930	-142.140	1,499.750	669.000
BOSTON BEER CO INC	1,109.740	-106.750	1,349.980	470.660
CABLE ONE INC	1,704.700	-85.300	2,326.800	1,682.440
CHIPOTLE MEXICAN GRILL	1,411.410	-80.620	1,579.520	875.945
TWILIO INC	304.120	-71.320	457.300	116.510

IDX (Rupiah)

Top Gainers

Name	Last Done	Change Over 5 Days	52 Weeks High	52 Weeks Low
PERDANA BANGUN PUSAKA TBK	3,070.000	+1095.000	630.000	274.000
SOHO GLOBAL HEALTH TBK.	5,300.000	+730.000	16,300.000	2,270.000
UNITED TRACTORS TBK.	22,100.000	+725.000	28,475.000	13,550.000
BANK MASPION INDONESIA TBK.	1,860.000	+715.000	2,510.000	230.000
PRODIA WIDYAHUSADA TBK.	4,400.000	+530.000	4,590.000	2,710.000

Top Losers

. op 2000.0				
Name	Last Done	Change Over 5 Days	52 Weeks High	52 Weeks Low
GUDANG GARAM TBK.	35,050.000	-1075.000	55,000.000	35,125.000
INDOCEMENT TUNGGAL PRAKARSA TBK.	12,375.000	-750.000	15,975.000	10,125.000
CHANDRA ASRI PETROCHEMICAL TBK.	9,375.000	-575.000	11,350.000	6,275.000
SEMEN INDONESIA (PERSERO) TBK.	9,975.000	-575.000	13,000.000	7,250.000
SARATOGA INVESTAMA SEDAYA TBK.	5,550.000	-475.000	6,725.000	2,670.000

SET (Thai Baht)

Top Gainers

Name	Last Done	Change Over 5 Days	52 Weeks High	52 Weeks Low
OHTL	342.000	+18.000	500.000	308.000
TOPP	215.000	+16.000	232.000	162.000
KYE	426.000	+12.000	430.000	239.000
TPP	28.500	+11.100	28.500	11.300
M-CHAI	198.000	+9.000	206.000	164.500

Top Losers

Name	Last Done	Change Over 5 Days	52 Weeks High	52 Weeks Low
DELTA	367.000	-12.000	838.000	43.500
AEONTS	215.000	-11.000	276.000	95.750
KBANK	127.000	-7.500	153.000	70.000
ВН	132.500	-6.000	144.500	90.500
SCB	100.500	-5.000	114.000	60.000

HKEX (HKD)

Top Gainers

Name	Last Done	Change Over 5 Days	52 Weeks High	52 Weeks Low
CSOP HSI ETF	28.860	+18.400	28.780	28.440
OOIL	132.600	+9.400	153.000	30.100
HANG SENG BANK	162.500	+8.900	160.500	110.000
FIRE ROCK	11.660	+8.760	11.660	0.265
ENN ENERGY	138.300	+8.600	138.700	79.450

Top Losers

. ор 2000. 5				
Name	Last Done	Change Over 5 Days	52 Weeks High	52 Weeks Low
CANSINOBIO-B	314.400	-61.600	450.000	141.100
HUAZHU-S	434.400	-37.200	493.000	302.000
X TRMSCIUSA	935.800	-26.800	962.600	608.500
TENCENT	607.000	-24.500	775.500	404.000
BIDU-SW	187.700	-23.100	256.600	187.000

SGX (SGD)

Top Gainers

. op				
Name	Last Done	Change Over 5 Days	52 Weeks High	52 Weeks Low
OCBC BANK	12.550	+0.430	12.410	8.360
DBS	29.800	+0.410	30.120	18.910
PLATOCAPITAL	1.380	+0.250	1.520	0.555
SOUTHERNALLIANCE	1.150	+0.170	1.040	0.260
HOTEL ROYAL	2.950	+0.130	3.100	2.550

Top Losers

TOP LOSETS				
Name	Last Done	Change Over 5 Days	52 Weeks High	52 Weeks Low
VENTURE	19.510	-0.900	21.210	15.010
HAW PAR	12.650	-0.750	13.700	9.100
AEM	3.610	-0.570	4.720	2.820
IFAST	6.230	-0.520	7.060	1.010
JARDINE C&C	22.910	-0.480	24.080	17.630