

A Weekly e-Publication by SHAREINVESTOR.com

Steel Hawk powers on with bright prospects in the oil and gas industry

ISSUE

FRIDAY

2022

Page 19

Scan/Click QR to Register

Via email, every Friday

Dato' Sharman K. Michael Deputy Chairman & Non-Independent Executive Director, Steel Hawk Berhad

- 03 LEADERBOARD
- 05 SHARIAH HOT STOCKS
- 06 COMPANY SPOTLIGHT
- O8 SHARIAH MOMENTUM UP STOCKS
- 10 NON SHARIAH HOT STOCKS
- 12 UP TRENDING STOCKS
- 14 GROWTH STOCKS

- 15 DIVIDEND STOCKS
- 16 BROKERS' CALL
- 17 LONG COMPANIES
- 19 CEO Suite Dato' Sharman K. Michael Steel Hawk Berhad
- 25 MARKET SENTIMENTS
- 29 REGIONAL MARKETS

- **30 BEHIND THE ACTION**
- 34 FROM THE OBSERVER
- **39 INSIDER ACTIVITY**
- 42 INVESTOR RELATIONS FOCUS - HEINEKEN
- 45 INVESTOR RELATIONS
- 48 CAREERS AT SHAREINVESTOR



CORPORATE

Managing Director (Malaysia) & Publisher **Edward Stanislaus** edward@shareinvestor.com

SALES & MARKETING

Director Elizabeth Tan elizabeth.tan@shareinvestor.com

Online IR Manager Letticia Wong letticia.wong@shareinvestor.com

Advertising & Sponsorship Sales Manager Sharon Lee sharon.lee@shareinvestor.com

MARKET DATA ANALYTICS

(marketdata.my@shareinvestor.com) Account Manager Heidee Ahmad heidee.ahmad@shareinvestor.com Coordinator Watie Nordin watie.nordin@shareinvestor.com

MARKET DATA ANALYTICS

& EDITORIAL Market Data & Media Coordinator Silas Emmanuel Joseph silas.joseph@shareinvestor.com

Invest with Knowledge

MARKET DATA ANALYTICS & EDITORIAL

Market Data Analyst Nickson Aw nickson.aw@shareinvestor.com

MARKETING COMMUNICATIONS

Marcomm Manager Danny Ng

CREATIVE & DESIGN

Manager Asst. Manager Web Developer

Andric See Ivy Yap Nurul Atigah Aiman Jasmin Izwan Rusli

Amir Yusoff

| Shireen Goh

| Ng Jin Yng

Mohd. Qasem

Lian Kok Keong

IT APPS

Project Manager Sr. Software Engineer | Software Engineer

FINANCE, ADMIN & HR

Manager Sn. Accounts Executive | Jessie Ho Accounts Assistant

SHAREINVESTOR HOLDINGS

- Chairman Group CEO Group COO Group CFO
- | Patrick Daniel | Christopher Lee | Lim Dau Hee | Teo Siew May



www.ShareInvestorHoldings.com www.Facebook.com/ShareInvestorMalaysia

ADVERTISEMENT ENQUIRY

XTRA

Humanscale[®] FREEDOM HEADREST

"THE GOLD STANDARD IN OFFICE SEATING"

as voted by The New York Times



LEADERBOARD

3

www.shareinvestor.com - market data at your fingertips



ShareInvestor WebPro (www.shareinvestor.com/my) Prices > Stock Prices > Bursa > click Stocks tab

- mouse over Ranking > select Top Active > all Shariah stocks are denoted with an [S] > mouse over Column Layout > select Edit Customs > select Name > select Volume > select Last Done Price > Mouse Over Column Layout > select Custom
- mouse over Ranking > select Top Turnover > all Shariah stocks are denoted with an [S] > mouse over Column Layout > select Edit Customs > select Name > select Last Done Price > select Value > Mouse Over Column Layout > select Custom

Shariah Top Actives (as at Yesterday)

Name	Price (RM)	Volume
MTRONIC [S]	0.050	1,753,516
CNERGEN [S]	0.910	1,570,581
HARTA [S]	1.800	651,615
PHB [S]	0.010	637,653
TOPGLOV [S]	0.865	617,751
MYEG [S]	0.800	550,209
CORAZA [S]	0.820	316,580
JADEM [S]	0.830	288,304
DNEX [S]	0.875	277,581
KOSSAN [S]	1.040	270,425

Top Gainers (over 5 Trading days as at Yesterday)

Name	Price (RM)	Change (RM)
PETDAG	23.020	+1.020
PANAMY	27.000	+0.900
CARLSBG	24.000	+0.820
РРВ	17.140	+0.600
KLK	22.880	+0.420
KOTRA	4.440	+0.330
ALLIANZ	13.180	+0.300
NESTLE	136.100	+0.300
BKAWAN	24.080	+0.280
MASTER	1.880	+0.270

Top Losers (over 5 Trading days as at Yesterday)

Name	Price (RM)	Change (RM)
HARTA	1.800	-0.480
KUCHAI	1.410	-0.480
MISC	6.870	-0.380
VITROX	7.300	-0.320
CARZO	0.600	-0.300
F&N	22.720	-0.300
KESM	7.300	-0.300
SAM	4.310	-0.280
BOXPAK	0.945	-0.275
ORIENT	6.610	-0.250

- mouse over Ranking > select Top Gainers (Over 5 Trading Days) > mouse over Column Layout > select Edit Customs
 select Name > select Last Done Price > select 5 Days Change > select 5 Days % Change > Mouse Over Column Layout > select Custom
- mouse over Ranking > select Top Losers (Over 5 Trading Days)
- 5. mouse over Ranking > select Top % Gainers (Over 5 Trading Days)
- 6. mouse over Ranking > select Top % Losers (Over 5 Trading Days)

Name	Price (RM)	Value (RM)
CNERGEN [S]	0.910	137,530,699
HARTA [S]	1.800	115,689,617
TOPGLOV [S]	0.865	52,966,643
PCHEM [S]	8.750	52,917,530
MYEG [S]	0.800	43,722,941
KLK [S]	22.880	34,565,812
PMETAL [S]	4.750	34,466,396
IHH [S]	6.510	33,702,709
KOSSAN [S]	1.040	28,036,027
CORAZA [S]	0.820	25,412,606

Shariah Top Turnover (as at Yesterday)

Top % Gainers (over 5 Trading days as at Yesterday)

Name	Price (RM)	Change (%)
САР	0.015	+50.00
MNC	0.015	+50.00
AWANTEC	0.490	+44.12
RESINTC	0.820	+40.17
CNERGEN	0.910	+40.00
IMPIANA	0.020	+33.33
MUIIND	0.070	+27.27
ZENTECH	0.025	+25.00
SMTRACK	0.055	+22.22
PJBUMI	0.350	+20.69

Top % Losers	over 5 Trading days as at Y	(esterday)

Top % Ecocito (over o trading days as at resterday)				
Name	Price (RM)	Change (%)		
EAH	0.005	-50.00		
MPCORP	0.035	-41.67		
DNONCE	0.100	-41.18		
TALAMT	0.015	-40.00		
ANZO	0.010	-33.33		
CARZO	0.600	-33.33		
KUCHAI	1.410	-25.40		
DGB	0.015	-25.00		
YONGTAI	0.285	-24.20		
BOXPAK	0.945	-22.54		

Disclaimer: The information on this page is provided as a service to readers. It does not constitute financial advice and/or any investment recommendations. Past performance is not indicative of future results. We assume no liability for damages resulting from or arising out of the use of such information. It would be best if you did your own research to make your personal investment decisions wisely or consult a licenced investment advisor.



ESCAPEI FORGED CARBON

Purnell Asia Tel.: +65.9817.3378 Email: sales.sg@purnellwatches.com © Purnell_Official www.purnellwatches.com

PURNELL



SHARIAH HOT STOCKS

Price & Volume Distribution Charts (as at Yesterday)

DEFINITION: Shariah compliant stocks with Technical Analysis showing 5-days & 10-days Moving Average Price below Yesterday's Close over past 3 days and with Volume Spike.

CHART GUIDE: Volume Distribution Chart is a statistical interpretation of the current sentiment on each stock in graphical format. The highest bar categorized as >150k is likely to be traded by institutions or super dealers, while the lowest bar categorized as <15k usually represents retail investors. "Buy Up" refers to more buyers snatching up the lots queued at selling price. "Sell Down" refers to sellers selling their shares to the buying queue



A. Criteria > click Add Criteria

TA)>select BURSA>add criteria

 Technical Analysis Conditions tab select (i) Moving Average Below Close (ii) Volume Spike
 Fundamental Analysis Conditions tab >select (iii) Revenue

ShareInvestor WebPro > Screener > Market Screener (FA &

- Fundamental Analysis Conditions tab >select (iii) Revenue
 Prices & Other Conditions tab > select (iv) Is Shariah Compliant
 Technical Analysis Conditions tab select (v) Moving Average
- Below Close Prices & Other Conditions tab > select (vi) Last Done Price
- Technical Analysis Conditions tab select (vii) Moving Average Below Close

B. Conditions (Criteria Filters)

- 1. Moving Average Below Close select (MA) type (5) below close price
- for type (3) days 2. Volume Spike – Volume type (1) greater than type (5) days average
- 3. Revenue ("000) select (more than) type (1) for the past select (1) financial year(s)
- 4. Is Shariah Compliant select Yes
- 5. Moving Average Below Close select (MA) type (10) below close price for type (3) days
- Last Done Price select (more than) type (0.3)
 Moving Average Below Close select (EMA) type (5) below close price for type (3) days

CNERGEN (0246.MY)

> click Save Template > Create New Template type (Shariah Hot Stocks) > click Create

Inve\$t

Technical Analysis

TUTORIAL VIDEO

18-Aug-22 4:59PM

5

- > click Save Template as > select Shariah Hot Stocks > click Save
- click Screen Now (may take a few minutes)
- > Sort By: Select (Vol) Select (Desc)
 > Mouse over stock name > Charts > click C² Charts or Volume Distribution

Analysis

CNERGENZ BERHAD (0246)



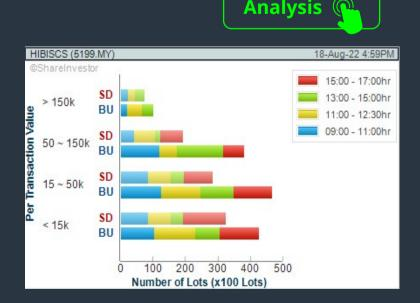




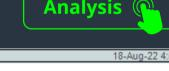


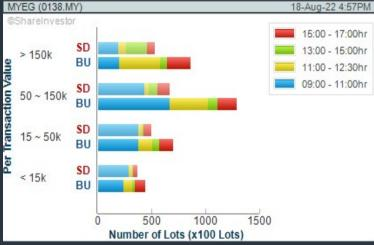
HIBISCUS PETROLEUM BERHAD (5199)











Disclaimer: The information on this page is provided as a service to readers. It does not constitute financial advice and/or any investment recommendations. Past performance is not indicative of future results. We assume no liability for damages resulting from or arising out of the use of such information. It would be best if you did your own research to make your personal investment decisions wisely or consult a licenced investment advisor.

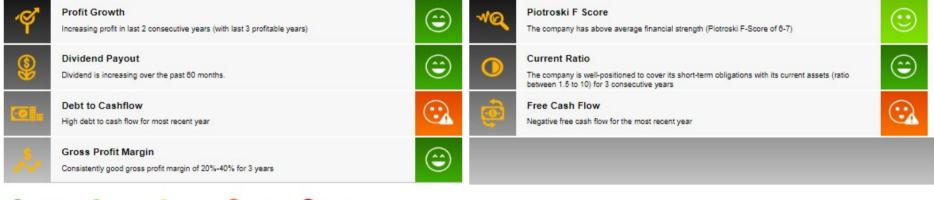
COMPANY SPOTLIGHT

COMPANY BACKGROUND

QES Group Berhad is engaged in manufacturing, distribution and provision of engineering services for inspection, test, measuring, analytical and automated handling equipment. The Company operates through two business divisions -Distribution & Manufacturing. The Distribution Division handles Analytical Instruments, Inspection, Test & Measurement, Material & **Engineering Solutions, and Semiconductor** Production Equipment. The Manufacturing Division is engaged in the assembly of Semiconductor Automated Handling Equipment, and Semiconductor Inspection & Measurement Equipment.



ES GES GROUP BERHAD	Change: +0.015	High: 0.585	Updated at 18 Aug	
Last (MYR): 0.585 👚	Change (%): +2.63	Low: 0.560	Remarks: -	
Open	0.565	Yesterday's Close	0.570	
Buy Price	0.575	Sell Price	0.585	
Buy Volume ('00)	1,770	Sell Volume ('00)	2,619	
Cumulative Volume ('00)	27,451	Cumulative Value	1,575,709.5	
ancial Analysis				



Historical Financials



Be Alert

Watch Out

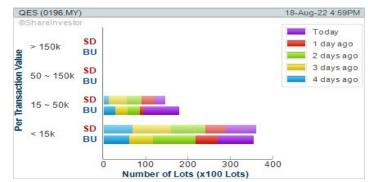


Total Shareholder Return

Excellent







⊡i⊴€æ

Disclaimer: The information on this page is provided as a service to readers. It does not constitute financial advice and/or any investment recommendations. Past performance is not indicative of future results. We assume no liability for damages resulting from or arising out of the use of such information. It would be best if you did your own research to make your personal investment decisions wisely or consult a licenced investment advisor.


SHARE INVESTOR WEBPR

Smiley Grid

Are you struggling to analyse financial information? Do you find financial data overwhelming?

Worry not, introducing our NEW feature, Smiley Grid

Smiley Grid makes the Factsheet fast and easy to understand. It is a shortcut where key financial data have now been interpreted for you, and presented in easy-to-understand, colour coded icons.



With just a glance, you can easily identify strong or weak areas of a particular counter.

We do the analysis so you can make faster decisions.

Financial Analysis



Sign up for our 9 Days Free Trial and give it a try

9-Days FREE TRIAL WORTH

SHARIAH MOMENTUM UP STOCKS

FRIDAY AUG 19. 2022

Price & Volume Distribution Charts (as at Yesterday)

DEFINITION: Shariah compliant stocks with Technical Analysis showing Bullish Momentum and Price Uptrend. The share price closed at the highest price yesterday. The typical price was higher than the previous day's typical price.

CHART GUIDE: Volume Distribution Chart is a statistical interpretation of the current sentiment on each stock in graphical format. The highest bar categorized as >150k is likely to be traded by institutions or super dealers, while the lowest bar categorized as <15k usually represents retail investors. "Buy Up" refers to more buyers snatching up the lots queued at selling price. "Sell Down" refers to sellers selling their shares to the buying queue.



ShareInvestor WebPro > Screener > Market Screener (FA & TA)>select BURSA>add criteria A. Criteria

- > click Add Criteria
 Fundamental Analysis Conditions tab >select (i) Revenue
 Technical Analysis Conditions tab select (ii) Average Volume
- Prices & Other Conditions tab > select (iii) Last Done Price
 Prices & Other Conditions tab > select (iv) Is Shariah Compliant
- Technical Analysis Conditions tab select (v) RSI Overbought
 Technical Analysis Conditions tab select (vi) Moving Average
- Below Close
 Technical Analysis Conditions tab select (vii) CCI Overbought

B. Conditions (Criteria Filters)

- 1. Revenue (*000) select (more than) type (1) for the past select (1) financial year(s)
- Average Volume type (1) days average volume greater than type (10000) lots
- 3. Last Done Price select (more than) type (0.3)
- 4. Is Shariah Compliant select Yes 5. RSI Overbought select RSI 1 above 99 for 1 days
- Moving Average Below Close select (MA) type (10) below close price for type (1) days
- 7. CCI Overbought select CCI (2) above (0) for (1) days
- > click Save Template > Create New Template type (Shariah Momentum Up Stocks) > click Create
- Shahan Momentum Op Stocks) > click Create
 click Save Template as > select Shariah Momentum
 Up Stocks > click Save

Invest

Technical Analysis

8

- Up Stocks > click Save > click Screen Now (may take a few minutes)
- Sort By: Select (Vol) Select (Desc)
- Mouse over stock name > Charts > click C² Charts tab or Volume Distribution

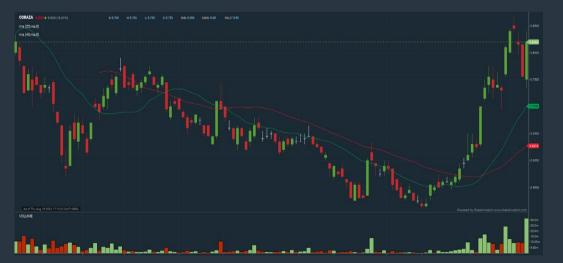
Analysis

CNERGENZ BERHAD (0246)





CORAZA INTEGRATED TECHNOLOGY BERHAD (0240) C² Chart





CORAZA (0240.MY)

HIBISCUS PETROLEUM BERHAD (5199) C² Chart





Disclaimer: The information on this page is provided as a service to readers. It does not constitute financial advice and/or any investment recommendations. Past performance is not indicative of future results. We assume no liability for damages resulting from or arising out of the use of such information. It would be best if you did your own research to make your personal investment decisions wisely or consult a licenced investment advisor.

8-Aug-22 4:59PM

Analysis

Analysis

FRIDAY AUG 19, 2022 Invest 9

COMPANY ANALYSIS AT YOUR FINGERTIPS

Click the Analysis buttons to access the Factsheets of any company featured on the Hot Stocks, Momentum-Up, Up-Trending, Growth and Dividend Stocks pages.

Invest with knowledge



NON SHARIAH HOT STOCK

Price & Volume Distribution Charts (as at Yesterday)

DEFINITION: Stocks with Technical Analysis showing 5-days & 10-days Moving Average Price below Close over past 1 days and with Volume Spike

CHART GUIDE: Volume Distribution Chart is a statistical interpretation of the current sentiment on each stock in graphical format. The highest bar categorized as >150k is likely to be traded by institutions or super dealers, while the lowest bar categorized as <15k usually represents retail investors. "Buy Up" refers to more buyers snatching up the lots queued at selling price. "Sell Down" refers to sellers selling their shares to the buying queue.



select BURSA > add criteria A. Criteria

> click Add Criteria

 Technical Analysis Conditions tab select (i) Moving Average Below Close (ii) Volume Spike • Fundamental Analysis Conditions tab >select (iii) Revenue Prices & Other Conditions tab > select (iv) Is Shariah Compliant Technical Analysis Conditions tab select (v) Moving Average **Below Close** • Prices & Other Conditions tab > select (vi) Last Done Price

ShareInvestor WebPro > Screener > Market Screener (FA & TA) >

 Technical Analysis Conditions tab select (vii) Moving Average Below Close

B. Conditions (Criteria Filters)

- . Moving Average Below Close select (MA) type (5) below close price for type (3) days 2. Volume Spike - Volume type (1) greater than type (5) days average
- 3. Revenue ("000) select (more than) type (1) for the past select (1) financial year(s)
- 4. Is Shariah Compliant select NO 5. Moving Average Below Close - select (MA) type (10) below close
- 6. Last Done Price select (more than) type (0.3) 7. Moving Average Below Close select (EMA) type (5) below close
- price for type (1) days

> click Save Template > Create New Template type (Non-Shariah Hot Stocks) > click Create

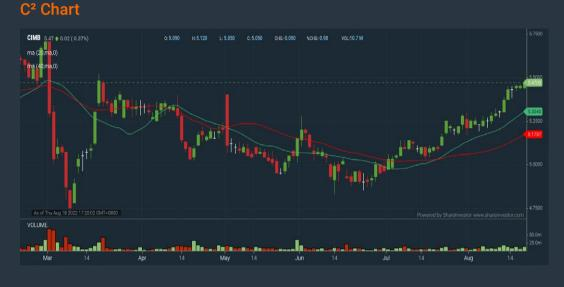
Invest |10

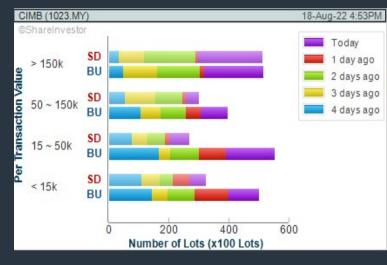
Technical Analysis

- click Save Template as > select Non-Shariah Hot Stocks > click Save
- Sort By: Select (Vol) Select (Desc)
- Mouse over stock name > Charts > click C² Charts tab or Volume Distribution

Analysis

CIMB GROUP HOLDINGS BERHAD (1023)

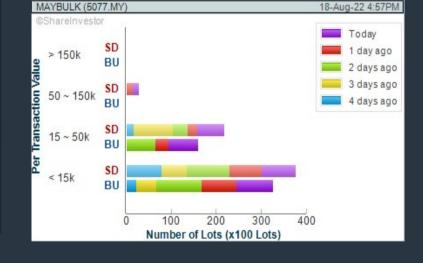




MALAYSIAN BULK CARRIERS BERHAD (5077)

C² Chart

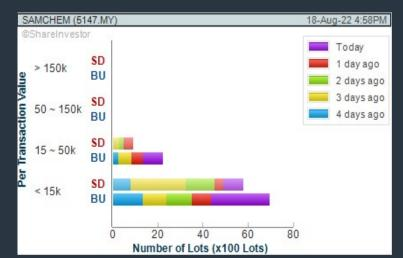




SAMCHEM HOLDINGS BERHAD (5147)

C² Chart





Disclaimer: The information on this page is provided as a service to readers. It does not constitute financial advice and/or any investment recommendations. Past performance is not indicative of future

Analysis

Analysis







Color is the essence of light, and light is the essence of life.

 \times

Felipe Pantone



Archibald Anniversary Limited Edition

Pelle Frau[®] Impact Less leather



X-TRA FURNITURE SDN BHD

The Gardens Mall, Mid Valley City, Lot S-236 & 237, 2nd floor, Lingkaran Syed Putra, 59200 Kuala Lumpur +603 2282 9088 | living@xtrafurniture.com www.xtrafurniture.com



Archibald | designed by Jean-Marie Massaud

poltronafrau.com

UP TRENDING STOCKS

FRIDAY AUG 19, 2022

Invest |12

Technical Analysis

Price & Volume Distribution Charts (Over 5 trading days as at Yesterday)

DEFINITION: Stocks with Technical Analysis showing Bullish Momentum and Price Uptrend

CHART GUIDE: Volume Distribution Chart is a statistical interpretation of the current sentiment on each stock in graphical format. The highest bar categorized as >150k is likely to be traded by institutions or super dealers, while the lowest bar categorized as <15k usually represents retail investors. "Buy Up" refers to more buyers snatching up the lots queued at selling price. "Sell Down" refers to sellers selling their shares to the buying queue.



ShareInvestor WebPro > Screener > Market Screener (FA & TA) > select BURSA > add criteria A. Criteria > click Add Criteria

 Fundamental Analysis Conditions tab >select (i) Revenue
 Technical Analysis Conditions tab select (ii) Moving Average Below Close
 Technical Analysis Conditions tab select (iii) Average Volume
 Prices & Other Conditions tab > select (iv) Last Done Price
 Technical Analysis Conditions tab select (v) Moving Average Below Close
 Technical Analysis Conditions tab select (v) Moving Average Below Close
 Technical Analysis Conditions tab select (v) Moving Average Bullish Crossover

- **B. Conditions** 1. Revenue - select (more than) type (1) for the past select (1) financial year(s) 2. Maximum Alagona Palaw Class - select (114) type (20) below class
- Moving Average Below Close select (MA) type (20) below close price for type (1) days
 Average Volume - type (5) days average volume type (10000) lots
- Last Done Price select (more than) type (0.3)
 Moving Average Below Close select (MA) type (10) below close price for type (1) days

6. Moving Average Bullish Crossover - select (MA) type (5) crossed above select (MA) type (10)

> click Save Template > Create New Template type (Non-Shariah Up-Trending Stocks) > click Create Click Save Template As > select Non-Shariah Up Trending Stocks > click Save

- > click Screen Now (may take a few minutes) Sort By: Select (Vol) Select (Desc)
- Mouse over stock name > Charts > click C² Charts tab or Volume Distribution

QES GROUP BERHAD (0196)

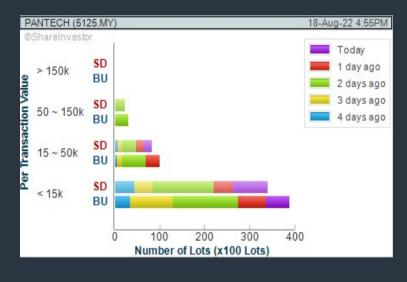


Analysis QES (0196.MY) 18-Aug-22 4:59PM ShareInvestor Today SD 1 day ago > 150k BU Per Transaction Value 2 days ago 3 days ago SD 50~150k 4 days ago BU SD 15~50k BU SD < 15k BU 0 100 200 300 400 Number of Lots (x100 Lots)

PANTECH GROUP HOLDINGS BERHAD (5125)

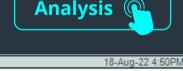
C² Chart



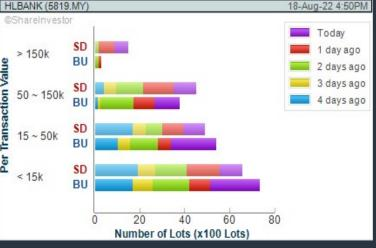


HONG LEONG BANK BERHAD (5819) C² Chart





Analysis



Disclaimer: The information on this page is provided as a service to readers. It does not constitute financial advice and/or any investment recommendations. Past performance is not indicative of future results. We assume no liability for damages resulting from or arising out of the use of such information. It would be best if you did your own research to make your personal investment decisions wisely or consult a licenced investment advisor.

Stock Scanning

Technical Analysis

 (TA) Market Scanner
 Fundamental Analysis
 (FA) Market Scanner

Monitoring

→Portfolio
 →Stock Alerts
 →Price Spread
 Calculator

Market Data

Professional

Invest |13

FRIDAY AUG 19, 2022

BURSASTATION

→Equities
→Derivatives

Charts

 →Intraday Charts
 →Interactive Charts
 →Historical Charts
 →Volume Distribution Charts Be The Intelligent Investor

Scan.

Chart.

Analyse.

Fundamentals

→Factsheets
 →Financials
 →Insider Trades



Price Movements

- →Streaming Prices
- ➡Time & Sales
- Trade Summary Matrix
- →Quote Movements
- →5 Levels Market Depth
- Historical Price Download

Brought to you as a collaborative effort by ShareInvestor and Bursa Malaysia, **BursaStation Professional** is designed with you, the user, in mind, as a user-friendly yet full of powerful features that will appeal to investors/traders who need instant access to fundamental, technical, and trading data, anytime, anywhere. **BursaStation Professional** is a state-of-the-art Stock Market Tracker with Charting Software that places in your hands the power to make better investment decisions.

CLICK HERE TO START YOUR 14-DAYS FREE TRIAL

<u>GROWTH STOCKS</u>

Price & Total Shareholder Return (as at Yesterday)

DEFINITION: Company revenue is growing and making good quality of earnings with positive Free Cash Flow.

CHART GUIDE: Total Shareholder Return (TSR) combines share price appreciation and distributions paid to show the total return to the shareholder expressed as a percentage.



ShareInvestor WebPro > Screener > Market Screener (FA & TA) > select BURSA > add criteria A.Criteria

- 1.Fundamental Analysis Conditions tab >select (i) Free Cash Flow, (ii) Revenue Growth, (iii) Gross Profit (Earnings) Margin, (iv) Quality of Earnings, (v) Total Shareholder Returns, > click Add Criteria
- 2. Fundamental Analysis Conditions tab >select (vi) Total Shareholder Returns > click Add Criteria

B.Conditions (Criteria Filters)

- 1.Free Cash Flow select (more than) type (1) for the past select (1) financial year(s)
- 2.Revenue Growth select (more than) type (1) for the past select (1) financial year(s) 3.Gross Profit (Earnings) Margin - select (more than) type (30) % for
- the past select (1) financial year(s) 4. Quality of Earnings - select (more than) type (1) for the past select
- (1) financial year(s) 5.Total Shareholder Return – select (more than) type (5) % for the
- past select (3) financial year(s) 6. Total Shareholder Return - - select (more than) type (5) % for the
- past select (5) financial year(s)

> click Save Template > Create New Template type

- (Growth Companies) > click Create > click Save Template as > select Growth Companies > click Save
- > click Screen Now (may take a few minutes) > Sort By: Select (Revenue Growth) Select (Desc)
- > Mouse over stock name > Factsheet > looking for **Total Shareholder Return**

Analysis

Analysis

PETRONAS CHEMICALS GROUP BERHAD (5183)



PCHEM (5183.MY) Period Dividend Capital Total Shareholder Return Received Appreciati 5 Days +0.030 +0.34 % Short Tern Return 10 Days -0.150 -1.69 % 20 Davs +0.200 +2.34 % 3 Months -1.230 -12.32 % Term Return 6 Months 0.230 -0.550 -3.44 % 1 Year 0.560 +0.855 +17.92 % 0.680 +2.624 +53.93 % 2 Years Long Term +36.02 % +1.685 3 Years 0.860 Return 1.330 +1.675 +42.47 % 5 Years +7.34 % Retur

TA ANN HOLDINGS BERHAD (5012)

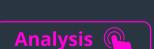


MENANG CORPORATION (M) BERHAD (1694)





Period		Dividend Capital Received Appreciation		Total Shareholder Return	
	5 Days		+0.020	1 C	+3.77 %
Short Term Return	10 Days		+0.015	5 F .)	+2.80 %
	20 Days		+0.025	4	+4.76 %
	3 Months		+0.010	1	+1.85 %
Medium Term Return	6 Months	12	-0.030		-5.17 %
Return	1 Year	12	+0.074	-	+15.55
Long Term Return	2 Years	10	+0.121		+28.21
	3 Years		+0.270		+96.43
	5 Years	125	+0.109		+24.72
Annualised Return	Annualised		2	1.0	+4.52 %





Fundamental Analysis

Disclaimer: The information on this page is provided as a service to readers. It does not constitute financial advice and/or any investment recommendations. Past performance is not indicative of future

DIVIDEND STOCKS

Price & Total Shareholder Return (as at Yesterday)

DEFINITION: Company is paying out dividend with low or moderate leverage.

CHART GUIDE: Total Shareholder Return (TSR) combines share price appreciation and distributions paid to show the total return to the shareholder expressed as a percentage.



ShareInvestor WebPro > Screener > Market Screener (FA & TA) > select BURSA > add criteria A. Criteria > click Add Criteria

- Fundamental Analysis Conditions tab >select (i) Dividend Yield • Fundamental Analysis Conditions tab >select (ii) Dividend Payout
- (Historical) Fundamental Analysis Conditions tab >select (iii) Total Debt To
- Fundamental Analysis Conditions tab >select (iv) Total Share-
- holder Returns Fundamental Analysis Conditions tab >select (v) Total Share-
- holder Returns
- Fundamental Analysis Conditions tab / >select (vi) CAGR of
- Dividend Per Share

UCHI TECHNOLOGIES BERHAD (7100)



FORMOSA PROSONIC INDUSTRIES (9172) C² Chart



ORIENTAL HOLDINGS BERHAD (4006)

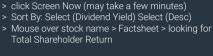
C² Chart



• Fundamental Analysis Conditions tab >select (vii) CAGR of Dividend Per Share

B. Conditions (Criteria Filters)

- 1. Dividend Yield select (more than) type (1) % for the past select (1) 2. Dividend Payout (Historical) - select (between) type (0.5) to type (1)
- times for the past select (1) financial year(s) 3. Total Debt to Equity - select (less than) type (1) for the past select (1) financial year(s)
- 4. Total Shareholder Return - select (more than) type (5) % for the
- past select (3) financial year(s) 5. Total Shareholder Return - - select (more than) type (5) % for the past select (5) financial year(s)





Period		Dividend Capital Received Appreciation		Total Shareholder Return	
	5 Days	252	+0.010	1	+0.32 %
Short Term Return	10 Days	0.0	+0.070	0	+2.30 %
	20 Days	-	+0.090	10	+2.98 %
Medium Term Return	3 Months	0.110	+0.110	/	+7.33 9
	6 Months	0.110	+0.130		+8.05
Retarn	1 Year	0.200	-		+6.43 *
Long Term Return	2 Years	0.370	+0.430		+29.85
	3 Years	0.530	+0.320		+30.47
	5 Years	0.920	+1.200		+110.99
Annualised Return	Annualised	121	2	-	+16.11



Analysis 🜘

Period		Dividend Capital Received Appreciation		Total Shareholder Return	
	5 Days	353	+0.180	8 0 1	+6.10 %
Short Term Return	10 Days		+0.160	0	+5.39 %
	20 Days	-	+0.330	200	+11.79 %
	3 Months	() - ()	-0.050		-1.57 %
Medium Term Return	6 Months	0.200	-0.820	-	-15.70 %
Ketain	1 Year	0.200	+0.270		+16.43 9
Long Term Return	2 Years	0.340	+1.660		+136.05
	3 Years	0.450	+1.480		+116.97
	5 Years	0.630	+1.810		+184.85
Annualised Return	Annualised	222	2	-	+23.29 %

Period		Dividend Capital Received Appreciation		Total Shareholder Return	
	5 Days	(*)	-0.170		-2.51 %
Short Term Return	10 Days	-	-0.060		-0.90 %
	20 Days	-	+0.420		+6.79 %
Medium Term Return	3 Months	0.100	-0.360		-3.73 9
	6 Months	0.300	+0.840		+19.76
Return	1 Year	0.400	+1.480		+36.65
	2 Years	0.600	+1.380	e e e e e e e e e e e e e e e e e e e	+37.86
Long Term Return	3 Years	0.900	+0.315		+19.30
	5 Years	1.700	+0.580		+37.81
Annualised Return	Annualised	121	121		+6.62 %



(30) % for the past select (5) financial year(s) 7. CAGR of Dividend Per Share - – select (more than)

type (1) % for the past select (5) financial year(s)

> click Save Template > Create New Template type

> click Save Template as > select Dividend Companies >

(Dividend Companies) > click Create

TUTORIAL VIDEO

Disclaimer: The information on this page is provided as a service to readers. It does not constitute financial advice and/or any investment recommendations. Past performance is not indicative of future

Fundamental Analysis

Invest |15

BROKERS' CALL

Week: 12 August - 18 August 2022

FRIDAY AUG 19, 2022 Invest | 16

More Brokers' Call

AMINVESTMENT BANK See More	Call	Target Price	Release Date
Pentamaster Corporation Berhad (7160)	BUY	RM4.64	15 Aug 2022
Glomac Berhad (5020)	BUY	RM0.39	16 Aug 2022
Perak Transit Berhad (0186)	BUY	RM1.06	17 Aug 2022
BIMB SECURITIES SDN BHD See More	Call	Target Price	Release Date
Datasonic Group Berhad (5216)	BUY	RM1.11	16 Aug 2022
Lee Swee Kiat Group Berhad (8079)	BUY	RM0.83	18 Aug 2022
CGS CIMB See More	Call	Target Price	Release Date
Telekom Malaysia Berhad (4863)	ADD	RM6.75	15 Aug 2022
Duopharma Biotech Berhad (7148)	ADD	RM1.70	17 Aug 2022
KENANGA See More	Call	Target Price	Release Date
Kelington Group Berhad (0151)	OUTPERFORM	RM1.60	16 Aug 2022
Tenaga Nasional Bhd (5347)	OUTPERFORM	RM1.01	17 Aug 2022
AMMB Holdings Berhad (1015)	OUTPERFORM	RM4.75	18 Aug 2022
MALACCA SECURITIES SDN BHD See More	Call	Target Price	Release Date
Protasco Berhad (5070)	BUY	RM0.21	16 Aug 2022
Teo Seng Capital Berhad (7252)	HOLD	RM0.82	17 Aug 20222
MIDF See More	Call	Target Price	Release Date
Datasonic Group Berhad (5216)	BUY	RM0.57	16 Aug 2022
Swift Haulage Berhad (5303)	BUY	RM1.18	17 Aug 2022
Malaysia Marine And Heavy Engineering Holdings Berhad (5186)	BUY	RM0.54	18 Aug 2022
UOB KAYHIAN See More	Call	Target Price	Release Date
Heineken Malaysia Berhad (3255)	BUY	RM30.10	15 Aug 2022
Formosa Prosonic Industries Berhad (9172)	BUY	RM0.63	16 Aug 2022
Nylex (Malaysia) Berhad (4944)	BUY	RM0.405	17 Aug 2022

Disclaimer: Inve\$t does not accept any liability whatsoever for any direct, indirect or consequential losses (including loss of profit) or damages that may arise from the use of information or opinions in this publication. The information and opinions in Inve\$t are not to be considered as an offer to sell or buy any of the securities discussed. Opinions expressed are subject to change without notice. The Brokers may, from time to time, have interests or positions in the securities mentioned. For the full report on each item listed on this page , please visit https://www.shareinvestor.com/my/brokers_call.

LONG COMPANIES

DEFINITION: Top 10 stocks with Technical Analysis plus Pattern Matching by 60 pre-defined indicators by the system showing a higher probability of bullish sentiment on the share price.

TRANSOCEAN HOLDINGS BERHAD (7218.MY)

TOCEAN

Price updated at 18 Aug 2022 16:57

	Change: +0.010	Volume: 4,249	
Last: 2.370	Change (%): +0.42	Range: 2.300 - 2.610	

TA Scanner Results based on historical data up to 18 Aug 2022

Condition	Signal	Explanation
Bollinger Band: Bullish Lower Bollinger Band Support	Long	 Low 1 day ago below lower bollinger band(20,2). Close above close 1 day ago. Average volume(5) is above 100,000.
Bollinger Band: High Above Upper Bollinger Band	Neutral	 High above upper bollinger band(20,2). Average volume(5) is above 100,000.
Candlestick: Bullish Engulfing	Long	Bullish: Engulfing
DM: Bullish Directional Movement	Long	-DI(14) crossed below +DI(14)
Donchian Channels: High Above Upper Donchian Channels	Long	High crossed above the upper Donchian Channel(14,4)
MACD: Bullish MACD Crossover	Long	 MACD(12,26) diff line crossed above the MACD(12,26) signal line. MACD Histogram(12,26) is above 0.
Parabolic SAR: Bearish Parabolic SAR Reversal	Neutral	 Parabolic SAR 1 day ago above close price 1 day ago for the last 5 days. Parabolic SAR below close price
RSI: Short Term RSI 50 Bullish Crossover	Long	1. RSI(20) crossed above 50 within the last 1 day and RSI(20) 1 day ago below 50 for the last 5 days. 2. Volume above average volume(125). 3. Average volume(5) is above 100,000.
Volume: Volume Spike	Long	 Volume is more than 500% above average volume(10). Volume above 200000. Close price above 0.10
Williams %R: Bearish Williams %R	Short	 Williams %R(26) between 0 and -20. Average volume(5) is above 100,000.

SKP RESOURCES BERHAD (7155.MY)

SKPRES

Price updated at 18 Aug 2022 16:58

```
Last: 1.680 Change: -0.050 Volume: 34,206
Change (%): -2.89 Range: 1.670 - 1.730
```

TA Scanner Results based on historical data up to 18 Aug 2022

Condition	Signal	Explanation
Bollinger Band: High Above Upper Bollinger Band	Neutral	1. High above upper bollinger band(20,2). 2. Average volume(5) is above 100,000.
Candlestick: Bullish Engulfing	Long	Bullish: Engulfing
Donchian Channels: High Above Upper Donchian Channels	Long	High crossed above the upper Donchian Channel(14,4)
MA: Long Term Bullish Moving Average Crossover	Long	MA(50) crossed above MA(200) within the last 1 day.
MA: Short Term Bullish Moving Average Crossover	Long	MA(10) crossed above MA(15) within the last 1 day.
Volume: 10 Days large value Buy Up trade	Long	 1. 150K value Buy Up greater than Sell Down by 20% for 10 days. 2. 50K-100K value Buy Up greater than Sell Down by 20% for 10 days. 3. Average volume(10) is above 1000000
Volume: 5 Days large value Buy Up trade	Long	 1. 150K value Buy Up greater than Sell Down by 20% for 5 days. 2. 50K-100K value Buy Up greater than Sell Down by 20% for 5 days. 3. Average volume(10) is above 1000000
Volume: Volume Spike	Long	 Volume is more than 500% above average volume(10). Volume above 200000. Close price above 0.10
Williams %R: Bearish Williams %R	Short	 Williams %R(26) between 0 and -20. Average volume(5) is above 100,000.

Disclaimer: The information on this page is provided as a service to readers. It does not constitute financial advice and/or any investment recommendations. Past performance is not indicative of future results. We assume no liability for damages resulting from or arising out of the use of such information. It would be best if you did your own research to make your personal investment decisions wisely or consult a licenced investment advisor.



ShareInvestor WebPro > Screener > Predefined TA Screens > select market BURSA > Most Long Signals > click Scan Results or mouse over each company

	PERAK TRANSIT BERHAD (0186.MY)
--	-----------------------------------

PTRANS

Price updated at 18 Aug 2022 16:58				
Last: 0.850	Change: -	0.020		Volume: 24,807
Last: 0.030	Change (%)	-2.30		Range: 0.835 - 0.880
TA Scanner Resu	lts based on	historical	data up	to 18 Aug 2022
Conditio	on	Signal		Explanation
Bollinger Band: Bulli Volatility Breakout a		Long	band(33 2. Volun	e price above upper bollinger 3,1). ne above average volume(50). Ige volume(50) is above 300,000.
Bollinger Band: Bulli Volatility Breakout a		Long	band(33 2. Volun	e price above upper bollinger 3,1). ne above average volume(10). 1ge volume(10) is above 300,000.
Bollinger Band: High Bollinger Band	Above Upper	Neutral		above upper bollinger band(20,2). Ige volume(5) is above 100,000.
Candlestick: Bullish	Engulfing	Long	Bullish:	Engulfing
Donchian Channels: Upper Donchian Cha		Long	High cro Channel	ossed above the upper Donchian I(14,4)
MA: Short Term Bull Average Crossover	ish Moving	Long	MA(10) last 1 da	crossed above MA(15) within the ay.
Price: New 52 Week	High	Long		reach a new 52 week high. Ige volume(30) is above 50000.

XL HOLDINGS BERHAD (7121.MY)

XL

Price updated at 18 Aug 2022 16:50

Last: 0.680		-0.015	5	Volume: 2,070
Last: 0.000	Change	(%): -2. '	16	Range: 0.675 - 0.685
TA Scanner Resu	ts based	on historio	cal data	a up to 18 Aug 2022
Condition		Signal		Explanation
Bollinger Band: Bulli Bollinger Band Supp		Long	band(2 2. Clos	1 day ago below lower bollinger 0,2). e above close 1 day ago. age volume(5) is above 100,000.
Bollinger Band: Low Lower Bollinger Ban		Neutral		below lower bollinger band(20,2). age volume(5) is above 100,000.
Candlestick: Bullish	Engulfing	Long	Bullish	Engulfing
Volume: 10 Days lar Buy Up trade	ge value	Long	by 20% 2. 50K- Down b	K value Buy Up greater than Sell Down for 10 days. 100K value Buy Up greater than Sell by 20% for 10 days. age volume(10) is above 1000000
Volume: 5 Days larg Buy Up trade	e value	Long	by 20% 2. 50K- Down b	K value Buy Up greater than Sell Down for 5 days. 100K value Buy Up greater than Sell by 20% for 5 days. age volume(10) is above 1000000

ASIA BRANDS BERHAD (7722.MY)

ASIABRN

Price updated at 18 Aug 2022 11:38

Change: -		-		Volume: -
Last: 0.565	Change	(%): -		Range: 0.565 - 0.565
TA Scanner Resul	ts based	on historio	cal data	up to 18 Aug 2022
Condition		Signal		Explanation
DM: Bullish Directior Movement	nal	Long	-DI(14) c	crossed below +DI(14)
Donchian Channels: Above Upper Donchi Channels	5	Long	High cro Channel	ssed above the upper Donchian (14,4)
MA: Short Term Bull Moving Average Cro		Long	MA(10) 1 day.	crossed above MA(15) within the last
MACD: Bullish MACI Crossover)	Long	MACD(1	0(12,26) diff line crossed above the 2,26) signal line. 0 Histogram(12,26) is above 0.



LONG COMPANIES



PEGASUS HEIGHTS BERHAD (4464.MY) M

PHB

Price updated at 18 Aug 2022 16:54

Last: 0.010	Change: -0.005	Volume: 637,653		
Last: U.UIU	Change (%): -33.33	Range: 0.005 - 0.010		
TA Scanner Results based on historical data up to 18 Aug 2022				

Condition	Signal	Explanation
Bollinger Band: Bullish Long Term Volatility Breakout and Trending	Long	 Close price above upper bollinger band(33,1). Volume above average volume(50). Average volume(50) is above 300,000.
Bollinger Band: Bullish Short Term Volatility Breakout and Trending	Long	 Close price above upper bollinger band(33,1). Volume above average volume(10). Average volume(10) is above 300,000.
Bollinger Band: High Above Upper Bollinger Band	Neutral	 High above upper bollinger band(20,2). Average volume(5) is above 100,000.
DM: Bullish Directional Movement	Long	-DI(14) crossed below +DI(14)
Donchian Channels: High Above Upper Donchian Channels	Long	High crossed above the upper Donchian Channel(14,4)
MACD: Bullish MACD Crossover	Long	 MACD(12,26) diff line crossed above the MACD(12,26) signal line. MACD Histogram(12,26) is above 0.
Price: New 52 Week Low	Short	 Stock reach a new 52 week low. Average volume(30) is above 50000.

MK LAND HOLDINGS BERHAD (8893.MY) ŶĨĨ

MKLAND

Price updated at 18 Aug 2022 16:41

Last: 0.150	Change: -0.005	Volume: 4,318
Last: U. 150	Change (%): -3.23	Range: 0.150 - 0.155

TA Scanner Results based on historical data up to 18 Aug 2022

Condition	Signal	Explanation
Bollinger Band: Bullish Short Term Volatility Breakout and Trending	Long	 Close price above upper bollinger band(33,1). Volume above average volume(10). Average volume(10) is above 300,000.
Bollinger Band: High Above Upper Bollinger Band	Neutral	 High above upper bollinger band(20,2). Average volume(5) is above 100,000.
DM: Bullish Directional Movement	Long	-DI(14) crossed below +DI(14)
MACD: Bullish MACD Crossover	Long	 MACD(12,26) diff line crossed above the MACD(12,26) signal line. MACD Histogram(12,26) is above 0.
Parabolic SAR: Bearish Parabolic SAR Reversal	Neutral	 Parabolic SAR 1 day ago above close price 1 day ago for the last 5 days. Parabolic SAR below close price
RSI: Short Term RSI 50 Bullish Crossover	Long	 RSI(20) crossed above 50 within the last 1 day and RSI(20) 1 day ago below 50 for the last 5 days. 2. Volume above average volume(125). Average volume(5) is above 100,000.
Volume: Volume Spike	Long	 Volume is more than 500% above average volume(10). Volume above 200000. Close price above 0.10

TELADAN SETIA GROUP BERHAD (0230.MY) Ϋ́Ύ

TELADAN

Price updated at 18 Aug 2022 16:59 Change: -0.040 Volume: **39,81**3 Last: 1.090 Range: 1.080 - 1.150 Change (%): -3.54

	TA Scanner Results based on historical data up to 18 Aug 2022	
--	---	--

Condition	Signal	Explanation
Candlestick: Bullish Engulfing	Long	Bullish: Engulfing
Donchian Channels: High Above Upper Donchian Channels	Long	High crossed above the upper Donchian Channel(14,4)
Parabolic SAR: Bullish Parabolic SAR Reversal	Neutral	 Parabolic SAR 1 day ago below close price 1 day ago for the last 5 days. Parabolic SAR above close price
Price: New 52 Week High	Long	 Stock reach a new 52 week high. Average volume(30) is above 50000.

MALAYSIA MARINE AND HEAVY ENG (5186.MY) MĨ

MHB

Price updated at 18 Aug 2022 16:57

Last: 0.415	Change: -0.005	Volume: 17,159						
Last: U.413	Change (%): -1.19	Range: 0.410 - 0.425						
TA Scanner Results based on historical data up to 18 Aug 2022								

Condition	Signal	Explanation
Bollinger Band: Bullish Short Term Volatility Breakout and Trending	Long	 Close price above upper bollinger band(33,1). Volume above average volume(10). Average volume(10) is above 300,000.
Bollinger Band: High Above Upper Bollinger Band	Neutral	 High above upper bollinger band(20,2). Average volume(5) is above 100,000.
Candlestick: Bullish Engulfing	Long	Bullish: Engulfing
DM: Bullish Directional Movement	Long	-DI(14) crossed below +DI(14)
Donchian Channels: High Above Upper Donchian Channels	Long	High crossed above the upper Donchian Channel(14,4)
Volume: Volume Spike	Long	 Volume is more than 500% above average volume(10). Volume above 200000. Close price above 0.10
Williams %R: Bearish Williams %R	Short	 Williams %R(26) between 0 and -20. Average volume(5) is above 100,000.

PANSAR BERHAD (8419.MY) **Y**ÎÎ

PANSAR

Price updated at 18 Aug 2022 16:56

Last: 0.590	Change: -	0.015		Volume: 2,400					
Last: 0.390	Change (%): -2.4 8	8	Range: 0.590 - 0.59	0				
TA Scanner Results based on historical data up to 18 Aug 2022									

Condition	Signal	Explanation
Bollinger Band: Bullish Lower Bollinger Band Support	Long	 Low 1 day ago below lower bollinger band(20,2). Close above close 1 day ago. Average volume(5) is above 100,000.
Bollinger Band: High Above Upper Bollinger Band	Neutral	 High above upper bollinger band(20,2). Average volume(5) is above 100,000.
Bollinger Band: Low Below Lower Bollinger Band	Neutral	 Low below lower bollinger band(20,2). Average volume(5) is above 100,000.
DM: Bullish Directional Movement	Long	-DI(14) crossed below +DI(14)
Donchian Channels: High Above Upper Donchian Channels	Long	High crossed above the upper Donchian Channel(14,4)
MA: Short Term Bullish Moving Average Crossover	Long	MA(10) crossed above MA(15) within the last 1 day.
MACD: Bullish MACD Crossover	Long	 MACD(12,26) diff line crossed above the MACD(12,26) signal line. MACD Histogram(12,26) is above 0.
RSI: Short Term RSI 50 Bullish Crossover	Long	 RSI(20) crossed above 50 within the last day and RSI(20) 1 day ago below 50 for the last 5 days. 2. Volume above average volume(125). Average volume(5) is above 100,000.

The information on this page is provided as a service to readers. It does Disclaimer: not constitute financial advice and/or any investment recommendations. Past performance is not indicative of future results. We assume no liability for damages resulting from or arising out of the use of such information. It would be best if you did your own research to make your personal investment decisions wisely or consult a licenced investment advisor.

Condition	Signal	Explanation				
Volume: 10 Days large value Sell Down trade	Short	 1. 150K value Sell Down greater than Buy Up by 20% for 10 days. 2. 50K-100K value Sell Down greater than Buy Up by 20% for 10 days. 3. Average volume(10) is above 1000000 				
Volume: 5 Days large value Sell Down trade	Short	 1. 150K value Sell Down greater than Buy Up by 20% for 5 days. 2. 50K-100K value Sell Down greater than Buy Up by 20% for 5 days. 3. Average volume(10) is above 1000000 				
Volume: Consecutive Days Of Increasing Average Volume	Long	 Average Volume(20) has been increasing over the last 2 weeks. Average volume(20) is above 100000 				
Williams %R: Bearish Williams %R	Short	 Williams %R(26) between 0 and -20. Average volume(5) is above 100,000. 				

FRIDAY AUG 19, 2022 **Invest** | 19

Steel Hawk powers on with bright prospects in the oil and gas industry

F Purpose-driven Steel Hawk expects the new market dynamics in the oil and gas industry will remain favourable as new initiatives emerge, setting a renewed pace for service providers and suppliers. Currently the only oil & gas support service provider on Bursa's LEAP market, it is aligned to meet market demand even as the global energy market tempers.

"

Sometimes, it doesn't hurt to have a rocket scientist at the helm, and LEAP-listed Steel Hawk is testament to that. The oilfield support services provider has secured a hefty order book until 2026, and stands confident that the oil and gas industry has still much to offer as activities intensify in the areas of exploration and carbon and hydrogen capture.

"The industry is not only crude oil-centric or gas-centric, the industry



"

The industry is not only crude oil-centric or gas-centric, it is diversifying and we are growing with the industry players is diversifying and we are growing with the industry players," said Dato' Sharman K Michael, who graduated with an aerospace engineering degree, but has been in the oil and gas industry for nearly two decades.

FRIDAY AUG 19, 2022 **Invest** | 20

Sharman is the non-independent executive director and deputy chairman of Steel Hawk, which listed on Bursa's LEAP market in October last year. The company was one of the beneficiaries of PETRONAS' Road to Bursa initiative, a programme that encourages the listing of its oil and gas services and equipment vendors on the local bourse to improve resilience and sustainability.

Under this programme, Steel Hawk is currently the only oil & gas support service provider listed on the LEAP market.

Sharman reminds that the diversification and growth in the oil and gas industry still requires engineering services, fabrication works, steel works and steel supplies, aligning Steel Hawk's service offering with the industry demand.

"No matter what the end product of our client is, it all comes down to engineering services, and we serve that need, it reflects in our tagline - we engineer engineering," he added.

Calculated and focused, Steel Hawk is in no hurry for rapid expansion, instead the group intends to stay the course fulfilling its projects secured from Petronas Carigali largely in Terengganu and Sarawak.

"Maybe in the future – 5 years from now we may look into the regional markets, but our business model is fully domestic-centric and we believe there is good potential in the O&G here," Sharman stressed.

Part of Steel Hawk's service offering to Petronas Carigali is to maintain their pipeline, which stretches from the oilfield platforms right up to the refinery terminals. It also provides construction, civil structures and mechanical pipeline services as well as expansion of existing facilities.

"We do equipment installation and removal, shutdown and turnaround maintenance. Essentially we are involved in anything within the ambit of mechanical and electrical engineering," Sharman explained.



"

No matter what the end product of our client is, it all comes down to engineering services, and we serve that need, it reflects in our tagline - we engineer engineering



"

Maybe in the future – 5 years from now we may look into the regional markets He added that as an EPCC contractor, Steel Hawk has the capabilities to do a project from scratch – from the engineering design to the commissioning and handover.

Some of its ongoing projects include Onshore MCM (modification, construction and maintenance), Pig Trap launchers and receivers, which are used for pipeline maintenance and integrity, and Fire Rated Doors.

With exposure solely in the domestic market, Steel Hawk's operations are shielded from the effects of geopolitics and supply chain disruptions. Sharman also expected minimal impact from inflationary pressures on its operations as most of its subcontractors and suppliers are local.

As an upstream operational expenditure (opex) contractor, Steel Hawk faces low competitor pressure;

instead service providers in this segment tend to complement each other in offerings. This creates a more robust ecosystem, rather than a highly competitive market, fostering better margins in the industry.

For the year ended 31 December, 2020, Steel Hawk reported revenue of RM19.87 million, and revenue in the corresponding period of 2021 was reported at RM24.85 million. While Sharman declined to project revenue potential for the year, he did not deny that the company had fared well without hitches.

FRIDAY AUG 19, 2022 **Invest** | 23

At present, only 10% of Steel Hawk's shares are held externally, fulfilling the minimum requirements of LEAP market. Sharman explained it will only increase shares floated to the public, should funding requirements arise.

"We just got listed and we have no plans to delist to head to the ACE or Main Board. However, if Bursa were to offer a bridging option to migrate listing, that would be something we would look at in the future. It's natural progression," he added.



STEELY ON ITS GREEN AGENDA

For Steel Hawk, getting on board the Environment, Social and Governance (ESG) proposition is not just about compliance with regulations, but a part of its commitment towards good business citizenship.

Sharman, who recently moved up the corporate ladder from managing the operations of the company to charting its future direction and strategic aspirations, has made ESG intrinsic to its strategy by defining and implementing a carefully constructed portfolio of ESG initiatives. In Terengganu and Sarawak, the company has affected changes in the environment through numerous clean-up programmes at rivers and villages, while this year, plans are underway to equip certain villages in the outskirts of Miri and Bintulu with solar-powered lighting.

From the social perspective, much has been done to ensure employees' safety and health is prioritised from working hours to creating a harmonious work environment. Operating in Sarawak and Terengganu, the company maintains strict diversity policies, ensuring its staff strength comprise natives and a diverse ethnic make up.

"We are very serious on equality as well, we have equal female project managers and half our board of directors are women," he added.

Steel Hawk is particularly stringent when it comes to governance, implementing numerous SOPs, even requiring new employees to take the anti-bribery oath. It has an Integrity Governance unit, and whistleblower channel. In a couple of years, the company intends to be ISO certified for anti-bribery management system, under the ISO 37001.



WEAKENING RINGGIT ATTRACTING FOREIGN PROPERTY INVESTORS - JUWAI

FRIDAY AUG 19, 2022 **Invest** | 25

A coording to real estate technology group Juwai IQI co-founder and group chief executive officer Kashif Ansari, the weakening ringgit, which has lost more than 6% of its value against the US dollar so far this year, has been luring foreign investors back into the Malaysian property market. Foreign investors have benefited from exchange rate trends with the ringgit falling 13% from its 2018 high against the greenback. Citing data from the Ministry of International Trade and Industry (MITI) that foreign direct investment has been strong, and the country attracted RM27.8 billion in the first quarter of 2022.

The manufacturing sector accounted for the majority of investment, which will increase capacity and allow Malaysia to capture additional market share. Malaysia is benefiting from the commodities boom, higher exports, strong foreign direct investment, and the recovery in domestic demand. Inflation is expected to peak this year at 3.2%, before falling to 2.8% in 2023.

MARKET SENTIMENTS

Bank Negara Malaysia (BNM) has begun tightening the overnight policy rate in May this year and had since moved the rate up to 2.25%, from an accommodative rate of 1.75%, and the country's banks had moved in lockstep, pushing the base lending rate up to 5.9% per annum. While these moves represent an increase from the extraordinarily low levels that prevailed for the past two years, interest rates remain historically low. He believes the economy and property market have enough momentum to absorb the increases in stride, without falling into a downcycle. Malaysia's real gross domestic product (GDP) growth is expected to reach 5.7% in 2022.

FRIDAY AUG 19, 2022 **Invest** | 26

GDP MOMENTUM TO REMAIN POSITIVE THIS YEAR -OUTLOOK REMAINS FAVOURABLE DESPITE HEADWINDS – AMBANK GROUP

According to AmBank Group chief economist Anthony Dass, Malaysia's economy is projected to grow at 5.7% to 6.5% this year, with at least another 25 basis point (bps) hike in the overnight policy rate (OPR) amid higher inflationary pressures. The projection of gross domestic product (GDP) growth is higher than Bank Negara's forecast growth range of 5.3% to 6.3% for the year despite headwinds. The GDP growth projection is revised upwards for this year and the base case GDP growth target for 2022 is now 6.4%, up from 5.6% previously. Despite some headwinds, the overall momentum is expected to remain positive in 2022. This is reflected in the healthy loan growth of 5.6% year-on-year (y-o-y) as at end-June 2022, where business loans grew by 5.3% y-o-y and consumer loans by 5.9% y-o-y.

The leading indicator also suggested the potential outlook remains favourable, reading at 111.2 (May's reading). The AmBank Group has baked in another 25 bps OPR rate hike in September with a probability of 40% for another 25 bps in November, supported by healthy potential incoming data that reflects a pick-up in demand pressures. The second quarter (2Q22) GDP grew better than expected, up 8.9% y-o-y, bringing the average first half of the year (1H22) GDP to 6.9% y-o-y. After growing by 5% y-o-y in the first quarter, 2Q22 growth exceeded the 7% median forecast of Bloomberg polled analysts.

MARKET SENTIMENTS

On a quarter-on-quarter (q-o-q) basis, the economy grew by 1.7% in 2Q22 versus a contraction of 3.0% q-o-q in 1Q22. 2Q22's growth rate is the best performance in this region. Singapore grew by 4.4%, Indonesia by 5.4%, Vietnam by 7.7%, and the Philippines by 7.4% in the same quarter. Following the strong 1H22 performance, 2H22 GDP is also expected to perform well, part of which would be supported by the low base in 2H21. Besides the low base, the economy is expected to continue to benefit from strong export earnings backed by firm commodity prices, a healthy global semiconductor environment, resource-based exports and foreign direct investment inflows.

FRIDAY AUG 19, 2022 **Invest** | 27

But the upside to the economy is being contained by shortages of foreign workers at the entry level and talents. Businesses are struggling to cope with existing orders. To add fuel to the fire, they are also hurt by supply chain disruptions and high costs. As a result, the country is losing new orders to neighbours like Vietnam and Indonesia. We can expect some degree of knock-on impact from the ongoing geopolitical risks and uncertainties on the external front with a growing risk of a slower global GDP and trade in 2022.

FOREIGN INVESTORS CONTINUED BURSA BUYING SPREE FOR FOURTH CONSECUTIVE WEEK - MIDF RESEARCH

According to MIDF Research in its weekly Fund Flow Report, foreign funds maintained their net buying stance on Bursa Malaysia for the fourth consecutive week, which saw a net inflow of RM451.7 million for the week ended Aug 12, 2022. This was 16.4 per cent higher than the RM388.21 million of net buying seen the previous week. The week started with foreign funds net buying on Monday and Tuesday, amounting to RM530,000 and RM15.8 million respectively.

Despite the concerns of US inflation on Wednesday, foreign funds net sold only minus RM3.8 million. This was the only day of net selling by foreigners. The bulk of the net buying happened on Thursday and Friday at RM232.9 million and RM206.2 million respectively after the release of lower than expected US inflation data and stronger than expected

MARKET SENTIMENTS

Malaysia gross domestic product (GDP) data. Local institutions continued to be net sellers for the fifth week, at a rate of minus RM573 million, more than double the amount from the previous week, which was negative RM266.9 million.

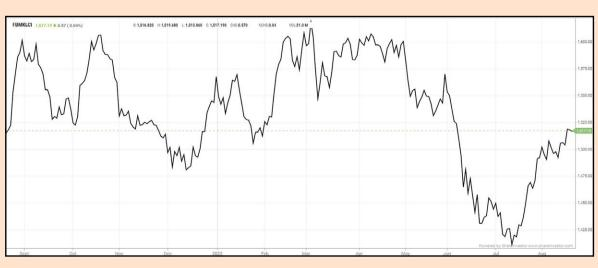
FRIDAY AUG 19, 2022 Invest | 28

Meanwhile, local institutions have been net sellers for eight consecutive trading days since Aug 3. Local retailers reversed their net selling trend over three weeks with a net buy of RM121.3 million for the week. They were net buyers from Monday to Wednesday and on Friday but were net sellers on Thursday. To date, international funds have been net buyers for 21 out of the 32 weeks of 2022, with a total net inflow of RM7.11 billion. Local institutions were net sellers for 25 out of 32 weeks, with a total net outflow of minus RM8.8 billion. Local retailers have been net buyers for 20 out of 32 weeks of 2022. Year-to-date, they have been net buyers at RM1.7 billion. In terms of participation, there was an increase in the average daily trade value (ADTV) among local institutional investors by 1.05 per cent. Reductions in ADTV were seen among foreign investors and local retailers by negative 3.57 per cent and negative 3.36 per cent respectively.

EYE ON THE MARKETS

This week, on Friday (19Aug), the Ringgit opened at 4.4800 against the USD from 4.4455 on Monday (15Aug). Meanwhile, the Ringgit was 3.2298 to the Sing Dollar on Friday (19Aug). On Monday (15Aug), the FBM KLCI opened at 1506.42. As at Friday (19Aug) 10:00am, the FBM KLCI is up 11.35 points for the week at 1517.77. Over in US, the overnight Dow Jones Industrial Average

closed up 18.72 points (+0.06%) to 33,999.04 whilst the NAS-DAQ added 27.22 points (+0.21%) to 12,965.34.



KLCI 1 Year Chart

REGIONAL MARKETS



Over 5 trading days

|--|

Price > Stock Prices
 Select Market: NASDAQ / NYSE / IDX / SET / HKEX / SGX (One bourse at a time)
 select Stocks Tab

ShareInvestor WebPro (www.shareinvestor.com/my)

. Select Ranking Top Gainers or Top Losers (Over 5 Trading Days) . Mouse over Column Layout > select Edit Customs > select Name Done Price > select 5 Days

Change > select	52 Weeks High >	select 52 Weeks L	ow > Mouse Over	Column Lavout >	select Custom

NASDAQ (USD)											
Top Gainers						Top Losers					
Name	Last Done	Change Over 5 Days	52 Weeks High	52 Weeks Low		Name	Last Done	Change Over 5 Days	52 Weeks High	52 Weeks Low	
TESLA INC	908.610	+48.720	1,243.490	620.570		MERCADOLIBRE INC	977.520	-54.950	1,970.130	600.685	
CREDIT ACCEPTANCE CORPORATION	603.600	+47.640	703.265	452.480		AMERICA S CAR-MART INC	92.380	-28.130	151.980	72.500	
COCA-COLA CONSOLIDATED INC	534.200	+34.510	656.110	378.150		ELBIT SYSTEMS LTD	213.060	-26.040	244.800	141.660	
COSTCO WHOLESALE CORP	560.960	+28.760	612.270	406.510		IDEXX LABORATORIES INC	374.750	-21.930	695.180	318.500	
HINGHAM INSTITUTION FOR SAVINGS	316.260	+24.290	432.190	270.000		MODERNA INC	150.000	-21.810	464.850	115.610	

NYSE (USD)												
	Top Gain	ers				Top Losers						
Name	Last Done	Change Over 5 Days	52 Weeks High	52 Weeks Low	Name	Last Done	Change Over 5 Days	52 Weeks High	52 Weeks Low			
BERKSHIRE HATHAWAY INC	457,400.010	+12098.020	544,389.260	396,500.000	CABLE ONE INC	1,336.970	-32.470	2,136.135	1,049.810			
WATSCO INC	305.030	+61.170	314.000	233.910	BIO RAD LABORATORIES INC	519.570	-29.550	832.700	462.610			
AUTOZONE INC	2,320.090	+60.910	2,362.240	1,503.300	HUBSPOT INC	363.220	-20.870	866.000	257.210			
MARKEL CORP	1,271.890	+54.050	1,519.245	1,162.000	SEA LIMITED ADS EACH REP ONE	70.000	-18.580	372.700	54.060			
NVR INC	4,440.130	+51.820	5,982.445	3,576.010	CLASS A ORD SHS							
					WEST PHARMACEUTICAL SERVICES INC	321.790	-15.960	475.350	275.890			

IDX (Rupiah)											
	Top Gain	ers		Top Losers							
Name	Last Done	Change Over 5 Days	52 Weeks High	52 Weeks Low	Name	Last Done	Change Over 5 Days	52 Weeks High	52 Weeks Low		
TRANSCOAL PACIFIC TBK	8,275.000	+375.000	11,800.000	7,375.000	BANK JAGO TBK.	9,475.000	-1,300.000	19,500.000	6,600.000		
CHAROEN POKPHAND INDONESIA TBK	5,925.000	+275.000	6,750.000	4,800.000	INDO TAMBANGRAYA MEGAH TBK.	36,800.000	-800.000	41,275.000	15,075.000		
	6 0 5 0 000	1050.000	7.075.000	1 225 000	INDOSTERLING TECHNOMEDIA	6.700.000	-700.000	10.200.000	2.960.000		
PRIMA ANDALAN MANDIRI TBK.	6,950.000	+250.000	7,875.000	1,325.000	ТВК.						
INDAH KIAT PULP & PAPER TBK.	7,950.000	+225.000	9,275.000	6,200.000	VALE INDONESIA TBK.	6,375.000	-550.000	8,800.000	4,240.000		
INTI BANGUN SEJAHTERA TBK.	8,750.000	+175.000	10,900.000	3,420.000	DUTA PERTIWI TBK	4,360.000	-520.000	5,950.000	3,220.000		

SET (Thai Baht)										
Top Gainers					Top Losers					
Name	Last Done	Change Over 5 Days	52 Weeks High	52 Weeks Low	Name	Last Done	Change Over 5 Days	52 Weeks High	52 Weeks Low	
INSURE	414.000	+66.000	700.000	22.000	ТQМ	42.000	-5.250	59.250	39.500	
NSI	170.000	+49.500	186.000	76.000	EGCO	184.000	-5.000	190.000	160.000	
DELTA	576.000	+22.000	790.000	287.000	RCL	35.250	-4.250	63.250	32.000	
СРН	50.250	+18.250	53.000	3.100	CBG	109.000	-4.000	140.500	96.750	
тті	39.750	+12.750	53.000	20.300	AEONTS	173.000	-3.500	209.000	152.000	

HKEX (HKD)										
	Top Losers									
Name	Last Done	Change Over 5 Days	52 Weeks High	52 Weeks Low	Name	Last Done	Change Over 5 Days	52 Weeks High	52 Weeks Low	
NOAH HOLDINGS PRIVATE WEALTH AND AS	292.600	+31.600	307.800	240.800	ORIENT OVERSEAS INT	220.600	-43.000	284.800	111.300	
ZTO EXPRESS (CAYMAN) INC	216.800	+11.800	261.200	141.200	ANGELALIGN TECHNOLOGY INC	135.800	-14.200	398.200	100.000	
TENCENT HOLDINGS LIMITED	312.600	+9.000	513.304	288.000	HONG KONG EXCHANGES & CLEARING	334.400	-13.600	515.000	314.000	
TECHTRONIC INDUSTRIES CO	102.600	+6.150	178.000	80.050	BILIBILI INC	182.400	-11.400	720.000	125.000	
KE HOLDINGS INC	42.500	+5.000	53.000	27.000	CHINA E-WALLET PAYMENT GP LTD	0.152	-10.228	10.380	0.152	

SGX (SGD)											
Top Gainers						Top Losers					
Name	Last Done	Change Over 5 Days	52 Weeks High	52 Weeks Low	Name		Last Done	Change Over 5 Days	52 Weeks High	52 Weeks Low	
IFAST	4.740	+0.530	10.100	3.700	JMH USD		51.810	-2.930	62.100	49.500	
AZEUS	7.000	+0.500	10.060	3.400	DBS		32.440	-1.030	37.490	29.180	
JARDINE C&C	31.900	+0.480	32.000	18.930	UOB		27.000	-0.410	33.330	25.280	
VENTURE	18.530	+0.400	19.520	16.240	HAW PAR		11.100	-0.240	13.460	10.650	
CITYDEV	8.600	+0.360	8.700	6.398	HONGKONGL	AND USD	4.910	-0.150	5.800	4.130	

Disclaimer: The information on this page is provided as a service to readers. It does not constitute financial advice and/or any investment recommendations. Past performance is not indicative of future results. We assume no liability for damages resulting from or arising out of the use of such information. It would be best if you did your own research to make your personal investment decisions wisely or consult a licenced investment advisor.

BEHIND THE ACTION

AN INEVITABLE OUTCOME



Pankaj C Kumar

Pankaj is a former CIO and Head of Research, presently focused on economic, market and corporate analyses. The views expressed here are entirely the writer's own. he minutes of the last Federal Open Market Committee (FOMC) released this week showed that the Fed recognizes the fact that the rate hikes it has implemented will take time to show results in addressing the high inflation prints. At the same time, with the aggressive 75bps hike each in the last two meetings, the pace of increase for future rate hikes will be much slower as the impact of higher interest rates on the economy kicks-in. Hence, although the odds are even of either a 50bps or 75bps move in the Fed's next meeting, future rate hikes after the September move will inevitably be smaller.

ECONOMY

Out of the US, the August preliminary University of Michigan Consumer Sentiment Index surged to 55.1 and well above the market expectations

BEHIND THE ACTION

of a 52.5 print and stronger than the 51.5 posted in July. Meanwhile, housing market data continue to disappoint as Housing Starts for July fell by 9.6% to 1.45mil annualized rate while Building Permits too were weaker, easing by 1.3% to 1.67mil. Contracts rescinded continue to rise as some 63,000 contracts to purchase homes were cancelled last month, translating to 16% of total contracts signed. In other news, US July Retail Sales came in at a much higher rate than expected, rising by 0.7% m-o-m against the forecast of a 0.1% gain.

FRIDAY AUG 19, 2022 **Invest** | 31

Over in the UK, headline inflation hit the double-digits as the July Consumer Price Index (CPI) increased 10.1% y-o-y – the highest in 40 years, while core inflation accelerated by 6.2% y-o-y from 5.9% estimated by the market. The huge jump in inflation prints has again raised the odds for the Bank of England to raise rates at a more aggressive pace, rising to as high as 3.75% by May next year. Meanwhile, as expected, the Reserve Bank of New Zealand (RBNZ) raised the Official Cash Rate by another 50bps to 3.0% from 2.5% and maintained its hawkish stance with a higher forecast peak rate. Following RBNZ, the Philippines central bank, Bangko Sentral ng Pilipinas (BSP) too raised the overnight reverse repurchase rate by 50bps to 3.75%.

Chinese economic data released this week was relatively weak as the July Industrial Production Index and Retail Sales, which were expected to increase by 4.3% and 4.9% came in at just 3.8% and 2.7% respectively. The cumulative Fixed Asset Investments for the first seven months of 2022 were also slower than expected, registering a growth rate of just 5.7% against the 6.2% expected by the market. In reaction to the slowing data, the People's Bank of China (PBoC) cut the one-year medium-term lending facility rate and the 7-day reverse repurchase rate by 10bps each to 2.75% and 2.0% respectively. Meanwhile, Thailand's 2Q GDP came in at just 2.5% higher y-o-y, rising from the preceding quarter's 2.3% y-o-y growth but well below the market's estimate of a 3.1% gain.

Locally, Malaysia's 2Q GDP growth beat all expectations, with a headline y-o-y growth of 8.9%, driven by the services and manufacturing sectors,

BEHIND THE ACTION

which grew by 12.0% and 9.2% respectively, while on the demand side, private consumption was the engine of growth, rising by 18.3% y-o-y. On a q-o-q basis, the economy expanded by 3.5%, marginally slower than the preceding quarter's 3.8% growth. Despite the strong 2Q performance, Bank Negara has maintained its previously guided GDP growth of 5.3%-6.3% for 2022. Meanwhile, according to the Malaysian Automotive Association, Total Industry Volume (TIV) fell by 23% m-o-m to 48,922 units from the 63,563 units sold in June. Year-to-date, TIV has increased by 48.3% to 380,595 units from the 256,677 units for the first seven months of 2021.

FRIDAY AUG 19, 2022 **Inveșt** | 32

CORPORATE

Tenaga Nasional revealed its RM20bil capital expenditure plan in achieving net zero emission by 2050 while at the same time the utility giant is also set to list its power generation unit, said to be valued at US\$4bil. In other news, Protasco won a RM299.2m contract for the upgrading of a section of federal road in Kulim, Kedah.

EQUITY

Global markets were again mostly firmer on the back of gains on Wall Street and investors' perception that inflation may have peaked. Markets that rose for the week saw gains of between 0.2% to as much as 4.0% on the Nikkei 225 Index, while markets that fell saw marginal losses of between 0.1% and 1.6%. Locally, the KLCI closed the week broadly firmer as the benchmark index added 11.06 pts or 0.7% to close at 1,516.62 pts.

For the week ended August 17, foreigners and retail market participants raised their net buying interest with an inflow of RM910.5mil and RM100.7mil respectively, while local institutions remained net sellers with an outflow of RM1,011.2mil.

SSIA-<mark>UF</mark>

iank Negara Malaysia (BNM) govern Id Yunus, although Malaysia as a sm e affected by disruptions caused by pact on growth will be mitigated by a sture, which has alwave bean the oru-

cture, which has always been the ngoing military conflict in Ukraine pects via several channels, includ nancial sanctions, higher commoo S. But having said that, she place

GUIDE

EYE ON WEEK AHEAD

۹<u>۹</u>

4.92 93 X 1 (9)) 1 (9)) 1 (9)

Later today, the Department of Statistics will be releasing Malaysia's July external trade performance. On Monday, August 22, Bank Negara will be releasing the mid-August international reserves position, while the PBoC will decide whether to reduce the 1-year and 5-year Loan Prime Rate, last seen at 3.70% and 4.45% respectively. On Tuesday, August 23, the August S&P Global Flash Eurozone Composite Purchasing Managers' Index (PMI) is due and the market will be watching if there is further deterioration from last month's print of 49.9. Out of the US, the July New Home Sales data are also expected to be out. The next day, the US Durable Goods Orders for July is due while Pending Home Sales for the same month may provide clues on the health of the US housing market.

Pankaj is a former CIO and Head of Research, presently focused on economic, market and corporate analyses. The views expressed here are entirely the writer's own.



DATA: (5216.)

PRA CHESSA

Contraction Contract Contract Type

Invest |27

Berhad ard of The Boan (KPJ)

PROSPECTING BURSA MALAYSIA'S IPO MARKET AMID GLOBAL ECONOMIC TURBULENCE



Devanesan Evanson

Chief Executive Officer, Minority Shareholders Watch Group t a glance, the projection of 2022 being a bumper year for initial public offerings (IPOs) on the local bourse seems to have gone astray with the global economic growth coming under scrutiny, following the outbreak of the Russia-Ukraine conflict which has subsequently led to worldwide inflationary pressure and recessionary concerns.

Despite a risk-off environment sparked by a hawkish US Federal Reserve and external headwinds, Bursa Malaysia does not foresee major delays in listing plans slated for 2022. Instead, the bourse expects to welcome 37 IPOs

FROM THE OBSERVER

in 2022 against 30 in 2021, primarily driven by higher number of listings on the ACE Market following the re-opening of economy. For the record, the year of 2020 only saw 19 new listings while there were 30 IPOs in 2019.

FRIDAY AUG 19, 2022 **Invest** | 35

Year-to-date (as of 9 August), 23 IPOs debuted on Bursa Malaysia, of which 16 were listed on the ACE Market, three were listed on the Main Market and four on the LEAP Market. Unless an IPO is large enough to warrant an international offering, otherwise Bursa Malaysia does not foresee major delays in companies' listing plans given the ample liquidity available to support domestic offerings. Between 1 January and 13 July this year, the local bourse had seen 20 new listings raised more than RM2.3 billion. Jointly, these 20 newly-listed companies have contributed additional market capitalisation of approximately RM7.3 billion (up to 13 July 2022). The IPO pipeline for the rest of the year remains strong, said Bursa Malaysia.

Based on the number of IPOs approved and awaiting their listing, as well as the number of exposure draft prospectuses on both Bursa Malaysia and the Securities Commission Malaysia's websites, at least five more listings are expected to take place by end-2022. Bursa Malaysia expects the vibrancy and momentum of new IPOs on Bursa Malaysia to remain throughout 2022, particularly in the key promoted areas of technology, consumer, healthcare, halal and/or environmental, social, and corporate governance (ESG)-compliant businesses.

A REVIEW OF IPO DEBUTANTS

A quick assessment of the 23 IPOs (up to 9 August) shows a mixed to lukewarm performance with small-capitalisation (cap) counters dominating the scene. This is evident by the fact that 87% of the debutants were en route to the ACE Market (16 IPOs) and the LEAP Market (four IPOs). Only three IPOs were listed on Bursa Malaysia's Main Market (see table below).

FROM THE OBSERVER

Name	IPO Date	Market	IPO Price	Price as of 9 August 2022	Change (%)
Coraza Integrated Technology Bhd	6 Jan 2022	ACE Market	28 sen	74 sen	+164.3%
Senheng New Retail Bhd	25 Jan 2022	Main Market	RM1.07	62.5 sen	-41.6%
SIAB Holdings Bhd	28 Feb 2022	ACE Market	30 sen	17 sen	-43.3%
Ray Go Solar Holdings Bhd	11 March 2022	LEAP Market	12 sen	14 sen	+16.7%
Farm Fresh Bhd	22 March 2022	Main Market	RM1.35	RM1.66	+22.9%
Pappajack Bhd	1 April 2022	ACE Market	30 sen	47 sen	+56.7%
Cengild Medical Bhd	18 April 2022	ACE Market	33 sen	43.5 sen	+31.8%
MN Holdings Bhd	28 April 2022	ACE Market	21 sen	21 sen	Unchanged
Cnergenz Bhd	24 May 2022	ACE Market	58 sen	63.5 sen	+9.5%
Yew Lee Pacific Group Bhd	7 June 2022	ACE Market	28 sen	26.5 sen	-5.4%
LGMS Bhd	8 June 2022	ACE Market	50 sen	91.5 sen	45.36%
Unitrade Industries Bhd	14 June 2022	ACE Market	32 sen	25.5 sen	-20.3%
SFP Tech Holdings Bhd	20 June 2022	ACE Market	30 sen	94 sen	+213.3%
Snowfit Group Bhd	21 June 2022	LEAP Market	12 sen.	20 sen	+66.7%
YX Precious Metals Bhd	23 June 2022	ACE Market	28 sen	20.5 sen	-26.8%
CC International Bhd	28 June 2022	LEAP Market	26 sen	45 sen	+73.1%
Orgabio Holdings Bhd	5 July 2022	ACE Market	31 sen	30 sen	-3.2%
DSR Taiko Bhd	6 July 2022	LEAP Market	30 sen	94 sen	+213.3%
Seng Fong Holdings Bhd	7 July 2022	Main Market	75 sen	75 sen	Unchanged
Infoline Tec Group Bhd	13 July 2022	ACE Market	32 sen	34.5 sen	+7.8%
Ecoscience International Bhd	18 July 2022	ACE Market	30 sen	28 sen	-6.7%
Umedic Group Bhd	26 July 2022	ACE Market	32 sen	51.5 sen	+60.9%
Unique Fire Holdings Bhd	5 August 2022	ACE Market	26 sen	24.5 sen	-5.8%

Source: Bursa Malaysia

Of the 23 IPOs, there were 13 gainers (price appreciated from their IPO price), eight losers (price lower than their IPO price) while two IPOs were unchanged (last traded at their IPO price). Of the three Main Market debutants to-date, consumer electrical and electronic product retailer Senheng New Retail Bhd was the biggest loser with a decline in share price of 41.6% to 62.5 sen, compared to its IPO price of RM1.07 The only gainer was integrated dairy product manufacturer Farm Fresh Bhd whose share price appreciated 22.9% to RM1.66 from its IPO price of RM1.35. Another Main Market counter, Seng Fong Holdings Bhd which is involved in the trading, processing and sale of rubber products was unchanged at 75 sen.

FROM THE OBSERVER

Among the ACE Market debutants, the three best performers were SFP Tech Holdings Bhd (up 213.3% to 94 sen from IPO price of 30 sen), Coraza Integrated Technology Bhd (up 164.3% to 74 sen from IPO price of 28 sen) and Umedic Group Bhd (up 60.9% to 51.5 sen from IPO price of 32 sen). Interestingly, the top three ACE Market performers are in the technology-driven businesses with both SFP Tech and Coraza being engineering support providers in the realm of automation equipment solutions, mechanical and integrated modular assembly and manufacturing of sheet metal parts and precision machined components.

Meanwhile, UMediC Group is involved in the marketing, distribution and manufacturing of unique and vital medical devices that range from ultrasound machine to electric-powered three dimensional (3D) chest compressor and arterial blood sampling systems, to name a few products.

Of the four LEAP Market counters listed to-date, all of them are currently trading at prices higher than their IPO prices. The two best performers are integrated durian planter/producer DSR Taiko Bhd which has gained 213.3% to 94 sen (from IPO price of 30 sen) followed by multidisciplinary professional services provider CC International Bhd (up 73.1% to 45 sen from IPO price of 26 sen). Moving forward, two more ACE Market-bound IPOs are slated for listing on 18 Aug – Agmo Holdings Bhd and SNS Network Technology Bhd – which are priced at 26 sen and 25 sen respectively.

REGIONAL PROSPECT

According to EY Global IPO Trends, the Asia-Pacific region saw 181 IPOs raising US\$23.3 billion in proceeds during the second quarter of 2022 and 367 IPOs raising US\$66 billion in proceeds as of June 2022. Number of IPOs and proceeds raised had declined by 28% and 14% respectively compared to the previous corresponding period. Meanwhile, ASEAN saw a total of 54 IPOs raising US\$2.4 billion, down 2% year-on-year in number of deals and 55% in proceeds.

FROM THE OBSERVER

The notable decline in proceeds was due to fewer mega IPOs (IPOs with proceeds equal to or greater than US\$1 billion) in 2022 compared to three mega IPOs in the year before that raised US\$3.9 billion.

FRIDAY AUG 19, 2022 **Invest** | 38

The Indonesia Exchange was the most active exchange in the region by deal numbers and proceeds (22 IPOs, US\$1.3billion) and saw the unicorn IPO listing of PT GoTo Gojek Tokopedia Tbk (US\$957 million). Meanwhile, the Singapore Exchange saw its first SPAC IPO in January (three SPAC IPOs raising a total of US\$334 million in the first half of 2022).

Experts said Asia-Pacific IPO performance in the first half of 2022 was affected by macroeconomic headwinds such as Russian-Ukraine war, rising inflation rates and US-China tensions. Nevertheless, a series of positive economic developments and new government policies in China should result in renewed optimism and a revival in IPO activities across the Asia-Pacific region for the remainder of the year.

Moving into 3Q 2022, EY noted that mega IPOs postponed in the first half of 2022 should represent a healthy pipeline of deals when the current uncertainties and volatility subside. However, strong headwinds from the current uncertainties and market volatility are likely to persist. These include geopolitical strains, macroeconomic factors, weak capital market performance and the impact from the lingering pandemic on global travel and related sectors.

The technology sector is likely to continue as the leading sector in terms of the number of deals coming to the market. However, with greater focus on renewable sources of energy in the face of increasing oil prices, the energy sector is expected to continue to lead by proceeds from bigger deals.

Elsewhere, ESG will continue to be a key theme for investors and IPO candidates. As global climate change and energy supply constraints intensify, companies that have incorporated ESG considerations into their strategies, business and operations should attract more investors and fetch better valuation.

INSIDER ACTIVITY

ITION: Insider Activity shows the trades made by substantial shareholders or directors of the company. Purchases by the directors and company share buyback may indicate the share price is undervalued and brings confidence to the price trend of the share price.



ShareInvestor WebPro > Fundamental > Insider Trades > click Search tab > Select Bursa > click Stock name > scroll up and leave at <Select Counter> Type Date Range for Announcement Date > click Search

Invest |39

Image Image <t< th=""><th colspan="9"></th><th></th></t<>												
<table-container> Pho Pho Pho Pho Pho Pho<!--</th--><th colspan="6">Notice Period is 07 July 2022 – 13 August 2022</th><th>Notice Period is 07 July 2</th><th>022 – 13 Au</th><th colspan="2">lugust 2022</th><th></th><th></th></table-container>	Notice Period is 07 July 2022 – 13 August 2022						Notice Period is 07 July 2	022 – 13 Au	lugust 2022			
Process and problem Process and p												
Nor Nor Nor Nor Nor			Buver/ Seller Name [Classification]				Effective Change Date	Stock	Buver/Seller Name [Classification]			
Norm Norm <th< th=""><th>Enective change bate</th><th>Name</th><th>buyer/ seller Name [classification]</th><th></th><th>_</th><th>-</th><th>Effective change bate</th><th>Name</th><th>Buyer seller Name [classification]</th><th></th><th>-</th><th>-</th></th<>	Enective change bate	Name	buyer/ seller Name [classification]		_	-	Effective change bate	Name	Buyer seller Name [classification]		-	-
Number Number Number Number </th <th></th> <th></th> <th></th> <th>Total</th> <th>Total</th> <th></th> <th></th> <th></th> <th></th> <th>Total</th> <th>Total</th> <th></th>				Total	Total					Total	Total	
	08 Aug 2022 - 09 Aug 2022	3A	MR TEO KWEE HOCK [SSH]	-105	48,676	9.954	10 Aug 2022 - 11 Aug 2022	CCB	JMH INVESTMENTS LIMITED [SSH]	1.778	93,518	
IndNomeNomeNomeNoNomeNomeNomeNomeNo </td <td></td>												
							09 Aug 2022 - 09 Aug 2022	CCB	JARDINE MATHESON HOLDINGS LIMITED [SSH]	62	91,740	91.062
	11 Aug 2022 - 11 Aug 2022	AIRPORT	KUMPULAN WANG PERSARAAN (DIPERBADANKAN) [SSH]	284	97,076	5.851	09 Aug 2022 - 09 Aug 2022	CCB	JARDINE STRATEGIC LIMITED [SSH]	62	91,740	91.062
	10 Aug 2022 - 10 Aug 2022	AIRPORT	KUMPULAN WANG PERSARAAN (DIPERBADANKAN) [SSH]	1,000	96,791	5.833	09 Aug 2022 - 09 Aug 2022	CCB	JSH ASIAN HOLDINGS LIMITED [SSH]	62	91,740	91.062
	04 Aug 2022 - 04 Aug 2022	AIRPORT	EMPLOYEES PROVIDENT FUND BOARD [SSH]	178	255,166	15.379	09 Aug 2022 - 09 Aug 2022	ССВ	JARDINE STRATEGIC SINGAPORE PTE LTD [SSH]	62	91,740	91.062
Number	05 Aug 2022 - 05 Aug 2022	AIRPORT	KUMPULAN WANG PERSARAAN (DIPERBADANKAN) [SSH]	500	95,791	5.773	05 Aug 2022 - 05 Aug 2022	CCB	JARDINE CYCLE & CARRIAGE LIMITED [SSH]	1.014	91.678	91.001
		ALLIANZ										
Band Band <t< td=""><td></td><td></td><td></td><td></td><td></td><td></td><td></td><td></td><td></td><td></td><td></td><td></td></t<>												
Name Name <t< td=""><td></td><td></td><td></td><td></td><td></td><td></td><td>05 Aug 2022 - 05 Aug 2022</td><td></td><td>JARDINE STRATEGIC SINGAPORE PTE LTD [SSH]</td><td></td><td></td><td></td></t<>							05 Aug 2022 - 05 Aug 2022		JARDINE STRATEGIC SINGAPORE PTE LTD [SSH]			
	08 Aug 2022 - 08 Aug 2022						05 Aug 2022 - 05 Aug 2022	CCB	JSH ASIAN HOLDINGS LIMITED [SSH]	1,014	91,678	91.001
Number	04 Aug 2022 - 04 Aug 2022	AMBANK	EMPLOYEES PROVIDENT FUND BOARD [SSH]	402	337,795	10.193	05 Aug 2022 - 05 Aug 2022	CCB	JARDINE STRATEGIC LIMITED [SSH]	1,014	91,678	91.001
Norm Norm </td <td>03 Aug 2022 - 03 Aug 2022</td> <td>AMBANK</td> <td>EMPLOYEES PROVIDENT FUND BOARD [SSH]</td> <td>1,508</td> <td>337,394</td> <td>10.19</td> <td>05 Aug 2022 - 05 Aug 2022</td> <td>CCB</td> <td>JARDINE MATHESON HOLDINGS LIMITED [SSH]</td> <td>1,014</td> <td>91,678</td> <td>91.001</td>	03 Aug 2022 - 03 Aug 2022	AMBANK	EMPLOYEES PROVIDENT FUND BOARD [SSH]	1,508	337,394	10.19	05 Aug 2022 - 05 Aug 2022	CCB	JARDINE MATHESON HOLDINGS LIMITED [SSH]	1,014	91,678	91.001
	10 Aug 2022 - 10 Aug 2022	ANCOMNY	MR LEE CHEUN WEI [DIR/CEO]	45	51,835	6.04	11 Aug 2022 - 12 Aug 2022	CFM	DATUK SERI TAN CHOON HWA [DIR/CEO]	88	4,464	2.178
Netw <	10 Aug 2022 - 10 Aug 2022	ANCOMNY	MR LEE CHEUN WEI [SSH]	45	51,835	6.04		CGB				
SharpShar			MR LEE CHEUN WEL[DIR/CEO]									
Matrix												
Name							05 Aug 2022 - 05 Aug 2022	CHOOBEE	MR SOON HEAN HOOI [SSH]	34,647	106,506	54.314
Matrix	08 Aug 2022 - 08 Aug 2022		MR SIEW KA KHEONG [DIR/CEO]				05 Aug 2022 - 05 Aug 2022	CHOOBEE	MR SOON CHENG HAI [DIR/CEO]	34,647	106,341	54.23
Math Math <t< td=""><td>08 Aug 2022 - 08 Aug 2022</td><td>ANCOMNY</td><td>MR SIEW KA KHEONG [SSH]</td><td>-525</td><td>49,588</td><td>5.778</td><td>05 Aug 2022 - 05 Aug 2022</td><td>CHOOBEE</td><td>MR SOON CHENG HAI [SSH]</td><td>34,647</td><td>106,341</td><td>54.23</td></t<>	08 Aug 2022 - 08 Aug 2022	ANCOMNY	MR SIEW KA KHEONG [SSH]	-525	49,588	5.778	05 Aug 2022 - 05 Aug 2022	CHOOBEE	MR SOON CHENG HAI [SSH]	34,647	106,341	54.23
NetworkModeMod	08 Aug 2022 - 08 Aug 2022	ANCOMNY	SIEW NIM CHEE & SONS SDN. BHD. [SSH]	-525	47,766	5.566	05 Aug 2022 - 05 Aug 2022	CHOOBEE	MR SOON CHENG BOON [DIR/CEO]	34,666	106,316	54.216
Mather	05 Aug 2022 - 05 Aug 2022	ANCOMNY	MR LEE CHEUN WEI [DIR/CEO]	40	18,745	11.824						
Hand Hand <t< td=""><td></td><td></td><td></td><td></td><td></td><td></td><td></td><td></td><td></td><td></td><td></td><td></td></t<>												
Image stype Matrix and stype									••••			
Participant Participant <												
Bit Bit <td></td> <td></td> <td></td> <td></td> <td></td> <td></td> <td>05 Aug 2022 - 05 Aug 2022</td> <td>CIHLDG</td> <td>DATO' SUKUMARAN S/O RAMASAMY [DIR/CEO]</td> <td>24</td> <td>3,674</td> <td>2.268</td>							05 Aug 2022 - 05 Aug 2022	CIHLDG	DATO' SUKUMARAN S/O RAMASAMY [DIR/CEO]	24	3,674	2.268
90.4000<	09 Aug 2022 - 09 Aug 2022	ASTRO	EMPLOYEES PROVIDENT FUND BOARD ("EPF") [SSH]	-599	347,762	6.669	04 Aug 2022 - 04 Aug 2022	CIMB	KUMPULAN WANG PERSARAAN (DIPERBADANKAN) [SSH]	65	710,958	6.78
MatrixMat	08 Aug 2022 - 08 Aug 2022	ASTRO	EMPLOYEES PROVIDENT FUND BOARD ("EPF") [SSH]	-735	347,871	6.671	03 Aug 2022 - 03 Aug 2022	CIMB	EMPLOYEES PROVIDENT FUND BOARD [SSH]	-6,000	1,671,311	15.96
Matrix	09 Aug 2022 - 09 Aug 2022	ΑΧΙΑΤΑ	EMPLOYEES PROVIDENT FUND BOARD [SSH]	-411	1,533,803	16.714	03 Aug 2022 - 03 Aug 2022	CIMB	KUMPULAN WANG PERSARAAN (DIPERBADANKAN) [SSH]	165	710,892	6.78
bit Simple Simple <td>08 Aug 2022 - 08 Aug 2022</td> <td>ΑΧΙΑΤΑ</td> <td>EMPLOYEES PROVIDENT FUND BOARD [SSH]</td> <td>-44</td> <td>1,534,215</td> <td>16.718</td> <td></td> <td>CIMB</td> <td></td> <td>3.000</td> <td></td> <td>16.01</td>	08 Aug 2022 - 08 Aug 2022	ΑΧΙΑΤΑ	EMPLOYEES PROVIDENT FUND BOARD [SSH]	-44	1,534,215	16.718		CIMB		3.000		16.01
Model <th< td=""><td></td><td>ΑΧΙΑΤΑ</td><td></td><td>-978</td><td></td><td></td><td></td><td></td><td></td><td></td><td></td><td></td></th<>		ΑΧΙΑΤΑ		-978								
Model <t< td=""><td></td><td></td><td></td><td></td><td></td><td></td><td></td><td></td><td></td><td></td><td></td><td></td></t<>												
Model <t< td=""><td></td><td></td><td></td><td></td><td></td><td></td><td></td><td></td><td></td><td></td><td></td><td></td></t<>												
Non-standNormalN	09 Aug 2022 - 09 Aug 2022		EMPLOYEES PROVIDENT FUND BOARD [SSH]				29 Jul 2022 - 29 Jul 2022	CIMB	EMPLOYEES PROVIDENT FUND BOARD [SSH]	-271	1,677,239	16.01
NameN	08 Aug 2022 - 08 Aug 2022	AXREIT	EMPLOYEES PROVIDENT FUND BOARD [SSH]	469	265,445	16.175	09 Aug 2022 - 09 Aug 2022	CLMT	EMPLOYEES PROVIDENT FUND BOARD [SSH]	-37	291,074	13.506
Index of the systemInterpret with the system <td>05 Aug 2022 - 05 Aug 2022</td> <td>AXREIT</td> <td>EMPLOYEES PROVIDENT FUND BOARD [SSH]</td> <td>-289</td> <td>264,976</td> <td>16.147</td> <td>08 Aug 2022 - 08 Aug 2022</td> <td>CLMT</td> <td>EMPLOYEES PROVIDENT FUND BOARD [SSH]</td> <td>-79</td> <td>291,112</td> <td>13.507</td>	05 Aug 2022 - 05 Aug 2022	AXREIT	EMPLOYEES PROVIDENT FUND BOARD [SSH]	-289	264,976	16.147	08 Aug 2022 - 08 Aug 2022	CLMT	EMPLOYEES PROVIDENT FUND BOARD [SSH]	-79	291,112	13.507
Index 219.4 bit 30Mode matrix and any set of the se	04 Aug 2022 - 04 Aug 2022	AXREIT	EMPLOYEES PROVIDENT FUND BOARD [SSH]	-74	265,265	16.164	11 Aug 2022 - 11 Aug 2022	CRG	DATO' SRI CHIANG FONG YEE [DIR/CEO]	185	275,655	34.215
Index spaceIndex spa	03 Aug 2022 - 03 Aug 2022	AXREIT	EMPLOYEES PROVIDENT FUND BOARD [SSH]	254	265,339	16.169	11 Aug 2022 - 11 Aug 2022	CRG	DATO' SRI CHIANG FONG YEE [SSH]	185	202.016	25.075
Index 2000Mathema Managema Mana		BAUTO		-96		5.379						
MatrixMatr												
MAYMAMMAMALANAPANPHANAPANPHANAPANPHANPANPANPANPANPANPANPANPANPANPANPANPANPA												
Matrix sectorMatrix sectorMatri							08 Aug 2022 - 08 Aug 2022	CRG			275,446	34.189
Index of the state of the s	04 Aug 2022 - 05 Aug 2022	BAUTO	LEMBAGA TABUNG HAJI [SSH]	500	58,738	5.054	08 Aug 2022 - 08 Aug 2022	CRG	DATO' SRI CHIANG FONG YEE [SSH]	20	201,807	25.049
Mark 2000Mark 2000 <td>08 Aug 2022 - 09 Aug 2022</td> <td>BESHOM</td> <td>MADAM TAN KENG SONG [SSH]</td> <td>46</td> <td>79,496</td> <td>26.49</td> <td>05 Aug 2022 - 05 Aug 2022</td> <td>CRG</td> <td>DATO' SRI CHIANG FONG YEE [DIR/CEO]</td> <td>10</td> <td>275,426</td> <td>34.186</td>	08 Aug 2022 - 09 Aug 2022	BESHOM	MADAM TAN KENG SONG [SSH]	46	79,496	26.49	05 Aug 2022 - 05 Aug 2022	CRG	DATO' SRI CHIANG FONG YEE [DIR/CEO]	10	275,426	34.186
Matrix Matrix </td <td>08 Aug 2022 - 09 Aug 2022</td> <td>BESHOM</td> <td>MADAM PHAN VAN DENH [SSH]</td> <td>46</td> <td>79,013</td> <td>26.329</td> <td>05 Aug 2022 - 05 Aug 2022</td> <td>CRG</td> <td>DATO' SRI CHIANG FONG YEE [SSH]</td> <td>10</td> <td>201,787</td> <td>25.046</td>	08 Aug 2022 - 09 Aug 2022	BESHOM	MADAM PHAN VAN DENH [SSH]	46	79,013	26.329	05 Aug 2022 - 05 Aug 2022	CRG	DATO' SRI CHIANG FONG YEE [SSH]	10	201,787	25.046
Index of the state of the s	08 Aug 2022 - 09 Aug 2022	BESHOM	MR TAN KENG KANG [DIR/CEO]	46	79,013	26.329	04 Aug 2022 - 04 Aug 2022	CTOS	EMPLOYEES PROVIDENT FUND BOARD [SSH]	660	143.902	6.23
NAMEN	08 Aug 2022 - 09 Aug 2022	BESHOM	MR TAN KENG KANG [SSH]	46	79.013	26.329						
Add and a constraint of a con												
InductorInduct							10 Aug 2022 - 10 Aug 2022	DLADY		10	4,920	7.688
Normal And Action Marking Mar							09 Aug 2022 - 09 Aug 2022	DPHARMA		-162	409 1 29	42 965
NA MARK NAME NAME NAME NAME NAME NAME NAME NAME												
Or Mag 2007Bindle <th< td=""><td>04 Aug 2022 - 05 Aug 2022</td><td>BESHOM</td><td>MR TAN KENG KANG [DIR/CEO]</td><td>45</td><td>78,967</td><td>26.313</td><td></td><td></td><td></td><td></td><td></td><td></td></th<>	04 Aug 2022 - 05 Aug 2022	BESHOM	MR TAN KENG KANG [DIR/CEO]	45	78,967	26.313						
Bind Bind <th< td=""><td>09 Aug 2022 - 09 Aug 2022</td><td>BIMB</td><td>EMPLOYEES PROVIDENT FUND BOARD [SSH]</td><td>-106</td><td>296,687</td><td>13.766</td><td></td><td></td><td></td><td></td><td></td><td></td></th<>	09 Aug 2022 - 09 Aug 2022	BIMB	EMPLOYEES PROVIDENT FUND BOARD [SSH]	-106	296,687	13.766						
No. and 2000 with any constraint of the problem with any constraint of	08 Aug 2022 - 08 Aug 2022	BIMB	EMPLOYEES PROVIDENT FUND BOARD [SSH]	-23	296,792	13.771	05 Aug 2022 - 05 Aug 2022				409,292	
Add and a constraint of the sector of the	05 Aug 2022 - 05 Aug 2022	BIMB	EMPLOYEES PROVIDENT FUND BOARD [SSH]	45	296,815	13.772	04 Aug 2022 - 04 Aug 2022	DPHARMA	PERMODALAN NASIONAL BERHAD [SSH]	-227	409,666	43.021
Name DataBMMBMA							04 Aug 2022 - 04 Aug 2022	DPHARMA	YAYASAN PELABURAN BUMIPUTRA [SSH]	-227	409,666	43.021
Bit of a state							12 Aug 2022 - 12 Aug 2022	DSONIC	DATUK HAJI ABU HANIFAH BIN NOORDIN [SSH]	1,716	208,598	7.283
03 Aug 202 - 05 Aug 20250 Corp10 Kas in And case information fraction fracti												
Normal condenceNormal conden												
Or Aug 2022 of Aug 2022BucketInteraction (Serier (S												
OD Aug 2022- 10 Aug 2022 BOING MAR CHARO SERV INTRODUCENT HATCHERE TOORYBAYI FL/AGZ 60.703 62.703 10 Aug 2022- 10 Aug 2022 BOINA MAR CHARO SAROS SEM [DIR/CEO] 54 13.03 61.89 09.40g 2022- 09.40g 2022 EKDESA MATEDH HOCK CHAI [DIR/CEO] 124.20 40.102 10 Aug 2022- 10 Aug 2022 BORNA MAR CHIANG SAROS SEM [DIR/CEO] 54 13.03 61.89 09.40g 2022- 09.40g 2022 F&N EMPLOYEES PROVIDENT FUND BOARD [SSH] 24.20 43.116 09 Aug 2022- 09 Aug 2022 BORNA MARCHIANG SAROS SEM [DIR/CEO] 50 1.400,907 1.522 F&N EMPLOYEES PROVIDENT FUND BOARD [SSH] 26.00 3.118 09 Aug 2022- 09 Aug 2022 BURSA EMPLOYEES PROVIDENT FUND BOARD [SSH] 70.952 9.626 09.40g 2022- 09.40g 2022 F&N EMPLOYEES PROVIDENT FUND BOARD [SSH] 26.01 3.140.90 3.140.90 3.140.90 3.140.90 3.140.90 3.140.90 3.140.90 3.140.90 3.140.90 4.140.90 4.140.90 EMPLOYEES PROVIDENT FUND BOARD [SSH] 26.01 4.140.90 4.140.902.902 FBN EMPLOYEES PROVIDEN	01 Aug 2022 - 01 Aug 2022	BJLAND	TAN SRI DATO' SERI VINCENT TAN CHEE YIOUN [SSH]	10,800	4,081,463	82.948						
Index 222 for Aug 2022BORNOMRCHARK SARK SEMEDIFACE()BA144, 972.0410 Aug 2022 for Aug 2022BORNOMRCHARK SARK SEMEDIFACE()50133.0361.8910 Aug 2022 for Aug 2022BORNODATUK JOSEPH LEEY OK MN @ AMBROSE [DIR/CEO]501,430.9516.52205 Aug 2022 for Aug 2022BORNODATUK JOSEPH LEEY OK MN @ AMBROSE [DIR/CEO]501,430.9516.52205 Aug 2022 for Aug 2022BURSAEMPLOYEES PROVIDENT FUND BOARD [SSH]7679.599.83505 Aug 2022 for Aug 2022BURSAEMPLOYEES PROVIDENT FUND BOARD [SSH]7079.529.86105 Aug 2022 for Aug 2022BURSAEMPLOYEES PROVIDENT FUND BOARD [SSH]79.579.86205 Aug 2022 for Aug 2022BURSAEMPLOYEES PROVIDENT FUND BOARD [SSH]79.459.81705 Aug 2022 for Aug 2022BURSAEMPLOYEES PROVIDENT FUND BOARD [SSH]79.459.81705 Aug 2022 for Aug 2022BURSAEMPLOYEES PROVIDENT FUND BOARD [SSH]79.459.81405 Aug 2022 for Aug 2022GBIRAntul Kinch Ald BIRG [DIR/CEO]79.459.81405 Aug 2022 for Aug 2022GBIREMPLOYEES PROVIDENT FUND BOARD [SSH]10.46216.4205 Aug 2022 for Aug 2022GBIRAntul Kinch Ald BIRG [DIR/CEO]70.477.405 Aug 2022 for Aug 2022GBIRAntul Kinch Ald BIRG [DIR/CEO]17.89.81805 Aug 2022 for Aug 2022GBIRAntul Kinch Ald BIRG [DIR/CEO]17.89.81410 Aug 2022 for Aug 2023GBIRAntul Kinch Al	05 Aug 2022 - 05 Aug 2022	BJLAND	TAN SRI DATO' SERI VINCENT TAN CHEE YIOUN [SSH]	-11,432	4,070,031	82.716						
Induagand Bind MRCHIANGANG SEMIGSH Semical Bind	10 Aug 2022 - 10 Aug 2022	BONIA	MR CHIANG SANG SEM [DIR/CEO]	54	144,799	72.041	09 Aug 2022 - 09 Aug 2022	ELKDESA	MR TEOH HOCK HOCK CHAI [DIR/CEO]	150	124,230	40.972
Inder State							09 Aug 2022 - 09 Aug 2022	ELKDESA	MR TEOH HOCK CHAI @ TEW HOCK CHAI [SSH]	150	124,230	40.972
10 Aug 2022 $- 0$ Aug 202210 Aug 2022 $- 0$ Aug 2022 $- 0$ Aug 202210 Aug 2022 $- 0$ Aug 2022 $-$				-			05 Aug 2022 - 05 Aug 2022	F&N	EMPLOYEES PROVIDENT FUND BOARD [SSH]	22	48,116	13.118
Normal (N			· · · · · · · · · · · · · · · · · · ·					F&N				13.112
No. 2002 10 a basicEmployees provident p			· · · · · · · · · · · · · · · · · · ·									
10 Aug 2022 0 Aug 202210 Buska10 Buska Emplores provident foldo backet [ssi]10 Fig. 29.82810 Aug 20210 Aug 202 <td></td>												
Name (1) $2022 + 04 \ 2022 = 00 \ 200$	05 Aug 2022 - 05 Aug 2022	BURSA	EMPLOYEES PROVIDENT FUND BOARD [SSH]	70	79,522	9.826						
No seriesNormal Se	04 Aug 2022 - 04 Aug 2022	BURSA	EMPLOYEES PROVIDENT FUND BOARD [SSH]	133	79,452	9.817						
OAD DATES AND DATES	03 Aug 2022 - 03 Aug 2022	BURSA	EMPLOYEES PROVIDENT FUND BOARD [SSH]	346	79,319	9.801	04 Aug 2022 - 04 Aug 2022	FFB	EMPLOYEES PROVIDENT FUND BOARD [SSH]	-1,050	104,774	5.639
No. No. <td></td> <td></td> <td></td> <td></td> <td></td> <td></td> <td>03 Aug 2022 - 03 Aug 2022</td> <td>FFB</td> <td>EMPLOYEES PROVIDENT FUND BOARD [SSH]</td> <td>330</td> <td>105,824</td> <td>5.696</td>							03 Aug 2022 - 03 Aug 2022	FFB	EMPLOYEES PROVIDENT FUND BOARD [SSH]	330	105,824	5.696
OR AUGUSCIAL CONCURSION CONCURSI CONCURSICON CONCURSICON CONCURSION CONCURSI CONCURSION CONCURSION							01 Aug 2022 - 04 Aug 2022	FGV	FEDERAL LAND DEVELOPMENT AUTHORITY (FELDA) [SSH]	2,316	2,958,559	81.097
No. 3000000000000000000000000000000000000												
No. 2022 11 Aug 2022 Color Sandar Auctivity Sandar Dispersion N/N Sandar												
10 Aug 2022 - 11 Aug 2022 CGB JARDINE STRATEGIC SINGAPORE PTE LTD [SSH] 1,778 9,358 9,282 9Aug 2022 - 09 Aug 2022 BMUDLAN WARD PERSARAN (DIPERBADANKAN) [KWAP] -10 -20,558 -20,588 -20,558 -20,588	10 Aug 2022 - 11 Aug 2022	CCB	JSH ASIAN HOLDINGS LIMITED [SSH]	1,778	93,518	92.827	10 Aug 2022 - 10 Aug 2022	GANODA		-912	201,047	1.9
10 Aug 2022 - 11 Aug 2022 CB JARDINE STRATEGIC LIMITED [SSH] 1,778 9,358 92.82 [SSH] [SSH] 1,778 9.218 92.827 [SSH] 1,778 9,3518 92.827 [SSH] 1,778	10 Aug 2022 - 11 Aug 2022	CCB	JARDINE STRATEGIC SINGAPORE PTE LTD [SSH]	1,778	93,518	92.827	09 Aug 2022 - 09 Aug 2022	GAMUDA		-36	202.558	7.93
	10 Aug 2022 - 11 Aug 2022	ССВ	JARDINE STRATEGIC LIMITED [SSH]	1,778	93,518	92.827					,	
	10 Aug 2022 - 11 Aug 2022	ССВ	JARDINE MATHESON HOLDINGS LIMITED [SSH]	1,778	93,518	92.827	09 Aug 2022 - 09 Aug 2022	GASMSIA	EMPLOYEES PROVIDENT FUND BOARD [SSH]	-67	65,108	5.071

Disclaimer:

The Information in Insider Activity is extracted from www.shareinvestor.com/fundamental/insider_trades. The information on this page is provided as a service to readers. It does not constitute financial advice and/or any investment recommendations. We assume no liability for damages resulting from or arising out of the use of such information. Whilst every effort is made to ensure accuracy, the information presented is not the official record of shareholder filings. Readers are advised to read the original filings on the Bursa Malaysia website at www.bursamalaysia.com







StromWatch Asia Tele :+65.9817.3378 Email : II.stromasia@gmail.com WWW.STROMWATCH.SWISS

INSIDER ACTIVITY

FRIDAY AUG 19, 2022

Notice Period is 07 July 2022 - 13 August 2022

Invest |40

Notice Period is 07 July 2022 – 13 A Effective Change Date		August 2022 Buyer/ Seller Name [Classification]	BoughtNo. of Shares/ (Sold)After Trade['000]['000]		rade	Effective Change Date	022 – 13 Au Stock	Buyer/ Seller Name [Classification]	Bought / (Sold) ['000]	No. of S After T ['00	Trade
	Name		Total	Total	% Held		Name		Total	Total	% Held
05 Aug 2022 - 05 Aug 2022 04 Aug 2022 - 04 Aug 2022	GASMSIA GASMSIA	EMPLOYEES PROVIDENT FUND BOARD [SSH] EMPLOYEES PROVIDENT FUND BOARD [SSH]	-107 -400	65,173 65,280	5.076 5.084	03 Aug 2022 - 03 Aug 2022 11 Aug 2022 - 11 Aug 2022	NESTLE NGGB	EMPLOYEES PROVIDENT FUND BOARD [SSH] DATO' GAN KONG HIOK [SSH]	-54 -3,100	21,492 155,557	9.165 20.205
12 Aug 2022 - 12 Aug 2022	GCAP	DATUK YAP YEE PING [DIR/CEO]	50	13,410	4.181	11 Aug 2022 - 11 Aug 2022	NGGB	DATO' LIM THIAM HUAT [DIR/CEO]	1,169	106,372	13.817
05 Aug 2022 - 05 Aug 2022 04 Aug 2022 - 04 Aug 2022	GCAP GENP	MR LEE YEE LONG [SSH] EMPLOYEES PROVIDENT FUND BOARD [SSH]	50 64	30,631 112,177	9.551 12.503	11 Aug 2022 - 11 Aug 2022 11 Aug 2022 - 11 Aug 2022	NGGB NGGB	DATO' LIM THIAM HUAT [SSH] MISS LIM KAH YEN [DIR/CEO]	1,169 1,169	106,372 95,160	13.817 12.361
03 Aug 2022 - 03 Aug 2022 11 Aug 2022 - 12 Aug 2022	GENP GTRONIC	EMPLOYEES PROVIDENT FUND BOARD [SSH] MR NG KWENG CHONG [DIR/CEO]	31 8	112,114 39,562	12.496 5.91	11 Aug 2022 - 11 Aug 2022 08 Aug 2022 - 08 Aug 2022	NGGB NIHSIN	MISS LIM KAH YEN [SSH] MISS KHOO WUAN RU [DIR/CEO]	1,169 250	95,160 94,973	12.361 17.968
08 Aug 2022 - 10 Aug 2022	GTRONIC	MR NG KWENG CHONG [DIR/CEO]	12	39,554	5.91	09 Aug 2022 - 10 Aug 2022	NWP	DATO' TAN LIK HOUE [DIR/CEO]	-15,000	33,111	6.29
09 Aug 2022 - 09 Aug 2022 08 Aug 2022 - 08 Aug 2022	HARTA HARTA	EMPLOYEES PROVIDENT FUND BOARD [SSH] EMPLOYEES PROVIDENT FUND BOARD [SSH]	-2,975 -932	233,616 236,591	6.816 6.903	09 Aug 2022 - 10 Aug 2022 05 Aug 2022 - 05 Aug 2022	NWP NWP	DATO' TAN LIK HOUE [SSH] DATO' SRI KEE SOON LING [SSH]	-15,000 10,255	33,111 43,055	6.29 8.179
05 Aug 2022 - 05 Aug 2022	HARTA	EMPLOYEES PROVIDENT FUND BOARD [SSH]	-4,317	237,523	6.93	05 Aug 2022 - 05 Aug 2022	PA	DATUK SERI LAU KUAN KAM [DIR/CEO]	56	63,039	4.82
04 Aug 2022 - 04 Aug 2022 03 Aug 2022 - 03 Aug 2022	HARTA HARTA	EMPLOYEES PROVIDENT FUND BOARD [SSH] EMPLOYEES PROVIDENT FUND BOARD [SSH]	-4,868 -771	241,841 246,709	7.056 7.198	10 Aug 2022 - 10 Aug 2022 08 Aug 2022 - 08 Aug 2022	PADINI PADINI	KUMPULAN WANG PERSARAAN (DIPERBADANKAN) [SSH] KUMPULAN WANG PERSARAAN (DIPERBADANKAN) [SSH]	-200 -200	46,162 46,362	7.016 7.047
09 Aug 2022 - 09 Aug 2022	HLBANK HLBANK	EMPLOYEES PROVIDENT FUND BOARD [SSH] EMPLOYEES PROVIDENT FUND BOARD [SSH]	-552 -163	215,525 216,077	10.329 10.355	09 Aug 2022 - 09 Aug 2022	PANTECH PANTECH	DATO' GOH TEOH KEAN [DIR/CEO] DATIN LEE SOCK KEE [SSH]	75 75	110,523 110,523	13.481 13.481
08 Aug 2022 - 08 Aug 2022 05 Aug 2022 - 05 Aug 2022	HLBANK	EMPLOYEES PROVIDENT FUND BOARD [SSH]	825	216,240	10.363	09 Aug 2022 - 09 Aug 2022 09 Aug 2022 - 09 Aug 2022	PANTECH	DATIN LEE SOCK KEE [SSH] DATO' GOH TEOH KEAN [SSH]	75	110,523	13.481
04 Aug 2022 - 04 Aug 2022 03 Aug 2022 - 03 Aug 2022	HLBANK HLBANK	EMPLOYEES PROVIDENT FUND BOARD [SSH] EMPLOYEES PROVIDENT FUND BOARD [SSH]	492 767	215,415 214,923	10.324 10.3	09 Aug 2022 - 09 Aug 2022 08 Aug 2022 - 08 Aug 2022	PBBANK PBBANK	EMPLOYEES PROVIDENT FUND BOARD [SSH]	-4,678 -5,072	2,970,985 2,975,663	15.31 15.33
04 Aug 2022 - 08 Aug 2022	HSSEB	FLAMINGO WORKS SDN BHD [SSH]	-2,000	100,000	20.167	05 Aug 2022 - 05 Aug 2022	PBBANK	EMPLOYEES PROVIDENT FUND BOARD [SSH]	-8,000	2,980,735	15.36
04 Aug 2022 - 08 Aug 2022 04 Aug 2022 - 08 Aug 2022	HSSEB HSSEB	MADAM SHANTAMALAR A/P C.SIVASUBRAMANIAM [SSH] SK CAPITAL MANAGEMENT SDN BHD [SSH]	-2,000 -2,000	100,000 100,000	20.167 20.167	04 Aug 2022 - 04 Aug 2022 03 Aug 2022 - 03 Aug 2022	PBBANK PBBANK	EMPLOYEES PROVIDENT FUND BOARD [SSH] EMPLOYEES PROVIDENT FUND BOARD [SSH]	-9,379 -352	2,988,735 2,998,114	15.4 15.45
10 Aug 2022 - 10 Aug 2022	IGBREIT	KUMPULAN WANG PERSARAAN (DIPERBADANKAN) [SSH]	40	263,722	7.359	09 Aug 2022 - 09 Aug 2022	PCHEM	EMPLOYEES PROVIDENT FUND BOARD ("EPF BOARD") [SSH]	-1,490	680,648	8.508
05 Aug 2022 - 05 Aug 2022 04 Aug 2022 - 04 Aug 2022	IGBREIT IGBREIT	EMPLOYEES PROVIDENT FUND BOARD ("EPF BOARD") [SSH] EMPLOYEES PROVIDENT FUND BOARD ("EPF BOARD") [SSH]	111 48	410,900 410,789	11.467 11.464	08 Aug 2022 - 08 Aug 2022 05 Aug 2022 - 05 Aug 2022	PCHEM PCHEM	EMPLOYEES PROVIDENT FUND BOARD ("EPF BOARD") [SSH] EMPLOYEES PROVIDENT FUND BOARD ("EPF BOARD") [SSH]	2,664 -737	682,138 679,474	8.527 8.493
05 Aug 2022 - 05 Aug 2022 03 Aug 2022 - 03 Aug 2022	IGBREIT IGBREIT	KUMPULAN WANG PERSARAAN (DIPERBADANKAN) [SSH] EMPLOYEES PROVIDENT FUND BOARD ("EPF BOARD") [SSH]	56 90	263,682 410,741	7.358 11.463	04 Aug 2022 - 04 Aug 2022 03 Aug 2022 - 03 Aug 2022	PCHEM PCHEM	EMPLOYEES PROVIDENT FUND BOARD ("EPF BOARD") [SSH] EMPLOYEES PROVIDENT FUND BOARD ("EPF BOARD") [SSH]	102 772	680,211 680,109	8.503 8.501
09 Aug 2022 - 09 Aug 2022	IHH	EMPLOYEES PROVIDENT FUND BOARD [SSH]	-644	840,888	9.549	08 Aug 2022 - 08 Aug 2022	PELIKAN	MR LOO HOOI KEAT [DIR/CEO]	150	102,407	16.977
08 Aug 2022 - 08 Aug 2022 05 Aug 2022 - 05 Aug 2022	інн інн	EMPLOYEES PROVIDENT FUND BOARD [SSH] EMPLOYEES PROVIDENT FUND BOARD [SSH]	-804 -336	841,532 842,336	9.556 9.565	08 Aug 2022 - 08 Aug 2022 04 Aug 2022 - 04 Aug 2022	PELIKAN PENTA	MR LOO HOOI KEAT [SSH] LEMBAGA TABUNG HAJI [SSH]	150 -129	102,268 38,926	16.954 5.472
04 Aug 2022 - 04 Aug 2022	інн	EMPLOYEES PROVIDENT FUND BOARD [SSH]	-1,468	842,671	9.569	09 Aug 2022 - 09 Aug 2022	PETGAS	EMPLOYEES PROVIDENT FUND BOARD [SSH]	19	274,519	13.873
03 Aug 2022 - 03 Aug 2022 11 Aug 2022 - 11 Aug 2022	IHH IJM	EMPLOYEES PROVIDENT FUND BOARD [SSH] KUMPULAN WANG PERSARAAN (DIPERBADANKAN) [SSH]	-1,538 100	844,140 291,349	9.586 8.265	05 Aug 2022 - 05 Aug 2022 04 Aug 2022 - 04 Aug 2022	PETGAS PETGAS	EMPLOYEES PROVIDENT FUND BOARD [SSH] EMPLOYEES PROVIDENT FUND BOARD [SSH]	-140 -362	274,500 274,640	13.873 13.88
05 Aug 2022 - 05 Aug 2022 10 Aug 2022 - 10 Aug 2022	IJM INARI	KUMPULAN WANG PERSARAAN (DIPERBADANKAN) [SSH] KUMPULAN WANG PERSARAAN (DIPERBADANKAN) [SSH]	40 -106	291,249 351,663	8.262 9.481	03 Aug 2022 - 03 Aug 2022 09 Aug 2022 - 09 Aug 2022	PETGAS PPB	EMPLOYEES PROVIDENT FUND BOARD [SSH] EMPLOYEES PROVIDENT FUND BOARD [SSH]	-203 -147	275,002 159,907	13.898 11.24
08 Aug 2022 - 08 Aug 2022	INARI	KUMPULAN WANG PERSARAAN (DIPERBADANKAN) [SSH]	-1,189	351,768	9.486	08 Aug 2022 - 08 Aug 2022	PPB	EMPLOYEES PROVIDENT FUND BOARD [SSH]	-78	160,054	11.251
03 Aug 2022 - 03 Aug 2022 05 Aug 2022 - 05 Aug 2022	INARI IOICORP	EMPLOYEES PROVIDENT FUND BOARD [SSH] EMPLOYEES PROVIDENT FUND BOARD [SSH]	-134 -351	328,153 665,743	8.849 10.716	05 Aug 2022 - 05 Aug 2022 04 Aug 2022 - 04 Aug 2022	PPB PPB	EMPLOYEES PROVIDENT FUND BOARD [SSH] EMPLOYEES PROVIDENT FUND BOARD [SSH]	-165 -341	160,132 160,297	11.256 11.268
04 Aug 2022 - 04 Aug 2022	IOICORP	EMPLOYEES PROVIDENT FUND BOARD [SSH]	-894	666,094	10.722	03 Aug 2022 - 03 Aug 2022	PPB	EMPLOYEES PROVIDENT FUND BOARD [SSH]	-226	160,638	11.292
03 Aug 2022 - 03 Aug 2022 11 Aug 2022 - 11 Aug 2022	IOICORP ITRONIC	EMPLOYEES PROVIDENT FUND BOARD [SSH] BLUEMOUNT INVESTMENT FUND SPC [SSH]	-578 25,000	666,988 87,286	10.736 19.95	10 Aug 2022 - 10 Aug 2022 10 Aug 2022 - 10 Aug 2022	PWROOT PWROOT	DATO' HOW SAY SWEE [DIR/CEO] DATO' HOW SAY SWEE [SSH]	100 100	80,494 80,494	19.35 19.35
10 Aug 2022 - 10 Aug 2022	JADEM JADEM	DATO' SRI CHONG WEI CHUAN [SSH] X INFINITY HOLDING SDN. BHD. [SSH]	1,100 1,100	26,627 23,235	8.117 7.083	09 Aug 2022 - 09 Aug 2022	PWROOT PWROOT	DATO' HOW SAY SWEE [DIR/CEO] DATO' HOW SAY SWEE [SSH]	50 50	80,394 80,394	19.316 19.316
10 Aug 2022 - 10 Aug 2022 10 Aug 2022 - 10 Aug 2022	JADEM	X INFINITY GROUP BERHAD [SSH]	1,100	23,235	7.083	09 Aug 2022 - 09 Aug 2022 08 Aug 2022 - 08 Aug 2022	PWROOT	DATO HOW SAT SWEE [SSH]	100	80,394	19.316
05 Aug 2022 - 05 Aug 2022 05 Aug 2022 - 05 Aug 2022	JADEM JADEM	DATO SRI CHONG WEI CHUAN [SSH] X INFINITY HOLDING SDN BHD [SSH]	-800	25,527 22,135	7.782 6.748	08 Aug 2022 - 08 Aug 2022 09 Aug 2022 - 09 Aug 2022	PWROOT QL	DATO' HOW SAY SWEE [DIR/CEO] EMPLOYEES PROVIDENT FUND BOARD [SSH]	100 -1,208	80,344 152,819	19.304 6.279
05 Aug 2022 - 05 Aug 2022	JADEM	X INFINITY GROUP BERHAD [SSH]	-800	22,135	6.748	05 Aug 2022 - 05 Aug 2022	QL	EMPLOYEES PROVIDENT FUND BOARD [SSH]	-24	154,027	6.329
11 Aug 2022 - 11 Aug 2022 10 Aug 2022 - 10 Aug 2022	JAG KAB	DATO' NG AIK KEE [SSH] DATO' LAI KENG ONN [SSH]	1,000 2,500	148,241 598,730	24.825 33.12	04 Aug 2022 - 04 Aug 2022 03 Aug 2022 - 03 Aug 2022	QL QL	EMPLOYEES PROVIDENT FUND BOARD [SSH] EMPLOYEES PROVIDENT FUND BOARD [SSH]	-316 -300	154,052 154,368	6.33 6.343
10 Aug 2022 - 10 Aug 2022	KAB	DATO' LAI KENG ONN [DIR/CEO] EMPLOYEES PROVIDENT FUND BOARD [SSH]	2,500 225	598,730 88,785	33.12 7.041	11 Aug 2022 - 11 Aug 2022 09 Aug 2022 - 09 Aug 2022	RHBBANK	KUMPULAN WANG PERSARAAN (DIPERBADANKAN) [SSH] EMPLOYEES PROVIDENT FUND BOARD [SSH]	-500 -1,474	222,116 1,774,264	5.273 42.123
09 Aug 2022 - 09 Aug 2022 08 Aug 2022 - 08 Aug 2022	KERJAYA KERJAYA	EMPLOYEES PROVIDENT FOND BOARD [SSH] EMPLOYEES PROVIDENT FUND BOARD [SSH]	450	88,540	7.041	10 Aug 2022 - 10 Aug 2022	RHBBANK	KUMPULAN WANG PERSARAAN (DIPERBADANKAN) [SSH]	-1,474 -275	222,616	5.285
05 Aug 2022 - 05 Aug 2022 04 Aug 2022 - 04 Aug 2022	KERJAYA KERJAYA	EMPLOYEES PROVIDENT FUND BOARD [SSH] EMPLOYEES PROVIDENT FUND BOARD [SSH]	500 362	88,090 87,590	6.985 6.946	08 Aug 2022 - 08 Aug 2022 05 Aug 2022 - 05 Aug 2022	RHBBANK RHBBANK	EMPLOYEES PROVIDENT FUND BOARD [SSH] EMPLOYEES PROVIDENT FUND BOARD [SSH]	-1,378 -2,000	1,775,739 1,777,117	42.158 42.191
09 Aug 2022 - 09 Aug 2022	KLK	EMPLOYEES PROVIDENT FUND BOARD [SSH]	-144	117,406	10.89	08 Aug 2022 - 08 Aug 2022	RHBBANK	KUMPULAN WANG PERSARAAN (DIPERBADANKAN) [SSH]	-500	222,891	5.292
08 Aug 2022 - 08 Aug 2022 10 Aug 2022 - 11 Aug 2022	KLK KOSSAN	EMPLOYEES PROVIDENT FUND BOARD [SSH] TAN SRI DATO' LIM KUANG SIA [SSH]	-20 3,000	117,551 1,241,340	10.903 48.649	04 Aug 2022 - 04 Aug 2022 03 Aug 2022 - 03 Aug 2022	RHBBANK RHBBANK	EMPLOYEES PROVIDENT FUND BOARD [SSH] EMPLOYEES PROVIDENT FUND BOARD [SSH]	-3,406 -3,000	1,779,117 1,782,522	42.238 42.319
10 Aug 2022 - 11 Aug 2022	KOSSAN	TAN SRI DATO' LIM KUANG SIA [DIR/CEO]	3,000	1,241,340	48.649	11 Aug 2022 - 11 Aug 2022	SAB	LEMBAGA TABUNG HAJI [SSH]	-38	15,482	11.307
10 Aug 2022 - 11 Aug 2022 10 Aug 2022 - 11 Aug 2022	KOSSAN KOSSAN	MR LIM KUANG WANG [SSH] MR LIM LENG BUNG [SSH]	3,000 3,000	1,233,143 1,231,812	48.327 48.275	08 Aug 2022 - 09 Aug 2022 04 Aug 2022 - 05 Aug 2022	SAB SAB	LEMBAGA TABUNG HAJI [SSH]	-38 -53	15,520 15,558	11.334 11.362
10 Aug 2022 - 11 Aug 2022 10 Aug 2022 - 11 Aug 2022	KOSSAN KOSSAN	MR LIM KUANG YONG [SSH] KOSSAN HOLDINGS (M) SDN BHD [SSH]	3,000 3,000	1,231,743 1,231,143	48.273 48.249	10 Aug 2022 - 10 Aug 2022 09 Aug 2022 - 09 Aug 2022	SAPIND SAPIND	MR KOH KOK HOOI [SSH] MR KOH KOK HOOI [SSH]	12 1	5,198 5,186	7.142
10 Aug 2022 - 11 Aug 2022	KOSSAN	ESTATE OF LATE MR LIM KWAN HWA [SSH]	3,000	1,231,143	48.249	08 Aug 2022 - 08 Aug 2022	SAPIND	MR KOH KOK HOOI [SSH]	3	5,185	7.124
09 Aug 2022 - 09 Aug 2022 08 Aug 2022 - 08 Aug 2022	KOSSAN KOSSAN	EMPLOYEES PROVIDENT FUND BOARD [SSH] EMPLOYEES PROVIDENT FUND BOARD [SSH]	1,612 -3,318	142,637 141,026	5.59 5.527	04 Aug 2022 - 04 Aug 2022 11 Aug 2022 - 11 Aug 2022	SAPIND SCGBHD	MR KOH KOK HOOI [SSH] MR TUNG ENG HAI [SSH]	1 682	5,182 287,524	7.12 35.941
05 Aug 2022 - 05 Aug 2022	KOSSAN	EMPLOYEES PROVIDENT FUND BOARD [SSH]	-3,271	144,344	5.657	11 Aug 2022 - 11 Aug 2022	SCGBHD	MR TUNG ENG HAI [DIR/CEO]	682	287,524	35.941
04 Aug 2022 - 04 Aug 2022 03 Aug 2022 - 03 Aug 2022	KOSSAN KOSSAN	EMPLOYEES PROVIDENT FUND BOARD [SSH] EMPLOYEES PROVIDENT FUND BOARD [SSH]	-1,458 753	147,615 149,073	5.785 5.842	10 Aug 2022 - 10 Aug 2022 10 Aug 2022 - 10 Aug 2022	SCGBHD SCGBHD	MR TUNG ENG HAI [SSH] MR TUNG ENG HAI [DIR/CEO]	688 688	286,842 286,842	35.856 35.856
04 Aug 2022 - 04 Aug 2022 03 Aug 2022 - 03 Aug 2022	LITRAK MATANG	EMPLOYEES PROVIDENT FUND BOARD [SSH] MR ANG KIAN YOU [SSH]	100 68	33,195 192,320	6.151 8.05	09 Aug 2022 - 09 Aug 2022 09 Aug 2022 - 09 Aug 2022	SCGBHD SCGBHD	MR TUNG ENG HAI [SSH] MR TUNG ENG HAI [DIR/CEO]	630 630	286,154 286,154	35.77 35.77
05 Aug 2022 - 05 Aug 2022	MAXIS	EMPLOYEES PROVIDENT FUND BOARD ('EPF BOARD') [SSH]	149	927,635	11.847	05 Aug 2022 - 05 Aug 2022	SCGBHD	SEMANGAT HANDAL SDN. BHD. [SSH]	-35,000	201,028	25.129
10 Aug 2022 - 10 Aug 2022	MAYBANK	AMANAHRAYA TRUSTEES BERHAD - AMANAH SAHAM BUMIPUTERA [SSH]	7,488	4,017,016	33.559	05 Aug 2022 - 05 Aug 2022 05 Aug 2022 - 05 Aug 2022	SCGBHD SEDANIA	PUAN FAWIZA BINTI FAIZ [SSH] DATUK SERI MOHAMED FAROZ BIN MOHAMED JAKEL [SSH]	-35,000 -2,021	201,028 24,596	25.129 7.081
09 Aug 2022 - 09 Aug 2022 08 Aug 2022 - 08 Aug 2022	MAYBANK MAYBANK	EMPLOYEES PROVIDENT FUND BOARD [SSH] EMPLOYEES PROVIDENT FUND BOARD [SSH]	-2,807 -2,070	1,592,364 1,595,171	13.303 13.326	11 Aug 2022 - 11 Aug 2022	SIME	KUMPULAN WANG PERSARAAN (DIPERBADANKAN) [SSH]	1,611	520,290	7.641
05 Aug 2022 - 05 Aug 2022	MAYBANK	EMPLOYEES PROVIDENT FUND BOARD [SSH]	-6,000	1,597,241	13.344	10 Aug 2022 - 10 Aug 2022	SIME	AMANAHRAYA TRUSTEES BERHAD - AMANAH SAHAM BUMIPUTERA [SSH]	-1,218	2,753,782	40.438
05 Aug 2022 - 05 Aug 2022	MAYBANK	AMANAHRAYA TRUSTEES BERHAD - AMANAH SAHAM BUMIPUTERA [SSH]	2,896	4,009,528	33.496	09 Aug 2022 - 09 Aug 2022 08 Aug 2022 - 08 Aug 2022	SIME	EMPLOYEES PROVIDENT FUND BOARD [SSH] EMPLOYEES PROVIDENT FUND BOARD [SSH]	606 -110	657,843 657,237	9.661 9.651
04 Aug 2022 - 04 Aug 2022 04 Aug 2022 - 04 Aug 2022	MAYBANK MAYBANK	EMPLOYEES PROVIDENT FUND BOARD [SSH]	-5,895 2,500	1,603,241 4,006,632	13.394 33.472	04 Aug 2022 - 05 Aug 2022 03 Aug 2022 - 03 Aug 2022	SIME	EMPLOYEES PROVIDENT FUND BOARD [SSH]	-1,105 2,980	657,347 658,452	9.653 9.669
03 Aug 2022 - 03 Aug 2022	MAYBANK	BUMIPUTERA [SSH] EMPLOYEES PROVIDENT FUND BOARD [SSH]	-2,026	1,609,136	13.443	10 Aug 2022 - 10 Aug 2022	SKPRES	KUMPULAN WANG PERSARAAN (DIPERBADANKAN) [SSH]	125	138,686	8.877
09 Aug 2022 - 09 Aug 2022 04 Aug 2022 - 04 Aug 2022	MBMR MBMR	EMPLOYEES PROVIDENT FUND BOARD [SSH] EMPLOYEES PROVIDENT FUND BOARD [SSH]	-0.1 350	39,414 39,414	10.083 10.083	05 Aug 2022 - 05 Aug 2022 04 Aug 2022 - 04 Aug 2022	SKPRES SKPRES	EMPLOYEES PROVIDENT FUND BOARD [SSH] EMPLOYEES PROVIDENT FUND BOARD [SSH]	27 11	84,420 84,393	5.403 5.402
03 Aug 2022 - 03 Aug 2022	MBMR	EMPLOYEES PROVIDENT FUND BOARD [SSH]	30	39,064	9.994	02 Aug 2022 - 09 Aug 2022	SNTORIA	TWL CAPITAL BERHAD [SSH]	-6,590	32,707	5.865
05 Aug 2022 - 05 Aug 2022 11 Aug 2022 - 11 Aug 2022	MGRC MISC	ENCIK NOOR AZRI BIN DATO' SRI NOOR AZERAI [DIR/CEO] KUMPULAN WANG PERSARAAN (DIPERBADANKAN) (KWAP)	2,370 1,000	2,690 239,212	2.166 5.36	29 Jul 2022 - 29 Jul 2022 04 Aug 2022 - 04 Aug 2022	SNTORIA STRAITS	TWL CAPITAL BERHAD [SSH] RITHAUDDIN HUSSEIN JAMALATIFF BIN JAMALUDDIN [SSH]	3,853 670	39,297 71,058	7.047 7.681
09 Aug 2022 - 09 Aug 2022	MISC	[SSH] EMPLOYEES PROVIDENT FUND BOARD [SSH]	-15	570,675	12.78	02 Aug 2022 - 02 Aug 2022 09 Aug 2022 - 10 Aug 2022	STRAITS SUCCESS	RITHAUDDIN HUSSEIN JAMALATIFF BIN JAMALUDDIN [SSH] ABIGAIL P. JOHNSON [SSH]	55 -200	71,113	7.687 6.896
05 Aug 2022 - 05 Aug 2022	MISC	EMPLOYEES PROVIDENT FUND BOARD [SSH]	-124	570,690	12.78	09 Aug 2022 - 10 Aug 2022	SUCCESS	PANDANUS ASSOCIATES INC. [SSH]	-200	15,801	6.896
04 Aug 2022 - 05 Aug 2022 04 Aug 2022 - 05 Aug 2022	MTRONIC MTRONIC	BC MEDICARE SDN BHD [SSH] BCM ALLIANCE BERHAD [SSH]	15,500 15,500	116,500 116,500	7.618 7.618	09 Aug 2022 - 10 Aug 2022 09 Aug 2022 - 10 Aug 2022	SUCCESS SUCCESS	BLUEJAY LUX 1 S.À R.L. [SSH] 483A BAY STREET HOLDINGS MANAGEMENT LIMITED [SSH]	-200 -200	15,801 15,801	6.896 6.896
09 Aug 2022 - 09 Aug 2022	MUH MUH	MR ANG KIM CHENG @ ANG TENG KOK [DIR/CEO]	7	17,794	31.539 31.539	09 Aug 2022 - 10 Aug 2022	SUCCESS	483A BAY STREET HOLDINGS MANAGEMENT LLC [SSH]	-200	15,801	6.896
09 Aug 2022 - 09 Aug 2022 09 Aug 2022 - 09 Aug 2022	MUH	MR ANG KIM CHENG @ ANG TENG KOK [SSH] MADAM CHEONG CHIEW YOON [SSH]	7	17,794 17,769	31.539 31.494	09 Aug 2022 - 10 Aug 2022 09 Aug 2022 - 10 Aug 2022	SUCCESS SUCCESS	FMR LLC [SSH] FIDELITY INVESTMENTS CANADA ULC [SSH]	-200 -200	15,801 15,801	6.896 6.896
09 Aug 2022 - 09 Aug 2022 08 Aug 2022 - 08 Aug 2022	NESTLE NESTLE	EMPLOYEES PROVIDENT FUND BOARD [SSH] EMPLOYEES PROVIDENT FUND BOARD [SSH]	-27 -18	21,334 21,361	9.098 9.109	09 Aug 2022 - 10 Aug 2022 09 Aug 2022 - 10 Aug 2022	SUCCESS SUCCESS	FIDELITY MANAGEMENT & RESEARCH COMPANY LLC [SSH] FIL LIMITED [SSH]	-200 -200	15,801 15,801	6.896 6.896
05 Aug 2022 - 05 Aug 2022	NESTLE	EMPLOYEES PROVIDENT FUND BOARD [SSH]	-66	21,379	9.117	09 Aug 2022 - 10 Aug 2022 05 Aug 2022 - 05 Aug 2022	SUCCESS	ABIGAIL P. JOHNSON [SSH]	-200 -1,198	16,001	6.896 6.984
04 Aug 2022 - 04 Aug 2022	NESTLE	EMPLOYEES PROVIDENT FUND BOARD [SSH]	-48	21,444	9.145	05 Aug 2022 - 05 Aug 2022	SUCCESS	FMR LLC [SSH]	-1,198	16,001	6.984

Disclaimer: The Information in Insider Activity is extracted from <u>www.shareinvestor.com/fundamental/insider_trades</u>. The information on this page is provided as a service to readers. It does not constitute financial advice and/or any investment recommendations. We assume no liability for damages resulting from or arising out of the use of such information. Whilst every effort is made to ensure accuracy, the information presented is not the official record of shareholder filings. Readers are advised to read the original filings on the Bursa Malaysia website at www.bursamalaysia.com

INSIDER ACTIVITY

Charts

- Back

FAN (3689.MV)

Fundamental - Fac

Last (MYR): 25.1

Chart Type

Zoom 1m

SHAREINVESTOR.com

Prices

ASIAPAG
 DNEX [S
 GOCEAN
 MINETEG
 DNEX-W

OneValley Passport supports Startups with

essential tools, services & a global network

Top Active

one Chu

D ly

FRIDAY AUG 19, 2022

Invest |41

Notice Period is 07 July 2022 – 13 August 2022 No									
	Stock Name	Buyer/ Seller Name [Classification]	Bought / (Sold) ['000]	No. of Shares After Trade ['000]		Effect			
	Name		Total	Total	% Held				
09 Aug 2022 - 09 Aug 2022	SUNWAY	EMPLOYEES PROVIDENT FUND BOARD [SSH]	-63	407,227	8.33	09 Aug			
05 Aug 2022 - 05 Aug 2022	SUNWAY	EMPLOYEES PROVIDENT FUND BOARD [SSH]	92	407,290	8.33	09 Aug			
04 Aug 2022 - 04 Aug 2022	SUNWAY	EMPLOYEES PROVIDENT FUND BOARD [SSH]	-826	407,198	8.33	09 Aug			
03 Aug 2022 - 03 Aug 2022	SUNWAY	EMPLOYEES PROVIDENT FUND BOARD [SSH]	30	408,024	8.35	09 Aug			
09 Aug 2022 - 09 Aug 2022	TAKAFUL	EMPLOYEES PROVIDENT FUND BOARD [SSH]	-44	97,129	11.6	09 Aug			
08 Aug 2022 - 08 Aug 2022	TAKAFUL	EMPLOYEES PROVIDENT FUND BOARD [SSH]	72	97,173	11.605	09 Aug			
05 Aug 2022 - 05 Aug 2022	TAKAFUL	EMPLOYEES PROVIDENT FUND BOARD [SSH]	-336	97,101	11.597	09 Aug			
04 Aug 2022 - 04 Aug 2022	TAKAFUL	EMPLOYEES PROVIDENT FUND BOARD [SSH]	2	97,437	11.637	09 Aug			
03 Aug 2022 - 03 Aug 2022	TAKAFUL	EMPLOYEES PROVIDENT FUND BOARD [SSH]	46	97,435	11.637	05 Aug			
09 Aug 2022 - 09 Aug 2022	TENAGA	KUMPULAN WANG PERSARAAN (DIPERBADANKAN) [SSH]	26	418,381	7.27	05 Aug			
04 Aug 2022 - 04 Aug 2022	TENAGA	EMPLOYEES PROVIDENT FUND BOARD [SSH]	-500	902,197	15.76	04 Aug			
09 Aug 2022 - 09 Aug 2022	TIMECOM	EMPLOYEES PROVIDENT FUND BOARD [SSH]	-528	188,693	10.274	04 Aug			
10 Aug 2022 - 10 Aug 2022	TIMECOM	KUMPULAN WANG PERSARAAN (DIPERBADANKAN) ("KWAP") [SSH]	1,000	99,561	5.421	09 Aug			
08 Aug 2022 - 08 Aug 2022	TIMECOM	EMPLOYEES PROVIDENT FUND BOARD [SSH]	-1,141	189,220	10.303	10 Aug			
09 Aug 2022 - 09 Aug 2022	TIMECOM	KUMPULAN WANG PERSARAAN (DIPERBADANKAN) ("KWAP") [SSH]	340	98,561	5.367	11 Aug			
05 Aug 2022 - 05 Aug 2022	TIMECOM	EMPLOYEES PROVIDENT FUND BOARD [SSH]	-264	190,361	10.365	08 Aug			
04 Aug 2022 - 04 Aug 2022	TIMECOM	EMPLOYEES PROVIDENT FUND BOARD [SSH]	-706	190,625	10.379	08 Aug			
05 Aug 2022 - 05 Aug 2022	TIMECOM	KUMPULAN WANG PERSARAAN (DIPERBADANKAN) ("KWAP") [SSH]	12	98,220	5.347	09 Aug 08 Aug			
10 Aug 2022 - 10 Aug 2022	тм	KUMPULAN WANG PERSARAAN (DIPERBADANKAN) [SSH]	-45	398,303	10.516	05 Aug			
08 Aug 2022 - 08 Aug 2022	тм	KUMPULAN WANG PERSARAAN (DIPERBADANKAN) [SSH]	-866	398,348	10.517	11 Aug			
10 Aug 2022 - 10 Aug 2022	TOCEAN	TAN SRI DATO' SURIN UPATKOON [SSH]	-1,500	7,500	11.521	09 Aug			
10 Aug 2022 - 10 Aug 2022	TOCEAN	MICROPLUS ELITE SDN. BHD. [SSH]	-1,500	7,500	11.521	10 Aug			
12 Aug 2022 - 12 Aug 2022	TSH	TAN AIK PEN [DIR/CEO]	500	291,149	21.095	08 Aug			
11 Aug 2022 - 11 Aug 2022	TSH	TAN AIK PEN [SSH]	500	290,649	21.059	09 Aug			
11 Aug 2022 - 11 Aug 2022	TSH	TAN AIK PEN [DIR/CEO]	500	290,649	21.059	05 Aug			
10 Aug 2022 - 10 Aug 2022	TSH	TAN AIK PEN [SSH]	500	290,149	21.023	04 Aug			
10 Aug 2022 - 10 Aug 2022	TSH	TAN AIK PEN [DIR/CEO]	500	290,149	21.023	03 Aug			
09 Aug 2022 - 09 Aug 2022	TSH	TAN AIK PEN [SSH]	500	289,649	20.986	09 Aug			
09 Aug 2022 - 09 Aug 2022	TSH	TAN AIK PEN [DIR/CEO]	500	289,649	20.986	09 Aug			
08 Aug 2022 - 08 Aug 2022	TSH	TAN AIK PEN [SSH]	500	289,149	20.95	11 Aug			
08 Aug 2022 - 08 Aug 2022	TSH	TAN AIK PEN [DIR/CEO]	500	289,149	20.95	09 Aug			
05 Aug 2022 - 05 Aug 2022	TSH	TAN AIK PEN [SSH]	500	288,649	20.914	UP Adg			
09 Aug 2022 - 10 Aug 2022	TWL	MISS TAN LEE CHIN [DIR/CEO]	45,164	1,077,025	28.873				

Notice Period is 07 July 2022 – 13 August 2022										
Effective Change Date	Stock Name	Buyer/ Seller Name [Classification]	Bought / (Sold) ['000]	No. of Shares After Trade ['000]						
	Nume		Total	Total	% Held					
09 Aug 2022 - 10 Aug 2022	TWL	DATO' TAN WEI LIAN [DIR/CE0]	45,164	1,077,025	28.874					
09 Aug 2022 - 10 Aug 2022	TWL	DATIN SEK CHIAN NEE [SSH]	45,164	1,077,025	28.874					
09 Aug 2022 - 10 Aug 2022	TWL	TWL CAPITAL BERHAD [SSH]	45,164	1,077,025	28.874					
09 Aug 2022 - 10 Aug 2022	TWL	DATIN SEK CHIAN NEE [DIR/CEO]	45,164	1,077,025	28.874					
09 Aug 2022 - 10 Aug 2022	TWL	MISS TAN LEE CHIN [SSH]	45,164	1,077,025	28.873					
09 Aug 2022 - 10 Aug 2022	TWL	DATO' TAN WEI LIAN [SSH]	45,164	1,077,025	28.874					
09 Aug 2022 - 10 Aug 2022	UMCCA	DATO' SRI TEE LIP SIN [DIR/CEO]	52	49,097	23.406					
09 Aug 2022 - 10 Aug 2022	UMCCA	MR TEE CHENG HUA [DIR/CEO]	52	43,334	20.659					
05 Aug 2022 - 05 Aug 2022	UMCCA	DATO' SRI TEE LIP SIN [DIR/CEO]	20	49,045	23.381					
05 Aug 2022 - 05 Aug 2022	UMCCA	MR TEE CHENG HUA [DIR/CEO]	20	43,283	20.634					
04 Aug 2022 - 04 Aug 2022	UMCCA	DATO' SRI TEE LIP SIN [DIR/CEO]	1	49,025	23.371					
04 Aug 2022 - 04 Aug 2022	UMCCA	MR TEE CHENG HUA [DIR/CEO]	1	43,263	20.624					
09 Aug 2022 - 09 Aug 2022	UTDPLT	EMPLOYEES PROVIDENT FUND BOARD [SSH]	-0.5	38,682	9.326					
03 Aug 2022 - 03 Aug 2022	UWC	EMPLOYEES PROVIDENT FUND BOARD [SSH]	-150	77,239	7.013					
10 Aug 2022 - 10 Aug 2022	VS	KUMPULAN WANG PERSARAAAN [SSH]	-2,181	332,255	8.677					
11 Aug 2022 - 11 Aug 2022	WIDAD	TAN SRI MUHAMMAD IKMAL OPAT BIN ABDULLAH [SSH]	-6,326	1,434,465	52.115					
08 Aug 2022 - 08 Aug 2022	WIDAD	TAN SRI MUHAMMAD IKMAL OPAT BIN ABDULLAH [SSH]	2,400	1,440,791	52.345					
08 Aug 2022 - 08 Aug 2022	WIDAD	WIDAD BUSINESS GROUP SDN. BHD. [SSH]	2,400	1,279,119	46.471					
09 Aug 2022 - 09 Aug 2022	WIDAD-WA	DATO' MOHD RIZAL BIN MOHD JAAFAR [DIR/CEO]	100	800	0.208					
08 Aug 2022 - 08 Aug 2022	WIDAD-WA	DATO' MOHD RIZAL BIN MOHD JAAFAR [DIR/CEO]	150	700	0.182					
05 Aug 2022 - 05 Aug 2022	WIDAD-WA	DATO' MOHD RIZAL BIN MOHD JAAFAR [DIR/CEO]	200	550	0.143					
11 Aug 2022 - 11 Aug 2022	WPRTS	KUMPULAN WANG PERSARAAN (DIPERBADANKAN) [SSH]	1,000	227,670	6.677					
09 Aug 2022 - 09 Aug 2022	WPRTS	EMPLOYEES PROVIDENT FUND BOARD [SSH]	666	279,629	8.2					
10 Aug 2022 - 10 Aug 2022	WPRTS	KUMPULAN WANG PERSARAAN (DIPERBADANKAN) [SSH]	1,000	226,670	6.647					
08 Aug 2022 - 08 Aug 2022	WPRTS	EMPLOYEES PROVIDENT FUND BOARD [SSH]	1,084	278,963	8.181					
09 Aug 2022 - 09 Aug 2022	WPRTS	KUMPULAN WANG PERSARAAN (DIPERBADANKAN) [SSH]	500	225,670	6.618					
05 Aug 2022 - 05 Aug 2022	WPRTS	EMPLOYEES PROVIDENT FUND BOARD [SSH]	1,015	277,879	8.149					
04 Aug 2022 - 04 Aug 2022	WPRTS	EMPLOYEES PROVIDENT FUND BOARD [SSH]	1,320	276,864	8.119					
03 Aug 2022 - 03 Aug 2022	WPRTS	EMPLOYEES PROVIDENT FUND BOARD [SSH]	500	275,544	8.08					
09 Aug 2022 - 09 Aug 2022	XL	MR NG MIN LIN [DIR/CEO]	505	38,321	17.595					
09 Aug 2022 - 09 Aug 2022	XL	MR NG MIN LIN [SSH]	505	38,321	17.595					
11 Aug 2022 - 11 Aug 2022	YENHER	MADAM THEOH MOOI TENG [DIR/CEO]	16	1,766	0.589					
09 Aug 2022 - 09 Aug 2022	YTL	EMPLOYEES PROVIDENT FUND BOARD [SSH]	-2,000	642,527	5.86					

Disclaimer: The Information in Insider Activity is extracted from www.shareinvestor.com/fundamental/insider trades. The information on this page is provided as a service to readers. It does not constitute financial advice and/or any investment recommendations. We assume no liability for damages resulting from or arising out of the use of such information. Whilst every effort is made to ensure accuracy, the information presented is not the official record of shareholder filings. Readers are advised to read the original filings on the Bursa Malaysia website at www.bursamalaysia.com



(i) Tutori

Mobile

Stock Market Data At Your Fingertips

Powerful browser-based market analytics platform. Access from anywhere



Multiple Selec

Trading Data •

HEINEKEN Achieves Profit Growth - Wins Sustainability & CSR Awards

eineken Malaysia Berhad expects the challenging macroeconomic environment to impact consumer purchasing power, but remains positive on its ability to respond to the volatile business environment and new market reality, driven by its EverGreen strategy to combat the pressures.



Heineken's commitment to environmental and social sustainability earned recognition from the Sustainability & CSR Malaysia Awards 2022, for the fifth year since 2017. The brewer was also recognised as Company of the Year for Environmental Sustainability & Social Initiatives, and awarded the Long-Standing Excellence in Sustainability Award

INVESTOR RELATIONS FOCUS

FRIDAY AUG 19, 2022 Inveșt |43

in recognition of its continued sustainability commitment and consistent efforts in giving back to society for many years through its various initiatives. "We have a roadmap to decarbonise our operations, including investing in renewable electricity, increasing bio-gas recovery, and exploring new innovations



that will help us reach our net zero goal," said Renuka Indrarajah, Heineken's corporate affairs & legal director.

As of June 2022, the company has reduced its carbon emissions in production by 19%, towards zero carbon emissions in production by 2030 and across its value chain by 2040. Since March 2022, Heineken transitioned to renewable electricity via the Malaysian Renewable Electricity Certificate (mREC) programme. Approximately 75% of electricity consumption at its Sungei Way brewery in Petaling Jaya will be from renewable sources in 2022. Additionally, on-site renewable electricity generation, utilising solar photovoltaic is underway with target completion of installations in Q1 2023.

Since 2017, the brewer has also achieved zero waste to landfill by recycling and upcycling 100% of its by-products and production waste, contributing to the possibility of reducing 86% of carbon emissions in production by 2025. Heineken's commitment to environmental, social and governance includes its commitment to social sustainability, providing 500 jobs directly and over 30,000 jobs indirectly in Malaysia. The company also supports the growth of the local economy, supplying its products to more than 25,000 retail partners nationwide.

INVESTOR RELATIONS FOCUS

Q2 2022 PERFORMANCE BETTER THAN PRE-PANDEMIC LEVELS

Reporting its quarterly financial results last week, the brewer's net profits in the first half of the year surpassed its 2019 pre-pandemic results by 68%, as revenue grew from better sales in an improving economy, and a continued focus on its EverGreen



strategy for sustainable growth. The company reported net profits of RM199.5 million in first half of this year, double last year's RM98.8 million of the similar period, 68% higher than pre-pandemic results, while revenue jumped 50% to RM1.3 billion, against RM897.2 million in the corresponding period of 2021. Revenue was 29% higher than its prepandemic results.

Roland Bala, the company's managing director, said the bold moves taken over the past two years has set the foundation for a stronger future, contributing to Heineken's commendable recovery, surpassing its pre-pandemic levels. "We have continued investing in our brands to drive sustainable growth whilst prioritising cost management initiatives that unlock efficiencies that can then be reinvested into our growth drivers," he explained. For the second quarter this year, Heineken reported an increase in revenue by 84% to RM644.6 million, against the RM349.4 million recorded in similar quarter last year, while net profit rose to RM86.1 million, more than three time the RM25.3 million report in 2Q 2021.

INVESTOR RELATIONS



ENGINEERS

DAYANG ENTERPRISE HOLDINGS BERHAD



The Board of Directors of Dayang Enterprise Holdings Berhad (DAYANG) is pleased to announce that its wholly-owned subsidiary company, DESB Marine Services Sdn Bhd, has been awarded a contract for the Provision of one unit Landing Craft Tank – Dayang Cempaka from Sarawak Shell Berhad/Sabah Shell Petroleum Company Limited. The value of the Contract is based on work orders issued by SHELL throughout the Contract duration and shall include any or all other work and services which is generally related to the scope of works in this contract at a fixed schedule of rates.



On behalf of the Board of Directors of HSS Engineers Berhad **(HSSEB)**, UOB Kay Hian Securities (M) Sdn Bhd wishes to announce that the Company intends to undertake-

i) Proposed bonus issue of up to 181,241,384 free warrants in HSS Engineers Berhad - Warrant(s) B on the basis of 1 Warrant B for every 3 existing ordinary shares - HEB Share(s) or Share(s) held by shareholders of the Company whose names appear in the Record of Depositors of the Company on an entitlement date, to be determined and announced later; and

ii)Proposed private placement of up to 20% of the total number of issued HEB Shares at a up to 20% discount to the 5-day volume weighted average price to third party investor(s) to be identified later, at an issue price to be determined and announced later.

INVESTOR RELATIONS





KEJURUTERAAB ASASTERA BERHAD

KEJURUTERAAN ASASTERA BERHAD

The Board of Directors of Kejuruteraan Asastera Berhad **(KAB)** wishes to announce that KAB Energy Holdings Sdn. Bhd., a

wholly-owned subsidiary of Kejuruteraan Asastera Berhad entered into a Share Sale Agreement with Unique Forging & Components Sdn. Bhd. for the purpose of acquisition of 1,000,000 Ordinary Shares in Matahari Suria Sdn. Bhd., a wholly-owned subsidiary of Unique Forging & Components Sdn. Bhd. for a total purchase consideration of approximately RM5,300,000/-.

Kejuruteraan Asastera Berhad continued to expand its Sustainable Energy Solutions segment with the latest acquisition of Matahari Suria Sdn Bhd (MSSB). Expanding the solar PV portfolio is a key growth strategy of Kejuruteraan Asastera Berhad's Sustainable Energy Solutions segment.

Disclaimer: The information in the Investor Relations page is extracted from individual companies' announcements in www.bursamalaysia.com. The information on this page is provided as a service to readers. We assume no liability for damages resulting from or arising out of the use of such information. Whilst every effort is made to ensure accuracy, the information presented has been simplified for your reading pleasure. Readers are advised to read the original and complete filings on the Bursa Malaysia website at <a href="https://www.bursamalaysia.com/market_information/announcements/company_announcements/co

INVESTOR RELATIONS

FRIDAY AUG 19, 2022 Invest | 47



TELADAN SETIA GROUP BERHAD



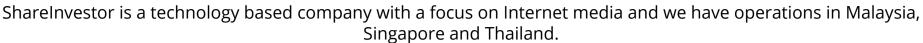
Teladan Setia Group Berhad

(TELADAN) has today announced its financial results for the period ended 30 June 2022. 2QFY22 revenue jumped 86.6% year-on-year to RM75.6 million from RM40.5 million a year ago. The quarterly bottom line reported was also Teladan Setia's highest since its listing on the ACE Market of Bursa Malaysia Securities Berhad in March 2021. The Group declared a second single-tier interim dividend of 0.6 sen per share in relation to the financial year ending 31 December 2022. The dividends will be payable on 19 September 2022. This followed its first single-tier interim dividend of 0.7 sen per share paid out on 20 April 2022. The growth was also attributed to their success in introducing new properties that are relevant to the local market and plans to launch 4 more projects.

Upcoming PO											
NAME OF COMPANY	OFFER OPENING	PERIOD CLOSING	ISSUE PRICE (Per Ordinary Share)	LISTING SOUGHT	DATE OF LISTING						
SNS NETWORK TECHNOLOGY BERHAD	27 July 2022	18 Aug 2022	RM1.15	ACE MARKET	2 Sep 2022						
AME REAL ESTATE INVESTMENT TRUST	17 Aug 2022	24 Aug 2022	RM0.25	MAIN MARKET	20 Sep 2022						

Disclaimer: The information in the Investor Relations page is extracted from individual companies' announcements in www.bursamalaysia.com. The information on this page is provided as a service to readers. We assume no liability for damages resulting from or arising out of the use of such information. Whilst every effort is made to ensure accuracy, the information presented has been simplified for your reading pleasure. Readers are advised to read the original and complete filings on the Bursa Malaysia website at https://www.bursamalaysia.com/market_information/announcements/company_announcement

CAREER WITH US



We are the market leader in providing a combination of market data, analysis and news on various platforms to traders and investors.

Our websites include <u>www.shareinvestor.com</u> and <u>www.bursastation.com</u>. More information about our products and services can be found at <u>www.shareinvestorholdings.com</u>

We're looking for Drupal Developers who will be in charge of front-end development and backend/module development. This role requires expertise in PHP, HTML, CSS, JS, and an eye for design aesthetics. The candidates should be familiar and have a passion working with content management systems.

Interested candidates are encouraged to apply with full resume, present and expected salary and a recent photograph. Please send these to <u>hr.my@shareinvestor.com</u> for processing. ShareInvestor regrets that only shortlisted candidates shall be notified.

Drupal Developers (2 vacancies)

Job Responsibilities:

- Active participation in all UI / UX decisions
- Contribute actively to the continuous development and maintenance of development projects
- Enhance Drupal development quality
- Provide solutions to issues and suggestions for improvements.
- Designing and implementing new features to the system
- Ensuring optimal performance

Required Skills:

- At least 3 years of Drupal Theming and Front-End Development experience
- Proficient in PHP, HTML5/XHTML, CSS, Javascript, jQuery, AJAX, XML, Json
- Good Diploma/Degree in Computer Science/Computer Engineering.
- Experience working with Drupal's main modules, such as CTools, Views, Rules, Webform, and so on
- Ability to create custom Drupal modules
- Strong troubleshooting skills to fix bugs

Benefits:

- Career & growth opportunities
- Interesting projects
- Medical Insurance
- Incentives

Ruby on Rails Developer (1 vacancy)

Job Responsibilities:

- Develop quality web-based software modules on schedule with a focus on Ruby and Ruby on Rails applications.
- Explore and utilize the latest web-based technologies.
- Document design specifications, logic concepts and module description.
- Maintain and enhance existing web-based applications.

Required Skills:

- Experience in web-based programming/scripting is essential. Candidate must be able to explain clearly technical aspects of his/her past experiences and projects.
- Passion for programming and desire to learn new languages like Go.
- Good Diploma/Degree in Computer Science/Computer Engineering.
- Able to work well in a team and be able to follow documentation and coding standards.
- Knowledge in any of the following would be an added advantage
 - Ruby and Ruby on Rails Framework
 - Javascript and jQuery library
 - Go
 - Perl

CAREER WITH US

Application Developer (C++/STL) (1 vacancy)

Job Responsibilities

- Deliver quality software modules on schedule.
- Document design specifications, conceptions, module description.
- Maintain and enhance existing applications.

Required Skills:

- Passion for programming and desire to learn.
- Good Diploma/Degree in Computer Science/Computer Engineering.
- Skills in C++ is essential.
- Experience with Visual Studio, networking stack and Golang would be an advantage.
- Proactive, resourceful and self-motivated with strong analytical skills.
- Good interpersonal, written and communication skills.
- Able to work with little supervision.

Graphic Designer (1 vacancy)

Job Responsibilities

- Conceptualise and create visual artwork for inhouse publications, promotional posters, web banners, social media posts, infographics, and other marketing collaterals
- Understand creative directions and objectives
- Experienced in desktop publishing
- Meticulous with housekeeping and good organisational skills to manage design assets

Required Skills

- Diploma / Degree in Advertising/Visual Communications, Graphic Design or equivalent
- Minimum 2 years of Designer experience
- Highly proficient with Adobe CC apps (Adobe InDesign, Illustrator, Photoshop, etc) and Microsoft Office software
- Proven experience in graphic design with a strong portfolio
- Video production and web design experience will be an advantage

Marketing Executive (1 vacancy)

Job Responsibilities

- Assist MarCom Manager in all marketing undertakings
- Coordinating with all relevant parties to ensure timely delivery of projects
- Manage social media assets and digital marketing campaigns
- Execution of online & on-ground events

Required Skills

- Graduate with Degree/Diploma in any Marketing disciplines.
- Minimum 1 year experience
- Excellent command of English and BM, both written and spoken.
- Familiar with digital platforms. (Google, Facebook, YouTube, LinkedIn, Instagram, WhatsApp and Telegram).

Interested candidates are encouraged to apply with full resume, present and expected salary and a recent photograph. Please send these to <u>hr.my@shareinvestor.com</u> for processing. ShareInvestor regrets that only shortlisted candidates shall be notified.