# Invest

A Weekly e-Publication by SHAREINVESTOR.com

ISSUE

146
FRIDAY
03 MARCH
2023



# AMANAHRAYA LAUNCHES SHARIAH INCOME FUND WITH RM500M TARGET FOR



04 LEADERBOARD

2023

256, 46

- 06 SHARIAH HOT STOCKS
- **07 COMPANY SPOTLIGHT**
- O8 SHARIAH MOMENTUM UP STOCKS
- 10 NON SHARIAH HOT STOCKS
- 12 UP TRENDING STOCKS

14 VALUE STOCKS

**\***6.46

16 GROWTH STOCKS

(page 21)

- 17 DIVIDEND STOCKS
- 18 BROKERS' CALL
- 19 LONG COMPANIES
- 21 MARKET SENTIMENTS

24 REGIONAL MARKETS

256, 46

- 25 FROM THE OBSERVER
- 28 INSIDER ACTIVITY
- 31 INVESTOR RELATIONS
- 35 CAREERS AT SHAREINVESTOR



Invest with Knowledge

#### **INVESTOR PLATFORMS**

**General Manager** 

Darren Chong

darren.chong@shareinvestor.com

#### **MARKET DATA SERVICES**

(marketdata.my@shareinvestor.com)

**Account Manager** 

Heidee Ahmad

heidee.ahmad@shareinvestor.com

**Admin** 

Watie Nordin

watie.nordin@shareinvestor.com

**Community Growth** 

Tan Yong Sheng

yongsheng.tan@shareinvestor.com

#### **PROCESS AUTOMATION & DATA ANALYTICS**

**Data Analyst** 

Nickson Aw

Market Data & Media Coordinator

Silas Emmanuel Joseph

#### **ADS & EVENTS SPONSORSHIP SALES**

Manager

Sharon Lee

sharon.lee@shareinvestor.com

**Senior Marketing Executive** 

**Daniel Wong** 

daniel.wong@shareinvestor.com

#### **CORPORATE**

Managing Director (Malaysia) & Publisher

**Edward Stanislaus** 

edward@shareinvestor.com

#### **INVESTOR RELATIONS**

Director

Elizabeth Tan

elizabeth.tan@shareinvestor.com

Manager

Letticia Wong

letticia.wong@shareinvestor.com

#### MARKETING COMMUNICATIONS

Marcomm Manager

Danny Ng

danny.ng@shareinvestor.com

**Marcomm Executive** 

Farah Azwani

farah.azwani@shareinvestor.com

#### **CREATIVE & DESIGN**

Manager Asst. Manager Sr. Graphic Designer **Web Developers** 

Andric See Ivy Yap **Anthony Lau** Nurul Atiqah

Aiman Jasmin Izwan Rusli

#### **IT APPS**

**Project Manager** Sr. Software Engineers Amir Yusoff Mohd. Qasem Harris Mulyadi Mark Leona

**Systems Team Lead** Sr. Systems Admin **Software Engineers** 

Lucky Phan Law Kee Chai | Lau Teck Wei Lian Kok Keong

Gary Ooi

**Technical Architect** | Katrina Delrosario

#### **FINANCE, ADMIN & HR**

Manager Sr. Accounts Executive

**Accounts Assistant** 

Shireen Goh Jessie Ho Ng Jin Yng

#### SHAREINVESTOR HOLDINGS **BOARD OF DIRECTORS**

Chairman Patrick Daniel **Group CEO** Christopher Lee **Group COO** | Lim Dau Hee **Group CFO** | Teo Siew May **Group MD** | Shanison Lin



GIVE A MAN A FISH AND YOU FEED HIM FOR A DAY; TEACH A MAN TO FISH AND YOU FEED HIM FOR A LIFETIME

#### ShareInvestor Malaysia Sdn. Bhd.

(200001023956) (526564-M) Unit No. DF2-07-03A. Level 7,

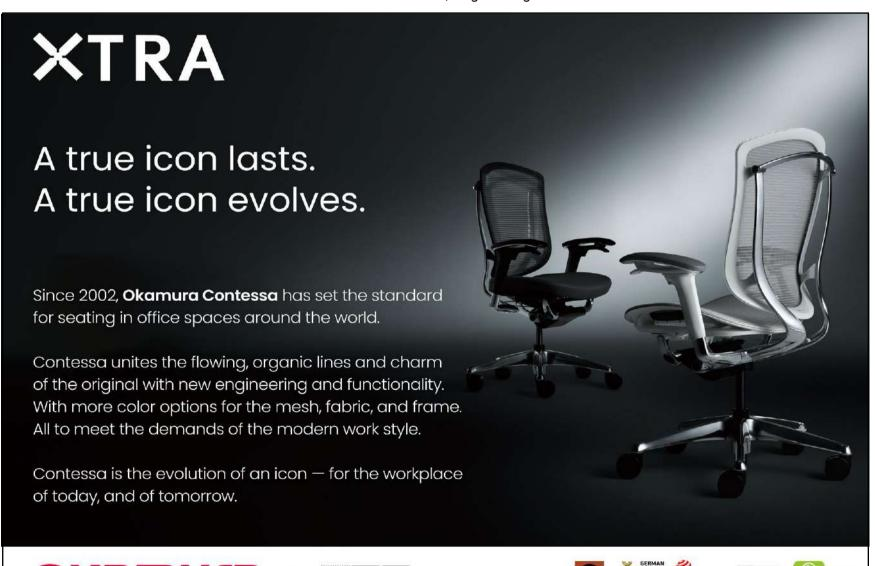
Persoft Tower, 6B Persiaran Tropicana, 47410 Petaling Jaya, Selangor Darul Ehsan.

Hotline: 603 7803 1791 Mobile : 011 6343 8939

Website: www.ShareInvestor.com.my www.ShareInvestorHoldings.com

www.Facebook.com/ShareInvestorMalaysia

**ADVERTISEMENT ENQUIRY** 





















#### FRIDAY MAR 03, 2023 Invest | 3

# PURILY TO US





#### www.shareinvestor.com - market data at your fingertips



#### ShareInvestor WebPro (www.shareinvestor.com/my) Prices > Stock Prices > Bursa > click Stocks tab

- 1. mouse over Ranking > select Top Active > all Shariah stocks are denoted with an [S] > mouse over Column Layout > select Edit Customs > select Name > select Volume > select Last Done Price > Mouse Over Column Layout > select Custom
- 2. mouse over Ranking > select Top Turnover > all Shariah stocks are denoted with an [S] > mouse over Column Layout > select Edit Customs > select Name > select Last Done Price > select Value > Mouse Over Column Layout > select Custom
- 3. mouse over Ranking > select Top Gainers (Over 5 Trading Days) > mouse over Column Layout > select Edit Customs > select Name > select Last Done Price > select 5 Days Change > select 5 Days % Change > Mouse Over Column Layout > select Custom
- 4. mouse over Ranking > select Top Losers (Over 5 Trading
- 5. mouse over Ranking > select Top % Gainers (Over 5 Trading Days)
- 6. mouse over Ranking > select Top % Losers (Over 5 Trading

#### **Shariah Top Actives** (as at Yesterday)

Name	Price (RM)	Volume
ZENTECH [S]	0.020	695,286.000
VELESTO [S]	0.200	607,979.000
TANCO [S]	0.455	505,923.000
BSLCORP [S]	0.120	492,023.000
CYPARK [S]	0.840	440,110.000
PTRB [S]	0.500	427,677.000
MYEG [S]	0.725	421,952.000
TOPGLOV [S]	0.710	351,618.000
FITTERS [S]	0.100	337,940.000
JADEM [S]	0.305	323,930.000

#### **Shariah Top Turnover** (as at Yesterday)

Name	Price (RM)	Value (RM)
TIMECOM [S]	5.640	46,761,698
PCHEM [S]	7.270	45,217,671
CYPARK [S]	0.840	38,476,411
HARTA [S]	1.430	33,077,406
MYEG [S]	0.725	30,997,723
TENAGA [S]	9.400	27,115,450
TOPGLOV [S]	0.710	24,850,953
TANCO [S]	0.455	24,330,702
GAMUDA [S]	4.160	23,561,435
PTRB [S]	0.500	22,938,186

#### **Top Gainers** (over 5 Trading days as at Yesterday)

Name	Price (RM)	Change (RM)
HEIM	28.700	+1.700
UTDPLT	16.500	+0.660
BLDPLNT	10.400	+0.490
CHINHIN	4.020	+0.490
HARISON	7.400	+0.400
NESTLE	135.500	+0.400
AMWAY	5.800	+0.390
TIMECOM	5.640	+0.390
HLBANK	20.500	+0.320
AHEALTH	3.910	+0.300

**Top % Gainers** (over 5 Trading days as at Yesterday)

Name	Price (RM)	Change (%)
FINTEC	0.010	+100.00
AT	0.015	+50.00
EDUSPEC	0.015	+50.00
SMRT	0.455	+46.77
LKL	0.270	+33.66
FOCUS	0.020	+33.33
LYC	0.305	+27.08
SANICHI	0.025	+25.00
SHH	0.750	+23.97
PELIKAN	0.645	+20.56

#### **Top Losers** (over 5 Trading days as at Yesterday)

Name	Price (RM)	Change (RM)
HEXTECH	25.420	-2.580
AJI	13.680	-1.520
PANAMY	23.120	-1.380
CARLSBG	22.440	-1.000
AEONCR	11.520	-0.980
DLADY	28.920	-0.980
PETDAG	21.100	-0.920
PMBTECH	4.190	-0.670
HAPSENG	5.950	-0.650
BKAWAN	21.100	-0.560

Top % Losers (over 5 Trading days as at Yesterday)

Top to accept (even a mading days de de receitad)					
Name	Price (RM)	Change (%)			
PHARMA	0.250	-47.37			
AGES	0.095	-38.71			
DOLPHIN	0.010	-33.33			
LAMBO	0.020	-33.33			
ZENTECH	0.020	-33.33			
MTAG	0.425	-29.75			
FAST	0.135	-28.95			
SOLUTN	0.200	-28.57			
IVORY	0.055	-26.67			
MMAG	0.015	-25.00			



# INVEST

7.30pm – 9.30pm | 8 March (WED) | 9 Tokenize Malaysia

Theme of the week:

# Babe & Finance omens Vonev

Light Refreshments **Provided** 

Market Updates 🗸 Market Discussion < Investment Strategy 🗸 Investors Networking <



Organized by






Book your seat now!



Sponsored by

T⊗kenize Xchange







#### Price & Volume Distribution Charts (as at Yesterday)

**Technical Analysis** 

DEFINITION: Shariah compliant stocks with Technical Analysis showing 5-days & 10-days Moving Average Price below Yesterday's Close over past 3 days and with Volume Spike.

CHART GUIDE: Volume Distribution Chart is a statistical interpretation of the current sentiment on each stock in graphical format. The highest bar categorized as >150k is likely to be traded by institutions or super dealers, while the lowest bar categorized as <15k usually represents retail investors. "Buy Up" refers to more buyers snatching up the lots queued at selling price. "Sell Down" refers to sellers selling their shares to the buying queue





ShareInvestor WebPro > Screener > Market Screener (FA &

#### TA)>select BURSA>add criteria

- Technical Analysis Conditions tab select (i) Moving Average Below Close (ii) Volume Spike
- Fundamental Analysis Conditions tab >select (iii) Revenue
   Prices & Other Conditions tab > select (iv) Is Shariah Compliant
- Technical Analysis Conditions tab select (v) Moving Average
- Technical Analysis Conditions tab select (vii) Moving Average

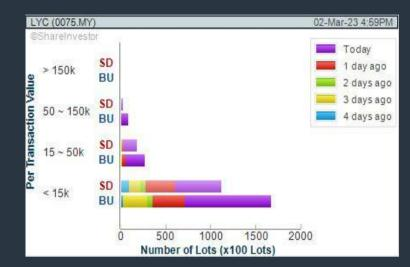
#### B. Conditions (Criteria Filters)

- 1. Moving Average Below Close select (MA) type (5) below close price for type (3) days
- 2. Volume Spike Volume type (1) greater than type (5) days average
- 3. Revenue ("000) select (more than) type (1) for the past select (1) financial year(s)
- 4. Is Shariah Compliant select Yes
- 5. Moving Average Below Close select (MA) type (10) below close price for type (3) days
- Last Done Price select (more than) type (0.3)
- 7. Moving Average Below Close select (EMA) type (5) below close price for type (3) days
- > click Save Template > Create New Template type (Shariah Hot Stocks) > click Create
- > click Save Template as > select Shariah Hot Stocks >
- > Sort By: Select (Vol) Select (Desc)
- > Mouse over stock name > Charts > click C2 Charts or Volume Distribution

#### Analysis

#### LYC HEALTHCARE BERHAD (0075) C<sup>2</sup> Chart

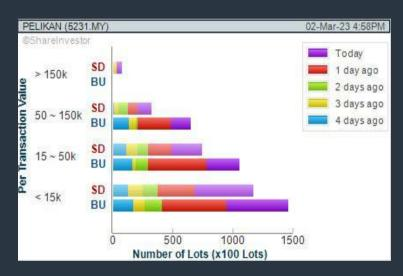




#### **PELIKAN INT. CORPORATION BERHAD (5231)** C<sup>2</sup> Chart



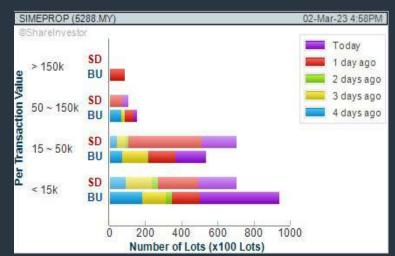




#### **SIME DARBY PROPERTY BERHAD (5288)** C<sup>2</sup> Chart







#### **COMPANY BACKGROUND**

LYC Healthcare Berhad has diversified from computing and electronic service into healthcare business. The healthcare business provides mother and childcare related services, senior living homes, family clinic and cosmetic & aesthetic services. It also acquired specialized medical service providers orthopedic, osteoporosis and chronic diseases and the nutraceutical industry.











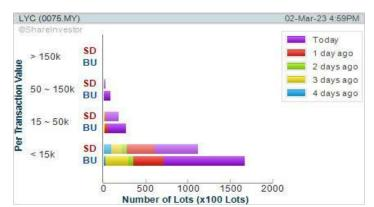


(worth RM9) Sign Up Now



#### **Key Statistics with Total Shareholder Returns**

Period		Dividend Received	Capital Appreciation	Total Shareholder Return	
	5 Days	*	+0.070		+29.75 %
hort Term Return	10 Days	*	+0.035		+12.56 %
	20 Days	*	-0.005	1	-1.61%
3 Months	4	+0.125		+69.44 %	
edium Term Return	6 Months	2	+0.125	Ġ.	+69.44 %
1 Year	2	+0.055	42	+22.00 %	
	2 Years	*	+0.035	A Comment	+12.96 %
ong Term Return	3 Years	*	+0.045		+17.31%
	5 Years	*	-0.170		-35.79 %
nnualised Return	Annualised	140			-8.48 %



Disclaimer: The information on this page is provided as a service to readers. It does not constitute financial advice and/or any investment recommendations. Past performance is not indicative of future results. We assume no liability for damages resulting from or arising out of the use of such information. It would be best if you did your own research to make your personal investment decisions wisely or consult a licenced investment advisor.

#### Invest

#### Price & Volume Distribution Charts (as at Yesterday)

**Technical Analysis** 

**DEFINITION:** Shariah compliant stocks with Technical Analysis showing Bullish Momentum and Price Uptrend. The share price closed at the highest price yesterday. The typical price was higher than the previous day's typical price.

CHART GUIDE: Volume Distribution Chart is a statistical interpretation of the current sentiment on each stock in graphical format. The highest bar categorized as >150k is likely to be traded by institutions or super dealers, while the lowest bar categorized as <15k usually represents retail investors. "Buy Up" refers to more buyers snatching up the lots queued at selling price. "Sell Down" refers to sellers selling their shares to the buying queue.

SHAREINVESTOR **WEBPR** step-by-step GUIDE ShareInvestor WebPro > Screener > Market Screener (FA & TA)>select BURSA>add criteria

#### A. Criteria

- Fundamental Analysis Conditions tab >select (i) Revenue
- Technical Analysis Conditions tab select (ii) Average Volume Prices & Other Conditions tab > select (iii) Last Done Price
- Prices & Other Conditions tab > select (iv) Is Shariah Compliant
- Technical Analysis Conditions tab select (v) RSI Overbought
- Technical Analysis Conditions tab select (vi) Moving Average
- · Technical Analysis Conditions tab select (vii) CCI Overbought
- **B. Conditions (Criteria Filters)**
- 1. Revenue ("000) select (more than) type (1) for the past select (1) financial year(s)
- 2. Average Volume type (1) days average volume greater than type
- 3. Last Done Price select (more than) type (0.3)
- 4. Is Shariah Compliant select Yes 5. RSI Overbought select RSI 1 above 99 for 1 days
- 6. Moving Average Below Close select (MA) type (10) below close
- 7. CCI Overbought select CCI (2) above (0) for (1) days
- > click Save Template > Create New Template type (Shariah Momentum Up Stocks) > click Create
- click Save Template as > select Shariah Momentum Up Stocks > click Save
- > click Screen Now (may take a few minutes)

Sort By: Select (Vol) Select (Desc)

or Volume Distribution

#### Analysis

#### **JADE MARVEL GROUP BERHAD (7043)**

#### C<sup>2</sup> Chart

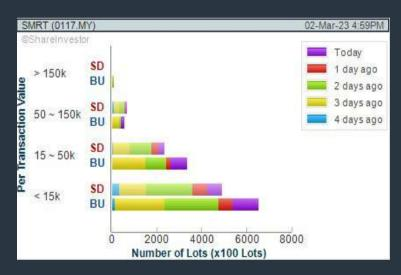




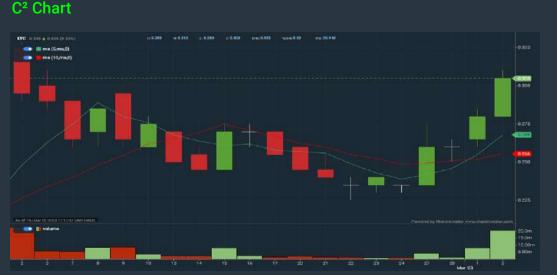
#### **SMRT HOLDINGS BERHAD (0117)** C<sup>2</sup> Chart



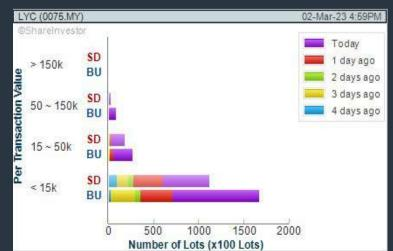




#### LYC HEALTHCARE BERHAD (0075)











#### **STOCK MARKET DATA AT YOUR FINGERTIPS**

Powerful browser-based market analytics platform. Access from anywhere

#### **Portfolio** Management

- Profit & Loss Summary
- Stock Alert
- News & Events filtering
- Customizable column layout

#### 8 Markets Data

▶ Get access to data from Bursa, NYSE, Nasdaq, HKEX, SGX, IDX, SET & ASX

#### **Fundamental Analysis** $\circ$

#### **Financial Analysis Statement**

- Profit & Loss
- Balance Sheet
- Cash Flow Statement

Net Earnings Margin

High net profit margin of at least 20% for most recent year

- More than 20 Financial Ratios
- Dividend Analysis

**Financial Analysis** 

#### **Technical Charting**

▶ C² chart (Customisable & Comprehensive)

## **Brokers'**

Call

#### **Intrinsic Value Calculator**

#### **FactSheet**

- Key Stock Information
- Ownership
- Consensus Estimates
- Annual Report
- Historical Price
- Insider Trades

#### Introducing Smiley Grid

#### Revenue Growth Decreasing revenue in last 3 years ncreasing profit in latest year (with last 2 profitable year Piotroski F Score The company has above average financial strength (Piotroski F-Score of 6-7) **Gross Profit Margin** Free Cash Flow Consistently good gross profit margin of 20%-40% for 3 years Negative free cash flow for two years or more 0 Net Earnings Margin Net profit margin is decreasing by 5% a year over the past 60 months.

- Smiley Grid makes the Factsheet fast and easy to understand.
- It is a shortcut where key financial data have now been interpreted for you, and presented in easy-to-understand, colour coded icons











Click here to start your 9 days FREE trial (Valued at RM10)





#### Price & Volume Distribution Charts (as at Yesterday)

**Technical Analysis** 

**DEFINITION:** Stocks with Technical Analysis showing 5-days & 10-days Moving Average Price below Close over past 1 days and with Volume Spike

CHART GUIDE: Volume Distribution Chart is a statistical interpretation of the current sentiment on each stock in graphical format. The highest bar categorized as >150k is likely to be traded by institutions or super dealers, while the lowest bar categorized as <15k usually represents retail investors. "Buy Up" refers to more buyers snatching up the lots queued at selling price. "Sell Down" refers to sellers selling their shares to the buying queue.



ShareInvestor WebPro > Screener > Market Screener (FA & TA) > select BURSA > add criteria

- > click Add Criteria
- Technical Analysis Conditions tab select (i) Moving Average Below Close (ii) Volume Spike
- · Fundamental Ánalysis Conditions tab >select (iii) Revenue Prices & Other Conditions tab > select (iv) Is Shariah Compliant
- Technical Analysis Conditions tab select (v) Moving Average Relow Close
- · Prices & Other Conditions tab > select (vi) Last Done Price
- · Technical Analysis Conditions tab select (vii) Moving Average

#### B. Conditions (Criteria Filters)

- . Moving Average Below Close select (MA) type (5) below close price for type (3) days
- 2. Volume Spike Volume type (1) greater than type (5) days average
- 3. Revenue ("000) select (more than) type (1) for the past select (1) financial year(s)
- 4. Is Shariah Compliant select NO
- 5. Moving Average Below Close select (MA) type (10) below close
- 6. Last Done Price select (more than) type (0.3)
  7. Moving Average Below Close select (EMA) type (5) below close
- > click Save Template > Create New Template type (Non-Shariah Hot Stocks) > click Create
- click Save Template as > select Non-Shariah Hot Stocks > click Save
- Sort By: Select (Vol.) Select (Desc.)

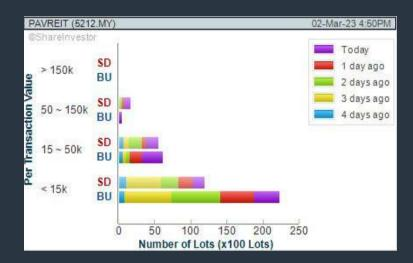
Mouse over stock name > Charts > click C2 Charts tab

#### **PAVILION REAL ESTATE INV TRUST (5212)**

#### C<sup>2</sup> Chart



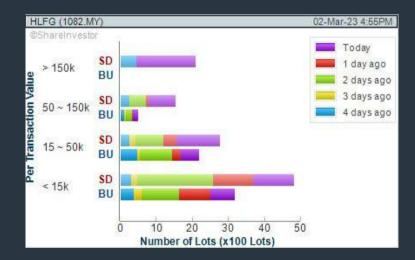
#### Analysis



#### **HONG LEONG FINANCIAL GROUP BERHAD (1082)** C<sup>2</sup> Chart

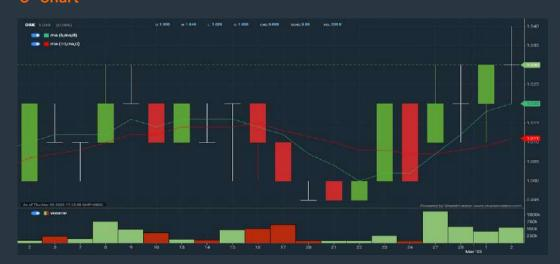




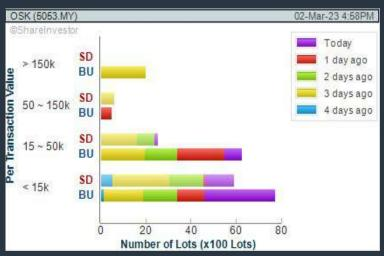


#### **OSK HOLDINGS BERHAD (5053)**

#### C<sup>2</sup> Chart







#### MAKE BETTER TRADING STRATEGIES

#### SHAREINVESTOR

STATION



#### **8 Markets Data**

▶ Get access to data from Bursa, NYSE, Nasdag, HKEX, SGX, IDX, SET & ASX

#### **Intraday Data**

- Market Depth
- ▶ Trade Summary Matrix & Chart
- Times & Sales
- Intraday Market Ticker

#### Market Screener

- ▶ 96 criteria ranging from FA, TA, Consensus Estimate
- Real-time Data

#### **Dynamic Chart**

- ▶ Candlestick Pattern Recognition
- ▶ 111 Indicators

0

- ▶ 39 Drawing Tools
- ▶ Performance Comparison Chart

#### **Power Frame**

Combining few Dynamic Charts together with intraday information in one frame

#### **Technical Analysis**

0

**Fundamental Analysis** 

#### 0 Financial Analysis Statement

- Profit & Loss
- Balance Sheet
- Cash Flow Statement
- More than 20 Financial Ratios
- Dividend Analysis

Start your 18 days FREE trial now (Valued at RM82)



#### **FactSheet**

- Key Stock Information
- Ownership
- Consensus Estimates
- Annual Report
- Historical Price
- Insider Trades





#### Price & Volume Distribution Charts (Over 5 trading days as at Yesterday)

**Technical Analysis** 

**DEFINITION:** Stocks with Technical Analysis showing Bullish Momentum and Price Uptrend

CHART GUIDE: Volume Distribution Chart is a statistical interpretation of the current sentiment on each stock in graphical format. The highest bar categorized as >150k is likely to be traded by institutions or super dealers, while the lowest bar categorized as <15k usually represents retail investors. "Buy Up" refers to more buyers snatching up the lots queued at selling price. "Sell Down" refers to sellers selling their shares to the buying queue.

SHAREINVESTOR **WEBPR** step-by-step

ShareInvestor WebPro > Screener > Market Screener (FA & TA) > select BURSA > add criteria

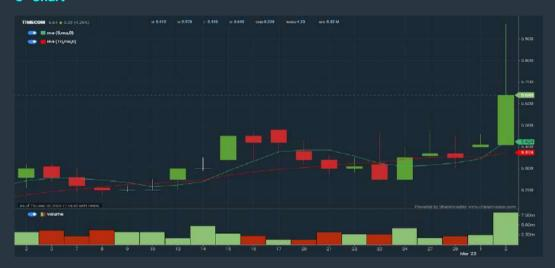
- > click Add Criteria
- · Fundamental Analysis Conditions tab >select (i) Revenue
- Technical Analysis Conditions tab select (ii) Moving Average
- Technical Analysis Conditions tab select (iii) Average Volume
- Prices & Other Conditions tab > select (iv) Last Done Price Technical Analysis Conditions tab select (v) Moving Average
- Technical Analysis Conditions tab select (v) Moving Average

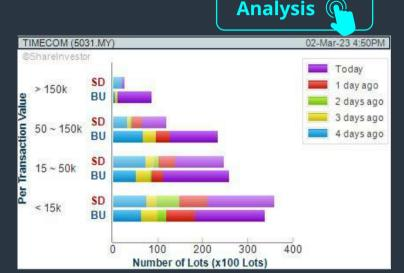
#### **B.** Conditions

- 1. Revenue select (more than) type (1) for the past select (1) financial
- 2. Moving Average Below Close select (MA) type (20) below close price for type (1) days
- 3. Average Volume type (5) days average volume type (10000) lots
- 4. Last Done Price select (more than) type (0.3)
- 5. Moving Average Below Close select (MA) type (10) below close
- 6. Moving Average Bullish Crossover select (MA) type (5) crossed above select (MA) type (10)
- > click Save Template > Create New Template type (Non-Shariah Up-Trending Stocks) > click Create Click Save Template As > select Non-Shariah Up Trending
- > click Screen Now (may take a few minutes) Sort By: Select (Vol) Select (Desc)
- Mouse over stock name > Charts > click C2 Charts tab

#### **TIME DOTCOM BERHAD (5031)**

C<sup>2</sup> Chart

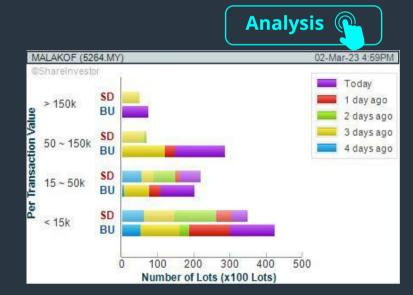




#### **MALAKOFF CORPORATION BERHAD (5264)**

C<sup>2</sup> Chart

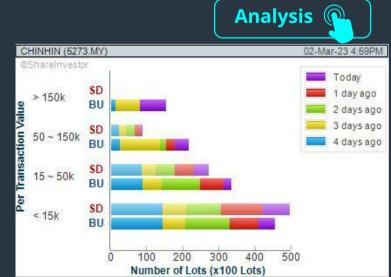




#### **CHIN HIN GROUP BERHAD (5273)**

C<sup>2</sup> Chart







poltronafrau.com











#### Price & Total Shareholder Return (as at Yesterday)

Fundamental Analysis

**DEFINITION:** Share price of a company trading at a lower price as compared to its fundamentals (FA) such as financial performance and dividend, allowing it to be attractive to value investors.

**CHART GUIDE**: Total Shareholder Return (TSR) combines share price appreciation and dividend distributions paid to show the total return to the shareholder expressed as a percentage.

### SHAREINVESTOR WEBPR Step-by-step GUIDE

ShareInvestor WebPro > Screener > Market Screener (FA & TA) >

select BURSA > add criteria

- > click Add Criteria
- Fundamental Analysis Conditions tab (i) Price Earnings Ratio
   Fundamental Analysis Conditions tab (ii) CAOB of Nat 5 and 1 a
- Fundamental Analysis Conditions tab >select (ii) CAGR of Net Earninge
- Fundamental Analysis Conditions tab >select (iii) Net Debt To Equity
   Fundamental Analysis Conditions tab >select (iv) Return On Equity

#### B. Conditions

- 1. Price Earnings Ratio select (less than) type (15) times now 2. CAGR of Net Earnings select (more than) type (10) % for the
- past type (3) financial year(s)
  3. Net Debt To Equity select (less than) type (1) for the past
- select (1) financial year(s)
- 4. Return On Equity (ROE) select (more than) type (10) % for the past select (1) financial year(s)
- > click Save Template > Create New Template type (Value Stock) > click Create
- > click Save Template as > select Value Companies > click Save
- > click Screen Now (may take a few minutes)
- Sort by: Select (PE Ratio) Select (Ascending)
- > Mouse over stock name > Factsheet > looking for Total Shareholder Return
- > Mouse over stock name > Charts > click C2 Charts tab.

#### **LION POSIM BERHAD (8486)**

#### C<sup>2</sup> Chart



#### Analysis 🖺

LIONPSIM (84	186.MY)					
Period		Dividend Capital Received Appreciation		Total Shareholder Return		
	5 Days	9	+0.020		+4,17 %	
Short Term Return	10 Days	*	+0.005	1	+1.01 %	
	20 Days	9	+0.010	F	+2.04 %	
	3 Months	8	+0.015		+3.09 %	
Medium Term Return	6 Months	9	+0.010	Y	+2.04%	
	1 Year	¥	-0.020		-3.05 %	
	2 Years	2	-0.170		-25.37 %	
Long Term Return	3 Years	12	+0.150		+42.86 %	
	5 Years	¥	-0.195		-28.06 %	
Annualised Return	Annualised	2	Œ	-	-6.37 %	

#### **TECK GUAN PERDANA BERHAD (7439)**

#### C<sup>2</sup> Chart





TECGUAN (7439.MY) Period		Dividend Capital Received Appreciation		Total Shareholder Return	
	5 Days	19	+0.070		+3,90 %
Short Term Return	10 Days	*	+0.010	ľ	+0.54 %
	20 Days	*	-0.010		-0.54 %
	3 Months		+0.530		+40.15 %
Medium Term Return	6 Months	(*)	+0.640		+52.49 %
	1 Year	0.030	+0.360		+26.17 %
	2 Years	0.030	+0.550		+44.62 %
Long Term Return	3 Years	0.030	+0.730		+67.86 %
	5 Years	0.030	+0.650		+56.67 %
Annualised Return	Annualised	*	28	•	+9.39 %

#### **TOMEI CONSOLIDATED BERHAD (7230)**

#### C<sup>2</sup> Chart





ГОМЕІ (7230.	MY)					
Period		Dividend Received	Capital Appreciation	Total Shareholder Return		
	5 Days	*	+0 (00)	1	+2.88 %	
Short Term Return	10 Days		+0.030	ı	+2.88 %	
	20 Days	*	e.		\$0	
	3 Months		+0.115		+12.04 9	
Medium Term Return	6 Months		+0.060	1	+5.94 %	
	1 Year	0.030	4.010	I	+1.85 %	
	2 Years	0.050	+0.235		+34.13 9	
Long Term Return	3 Years	0.050	+0.600		+138,30	
	5 Years	0.070	+0.410		+12.73*	
Annualised Return	Annualised				+11.55 9	





#### Stock Scanning

- →Technical Analysis (TA) Market Scanner
- →Fundamental Analysis (FA) Market Scanner



#### Monitoring

- **→**Portfolio
- **Stock Alerts**
- →Price Spread Calculator

# Scan. Chart. Analyse.

#### **Market Data**

- **→**Equities
- **→**Derivatives



- **→Intraday Charts**
- **→Interactive Charts**
- **→**Historical Charts
- →Volume Distribution Charts





#### **Price Movements**

- **→**Streaming Prices
- →Time & Sales
- **→**Trade Summary Matrix
- **→Quote Movements**
- →5 Levels Market Depth
- → Historical Price Download



#### **Fundamentals**

- **→** Factsheets
- **→** Financials
- Insider Trades



Brought to you as a collaborative effort by ShareInvestor and Bursa Malaysia, **BursaStation Professional** is designed with you, the user, in mind, as a user-friendly yet full of powerful features that will appeal to investors/traders who need instant access to fundamental, technical, and trading data, anytime, anywhere. **BursaStation Professional** is a state-of-the-art Stock Market Tracker with Charting Software that places in your hands the power to make better investment decisions.

CLICK HERE TO START YOUR 14-DAYS FREE TRIAL



#### Price & Total Shareholder Return (as at Yesterday)

**Fundamental Analysis** 

**DEFINITION:** Company revenue is growing and making good quality of earnings with positive Free Cash Flow.

CHART GUIDE: Total Shareholder Return (TSR) combines share price appreciation and distributions paid to show the total return to the shareholder expressed as a percentage.



ShareInvestor WebPro > Screener > Market Screener (FA & TA) > select BURSA > add criteria

- A.Criteria
- 1.Fundamental Analysis Conditions tab >select (i) Free Cash Flow, (ii) Revenue Growth, (iii) Gross Profit (Earnings) Margin, (iv) Quality of Earnings, (v) Total Shareholder Returns,
- > click Add Criteria
- 2. Fundamental Analysis Conditions tab > select (vi) Total Shareholder Returns
- > click Add Criteria

#### **B. Conditions (Criteria Filters)**

- 1.Free Cash Flow select (more than) type (1) for the past select (1) financial year(s)
- 2. Revenue Growth select (more than) type (1) for the past select (1) financial year(s)
- 3.Gross Profit (Earnings) Margin select (more than) type (30) % for the past select (1) financial year(s)
- 4.Quality of Earnings select (more than) type (1) for the past select (1) financial year(s) 5.Total Shareholder Return - – select (more than) type (5) % for the
- past select (3) financial year(s) 6.Total Shareholder Return – select (more than) type (5) % for the past select (5) financial year(s)
- > click Save Template > Create New Template type (Growth Companies) > click Create
- > click Save Template as > select Growth Companies > click Save
- > click Screen Now (may take a few minutes)
- > Sort By: Select (Revenue Growth) Select (Desc)
- > Mouse over stock name > Factsheet > looking for **Total Shareholder Return**

#### **HIBISCUS PETROLEUM BERHAD (5199)**





HIBISCS (5199	.MY)					
Period		Dividend Capital Received Appreciation		Total Shareholder Return		
	5 Days	4	+0.030		+2.83 %	
Short Term Return	10 Days	15.	-0.010	I.	-0.91 %	
	20 Days	15	-0.050		4.39 %	
	3 Months	0.010	-0 020	i i	-0.90 %	
Medium Term Return	6 Months	0.010	+0.030	1	+3.77 %	
	1 Year	0.020	-0.130	-	-9.02 %	
	2 Years	0.035	+0.440	ALC: NO.	+73.08 %	
Long Term Return	3 Years	0.035	+0.345		+51.01 %	
	5 Years	0.035	+0.185	-	+24.31 %	
Annualised Return	Annualised	9	4		+4.45%	

#### **CLASSIC SCENIC BERHAD (7202)**







CSCENIC (720)	2.MY)					
		Dividend Received	Capital Appreciation	Total Shareholder Return		
	5 Days	84	-0 140		-12.28 %	
Short Term Return	10 Days	i e	-0.000		-7.41%	
	20 Days	æ	-0 100	-	43.79 %	
	3 Months	09	-0240		-19.35 %	
Medium Term Return	6 Months	8	-0.010		-0.99 %	
	1 Year	ė.	+0.320	4	+47.06 %	
	2 Years	25	+0.230	-	+29.87 %	
Long Term Return	3 Years	0.050	+0.550		+133.33 %	
	5 Years	0.190	+0.210		+50.63 %	
Annualised Return	Annualised	92	140	•	+8.54 %	

#### **AYER HOLDINGS BERHAD (2305)**





Period		Dividend Capital Received Appreciation		Total Shareholder Return	
	5 Days	Si .	-0.050		-0.75%
Short Term Return	10 Days	(4)	-0.050		4.75%
	20 Days		+0.050	1	+0.76 %
Medium Term Return	3 Months		+0.450		+7.32 %
	6 Months	*	+0.450		+7.32%
	1 Year	0.100	+6.050		+16.52 %
	2 Years	0.141	+0.750		+15.23 %
Long Term Return	3 Years	0.186	+0.760		+16.20 %
	5 Years	0.286	+4.100		+5.94 %
Annualised Return	Annualised	·	14		+1.16 %



#### Price & Total Shareholder Return (as at Yesterday)

**Fundamental Analysis** 

**DEFINITION:** Company is paying out dividend with low or moderate leverage.

CHART GUIDE: Total Shareholder Return (TSR) combines share price appreciation and distributions paid to show the total return to the shareholder expressed as a percentage.





ShareInvestor WebPro > Screener > Market Screener (FA & TA) > select BURSA > add criteria

#### A. Criteria

- > click Add Criteria
- Fundamental Analysis Conditions tab >select (i) Dividend Yield • Fundamental Analysis Conditions tab >select (ii) Dividend Payout
- (Historical) • Fundamental Analysis Conditions tab >select (iii) Total Debt To
- Equity
- Fundamental Analysis Conditions tab >select (iv) Total Shareholder Returns
- Fundamental Analysis Conditions tab >select (v) Total Shareholder Returns
- Fundamental Analysis Conditions tab / >select (vi) CAGR of Dividend Per Share
- Fundamental Analysis Conditions tab >select (vii) CAGR of Dividend Per Share

#### **B. Conditions (Criteria Filters)**

- 1. Dividend Yield select (more than) type (1) % for the past select (1)
- 2. Dividend Payout (Historical) select (between) type (0.5) to type (1) times for the past select (1) financial year(s)
- 3. Total Debt to Equity select (less than) type (1) for the past select
- 4. Total Shareholder Return - select (more than) type (5) % for the past select (3) financial year(s)
- 5. Total Shareholder Return - select (more than) type (5) % for the past select (5) financial year(s)
- (30) % for the past select (5) financial year(s)
  7. CAGR of Dividend Per Share - select (more than)
- type (1) % for the past select (5) financial year(s)
- > click Save Template > Create New Template type (Dividend Companies) > click Create
- > click Save Template as > select Dividend Companies >
- > click Screen Now (may take a few minutes)
- > Sort By: Select (Dividend Yield) Select (Desc)
- > Mouse over stock name > Factsheet > looking for Total Shareholder Return

#### **Analysis**

#### **UNITED PLANTATIONS BERHAD (2089)**

#### C<sup>2</sup> Chart



UTDPLT (2089	.MY)				
Period		Dividend Capital Received Appreciation		Total Shareholder Return	
	5 Days	(4	+0.660	1	+4.17 %
Short Term Return	10 Days	15	+0.640	· i	+4.64 %
	20 Days	6	+1.000	•	+6.45 %
	3 Months	152	+1960	_	+13.48 %
Medium Term Return	6 Months	0.400	+1700	_	+14.19 %
	1 Year	1.250	+1.483	_	+18.20 %
	2 Years	2.200	+2948		+37.00 %
Long Term Return	3 Years	3.450	+4596		+66.33 %
	5 Years	6.350	+4.434		+89.38 %
Annualised Return	Annualised	2	(a)		+13.62 %

#### **JAYCORP BERHAD (7152)**

#### C<sup>2</sup> Chart



#### **Analysis**

JAYCORP (7152.MY)					
Period		Dividend Capital Received Appreciation		Total Shareholder Return	
	5 Days	12	-0.010	i i	-1.40 %
Short Term Return	10 Days	152	-0.020	11	-2.76 %
	20 Days	6	-0.015	110	-2.08 %
	3 Months	0.040	-0 030	ı	+1.36 %
Medium Term Return	6 Months	0.040	+0.025		+9.56 %
	1 Year	0.060	-0 020		+5.52 %
	2 Years	0.165	-0 135	1	+3.57 %
Long Term Return	3 Years	0.265	+0.207		+94.78 %
	5 Years	0.415	+0.105		+86.67 %
Annualised Return	Annualised	D#	· ·		+13.30 %

#### **KENANGA INVESTMENT BANK BERHAD (6483)**

#### C<sup>2</sup> Chart





ENANGA (64	83.MY)				
Period		Dividend Capital Received Appreciation		Total Shareholder Return	
	5 Days	74	1		¥
Short Term Return	10 Days	12	-0.006		0.52 %
	20 Days	19	+0.005		+0,53 %
Nedium Term Return	3 Months	19	+0.600		+9.20 %
	6 Months	- 14	+0.055	1	+6.15 %
	1 Year	0.105	-0.330	•	-17.58 %
	2 Years	0.193	+0 630	-	-35.79 %
Long Term Return	3 Years	0.226	+0.525		+176,71 5
	5 Years	0.267	+0.375		+111.859
Annualised Return	Annualised				+16.185

#### **BROKERS' CALL**



Week: 24 February 2023 – 02 March 2	023	More Bro	okers' Call
AMINVESTMENT BANK See More	Call	Target Price	Release Date
Tenaga Nasional Berhad (5347)	BUY	RM11.80	01 Mar 2023
Yinson Holdings Berhad (7393)	BUY	RM3.99	01 Mar 2023
APEX See More	Call	Target Price	Release Date
Padini Holdings Berhad (7052)	BUY	RM4.430	27 Feb 2023
Swift Haulage Berhad (5303)	BUY	RM0.78	28 Feb 2023
BIMB SECURITIES SDN BHD See More	Call	Target Price	Release Date
Telekom Malaysia Berhad (4863)	BUY	RM7.58	01 Mar 2023
IHH Healthcare Berhad (5225)	BUY	RM7.18	02 Mar 2023
Velesto Energy Berhad (5243)	BUY	RM0.30	02 Mar 2023
CGS CIMB See More	Call	Target Price	Release Date
Malayan Banking Berhad (1155)	ADD	RM10.30	27 Feb 2023
Genetec Technology Berhad (0104)	ADD	RM4.20	28 Feb 2023
KENANGA See More	Call	Target Price	Release Date
Alliance Bank Malaysia Berhad (2488)	OUTPERFORM	RM4.40	01 Mar 2023
IHH Healthcare Berhad (5225)	OUTPERFORM	RM7.00	02 Mar 2023
KPJ Healthcare Berhad (5878)	OUTPERFORM	RM1.50	02 Mar 2023
MALACCA SECURITIES SDN BHD See More	Call	Target Price	Release Date
OM Holdings Limited (5298)	BUY	RM2.86	28 Feb 2023
Optimax Holdings Berhad (0222)	BUY	RM1.15	01 Mar 2023
MIDF See More	Call	Target Price	Release Date
Alliance Bank Malaysia Berhad (2488)	BUY	RM4.26	01 Mar 2023
Datasonic Group Berhad (5216)	BUY	RM0.56	02 Mar 2023
UOB KAYHIAN See More	Call	Target Price	Release Date
CCK Consolidated Holdings Berhad (7035)	BUY	RM0.94	28 Feb 2023
IHH Healthcare Berhad (5225)	BUY	RM6.80	01 Mar 2023

#### **LONG COMPANIES**

FRIDAY MAR 03 2023

**DEFINITION:** Top 9 stocks with Technical Analysis plus Pattern Matching by 60 pre-defined indicators by the system showing a higher probability of bullish sentiment on the share price.



ShareInvestor WebPro > Screener > Predefined TA Screens > select market BURSA > Most Long Signals > click Scan Results or mouse over each company



#### PELIKAN INT.CORPORATION BERHAD (5231.MY)

#### PELIKAN

Price updated at 02 Mar 2023 16:58

Last: <b>0.645</b>	Change: <b>+0.005</b>	Volume: <b>193,564</b>
Last: <b>0.043</b>	Change (%): +0.78	Range: <b>0.620 - 0.670</b>

TA Scanner Results based on historical data up to 02 Mar 2023

Condition	Signal	Explanation
Accumulation Distribution: Bullish Accumulation Distribution	Long	Accumulation distribution increasing for the last 7 days
Bollinger Band: High Above Upper Bollinger Band	Neutral	<ol> <li>High above upper bollinger band(14,2).</li> <li>Average volume(5) is above 100,000.</li> </ol>
CCI: Bearish CCI Overbought And Reversing	Short	1. CCI(26) above 100 and CCI(26) 1 day ago increasing for the last 3 days. 2. CCI(26) below CCI(26) 1 day ago
Donchian Channels: High Above Upper Donchian Channels	Long	High crossed above the upper Donchian Channel(14,4)
MA: Short Term Bullish Moving Average Crossover	Long	MA(10) crossed above MA(15) within the last 1 day.
MACD: Bullish MACD Crossover	Long	1. MACD(12,26) diff line crossed above the MACD(12,26) signal line. 2. MACD Histogram(12,26) is above 0.
Price: New 52 Week High	Long	<ol> <li>Stock reach a new 52 week high.</li> <li>Average volume(30) is above 50000.</li> </ol>
Volume: 10 Days large value Buy Up trade	Long	1. 150K value Buy Up greater than Sell Down by 20% for 10 days. 2. 50K-100K value Buy Up greater than Sell Down by 20% for 10 days. 3. Average volume(10) is above 1000000



#### PRG HOLDINGS BERHAD (7168.MY)

#### **PRG**

Price updated at 02 Mar 2023 16:58

Last: <b>0.215</b>	Change: <b>-0.005</b>	Volume: <b>121,937</b>
Last: <b>U.213</b>	Change (%): -2.27	Range: <b>0.210 - 0.225</b>

TA Scanner Results based on historical data up to 02 Mar 2023

Condition	Signal	Explanation
Bollinger Band: Bullish Long Term Volatility Breakout and Trending	Long	<ol> <li>Close price above upper bollinger band(33,1).</li> <li>Volume above average volume(50).</li> <li>Average volume(50) is above 300,000.</li> </ol>
Bollinger Band: Bullish Short Term Volatility Breakout and Trending	Long	<ol> <li>Close price above upper bollinger band(33,1).</li> <li>Volume above average volume(10).</li> <li>Average volume(10) is above 300,000.</li> </ol>
Bollinger Band: High Above Upper Bollinger Band	Neutral	1. High above upper bollinger band(14,2). 2. Average volume(5) is above 100,000.
Donchian Channels: High Above Upper Donchian Channels	Long	High crossed above the upper Donchian Channel(14,4)
MACD: Bullish MACD Crossover	Long	1. MACD(12,26) diff line crossed above the MACD(12,26) signal line. 2. MACD Histogram(12,26) is above 0.
Price: New 52 Week High	Long	<ol> <li>Stock reach a new 52 week high.</li> <li>Average volume(30) is above 50000.</li> </ol>
Volume: Volume Spike	Long	<ol> <li>Volume is more than 500% above average volume(10).</li> <li>Volume above 200000.</li> <li>Close price above 0.10</li> </ol>

**Disclaimer:** The information on this page is provided as a service to readers. It does not constitute financial advice and/or any investment recommendations. Past performance is not indicative of future results. We assume no liability for damages resulting from or arising out of the use of such information. It would be best if you did your own research to make your personal investment decisions wisely or consult a licenced investment advisor.

#### EVD BERHAD (0174.MY)

#### **EVD**

Price updated at 02 Mar 2023 16:43

Last: <b>0.195</b>	Change: -0.015	Volume: <b>10,944</b>
Last: U. 193	Change (%): -7.14	Range: <b>0.190 - 0.210</b>

TA Scanner Results based on historical data up to 02 Mar 2023

Condition	Signal	Explanation
Bollinger Band: Bullish Short Term Volatility Breakout and Trending	Long	1. Close price above upper bollinger band(33,1). 2. Volume above average volume(10). 3. Average volume(10) is above 300,000.
Bollinger Band: High Above Upper Bollinger Band	Neutral	<ol> <li>High above upper bollinger band(14,2).</li> <li>Average volume(5) is above 100,000.</li> </ol>
CCI: Bearish CCI Overbought And Reversing	Short	1. CCI(26) above 100 and CCI(26) 1 day ago increasing for the last 3 days. 2. CCI(26) below CCI(26) 1 day ago
DM: Bullish Directional Movement	Long	-DI(14) crossed below +DI(14)
Donchian Channels: High Above Upper Donchian Channels	Long	High crossed above the upper Donchian Channel(14,4)
RSI: Short Term RSI 50 Bullish Crossover	Long	1. RSI(20) crossed above 50 within the last 1 day and RSI(20) 1 day ago below 50 for the last 5 days. 2. Volume above average volume(125). 3. Average volume(5) is above 100,000.
Volume: Volume Spike	Long	<ol> <li>Volume is more than 500% above average volume(10).</li> <li>Volume above 200000.</li> <li>Close price above 0.10</li> </ol>



#### NEXTGREEN GLOBAL BERHAD (7241.MY)

#### **NGGB**

Price updated at 02 Mar 2023 16:54

Last: <b>1.120</b>	Change: -0.020	Volume: <b>8,808</b>
1 201.		Range: <b>1.100 - 1.140</b>

TA Scanner Results based on historical data up to 02 Mar 2023

TA Scanner Results based on historical data up to 02 Mar 2023		
Condition	Signal	Explanation
Candlestick: Bullish Engulfing	Long	Bullish: Engulfing
Donchian Channels: High Above Upper Donchian Channels	Long	High crossed above the upper Donchian Channel(14,4)
Volume: 10 Days large value Buy Up trade	Long	1. 150K value Buy Up greater than Sell Down by 20% for 10 days. 2. 50K-100K value Buy Up greater than Sell Down by 20% for 10 days. 3. Average volume(10) is above 1000000
Volume: 5 Days large value Buy Up trade	Long	1. 150K value Buy Up greater than Sell Down by 20% for 5 days. 2. 50K-100K value Buy Up greater than Sell Down by 20% for 5 days. 3. Average volume(10) is above 1000000
Volume: Consecutive Days Of Increasing Average Volume	Long	1. Average Volume(20) has been increasing over the last 2 weeks. 2. Average volume(20) is above 100000
Williams %R: Bearish Williams %R	Short	1. Williams %R(26) between 0 and -20. 2. Average volume(5) is above 100,000.





#### SIME DARBY PROPERTY BERHAD (5288.MY)

#### **SIMEPROP**

Price updated at 02 Mar 2023 16:59

Last: <b>0.510</b>	Change: <b>+0.020</b>	Volume: <b>110,849</b>
Last: U.5 IU	Change (%): <b>+4.08</b>	Range: <b>0.490 - 0.520</b>

TA Scanner Results based on historical data up to 02 Mar 2023

Condition	Signal	Explanation
Bollinger Band: Bullish Long Term Volatility Breakout and Trending	Long	<ol> <li>Close price above upper bollinger band(33,1).</li> <li>Volume above average volume(50).</li> <li>Average volume(50) is above 300,000.</li> </ol>
Bollinger Band: Bullish Short Term Volatility Breakout and Trending	Long	<ol> <li>Close price above upper bollinger band(33,1).</li> <li>Volume above average volume(10).</li> <li>Average volume(10) is above 300,000.</li> </ol>
Candlestick: Bullish Harami	Long	Bullish: Harami
Volume: 10 Days large value Buy Up trade	Long	1. 150K value Buy Up greater than Sell Down by 20% for 10 days. 2. 50K-100K value Buy Up greater than Sell Down by 20% for 10 days. 3. Average volume(10) is above 1000000
Volume: 5 Days large value Buy Up trade	Long	1. 150K value Buy Up greater than Sell Down by 20% for 5 days. 2. 50K-100K value Buy Up greater than Sell Down by 20% for 5 days. 3. Average volume(10) is above 1000000



#### CENSOF HOLDINGS BERHAD (5195.MY)

#### **CENSOF**

Price updated at 02 Mar 2023 16:59

Last: <b>0.260</b>	Change: <b>+0.005</b>	Volume: <b>7,843</b>
Last: <b>0.200</b>	Change (%): +1.96	Range: <b>0.250 - 0.265</b>

TA Scanner Results based on historical data up to 02 Mar 2023

Condition	Signal	Explanation
Bollinger Band: Bullish Lower Bollinger Band Support	Long	<ol> <li>Low 1 day ago below lower bollinger band(20,2).</li> <li>Close above close 1 day ago.</li> <li>Average volume(5) is above 100,000.</li> </ol>
Bollinger Band: Low Below Lower Bollinger Band	Neutral	<ol> <li>Low below lower bollinger band(14,2).</li> <li>Average volume(5) is above 100,000.</li> </ol>
CCI: Bullish CCI Oversold And Reversing	Long	1. CCI(26) below -100 and CCI(26) 1 day ago decreasing for the last 3 days. 2. CCI(26) above CCI(26) 1 day ago
Candlestick: Bullish Harami	Long	Bullish: Harami
Volume: Consecutive Days Of Increasing Average Volume	Long	<ol> <li>Average Volume(20) has been increasing over the last 2 weeks.</li> <li>Average volume(20) is above 100000</li> </ol>
Williams %R: Bullish Williams %R	Long	1. Williams %R(26) between -80 and -100. 2. Average volume(5) is above 100,000.



#### GOLDEN PHAROS BERHAD (5649.MY)

#### **GPHAROS**

Price updated at 02 Mar 2023 16:57

Last: <b>0.265</b>	Change: <b>+0.005</b>	Volume: <b>6,867</b>
Last: <b>0.203</b>	Change (%): +1.92	Range: <b>0.255 - 0.270</b>

TA Scanner Results based on historical data up to 02 Mar 2023

C	ondition	Signal	Explanation
Bollinger Ba Upper Bollin	nd: High Above nger Band	Neutral	<ol> <li>High above upper bollinger band(14,2).</li> <li>Average volume(5) is above 100,000.</li> </ol>
DM: Bullish Movement	Directional	Long	-DI(14) crossed below +DI(14)
Donchian Cl Above Uppe Channels	hannels: High er Donchian	Long	High crossed above the upper Donchian Channel(14,4)



#### TWL HOLDINGS BERHAD (7079.MY)

#### **TWL**

Price updated at 02 Mar 2023 16:59

Last: <b>0.050</b>	Change: -0.005	Volume: <b>179,760</b>
Last: <b>0.030</b>	Change (%): -9.09	Range: <b>0.050 - 0.055</b>

TA Scanner Results based on historical data up to 02 Mar 2023

Condition	Signal	Explanation
Bollinger Band: Bullish Long Term Volatility Breakout and Trending	Long	<ol> <li>Close price above upper bollinger band(33,1).</li> <li>Volume above average volume(50).</li> <li>Average volume(50) is above 300,000.</li> </ol>
Bollinger Band: Bullish Short Term Volatility Breakout and Trending	Long	<ol> <li>Close price above upper bollinger band(33,1).</li> <li>Volume above average volume(10).</li> <li>Average volume(10) is above 300,000.</li> </ol>
MACD: Bullish MACD Crossover	Long	1. MACD(12,26) diff line crossed above the MACD(12,26) signal line. 2. MACD Histogram(12,26) is above 0.
Parabolic SAR: Bearish Parabolic SAR Reversal	Neutral	<ol> <li>Parabolic SAR 1 day ago above close price 1 day ago for the last 5 days.</li> <li>Parabolic SAR below close price</li> </ol>
Volume: Consecutive Days Of Increasing Average Volume	Long	Average Volume(20) has been increasing over the last 2 weeks.     Average volume(20) is above 100000



#### SAMCHEM HOLDINGS BERHAD (5147.MY)

#### **SAMCHEM**

Price updated at 02 Mar 2023 16:58

Last: <b>0.570</b> Char	Change: -0.020	Volume: <b>6,344</b>
Last: U.3/U	Change (%): -3.39	Range: <b>0.570 - 0.585</b>

TA Scanner Results based on historical data up to 02 Mar 2023

Condition	Signal	Explanation
Bollinger Band: Bullish Lower Bollinger Band Support	Long	<ol> <li>Low 1 day ago below lower bollinger band(20,2).</li> <li>Close above close 1 day ago.</li> <li>Average volume(5) is above 100,000.</li> </ol>
Bollinger Band: Low Below Lower Bollinger Band	Neutral	<ol> <li>Low below lower bollinger band(14,2).</li> <li>Average volume(5) is above 100,000.</li> </ol>
Candlestick: Bullish Harami	Long	Bullish: Harami
MACD: Oversold	Long	1. MACD Histogram(12,26,9) reached a new 6 month low. 2. MACD Histogram(12,26,9) has been below 0 for the last 3 weeks.
Price: New 52 Week Low	Short	<ol> <li>Stock reach a new 52 week low.</li> <li>Average volume(30) is above 50000.</li> </ol>
Williams %R: Bullish Williams %R	Long	1. Williams %R(26) between -80 and -100. 2. Average volume(5) is above 100,000.

Disclaimer:

The information on this page is provided as a service to readers. It does not constitute financial advice and/or any investment recommendations. Past performance is not indicative of future results. We assume no liability for damages resulting from or arising out of the use of such information. It would be best if you did your own research to make your personal investment decisions wisely or consult a licenced investment advisor.

Condition	Signal	Explanation
MA: Short Term Bullish Moving Average Crossover	Long	MA(10) crossed above MA(15) within the last 1 day.
MACD: Bullish MACD Crossover	Long	1. MACD(12,26) diff line crossed above the MACD(12,26) signal line. 2. MACD Histogram(12,26) is above 0.
Parabolic SAR: Bearish Parabolic SAR Reversal	Neutral	Parabolic SAR 1 day ago above close price 1 day ago for the last 5 days.     Parabolic SAR below close price
Volume: Volume Spike	Long	<ol> <li>Volume is more than 500% above average volume(10).</li> <li>Volume above 200000.</li> <li>Close price above 0.10</li> </ol>

# AMAHRAYA LAUNCHES SHARIAH INCOME FUND WITH RM500M TARGET FOR 2023

manahRaya Investment Management Sdn Bhd (ARIM) launched its AmanahRaya Syariah Income Fund (ARSIF), with RM500 million as the target fund size at the end of this year. According to ARIM managing director Mohamad Shafik Badaruddin, the target is high, but reasonable. He said that corporate investors were interested in the ARSIF fund due to its low risk investment, as the returns are higher than fixed deposits and not locked. The investors get to enter and exit freely. The fund is suitable to invest in short-term fixed income which is very liquid.



The group which is a wholly owned subsidiary of AmanahRaya Bhd and a licensed asset management company under Capital Market and Services Act had initially launched the fund on May 5, 2022. As of Jan 31, 2023, its fund size has crossed RM200 million.

According to ARIM group managing director Ahmad Feizal Sulaiman Khan, the group has reached another milestone by launching its seventh unit trust fund and that ARSIF invests in short-term to medium-term Islamic bonds with maturities of less than five years. ARSIF targets investors that seek low to medium risk profiles with exposure in sukuk, Islamic negotiable instruments of deposit and Islamic money market instruments. The fund also aims to provide a regular stream of monthly income — either in units or cash — by investing in Islamic money market instruments and sukuk. Its sector allocations were 12% for Islamic cash and money market, while 88% will be provided for sukuk. The Fund's top holdings include Malaysian Resources Corp Bhd, Exsim Capital Resources Bhd, UEM Sunrise Bhd, WCT Holdings Bhd and Al Dzahab Assets Bhd.

#### MALAYSIA'S ECONOMY TO GROW AT MODERATE PACE **THIS YEAR - DOSM**

According to Department of Statistics Malaysia (DoSM) chief statistician Datuk Seri Dr Mohd Uzir Mahidin, the Malaysian economy is anticipated to grow at a more moderate pace this year following a strong recovery in 2022 as economies around the world continue to struggle to sustain growth. Malaysia's merchandise trade is predicted to continue growing in 2023, albeit at a slower rate. Based on the Ministry of Finance's report, total trade, exports and imports were projected to increase by 1.3 per cent, 2.2 per cent and 0.2 per cent, respectively. This projection was in line with the World Trade Organisation estimates, which expected global trade to grow marginally by 1.0 per cent in 2023

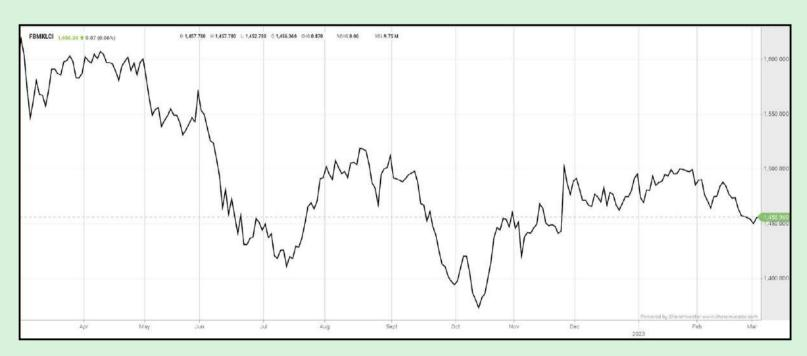
Following slower external demand and diminished low-base effect, the manufacturing sector is foreseen to enter a moderate phase in 2023.

The ongoing global uncertainty is also expected to influence economic and social activities as well as the labour market. Malaysia's Leading Index decreased by 0.6 per cent, equivalent to 0.7 point, to 110.7 points in December 2022 as compared to 111.4 points in December 2021.

Looking at global economic scenario, continuous worldwide inflation has eroded purchasing power and consumers are taking a cautious stance on spending, hence impacting economic performance. Based on the World Economic Outlook Update released by the International Monetary Fund in January 2023, the world economic growth is projected to moderate to 2.9 per cent in 2023 and improve to 3.1 per cent in 2024. Meanwhile, most economies displayed a slower Gross Domestic Product performance in the fourth quarter of 2022 compared to the third quarter of 2022.

#### **EYE ON THE MARKETS**

This week, on Thursday (2Mar), the Ringgit closed at 4.4700 against the USD from 4.4545 on Monday (27Feb). Meanwhile, the Ringgit was 3.3286 to the Sing Dollar on Thursday (2Mar). On Monday (27Feb), the FBM KLCI opened at 1456.04. As at Friday (3Mar) 10:00am, the FBM KLCI is down 0.07 points for the week at 1455.97. Over in US, the overnight Dow Jones Industrial Average closed up 341.73 points (+1.05%) to 33,003.57 whilst the NASDAQ gained 83.50 points (+0.73%) to 11,462.98.



**KLCI 1 Year Chart** 

#### **Invest** |24

#### **Over 5 trading days**



- ShareInvestor WebPro (www.shareinvestor.com/my)
- Price > Stock Prices
   Select Market: NASDAQ / NYSE / IDX / SET / HKEX / SGX (One bourse at a time)
   select Stocks Tab

- 4. select Ranking Top Gainers or Top Losers (Over 5 Trading Days)
  5. Mouse over Column Layout > select Edit Customs > select Name > select Last Done Price > select 5 Days Change > select 52 Weeks High > select 52 Weeks Low > Mouse Over Column Layout > select Custom

Top Gainers				
Name	Last Done	Change Over 5 Days	52 Weeks High	52 Weeks Low
BOOKING HOLDINGS INC	2,577.830	+151.340	2,548.890	1,616.850
MERCADOLIBRE INC	1,218.520	+82.260	1,275.820	600.685
REATA PHARMACEUTICALS INC	86.810	+36.360	51.980	18.470
FIRST SOLAR INC	198.220	+32.640	185.280	59.600
DUOLINGO INC	119.880	+30.200	113.360	60.500

Top Losers					
Name	Last Done	Change Over 5 Days	52 Weeks High	52 Weeks Low	
MERCURITY FINTECH HOLDING INC	0.860	-301.060	1,224.000	0.720	
ISRAEL ACQUISITIONS CORP	10.150	-111.500	10.200	10.130	
ATRION CORP	598.800	-71.230	783.800	534.990	
FIRST CITIZENS BANCSHARES INC NRTH	697.870	-44.800	885.380	598.010	
MADRIGAL PHARMACEUTICALS INC	272.790	-34.290	315.450	57.153	

#### NYSE (USD)

Top Gainers					
Name	Last Done	Change Over 5 Days	52 Weeks High	52 Weeks Low	
BERKSHIRE HATHAWAY INC	466,790.010	+5,085.000	544,389.260	393,012.250	
NVR INC	5,217.410	+87.820	5,500.000	3,576.010	
TEXAS PACIFIC LAND CORPORATION	1,812.970	+43.720	2,739.000	1,197.621	
VALMONT INDUSTRIES INC	326.030	+27.740	353.360	210.180	
GRAINGER W W INC	684.500	+26.560	685.225	440.480	

Top Losers					
Name	Last Done	Change Over 5 Days	52 Weeks High	52 Weeks Low	
AUTOZONE INC	2,485.630	-54.930	2,610.050	1,703.320	
WHITE MOUNTAINS INSURANCE GROUP	1,415.050	-54.230	1,560.210	1,030.380	
GRAHAM HOLDINGS CO	624.270	-31.660	681.700	525.580	
UNIVERSAL HEALTH SERVICES INC.	127.510	-19.540	158.280	82.500	
TYLER TECHNOLOGIES INC	321.150	-18.450	453.030	281.110	

#### IDX (Rupiah)

Top Gamers					
Name	Last Done	Change Over 5 Days	52 Weeks High	52 Weeks Low	
UNITED TRACTORS	28,325.000	+3,625.000	36,200.000	23,600.000	
INDO TAMBANGRAYA MEGAH TBK	38,000.000	+2,100.000	45,650.000	25,500.000	
MULTISTRADA ARAH SARANA	4,600.000	+2,000.000	5,475.000	1,870.000	
INDOINTERNET TBK	19,975.000	+675.000	25,625.000	18,300.000	
PERDANA BANGUN PUSAKA	2,920.000	+630.000	3,680.000	1,385.000	

Top Losers				
Name	Last Done	Change Over 5 Days	52 Weeks High	52 Weeks Low
SOLUSI TUNAS PRATAMA TBK PT	37,850.000	-3,600.000	70,975.000	27,500.000
METROPOLITAN KENTJ	26,800.000	-2,100.000	46,200.000	16,950.000
GOWA MAKASSAR TOURISM DEVELPOMENT	14,850.000	-1,100.000	15,950.000	14,500.000
CISARUA MOUNTAIN DAIRY TBK	4,310.000	-790.000	5,350.000	3,310.000
NFC INDONESIA TBK	6,550.000	-575.000	13,375.000	4,460.000

#### SET (Thai Baht)

Top Gainers					
Name	Last Done	Change Over 5 Days	52 Weeks High	52 Weeks Low	
DELTA	1,000.000	+32.000	1,016.000	287.000	
OHTL	500.000	+32.000	610.000	316.000	
NEW	90.000	+8.500	123.000	46.000	
KJL	24.500	+7.800	25.250	14.100	
ALUCON	196.500	+7.000	220.000	171.000	

I op Losers				
Name	Last Done	Change Over 5 Days	52 Weeks High	52 Weeks Low
INSURE	178.000	-51.000	700.000	39.250
СНОТІ	148.500	-27.500	179.000	116.000
вн	210.000	-10.000	241.000	153.500
METCO	247.000	-10.000	298.000	224.000
AEONTS	197.000	-8.000	209.000	152.000

#### HKEX (HKD)

Top Gainers					
Name	Last Done	Change Over 5 Days	52 Weeks High	52 Weeks Low	
FAST RETAILING CO LTD HDR (1DR:0.01SHS)	47.000	+31.000	47.000	11.500	
ASMPT LTD	75.300	+10.100	87.750	41.600	
360 DIGITECH INC	89.750	+9.000	98.350	50.000	
HONG KONG EXCHANGES & CLEARING	336.400	+8.800	404.200	208.200	
ORIENT OVERSEAS INT	137.400	+8.600	284.800	112.000	

Top Losers				
Name	Last Done	Change Over 5 Days	52 Weeks High	52 Weeks Low
BILIBILI INC	153.100	-24.500	251.000	66.100
YUM CHINA HOLDINGS INC	468.000	-21.400	500.000	281.000
NIO INC	69.200	-11.800	199.200	68.700
WEIBO CORPORATION	151.000	-11.200	227.800	81.300
KANZHUN LTD	82.800	-9.900	98.950	76.000

#### SGX (SGD)

Top Gainers				
Name	Last Done	Change Over 5 Days	52 Weeks High	52 Weeks Low
JARDINE C&C	30.960	+1.700	36.850	21.700
G K GOH	1.260	+0.340	1.270	0.880
JMH USD	49.880	+0.330	60.260	42.600
DIGILIFE TECH	1.800	+0.180	2.110	1.100
PROPNEX	1.870	+0.180	1.930	1.240

Top Losers								
Name	Last Done	Change Over 5 Days	52 Weeks High	52 Weeks Low				
NIO Inc. USD OV	8.990	-1.280	25.350	8.830				
VENTURE	17.060	-0.900	18.750	15.710				
DBS	33.550	-0.790	36.400	29.450				
AEM SGD	2.790	-0.590	4.970	2.700				
IFAST	4.810	-0.400	6.380	3.540				

**Disclaimer:** The information on this page is provided as a service to readers. It does not constitute financial advice and/or any investment recommendations. Past performance is not indicative of future results. We assume no liability for damages resulting from or arising out of the use of such information. It would be best if you did your own research to make your personal investment decisions wisely or consult a licenced investment advisor.

# DIVERSIFICATION, **PURE PLAY AND** CONGLOMERATES



Devanesan Evanson

**Chief Executive** Officer, Minority **Shareholders Watch** Group

hey say that you should never put all your eggs in one basket. And that diversification is the answer to spread your risk. And there is truth in the saying. What is often not emphasized enough is the risk of overdiversification and the perils it brings - the risk of being 'a jack of all trades but a master of none'. PLCs have a choice. Whether to diversify or remain focused on one business. And even when we talk about diversification, there is diversification in related areas e.g., downstream and upstream operations, and diversification into other unrelated sectors.

#### **VERTICAL INTEGRATION**

An example of diversification in related areas is Farm Fresh Berhad's (FFB) recent foray into the ice cream business. Investment analysts have maintained a positive stance on FFB following the dairy producer's proposal to acquire a controlling stake in ice-cream company The Inside Scoop Sdn Bhd (TISSB). FFB announced the proposed acquisition of a 65% stake in TISSB, an ice cream maker with 37 retail outlets nationwide, for RM83.9 million via share purchase and subscription. Analysts have been largely optimistic on the acquisition

citing the positive business synergies across its value chain and the potential foray into the consumer-packaged goods (CPG) ice cream market. Having retail ice creameries as a new revenue stream offers various businesses synergies to FFB through product cross-selling opportunities, regional store expansions and wider product distribution network capabilities. The investing fraternity generally views such related forays positively.

#### **HOLDING COMPANY DISCOUNTS**

When a PLC diversifies into many sectors, there is what is known as the 'holding company discount'. The share price is discounted because the PLC is invested in many unrelated sectors – 1+1+1 is less than three. That is why the concept of 'unlocking the value' is a popular way to create value for shareholders. This is when the conglomerate lists its other related businesses as separate PLCs – in which case, 1+1+1 may be more than three.

#### **PURE PLAY AND CONGLOMERATE**

At one time, the concept of a conglomerate was popular with many investors - the huge ambling lumbering giant of a PLC with fingers across many unrelated sectors. Size mattered then. But with size came the loss of agility and nimbleness. They were not the bamboo that could bend with the strong winds. They were the sturdy erect trees that would break at the onslaught of strong winds. Such conglomerates generally fell out of favour with investors who seemed to prefer pure-play PLCs. Investors who see a bright future for palm oil, prefer to invest in companies whose business focus was palm oil, i.e., oil palm plantation companies. So, the conglomerate with palm oil as one of its businesses was not the preferred choice of the investor who may see a future for palm oil but not for the other unrelated sectors within the conglomerate.

#### **PURE PLAY**

An example of the 'holding company discount' and 'unlocking of value' through pure play restructuring was Sime Darby Berhad's (SDB) restructuring plan in 2017 that created three independent pure-play companies which was listed on the Main Market of Bursa Malaysia Securities Berhad (Bursa Securities). The intended corporate structure aimed to maximise the value for shareholders who will eventually hold shares in three exciting pure plays. The plan involved an internal restructuring and share distribution exercise before listing its plantation and property businesses. With the listing, the three companies, namely, Sime Darby Plantation Berhad, Sime Darby Property Berhad and Sime Darby Bhd, with their focused businesses were well positioned for further growth in their respective sectors globally and regionally. With direct access to capital markets and funding flexibility, each pure-play company benefited from better-focused capital management and customised growth strategies. Meanwhile, shareholders could participate directly in the equity and growth of the three companies with greater visibility on the financial performance of each listed entity. Shareholders could choose which pure-play sector they wanted to be invested in.

#### **MANAGEMENT CAPABILITY**

When diversifying, boards must consider whether they and the management have the capability and capacity to execute the diversification successfully. That is the same question a minority shareholder should ask when a PLC announces a diversification. The further away the diversification is from the core business of the company, the greater the risk that things might go wrong.

Conglomerates tend to have big boards at the holding company level as they need expertise in the various sectors in which they are invested in. Thus, the conglomerate which is invested in palm oil, property and heavy machinery will have to have directors with knowledge in these sectors. Big boards have a risk of becoming dysfunctional. There is also a risk that focus would be lost if the board, as a holding company board, covers many different sectors. Conglomerates also tend to have an elaborate 'multi-tiered' reporting hierarchy - a holding company with many subsidiaries with each one being involved in an unrelated sector. The bureaucracy and the multi-tiered reporting structures may be a hindrance rather than a help. The preference now is for flatter reporting structures. So, it is understandable if minority shareholders tend towards pure-play PLCs and if there is any diversification, it is either upstream or downstream. That way, they can invest in sectors that they want to be invested in.

#### **INSIDER ACTIVITY**

FRIDAY MAR 03, 2023 **Invest** | 28

**DEFINITION:** Insider Activity shows the trades made by substantial shareholders or directors of the company. Purchases by the directors and company share buyback may indicate the share price is undervalued and brings confidence to the price trend of the share price.



ShareInvestor WebPro > Fundamental > Insider Trades > click Search tab > Select Bursa > click Stock name > scroll up and leave at <Select Counter> Type Date Range for Announcement Date > click Search

Notice Period is 19 February – 25 February 2023						
Effective Change Date	Change Date Stock Name Buyer/ Seller Name [Classification]				Shares ade ['000]	
			Total	Total	% Held	
16 FEB 2023 - 16 FEB 2023	ABMB	EMPLOYEES PROVIDENT FUND BOARD [SSH]	685	161,503	10.432	
17 FEB 2023 - 17 FEB 2023	AIM	MR H'NG BOK CHUAN [SSH]	26,605	26,605	9.091	
23 FEB 2023 - 23 FEB 2023	AIRPORT	KUMPULAN WANG PERSARAAN (DIPERBADANKAN) [SSH]	-270	102,424	6.173	
20 FEB 2023 - 20 FEB 2023	AIRPORT	EMPLOYEES PROVIDENT FUND BOARD [SSH]	-485	255,970	15.427	
17 FEB 2023 - 17 FEB 2023	AIRPORT	EMPLOYEES PROVIDENT FUND BOARD [SSH]	-357	256,455	15.457	
20 FEB 2023 - 20 FEB 2023	AIRPORT	KUMPULAN WANG PERSARAAN (DIPERBADANKAN) [SSH]	-407	102,694	6.189	
16 FEB 2023 - 16 FEB 2023	AIRPORT	EMPLOYEES PROVIDENT FUND BOARD [SSH]	-257	256,812	15.478	
17 FEB 2023 - 17 FEB 2023	AIRPORT	KUMPULAN WANG PERSARAAN (DIPERBADANKAN) [SSH]	-207	103,101	6.214	
15 FEB 2023 - 15 FEB 2023	AIRPORT	EMPLOYEES PROVIDENT FUND BOARD [SSH]	-253	257,070	15.494	
20 FEB 2023 - 20 FEB 2023	ALLIANZ	EMPLOYEES PROVIDENT FUND BOARD [SSH]	-14	13491	7.58	
20 FEB 2023 - 20 FEB 2023	AMBANK	EMPLOYEES PROVIDENT FUND BOARD [SSH]	2,800	313300	9.467	
20 FEB 2023 - 21 FEB 2023	ANCOMNY	MR CHAN THYE SENG [DIR/CEO]	-385	11081	1.195	
20 FEB 2023 - 22 FEB 2023	ANCOMNY	MR LEE CHEUN WEI [DIR/CEO]	130	66,630	7.188	
20 FEB 2023 - 22 FEB 2023	ANCOMNY	MR LEE CHEUN WEI [SSH]	130	66,630	7.188	
16 FEB 2023 - 16 FEB 2023	ANCOMNY	DATO' SIEW KA WEI [DIR/CEO]	10	23,865	21.038	
15 FEB 2023 - 17 FEB 2023	ANCOMNY	MR CHAN THYE SENG [DIR/CEO]	-339	11,466	1.237	
21 FEB 2023 - 21 FEB 2023	ANNUM	DATO' SRI CHIN KOK FOONG [SSH]	29,133	33,733	14.828	
21 FEB 2023 - 21 FEB 2023	ANNUM	DATO' SRI LIEW KOK LEONG [SSH]	27,515	32,115	14.116	
21 FEB 2023 - 21 FEB 2023	ANNUM	UKAY ONE SDN BHD [SSH]	13,757	16,057	7.058	
21 FEB 2023 - 21 FEB 2023	APOLLO	AMANAHRAYA TRUSTEES BERHAD-AMANAH SAHAM BUMIPUTERA [SSH]	-64	9,007	11.258	
16 FEB 2023 - 16 FEB 2023	APOLLO	AMANAHRAYA TRUSTEES BERHAD-AMANAH SAHAM BUMIPUTERA [SSH]	-8	9,071	11.339	
23 FEB 2023 - 23 FEB 2023	ASIAFLE	DATO' LIM SOON HUAT [DIR/CEO]	8	91,421	46.928	
23 FEB 2023 - 23 FEB 2023	ASIAFLE	DATO' LIM SOON HUAT [SSH]	8	91,421	46.928	
22 FEB 2023 - 22 FEB 2023	ASIAFLE	DATO' LIM SOON HUAT [DIR/CEO]	7	91,413	46.924	
22 FEB 2023 - 22 FEB 2023	ASIAFLE	DATO' LIM SOON HUAT [SSH]	7	91,413	46.924	
17 FEB 2023 - 17 FEB 2023	AXIATA	EMPLOYEES PROVIDENT FUND BOARD [SSH]	114	1,549,899	16.889	
16 FEB 2023 - 16 FEB 2023	AXIATA	EMPLOYEES PROVIDENT FUND BOARD [SSH]	827	1,549,785	16.887	
15 FEB 2023 - 15 FEB 2023	AXIATA	EMPLOYEES PROVIDENT FUND BOARD [SSH]	202	1,548,958	16.878	
21 FEB 2023 - 21 FEB 2023	AXREIT	EMPLOYEES PROVIDENT FUND BOARD [SSH]	-1,000	287,925	16.537	
20 FEB 2023 - 20 FEB 2023	AXREIT	EMPLOYEES PROVIDENT FUND BOARD [SSH]	-908	288,925	16.595	
17 FEB 2023 - 17 FEB 2023	AXREIT	EMPLOYEES PROVIDENT FUND BOARD [SSH]	-383	289,833	16.647	
16 FEB 2023 - 16 FEB 2023	AXREIT	EMPLOYEES PROVIDENT FUND BOARD [SSH]	-1,508	290,217	16.669	
22 FEB 2023 - 22 FEB 2023	AXTERIA	MR TAN JOO KHONG [DIR/CEO]	-1,000	4,170	0.586	
21 FEB 2023 - 21 FEB 2023	AXTERIA	MR TAN JOO KHONG [DIR/CEO]	-1,000	5,170	0.726	
22 FEB 2023 - 22 FEB 2023 21 FEB 2023 - 21 FEB 2023	BAUTO BAUTO	PRUDENTIAL PLO [SSH]	300	61,133	5.247	
		PRUDENTIAL PLC [SSH]	300	60,833	5.222	
20 FEB 2023 - 20 FEB 2023 17 FEB 2023 - 17 FEB 2023	BAUTO BAUTO	PRUDENTIAL PLC [SSH] PRUDENTIAL PLC [SSH]	300	60,705 60,405	5.211	
16 FEB 2023 - 16 FEB 2023	BAUTO	EMPLOYEES PROVIDENT FUND BOARD [SSH]	-100	174,312	14.964	
17 FEB 2023 - 17 FEB 2023	BAUTO	DATO' SRI YEOH CHOON SAN [DIR/CEO]	50	174,312	14.975	
17 FEB 2023 - 17 FEB 2023	BAUTO	DATO' SRI YEOH CHOON SAN [SSH]	50	174,444	14.975	
17 FEB 2023 - 17 FEB 2023	BAUTO	DATO' AMER HAMZAH BIN AHMAD [SSH]	50	174,853	15.01	
17 FEB 2023 - 17 FEB 2023	BAUTO	DATO' LEE KOK CHUAN [DIR/CEO]	50	174,033	14.945	
17 FEB 2023 - 17 FEB 2023	BAUTO	DATO' LEE KOK CHUAN [SSH]	50	174,087	14.945	
17 FEB 2023 - 17 FEB 2023	BAUTO	DYNAMIC MILESTONE SDN BHD [SSH]	50	170,409	14.629	
16 FEB 2023 - 16 FEB 2023	BAUTO	PRUDENTIAL PLC [SSH]	150	60,105	5.16	
20 FEB 2023 - 20 FEB 2023	BCMALL	SANICHI TECHNOLOGY BERHAD [SSH]	2,000	147,451	7.249	
17 FEB 2023 - 24 FEB 2023	BERTAM	MR LIM NYUK FOH [DIR/CEO]	-4,858	32,843	13.237	
17 FEB 2023 - 24 FEB 2023	BERTAM	MR LIM NYUK FOH [SSH]	-4,858	32,843	13.237	
21 FEB 2023 - 21 FEB 2023	ВІМВ	AMANAHRAYA TRUSTEES BERHAD-AMANAH SAHAM BUMIPUTERA [SSH]	-457	149,109	6.645	
20 FEB 2023 - 20 FEB 2023	ВІМВ	EMPLOYEES PROVIDENT FUND BOARD [SSH]	1,420	346,598	15.446	
17 FEB 2023 - 17 FEB 2023	ВІМВ	EMPLOYEES PROVIDENT FUND BOARD [SSH]	3,000	345,178	15.382	
16 FEB 2023 - 16 FEB 2023	ВІМВ	EMPLOYEES PROVIDENT FUND BOARD [SSH]	75	342,178	15.249	
15 FEB 2023 - 15 FEB 2023	ВІМВ	EMPLOYEES PROVIDENT FUND BOARD [SSH]	2,019	342,103	15.245	
22 FEB 2023 - 22 FEB 2023	BIOHLDG- PA	MR HON TIAN KOK @ WILLIAM [DIR/CEO]	21,000	258,162	56.481	
23 FEB 2023 - 23 FEB 2023	BJCORP	TAN SRI DATO' SERI VINCENT TAN CHEE YIOUN [DIR/CEO]	-24,116	1,016,083	18.198	
23 FEB 2023 - 23 FEB 2023	BJCORP	TAN SRI DATO' SERI VINCENT TAN CHEE YIOUN [SSH]	-24,116	993,314	17.791	
22 FEB 2023 - 22 FEB 2023	BORNOIL	DATUK JOSEPH LEE YOK MIN @ AMBROSE [DIR/CEO]	24,070	1,663,537	17.147	
17 FEB 2023 - 17 FEB 2023	BURSA	EMPLOYEES PROVIDENT FUND BOARD [SSH]	149	81,540	10.075	
20 FEB 2023 - 20 FEB 2023	CAREPLS	MADAM YEW MEI SZE [SSH]	-491	49,424	8.631	
20 FEB 2023 - 20 FEB 2023	CAREPLS	MADAM YEW YEE PENG [DIR/CEO]	-491	49,924	8.718	
20 FEB 2023 - 20 FEB 2023	CAREPLS	MADAM YEW YEE PENG [SSH]	-491	49,924	8.718	
20 FEB 2023 - 20 FEB 2023	CAREPLS	MR YEW TZE LEONG [SSH]	-491	49,424	8.631	

Notice Period is 19 February – 25 February 2023							
Effective Change Date	Stock Name	Buyer/ Seller Name [Classification]	Bought / (Sold) ['000]	No. of S After Tra	de ['000]		
			Total	Total	% Held		
20 FEB 2023 - 20 FEB 2023	CAREPLS	THINKING CAP SDN. BHD. [SSH]	-491	49,424	8.631		
22 FEB 2023 - 22 FEB 2023	CBIP	DATUK LIM CHAI BENG [DIR/CEO]	200	194,307	40.654		
20 FEB 2023 - 22 FEB 2023	CBIP	DATUK LIM CHAI BENG [SSH]	201	194,307	40.654		
20 FEB 2023 - 22 FEB 2023	CBIP	ZEE CAPITAL SDN BHD [SSH]	201	30,589	6.4		
20 FEB 2023 - 20 FEB 2023	CBIP	DATUK LIM CHAI BENG [DIR/CEO]	1	194,107	40.612		
17 FEB 2023 - 17 FEB 2023	CBIP	DATUK LIM CHAI BENG [DIR/CEO]	3,800	194,106	40.612		
17 FEB 2023 - 17 FEB 2023	CBIP	DATUK LIM CHAI BENG [SSH]	3,800	194,106	40.612		
17 FEB 2023 - 17 FEB 2023	CBIP	ZEE CAPITAL SDN BHD [SSH]	3,800	30,388	6.358		
23 FEB 2023 - 23 FEB 2023	CCK	MR KUEH CHUNG PENG [DIR/CEO]	200	15,928	2.563		
23 FEB 2023 - 23 FEB 2023	CCK	MR LAU LIONG KII [DIR/CEO]	446	56,489	9.091		
23 FEB 2023 - 23 FEB 2023	CCK	MR LAU LIONG KII [SSH]	446	42,230	6.796		
24 FEB 2023 - 24 FEB 2023	CHINHIN	DATUK SERI CHIAU BENG TEIK JP [DIR/CEO]	1,400	1,002,964	56.683		
24 FEB 2023 - 24 FEB 2023	CHINHIN	DATUK SERI CHIAU BENG TEIK JP [SSH]	1,400	1,002,964	56.683		
23 FEB 2023 - 23 FEB 2023	CHINHIN	DATUK SERI CHIAU BENG TEIK JP [DIR/CEO]	2,992	1,001,564	56.604		
23 FEB 2023 - 23 FEB 2023	CHINHIN	DATUK SERI CHIAU BENG TEIK JP [SSH]	2,992	1,001,564	56.604		
22 FEB 2023 - 22 FEB 2023	CHINHIN	DATUK SERI CHIAU BENG TEIK JP [DIR/CEO]	448	998,573	56.465		
22 FEB 2023 - 22 FEB 2023	CHINHIN	DATUK SERI CHIAU BENG TEIK JP [SSH]	448	998,573	56.465		
21 FEB 2023 - 21 FEB 2023	CHINHIN	DATUK SERI CHIAU BENG TEIK JP [DIR/CEO]	734	998,124	56.41		
21 FEB 2023 - 21 FEB 2023	CHINHIN	DATUK SERI CHIAU BENG TEIK JP [SSH]	734	998,124	56.41		
21 FEB 2023 - 21 FEB 2023	СІМВ	EMPLOYEES PROVIDENT FUND BOARD [SSH]	-5,720	1,407,770	13.2		
20 FEB 2023 - 20 FEB 2023	CIMB	EMPLOYEES PROVIDENT FUND BOARD [SSH]	-5,843	1,413,489	13.25		
17 FEB 2023 - 17 FEB 2023	CIMB	EMPLOYEES PROVIDENT FUND BOARD [SSH]	2,552	1,419,332	13.31		
20 FEB 2023 - 20 FEB 2023	CIMB	KUMPULAN WANG PERSARAAN (DIPERBADANKAN) [SSH]	505	708,102	6.64		
16 FEB 2023 - 16 FEB 2023	CIMB	EMPLOYEES PROVIDENT FUND BOARD [SSH]	-3,526	1,416,780	13.28		
15 FEB 2023 - 15 FEB 2023	CIMB	EMPLOYEES PROVIDENT FUND BOARD [SSH]	276	1,420,306	13.32		
21 FEB 2023 - 21 FEB 2023	CNOUHUA	MR CHIN KUAN HAOK @ CHEN KOH FOOK [SSH]	550	88,151	13.196		
21 FEB 2023 - 21 FEB 2023	CRESNDO	MR GOOI SEONG LIM [DIR/CEO]	60	197,364	70.633		
21 FEB 2023 - 21 FEB 2023	CRESNDO	MR GOOI SEONG LIM [SSH]	60	197,364	70.633		
15 FEB 2023 - 15 FEB 2023	CRESNDO	MR GOOI SEONG LIM [DIR/CEO]	50	197,304	70.612		
15 FEB 2023 - 15 FEB 2023	CRESNDO	MR GOOI SEONG LIM [SSH]	50	197,304	70.612		
23 FEB 2023 - 23 FEB 2023	CRG	DATO' SRI CHIANG FONG YEE [DIR/CEO]	15	279,985	34.753		
23 FEB 2023 - 23 FEB 2023	CRG	DATO' SRI CHIANG FONG YEE [SSH]	15	255,816	31.753		
21 FEB 2023 - 21 FEB 2023	CYPARK	LUQMAN BIN MOHAMED JAKEL [SSH]	4,400	181,749	23.465		
21 FEB 2023 - 21 FEB 2023	CYPARK	MR CHUNG CHEE YANG [SSH]	100	77,511	10.007		
20 FEB 2023 - 20 FEB 2023	CYPARK	MOHAMED IZANI BIN MOHAMED JAKEL [SSH]	4,500	183,299	23.666		
17 FEB 2023 - 17 FEB 2023	CYPARK	MOHAMED NIZAM BIN MOHAMED JAKEL [SSH]	4,000	9,400	24.021		
17 FEB 2023 - 17 FEB 2023	DIALOG	EMPLOYEES PROVIDENT FUND BOARD [SSH]	3,515	825,233	14.63		
16 FEB 2023 - 16 FEB 2023	DIALOG	EMPLOYEES PROVIDENT FUND BOARD [SSH]	1,540 798	821,718	14.56 9.76		
17 FEB 2023 - 17 FEB 2023		KUMPULAN WANG PERSARAAN (DIPERBADANKAN) [SSH]		551,176			
15 FEB 2023 - 15 FEB 2023	DIALOG	EMPLOYEES PROVIDENT FUND BOARD [SSH]	168	820,178	14.54		
21 FEB 2023 - 21 FEB 2023	DIGI	EMPLOYEES PROVIDENT FUND BOARD [SSH]	1,000	1,170,726	9.979		
20 FEB 2023 - 20 FEB 2023	DIGI	EMPLOYEES PROVIDENT FUND BOARD [SSH]	-5,426	1,169,897	9.972		
17 FEB 2023 - 17 FEB 2023	DIGI	EMPLOYEES PROVIDENT FUND BOARD [SSH]	134	1,175,322	10.019		
16 FEB 2023 - 16 FEB 2023	DIGI	EMPLOYEES PROVIDENT FUND BOARD [SSH]	3,148	1,175,188	10.017		
15 FEB 2023 - 15 FEB 2023	DIGI	EMPLOYEES PROVIDENT FUND BOARD [SSH]	40	1,172,040	9.991		
22 FEB 2023 - 22 FEB 2023	DLADY	AMANAHRAYA TRUSTEES BERHAD - AMANAH SAHAM BUMIPUTERA [SSH]	-400	4,667	7.292		
21 FEB 2023 - 21 FEB 2023	DNEX	ANNEDJMA CAPITAL SDN. BHD. [SSH]	-6,000	455,000	14.416		
21 FEB 2023 - 21 FEB 2023	DNEX	ENCIK MOHD ISA BIN ISMAIL [SSH]	-6,000	455,000	14.417		
16 FEB 2023 - 16 FEB 2023	DRBHCOM	EMPLOYEES PROVIDENT FUND BOARD [SSH]	-100	198,262	10.255		
15 FEB 2023 - 15 FEB 2023	DSONIC	URUSHARTA JAMAAH SDN. BHD. [SSH]	1,620	247,948	8.754		
22 FEB 2023 - 22 FEB 2023	E&O	DATO' SERI THAM KA HON [SSH]	-1,200	131,368	9.05		
20 FEB 2023 - 21 FEB 2023	E&O	DATO' SERI THAM KA HON [SSH]	-8,800	132,568	9.14		
22 FEB 2023 - 23 FEB 2023	E&O-LR	DATUK TEE ENG HO [DIR/CEO]	36,385	601,038	55.22		
22 FEB 2023 - 23 FEB 2023 22 FEB 2023 - 22 FEB 2023	E&O-LR	MR KOK TUCK CHEONG [DIR/CEO]	400	3,600	0.33		
21 FEB 2023 - 21 FEB 2023	E&O-LR	DATUK TEE ENG HO [DIR/CEO]	30,000	564,653	51.88		
	E&O-LR			-	0.29		
21 FEB 2023 - 21 FEB 2023		MR KOK TUCK CHEONG [DIR/CEO]	2,600	3,200			
21 FEB 2023 - 21 FEB 2023	ELKDESA	TEOH SENG KAR [DIR/CEO]	130	2,100	0.693		
21 FEB 2023 - 21 FEB 2023	F&N	EMPLOYEES PROVIDENT FUND BOARD [SSH]	9	48,136	13.124		
20 FEB 2023 - 20 FEB 2023	F&N	EMPLOYEES PROVIDENT FUND BOARD [SSH]	-249	48,127	13.122		
17 FEB 2023 - 17 FEB 2023	F&N	EMPLOYEES PROVIDENT FUND BOARD [SSH]	-94	48,376	13.189		
16 FEB 2023 - 16 FEB 2023	F&N	EMPLOYEES PROVIDENT FUND BOARD [SSH]	-43	48,470	13.215		
15 FEB 2023 - 15 FEB 2023	F&N	EMPLOYEES PROVIDENT FUND BOARD [SSH]	-169	48,513	13.227		
22 FEB 2023 - 22 FEB 2023	FAVCO	ENCIK MAZLAN BIN ABDUL HAMID [DIR/CEO]	-100	2,586	1.107		
20 FEB 2023 - 20 FEB 2023	FFB	EMPLOYEES PROVIDENT FUND BOARD [SSH]	456	115,834	6.234		
17 FEB 2023 - 17 FEB 2023	FFB	EMPLOYEES PROVIDENT FUND BOARD [SSH]	456	115,377	6.21		

Disclaimer: The Information in Insider Activity is extracted from <a href="https://www.shareinvestor.com/fundamental/insider.trades">www.shareinvestor.com/fundamental/insider.trades</a>. The information on this page is provided as a service to readers. It does not constitute financial advice and/or any investment recommendations. We assume no liability for damages resulting from or arising out of the use of such information. Whilst every effort is made to ensure accuracy, the information presented is not the official record of shareholder fillings. Readers are advised to read the original fillings on the Bursa Malaysia website at www.bursamalaysia.com







StromWatch Asia Tele:+65.9817.3378 Email:ll.stromasia@gmail.com WWW.STROMWATCH.SWISS

Notice Period is 19 Febr	uary – 25 Fe	ebruary 2023				Notice Period is 19 Febr	uarv – 25 Ec	bruary 2023			
Notice Feriod is 15 Febr	uary - 25 re	Diddiy 2023	Bought			Notice Feriod is 15 febr	uary - 23 re	51 daily 2023	Bought		
Effective Change Date	Stock	Buyer/ Seller Name [Classification]	/ (Sold)	No. of S After Tra		Effective Change Date	Stock	Ruyer/ Saller Name [Classification]	/ (Sold)	No. of S After Trac	
Effective Change Date	Name	Buyer/ Seller Name [Classification]	[000]			Effective Change Date	Name	Buyer/ Seller Name [Classification]	[000]		
16 FED 0000 16 FED 0000	FFD	FAMIL OVETO DDO VIDENT FUND DO ADD FOOLD	Total	Total	% Held	47.550.0000.47.550.0000	14100	FAIRLOVEED PROVIDENT FLIND ROADD FOOLD	Total	Total	% Held
16 FEB 2023 - 16 FEB 2023	FFB	EMPLOYEES PROVIDENT FUND BOARD [SSH]	922	114,921	6.185	17 FEB 2023 - 17 FEB 2023	MISC	EMPLOYEES PROVIDENT FUND BOARD [SSH]	-39	590,675	13.233
21 FEB 2023 - 21 FEB 2023 20 FEB 2023 - 22 FEB 2023	FLBHD	MR NG TIAN MENG [DIR/CEO]  DATO' ONG CHOON HENG [DIR/CEO]	18 350	3,200 188,750	1.467 34.715	16 FEB 2023 - 16 FEB 2023 17 FEB 2023 - 17 FEB 2023	MISC	EMPLOYEES PROVIDENT FUND BOARD [SSH]  KUMPULAN WANG PERSARAAN (DIPERBADANKAN) (KWAP)	-461 -27	590,713 243,963	13.234 5.466
20 FEB 2023 - 22 FEB 2023 20 FEB 2023 - 22 FEB 2023	FPGROUP		350	188,750	34.715	17 FEB 2023 - 17 FEB 2023	MISC	[SSH]	-27	243,963	5.400
23 FEB 2023 - 23 FEB 2023	GAMUDA	DATO' ONG CHOON HENG [SSH]  KUMPULAN WANG PERSARAAN (DIPERBADANKAN) [KWAP]	-2,142	141,073	5.38	15 FEB 2023 - 15 FEB 2023	MISC	EMPLOYEES PROVIDENT FUND BOARD [SSH]	60	591,174	13.244
23 FEB 2023 - 23 FEB 2023	GAMUDA	[SSH]	-2,142	141,073	5.38	25 JUL 2022 - 25 JUL 2022	MKLAND	PUAN SRI DATIN HJH WAN NONG BINTI HJ WAN IBRAHIM	-82,405	570,658	47.37
21 FEB 2023 - 21 FEB 2023	GAMUDA	EMPLOYEES PROVIDENT FUND BOARD (EPF BOARD) [SSH]	311	396,822	15.13	22 FFD 2022 22 FFD 2022	MNHLDG	[SSH]	26	700	0.171
21 FEB 2023 - 21 FEB 2023	GAMUDA	EMPLOYEES PROVIDENT FUND BOARD (EPF BOARD) [SSH]	311	396,822	15.13	23 FEB 2023 - 23 FEB 2023 22 FEB 2023 - 22 FEB 2023	MNHLDG	MR PANKAJKUMAR A/L BIPINCHANDRA [DIR/CEO]  DATO' TOH ENG KEAT [DIR/CEO]	-36 -25,000	700 92,552	22.643
22 FEB 2023 - 22 FEB 2023	GAMUDA	KUMPULAN WANG PERSARAAN (DIPERBADANKAN) [KWAP]	235	143,216	5.46		MNHLDG		-25,000	92,552	22.643
20 FEB 2023 - 20 FEB 2023	GAMUDA	[SSH]  EMPLOYEES PROVIDENT FUND BOARD (EPF BOARD) [SSH]	141	396,511	15.12	22 FEB 2023 - 22 FEB 2023 22 FEB 2023 - 22 FEB 2023	MNHLDG	DATO' TOH ENG KEAT [SSH]  MR DANG SIONG DIANG [DIR/CEO]	-10,000	42,166	10.316
17 FEB 2023 - 17 FEB 2023	GAMUDA	EMPLOYEES PROVIDENT FUND BOARD (EPF BOARD) [SSH]	1,000	396,369	15.12	22 FEB 2023 - 22 FEB 2023	MNHLDG	MR DANG SIONG DIANG [SIK/CEO]  MR DANG SIONG DIANG [SSH]	-10,000	42,166	10.316
16 FEB 2023 - 16 FEB 2023	GAMUDA	EMPLOYEES PROVIDENT FUND BOARD (EPF BOARD) [SSH]	-1,006	395,369	15.08	22 FEB 2023 - 22 FEB 2023	MNHLDG	MR LOY SIONG HAY [DIR/CEO]	-25,000	92,252	22.569
15 FEB 2023 - 15 FEB 2023	GAMUDA	EMPLOYEES PROVIDENT FUND BOARD (EPF BOARD) [SSH]	421	396,375	15.12	22 FEB 2023 - 22 FEB 2023	MNHLDG	MR LOY SIONG HAY [SSH]	-25,000	92,252	22.569
17 FEB 2023 - 17 FEB 2023	GENP	EMPLOYEES PROVIDENT FUND BOARD [SSH]	-53	113,083	12.604	22 FEB 2023 - 22 FEB 2023	MNHLDG	PROVEN VENTURE CAPITAL PLT [SSH]	12,250	20,920	5.118
21 FEB 2023 - 21 FEB 2023	HHGROUP	DATO' H'NG CHOON SENG [DIR/CEO]	-114,619	258,613	32.053	22 FEB 2023 - 22 FEB 2023	MPHBCAP	MPHB CAPITAL BERHAD [SSH]	100	6,062	0.84786
21 FEB 2023 - 21 FEB 2023	HHGROUP	DATO H'NG CHOON SENG [SSH]	-114,619	258,613	32.053	23 FEB 2023 - 23 FEB 2023	MRDIY	MR BRAHMAL A/L VASUDEVAN [DIR/CEO]	750	6,000	0.064
21 FEB 2023 - 21 FEB 2023	HHGROUP	GH CONSORTIUM SDN BHD [SSH]	225,381	225,381	27.934	21 FEB 2023 - 21 FEB 2023	MRDIY	CREADOR II LLC [SSH]	-92,405	529,549	5.614
21 FEB 2023 - 21 FEB 2023	HLBANK	EMPLOYEES PROVIDENT FUND BOARD [SSH]	409	206,547	9.899	21 FEB 2023 - 21 FEB 2023	MRDIY	CREADOR III L.P. [SSH]	-92,405	529,549	5.614
20 FEB 2023 - 20 FEB 2023	HLBANK	EMPLOYEES PROVIDENT FUND BOARD [SSH]	267	206,139	9.879	21 FEB 2023 - 21 FEB 2023	MRDIY	HYPTIS LIMITED [SSH]	-92,405	529,549	5.614
17 FEB 2023 - 17 FEB 2023	HLBANK	EMPLOYEES PROVIDENT FUND BOARD [SSH]	1,000	205,872	9.866	22 FEB 2023 - 22 FEB 2023	MUHIBAH	FIL FINANCIAL SERVICES HOLDINGS LIMITED [SSH]	-50	41,116	5.67
16 FEB 2023 - 16 FEB 2023	HLBANK	EMPLOYEES PROVIDENT FUND BOARD [SSH]	-677	204,872	9.818	22 FEB 2023 - 22 FEB 2023	MUHIBAH	FIL LIMITED [SSH]	-50	41,116	5.67
15 FEB 2023 - 15 FEB 2023	HLBANK	EMPLOYEES PROVIDENT FUND BOARD [SSH]	-903	205,549	9.851	22 FEB 2023 - 22 FEB 2023	MUHIBAH	PANDANUS ASSOCIATES INC. [SSH]	-50	41,116	5.67
20 FEB 2023 - 20 FEB 2023	IGBREIT	EMPLOYEES PROVIDENT FUND BOARD ("EPF BOARD") [SSH]	-18	408,607	11.38	16 FEB 2023 - 16 FEB 2023	MUHIBAH	FIL FINANCIAL SERVICES HOLDINGS LIMITED [SSH]	-911	41,166	5.677
16 FEB 2023 - 16 FEB 2023	IGBREIT	EMPLOYEES PROVIDENT FUND BOARD ("EPF BOARD") [SSH]	-670	408,624	11.381	16 FEB 2023 - 16 FEB 2023	MUHIBAH	FIL INVESTMENT MANAGEMENT (HONG KONG) LIMITED	-911	41,116	5.67
15 FEB 2023 - 15 FEB 2023	IGBREIT	EMPLOYEES PROVIDENT FUND BOARD ("EPF BOARD") [SSH]	-85	409,294	11.399			[SSH]			
20 FEB 2023 - 20 FEB 2023	IHH	EMPLOYEES PROVIDENT FUND BOARD [SSH]	-907	916,006	10.402	16 FEB 2023 - 16 FEB 2023	MUHIBAH	FIL LIMITED [SSH]	-911	41,166	5.677
16 FEB 2023 - 16 FEB 2023	IHH	EMPLOYEES PROVIDENT FUND BOARD [SSH]	10	916,913	10.412	16 FEB 2023 - 16 FEB 2023	MUHIBAH	PANDANUS ASSOCIATES INC. [SSH]	-911	41,166	5.677
15 FEB 2023 - 15 FEB 2023	IHH	EMPLOYEES PROVIDENT FUND BOARD [SSH]	90	916,903	10.412	22 FEB 2023 - 22 FEB 2023	MYEG	MR WONG THEAN SOON [DIR/CEO]	2,000	2,221,072	29.926
22 FEB 2023 - 22 FEB 2023	IJM	AMANAHRAYA TRUSTEES BERHAD - AMANAH SAHAM	-16,000	266,091	7.575	22 FEB 2023 - 22 FEB 2023	MYEG	MR WONG THEAN SOON [SSH]	2,000	2,221,072	29.926
		BUMIPUTERA [SSH]				20 FEB 2023 - 20 FEB 2023	MYEG	ASIA INTERNET HOLDINGS SDN. BHD. [SSH]	1,500	1,307,966	17.623
17 FEB 2023 - 17 FEB 2023	IJM	KUMPULAN WANG PERSARAAN (DIPERBADANKAN) [SSH]	1,000	295,100	8.4	20 FEB 2023 - 20 FEB 2023	MYEG	DATO' DR NORRAESAH BINTI HAJI MOHAMAD [DIR/CEO]	1,500	53,366	0.719
23 FEB 2023 - 23 FEB 2023	IMPIANA	DATO' SERI ISMAIL @ FAROUK BIN ABDULLAH [DIR/CEO]	-500	122,312	28.237	20 FEB 2023 - 20 FEB 2023	MYEG	MR WONG THEAN SOON [DIR/CEO]	5,000	2,213,072	29.818
23 FEB 2023 - 23 FEB 2023	IMPIANA	DATO' SERI ISMAIL @ FAROUK BIN ABDULLAH [SSH]	-500	122,312	28.237	20 FEB 2023 - 20 FEB 2023	MYEG	MR WONG THEAN SOON [SSH]	5,000	2,213,072	29.818
23 FEB 2023 - 23 FEB 2023	IMPIANA	IMPIANA SDN BHD [SSH]	-500	63,563	14.674	21 FEB 2023 - 21 FEB 2023	NESTLE	EMPLOYEES PROVIDENT FUND BOARD [SSH]	-1	20,850	8.891
22 FEB 2023 - 22 FEB 2023	IMPIANA	DATO' SERI ISMAIL @ FAROUK BIN ABDULLAH [DIR/CEO]	-1,000	122,812	28.352	20 FEB 2023 - 20 FEB 2023	NESTLE	EMPLOYEES PROVIDENT FUND BOARD [SSH]	32	20,852	8.892
22 FEB 2023 - 22 FEB 2023	IMPIANA	DATO' SERI ISMAIL @ FAROUK BIN ABDULLAH [SSH]	-1,000	122,812	28.352	17 FEB 2023 - 17 FEB 2023	NESTLE	EMPLOYEES PROVIDENT FUND BOARD [SSH]	39	20,820	8.879
22 FEB 2023 - 22 FEB 2023	IMPIANA	IMPIANA SDN BHD [SSH]	-1,000	64,063	14.789	16 FEB 2023 - 16 FEB 2023	NESTLE	EMPLOYEES PROVIDENT FUND BOARD [SSH]	0.9	20,781	8.862
14 FEB 2023 - 14 FEB 2023	IMPIANA	ADVANCE OPPORTUNITIES FUND I [SSH]	39,683	54,113	12.492	15 FEB 2023 - 15 FEB 2023	NESTLE	EMPLOYEES PROVIDENT FUND BOARD [SSH]	-6	20,781	8.862
14 FEB 2023 - 14 FEB 2023	IMPIANA	ADVANCE OPPORTUNITIES FUND [SSH]	32,468	32,468	7.495	23 FEB 2023 - 23 FEB 2023	NGGB	DATO' LIM THIAM HUAT [DIR/CEO]	2,100	113,936	14.318
17 FEB 2023 - 17 FEB 2023	IMPIANA	DATO' HOO VOON HIM [DIR/CEO]	700	3,436	0.793	23 FEB 2023 - 23 FEB 2023	NGGB	DATO' LIM THIAM HUAT [SSH]	2,100	113,936	14.318
23 FEB 2023 - 23 FEB 2023	INARI	KUMPULAN WANG PERSARAAN (DIPERBADANKAN) [SSH]	-300	343,187	9.193	23 FEB 2023 - 23 FEB 2023	NGGB	MISS LIM KAH YEE [DIR/CEO]	2,100	82,943	10.424
21 FEB 2023 - 21 FEB 2023	INARI	KUMPULAN WANG PERSARAAN (DIPERBADANKAN) [SSH]	-1,664	343,487	9.201	23 FEB 2023 - 23 FEB 2023	NGGB	MISS LIM KAH YEE [SSH]	2,100	82,943	10.424
17 FEB 2023 - 17 FEB 2023	INARI	EMPLOYEES PROVIDENT FUND BOARD [SSH]	-800	397,864	10.658	22 FEB 2023 - 22 FEB 2023	ОРСОМ	DATO' ONG CHOO MENG [SSH]	300	76,138	24.801
20 FEB 2023 - 20 FEB 2023	INARI	KUMPULAN WANG PERSARAAN (DIPERBADANKAN) [SSH]	-2,000	345,152	9.246	16 FEB 2023 - 16 FEB 2023	ORIENT	EMPLOYEE PROVIDENT FUND BOARD [SSH]	-17	55,407	8.931
17 FEB 2023 - 17 FEB 2023	INARI	KUMPULAN WANG PERSARAAN (DIPERBADANKAN) [SSH]	-500	347,152	9.299	15 FEB 2023 - 15 FEB 2023	ORIENT	EMPLOYEE PROVIDENT FUND BOARD [SSH]	-12	55424	8.934
15 FEB 2023 - 15 FEB 2023	INARI	EMPLOYEES PROVIDENT FUND BOARD [SSH]	-400	398,664	10.68	17 FEB 2023 - 17 FEB 2023	PANAMY	EMPLOYEES PROVIDENT FUND BOARD [SSH]	-8	7,899	13.004
17 FEB 2023 - 17 FEB 2023	INNATURE	PRUDENTIAL PLO [COLI]	-300	39,073	5.535	20 FEB 2023 - 20 FEB 2023	PBBANK	EMPLOYEES PROVIDENT FUND BOARD [SSH]	3,360	2,886,525	14.87
16 FEB 2023 - 16 FEB 2023	INNATURE	PRUDENTIAL PLC [SSH]	-300	39,373	5.578	17 FEB 2023 - 17 FEB 2023	PBBANK	EMPLOYEES PROVIDENT FUND BOARD [SSH]	3,000	2,883,165	14.85
21 FEB 2023 - 21 FEB 2023 20 FEB 2023 - 20 FEB 2023	IOICORP	EMPLOYEES PROVIDENT FUND BOARD [SSH]	65 2,461	667,313	10.751	15 FEB 2023 - 15 FEB 2023 21 FEB 2023 - 21 FEB 2023	PBBANK	EMPLOYEES PROVIDENT FUND BOARD (SSH)	-2,642 19	2,880,165	14.84
17 FEB 2023 - 17 FEB 2023	IOICORP	EMPLOYEES PROVIDENT FUND BOARD [SSH]  EMPLOYEES PROVIDENT FUND BOARD [SSH]	2,461	667,452 665,111	10.753	20 FEB 2023 - 20 FEB 2023	PCHEM	EMPLOYEES PROVIDENT FUND BOARD ("EPF BOARD") [SSH]  EMPLOYEES PROVIDENT FUND BOARD ("EPF BOARD") [SSH]	3,000	803,869 803,850	10.048
17 FEB 2023 - 17 FEB 2023	IOICORP	EMPLOYEES PROVIDENT FUND BOARD [SSH]	-303	440,084	7.993	17 FEB 2023 - 17 FEB 2023	PCHEM	EMPLOYEES PROVIDENT FUND BOARD ("EPF BOARD") [SSH]	169	800,850	10.048
17 FEB 2023 - 17 FEB 2023	KERJAYA	EMPLOYEES PROVIDENT FUND BOARD [SSH]	239	89,391	7.089	16 FEB 2023 - 16 FEB 2023	PCHEM	EMPLOYEES PROVIDENT FUND BOARD ("EPF BOARD") [SSH]	255	800,681	10.009
20 FEB 2023 - 20 FEB 2023	KFIMA	KUMPULAN FIMA BERHAD [SSH]	10	6,737	2.38687	15 FEB 2023 - 15 FEB 2023	PCHEM	EMPLOYEES PROVIDENT FUND BOARD ("EPF BOARD") [SSH]	2,829	800,426	10.005
17 FEB 2023 - 17 FEB 2023	KLCC	EMPLOYEES PROVIDENT FUND BOARD [SSH]	-4	182,549	10.112	23 FEB 2023 - 23 FEB 2023	PELIKAN	PBS OFFICE SUPPLIES HOLDING SDN. BHD. [SSH]	-2,500	34,969	5.797
17 FEB 2023 - 17 FEB 2023	KLCC	EMPLOYEES PROVIDENT FUND BOARD [SSH]	-4	182,549	10.112	17 FEB 2023 - 17 FEB 2023	PENERGY	URUSHARTA JAMAAH SDN. BHD. [SSH]	-199	27,957	8.711
16 FEB 2023 - 16 FEB 2023	KLCC	EMPLOYEES PROVIDENT FUND BOARD [SSH]	-16	182,553	10.112	21 FEB 2023 - 21 FEB 2023	PENTA	EMPLOYEES PROVIDENT FUND BOARD [SSH]	230	51,092	7.183
16 FEB 2023 - 16 FEB 2023	KLCC	EMPLOYEES PROVIDENT FUND BOARD [SSH]	-16	182,553	10.112	17 FEB 2023 - 17 FEB 2023	PENTA	EMPLOYEES PROVIDENT FUND BOARD [SSH]	188	50,862	7.163
17 FEB 2023 - 17 FEB 2023	KLK	EMPLOYEES PROVIDENT FUND BOARD [SSH]	15	116,423	10.796	16 FEB 2023 - 16 FEB 2023	PENTA	EMPLOYEES PROVIDENT FUND BOARD [SSH]	-360	50,675	7.124
22 FEB 2023 - 22 FEB 2023	KRONO	DESERT STREAMS INVESTMENTS LIMITED [SSH]	-20,000	85,566	11.912	15 FEB 2023 - 15 FEB 2023	PENTA	EMPLOYEES PROVIDENT FUND BOARD [SSH]	-13	51,034	7.175
22 FEB 2023 - 22 FEB 2023	LCTITAN	TAN SRI DATUK DR RAFIAH BINTI SALIM [DIR/CEO]	10	83	0.004	17 FEB 2023 - 17 FEB 2023	PETGAS	EMPLOYEES PROVIDENT FUND BOARD [SSH]	-58	285,526	14.43
17 FEB 2023 - 17 FEB 2023	MAGNI	MR TAN POAY SENG [DIR/CEO]	17	112,888	26.04	14 FEB 2023 - 14 FEB 2023	PGB	EXPORT-IMPORT BANK OF MALAYSIA BERHAD [SSH]	-30	47,217	7.813
20 FEB 2023 - 20 FEB 2023	MAYBANK	EMPLOYEES PROVIDENT FUND BOARD [SSH]	431	1,643,568	13.635	21 FEB 2023 - 21 FEB 2023	PPB	EMPLOYEES PROVIDENT FUND BOARD [SSH]	108	142,815	10.039
17 FEB 2023 - 17 FEB 2023	MAYBANK	EMPLOYEES PROVIDENT FUND BOARD [SSH]	-160	1,643,138	13.631	20 FEB 2023 - 20 FEB 2023	PPB	EMPLOYEES PROVIDENT FUND BOARD [SSH]	183	142,706	10.031
17 FEB 2023 - 17 FEB 2023	MAYBANK	AMANAHRAYA TRUSTEES BERHAD - AMANAH SAHAM	2,000	3,927,338	32.581	17 FEB 2023 - 17 FEB 2023	PPB	EMPLOYEES PROVIDENT FUND BOARD [SSH]	88	142,524	10.019
		BUMIPUTERA [SSH]				16 FEB 2023 - 16 FEB 2023	PPB	EMPLOYEES PROVIDENT FUND BOARD [SSH]	130	142,436	10.012
16 FEB 2023 - 16 FEB 2023	MAYBANK	EMPLOYEES PROVIDENT FUND BOARD [SSH]	-4,365	1,643,297	13.633	15 FEB 2023 - 15 FEB 2023	PPB	EMPLOYEES PROVIDENT FUND BOARD [SSH]	11	142,306	10.003
16 FEB 2023 - 16 FEB 2023	MAYBANK	AMANAHRAYA TRUSTEES BERHAD - AMANAH SAHAM BUMIPUTERA [SSH]	5,419	3,925,338	32.564	23 FEB 2023 - 23 FEB 2023	PPJACK	MADAM LEE KOOI LAN [SSH]	3,327	338,430	50.663
15 FEB 2023 - 15 FEB 2023	MAYBANK	EMPLOYEES PROVIDENT FUND BOARD [SSH]	-26	1,647,662	13.669	23 FEB 2023 - 23 FEB 2023	PPJACK	MADAM LIM SIEW FANG [SSH]	3,327	319,638	47.85
21 FEB 2023 - 21 FEB 2023	MBMR	EMPLOYEES PROVIDENT FUND BOARD [SSH]	-500	36,804	9.415	23 FEB 2023 - 23 FEB 2023	PPJACK	MR LIM BOON HUA [DIR/CEO]	3,327	338,430	50.663
17 FEB 2023 - 17 FEB 2023	MBMR	EMPLOYEES PROVIDENT FUND BOARD [SSH]	29	37,304	9.543	23 FEB 2023 - 23 FEB 2023	PPJACK	MR LIM BOON HUA [SSH]	3,327	338,430	50.663
16 FEB 2023 - 16 FEB 2023	MBMR	EMPLOYEES PROVIDENT FUND BOARD [SSH]	-54	37,275	9.536	21 FEB 2023 - 21 FEB 2023	PTARAS	DR CHIU HONG KEONG [DIR/CEO]	-1,500	96,603	58.242
15 FEB 2023 - 15 FEB 2023	MBMR	EMPLOYEES PROVIDENT FUND BOARD [SSH]	-225	37,328	9.55	21 FEB 2023 - 21 FEB 2023	PTARAS	DR CHIU HONG KEONG [SSH]	-1,500	96,603	58.242
21 FEB 2023 - 21 FEB 2023	MESTRON	MR LOON CHIN SENG [DIR/CEO]	-20,000	73,674	17.66	21 FEB 2023 - 21 FEB 2023	PTARAS	MADAM KHOO YOK KEE [DIR/CEO]	-750	96,603	58.242
21 FEB 2023 - 21 FEB 2023	MESTRON	MR POR TEONG ENG [DIR/CEO]	-20,000	61,051	14.635	21 FEB 2023 - 21 FEB 2023	PTARAS	MADAM KHOO YOK KEE [SSH]	-750	96,603	58.242
22 FEB 2023 - 23 FEB 2023	MGB	TAN SRI DATO' SRI LIM HOCK SAN JP [DIR/CEO]	60	348,176	58.848	23 FEB 2023 - 23 FEB 2023	PTRANS	TAN SRI DATO' TAN CHEE SING [SSH]	17,391	45,253	6.364
22 FEB 2023 - 23 FEB 2023	MGB	TAN SRI DATO' SRI LIM HOCK SAN JP [SSH]	60	348,176	58.848	21 FEB 2023 - 21 FEB 2023	PTRANS	DATIN SRI LIM SOW KENG [SSH]	-5,500	216,922	30.508
21 FEB 2023 - 21 FEB 2023	MGB	TAN SRI DATO' SRI LIM HOCK SAN JP [DIR/CEO]	10	348,116	58.838	21 FEB 2023 - 21 FEB 2023	PTRANS	DATO' SRI CHEONG KONG FITT [DIR/CEO]	-5,500	216,922	30.508
21 FEB 2023 - 21 FEB 2023	MGB	TAN SRI DATO' SRI LIM HOCK SAN JP [SSH]	10	348,116	58.838	21 FEB 2023 - 21 FEB 2023	PTRANS	DATO' SRI CHEONG KONG FITT [SSH]	-5,500	216,922	30.508
23 FEB 2023 - 23 FEB 2023	MIKROMB	MR YIM YUEN WAH [SSH]	-152	140,192	23.793	20 FEB 2023 - 20 FEB 2023	PTRANS	DATIN SRI LIM SOW KENG [SSH]	-19,367	216,922	30.508
21 FEB 2023 - 21 FEB 2023	MIKROMB	MR YIM YUEN WAH [DIR/CEO]	-1,643	140,816	23.898	20 FEB 2023 - 20 FEB 2023	PTRANS	DATO' SRI CHEONG KONG FITT [DIR/CEO]	19,367	216,922	30.508
22 FEB 2023 - 22 FEB 2023	MIKROMB	MR YIM YUEN WAH [SSH]	-472	140,344	23.818	20 FEB 2023 - 20 FEB 2023	PTRANS	DATO' SRI CHEONG KONG FITT [SSH]	19,367	216,922	30.508
21 FEB 2023 - 21 FEB 2023	MIKROMB	MR YIM YUEN WAH [DIR/CEO]	-1,643	140,816	23.898	23 FEB 2023 - 23 FEB 2023	PWROOT	KUMPULAN WANG PERSARAAN (DIPERBADANKAN) [SSH]	-94	28,511	6.732
21 FEB 2023 - 21 FEB 2023	MIKROMB	MR YIM YUEN WAH [DIR/CEO]	-1,643	140,816	23.898	22 FEB 2023 - 22 FEB 2023	PWROOT	KUMPULAN WANG PERSARAAN (DIPERBADANKAN) [SSH]	-147	28,605	6.754
21 FEB 2023 - 21 FEB 2023	MIKROMB	MR YIM YUEN WAH [SSH]	-1,643	140,816	23.898	22 FEB 2023 - 22 FEB 2023	PWROOT	MR WONG TAK KEONG [SSH]	200	41,237	9.736
17 FEB 2023 - 20 FEB 2023	MIKROMB	MR LOW KHEK HENG @ LOW CHOON HUAT [SSH]	-3,986	98,789	16.766	21 FEB 2023 - 21 FEB 2023	PWROOT	KUMPULAN WANG PERSARAAN (DIPERBADANKAN) [SSH]	-58	28,752	6.792
23 FEB 2023 - 23 FEB 2023	MISC	KUMPULAN WANG PERSARAAN (DIPERBADANKAN) (KWAP)	-116	243,847	5.463	22 FEB 2023 - 22 FEB 2023	PW-	MR WONG TAK KEONG [SSH]	200	11,488	28.523
		[SSH]					ROOT-WA				

Notice Period is 19 Febr	uarv – 25 Fe	bruary 2023			
		,	Bought	No. of	Shares
Effective Change Date	Stock Name	Buyer/ Seller Name [Classification]	/ (Sold) ['000]	After Tra	de ['000]
			Total	Total	% Held
21 FEB 2023 - 21 FEB 2023	RCECAP	AMCORP GROUP BERHAD [SSH]	59	394,098	53.776
21 FEB 2023 - 21 FEB 2023 21 FEB 2023 - 21 FEB 2023	RCECAP	CEMPAKA EMPAYAR SDN BHD [SSH]  CLEAR GOAL SDN BHD [SSH]	59 59	394,098 394,098	53.776
21 FEB 2023 - 21 FEB 2023	RCECAP	TAN SRI AZMAN HASHIM [SSH]	59	429,494	58.606
22 FEB 2023 - 22 FEB 2023	RESINTC	DATIN GAN JEW [DIR/CEO]	204	103,383	53.179
22 FEB 2023 - 22 FEB 2023	RESINTC	DATIN GAN JEW [SSH]	204	103,383	53.179
22 FEB 2023 - 22 FEB 2023	RESINTC	DATO DR TEH KIM POO [DIR/CEO]	204	103,383	53.178
22 FEB 2023 - 22 FEB 2023	RESINTC	DATO' DR TEH KIM POO [SSH]	204	103,383	53.178
22 FEB 2023 - 22 FEB 2023	RESINTC	MISS WEI HWEI HONG [DIR/CEO]	204	13,751	7.073
22 FEB 2023 - 22 FEB 2023 22 FEB 2023 - 22 FEB 2023	RESINTC	MISS WEI HWEI HONG [SSH]	204	13,751	7.073
22 FEB 2023 - 22 FEB 2023	RESINTC	MR TEH LENG KANG [DIR/CEO]  MR TEH LENG KANG [SSH]	204	13,751	7.073
17 FEB 2023 - 20 FEB 2023	RESINTC	DATIN GAN JEW [DIR/CEO]	296	103,179	53.074
17 FEB 2023 - 20 FEB 2023	RESINTC	DATIN GAN JEW [SSH]	296	103,179	53.074
17 FEB 2023 - 20 FEB 2023	RESINTC	DATO DR TEH KIM POO [DIR/CEO]	296	103,179	53.073
17 FEB 2023 - 20 FEB 2023	RESINTC	DATO DR TEH KIM POO [SSH]	296	103,179	53.073
17 FEB 2023 - 20 FEB 2023	RESINTC	MISS WEI HWEI HONG [DIR/CEO]	296	13,547	6.968
17 FEB 2023 - 20 FEB 2023	RESINTC	MISS WEI HWEI HONG [SSH]	296	13,547	6.968
17 FEB 2023 - 20 FEB 2023	RESINTO	MR TEH LENG KANG [DIR/CEO]	296	13,547	6.968
17 FEB 2023 - 20 FEB 2023 22 FEB 2023 - 22 FEB 2023	RESINTC RGTBHD	MR TEH LENG KANG [SSH]  MR SEE SENG HONG [SSH]	296 500	13,547 57,554	6.968 5.624
16 FEB 2023 - 16 FEB 2023	RGTBHD	MR SEE HAN LIONG [SSH]	19,278	113,885	11.292
16 FEB 2023 - 16 FEB 2023	RGTBHD	MR SEE SENG HONG [SSH]	9,875	57,054	5.657
16 FEB 2023 - 20 FEB 2023	RGTBHD	MR SEE TECK WAH [SSH]	19,278	117,451	11.486
21 FEB 2023 - 21 FEB 2023	RHBBANK	EMPLOYEES PROVIDENT FUND BOARD [SSH]	-2,481	1,725,281	40.62
22 FEB 2023 - 22 FEB 2023	RHBBANK	KUMPULAN WANG PERSARAAN (DIPERBADANKAN) [SSH]	-37	241,881	5.695
20 FEB 2023 - 20 FEB 2023	RHBBANK	EMPLOYEES PROVIDENT FUND BOARD [SSH]	-1,121	1,727,762	40.678
16 FEB 2023 - 16 FEB 2023 15 FEB 2023 - 15 FEB 2023	RHBBANK	EMPLOYEES PROVIDENT FUND BOARD [SSH]  EMPLOYEES PROVIDENT FUND BOARD [SSH]	-1,163 -679	1,728,883	40.705
21 FEB 2023 - 21 FEB 2023	RL	DATO' WAN HASSAN BIN MOHD JAMIL [DIR/CEO]	-579	83,898	28.886
21 FEB 2023 - 21 FEB 2023	RL	DATO WAN HASSAN BIN MOHD JAMIL [SH]	-750	83,898	28.886
16 FEB 2023 - 17 FEB 2023	SAUDEE	MR TAY BEN SENG BENSON [DIR/CEO]	-14,005	72,000	6.314
16 FEB 2023 - 17 FEB 2023	SAUDEE	MR TAY BEN SENG BENSON [SSH]	-14,005	72,000	6.314
21 FEB 2023 - 21 FEB 2023	SCGM	MR LEE HOCK MENG [DIR/CEO]	-3,016	5,343	2.775
22 FEB 2023 - 22 FEB 2023	SEG	DATO' SRI NICHOLAS RUPERT HEYLETT BLOY [DIR/CEO]	-20,000	708,360	57.893
22 FEB 2023 - 22 FEB 2023	SEG	DATO' SRI NICHOLAS RUPERT HEYLETT BLOY [SSH]	-20,000	708,360	57.893
22 FEB 2023 - 22 FEB 2023 22 FEB 2023 - 22 FEB 2023	SEG	HAL HOLDING N.V. [SSH] HAL INVESTMENTS (ASIA) LTD [SSH]	-20,000	708,360	57.893 57.893
22 FEB 2023 - 22 FEB 2023	SEG	HAL TRUST [SSH]	-20,000	708,360	57.893
22 FEB 2023 - 22 FEB 2023	SEG	NAVIS ASIA FUND VI G.P. LTD [SSH]	-20,000	708,360	57.893
22 FEB 2023 - 22 FEB 2023	SEG	NAVIS CAPITAL PARTNERS LIMITED [SSH]	-20,000	708,360	57.893
22 FEB 2023 - 22 FEB 2023	SEG	NAVIS GP INVESTMENT HOLDCO LTD [SSH]	-20,000	708,360	57.893
22 FEB 2023 - 22 FEB 2023	SEG	PINNACLE HERITAGE SOLUTIONS SDN BHD [SSH]	-20,000	708,360	57.893
22 FEB 2023 - 22 FEB 2023	SEG	RICHARD ELLETSON FOYSTON [SSH]	-20,000	708,360	57.893
22 FEB 2023 - 22 FEB 2023 22 FEB 2023 - 22 FEB 2023	SEG SEG	RODNEY CHADWICK MUSE [SSH]  SMARTUNI 1 LTD [SSH]	-20,000	708,360 708,360	57.893 57.893
22 FEB 2023 - 22 FEB 2023	SEG	TAN SRI HII CHII KOK @ HII CHEE KOK [DIR/CEO]	-20,000	708,360	57.893
22 FEB 2023 - 22 FEB 2023	SEG	TAN SRI HII CHII KOK @ HII CHEE KOK [SSH]	-20,000	708,360	57.893
22 FEB 2023 - 22 FEB 2023	SEM	TAN SRI DATO' SERI VINCENT TAN CHEE YIOUN [SSH]	15	362,769	32.681
20 FEB 2023 - 21 FEB 2023	SEM	TAN SRI DATO' SERI VINCENT TAN CHEE YIOUN [SSH]	13	362,754	32.679
22 FEB 2023 - 22 FEB 2023	SERNKOU	MR LOW PENG SIAN @ CHUA PENG SIAN [DIR/CEO]	12,000	6,050	6.549
21 FEB 2023 - 21 FEB 2023	SIME	AMANAHRAYA TRUSTEES BERHAD - AMANAH SAHAM BUMIPUTERA [SSH]	-1,911	2,645,499	38.815
16 FEB 2023 - 17 FEB 2023	SIME	EMPLOYEES PROVIDENT FUND BOARD [SSH]	6,522	840,312	12.329
17 FEB 2023 - 17 FEB 2023	SIME	AMANAHRAYA TRUSTEES BERHAD - AMANAH SAHAM BUMIPUTERA [SSH]	-3,586	2,647,410	38.843
16 FEB 2023 - 16 FEB 2023	SIME	AMANAHRAYA TRUSTEES BERHAD - AMANAH SAHAM	-3,726	2,650,996	38.896
15 EED 2022 45 EED 2022	CILAE	BUMIPUTERA [SSH]	1.770		10.004
15 FEB 2023 - 15 FEB 2023 20 FEB 2023 - 20 FEB 2023	SIME	EMPLOYEES PROVIDENT FUND BOARD [SSH]  EMPLOYEES PROVIDENT FUND BOARD [SSH]	1,778	986,325	12.234
17 FEB 2023 - 17 FEB 2023	SIMEPLI	EMPLOYEES PROVIDENT FUND BOARD [SSH]	77	985,664	14.252
16 FEB 2023 - 16 FEB 2023	SIMEPLT	EMPLOYEES PROVIDENT FUND BOARD [SSH]	461	985,587	14.251
15 FEB 2023 - 15 FEB 2023	SIMEPLT	EMPLOYEES PROVIDENT FUND BOARD [SSH]	3,088	985,126	14.245
21 FEB 2023 - 21 FEB 2023	SKPRES	EMPLOYEES PROVIDENT FUND BOARD [SSH]	-46	100,610	6.44
20 FEB 2023 - 20 FEB 2023	SKPRES	EMPLOYEES PROVIDENT FUND BOARD [SSH]	-70	100656	6.443
17 FEB 2023 - 17 FEB 2023 20 FEB 2023 - 20 FEB 2023	SKPRES	EMPLOYEES PROVIDENT FUND BOARD [SSH]  KUMPULAN WANG PERSARAAN (DIPERBADANKAN) [SSH]	-27 17	128 961	6.447 8.254
16 FEB 2023 - 20 FEB 2023	SKPRES	EMPLOYEES PROVIDENT FUND BOARD [SSH]	-100	128,961 100,752	6.449
15 FEB 2023 - 15 FEB 2023	SKPRES	EMPLOYEES PROVIDENT FUND BOARD [SSH]	716	100,752	6.455
15 FEB 2023 - 15 FEB 2023	SMI	HONSIN APPAREL SDN. BHD. [SSH]	15,713	15,713	7.485
15 FEB 2023 - 15 FEB 2023	SMI	PROLEXUS BERHAD [SSH]	15,713	15,713	7.485
22 FEB 2023 - 22 FEB 2023	SOLID	KER MIN CHOO [DIR/CEO]	130	111,410	21.451
22 FEB 2023 - 22 FEB 2023	SOLID	MR KER MIN CHOO [SSH]	130	111,410	21.451
17 FEB 2023 - 17 FEB 2023	SPSETIA	EMPLOYEES PROVIDENT FUND BOARD [SSH]	-262	235,927	5.789
22 FEB 2023 - 23 FEB 2023 22 FEB 2023 - 23 FEB 2023	SRIDGE	DATO' KHOO YIK CHOU [DIR/CEO]  DATO' KHOO YIK CHOU [SSH]	171	16,401	8.115
21 FEB 2023 - 21 FEB 2023	STAR	AMANAHRAYA TRUSTEES BERHAD - AMANAH SAHAM	-1,000	47000	6.485
		BUMIPUTERA [SSH]	1		
17 FEB 2023 - 17 FEB 2023	STAR	AMANAHRAYA TRUSTEES BERHAD - AMANAH SAHAM BUMIPUTERA [SSH]	-240	48000	6.623
16 FEB 2023 - 16 FEB 2023	STAR	AMANAHRAYA TRUSTEES BERHAD - AMANAH SAHAM	-73	48,240	6.656
21 FEB 2023 - 21 FEB 2023	SLINCON	BUMIPUTERA [SSH]  EMPLOYEES PROVIDENT FLIND BOARD [SSH]	19	122 202	9.562
21 FEB 2023 - 21 FEB 2023 20 FEB 2023 - 20 FEB 2023	SUNCON	EMPLOYEES PROVIDENT FUND BOARD [SSH]  EMPLOYEES PROVIDENT FUND BOARD [SSH]	19	123,283 123,263	9.562
17 FEB 2023 - 17 FEB 2023	SUNCON	EMPLOYEES PROVIDENT FUND BOARD [SSH]	300	123,203	9.549
16 FEB 2023 - 16 FEB 2023	SUNCON	EMPLOYEES PROVIDENT FUND BOARD [SSH]	274	122,820	9.526
21 FEB 2023 - 21 FEB 2023	SUNWAY	EMPLOYEES PROVIDENT FUND BOARD [SSH]	250	412,700	8.44
20 FEB 2023 - 20 FEB 2023	SUNWAY	EMPLOYEES PROVIDENT FUND BOARD [SSH]	396	412,470	8.44
17 FEB 2023 - 17 FEB 2023	SUNWAY	EMPLOYEES PROVIDENT FUND BOARD [SSH]	292	413,134	8.45
		EMPLOYEES PROVIDENT FUND BOARD [SSH]			-

Notice Period is 19 Febr	uary – 25 Fe	bruary 2023				
Effective Change Date	Stock Name	Buyer/ Seller Name [Classification]	Bought / (Sold) ['000]	No. of Shares After Trade ['000]		
15 EER 2022 45 EER 2022	CHRISTIAN	EMPLOYEES PROVIDENT FUND BOARD [SSH]	Total	Total	% Held	
15 FEB 2023 - 15 FEB 2023 23 FEB 2023 - 23 FEB 2023	SUNWAY	DATO WONG KUO HEA [DIR/CEO]	100	414,631	8.48 31.619	
23 FEB 2023 - 23 FEB 2023 23 FEB 2023 - 23 FEB 2023	SWKPLNT	DATO WONG KUO HEA [SIR]	151	88,228 88,228	31.619	
22 FEB 2023 - 22 FEB 2023	SWKPLNT	DATO WONG KUO HEA [DIR/CEO]	242	88,077	31.565	
22 FEB 2023 - 22 FEB 2023	SWKPLNT	DATO WONG KUO HEA [SSH]	242	88,077	31.565	
16 FEB 2023 - 16 FEB 2023	TENAGA	EMPLOYEES PROVIDENT FUND BOARD [SSH]	143	925,635	16.09	
15 FEB 2023 - 15 FEB 2023	TENAGA	EMPLOYEES PROVIDENT FUND BOARD [SSH]	-92	925,492	16.09	
23 FEB 2023 - 23 FEB 2023	TIMECOM	KUMPULAN WANG PERSARAAN (DIPERBADANKAN)	-138	106,384	5.786	
21 FEB 2023 - 21 FEB 2023	TIMECOM	("KWAP") [SSH]  EMPLOYEES PROVIDENT FUND BOARD [SSH]	-32	96853	5.268	
22 FEB 2023 - 22 FEB 2023	TIMECOM	KUMPULAN WANG PERSARAAN (DIPERBADANKAN)	569	106522	5.794	
		("KWAP") [SSH]				
20 FEB 2023 - 20 FEB 2023	TIMECOM	EMPLOYEES PROVIDENT FUND BOARD [SSH]	-717	96885	5.27	
17 FEB 2023 - 17 FEB 2023	TIMECOM	EMPLOYEES PROVIDENT FUND BOARD [SSH]	-302	97602	5.309	
20 FEB 2023 - 20 FEB 2023	TIMECOM	KUMPULAN WANG PERSARAAN (DIPERBADANKAN) ("KWAP") [SSH]	168	105953	5.763	
16 FEB 2023 - 16 FEB 2023	TIMECOM	EMPLOYEES PROVIDENT FUND BOARD [SSH]	-87	97904	5.325	
15 FEB 2023 - 15 FEB 2023	TIMECOM	EMPLOYEES PROVIDENT FUND BOARD [SSH]	-880	97991	5.33	
21 FEB 2023 - 21 FEB 2023	TM	EMPLOYEE PROVIDENT FUND BOARD (EPF BOARD) [SSH]	322	638342	16.702	
22 FEB 2023 - 22 FEB 2023	TM	KUMPULAN WANG PERSARAAN (DIPERBADANKAN) [SSH]	-222	414126	10.836	
20 FEB 2023 - 20 FEB 2023 20 FEB 2023 - 20 FEB 2023	TM	EMPLOYEE PROVIDENT FUND BOARD (EPF BOARD) [SSH]  KUMPULAN WANG PERSARAAN (DIPERBADANKAN) [SSH]	1,239	638643 414348	16.71	
16 FEB 2023 - 20 FEB 2023	TM	EMPLOYEE PROVIDENT FUND BOARD (EPF BOARD) [SSH]	2,398	627924	16.429	
15 FEB 2023 - 15 FEB 2023	TM	EMPLOYEE PROVIDENT FUND BOARD (EPF BOARD) [SSH]	-6	625526	16.371	
14 FEB 2023 - 14 FEB 2023	TRIVE	MR H'NG BOK CHUAN [SSH]	-12,000	65604	5.192	
22 FEB 2023 - 22 FEB 2023	TWL	DATIN SEK CHIAN NEE [DIR/CEO]	185	1180560	29.638	
22 FEB 2023 - 22 FEB 2023	TWL	DATIN SEK CHIAN NEE [SSH]	185	1180560	29.638	
22 FEB 2023 - 22 FEB 2023	TWL	DATO' TAN WEI LIAN [DIR/CEO]	185	1180560	29.638	
22 FEB 2023 - 22 FEB 2023	TWL	DATO' TAN WEI LIAN [SSH]	185	1180560	29.638	
22 FEB 2023 - 22 FEB 2023	TWL	MISS TAN LEE CHIN [DIR/CEO]	185	1180560	29.638	
22 FEB 2023 - 22 FEB 2023	TWL	MISS TAN LEE CHIN [SSH]	185	1180560	29.638	
22 FEB 2023 - 22 FEB 2023 21 FEB 2023 - 21 FEB 2023	TWL	TWL CAPITAL BERHAD [SSH]  URUSHARTA JAMAAH SDN BHD [SSH]	185 46	1180560 319047	29.638 6.307	
20 FEB 2023 - 20 FEB 2023	UEMS	URUSHARTA JAMAAH SDN BHD [SSH]	160	319047	6.307	
16 FEB 2023 - 16 FEB 2023	UEMS	URUSHARTA JAMAAH SDN BHD [SSH]	98	318841	6.303	
15 FEB 2023 - 15 FEB 2023	UEMS	URUSHARTA JAMAAH SDN BHD [SSH]	17	318743	6.301	
21 FEB 2023 - 21 FEB 2023	UMW	EMPLOYEES PROVIDENT FUND BOARD [SSH]	-886	119358	10.216	
20 FEB 2023 - 20 FEB 2023	UMW	EMPLOYEES PROVIDENT FUND BOARD [SSH]	-530	120243	10.292	
17 FEB 2023 - 17 FEB 2023	UMW	EMPLOYEES PROVIDENT FUND BOARD [SSH]	-356	120772	10.338	
16 FEB 2023 - 16 FEB 2023	UMW	EMPLOYEES PROVIDENT FUND BOARD [SSH]	-487	121128	10.368	
15 FEB 2023 - 15 FEB 2023	UMW	EMPLOYEES PROVIDENT FUND BOARD [SSH]	-120	121614	10.41	
21 FEB 2023 - 21 FEB 2023	UNIQUE	MR LIEW SEN HOI [DIR/CEO]	-4,010	274219	68.555	
17 FEB 2023 - 17 FEB 2023	VELESTO	PERMODALAN NASIONAL BERHAD [SSH]	-8,000	584064	7.109	
17 FEB 2023 - 17 FEB 2023 16 FEB 2023 - 16 FEB 2023	VELESTO VELESTO	YAYASAN PELABURAN BUMIPUTRA [SSH] PERMODALAN NASIONAL BERHAD [SSH]	-8,000 -8,000	584064 592064	7.109 7.207	
16 FEB 2023 - 16 FEB 2023	VELESTO	YAYASAN PELABURAN BUMIPUTRA [SSH]	-8,000	592064	7.207	
24 FEB 2023 - 24 FEB 2023	VS	DATUK BEH KIM LING [DIR/CEO]	330	574827	14.941	
24 FEB 2023 - 24 FEB 2023	VS	DATUK BEH KIM LING [SSH]	330	574827	14.941	
24 FEB 2023 - 24 FEB 2023	VS	MR BEH CHERN WEI [DIR/CEO]	1,156	122606	3.187	
21 FEB 2023 - 21 FEB 2023	VS	EMPLOYEES PROVIDENT FUND BOARD [SSH]	3,000	236396	6.14	
20 FEB 2023 - 20 FEB 2023	VS	EMPLOYEES PROVIDENT FUND BOARD [SSH]	3,000	233396	6.067	
17 FEB 2023 - 17 FEB 2023	VS	EMPLOYEES PROVIDENT FUND BOARD [SSH]	250	230396	5.989	
16 FEB 2023 - 16 FEB 2023	VS	EMPLOYEES PROVIDENT FUND BOARD [SSH]	3,000	230146	5.982	
21 FEB 2023 - 21 FEB 2023 21 FEB 2023 - 21 FEB 2023	WIDAD	TAN SRI MUHAMMAD IKMAL OPAT BIN ABDULLAH [SSH] WIDAD BUSINESS GROUP SDN. BHD. [SSH]	-1,350 -750	1415916 1236338	50.197 43.83	
20 FEB 2023 - 20 FEB 2023	WIDAD	TAN SRI MUHAMMAD IKMAL OPAT BIN ABDULLAH [SSH]	-3,030	1417266	50.245	
17 FEB 2023 - 17 FEB 2023	WIDAD	TAN SRI MUHAMMAD IKMAL OPAT BIN ABDULLAH [SSH]	600	1420296	50.352	
23 FEB 2023 - 23 FEB 2023	WPRTS	KUMPULAN WANG PERSARAAN (DIPERBADANKAN) [SSH]	8	233599	6.85	
20 FEB 2023 - 20 FEB 2023	WPRTS	EMPLOYEES PROVIDENT FUND BOARD [SSH]	12	307615	9.021	
20 FEB 2023 - 20 FEB 2023	WPRTS	KUMPULAN WANG PERSARAAN (DIPERBADANKAN) [SSH]	8	233591	6.85	
16 FEB 2023 - 16 FEB 2023	WPRTS	EMPLOYEES PROVIDENT FUND BOARD [SSH]	29	307603	9.021	
			-			
17 FEB 2023 - 17 FEB 2023	WPRTS	KUMPULAN WANG PERSARAAN (DIPERBADANKAN) [SSH]	8	233584	6.85	
15 FEB 2023 - 15 FEB 2023	WPRTS	EMPLOYEES PROVIDENT FUND BOARD [SSH]	234	307574	9.02	
15 FEB 2023 - 15 FEB 2023 06 DEC 2022 - 07 DEC 2022	WPRTS YBS	EMPLOYEES PROVIDENT FUND BOARD [SSH] DATO PAHAMIN AB RAJAB [DIR/CEO]	234	307574 60	9.02 0.024	
15 FEB 2023 - 15 FEB 2023	WPRTS	EMPLOYEES PROVIDENT FUND BOARD [SSH]	234	307574	9.02	
15 FEB 2023 - 15 FEB 2023 06 DEC 2022 - 07 DEC 2022 21 FEB 2023 - 21 FEB 2023	WPRTS YBS YEWLEE	EMPLOYEES PROVIDENT FUND BOARD [SSH]  DATO PAHAMIN AB RAJAB [DIR/CEO]  MADAM CHEE WAI YING [DIR/CEO]	234 -935 1,000	307574 60 343261	9.02 0.024 64.47	
15 FEB 2023 - 15 FEB 2023 06 DEC 2022 - 07 DEC 2022 21 FEB 2023 - 21 FEB 2023 21 FEB 2023 - 21 FEB 2023	WPRTS YBS YEWLEE YEWLEE	EMPLOYEES PROVIDENT FUND BOARD [SSH]  DATO PAHAMIN AB RAJAB [DIR/CEO]  MADAM CHEE WAI YING [DIR/CEO]  MADAM CHEE WAI YING [SSH]	234 -935 1,000	307574 60 343261 343261	9.02 0.024 64.47 64.47	
15 FEB 2023 - 15 FEB 2023 06 DEC 2022 - 07 DEC 2022 21 FEB 2023 - 21 FEB 2023 21 FEB 2023 - 21 FEB 2023 21 FEB 2023 - 21 FEB 2023	WPRTS YBS YEWLEE YEWLEE YEWLEE	EMPLOYEES PROVIDENT FUND BOARD [SSH]  DATO PAHAMIN AB RAJAB [DIR/CEO]  MADAM CHEE WAI YING [DIR/CEO]  MADAM CHEE WAI YING [SSH]  MR ANG LEE LEONG [DIR/CEO]	234 -935 1,000 1,000	307574 60 343261 343261 387205	9.02 0.024 64.47 64.47 72.723	
15 FEB 2023 - 15 FEB 2023 06 DEC 2022 - 07 DEC 2022 21 FEB 2023 - 21 FEB 2023 21 FEB 2023 - 21 FEB 2023 21 FEB 2023 - 21 FEB 2023 21 FEB 2023 - 21 FEB 2023	WPRTS YBS YEWLEE YEWLEE YEWLEE YEWLEE	EMPLOYEES PROVIDENT FUND BOARD [SSH]  DATO PAHAMIN AB RAJAB [DIR/CEO]  MADAM CHEE WAI YING [DIR/CEO]  MADAM CHEE WAI YING [SSH]  MR ANG LEE LEONG [DIR/CEO]  MR ANG LEE LEONG [SSH]	234 -935 1,000 1,000 1,000	307574 60 343261 343261 387205 387205	9.02 0.024 64.47 64.47 72.723	
15 FEB 2023 - 15 FEB 2023 06 DEC 2022 - 07 DEC 2022 21 FEB 2023 - 21 FEB 2023 21 FEB 2023 - 21 FEB 2023	WPRTS YBS YEWLEE YEWLEE YEWLEE YEWLEE YEWLEE	EMPLOYEES PROVIDENT FUND BOARD [SSH]  DATO PAHAMIN AB RAJAB [DIR/CEO]  MADAM CHEE WAI YING [DIR/CEO]  MADAM CHEE WAI YING [SSH]  MR ANG LEE LEONG [DIR/CEO]  MR ANG LEE SENG [DIR/CEO]  MR ANG LEE SENG [DIR/CEO]  MR ANG LEE SENG [SSH]  MADAM CHEE WAI YING [DIR/CEO]	234 -935 1,000 1,000 1,000 1,000	307574 60 343261 343261 387205 387205 341761	9.02 0.024 64.47 64.47 72.723 72.723 64.188	
15 FEB 2023 - 15 FEB 2023 06 DEC 2022 - 07 DEC 2022 21 FEB 2023 - 21 FEB 2023 21 FEB 2023 - 21 FEB 2023 20 FEB 2023 - 20 FEB 2023 20 FEB 2023 - 20 FEB 2023	WPRTS YBS YEWLEE YEWLEE YEWLEE YEWLEE YEWLEE YEWLEE YEWLEE YEWLEE YEWLEE	EMPLOYEES PROVIDENT FUND BOARD [SSH]  DATO PAHAMIN AB RAJAB [DIR/CEO]  MADAM CHEE WAI YING [DIR/CEO]  MADAM CHEE WAI YING [SSH]  MR ANG LEE LEONG [DIR/CEO]  MR ANG LEE SENG [SSH]  MADAM CHEE WAI YING [DIR/CEO]  MADAM CHEE WAI YING [DIR/CEO]	234 -935 1,000 1,000 1,000 1,000 1,000 1,000 1,000 1,000	307574 60 343261 343261 387205 387205 341761 341761 342261	9.02 0.024 64.47 64.47 72.723 72.723 64.188 64.188 64.282 64.282	
15 FEB 2023 - 15 FEB 2023 06 DEC 2022 - 07 DEC 2022 21 FEB 2023 - 21 FEB 2023 21 FEB 2023 - 21 FEB 2023 20 FEB 2023 - 20 FEB 2023 20 FEB 2023 - 20 FEB 2023 20 FEB 2023 - 20 FEB 2023	WPRTS YBS YEWLEE	EMPLOYEES PROVIDENT FUND BOARD [SSH]  DATO PAHAMIN AB RAJAB [DIR/CEO]  MADAM CHEE WAI YING [DIR/CEO]  MADAM CHEE WAI YING [SSH]  MR ANG LEE LEONG [DIR/CEO]  MR ANG LEE SENG [DIR/CEO]  MR ANG LEE SENG [DIR/CEO]  MR ANG LEE SENG [SSH]  MADAM CHEE WAI YING [DIR/CEO]  MADAM CHEE WAI YING [DIR/CEO]  MR ANG LEE LEONG [DIR/CEO]	234 -935 1,000 1,000 1,000 1,000 1,000 1,000 1,000 1,000 1,000	307574 60 343261 343261 387205 387205 341761 341761 342261 342261 386205	9.02 0.024 64.47 64.47 72.723 72.723 64.188 64.282 64.282 72.535	
15 FEB 2023 - 15 FEB 2023  06 DEC 2022 - 07 DEC 2022  21 FEB 2023 - 21 FEB 2023  20 FEB 2023 - 20 FEB 2023	WPRTS YBS YEWLEE	EMPLOYEES PROVIDENT FUND BOARD [SSH]  DATO PAHAMIN AB RAJAB [DIR/CEO]  MADAM CHEE WAI YING [DIR/CEO]  MADAM CHEE WAI YING [SSH]  MR ANG LEE LEONG [DIR/CEO]  MR ANG LEE LEONG [SSH]  MR ANG LEE SENG [DIR/CEO]  MR ANG LEE SENG [SSH]  MADAM CHEE WAI YING [DIR/CEO]  MADAM CHEE WAI YING [DIR/CEO]  MR ANG LEE LEONG [DIR/CEO]  MR ANG LEE LEONG [DIR/CEO]  MR ANG LEE LEONG [DIR/CEO]	234 -935 1,000 1,000 1,000 1,000 1,000 1,000 1,000 1,000 1,000 1,000 1,000	307574 60 343261 343261 387205 387205 341761 341761 342261 342261 386205 386205	9.02 0.024 64.47 64.47 72.723 72.723 64.188 64.282 64.282 72.535 72.535	
15 FEB 2023 - 15 FEB 2023  06 DEC 2022 - 07 DEC 2022  21 FEB 2023 - 21 FEB 2023  20 FEB 2023 - 20 FEB 2023	WPRTS YBS YEWLEE	EMPLOYEES PROVIDENT FUND BOARD [SSH]  DATO PAHAMIN AB RAJAB [DIR/CEO]  MADAM CHEE WAI YING [DIR/CEO]  MADAM CHEE WAI YING [SSH]  MR ANG LEE LEONG [DIR/CEO]  MR ANG LEE LEONG [SSH]  MR ANG LEE SENG [DIR/CEO]  MR ANG LEE SENG [SSH]  MADAM CHEE WAI YING [DIR/CEO]  MADAM CHEE WAI YING [DIR/CEO]  MR ANG LEE LEONG [DIR/CEO]	234 -935 1,000 1,000 1,000 1,000 1,000 1,000 1,000 1,000 1,000 1,000 1,000 1,000	307574 60 343261 387205 387205 341761 341761 342261 342261 386205 386205 340761	9.02 0.024 64.47 64.47 72.723 72.723 64.188 64.282 64.282 72.535 72.535 64	
15 FEB 2023 - 15 FEB 2023  06 DEC 2022 - 07 DEC 2022  21 FEB 2023 - 21 FEB 2023  20 FEB 2023 - 20 FEB 2023	WPRTS YBS YEWLEE	EMPLOYEES PROVIDENT FUND BOARD [SSH]  DATO PAHAMIN AB RAJAB [DIR/CEO]  MADAM CHEE WAI YING [DIR/CEO]  MADAM CHEE WAI YING [SSH]  MR ANG LEE LEONG [DIR/CEO]  MR ANG LEE LEONG [SSH]  MR ANG LEE SENG [DIR/CEO]  MR ANG LEE SENG [SSH]  MADAM CHEE WAI YING [DIR/CEO]  MADAM CHEE WAI YING [DIR/CEO]  MR ANG LEE LEONG [DIR/CEO]  MR ANG LEE LEONG [DIR/CEO]  MR ANG LEE LEONG [DIR/CEO]	234 -935 1,000 1,000 1,000 1,000 1,000 1,000 1,000 1,000 1,000 1,000 1,000	307574 60 343261 343261 387205 387205 341761 341761 342261 342261 386205 386205	9.02 0.024 64.47 64.47 72.723 72.723 64.188 64.282 64.282 72.535 72.535	
15 FEB 2023 - 15 FEB 2023  06 DEC 2022 - 07 DEC 2022  21 FEB 2023 - 21 FEB 2023  20 FEB 2023 - 20 FEB 2023	WPRTS YBS YEWLEE	EMPLOYEES PROVIDENT FUND BOARD [SSH]  DATO PAHAMIN AB RAJAB [DIR/CEO]  MADAM CHEE WAI YING [DIR/CEO]  MADAM CHEE WAI YING [SSH]  MR ANG LEE LEONG [DIR/CEO]  MR ANG LEE LEONG [SSH]  MR ANG LEE SENG [DIR/CEO]  MR ANG LEE SENG [SSH]  MADAM CHEE WAI YING [DIR/CEO]  MADAM CHEE WAI YING [SSH]  MR ANG LEE LEONG [SSH]  MR ANG LEE SENG [DIR/CEO]  MR ANG LEE SENG [DIR/CEO]  MR ANG LEE SENG [DIR/CEO]	234 -935 1,000 1,000 1,000 1,000 1,000 1,000 1,000 1,000 1,000 1,000 1,000 1,000 1,000	307574 60 343261 387205 387205 341761 341761 342261 342261 386205 386205 340761 340761	9.02 0.024 64.47 72.723 72.723 64.188 64.282 64.282 72.535 64 64	
15 FEB 2023 - 15 FEB 2023  06 DEC 2022 - 07 DEC 2022  21 FEB 2023 - 21 FEB 2023  20 FEB 2023 - 20 FEB 2023	WPRTS YBS YEWLEE	EMPLOYEES PROVIDENT FUND BOARD [SSH]  DATO PAHAMIN AB RAJAB [DIR/CEO]  MADAM CHEE WAI YING [DIR/CEO]  MADAM CHEE WAI YING [SSH]  MR ANG LEE LEONG [DIR/CEO]  MR ANG LEE LEONG [SSH]  MR ANG LEE SENG [DIR/CEO]  MR ANG LEE SENG [SSH]  MADAM CHEE WAI YING [DIR/CEO]  MADAM CHEE WAI YING [SSH]  MR ANG LEE LEONG [SSH]  MR ANG LEE SENG [DIR/CEO]  MR ANG LEE SENG [DIR/CEO]  MR ANG LEE SENG [DIR/CEO]  MR ANG LEE SENG [SSH]  KUMPULAN WANG PERSARAAN (DIPERBADANKAN) [SSH]	234 -935 1,000 1,000 1,000 1,000 1,000 1,000 1,000 1,000 1,000 1,000 1,000 1,000 1,000 1,000 1,000	307574 60 343261 387205 387205 341761 341761 342261 342261 386205 386205 340761 340761 198518	9.02 0.024 64.47 72.723 72.723 64.188 64.282 64.282 72.535 72.535 64 64 68	
15 FEB 2023 - 15 FEB 2023  06 DEC 2022 - 07 DEC 2022  21 FEB 2023 - 21 FEB 2023  20 FEB 2023 - 20 FEB 2023  21 FEB 2023 - 20 FEB 2023  21 FEB 2023 - 20 FEB 2023	WPRTS YBS YEWLEE YINSON	EMPLOYEES PROVIDENT FUND BOARD [SSH]  DATO PAHAMIN AB RAJAB [DIR/CEO]  MADAM CHEE WAI YING [DIR/CEO]  MADAM CHEE WAI YING [SSH]  MR ANG LEE LEONG [DIR/CEO]  MR ANG LEE LEONG [SSH]  MR ANG LEE SENG [DIR/CEO]  MR ANG LEE SENG [SSH]  MADAM CHEE WAI YING [DIR/CEO]  MADAM CHEE WAI YING [SSH]  MR ANG LEE LEONG [SSH]  MR ANG LEE LEONG [DIR/CEO]  MR ANG LEE LEONG [SSH]  MR ANG LEE LEONG [SSH]  MR ANG LEE LEONG [SSH]  MR ANG LEE SENG [DIR/CEO]  MR ANG LEE SENG [SSH]  KUMPULAN WANG PERSARAAN (DIPERBADANKAN) [SSH]  EMPLOYEES PROVIDENT FUND BOARD [SSH]	234 -935 1,000	307574 60 343261 387205 387205 341761 341761 342261 342261 386205 386205 340761 340761 198518 501485	9.02 0.024 64.47 72.723 72.723 64.188 64.282 64.282 72.535 64 64 64 68 61.311	
15 FEB 2023 - 15 FEB 2023  06 DEC 2022 - 07 DEC 2022  21 FEB 2023 - 21 FEB 2023  20 FEB 2023 - 20 FEB 2023  21 FEB 2023 - 20 FEB 2023  22 FEB 2023 - 21 FEB 2023  23 FEB 2023 - 21 FEB 2023  24 FEB 2023 - 21 FEB 2023  25 FEB 2023 - 21 FEB 2023  26 FEB 2023 - 21 FEB 2023  27 FEB 2023 - 22 FEB 2023	WPRTS YBS YEWLEE YINSON YINSON	EMPLOYEES PROVIDENT FUND BOARD [SSH]  DATO PAHAMIN AB RAJAB [DIR/CEO]  MADAM CHEE WAI YING [DIR/CEO]  MADAM CHEE WAI YING [SSH]  MR ANG LEE LEONG [DIR/CEO]  MR ANG LEE LEONG [SSH]  MR ANG LEE SENG [DIR/CEO]  MR ANG LEE SENG [DIR/CEO]  MR ANG LEE SENG [SSH]  MADAM CHEE WAI YING [DIR/CEO]  MADAM CHEE WAI YING [SSH]  MR ANG LEE LEONG [SSH]  MR ANG LEE LEONG [DIR/CEO]  MR ANG LEE SENG [DIR/CEO]  MR ANG LEE SENG [DIR/CEO]  MR ANG LEE SENG [SSH]  KUMPULAN WANG PERSARAAN (DIPERBADANKAN) [SSH]  EMPLOYEES PROVIDENT FUND BOARD [SSH]  KUMPULAN WANG PERSARAAN (DIPERBADANKAN) [SSH]	234 -935 1,000	307574 60 343261 387205 387205 341761 341761 342261 342261 386205 386205 340761 340761 198518 501485 200117	9.02 0.024 64.47 72.723 72.723 64.188 64.282 64.282 72.535 64 64 685 17.311 6.907	
15 FEB 2023 - 15 FEB 2023  06 DEC 2022 - 07 DEC 2022  21 FEB 2023 - 21 FEB 2023  20 FEB 2023 - 20 FEB 2023  21 FEB 2023 - 20 FEB 2023  22 FEB 2023 - 21 FEB 2023  23 FEB 2023 - 21 FEB 2023  24 FEB 2023 - 21 FEB 2023  25 FEB 2023 - 21 FEB 2023  26 FEB 2023 - 21 FEB 2023  27 FEB 2023 - 22 FEB 2023  28 FEB 2023 - 22 FEB 2023  29 FEB 2023 - 22 FEB 2023  20 FEB 2023 - 22 FEB 2023	WPRTS YBS YEWLEE YINSON YINSON YINSON	EMPLOYEES PROVIDENT FUND BOARD [SSH]  DATO PAHAMIN AB RAJAB [DIR/CEO]  MADAM CHEE WAI YING [DIR/CEO]  MADAM CHEE WAI YING [SSH]  MR ANG LEE LEONG [DIR/CEO]  MR ANG LEE LEONG [SSH]  MR ANG LEE SENG [DIR/CEO]  MR ANG LEE SENG [DIR/CEO]  MADAM CHEE WAI YING [DIR/CEO]  MADAM CHEE WAI YING [DIR/CEO]  MADAM CHEE WAI YING [SSH]  MR ANG LEE LEONG [DIR/CEO]  MR ANG LEE SENG [DIR/CEO]  MR ANG LEE SENG [DIR/CEO]  MR ANG LEE SENG [SSH]  KUMPULAN WANG PERSARAAN (DIPERBADANKAN) [SSH]  EMPLOYEES PROVIDENT FUND BOARD [SSH]  KUMPULAN WANG PERSARAAN (DIPERBADANKAN) [SSH]  EMPLOYEES PROVIDENT FUND BOARD [SSH]	234 -935 1,000 1,000 1,000 1,000 1,000 1,000 1,000 1,000 1,000 1,000 1,000 1,000 1,000 1,000 2,000 1,000	307574 60 343261 343261 387205 387205 341761 341761 342261 342261 342261 340761 340761 198518 501485 200117 502352	9.02 0.024 64.47 72.723 72.723 64.188 64.188 64.282 72.535 72.535 64 64 6.85 17.311 6.907 17.341	
15 FEB 2023 - 15 FEB 2023  06 DEC 2022 - 07 DEC 2022  21 FEB 2023 - 21 FEB 2023  20 FEB 2023 - 20 FEB 2023  21 FEB 2023 - 21 FEB 2023  22 FEB 2023 - 22 FEB 2023  23 FEB 2023 - 22 FEB 2023  24 FEB 2023 - 21 FEB 2023  25 FEB 2023 - 22 FEB 2023  26 FEB 2023 - 22 FEB 2023  27 FEB 2023 - 20 FEB 2023  28 FEB 2023 - 20 FEB 2023  29 FEB 2023 - 20 FEB 2023  20 FEB 2023 - 20 FEB 2023  20 FEB 2023 - 20 FEB 2023	WPRTS YBS YEWLEE YINSON YINSON YINSON YINSON	EMPLOYEES PROVIDENT FUND BOARD [SSH]  DATO PAHAMIN AB RAJAB [DIR/CEO]  MADAM CHEE WAI YING [DIR/CEO]  MADAM CHEE WAI YING [SSH]  MR ANG LEE LEONG [DIR/CEO]  MR ANG LEE LEONG [SSH]  MR ANG LEE SENG [DIR/CEO]  MR ANG LEE SENG [DIR/CEO]  MR ANG LEE SENG [SSH]  MADAM CHEE WAI YING [DIR/CEO]  MADAM CHEE WAI YING [SSH]  MR ANG LEE LEONG [DIR/CEO]  MR ANG LEE LEONG [SSH]  MR ANG LEE SENG [DIR/CEO]  MR ANG LEE SENG [DIR/CEO]  MR ANG LEE SENG [SSH]  KUMPULAN WANG PERSARAAN (DIPERBADANKAN) [SSH]  EMPLOYEES PROVIDENT FUND BOARD [SSH]	234 -935 1,000 1,000 1,000 1,000 1,000 1,000 1,000 1,000 1,000 1,000 1,000 1,000 1,000 2,222 1,697	307574 60 343261 343261 387205 387205 341761 341761 342261 342261 386205 386205 340761 340761 198518 501485 200117 502352 504575	9.02 0.024 64.47 72.723 72.723 64.188 64.188 64.282 72.535 72.535 64 64 6.85 17.311 6.907 17.341 17.418	
15 FEB 2023 - 15 FEB 2023  06 DEC 2022 - 07 DEC 2022  21 FEB 2023 - 21 FEB 2023  20 FEB 2023 - 20 FEB 2023  21 FEB 2023 - 20 FEB 2023  22 FEB 2023 - 22 FEB 2023  23 FEB 2023 - 21 FEB 2023  21 FEB 2023 - 22 FEB 2023  22 FEB 2023 - 20 FEB 2023  20 FEB 2023 - 20 FEB 2023	WPRTS YBS YEWLEE YINSON YINSON YINSON YINSON YINSON YINSON	EMPLOYEES PROVIDENT FUND BOARD [SSH]  DATO PAHAMIN AB RAJAB [DIR/CEO]  MADAM CHEE WAI YING [DIR/CEO]  MADAM CHEE WAI YING [SSH]  MR ANG LEE LEONG [DIR/CEO]  MR ANG LEE LEONG [SSH]  MR ANG LEE SENG [DIR/CEO]  MR ANG LEE SENG [DIR/CEO]  MR ANG LEE SENG [DIR/CEO]  MADAM CHEE WAI YING [DIR/CEO]  MADAM CHEE WAI YING [SSH]  MR ANG LEE LEONG [DIR/CEO]  MR ANG LEE LEONG [DIR/CEO]  MR ANG LEE LEONG [SSH]  MR ANG LEE SENG [DIR/CEO]  MR ANG LEE SENG [DIR/CEO]  MR ANG LEE SENG [SSH]  KUMPULAN WANG PERSARAAN (DIPERBADANKAN) [SSH]  EMPLOYEES PROVIDENT FUND BOARD [SSH]	234 -935 1,000 1,000 1,000 1,000 1,000 1,000 1,000 1,000 1,000 1,000 1,000 1,000 1,000 -1,599 -868 -200 -2,222 1,697 -851 935 474	307574 60 343261 343261 387205 387205 341761 341761 342261 342261 386205 386205 340761 198518 501485 200117 502352 504575 200317	9.02 0.024 64.47 72.723 72.723 64.188 64.282 64.282 72.535 64 64 6.85 17.311 6.907 17.341 17.418 6.914	
15 FEB 2023 - 15 FEB 2023 20 FEB 2023 - 21 FEB 2023 21 FEB 2023 - 21 FEB 2023 20 FEB 2023 - 20 FEB 2023 21 FEB 2023 - 20 FEB 2023 22 FEB 2023 - 20 FEB 2023 23 FEB 2023 - 20 FEB 2023 21 FEB 2023 - 21 FEB 2023 22 FEB 2023 - 21 FEB 2023 21 FEB 2023 - 21 FEB 2023 22 FEB 2023 - 20 FEB 2023 21 FEB 2023 - 21 FEB 2023 20 FEB 2023 - 20 FEB 2023 21 FEB 2023 - 20 FEB 2023 20 FEB 2023 - 20 FEB 2023 21 FEB 2023 - 20 FEB 2023	WPRTS YBS YEWLEE YINSON YINSON YINSON YINSON YINSON YINSON YINSON	EMPLOYEES PROVIDENT FUND BOARD [SSH]  DATO PAHAMIN AB RAJAB [DIR/CEO]  MADAM CHEE WAI YING [DIR/CEO]  MADAM CHEE WAI YING [SSH]  MR ANG LEE LEONG [DIR/CEO]  MR ANG LEE LEONG [SSH]  MR ANG LEE SENG [DIR/CEO]  MR ANG LEE SENG [DIR/CEO]  MR ANG LEE SENG [DIR/CEO]  MR ANG LEE SENG [SSH]  MADAM CHEE WAI YING [DIR/CEO]  MR ANG LEE LEONG [DIR/CEO]  MR ANG LEE LEONG [DIR/CEO]  MR ANG LEE LEONG [DIR/CEO]  MR ANG LEE SENG [SSH]  KUMPULAN WANG PERSARAAN (DIPERBADANKAN) [SSH]  EMPLOYEES PROVIDENT FUND BOARD [SSH]	234 -935 1,000 1,000 1,000 1,000 1,000 1,000 1,000 1,000 1,000 1,000 1,000 1,000 1,000 -1,599 -868 -200 -2,222 1,697 -851 935	307574 60 343261 343261 387205 387205 341761 341761 342261 342261 386205 386205 340761 198518 501485 200117 502352 504575 200317 502878	9.02 0.024 64.47 72.723 72.723 64.188 64.282 64.282 72.535 64 64 6.85 17.311 6.907 17.341 17.418 6.914 17.359	
15 FEB 2023 - 15 FEB 2023  06 DEC 2022 - 07 DEC 2022  21 FEB 2023 - 21 FEB 2023  20 FEB 2023 - 20 FEB 2023  21 FEB 2023 - 20 FEB 2023  22 FEB 2023 - 20 FEB 2023  23 FEB 2023 - 20 FEB 2023  24 FEB 2023 - 20 FEB 2023  25 FEB 2023 - 20 FEB 2023  26 FEB 2023 - 20 FEB 2023  27 FEB 2023 - 20 FEB 2023  28 FEB 2023 - 20 FEB 2023  29 FEB 2023 - 20 FEB 2023  20 FEB 2023 - 20 FEB 2023  21 FEB 2023 - 20 FEB 2023  21 FEB 2023 - 20 FEB 2023  22 FEB 2023 - 20 FEB 2023  23 FEB 2023 - 20 FEB 2023  24 FEB 2023 - 20 FEB 2023  25 FEB 2023 - 20 FEB 2023  26 FEB 2023 - 20 FEB 2023  27 FEB 2023 - 20 FEB 2023	WPRTS YBS YEWLEE YINSON	EMPLOYEES PROVIDENT FUND BOARD [SSH]  DATO PAHAMIN AB RAJAB [DIR/CEO]  MADAM CHEE WAI YING [DIR/CEO]  MADAM CHEE WAI YING [SSH]  MR ANG LEE LEONG [DIR/CEO]  MR ANG LEE LEONG [SSH]  MR ANG LEE SENG [DIR/CEO]  MR ANG LEE SENG [SSH]  MADAM CHEE WAI YING [DIR/CEO]  MR ANG LEE LEONG [DIR/CEO]  MR ANG LEE LEONG [DIR/CEO]  MR ANG LEE SENG [SSH]  KUMPULAN WANG PERSARAAN (DIPERBADANKAN) [SSH]  EMPLOYEES PROVIDENT FUND BOARD [SSH]  EMPLOYEES PROVIDENT FUND BOARD [SSH]  KUMPULAN WANG PERSARAAN (DIPERBADANKAN) [SSH]  EMPLOYEES PROVIDENT FUND BOARD [SSH]	234 -935 1,000 1,000 1,000 1,000 1,000 1,000 1,000 1,000 1,000 1,000 1,000 1,000 1,000 -1,599 -868 -200 -2,222 1,697 -851 935 474	307574 60 343261 343261 387205 387205 341761 341761 342261 342261 386205 386205 340761 198518 501485 200117 502352 504575 200317 502878 501943	9.02 0.024 64.47 72.723 72.723 64.188 64.282 64.282 72.535 64 64 6.85 17.311 6.907 17.341 17.418 6.914 17.359 17.327	



On behalf of the Board of Capitaland **Malaysia Trust** (CLMT), CIMB wishes to

announce that following the book building exercise, the Board had on 24 February 2023 fixed the placement issue price at RM0.49 per new unit to be issued pursuant to the Proposed Placement. The Issue Price represents a discount of approximately:

- 1. 9.8% to the 5-day volume weighted average price of CLMT units up to and including 23 February 2023 of RM0.5431; and
- 2. 6.2% to the adjusted closing price of CLMT units on 23 February 2023 of RM0.5226 after taking into account the last closing price of RM0.5300 less the advance distribution of RM0.0074 per CLMT unit.

CIMB and Maybank Investment Bank Berhad acted as the placement agents for the Proposed Placement.



The Board of Directors of **Dayang Enterprise Holdings** Bhd (DAYANG) is pleased to announce that its whollyowned subsidiary company, DESB Marine Services Sdn Bhd, has been awarded a contract for the Provision of Accommodation Work Boat - Dayang Zamrud, a contract for the Provision of Accommodation Work

Boat - Dayang Opal, a contract for the Provision of Accommodation Work Boat - Dayang Ruby for PETRONAS Carigali Sdn Bhd.




The Board of Directors of Digi.Com Berhad (DIGI) wishes to announce that subsequent to the Company's announcements dated 27 January 2023 and 24 February 2023 in relation to the Proposed Change of Name, the Company had on 27 February 2023 received

the Notice of Registration of New Name pursuant to Section 28 of the Companies Act 2016 issued by the Companies Commission of Malaysia. Accordingly, the name of the Company had been changed from "DIGI.COM BERHAD" to "CELCOMDIGI BERHAD" with effect from 24 February 2023.

As such, the Company's shares will be traded and quoted under the new name with effect from 9.00 a.m., Thursday, 2 March 2023 as follows:

Old Name	Old Stock Short Name	New Name	New Stock Short Name
DIGI.COM BERHAD	DIGI	CELCOMDIGI BERHAD	CDB

The stock code remains unchanged.



Pursuant to Rule 9.19(46) and Part H of Appendix 9A of the ACE Market Listing Requirements of Bursa Malaysia Securities Berhad, the Board of Directors of Leform Berhad (LEFORM) wishes to announce that the Board had approved the incorporation of the revaluation surplus, net of deferred tax, of RM3.4 million in the consolidated financial statements of Leform for the financial year ended 31 December 2022.



**Malaysian Genomics Resource Centre Berhad** (MGRC) has entered into a strategic collaboration with Kensana Health Canada and MAHSA University for the research and development of phytopharmaceutical and biotechnology products

that can lead to commercialisation. Kensana Health Canada is a biotechnology specialist focused on the R&D of cannabinoid treatments and management of wounds partnered with a German multinational phytopharmaceutical company. MAHSA University is a private Malaysian university focused on allied health sciences with a 48-acre campus in Bandar Saujana Putra, Selangor and a diverse population of students from 75 countries. The strategic collaboration involves all three parties conducting joint R&D on species improvement, identification, formulation and pre-clinical testing of novel phytocompounds with potential therapeutic and commercial value, among other areas.



The Board of Directors of PT Resources Holdings Berhad (PTRB) wishes to announce that the Company had entered into a Memorandum of Understanding with Ocean Exchange (Fujian) Foreign Trade Services Co. Ltd to establish cooperation between PT Resources and Ocean Exchange for the joint development of the Malaysia

East Coast International Supply Chain Intelligent Park which is inspired by the Marché International Cold Logistics and Cross-border E-commerce Project located in Fujian province, China.

The Project involves the establishment of an International Supply Chain Intelligent Park in Kuantan, Pahang, which is intended to drive the development of food and light industries supply-chain between Malaysia and Fuzhou. The MOU is to outline the general ambit of both PT Resources and Ocean Exchange's intention to proceed with the participation in the Project, of which the responsibilities of each party are subject to mutual discussion and negotiation. The project also aims to boost the trade between the Malaysian seafood wholesale

market and China through digital transformation, whilst collaborations with cold chain logistics companies will be initiated to facilitate an integrated logistics supply chain.



The Board of Directors of **Southern** Southern Score Score Builders Berhad (SSB8) is pleased to announce that Southern

Score Sdn Bhd, a wholly-owned subsidiary of the Company had on 27 February 2023, accepted a letter of award dated 27 February 2023 from Platinum Victory Development Sdn Bhd to undertake the site clearance, piling, pile cap, stump and sub-structure works for the proposed development of 2 residential apartment suites with 47 floors (2,082 units) comprising block A and block B, 2 levels of commercial space, 6 levels of podium with car park, 1 facility level for residents and 1 basement level with car park and mechanical room on Lot 200421 and Lot 200422, Jalan Usahawan Off Jalan Genting Klang, Mukim Setapak, Wilayah Persekutuan Kuala Lumpur for a contract sum of RM137.9 million.



**Sarawak Consolidated Industries** Berhad (SCIB) announced that the Group's wholly-owned subsidiary, **SCIB Industrialised Building** System Sdn. Bhd., has secured an

engineering, procurement, construction, and commissioning contract from Jabatan Kerja Raya Sarawak valued at RM20.65 million for the rebuilding of Sekolah Daif in Tebedu, Serian. The contract has a duration of 24 months and comes under the third phase of the Sarawak government's RM1 billion allocation for dilapidated schools.

Upcoming Po								
NAME OF COMPANY	OFFER PERIOD OPENING CLOSING		ISSUE PRICE (Per Ordinary Share)	LISTING SOUGHT	DATE OF LISTING			
OPPSTAR BERHAD	22 Feb 2023	03 Mar 2023	RM0.63	ACE MARKET	15 Mar 2023			
CAPE EMS BERHAD	16 Feb 2023	24 Feb 2023	RM0.90	MAIN MARKET	10 Mar 2023			

The information in the Investor Relations page is extracted from individual companies' announcements in www.bursamalaysia.com. The information on this page is provided as a service to readers. We assume no Disclaimer: liability for damages resulting from or arising out of the use of such information. Whilst every effort is made to ensure accuracy, the information presented has been simplified for your reading pleasure. Readers are advised to read the original and complete filings on the Bursa Malaysia website at <a href="https://www.bursamalaysia.com/market\_information/announcements/company\_announcement">https://www.bursamalaysia.com/market\_information/announcements/company\_announcement</a>



ShareInvestor is a technology based company with a focus on Internet media and we have operations in Malaysia, Singapore and Thailand.

We are the market leader in providing a combination of market data, analysis and news on various platforms to traders and investors.

Our websites include <u>www.shareinvestor.com</u> and <u>www.bursastation.com</u>. More information about our products and services can be found at www.shareinvestorholdings.com

We're looking for Drupal Developers who will be in charge of front-end development and backend/module development. This role requires expertise in PHP, HTML, CSS, JS, and an eye for design aesthetics. The candidates should be familiar and have a passion working with content management systems.

Interested candidates are encouraged to apply with full resume, present and expected salary and a recent photograph. Please send these to <a href="https://hr.my@shareinvestor.com">hr.my@shareinvestor.com</a> for processing. ShareInvestor regrets that only shortlisted candidates shall be notified.

# Drupal Developers (2 vacancies)

#### Job Responsibilities:

- Active participation in all UI / UX decisions
- Contribute actively to the continuous development and maintenance of development projects
- Enhance Drupal development quality
- Provide solutions to issues and suggestions for improvements.
- Designing and implementing new features to the system
- Ensuring optimal performance

#### **Required Skills:**

- At least 3 years of Drupal Theming and Front-End Development experience
- Proficient in PHP, HTML5/XHTML, CSS, Javascript, jQuery, AJAX, XML, Json
- Good Diploma/Degree in Computer Science/Computer Engineering.
- Experience working with Drupal's main modules, such as CTools, Views, Rules, Webform, and so on
- Ability to create custom Drupal modules
- Strong troubleshooting skills to fix bugs

#### **Benefits:**

- Career & growth opportunities
- Interesting projects
- Medical Insurance
- Incentives

# Ruby on Rails Developer (1 vacancy)

#### Job Responsibilities:

- Develop quality web-based software modules on schedule with a focus on Ruby and Ruby on Rails applications.
- Explore and utilize the latest web-based technologies.
- Document design specifications, logic concepts and module description.
- Maintain and enhance existing web-based applications.

#### **Required Skills:**

- Experience in web-based programming/scripting is essential. Candidate must be able to explain clearly technical aspects of his/her past experiences and projects.
- Passion for programming and desire to learn new languages like Go.
- Good Diploma/Degree in Computer Science/Computer Engineering.
- · Able to work well in a team and be able to follow documentation and coding standards.
- Knowledge in any of the following would be an added advantage
  - Ruby and Ruby on Rails Framework
  - Javascript and jQuery library
  - Go
  - Perl



# Application Developer (C++/STL) (1 vacancy)

#### Job Responsibilities

- Deliver quality software modules on schedule.
- Document design specifications, conceptions, module description.
- Maintain and enhance existing applications.

#### Required Skills:

- Passion for programming and desire to learn.
- Good Diploma/Degree in Computer Science/Computer Engineering.
- Skills in C++ is essential.
- Experience with Visual Studio, networking stack and Golang would be an advantage.
- Proactive, resourceful and self-motivated with strong analytical skills.
- Good interpersonal, written and communication skills.
- Able to work with little supervision.

Junior **Market** Data Support **Specialist**  As a Junior Market Data Support Specialist, you will be involved in reviewing, analysing and collecting accurate and timely financial information on listed companies for our market data information services.

#### **Job Responsibilities**

- Collect, compute and analyse relevant financial data of listed companies, organise and present them on the company portal, in timely manner, for the consumption by our subscribers and our corporate clients
- Capture corporate events / actions and translate them to adjustments of impacted financial data
- Research, evaluate, propose new solutions or recommendations for adhoc project requirements that are related to the financial data or the financial fundamentals of listed companies
- Provide support to users' queries related to financial information displayed on our platforms
- Perform any other duties assigned from time to time, including rare occasions of working during weekends

#### Required Skills

- Minimum academic qualification: Diploma in any finance-related discipline
- Knowledge of basic accounting and financial terms is required
- Flair for data precision / accuracy / quality / thoroughness plus strict adherence to structured data process and timeline is a must
- Proficient in Microsoft Excel
- Team player with pleasant personality
- Proficient in English, oral and written.

Fresh graduates are welcome to apply.