

A Weekly e-Publication by SHAREINVESTOR.com

ISSUE FRIDAY 08 DECEMBER 2023



MARKET SENTIMENTS

BURSA MALAYSIA DERIVATIVES TO LAUNCH FIRST CURRENCY FUTURES ON MONDAY, DEC 11

SC to debut streamlined transfer mechanism to Main Market — chairman

See more on pages 22-25

CELEBRATING (page 35-45)







7 COMPANY SPOTLIGHT **Leform Berhad**

MSWG A dozen things I learned from **Warren Buffett**



- 04 **LEADERBOARD**
- 06 SHARIAH HOT STOCKS
- 08 SHARIAH MOMENTUM UP **STOCKS**
- **10** NON SHARIAH HOT STOCKS
- **12 UP TRENDING STOCKS**
- **14 VALUE STOCKS**
- **16 GROWTH STOCKS**
- 18 **DIVIDEND STOCKS**
- 19 **BROKERS' CALL**

- **LONG COMPANIES 20**
- 26 **REGIONAL MARKETS**
- **31 INSIDER ACTIVITY**
- **35** MADE-IN-MALAYSIA **GIFT IDEAS**
- INVESTOR RELATIONS





Invest with Knowledge

INVESTOR PLATFORMS

Director

Darren Chong

darren.chong@shareinvestor.com

Business Development Manager Jay Cheong

jay.cheong.@shareinvestor.com

Senior Executive

Daniel Wong

daniel.wong@shareinvestor.com

Executive

Tan Yong Sheng

yongsheng.tan@shareinvestor.com

ADMIN & OPERATIONS

Senior Executive Watie Nordin

watie.nordin@shareinvestor.com

Executive

Silas Emmanuel Joseph

silas.joseph@shareinvestor.com

INVESTOR RELATIONS

Group Managing Director & Publisher

Edward Stanislaus

edward@shareinvestor.com

Senior Manager

Letticia Wong

letticia.wong@shareinvestor.com

PROCESS AUTOMATION & DATA ANALYTICS

Data Analyst Nickson Aw

SHAREINVESTOR HOLDINGS **BOARD OF DIRECTORS**

| Patrick Daniel Chairman | Christopher Lee **Group CEO**

Group COO | Lim Dau Hee **Group CFO** | Teo Siew May **Group MD** Shanison Lin



GIVE A MAN A FISH AND YOU FEED HIM FOR A DAY; TEACH A MAN TO FISH AND YOU FEED HIM FOR A LIFETIME

ShareInvestor Malaysia Sdn. Bhd.

(200001023956) (526564-M)

Unit No. DF2-07-03A. Level 7,

Persoft Tower, 6B Persiaran Tropicana, 47410 Petaling Jaya, Selangor Darul Ehsan.

Hotline : 603 7803 1791 Mobile : 011 6343 8939


Website: www.ShareInvestor.com.my

www.ShareInvestorHoldings.com

www.Facebook.com/ShareInvestorMalaysia

ADVERTISEMENT ENQUIRY

bulthaup takes care of the details so that you can enjoy a harmonious environment.







Holiday Giveaway VOTE & W

HOW TO WIN

VOTE YOUR FAVOURITE US STOCKS

(x1 chance)



Apple? Google? Tesla? or Vanguard 500?

COMMENT WHY YOU LIKE IT

(x3 chance)

CLICK HERE TO JOIN



Organised by



Sponsored by





www.shareinvestor.com - market data at your fingertips



ShareInvestor WebPro (www.shareinvestor.com/my) Prices > Stock Prices > Bursa > click Stocks tab

- 1. mouse over Ranking > select Top Active > all Shariah stocks are denoted with an [S] > mouse over Column Layout > select Edit Customs > select Name > select Volume > select Last Done Price > Mouse Over Column Layout > select Custom
- 2. mouse over Ranking > select Top Turnover > all Shariah stocks are denoted with an [S] > mouse over Column Layout > select Edit Customs > select Name > select Last Done Price > select Value > Mouse Over Column Layout > select Custom
- 3. mouse over Ranking > select Top Gainers (Over 5 Trading Days) > mouse over Column Layout > select Edit Customs > select Name > select Last Done Price > select 5 Days Change > select 5 Days % Change > Mouse Over Column Layout > select Custom
- 4. mouse over Ranking > select Top Losers (Over 5 Trading
- 5. mouse over Ranking > select Top % Gainers (Over 5 Trading Days)
- 6. mouse over Ranking > select Top % Losers (Over 5 Trading Days)

Shariah Top Actives (as at Yesterday)

Name	Price (RM)	Volume
CPETECH [S]	0.915	761,995.000
WIDAD [S]	0.470	757,986.000
CLASSITA [S]	0.045	737,618.000
RENEUCO [S]	0.255	731,964.000
LEFORM [S]	0.355	695,877.000
VELESTO [S]	0.210	574,503.000
SCIB [S]	0.810	545,042.000
SIMEPROP [S]	0.590	387,015.000
TOPGLOV [S]	0.815	378,675.000
PANDA [S]	0.210	371,909.000

Shariah Top Turnover (as at Yesterday)

Name	Price (RM)	Value (RM)
CPETECH [S]	0.915	70,054,186
SCIB [S]	0.810	43,893,453
BPLANT [S]	1.550	41,029,003
GAMUDA [S]	4.450	36,353,680
WIDAD [S]	0.470	35,944,257
PETGAS [S]	16.700	33,872,382
NESTLE [S]	116.500	33,840,180
TENAGA [S]	9.900	31,986,879
TOPGLOV [S]	0.815	30,770,265
KPJ [S]	1.320	30,020,108

Top Gainers (over 5 Trading days as at Yesterday)

Name	Price (RM)	Change (RM)
AJI	16.300	+0.700
HLFG	16.540	+0.440
RAPID	28.420	+0.420
VITROX	7.190	+0.190
BKAWAN	20.400	+0.180
RCECAP	2.850	+0.180
EG	1.640	+0.140
MBMR	4.460	+0.129
GENP	5.590	+0.120
HLBANK	19.120	+0.120

Top % Gainers (over 5 Trading days as at Yesterday)

Name	Price (RM)	Change (%)
FINTEC	0.010	+100.00
XOX	0.015	+50.00
RENEUCO	0.255	+34.21
ZELAN	0.060	+33.33
KIALIM	0.510	+30.77
MINETEC	0.065	+30.00
SCABLE	0.065	+30.00
LANDMRK	0.245	+25.64
BERTAM	0.150	+20.00
WAJA	0.060	+20.00

Top Losers (over 5 Trading days as at Yesterday)

Name	Price (RM)	Change (RM)
NESTLE	116.500	-8.900
F&N	26.960	-1.200
PERTAMA	2.360	-0.860
HEXTECH	22.100	-0.560
UTDPLT	16.500	-0.480
MPI	26.360	-0.440
PERSTIM	2.980	-0.430
HEIM	21.720	-0.420
HAPSENG	4.330	-0.400
KLK	21.500	-0.380

Top % Losers (over 5 Trading days as at Yesterday)

	in a similar single single	,
Name	Price (RM)	Change (%)
EAH	0.005	-50.00
FOCUS	0.010	-50.00
PHB	0.005	-50.00
COMPUGT	0.010	-33.33
TECHNAX	0.010	-33.33
XOXNET	0.025	-28.57
PERTAMA	2.360	-26.71
BCMALL	0.015	-25.00
TALAMT	0.015	-25.00
ZENTECH	0.015	-25.00

Disclaimer: The information on this page is provided as a service to readers. It does not constitute financial advice and/or any investment recommendations. Past performance is not indicative of future





Price & Volume Distribution Charts (as at Yesterday)

Technical Analysis

DEFINITION: Shariah compliant stocks with Technical Analysis showing 5-days & 10-days Moving Average Price below Yesterday's Close over past 3 days and with Volume Spike.

CHART GUIDE: Volume Distribution Chart is a statistical interpretation of the current sentiment on each stock in graphical format. The highest bar categorized as >150k is likely to be traded by institutions or super dealers, while the lowest bar categorized as <15k usually represents retail investors. "Buy Up" refers to more buyers snatching up the lots queued at selling price. "Sell Down" refers to sellers selling their shares to the buying queue





ShareInvestor WebPro > Screener > Market Screener (FA &

TA)>select BURSA>add criteria

- > click Add Criteria
- Technical Analysis Conditions tab select (i) Moving Average Below Close (ii) Volume Spike
- Fundamental Analysis Conditions tab >select (iii) Revenue
 Prices & Other Conditions tab > select (iv) Is Shariah Compliant
- Prices & Other Conditions tab > select (iv) Is Shariah Compliar
 Technical Analysis Conditions tab select (v) Moving Average
- Prices & Other Conditions tab > select (vi) Last Done Price
- Technical Analysis Conditions tab select (vii) Moving Average Below Close

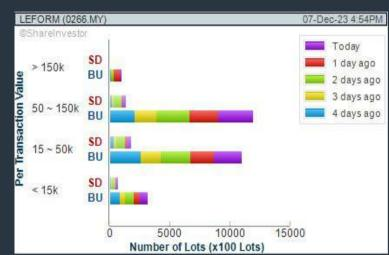
B. Conditions (Criteria Filters)

- Moving Average Below Close select (MA) type (5) below close price for type (3) days
- 2. Volume Spike Volume type (1) greater than type (5) days average 3. Revenue ("000) select (more than) type (1) for the past select (1)
- 3. Revenue ("000) select (more than) type (1) for the past select (1) financial year(s)
- 4. Is Shariah Compliant select Yes
- Moving Average Below Close select (MA) type (10) below close price for type (3) days
- 6. Last Done Price select (more than) type (0.3)
- 7. Moving Average Below Close select (EMA) type (5) below close price for type (3) days
- > click Save Template > Create New Template type (Shariah Hot Stocks) > click Create
- > click Save Template as > select Shariah Hot Stocks >
- > click Screen Now (may take a few minutes)
- > Sort By: Select (Vol) Select (Desc)
- > Mouse over stock name > Charts > click C² Charts or Volume Distribution

Analysis 🕦

LEFORM BERHAD (0266) C² Chart

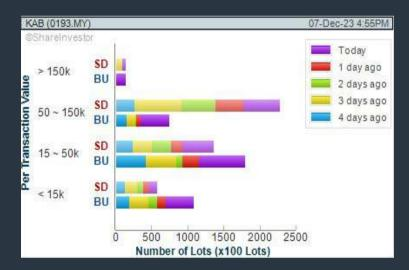




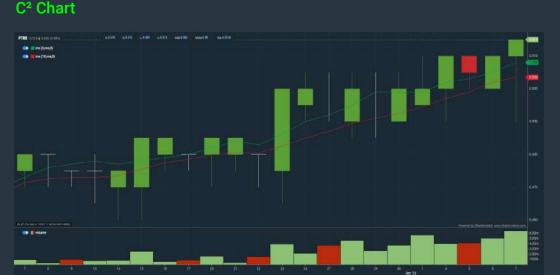
KINERGY ADVANCEMENT BERHAD (0193) C² Chart



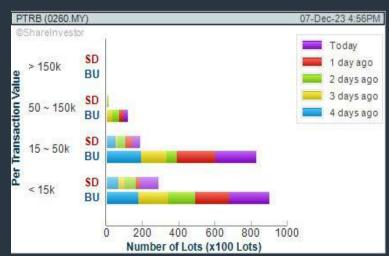




PT RESOURCES HOLDINGS BERHAD (0260)







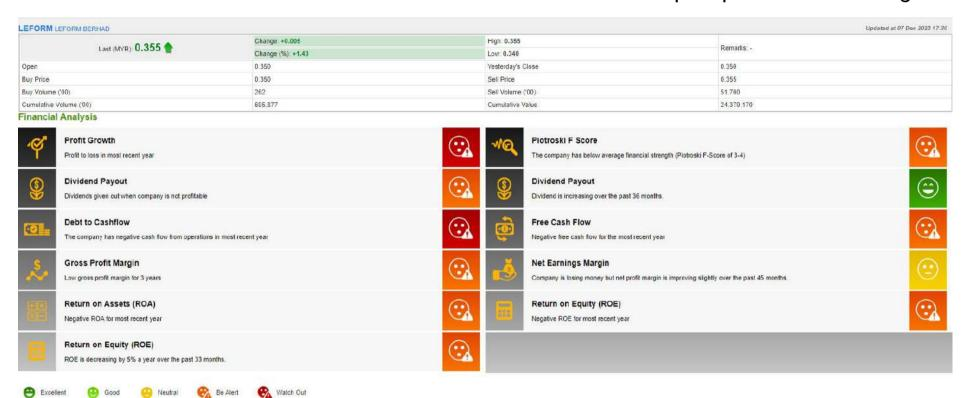
Disclaimer: The information on this page is provided as a service to readers. It does not constitute financial advice and/or any investment recommendations. Past performance is not indicative of future results. We assume no liability for damages resulting from or arising out of the use of such information. It would be best if you did your own research to make your personal investment decisions wisely or consult a licenced investment advisor.

COMPANY BACKGROUND

Leform Berhad is principally involved in the manufacturing and trading in steel products. The Company specialises in the electric resistance welding (ERW) of steel pipes and manufacturing of flat steel products. The products are used in various enduser industries including furniture, construction as well as industrial product manufacturing industries which include automotive parts and



telecommunication tower pole part manufacturing.







WebPro 9-Days Free Trial Registration (worth RM9) Sign Up Now

Key Statistics with Total Shareholder Returns

Period		Dividend Received	Capital Appreciation	Total Shareholder Return		LEFORM (026	CHI2 THE STATE OF		07-Dec-23 4:54PM
	5 Days	181	+0.005		+10.94 %	@ShareInvest	SD BU		Today 1 day ago
Short Term Return	10 Days	(*)	+0.000		+29.09 %	/alue	A STATE OF THE PARTY OF THE PAR		2 days ago 3 days ago
	20 Days	4.5	+0.110		+44.90 %	50 ~ 150k	SD BU		4 days ago
	3 Months	140	±0.140		+65.12 %	15 ~ 50k	SD BU		
Medium Term Return	6 Months	120	+0.135		+51.36 %	< 15k	SD II		
	1 Year	920	+0 149		+72.33 %	3138	BU E		
Annualised Return	Annualised	850	8		+72.33 %		0 500 Number	00 10000 of Lots (x100 Lots)	15000

Disclaimer: The information on this page is provided as a service to readers. It does not constitute financial advice and/or any investment recommendations. Past performance is not indicative of future results. We assume no liability for damages resulting from or arising out of the use of such information. It would be best if you did your own research to make your personal investment decisions wisely or consult a licenced investment advisor.



Price & Volume Distribution Charts (as at Yesterday)

Technical Analysis

DEFINITION: Shariah compliant stocks with Technical Analysis showing Bullish Momentum and Price Uptrend. The share price closed at the highest price yesterday. The typical price was higher than the previous day's typical price.

CHART GUIDE: Volume Distribution Chart is a statistical interpretation of the current sentiment on each stock in graphical format. The highest bar categorized as >150k is likely to be traded by institutions or super dealers, while the lowest bar categorized as <15k usually represents retail investors. "Buy Up" refers to more buyers snatching up the lots queued at selling price. "Sell Down" refers to sellers selling their shares to the buying queue.

SHAREINVESTOR **WEBPR** step-by-step GUIDE ShareInvestor WebPro > Screener > Market Screener (FA &

TA)>select BURSA>add criteria A. Criteria

- > click Add Criteria
- · Fundamental Analysis Conditions tab >select (i) Revenue
- Technical Analysis Conditions tab select (ii) Average Volume
- Prices & Other Conditions tab > select (iii) Last Done Price Prices & Other Conditions tab > select (iv) Is Shariah Compliant
- Technical Analysis Conditions tab select (v) RSI Overbought
- Technical Analysis Conditions tab select (vi) Moving Average
- · Technical Analysis Conditions tab select (vii) CCI Overbought
- **B. Conditions (Criteria Filters)**
- 1. Revenue ("000) select (more than) type (1) for the past select (1) financial year(s)
- 2. Average Volume type (1) days average volume greater than type
- 3. Last Done Price select (more than) type (0.3)
- 4. Is Shariah Compliant select Yes 5. RSI Overbought select RSI 1 above 99 for 1 days
- 6. Moving Average Below Close select (MA) type (10) below close
- 7. CCI Overbought select CCI (2) above (0) for (1) days
- > click Save Template > Create New Template type (Shariah Momentum Up Stocks) > click Create
- click Save Template as > select Shariah Momentum Up Stocks > click Save
- > click Screen Now (may take a few minutes)

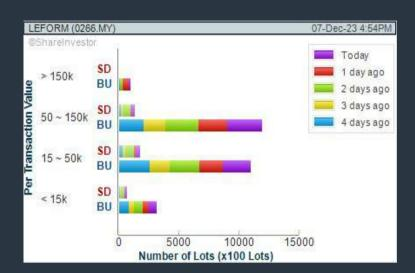
Sort By: Select (Vol) Select (Desc) or Volume Distribution

Analysis

LEFORM BERHAD (0266)

C² Chart

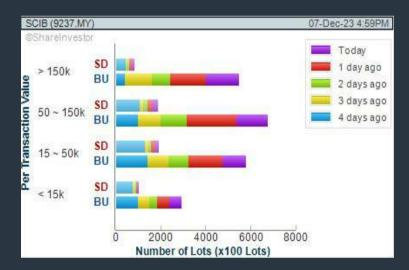




SARAWAK CONSOLIDATED IND BERHAD (9237) C² Chart



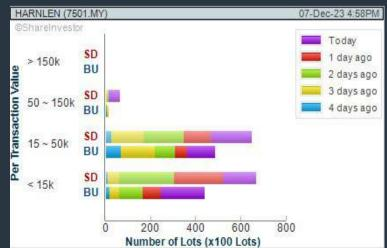




HARN LEN CORPORATION BERHAD (7501) C² Chart







Disclaimer: The information on this page is provided as a service to readers. It does not constitute financial advice and/or any investment recommendations. Past performance is not indicative of future

IMPORTANT Announcement!



We are thrilled to announce an upgrade that will take your investment experience to new heights!

BURSA STATION is evolving and will be merged into the SHAREINVESTOR STATION

starting from 1st November 2023

and we can't wait to share all the amazing benefits with you.

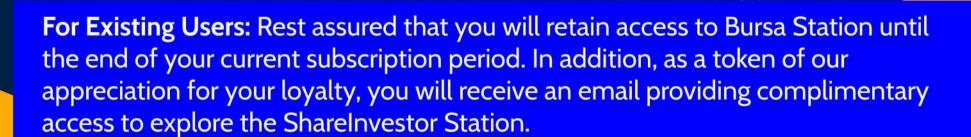
ShareInvestor Station is a desktop application that has a similar user interface to Bursa Station, with additional exciting features such as: access to the

- **✓** Global Market
- **✓** Intrinsic Value Calculator
- **✓** Interactive Charting Tools
- ✓ Customisable Indicator Database
- Top Shareholder Analysis
- ✓ Company Forecast Revenue
- ∇ Consensus Estimates
- Dividend Analysis

 and many more!



Find out more about ShareInvestor Station here



Thank you for using BursaStation!
We are committed to continuing to serve you better with ShareInvestor Station.

If you have any questions or face any issues, reach out to us at admin.my@shareinvestor.com or dial 03 - 7803 1791.



Price & Volume Distribution Charts (as at Yesterday)

Technical Analysis

DEFINITION: Stocks with Technical Analysis showing 5-days & 10-days Moving Average Price below Close over past 1 days and with Volume Spike

CHART GUIDE: Volume Distribution Chart is a statistical interpretation of the current sentiment on each stock in graphical format. The highest bar categorized as >150k is likely to be traded by institutions or super dealers, while the lowest bar categorized as <15k usually represents retail investors. "Buy Up" refers to more buyers snatching up the lots queued at selling price. "Sell Down" refers to sellers selling their shares to the buying queue.

SHARFINVESTOR **WEBPR** step-by-step **GUIDE** ShareInvestor WebPro > Screener > Market Screener (FA & TA) >

- > click Add Criteria
- Technical Analysis Conditions tab select (i) Moving Average Below Close (ii) Volume Spike
- · Fundamental Ánalysis Conditions tab >select (iii) Revenue
- · Prices & Other Conditions tab > select (iv) Is Shariah Compliant · Technical Analysis Conditions tab select (v) Moving Average
- Prices & Other Conditions tab > select (vi) Last Done Price
- · Technical Analysis Conditions tab select (vii) Moving Average

B. Conditions (Criteria Filters)

- . Moving Average Below Close select (MA) type (5) below close price for type (3) days
- 2. Volume Spike Volume type (1) greater than type (5) days average
- 3. Revenue ("000) select (more than) type (1) for the past select (1) financial year(s)
- 4. Is Shariah Compliant select NO
- 5. Moving Average Below Close select (MA) type (10) below close
- 6. Last Done Price select (more than) type (0.3)
 7. Moving Average Below Close select (EMA) type (5) below close
- > click Save Template > Create New Template type (Non-Shariah Hot Stocks) > click Create
- click Save Template as > select Non-Shariah Hot Stocks > click Save
- Sort By: Select (Vol.) Select (Desc.)

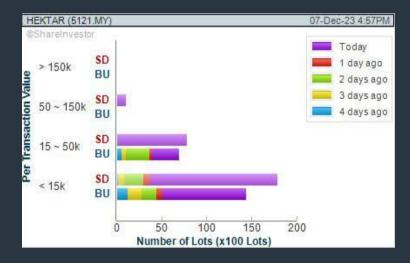
Mouse over stock name > Charts > click C2 Charts tab

HEKTAR REITS (5121)

C² Chart





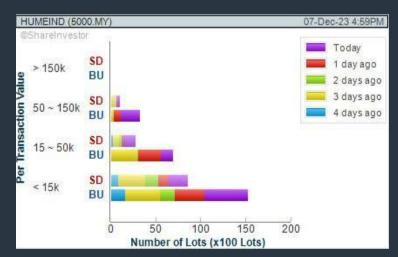


HUME CEMENT INDUSTRIES BERHAD (5000)

C² Chart





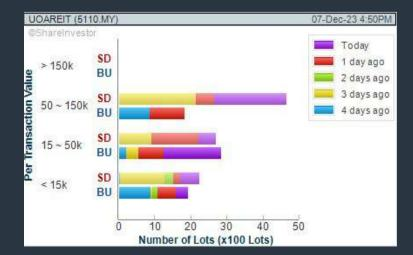


UOA REITS (5110)

C² Chart







Disclaimer: The information on this page is provided as a service to readers. It does not constitute financial advice and/or any investment recommendations. Past performance is not indicative of future



PURNELL



Purnell Asia

Tel.: +65.9817.3378

Email: sales.sg@purnellwatches.com

Purnell_Official

www.purnellwatches.com





Price & Volume Distribution Charts (Over 3 trading days as at Yesterday)

Technical Analysis

DEFINITION: Stocks with Technical Analysis showing Bullish Momentum and Price Uptrend

CHART GUIDE: Volume Distribution Chart is a statistical interpretation of the current sentiment on each stock in graphical format. The highest bar categorized as >150k is likely to be traded by institutions or super dealers, while the lowest bar categorized as <15k usually represents retail investors. "Buy Up" refers to more buyers snatching up the lots queued at selling price. "Sell Down" refers to sellers selling their shares to the buying queue.

SHAREINVESTOR **WEBPR** step-by-step

ShareInvestor WebPro > Screener > Market Screener (FA & TA) > select BURSA > add criteria

- > click Add Criteria
- · Fundamental Analysis Conditions tab >select (i) Revenue
- Technical Analysis Conditions tab select (ii) Moving Average
- Technical Analysis Conditions tab select (iii) Average Volume Prices & Other Conditions tab > select (iv) Last Done Price
- · Technical Analysis Conditions tab select (v) Moving Average
- Technical Analysis Conditions tab select (v) Moving Average

B. Conditions

- 1. Revenue select (more than) type (1) for the past select (1) financial
- 2. Moving Average Below Close select (MA) type (20) below close price for type (1) days
- 3. Average Volume type (5) days average volume type (10000) lots
- 4. Last Done Price select (more than) type (0.3) 5. Moving Average Below Close - select (MA) type (10) below close
- > click Save Template > Create New Template type (Non-Shariah Up-Trending Stocks) > click Create Click Save Template As > select Non-Shariah Up Trending
- > click Screen Now (may take a few minutes) Sort By: Select (Vol) Select (Desc)
- Mouse over stock name > Charts > click C2 Charts tab

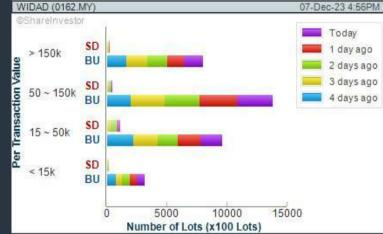
6. Moving Average Bullish Crossover - select (MA) type (5) crossed above select (MA) type (10)

WIDAD GROUP BERHAD (0162)

C² Chart





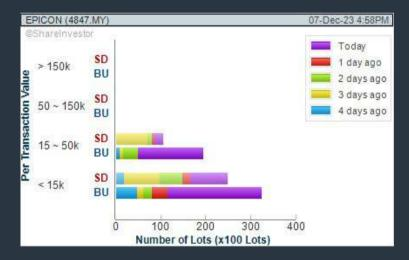


EPICON BERHAD (4847)

C² Chart

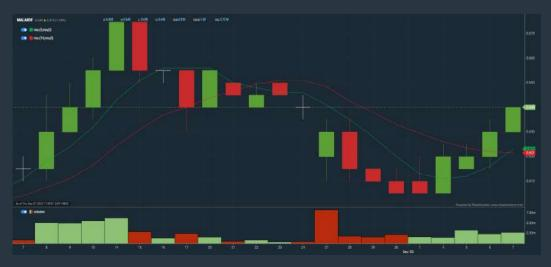




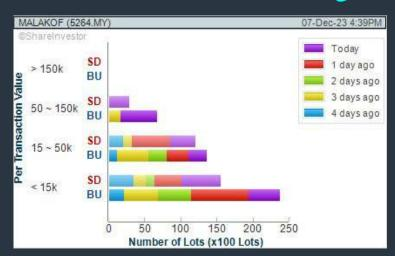


MALAKOFF CORPORATION BERHAD (5264)

C² Chart







Disclaimer: The information on this page is provided as a service to readers. It does not constitute financial advice and/or any investment recommendations. Past performance is not indicative of future



Call

Intrinsic Value

Calculator

What's new on WebPro (Stable Release 12.1.0)

C² chart (Customisable &

Comprehensive)

In our effort to keep our platform at the forefront of trading technology, we have added on some new features onto our C2 Chart in WebPro

ADDITIONAL NEW FEATURES:

- Anchor selector for AVWAP, PVAT, and PAV indicators
- Volume profile indicator by date range
- **Moving Average Cross indicator**
- Guppy Multiple Moving Average (GMMA) indicator
- GoNoGo Trend Signal indicators
- SignallQ

Balance Sheet

Cash Flow Statement

Dividend Analysis

More than 20 Financial Ratios

So what are you waiting for? Head to our platform today and check out our new trading chart features and indicators. We're confident that you'll love the improvements we've made and that they'll help you become a more successful trader.

> Click here to start your 9 days FREE trial (Valued at RM10)



Annual Report

Historical Price

Insider Trades



Price & Total Shareholder Return (as at Yesterday)

Fundamental Analysis

DEFINITION: Share price of a company trading at a lower price as compared to its fundamentals (FA) such as financial performance and dividend, allowing it to be attractive to value investors.

CHART GUIDE: Total Shareholder Return (TSR) combines share price appreciation and dividend distributions paid to show the total return to the shareholder expressed as a percentage.



ShareInvestor WebPro > Screener > Market Screener (FA & TA) > select BURSA > add criteria

A. Criteria

- > click Add Criteria
- Fundamental Analysis Conditions tab (i) Price Earnings Ratio
- Fundamental Analysis Conditions tab >select (ii) CAGR of Net Earninge
- Fundamental Analysis Conditions tab >select (iii) Net Debt To Equity
 Fundamental Analysis Conditions tab >select (iv) Return On Equity

B. Conditions

- 1. Price Earnings Ratio select (less than) type (15) times now 2. CAGR of Net Earnings select (more than) type (10) % for the past type (3) financial year(s)
- 3. Net Debt To Equity select (less than) type (1) for the past select (1) financial year(s)
- 4. Return On Equity (ROE) select (more than) type (10) % for the past select (1) financial year(s)
- > click Save Template > Create New Template type (Value Stock) > click Create
- > click Save Template as > select Value Companies > click Save
- > click Screen Now (may take a few minutes) Sort by: Select (PE Ratio) Select (Ascending)
- > Mouse over stock name > Factsheet > looking for
- Total Shareholder Return
- > Mouse over stock name > Charts > click C2 Charts tab

SYNERGY HOUSE BERHAD (0279)

C² Chart



Analysis 🕦



EDELTEQ HOLDINGS BERHAD (0278)

C² Chart







SUNMOW HOLDING BERHAD (03050)

C² Chart





SUNMOW (03050.MY)				
Period		Dinicend Received	Capital Appreciator	Total Statefolder Return	
	5 Days	발	¥		27
Stort Term Return	10 Cays		4270		-80%
	Milais		410		2005
	Meds	*	400	_	4005
Medium Term Rotum	SMorte	9	498	-	4391
	1 lex		40		439%
Long Tenn Return	17em	-	+020	_	-30/2%
Annualised Fature	Arrusited				40%

Disclaimer: The information on this page is provided as a service to readers. It does not constitute financial advice and/or any investment recommendations. Past performance is not indicative of future results. We assume no liability for damages resulting from or arising out of the use of such information. It would be best if you did your own research to make your personal investment decisions wisely or consult a licenced investment advisor.

MAKE BETTER TRADING STRATEGIES

SHAREINVESTOR

STATION



8 Markets Data

▶ Get access to data from Bursa, NYSE, Nasdag, HKEX, SGX, IDX, SET & ASX

Intraday Data

- Market Depth
- ▶ Trade Summary Matrix & Chart
- Times & Sales
- Intraday Market Ticker

Market Screener

- ▶ 96 criteria ranging from FA. TA, Consensus Estimate
- Real-time Data

Dynamic Chart

- ▶ Candlestick Pattern Recognition
- ▶ 111 Indicators

0

- ▶ 39 Drawing Tools
- ▶ Performance Comparison Chart

Power Frame

Combining few Dynamic Charts together with intraday information in one frame

Technical Analysis

Fundamental Analysis

Financial Analysis Statement

- Profit & Loss
- Balance Sheet
- Cash Flow Statement
- More than 20 Financial Ratios
- Dividend Analysis

Start your 18 days FREE trial now (Valued at RM82)



FactSheet

- Key Stock Information
- Ownership
- Consensus Estimates
- Annual Report
- Historical Price
- Insider Trades





Price & Total Shareholder Return (as at Yesterday)

Fundamental Analysis

DEFINITION: Company revenue is growing and making good quality of earnings with positive Free Cash Flow.

CHART GUIDE: Total Shareholder Return (TSR) combines share price appreciation and distributions paid to show the total return to the shareholder expressed as a percentage.



ShareInvestor WebPro > Screener > Market Screener (FA & TA) > select BURSA > add criteria

- A.Criteria
- 1.Fundamental Analysis Conditions tab >select (i) Free Cash Flow, (ii) Revenue Growth, (iii) Gross Profit (Earnings) Margin, (iv) Quality of Earnings, (v) Total Shareholder Returns,
- > click Add Criteria
- 2. Fundamental Analysis Conditions tab > select (vi) Total Shareholder Returns
- > click Add Criteria

B.Conditions (Criteria Filters)

- 1.Free Cash Flow select (more than) type (1) for the past select (1) financial year(s)
- 2. Revenue Growth select (more than) type (1) for the past select (1) financial year(s)
- 3. Gross Profit (Earnings) Margin select (more than) type (30) % for the past select (1) financial year(s)
- 4.Quality of Earnings select (more than) type (1) for the past select (1) financial year(s) 5.Total Shareholder Return - - select (more than) type (5) % for the
- past select (3) financial year(s)
 6. Total Shareholder Return – select (more than) type (5) % for the past select (5) financial year(s)
- > click Save Template > Create New Template type (Growth Companies) > click Create
- > click Save Template as > select Growth Companies > click Save
- > click Screen Now (may take a few minutes)
- > Sort By: Select (Revenue Growth) Select (Desc)
- > Mouse over stock name > Factsheet > looking for **Total Shareholder Return**

IGB BERHAD (5606)




Analysis

IGBB (5606.I	MY)					
Period		Dividend Received	Capital Approciation	Total Shareholder Return		
	5 Days	18	-011I		445	
Short Tean Return	N/Cays	æ	-OMI		13.41%	
	MOsys	88	-0166	ı	+721%	
	3 Norths	2	4020	1	+1226%	
Medium Term Return	Elloths	84	40	ı	+22,24 %	
	1768	12	980	•	+5.25 h	
	21eas	0158	+1973		40.51%	
Long Term Perturn	31665	0.216	216	1	48EH S	
	5 leas	050	em	4	+14500%	
Annualised Return	Amplied	æ	19	•	-50.00%	

MATRIX CONCEPTS HOLDINGS BERHAD (5236)






Period		Dividend Received	Capital Appreciation	Total Shareholder Retarn	tal Shanekolder Retarn	
	5 Days	Už.	4080		-2115	
Short Term Return	11 Cays	Et.	434		4245	
	20 Clays	lat.	-0.0M	•	1276%	
	Hote		6M	-	4215	
Medium Tierre Seture	Ellorin	38	4038		46.90%	
	11631	18	4/6/		4005	
	2'eas	138	420	S. C. C.	45.04%	
Long Term Return	31688	98	4)40	8	-00.00%	
	51688	0.20	4000	<u> </u>	468%	
Anwilled Return	Anulied	198	la la		47.81%	

UZMA BERHAD (7250)







UZMA (7250	D.MY)				
Periot		Dividend Received	Capité Appresiation	Total Sharekolder Reform	
	5 Days	۰	410	1	-256%
Stort Term Return	10 Days		4.065	<u> </u>	-285
	20 Cays		-2.005	ı	-135%
	3 Months		4000	•	725
Medium Term Return	Ellente		410	_	+性孩生
	1 lear		425		+25.45%
	27bas		435		-11.79%
Long Term Return	Than		4165	e d	40.0%
	57bas		4/61		-14.59 %
Amalised Febru	Amarised				4995

Disclaimer: The information on this page is provided as a service to readers. It does not constitute financial advice and/or any investment recommendations. Past performance is not indicative of future









The Gardens Mall, Mid Valley City, Lot S-236 $\&\,237$ Lingkaran Syed Putra, 59200 Kuala Lumpur

T. +603 2282 9088 | living@xtrafurniture.com | xtrafurniture.com

■ XTRAfurniture | ⊕ xtrafurnituremsia



Price & Total Shareholder Return (as at Yesterday)

Fundamental Analysis

DEFINITION: Company is paying out dividend with low or moderate leverage.

CHART GUIDE: Total Shareholder Return (TSR) combines share price appreciation and distributions paid to show the total return to the shareholder expressed as a percentage.





ShareInvestor WebPro > Screener > Market Screener (FA & TA) > select BURSA > add criteria

A. Criteria

- > click Add Criteria
- Fundamental Analysis Conditions tab >select (i) Dividend Yield Fundamental Analysis Conditions tab >select (ii) Dividend Payout
- (Historical) Fundamental Analysis Conditions tab >select (iii) Total Debt To
- Fundamental Analysis Conditions tab >select (iv) Total Shareholder Returns
- Fundamental Analysis Conditions tab >select (v) Total Share holder Returns
- Fundamental Analysis Conditions tab / >select (vi) CAGR of Dividend Per Share
- Fundamental Analysis Conditions tab >select (vii) CAGR of Dividend Per Share

B. Conditions (Criteria Filters)

- 1. Dividend Yield select (more than) type (1) % for the past select (1)
- 2. Dividend Payout (Historical) select (between) type (0.5) to type (1) times for the past select (1) financial year(s)
- 3. Total Debt to Equity select (less than) type (1) for the past select (1) financial year(s)
- 4. Total Shareholder Return - select (more than) type (5) % for the past select (3) financial year(s)
- 5. Total Shareholder Return - select (more than) type (5) % for the
- (30) % for the past select (5) financial year(s) 7. CAGR of Dividend Per Share – select (more than) type (1) % for the past select (5) financial year(s)
- > click Save Template > Create New Template type (Dividend Companies) > click Create
- > click Save Template as > select Dividend Companies >
- > click Screen Now (may take a few minutes)
- > Sort By: Select (Dividend Yield) Select (Desc)
- > Mouse over stock name > Factsheet > looking for Total Shareholder Return
- past select (5) financial year(s)

JAYCORP BERHAD (7152)

C² Chart



Analysis

JAYCORP (7152.MY)					
Period		Dividend Received	Capital Appreciation	Total Stateholder Return	
	5 Ceys		485		485
Short Term Return	11 Days		400	1	425
	20 Days		805		485
	State	2	-014	0.00	4345
Median Tem Return	Ellerbs		416		4.05
	1 Year	15:	9		
	21686	165	488	1	485
Long Term Return	31688	LITT	-016	_	+8.0%
	51688	135	400		+141375
Annalised Return	Amusised				+9.90%

FORMOSA PROSONIC INDUSTRIES (9172)

C² Chart



Analysis (

Period		Dividend Received	Capital Approciation	Total Shareholder Retarm	
	5 Days	105	1m	1	28%
Short Term Return	N/Cays	æ	410	100	455%
	MOnys	14	3.100	•	-52N
	3 Norths	72	400		124%
Nedion Term Return	E Norths	84	40 DM	-	+13.81%
	Plaz	102	4530		3035
	2168	0.20	170		MINS
Long Term Return	3 leas	034	4511		430,52%
	5 leas	050	4111	4	46.5%
Annualised Return	Amained		in a		44.66 %

KENANGA INVESTMENT BANK BERHAD (6483)

C² Chart





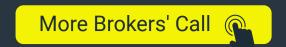
Period		Dividend Received	Capital Approciation	Total Stansholder Return	
	5 Days	18	em	1	42.8%
Short Team Return	WOap	æ	416	ı	49%
	MCaps	9	405		48%
	1 Norths	(4	403		38%
Median Tem Return	Ellorits	12	460	1.	3338
	1168	79	489		843%
	21668	016	4300	_	3667%
Long Term Picturn	3%85	093	465	-	+12.46 %
	51eas	0.207	4211		485
Anulied Retin	Amaiet	.93			410%

Disclaimer: The information on this page is provided as a service to readers. It does not constitute financial advice and/or any investment recommendations. Past performance is not indicative of future

BROKERS' CALL

FRIDAY DECEMBER 08 2023 Invest | 19

Week: 01 December 2023 - 07 December 2023



ANAINIVECTRAENT DANIK	2.11	Call	Target Price	Release Date
AMINVESTMENT BANK	See More	Call	raigetFile	Release Date
Hong Leong Bank Berhad (5819)		BUY	RM22.60	06 Dec 2023
Kim Loong Resources Berhad (5027)		BUY	RM2.20	06 Dec 2023
Power Root Berhad (7237)		HOLD	RM2.18	04 Dec 2023
APEX	See More	Call	Target Price	Release Date
Axiata Group Berhad (6888)		BUY	RM3.06	07 Dec 2023
Padini Holdings Berhad (7052)		HOLD	RM3.79	01 Dec 2023
BIMB SECURITIES SDN BHE	See More	Call	Target Price	Release Date
Apex Healthcare Berhad (7090)		HOLD	RM2.41	04 Dec 2023
Gamuda Berhad (5398)		BUY	RM5.16	07 Dec 2023
IHH Healthcare Berhad (5225)		BUY	RM7.18	01 Dec 2023
KENANGA	See More	Call	Target Price	Release Date
Axiata Group Berhad (6888)		OUTPERFORM	RM3.10	07 Dec 2023
Gamuda Berhad (5398)		OUTPERFORM	RM5.45	07 Dec 2023
Pharmaniaga Berhad (7081)		UNDERPERFORM	RM0.31	05 Dec 2023
MALACCA SECURITIES SDN	BHD See More	Call	Target Price	Release Date
	See More		D140.60	04 D 0000
Asia File Corporation Berhad (7129)		BUY	RM2.60	01 Dec 2023
MIDF	See More	Call	Target Price	Release Date
Datasonic Group Berhad (5216)		NEUTRAL	RM0.46	04 Dec 2923
Gamuda Berhad (5398)		BUY	RM5.55	07 Dec 2023
Suria Capital Holdings Berhad (6521)		NEUTRAL	RM1.70	01 Dec 2023
UOB KAYHIAN	See More	Call	Target Price	Release Date
LB Aluminium Berhad (9326)		BUY	RM0.55	06 Dec 2023
Sern Kou Resources Berhad (7180)		BUY	RM0.75	06 Dec 2023
Wellcall Holdings Berhad (7231)		BUY	RM1.89	06 Dec 2023

Disclaimer: Inve\$t does not accept any liability whatsoever for any direct, indirect or consequential losses (including loss of profit) or damages that may arise from the use of information or opinions in this publication. The information and opinions in Inve\$t are not to be considered as an offer to sell or buy any of the securities discussed. Opinions expressed are subject to change without notice. The Brokers may, from time to time, have interests or positions in the securities mentioned. For the full report on each item listed on this page, please visit https://www.shareinvestor.com/my/brokers_call.

FRIDAY DECEMBER 08 2023

Invest |20

DEFINITION: Top 8 stocks with Technical Analysis plus Pattern Matching by 60 pre-defined indicators by the system showing a higher probability of bullish sentiment on the share price.



ShareInvestor WebPro > Screener > Predefined TA Screens > select market BURSA > Most Long Signals > click Scan Results or mouse over each company



EG INDUSTRIES BERHAD (8907.MY)

EG

Price updated at 07 Dec 2023 17:31

Last: 1.640	Change: -0.040	Volume: 12,755
Last: 1.040	Change (%): -2.38	Range: 1.630 - 1.690

TA Scanner Results based on historical data up to 07 Dec 2023

Condition	Signal	Explanation
Bollinger Band: Bullish Long Term Volatility Breakout and Trending	Long	 Close price above upper bollinger band(33,1). Volume above average volume(50). Average volume(50) is above 300,000.
Bollinger Band: Bullish Short Term Volatility Breakout and Trending	Long	 Close price above upper bollinger band(33,1). Volume above average volume(10). Average volume(10) is above 300,000.
Bollinger Band: High Above Upper Bollinger Band	Neutral	 High above upper bollinger band(14,2). Average volume(5) is above 100,000.
Donchian Channels: High Above Upper Donchian Channels	Long	High crossed above the upper Donchian Channel(14,4)
MA: Short Term Bullish Moving Average Crossover	Long	MA(10) crossed above MA(15) within the last 1 day.
MACD: Bullish MACD Crossover	Long	1. MACD(12,26) diff line crossed above the MACD(12,26) signal line. 2. MACD Histogram(12,26) is above 0.
Volume: 10 Days large value Buy Up trade	Long	1. 150K value Buy Up greater than Sell Down by 20% for 10 days. 2. 50K-100K value Buy Up greater than Sell Down by 20% for 10 days. 3. Average volume(10) is above 1000000
Volume: 5 Days large value Buy Up trade	Long	1. 150K value Buy Up greater than Sell Down by 20% for 5 days. 2. 50K-100K value Buy Up greater than Sell Down by 20% for 5 days. 3. Average volume(10) is above 1000000
Williams %R: Bearish Williams %R	Short	1. Williams %R(26) between 0 and -20. 2. Average volume(5) is above 100,000.



M & A EQUITY HOLDINGS BERHAD (7082.MY)

ΝΛΩ. Δ

Price updated at 07 Dec 2023 17:31

Last: 0.340	Change: -0.005	Volume: 22,158
Last: 0.340	Change (%): -1.45	Range: 0.340 - 0.345

TA Scanner Results based on historical data up to 07 Dec 2023

Condition	Signal	Explanation
Bollinger Band: Bullish Long Term Volatility Breakout and Trending	Long	1. Close price above upper bollinger band(33,1). 2. Volume above average volume(50). 3. Average volume(50) is above 300,000.
Bollinger Band: Bullish Short Term Volatility Breakout and Trending	Long	 Close price above upper bollinger band(33,1). Volume above average volume(10). Average volume(10) is above 300,000.
Bollinger Band: High Above Upper Bollinger Band	Neutral	1. High above upper bollinger band(14,2). 2. Average volume(5) is above 100,000.
Donchian Channels: High Above Upper Donchian Channels	Long	High crossed above the upper Donchian Channel(14,4)
MA: Short Term Bullish Moving Average Crossover	Long	MA(10) crossed above MA(15) within the last 1 day.
MACD: Bullish MACD Crossover	Long	1. MACD(12,26) diff line crossed above the MACD(12,26) signal line. 2. MACD Histogram(12,26) is above 0.
Price: New 52 Week High	Long	 Stock reach a new 52 week high. Average volume(30) is above 50000.
Williams %R: Bearish Williams %R	Short	1. Williams %R(26) between 0 and -20. 2. Average volume(5) is above 100,000.

M

CENTRAL GLOBAL BERHAD (8052.MY)

CGB

Price updated at 07 Dec 2023 17:31

Last: 3.040	Change: -	Volume: 29,143
Last: 3.040	Change (%): -	Range: 3.010 - 3.040

TA Scanner Results based on historical data up to 07 Dec 2023

Condition	Signal	Explanation
Bollinger Band: Bullish Long Term Volatility Breakout and Trending	Long	 Close price above upper bollinger band(33,1). Volume above average volume(50). Average volume(50) is above 300,000.
Bollinger Band: Bullish Short Term Volatility Breakout and Trending	Long	 Close price above upper bollinger band(33,1). Volume above average volume(10). Average volume(10) is above 300,000.
CCI: Bearish CCI Overbought And Reversing	Short	1. CCI(26) above 100 and CCI(26) 1 day ago increasing for the last 3 days. 2. CCI(26) below CCI(26) 1 day ago
DM: Bullish Directional Movement	Long	-DI(14) crossed below +DI(14)
MA: Short Term Bearish Moving Average Crossover	Short	MA(10) crossed below MA(15) within the last 1 day.
Volume: 10 Days large value Buy Up trade	Long	1. 150K value Buy Up greater than Sell Down by 20% for 10 days. 2. 50K-100K value Buy Up greater than Sell Down by 20% for 10 days. 3. Average volume(10) is above 1000000
Volume: 5 Days large value Buy Up trade	Long	1. 150K value Buy Up greater than Sell Down by 20% for 5 days. 2. 50K-100K value Buy Up greater than Sell Down by 20% for 5 days. 3. Average volume(10) is above 1000000
Williams %R: Bearish Williams %R	Short	1. Williams %R(26) between 0 and -20. 2. Average volume(5) is above 100,000.



SOUTHERN STEEL BERHAD (5665.MY)

SSTEEL

Price updated at 07 Dec 2023 17:31

Last: 0.690	Change: -0.015	Volume: 3,483
Last: U.09U	Change (%): -2.13	Range: 0.680 - 0.710

TA Scanner Results based on historical data up to 07 Dec 2023

TA Scanner Results based on historical data up to 07 Dec 2023				
Condition	Signal	Explanation		
Bollinger Band: High Above Upper Bollinger Band	Neutral	 High above upper bollinger band(14,2). Average volume(5) is above 100,000. 		
DM: Bullish Directional Movement	Long	-DI(14) crossed below +DI(14)		
MA: Bullish Price Crossover	Long	Close price crossed above MA(40) within the last 1 day. Previous day close price is below the MA(10) for the last 5 days		
Parabolic SAR: Bearish Parabolic SAR Reversal	Neutral	Parabolic SAR 1 day ago above close price 1 day ago for the last 5 days. Parabolic SAR below close price		
RSI: Short Term RSI 50 Bullish Crossover	Long	1. RSI(20) crossed above 50 within the last 1 day and RSI(20) 1 day ago below 50 for the last 5 days. 2. Volume above average volume(125). 3. Average volume(5) is above 100,000.		
Stochastic: Fast Stochastic Buy Signal	Long	1. Fast Stochastic(15,5) %K crossed above 20. 2. Fast Stochastic(15,5) %K 1 day ago was below 20 for the last 5 days. 3. Average volume(30) is above 50000		
Volume: Volume Spike	Long	1. Volume is more than 500% above average volume(10). 2. Volume above 200000. 3. Close price above 0.10		

Disclaimer:

The information on this page is provided as a service to readers. It does not constitute financial advice and/or any investment recommendations. Past performance is not indicative of future results. We assume no liability for damages resulting from or arising out of the use of such information. It would be best if you did your own research to make your personal investment decisions wisely or consult a licenced investment advisor.





MESTRON HOLDINGS BERHAD (0207.MY)

MESTRON

Price updated at 07 Dec 2023 17:30

Last: 0.455	Change: -	Volume: 180,096
Last: 0.433	Change (%): -	Range: 0.455 - 0.475

TA Scanner Results based on historical data up to 07 Dec 2023

Condition	Signal	Explanation
Bollinger Band: High Above Upper Bollinger Band	Neutral	 High above upper bollinger band(14,2). Average volume(5) is above 100,000.
DM: Bullish Directional Movement	Long	-DI(14) crossed below +DI(14)
Donchian Channels: High Above Upper Donchian Channels	Long	High crossed above the upper Donchian Channel(14,4)
RSI: Short Term RSI 50 Bullish Crossover	Long	1. RSI(20) crossed above 50 within the last 1 day and RSI(20) 1 day ago below 50 for the last 5 days. 2. Volume above average volume(125). 3. Average volume(5) is above 100,000.
Volume: 10 Days large value Buy Up trade	Long	1. 150K value Buy Up greater than Sell Down by 20% for 10 days. 2. 50K-100K value Buy Up greater than Sell Down by 20% for 10 days. 3. Average volume(10) is above 1000000
Volume: 5 Days large value Buy Up trade	Long	1. 150K value Buy Up greater than Sell Down by 20% for 5 days. 2. 50K-100K value Buy Up greater than Sell Down by 20% for 5 days. 3. Average volume(10) is above 1000000



UMW HOLDINGS BERHAD (4588.MY)

UMW

Price updated at 07 Dec 2023 17:31

Last: 4.950	Change: +0.010	Volume: 43,334	
Last: 4.930	Change (%): +0.20	Range: 4.950 - 4.960	

TA Scanner Results based on historical data up to 07 Dec 2023

Condition	Signal	Explanation
Bollinger Band: Bullish Long Term Volatility Breakout and Trending	Long	1. Close price above upper bollinger band(33,1). 2. Volume above average volume(50). 3. Average volume(50) is above 300,000.
Bollinger Band: Bullish Short Term Volatility Breakout and Trending	Long	 Close price above upper bollinger band(33,1). Volume above average volume(10). Average volume(10) is above 300,000.
Bollinger Band: High Above Upper Bollinger Band	Neutral	1. High above upper bollinger band(14,2). 2. Average volume(5) is above 100,000.
Donchian Channels: High Above Upper Donchian Channels	Long	High crossed above the upper Donchian Channel(14,4)
MA: Short Term Bearish Moving Average Crossover	Short	MA(10) crossed below MA(15) within the last 1 day.
Price: New 52 Week High	Long	 Stock reach a new 52 week high. Average volume(30) is above 50000.
Volume: 10 Days large value Sell Down trade	Short	1. 150K value Sell Down greater than Buy Up by 20% for 10 days. 2. 50K-100K value Sell Down greater than Buy Up by 20% for 10 days. 3. Average volume(10) is above 1000000
Volume: 5 Days large value Sell Down trade	Short	 1. 150K value Sell Down greater than Buy Up by 20% for 5 days. 2. 50K-100K value Sell Down greater than Buy Up by 20% for 5 days. 3. Average volume(10) is above 1000000
Volume: Volume Spike	Long	 Volume is more than 500% above average volume(10). Volume above 200000. Close price above 0.10
Williams %R: Bearish Williams %R	Short	1. Williams %R(26) between 0 and -20. 2. Average volume(5) is above 100,000.

MATRIX CONCEPTS HOLDINGS BERHAD (5236.MY)

MATRIX

Price updated at 07 Dec 2023 17:31

Last: 1.660	Change: -0.020	Volume: 7,458
Last: 1.000	Change (%): -1.19	Range: 1.660 - 1.680

TA Scanner Results based on historical data up to 07 Dec 2023

Condition	Signal	Explanation
Bollinger Band: High Above Upper Bollinger Band	Neutral	1. High above upper bollinger band(14,2). 2. Average volume(5) is above 100,000.
CCI: Bearish CCI Overbought And Reversing	Short	1. CCI(26) above 100 and CCI(26) 1 day ago increasing for the last 3 days. 2. CCI(26) below CCI(26) 1 day ago
Donchian Channels: High Above Upper Donchian Channels	Long	High crossed above the upper Donchian Channel(14,4)
MACD: Bullish MACD Crossover	Long	1. MACD(12,26) diff line crossed above the MACD(12,26) signal line. 2. MACD Histogram(12,26) is above 0.
Parabolic SAR: Bearish Parabolic SAR Reversal	Neutral	Parabolic SAR 1 day ago above close price 1 day ago for the last 5 days. Parabolic SAR below close price
Price: New 52 Week High	Long	1. Stock reach a new 52 week high. 2. Average volume(30) is above 50000.
Volume: 10 Days large value Buy Up trade	Long	1. 150K value Buy Up greater than Sell Down by 20% for 10 days. 2. 50K-100K value Buy Up greater than Sell Down by 20% for 10 days. 3. Average volume(10) is above 1000000
Volume: 5 Days large value Buy Up trade	Long	1. 150K value Buy Up greater than Sell Down by 20% for 5 days. 2. 50K-100K value Buy Up greater than Sell Down by 20% for 5 days. 3. Average volume(10) is above 1000000



IMASPRO CORPORATION BERHAD (7222.MY)

IMASPRO

Price updated at 07 Dec 2023 17:31

Last: 4.960	Change: -0.020	Volume: 18,591
Last: 4.900	Change (%): -0.40	Range: 4.910 - 5.040

TA Scanner Results based on historical data up to 07 Dec 2023

TA Scanner Results based on historical data up to 07 Dec 2023				
Condition	Signal	Explanation		
Bollinger Band: Low Below Lower Bollinger Band	Neutral	 Low below lower bollinger band(14,2). Average volume(5) is above 100,000. 		
Chaikin Volatility: Increasing Chaikin Volatility	Neutral	Chaikin Volatility(10,10) has been increasing for 5 days		
Volume: 10 Days large value Buy Up trade	Long	1. 150K value Buy Up greater than Sell Down by 20% for 10 days. 2. 50K-100K value Buy Up greater than Sell Down by 20% for 10 days. 3. Average volume(10) is above 1000000		
Volume: 5 Days large value Buy Up trade	Long	1. 150K value Buy Up greater than Sell Down by 20% for 5 days. 2. 50K-100K value Buy Up greater than Sell Down by 20% for 5 days. 3. Average volume(10) is above 1000000		
Volume: Consecutive Days Of Increasing Average Volume	Long	 Average Volume(20) has been increasing over the last 2 weeks. Average volume(20) is above 100000 		
Williams %R: Bullish Williams %R	Long	1. Williams %R(26) between -80 and -100. 2. Average volume(5) is above 100,000.		

Disclaimer:

The information on this page is provided as a service to readers. It does not constitute financial advice and/or any investment recommendations. Past performance is not indicative of future results. We assume no liability for damages resulting from or arising out of the use of such information. It would be best if you did your own research to make your personal investment decisions wisely or consult a licenced investment advisor.

BURSA MALAYSIA DERIVATIVES TO LAUNCH FIRST CURRENCY **FUTURES ON** MONDAY, DEC 11

ursa Malaysia Derivatives Bhd (BMDB) is set to launch its first currency futures contract, the Mini USD/CNH Futures (FCNH), through a licensing agreement established with Hong Kong Exchanges and Clearing (HKEX) on Dec 11.

To learn more about trading opportunities with FCNH, the public is invited to log onto the live stream of the FCNH launch on Bursa Malaysia's Facebook page on Dec 11, at 9.00am. The event will include presentations and a panel discussion on 'Navigating the Path to Diversification in Currency Trading: Challenges, Opportunities, and the Evolving Role of RMB'.

FCNH will be the country's inaugural exchange-traded currency futures contract, complementing existing currency markets operated by Malaysian financial institutions. BMDB said that by introducing the new asset class, traders will be presented with enhanced trading

opportunities and arbitrage possibilities across the derivatives markets of Hong Kong and Malaysia.

Designed as a smaller-sized, cash-settled contract, FCNH offers investors a capital-efficient way to achieve renminbi (RMB) currency hedging over their investment holdings since it does not require investors to exchange the initial sum invested. This will be very useful for participants, such as small to medium enterprises (SMEs) and business owners with transactions in China, to hedge their risks on fluctuations in the US dollar and offshore Chinese RMB currencies.

The plan to launch FCNH is also strategic and in line with the recent signing of a licencing agreement with Dalian Commodity Exchange (DCE) on the soybean oil futures settlement price for the Bursa Malaysia DCE Soybean Oil Futures Contract (FSOY), a new product to be listed on Bursa Malaysia Derivatives in 2024.

According to Bursa Malaysia Bhd chief executive officer and Bursa Malaysia Derivatives chairman Datuk Muhamad Umar Swift, the launch of FCNH is timely given the current volatility in global markets, which has led to increasing demand among market participants and businesses to manage their foreign currency exchange exposure. The licencing agreement with HKEX for FCNH and product collaboration with DCE are testaments to Bursa Malaysia Derivatives' commitment to forging strategic alliances and deepening global market connections. He is optimistic that these efforts will enable market participants to effectively navigate the complexities of international markets and adeptly manage cross-market risks.

Meanwhile HKEX group head of Emerging Business & FIC, Glenda So, said that at HKEX, building a suite of RMB-related investment and risk management products forms a key part of its strategy. HKEX is keen to support its partners with the development of a broader RMB and fixedincome product ecosystem in the region and beyond, connecting capital with opportunities.

SC TO DEBUT STREAMLINED TRANSFER MECHANISM TO MAIN MARKET — CHAIRMAN

According to the Securities Commission Malaysia (SC) chairman Datuk Seri Dr Awang Adek Hussin, SC is seeking to introduce a streamlined transfer mechanism that will enable qualifying ACE Market companies to transfer to the Main Market beginning in 2024. The SC, together with Bursa Malaysia, is working to improve efficiency in the public markets to facilitate a start-up's IPO, with measures such as reducing time-tomarket for companies seeking to list on the stock exchange. Details of the proposed automatic transfer framework will be announced later this month.

In his speech at the Malaysia Venture Forum 2023, he said that the introduction of a new simplified and accelerated transfer process will facilitate a seamless transfer of listings to promote sizeable and quality ACE Market companies to the Main Market. By being in the Main Market, it will open up opportunities for foreign investors to participate which should encourage greater foreign participation in the capital market.

He said that capital markets play an important role in enabling easier access to funding for start-ups and micro, small and medium enterprises (MSMEs), thus the SC had taken proactive steps to facilitate fundraising for businesses, particularly in the early stage of financing. Efforts include allowing flexible financial instruments, facilitating more efficient exit options, encouraging more investments into private markets, and forging partnerships and collaborations, all of which are pivotal in nurturing a vibrant venture capital and private equity ecosystem.

He added that SC and Bursa will continue to facilitate exits for promising companies, especially in the technology sector, and recent capital market initiatives aimed at supporting IPO-ready companies are expected to have a positive impact. These include tax deductions for eligible tech-based companies on the Main Market and the ACE Market. Concessions on the soon-to-be-implemented capital gains tax will be made available to IPOs on Bursa. These measures are designed to

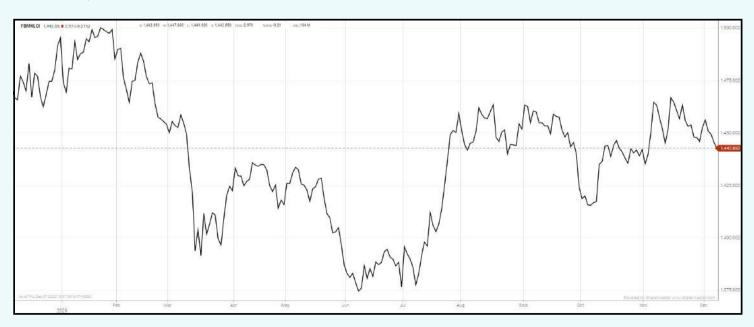
enhance fundraising efforts, sustain the vibrancy of the IPO market, and improve trading liquidity.

The SC is seeing a healthy pipeline of IPOs this year, with 32 companies approved to date for listings on Bursa, many of which are tech-related. Malaysia has implemented targeted policies to foster a more dynamic start-up ecosystem, and this includes RM90 billion to be invested in the New Industrial Master Plan 2030. Start-ups and SMEs are expected to play a crucial role contributing an anticipated RM30.8 billion in gross domestic product by 2030.

The SC is also looking into introducing a small offering exemption in the Capital Markets and Services Act next year, facilitating a clear safe harbour for offerings of a certain size to sophisticated investors. This is intended to reduce the regulatory burden in the fundraising process for start-ups and MSMEs, as well as provide clarity for instruments like simple agreements for future equity and convertible notes, which are becoming increasingly common in start-up funding.

EYE ON THE MARKETS

On Thursday (07Dec), the Ringgit closed at 4.6740 against the USD and 3.4879 to the Sing Dollar. On Monday (04Dec), the FBM KLCI opened at 1454.97. As at Thursday (07Dec) 5:00pm, the FBM KLCI closed down 12.12 points at 1442.85. Over in US, the overnight Dow Jones Industrial Average closed up 62.95 points (+0.17%) to 36,117.38 whilst the NASDAQ added 193.28 points (+1.37%) to 14,339.99.



KLCI 1 Year Chart



Over 5 trading days



- ShareInvestor WebPro (www.shareinvestor.com/my)
- Price > Stock Prices
 Select Market: NASDAQ / NYSE / IDX / SET / HKEX / SGX (One bourse at a time)
 select Stocks Tab

- 4. select Ranking Top Gainers or Top Losers (Over 5 Trading Days)
 5. Mouse over Column Layout > select Edit Customs > select Name > select Last Done Price > select 5 Days Change > select 52 Weeks High > select 52 Weeks Low > Mouse Over Column Layout > select Custom

NASDAQ (USD)

Top Gainers						
Name	Last Done	Change Over 5 Days	52 Weeks High	52 Weeks Low		
BOOKING HOLDINGS INC	3,238.270	+112.570	3,251.709	1,907.380		
COCA-COLA CONSOLIDATED INC	809.200	+74.680	759.550	470.000		
MICROSTRATEGY	571.090	+72.790	589.900	132.560		
ULTA BEAUTY INC	489.850	+63.860	556.600	368.020		
IDEXX LABORATORIES INC	523.080	+57.260	564.735	372.500		

lop Losers						
Name	Last Done	Change Over 5 Days	52 Weeks High	52 Weeks Low		
FIRST CITIZENS BANCSHARES INC NRTH	1,429.380	-38.510	1,512.070	505.840		
MONGODB INC	384.240	-31.500	442.840	142.020		
CHARTER COMMUNICATIONS INC	368.660	-31.470	458.300	302.210		
MERCADOLIBRE INC	1,590.940	-29.520	1,660.000	815.855		
OREILLY AUTOMOTIVE INC NEW	953.710	-28.670	1,005.960	767.270		

NYSE (USD)

Top Gainers					
Name	Last Done	Change Over 5 Days	52 Weeks High	52 Weeks Low	
NVR INC	6,444.800	+289.410	6,525.000	4,519.050	
HOVNANIAN ENTERPRISES INC	129.990	+39.590	127.990	41.280	
ELASTIC N V	113.190	+32.830	115.990	46.180	
FAIR ISAAC CORP	1,118.060	+30.460	1,151.490	575.390	
DECKERS OUTDOOR CORP	694.420	+30.450	698.840	361.620	

lop Losers					
Name	Last Done	Change Over 5 Days	52 Weeks High	52 Weeks Low	
BERKSHIRE HATHAWAY INC	537,780.000	-4,634.000	566,569.970	442,363.500	
TEXAS PACIFIC LAND CORPORATION	1,516.520	-155.430	2,659.430	1,266.210	
WHITE MOUNTAINS INSURANCE GROUP	1,457.630	-74.290	1,617.000	1,278.594	
MARKEL GROUP INC	1,366.180	-72.910	1,560.000	1,186.560	
EVEREST GROUP LTD	383.360	-27.190	417.920	343.360	

IDX (Rupiah)

Top Sumero						
Name	Last Done	Change Over 5 Days	52 Weeks High	52 Weeks Low		
PETROSEA	7,200.000	+3,130.000	7,550.000	2,810.000		
GOWA MAKASSAR TOURISM DEVEL- POMENT	21,725.000	+2,000.000	21,725.000	14,500.000		
DCI INDONESIA TBK	44,050.000	+1,575.000	59,050.000	32,850.000		
CHANDRA ASRI PETROCHEMICAL TBK	4,350.000	+1,400.000	4,350.000	1,995.000		
PETRINDO JAYA KREASI TBK	9,825.000	+1,000.000	10,050.000	240.000		

	10p 2000			
Name	Last Done	Change Over 5 Days	52 Weeks High	52 Weeks Low
M CASH INTEGRASI TBK	3,950.000	-2,000.000	9,800.000	3,690.000
GRAHA LAYAR PRIMA	2,710.000	-1,070.000	4,540.000	1,775.000
NFC INDONESIA TBK	4,860.000	-1,065.000	9,000.000	4,100.000
PIONEERINDO GOURMET INTERNATIONAL	4,600.000	-925.000	6,675.000	1,315.000
INDOFOOD CBP SUKSES MAKMUR TBK PT	10,650.000	-900.000	11,925.000	9,275.000

SET (Thai Baht)

Name	Last Done	Change Over 5 Days	52 Weeks High	52 Weeks Low								
FE	170.000	+10.000	220.000	160.000								
SCC	295.000	+8.000	360.000	282.000								
MASTER	59.750	+6.000	91.500	41.500								
TFMAMA	220.000	+5.000	224.000	187.000								
JTS	58.500	+3.500	64.750	23.200								

Top Losers												
Name	Last Done	Change Over 5 Days	52 Weeks High	52 Weeks Low								
PTTEP	140.500	-11.000	179.500	134.500								
AEONTS	152.000	-6.500	208.000	145.000								
ВН	217.000	-6.000	272.000	203.000								
TOPP	158.000	-5.500	172.000	150.500								
NEW	110.000	-5.000	210.000	65.250								

HKEX (HKD)

Top Gainers											
Name	Last Done	Change Over 5 Days	52 Weeks High	52 Weeks Low							
YSB INC	29.500	+9.560	64.500	14.960							
SWIRE PACIFIC	58.050	+7.350	72.600	48.400							
BYD COMPANY LIMITED	195.400	+3.900	255.800	185.000							
EAST BUY HOLDING LIMITED	32.750	+3.700	74.500	22.650							
MANULIFE FINANCIAL CORP	153.300	+3.500	157.200	134.800							

10h Foseis			
Last Done	Change Over 5 Days	52 Weeks High	52 Weeks Low
250.800	-26.400	382.400	243.600
230.000	-23.600	307.600	223.800
307.800	-19.200	416.600	282.600
256.200	-18.400	330.200	240.600
89.300	-17.900	140.800	86.350
	250.800 230.000 307.800 256.200	Last Done Change Over 5 Days 250.800 -26.400 230.000 -23.600 307.800 -19.200 256.200 -18.400	Last Done Change Over 5 Days 52 Weeks High 250.800 -26.400 382.400 230.000 -23.600 307.600 307.800 -19.200 416.600 256.200 -18.400 330.200

SGX (SGD)

Top Gainers											
Name	Last Done	Change Over 5 Days	52 Weeks High	52 Weeks Low							
JMH USD	40.200	+1.590	54.890	38.370							
JARDINE C&C	29.320	+0.800	35.580	27.250							
VENTURE	13.100	+0.570	18.750	11.360							
NIO Inc. USD OV	7.700	+0.460	15.780	7.070							
XMH [^]	0.450	+0.150	0.450	0.193							

	Top Losers			
Name	Last Done	Change Over 5 Days	52 Weeks High	52 Weeks Low
VERTEX SPAC	3.880	-0.910	4.790	3.880
DBS	31.180	-0.560	35.855	30.300
IFAST	8.000	-0.400	8.510	4.150
SEMBCORP IND	4.900	-0.240	6.100	3.161
CORDLIFE	0.295	-0.160	0.570	0.155

Disclaimer: The information on this page is provided as a service to readers. It does not constitute financial advice and/or any investment recommendations. Past performance is not indicative of future results. We assume no liability for damages resulting from or arising out of the use of such information. It would be best if you did your own research to make your personal investment decisions wisely or consult a licenced investment advisor.

A DOZEN THINGS **ILEARNED** FROM WARREN BUFFETT



Devanesan Evanson **Chief Executive** Officer, Minority **Shareholders Watch** Group

arren Buffett is a master storyteller. You can learn a lot about investing and life lessons from his annual letters to shareholders, annual general meetings, and articles. But do you remember most of them? Probably not. How about his quotes? Highly likely. This is because they are memorable, short and powerful sentences. In this article, I will try to distil the main pillars of Buffett's investing philosophy using a dozen of his everlasting quotes.

"RULE NO. 1: NEVER LOSE MONEY. RULE NO. 2: NEVER FORGET RULE NO. 1." Capital preservation should be the main priority before you invest in stocks. Invest with a wide margin of safety to allow for unforeseen events.

2. "PRICE IS WHAT YOU PAY, VALUE IS WHAT YOU GET."

Focus on the underlying value of your investment. Not share price volatility. Always pay less than the value that you are getting. Don't overpay.

3. "THE KEY TO INVESTING IS NOT ASSESSING HOW MUCH AN INDUSTRY IS GOING TO AFFECT SOCIETY, OR HOW MUCH IT WILL GROW, BUT RATHER DETERMINING THE COMPETITIVE ADVANTAGE OF ANY GIVEN COMPANY AND, ABOVE ALL, THE **DURABILITY OF THAT ADVANTAGE."**

Invest in companies with durable competitive advantage or moat (e.g. pricing power, low-cost advantage, strong brand etc). Products or services with wide and sustainable moats around them are the ones that deliver superior returns to investors.

4. "IT'S FAR BETTER TO BUY A WONDERFUL COMPANY AT A FAIR PRICE, THAN A FAIR COMPANY AT A WONDERFUL PRICE."

A fair company at a wonderful price may give you a high return over a short period of time. But a wonderful business delivers higher return over the long term, even if you pay a fair price for it. This is because investment return converges with the return on capital of the business over the long term. If the business earns 10% on capital over 30 years and you hold it for 30 years, your return will around 10%, even if you buy it at a 50% discount. Conversely, if the business earns 30% on capital over 30 years, your return will be about 30%, even if you buy it at a fair price or at a slight premium.

5. "THE STOCK MARKET IS A NO-CALLED-STRIKE GAME. YOU DON'T HAVE TO SWING AT EVERYTHING -- YOU CAN WAIT FOR YOUR PITCH."

Be patient and wait for the right opportunities. Bet only when the odds are in your favour. If not, do nothing.



6. "NO MATTER HOW GREAT THE TALENT OR EFFORTS, SOME THINGS JUST TAKE TIME. YOU CAN'T PRODUCE A BABY IN ONE MONTH BY GETTING NINE WOMEN PREGNANT."

It usually takes about 10 years for a business to become an overnight success. Patience and discipline are key traits to success in investing.

7. "WHAT AN INVESTOR NEEDS IS THE ABILITY TO CORRECTLY **EVALUATE SELECTED BUSINESSES. NOTE THAT WORD** "SELECTED": YOU DON'T HAVE TO BE AN EXPERT ON EVERY COMPANY, OR EVEN MANY. YOU ONLY HAVE TO BE ABLE TO **EVALUATE COMPANIES WITHIN YOUR CIRCLE OF COMPETENCE.** THE SIZE OF THAT CIRCLE IS NOT VERY IMPORTANT; KNOWING ITS BOUNDARIES, HOWEVER, IS VITAL."

You have to figure out your circle of competence and stick to those areas you know best. Mistakes are less likely if you stay away from things you don't understand. Never be afraid to say, "I don't know".

8. "AN INVESTOR SHOULD ACT AS THOUGH HE HAD A LIFETIME **DECISION CARD WITH JUST TWENTY PUNCHES ON IT."**

With this mindset, you will be more careful and think hard about your investment ideas before you invest. It also reduces your temptation to trade stocks over the short term.

9. "THE MOST IMPORTANT QUALITY FOR AN INVESTOR IS **TEMPERAMENT, NOT INTELLECT."**

Investing is about how you behave when everyone around you is behaving irrationally. It's not how intelligent you are. Hedge fund LTCM collapsed in the late 1990s due to overleveraged positions, despite being run by a group of highly intelligent individuals.

10. "I NEVER ATTEMPT TO MAKE MONEY ON THE STOCK MARKET. I BUY ON THE ASSUMPTION THAT THEY COULD CLOSE THE MARKET THE NEXT DAY AND NOT REOPEN IT FOR FIVE YEARS."

Focus on a longer time horizon. Anything can happen in the short term. Invest in businesses that lets you sleep well at night.

11. "OPPORTUNITIES COME INFREQUENTLY. WHEN IT RAINS GOLD, PUT OUT THE BUCKET, NOT THE THIMBLE."

Act quickly and decisively when rare opportunities present themselves. Don't just buy a small amount. Be aggressive when the price is right.

12. "THE BEST INVESTMENT YOU CAN MAKE, IS AN INVESTMENT IN YOURSELF."

Be curious. Set aside time to read and think. Never stop learning. Those who keep learning will keep rising in life.

Jackson Tan Manager, Corporate Monitoring

This article appeared in the The Observer, a weekly newsletter published by The Minority Shareholders Watch Group (MSWG) and reproduced here with their permission. Do follow MSWG's Twitter account at @MSWGMalaysia and share your thought on their tweets from time to time.



INSIDER ACTIVITY

FRIDAY DECEMBER 08 2023



DEFINITION: Insider Activity shows the trades made by substantial shareholders or directors of the company. Purchases by the directors and company share buyback may indicate the share price is undervalued and brings confidence to the price trend of the share price.



ShareInvestor WebPro > Fundamental > Insider Trades > click Search tab > Select Bursa > click Stock name > scroll up and leave at <Select Counter> Type Date Range for Announcement Date > click Search

Notice Period is 26th No	ov – 02nd De	ec 2023		1		Notice Period is 26th N	ov – 02nd De	c 2023
	Stock		Bought /	No. of S			Charle	
Effective Change Date	Stock Name	Buyer/ Seller Name [Classification]	Name [Classification] (Sold) ['000] After Tra		de ['000]	Effective Change Date	Stock Name	Buyer/ Seller Name [
			Total	Total	% Held		Ivaille	
28 NOV 2023 - 29 NOV 2023	3A	MR TEO KWEE HOCK [SSH]	143	49,984	10.221	27 NOV 2023 - 27 NOV 2023	AXREIT	KUMPULAN WANG PERSAF
24 NOV 2023 - 27 NOV 2023	3A	MR TEO KWEE HOCK [SSH]	-60	49,840	10.192			[SSH]
27 NOV 2023 - 27 NOV 2023	ABMB	EMPLOYEES PROVIDENT FUND BOARD [SSH]	-200	156,960	10.139	23 NOV 2023 - 23 NOV 2023	AXREIT	EMPLOYEES PROVIDENT F
22 NOV 2023 - 22 NOV 2023	ABMB	EMPLOYEES PROVIDENT FUND BOARD [SSH]	-651	157,160	10.152	22 NOV 2023 - 22 NOV 2023	AXREIT	EMPLOYEES PROVIDENT F
28 NOV 2023 - 28 NOV 2023	ACME	MR GOH CHOON LYE [SSH]	-1,100	45,116	12.275	29 NOV 2023 - 30 NOV 2023	BAHVEST	INNOSABAH CAPITAL HOL
28 NOV 2023 - 28 NOV 2023	ACME				12.275	29 NOV 2023 - 29 NOV 2023	BAHVEST	MR CHONG TZU KHEN [DIF
		WWT WELLNESS SOLUTIONS SDN BHD [SSH]	-1,100	45,116		27 NOV 2023 - 27 NOV 2023	BAHVEST	LEE VUI HAN [SSH]
27 NOV 2023 - 27 NOV 2023	ACME	MR GOH CHOON LYE [SSH]	-839	46,216	12.574	28 NOV 2023 - 28 NOV 2023	BAUTO	EMPLOYEES PROVIDENT F
27 NOV 2023 - 27 NOV 2023	ACME	WWT WELLNESS SOLUTIONS SDN BHD [SSH]	-839	46,216	12.574	27 NOV 2023 - 27 NOV 2023	BAUTO	EMPLOYEES PROVIDENT F
01 DEC 2023 - 01 DEC 2023	AEMULUS	MR NG SANG BENG [DIR/CEO]	780	125,104	18.669	24 NOV 2023 - 24 NOV 2023	BAUTO	EMPLOYEES PROVIDENT F
01 DEC 2023 - 01 DEC 2023	AEMULUS	MR NG SANG BENG [SSH]	780	125104	18.669			
30 NOV 2023 - 30 NOV 2023	AIRPORT	KUMPULAN WANG PERSARAAN (DIPERBADANKAN)	848	113712	6.815	23 NOV 2023 - 23 NOV 2023	BAUTO	EMPLOYEES PROVIDENT F
		[SSH]				22 NOV 2023 - 22 NOV 2023	BAUTO	EMPLOYEES PROVIDENT F
28 NOV 2023 - 28 NOV 2023	AIRPORT	EMPLOYEES PROVIDENT FUND BOARD [SSH]	-801	138423	8.296	28 NOV 2023 - 28 NOV 2023	BIMB	EMPLOYEES PROVIDENT F
27 NOV 2023 - 27 NOV 2023	AIRPORT	EMPLOYEES PROVIDENT FUND BOARD [SSH]	-1,221	139,224	8.344	27 NOV 2023 - 28 NOV 2023	BJCORP	TAN SRI DATO' SERI VINCE
24 NOV 2023 - 24 NOV 2023	AIRPORT	EMPLOYEES PROVIDENT FUND BOARD [SSH]	-712	140,445	8.417	28 NOV 2023 - 28 NOV 2023	BVLH	DATO' GOH KANG BENG [D
27 NOV 2023 - 27 NOV 2023	AIRPORT	KUMPULAN WANG PERSARAAN (DIPERBADANKAN)	182	112,864	6.764	28 NOV 2023 - 28 NOV 2023	BVLH	DATO' GOH KANG BENG [S:
		[SSH]				24 NOV 2023 - 24 NOV 2023	BVLH	DATO' GOH KANG BENG [DI
23 NOV 2023 - 23 NOV 2023	AIRPORT	EMPLOYEES PROVIDENT FUND BOARD [SSH]	-49	141,156	8.46	24 NOV 2023 - 24 NOV 2023	BVLH	DATO' GOH KANG BENG [S
22 NOV 2023 - 22 NOV 2023	AIRPORT	EMPLOYEES PROVIDENT FUND BOARD [SSH]	-400	141,205	8.463			
29 NOV 2023 - 30 NOV 2023	AJIYA	CHIN HIN GROUP BERHAD [SSH]	6,510	91,158	30.904	23 NOV 2023 - 23 NOV 2023	BVLH	DATO' GOH KANG BENG [D
29 NOV 2023 - 30 NOV 2023	AJIYA	DATIN SERI WONG MEE LENG [SSH]	6,510	112,511	38.143	23 NOV 2023 - 23 NOV 2023	BVLH	DATO' GOH KANG BENG [S
29 NOV 2023 - 30 NOV 2023	AJIYA	DATUK SERI CHIAU BENG TEIK JP [DIR/CEO]	6,510	112,511	38.143	29 NOV 2023 - 29 NOV 2023	CAB-WB	MR CHUAH AH BEE [DIR/C
29 NOV 2023 - 30 NOV 2023	AJIYA	DATUK SERI CHIAU BENG TEIK JP [SSH]	6,510	112,511	38.143	29 NOV 2023 - 29 NOV 2023	CDB	TELENOR ASA [SSH]
						29 NOV 2023 - 29 NOV 2023	CDB	TELENOR ASIA HOLDING A
29 NOV 2023 - 30 NOV 2023	AJIYA	DIVINE INVENTIONS SDN BHD [SSH]	6,510	112,511	38.143	29 NOV 2023 - 29 NOV 2023	CDB	TELENOR MALAYSIA INVES
29 NOV 2023 - 30 NOV 2023	AJIYA	MR CHIAU HAW CHOON [DIR/CEO]	6,510	112,511	38.143	29 NOV 2023 - 29 NOV 2023	CDB	TELENOR MOBILE HOLDIN
29 NOV 2023 - 30 NOV 2023	AJIYA	MR CHIAU HAW CHOON [SSH]	6,510	112,511	38.143	29 NOV 2023 - 29 NOV 2023	CDB	TELENOR SOUTH EAST AS
29 NOV 2023 - 30 NOV 2023	AJIYA	PP CHIN HIN REALTY SDN BHD [SSH]	13,020	112,511	38.143	291107 2020 - 291107 2020	CDB	[SSH]
27 NOV 2023 - 28 NOV 2023	AJIYA	CHIN HIN GROUP BERHAD [SSH]	6,430	84,648	28.697	28 NOV 2023 - 28 NOV 2023	CDB	EMPLOYEES PROVIDENT F
27 NOV 2023 - 28 NOV 2023	AJIYA	DATIN SERI WONG MEE LENG [SSH]	6,430	106,001	35.936	27 NOV 2023 - 27 NOV 2023	CDB	EMPLOYEES PROVIDENT F
27 NOV 2023 - 28 NOV 2023	AJIYA	DATUK SERI CHIAU BENG TEIK JP [SSH]	6,430	106,001	35.936	24 NOV 2023 - 24 NOV 2023	CDB	EMPLOYEES PROVIDENT F
27 NOV 2023 - 28 NOV 2023	AJIYA	DIVINE INVENTIONS SDN BHD [SSH]	6,430	106,001	35.936	23 NOV 2023 - 23 NOV 2023	CDB	EMPLOYEES PROVIDENT F
27 NOV 2023 - 28 NOV 2023	AJIYA	MR CHIAU HAW CHOON [SSH]	6,430	106,001	35.936	22 NOV 2023 - 22 NOV 2023	CDB	EMPLOYEES PROVIDENT F
27 NOV 2023 - 28 NOV 2023	AJIYA	PP CHIN HIN REALTY SDN BHD [SSH]	12,860	106,001	35.936	29 NOV 2023 - 30 NOV 2023	CEPAT	DATIN SERI OOI AH THIN [S
22 NOV 2023 - 28 NOV 2023	AJIYA	DATUK SERI CHIAU BENG TEIK JP [DIR/CEO]	12,648	106,001	35.936	29 NOV 2023 - 30 NOV 2023	CEPAT	DATO' MAH POOI SOO REA
22 NOV 2023 - 28 NOV 2023	AJIYA	MR CHIAU HAW CHOON [DIR/CEO]	12,648	106,001	35.936	29 NOV 2023 - 30 NOV 2023	CEPAT	DATO' SERI MAH KING SEN
22 NOV 2023 - 22 NOV 2023	AJIYA	CHIN HIN GROUP BERHAD [SSH]	6,218	78,218	26.517	29 NOV 2023 - 30 NOV 2023	CEPAT	DATO' SERI MAH KING SEN
22 NOV 2023 - 22 NOV 2023	AJIYA	DATIN SERI WONG MEE LENG [SSH]	6,218	99,571	33.756	29 NOV 2023 - 30 NOV 2023	CEPAT	MHC PLANTATIONS BHD. [
22 NOV 2023 - 22 NOV 2023	AJIYA	DATUK SERI CHIAU BENG TEIK JP [SSH]	6,218	99,571	33.756	29 NOV 2023 - 30 NOV 2023	CEPAT	TAN SRI DR MAH KING THI
22 NOV 2023 - 22 NOV 2023	AJIYA	DIVINE INVENTIONS SDN BHD [SSH]	6,218	99,571	33.756			[DIR/CEO]
22 NOV 2023 - 22 NOV 2023	AJIYA	MR CHIAU HAW CHOON [SSH]	6,218	99,571	33.756	29 NOV 2023 - 30 NOV 2023	CEPAT	TAN SRI DR MAH KING THI
22 NOV 2023 - 22 NOV 2023	AJIYA			99,571				[SSH]
		PP CHIN HIN REALTY SDN BHD [SSH]	12,436		33.756	27 NOV 2023 - 28 NOV 2023	CEPAT	DATIN SERI OOI AH THIN [S
24 NOV 2023 - 24 NOV 2023	ALLIANZ	EMPLOYEES PROVIDENT FUND BOARD [SSH]	-10	12,417	6.977	27 NOV 2023 - 28 NOV 2023	CEPAT	DATO' MAH POOI SOO REA
28 NOV 2023 - 28 NOV 2023	AMBANK	EMPLOYEES PROVIDENT FUND BOARD [SSH]	-1,521	343,453	10.378	27 NOV 2023 - 28 NOV 2023	CEPAT	DATO' SERI MAH KING SEN
24 NOV 2023 - 24 NOV 2023	AMBANK	EMPLOYEES PROVIDENT FUND BOARD [SSH]	-80	344,974	10.422	27 NOV 2023 - 28 NOV 2023	CEPAT	DATO' SERI MAH KING SEN
24 NOV 2023 - 24 NOV 2023	AME	MISS LEE LING SIEN [DIR/CEO]	50	386	0.06	27 NOV 2023 - 28 NOV 2023	CEPAT	MHC PLANTATIONS BHD. [
24 NOV 2023 - 24 NOV 2023	AME	MR LEE CHAI [DIR/CEO]	100	116,144	18.173	27 NOV 2023 - 28 NOV 2023	CEPAT	TAN SRI DR MAH KING THI
24 NOV 2023 - 24 NOV 2023	AME	MR LEE CHAI [SSH]	100	116,144	18.173	271107 2020 201107 2020	02.7	[DIR/CEO]
24 NOV 2023 - 24 NOV 2023	AME	MR LIM KHAI WEN [DIR/CEO]	100	812	0.127	27 NOV 2023 - 28 NOV 2023	CEPAT	TAN SRI DR MAH KING THI
	AME	MR TAN TECK ENG [DIR/CEO]	76		0.012			[SSH]
24 NOV 2023 - 24 NOV 2023				76		27 NOV 2023 - 27 NOV 2023	CGB	MR CHEW HIAN TAT [DIR/C
28 NOV 2023 - 28 NOV 2023	AMWAY	EMPLOYEES PROVIDENT FUND BOARD [SSH]	-309	9,906	6.026	27 NOV 2023 - 27 NOV 2023	CGB	MR CHEW HIAN TAT [DIR/C
27 NOV 2023 - 27 NOV 2023	AMWAY	EMPLOYEES PROVIDENT FUND BOARD [SSH]	-30	10,215	6.214	27 NOV 2023 - 27 NOV 2023	CGB	MR CHEW HIAN TAT [SSH]
24 NOV 2023 - 24 NOV 2023	AMWAY	EMPLOYEES PROVIDENT FUND BOARD [SSH]	-22	10,244	6.232	28 NOV 2023 - 28 NOV 2023	CIMB	EMPLOYEES PROVIDENT F
23 NOV 2023 - 23 NOV 2023	AMWAY	EMPLOYEES PROVIDENT FUND BOARD [SSH]	-239	10,266	6.245	28 NOV 2023 - 28 NOV 2023	CIMB	KUMPULAN WANG PERSAI
22 NOV 2023 - 22 NOV 2023	AMWAY	EMPLOYEES PROVIDENT FUND BOARD [SSH]	-6	10,504	6.39			[SSH]
27 NOV 2023 - 27 NOV 2023	ANCOMNY	DATO' SIEW KA WEI [DIR/CEO]	-500	170,290	17.84	27 NOV 2023 - 27 NOV 2023	CIMB	EMPLOYEES PROVIDENT F
27 NOV 2023 - 27 NOV 2023	ANCOMNY	DATO' SIEW KA WEI [SSH]	-500	170,290	17.84	24 NOV 2023 - 24 NOV 2023	CIMB	EMPLOYEES PROVIDENT F
27 NOV 2023 - 27 NOV 2023	ANCOMNY	MR LEE CHEUN WEI [DIR/CEO]	430	84,973	8.872	27 NOV 2023 - 27 NOV 2023	CIMB	KUMPULAN WANG PERSAI
								[SSH]
27 NOV 2023 - 27 NOV 2023	ANCOMNY	MR LEE CHEUN WEI [SSH]	430	84,973	8.872	23 NOV 2023 - 23 NOV 2023	CIMB	EMPLOYEES PROVIDENT F
27 NOV 2023 - 27 NOV 2023	ANCOMNY	MR SIEW KA KHEONG [DIR/CEO]	-500	45,569	4.774	22 NOV 2023 - 22 NOV 2023	CIMB	EMPLOYEES PROVIDENT F
28 NOV 2023 - 28 NOV 2023	AXIATA	MR VIVEK SOOD [DIR/CEO]	1,539	766	0.008	24 NOV 2023 - 24 NOV 2023	CLMT	EMPLOYEES PROVIDENT F
28 NOV 2023 - 28 NOV 2023	AXIATA	AMANAHRAYA TRUSTEES BERHAD-AMANAH SAHAM	2,000	1,142,404	12.446	23 NOV 2023 - 23 NOV 2023	CLMT	EMPLOYEES PROVIDENT F
		BUMIPUTERA [SSH]						
28 NOV 2023 - 28 NOV 2023	AXREIT	EMPLOYEES PROVIDENT FUND BOARD [SSH]	1,000	272,480	15.65	24 NOV 2023 - 24 NOV 2023	CLMT	KUMPULAN WANG PERSAF [SSH]
29 NOV 2023 - 29 NOV 2023	AXREIT	KUMPULAN WANG PERSARAAN (DIPERBADANKAN) [SSH]	-462	180,694	10.378	22 NOV 2023 - 22 NOV 2023	CLMT	EMPLOYEES PROVIDENT F
20 NOV 2002 - 00 NOV 2003	AVDEIT		200	101.151	10.405	27 NOV 2023 - 27 NOV 2023	CLOUDPT	ERA JASAKITA SDN BHD [S
28 NOV 2023 - 28 NOV 2023	AXREIT	KUMPULAN WANG PERSARAAN (DIPERBADANKAN) [SSH]	-200	181,156	10.405			
24 NOV 2023 - 24 NOV 2023	AXREIT	EMPLOYEES PROVIDENT FUND BOARD [SSH]	2,000	271,480	15.593	27 NOV 2023 - 27 NOV 2023	CLOUDPT	MR CHOONG WAI HOONG
	1		,	,		27 NOV 2023 - 27 NOV 2023	CLOUDPT	MR CHOONG WAI HOONG

Notice Period is 26th No	ov – 02nd De	c 2023	Notice Period is 26th Nov – 02nd Dec 2023											
Effective Change Date	Stock	Buyer/ Seller Name [Classification]	Bought / (Sold) ['000]	No. of S After Tra										
Zinedare dilange zute	Name	Dayers belief raine (classification)	Total	Total	% Held									
27 NOV 2023 - 27 NOV 2023	AXREIT	KUMPULAN WANG PERSARAAN (DIPERBADANKAN) [SSH]	-18	181,356	10.416									
23 NOV 2023 - 23 NOV 2023	AXREIT	EMPLOYEES PROVIDENT FUND BOARD [SSH]	84	269,480	15.478									
22 NOV 2023 - 22 NOV 2023	AXREIT	EMPLOYEES PROVIDENT FUND BOARD [SSH]	41	269,396	15.473									
29 NOV 2023 - 30 NOV 2023	BAHVEST	INNOSABAH CAPITAL HOLDINGS SDN BHD [SSH]	2,354	168,932	13.626									
29 NOV 2023 - 29 NOV 2023	BAHVEST	MR CHONG TZU KHEN [DIR/CEO]	50	1,650	0.133									
27 NOV 2023 - 27 NOV 2023	BAHVEST	LEE VUI HAN [SSH]	500	67,452	5.44									
		EMPLOYEES PROVIDENT FUND BOARD [SSH]			12.958									
28 NOV 2023 - 28 NOV 2023 27 NOV 2023 - 27 NOV 2023	BAUTO		2,369	151,299	12.755									
	BAUTO	EMPLOYEES PROVIDENT FUND BOARD [SSH]	1,699	148,929										
24 NOV 2023 - 24 NOV 2023	BAUTO	EMPLOYEES PROVIDENT FUND BOARD [SSH]	3,000	147,230	12.61									
23 NOV 2023 - 23 NOV 2023	BAUTO	EMPLOYEES PROVIDENT FUND BOARD [SSH]	2,532	144,230	12.353									
22 NOV 2023 - 22 NOV 2023	BAUTO	EMPLOYEES PROVIDENT FUND BOARD [SSH]	1,458	141,698	12.136									
28 NOV 2023 - 28 NOV 2023	BIMB	EMPLOYEES PROVIDENT FUND BOARD [SSH]	88	370,113	16.33									
27 NOV 2023 - 28 NOV 2023	BJCORP	TAN SRI DATO' SERI VINCENT TAN CHEE YIOUN [SSH]	-77,300	931,460	16.726									
28 NOV 2023 - 28 NOV 2023	BVLH	DATO' GOH KANG BENG [DIR/CEO]	100	126,119	93.008									
28 NOV 2023 - 28 NOV 2023	BVLH	DATO' GOH KANG BENG [SSH]	100	126,119	93.008									
24 NOV 2023 - 24 NOV 2023	BVLH	DATO' GOH KANG BENG [DIR/CEO]	1,357	126,019	92.934									
24 NOV 2023 - 24 NOV 2023	BVLH	DATO' GOH KANG BENG [SSH]	1,357	126,019	92.934									
23 NOV 2023 - 23 NOV 2023	BVLH	DATO' GOH KANG BENG [DIR/CEO]	5,329	124,662	91.934									
23 NOV 2023 - 23 NOV 2023	BVLH	DATO' GOH KANG BENG [SSH]	5,329	124,662	91.934									
29 NOV 2023 - 29 NOV 2023	CAB-WB	MR CHUAH AH BEE [DIR/CEO]	-13,000	83,919	35.896									
29 NOV 2023 - 29 NOV 2023	CDB	TELENOR ASA [SSH]	3,883,129	3,883,129	33.1									
29 NOV 2023 - 29 NOV 2023	CDB	TELENOR ASIA HOLDING AS [SSH]	3,883,129	3,883,129	33.1									
29 NOV 2023 - 29 NOV 2023	CDB	TELENOR MALAYSIA INVESTMENTS PTE LTD [SSH]	3,883,129	3,883,129	33.1									
29 NOV 2023 - 29 NOV 2023	CDB	TELENOR MOBILE HOLDING AS [SSH]	3,883,129	3,883,129	33.1									
29 NOV 2023 - 29 NOV 2023	CDB	TELENOR SOUTH EAST ASIA INVESTMENT PTE LTD [SSH]	3,883,129	3,883,129	33.1									
28 NOV 2023 - 28 NOV 2023	CDB	EMPLOYEES PROVIDENT FUND BOARD [SSH]	2,187	1,133,614	9.663									
27 NOV 2023 - 27 NOV 2023	CDB	EMPLOYEES PROVIDENT FUND BOARD [SSH]	1,000	1,131,427	9.644									
24 NOV 2023 - 24 NOV 2023	CDB	EMPLOYEES PROVIDENT FUND BOARD [SSH]	2,150	1,130,427	9.636									
23 NOV 2023 - 23 NOV 2023	CDB	EMPLOYEES PROVIDENT FUND BOARD [SSH]	1,150	1,128,277	9.617									
22 NOV 2023 - 22 NOV 2023	CDB	EMPLOYEES PROVIDENT FUND BOARD [SSH]	1,707	1,127,127	9.608									
29 NOV 2023 - 30 NOV 2023	CEPAT	DATIN SERI OOI AH THIN [SSH]	75	121,330	39.27									
29 NOV 2023 - 30 NOV 2023	CEPAT	DATO' MAH POOI SOO REALTY SDN. BHD. [SSH]	75	121,330	39.27									
29 NOV 2023 - 30 NOV 2023	CEPAT	DATO' SERI MAH KING SENG [DIR/CEO]	75	121,330	39.27									
29 NOV 2023 - 30 NOV 2023	CEPAT	DATO' SERI MAH KING SENG [SSH]	75	121,330	39.27									
29 NOV 2023 - 30 NOV 2023	CEPAT	MHC PLANTATIONS BHD. [SSH]	75	121,330	39.27									
29 NOV 2023 - 30 NOV 2023	CEPAT	TAN SRI DR MAH KING THIAN @ MAH KING THIAM	75	121,330	39.27									
		[DIR/CEO]												
29 NOV 2023 - 30 NOV 2023	CEPAT	TAN SRI DR MAH KING THIAN @ MAH KING THIAM [SSH]	75	121,330	39.27									
27 NOV 2023 - 28 NOV 2023	CEPAT	DATIN SERI OOI AH THIN [SSH]	170	121,255	39.25									
27 NOV 2023 - 28 NOV 2023	CEPAT	DATO' MAH POOI SOO REALTY SDN. BHD. [SSH]	170	121,255	39.25									
27 NOV 2023 - 28 NOV 2023	CEPAT	DATO' SERI MAH KING SENG [DIR/CEO]	170	121,255	39.25									
27 NOV 2023 - 28 NOV 2023	CEPAT	DATO' SERI MAH KING SENG [SSH]	170	121,255	39.25									
27 NOV 2023 - 28 NOV 2023	CEPAT	MHC PLANTATIONS BHD. [SSH]	170	121,255	39.25									
27 NOV 2023 - 28 NOV 2023	CEPAT	TAN SRI DR MAH KING THIAN @ MAH KING THIAM [DIR/CEO]	170	121,255	39.25									
27 NOV 2023 - 28 NOV 2023	CEPAT	TAN SRI DR MAH KING THIAN @ MAH KING THIAM [SSH]	170	121,255	39.25									
27 NOV 2023 - 27 NOV 2023	CGB	MR CHEW HIAN TAT [DIR/CEO]	1,600	16,574	60.531									
27 NOV 2023 - 27 NOV 2023	CGB	MR CHEW HIAN TAT [DIR/CEO]	1,600	53,380	29.847									
27 NOV 2023 - 27 NOV 2023	CGB	MR CHEW HIAN TAT [SSH]	1,600	53,380	29.847									
28 NOV 2023 - 28 NOV 2023	CIMB	EMPLOYEES PROVIDENT FUND BOARD [SSH]	-1,938	1,632,617	15.31									
28 NOV 2023 - 28 NOV 2023	CIMB	KUMPULAN WANG PERSARAAN (DIPERBADANKAN) [SSH]	-31	689,734	6.47									
27 NOV 2023 - 27 NOV 2023	CIMB	EMPLOYEES PROVIDENT FUND BOARD [SSH]	6,240	1,634,555	15.33									
24 NOV 2023 - 24 NOV 2023	CIMB	EMPLOYEES PROVIDENT FUND BOARD [SSH]	3,318	1,628,315	15.27									
27 NOV 2023 - 27 NOV 2023	CIMB	KUMPULAN WANG PERSARAAN (DIPERBADANKAN) [SSH]	-1,478	689,765	6.47									
23 NOV 2023 - 23 NOV 2023	CIMB	EMPLOYEES PROVIDENT FUND BOARD [SSH]	-48	1,624,997	15.24									
22 NOV 2023 - 22 NOV 2023	CIMB	EMPLOYEES PROVIDENT FUND BOARD [SSH]	3,769	1,625,045	15.24									
24 NOV 2023 - 24 NOV 2023	CLMT	EMPLOYEES PROVIDENT FUND BOARD [SSH]	75	408,372	14.94									
23 NOV 2023 - 23 NOV 2023	CLMT	EMPLOYEES PROVIDENT FUND BOARD [SSH]	690	408,297	14.937									
24 NOV 2023 - 24 NOV 2023	CLMT	KUMPULAN WANG PERSARAAN (DIPERBADANKAN) [SSH]	1,925	264,380	9.672									
22 NOV 2023 - 22 NOV 2023	CLMT	EMPLOYEES PROVIDENT FUND BOARD [SSH]	1,068	407,607	14.912									
27 NOV 2023 - 27 NOV 2023	CLOUDPT	ERA JASAKITA SDN BHD [SSH]	300	282,104	53.066									
27 NOV 2023 - 27 NOV 2023	CLOUDPT	MR CHOONG WAI HOONG [DIR/CEO]	300	325,176	61.168									
27 NOV 2023 - 27 NOV 2023	CLOUDPT	MR CHOONG WAI HOONG [SSH]	300	325,176	61.168									

Disclaimer: The Information in Insider Activity is extracted from www.shareinvestor.com/fundamental/insider_trades. The information on this page is provided as a service to readers. It does not constitute financial advice and/or any investment recommendations. We assume no liability for damages resulting from or arising out of the use of such information. Whilst every effort is made to ensure accuracy, the information presented is not the official record of shareholder filings. Readers are advised to read the original filings on the Bursa Malaysia website at www.bursamalaysia.com







StromWatch Asia Tele:+65.9817.3378 Email:Il.stromasia@gmail.com WWW.STROMWATCH.SWISS



Notice Period is 26th No	ov – 02nd De	c 2023			_	Notice Period is 26th No	ov – 02nd De	c 2023			
Effortive Character 5	Stock	Purcey/ Sollor Name (Classification	Bought / (Sold) ['000]	No. of S After Trac		Effortive Change 5	Stock	Puncer/ College Name (Classic)	Bought / (Sold) ['000]	No. of S After Tra	
Effective Change Date	Name	Buyer/ Seller Name [Classification]	Total	Total	% Held	Effective Change Date	Name	Buyer/ Seller Name [Classification]	Total	Total	% Held
27 NOV 2023 - 27 NOV 2023	CLOUDPT	MR YEW CHOONG CHEONG [DIR/CEO]	300	325,176	61.168	24 NOV 2023 - 24 NOV 2023	GAMUDA	EMPLOYEES PROVIDENT FUND BOARD (EPF BOARD)	-1,772	297,221	11.01
27 NOV 2023 - 27 NOV 2023	CLOUDPT	MR YEW CHOONG CHEONG [SSH]	300	325,176	61.168			[SSH]			
28 NOV 2023 - 28 NOV 2023	стоѕ	ABRON HOLDINGS LIMITED (FORMERLY KNOWN AS	133	143,888	6.229	23 NOV 2023 - 23 NOV 2023	GAMUDA	EMPLOYEES PROVIDENT FUND BOARD (EPF BOARD) [SSH]	638	298,994	11.08
28 NOV 2023 - 28 NOV 2023	CTOS	ABERDEEN ASSET MANAGEMENT PLC) [SSH] ABRDN MALAYSIA SDN BHD [SSH]	133	142,106	6.152	22 NOV 2023 - 22 NOV 2023	GAMUDA	EMPLOYEES PROVIDENT FUND BOARD (EPF BOARD)	1,252	298,356	11.05
28 NOV 2023 - 28 NOV 2023	CTOS	ABRON PLC [SSH]	133	143,888	6.229	28 NOV 2023 - 28 NOV 2023	GASMSIA	[SSH] EMPLOYEES PROVIDENT FUND BOARD [SSH]	-114	77,553	6.039
27 NOV 2023 - 27 NOV 2023	CTOS	ABRDN HOLDINGS LIMITED (FORMERLY KNOWN AS	763	143,755	6.223	27 NOV 2023 - 27 NOV 2023	GASMSIA	EMPLOYEES PROVIDENT FUND BOARD [SSH]	-132	77,667	6.048
		ABERDEEN ASSET MANAGEMENT PLC) [SSH]				23 NOV 2023 - 23 NOV 2023	GASMSIA	EMPLOYEES PROVIDENT FUND BOARD [SSH]	-341	77,799	6.059
27 NOV 2023 - 27 NOV 2023	CTOS	ABRDN MALAYSIA SDN BHD [SSH]	763	141,973	6.146	22 NOV 2023 - 22 NOV 2023	GASMSIA	EMPLOYEES PROVIDENT FUND BOARD [SSH]	-50	78,140	6.085
27 NOV 2023 - 27 NOV 2023	CTOS	ABRON PLC [SSH]	763	143,755	6.223	30 NOV 2023 - 30 NOV 2023	GCB	MR TAY HOE LIAN [DIR/CEO]	650	35,952	3.061
23 NOV 2023 - 23 NOV 2023	CTOS	ABRDN HOLDINGS LIMITED (FORMERLY KNOWN AS ABERDEEN ASSET MANAGEMENT PLC) [SSH]	153	142,992	6.19	28 NOV 2023 - 28 NOV 2023	GCB	EMPLOYEES PROVIDENT FUND BOARD [SSH]	402	65,411	5.569
23 NOV 2023 - 23 NOV 2023	стоѕ	ABRDN MALAYSIA SDN BHD [SSH]	153	141,210	6.113	29 NOV 2023 - 29 NOV 2023	GCB	MR TAY HOE LIAN [DIR/CEO]	1,470	35,302	3.005
23 NOV 2023 - 23 NOV 2023	стоѕ	ABRDN PLC [SSH]	153	142,992	6.19	27 NOV 2023 - 27 NOV 2023	GREENYB	MR THAM KIN WAI [DIR/CEO]	-500	1,500	0.277
24 NOV 2023 - 27 NOV 2023	CYPARK	MR CHUNG CHEE YANG [SSH]	750	41,900	5.092	29 NOV 2023 - 29 NOV 2023	HARN- LEN-WB	MR LOW KOK YAOW [DIR/CEO]	2,137	20,240	22.652
28 NOV 2023 - 28 NOV 2023	D&O	EMPLOYEES PROVIDENT FUND BOARD [SSH]	500	72,717	5.872	29 NOV 2023 - 29 NOV 2023	HARN-	MR LOW KUECK SHIN [DIR/CEO]	2,137	12,101	13.543
27 NOV 2023 - 27 NOV 2023	D&O	EMPLOYEES PROVIDENT FUND BOARD [SSH]	300	72,217	5.832		LEN-WB				
24 NOV 2023 - 24 NOV 2023	D&O	EMPLOYEES PROVIDENT FUND BOARD [SSH]	237	71,917	5.808	29 NOV 2023 - 29 NOV 2023	HARN- LEN-WB	MR LOW KUEK KONG [DIR/CEO]	2,137	12,101	13.543
23 NOV 2023 - 23 NOV 2023	D&O D&O	EMPLOYEES PROVIDENT FUND BOARD [SSH]	101 80	71,680 71,579	5.789	29 NOV 2023 - 29 NOV 2023	HARN-	MR LOW KWEK LEE [DIR/CEO]	2,137	12,101	13.543
22 NOV 2023 - 22 NOV 2023 24 NOV 2023 - 24 NOV 2023	DAYANG	EMPLOYEES PROVIDENT FUND BOARD [SSH] DATIN WONG SIEW HONG [SSH]	500	149,551	12.917		LEN-WB				
24 NOV 2023 - 24 NOV 2023	DAYANG	DATIN WONG SIEW HONG [SSH]	178	149,551	12.917	29 NOV 2023 - 29 NOV 2023	HARN- LEN-WB	MR LOW QUEK KIONG [DIR/CEO]	2,137	17,004	19.031
24 NOV 2023 - 24 NOV 2023	DAYANG	DATUK LING SUK KIONG [DIR/CEO]	500	149,551	12.917	29 NOV 2023 - 29 NOV 2023	HARN-	PUAN SRI DATIN CHAN PUI LEORN [DIR/CEO]	2,137	20,240	22.652
24 NOV 2023 - 24 NOV 2023	DAYANG	DATUK LING SUK KIONG [DIR/CEO]	178	149,551	12.917	00 NOV 2022 20 NOV 2022	LEN-WB	LIEVTAD DI ACK ODNI DUD [CCU]	1.500	104.460	24.610
24 NOV 2023 - 24 NOV 2023	DAYANG	DATUK LING SUK KIONG [SSH]	178	149,551	12.917	29 NOV 2023 - 29 NOV 2023 24 NOV 2023 - 24 NOV 2023	HEKTAR HEXTAR	HEKTAR BLACK SDN BHD [SSH] DATO' ONG CHOO MENG [SSH]	-1,500 -4,000	124,463 2,577,107	24.618 66.488
24 NOV 2023 - 24 NOV 2023	DAYANG	DATUK LING SUK KIONG [SSH]	500	149,551	12.917	24 NOV 2023 - 24 NOV 2023 24 NOV 2023 - 24 NOV 2023	HEXTAR	DATO' ONG CHOO MENG [SSH] DATO' ONG SOON HO [DIR/CEO]	-4,000	2,577,107	66.488
24 NOV 2023 - 24 NOV 2023	DAYANG	MR JOE LING SIEW LOUNG @ LIN SHOU LONG [DIR/CEO]	500	149,551	12.917	24 NOV 2023 - 24 NOV 2023	HEXTAR	DATO ONG SOON HO [SIN/CEO]	-4,000	2,577,107	66.488
24 NOV 2023 - 24 NOV 2023	DAYANG	MR JOE LING SIEW LOUNG @ LIN SHOU LONG [DIR/	178	149,551	12.917	24 NOV 2023 - 24 NOV 2023	HEXTAR	HEXTAR HOLDINGS SDN. BHD. [SSH]	-4,000	2,267,912	58.511
24 NOV 2023 - 24 NOV 2023	DATANG	CEO]	176	149,551	12.917	29 NOV 2023 - 29 NOV 2023	HEXTECH	DATO' ONG CHOO MENG [DIR/CEO]	-128	87,022	67.643
24 NOV 2023 - 24 NOV 2023	DAYANG	MR JOE LING SIEW LOUNG @ LIN SHOU LONG [SSH]	500	149,551	12.917	29 NOV 2023 - 29 NOV 2023	HEXTECH	DATO' ONG CHOO MENG [SSH]	-128	87,022	67.643
24 NOV 2023 - 24 NOV 2023	DAYANG	MR JOE LING SIEW LOUNG @ LIN SHOU LONG [SSH]	178	149,551	12.917	29 NOV 2023 - 29 NOV 2023	HEXTECH	HEXTAR HOLDINGS SDN. BHD. [SSH]	-128	10,872	8.451
27 NOV 2023 - 27 NOV 2023	DESTINI	ENCIK ISMAIL BIN MUSTAFFA [DIR/CEO]	1,360	2,000	0.12	28 NOV 2023 - 28 NOV 2023	HLBANK	EMPLOYEES PROVIDENT FUND BOARD [SSH]	-104	204,054	9.779
28 NOV 2023 - 28 NOV 2023	DIALOG	EMPLOYEES PROVIDENT FUND BOARD [SSH]	-701	842,665	14.93	24 NOV 2023 - 24 NOV 2023	HLBANK	EMPLOYEES PROVIDENT FUND BOARD [SSH]	-115	204,158	9.784
23 NOV 2023 - 23 NOV 2023	DIALOG	EMPLOYEES PROVIDENT FUND BOARD [SSH]	-1,975	843,366	14.95	23 NOV 2023 - 23 NOV 2023	HLBANK	EMPLOYEES PROVIDENT FUND BOARD [SSH]	33	204,273	9.79
22 NOV 2023 - 22 NOV 2023 28 NOV 2023 - 29 NOV 2023	DIALOG	EMPLOYEES PROVIDENT FUND BOARD [SSH] DATIN LEONG BEE LING [SSH]	-1,650 352	845,341 3,395,375	14.98	22 NOV 2023 - 22 NOV 2023	HLBANK	EMPLOYEES PROVIDENT FUND BOARD [SSH]	-431	204,239	9.788
28 NOV 2023 - 29 NOV 2023 28 NOV 2023 - 29 NOV 2023	DXN	DATIN LEONG BEE LING [SSR] DATUK LIM SIOW JIN [DIR/CEO]	352	3,395,375	68.132 68.132	29 NOV 2023 - 29 NOV 2023	HLFG	MR TAN KONG KHOON [DIR/CEO]	125	375	0.033
28 NOV 2023 - 29 NOV 2023	DXN	DATUK LIM SIOW JIN [SSH]	352	3,395,375	68.132	27 NOV 2023 - 28 NOV 2023	HONGSENG	DALPHON LIMITED [SSH]	-155,000	324,900	6.36
28 NOV 2023 - 29 NOV 2023	DXN	LSJ GLOBAL SDN. BHD. [SSH]	352	3,394,436	68.113	27 NOV 2023 - 28 NOV 2023 27 NOV 2023 - 27 NOV 2023	HONGSENG	DATO' SERI TEOH HAI HIN [SSH] BNDM INCORPORATED HOLDINGS SDN. BHD. [SSH]	-155,000 -15,700	324,900 780,501	6.36 18.194
27 NOV 2023 - 27 NOV 2023	DXN	DATIN LEONG BEE LING [SSH]	98	3,395,023	68.125	27 NOV 2023 - 27 NOV 2023 27 NOV 2023 - 27 NOV 2023	HUBLINE	DATO RICHARD WEE LIANG HUAT @ RICHARD WEE	-15,700	780,573	18.196
27 NOV 2023 - 27 NOV 2023	DXN	DATUK LIM SIOW JIN [DIR/CEO]	98	3,395,023	68.125	27 NOV 2023 - 27 NOV 2023	HODEINE	LIANG CHIAT [DIR/CEO]	-13,700	700,373	10.190
27 NOV 2023 - 27 NOV 2023	DXN	DATUK LIM SIOW JIN [SSH]	98	3,395,023	68.125	27 NOV 2023 - 27 NOV 2023	HUBLINE	DATO RICHARD WEE LIANG HUAT @ RICHARD WEE LIANG CHIAT [SSH]	-15,700	780,573	18.196
27 NOV 2023 - 27 NOV 2023	DXN	LSJ GLOBAL SDN. BHD. [SSH]	98	3,394,084	68.106	27 NOV 2023 - 27 NOV 2023	HUBLINE	MADAM LAU SWEE ENG [SSH]	12,000	708,541	16.517
24 NOV 2023 - 24 NOV 2023	DXN	DATIN LEONG BEE LING [SSH]	292	3,394,925	68.123	27 NOV 2023 - 27 NOV 2023	HUBLINE	MISS KATRINA LING SHIEK NGEE [DIR/CEO]	12,000	708,541	16.516
24 NOV 2023 - 24 NOV 2023	DXN	DATUK LIM SIOW JIN [DIR/CEO]	292	3,394,925	68.123	27 NOV 2023 - 27 NOV 2023	HUBLINE	MISS KATRINA LING SHIEK NGEE [SSH]	12,000	708,541	16.516
24 NOV 2023 - 24 NOV 2023	DXN	DATUK LIM SIOW JIN [SSH]	292	3,394,925	68.123	27 NOV 2023 - 27 NOV 2023	HUBLINE	MR BERNARD LING ING TAH [SSH]	12,000	708,541	16.516
24 NOV 2023 - 24 NOV 2023	DXN	LSJ GLOBAL SDN. BHD. [SSH]	292	3,393,986	68.104	27 NOV 2023 - 27 NOV 2023	HUBLINE	MR LING LI KUANG [DIR/CEO]	12,000	708,541	16.516
22 NOV 2023 - 23 NOV 2023	DXN	DATIN LEONG BEE LING [SSH]	225	3,394,633	68.117	27 NOV 2023 - 27 NOV 2023	HUBLINE	MR LING LI KUANG [SSH]	12,000	708,541	16.516
22 NOV 2023 - 23 NOV 2023 22 NOV 2023 - 23 NOV 2023	DXN	DATUK LIM SIOW JIN [DIR/CEO] DATUK LIM SIOW JIN [SSH]	225	3,394,633	68.117 68.117	27 NOV 2023 - 27 NOV 2023	HUBLINE	MR ROYSTON LING ING DING [DIR/CEO]	12,000	708,541	16.517
22 NOV 2023 - 23 NOV 2023 22 NOV 2023 - 23 NOV 2023	DXN	LSJ GLOBAL SDN. BHD. [SSH]	225	3,394,633	68.098	27 NOV 2023 - 27 NOV 2023	HUBLINE	MR ROYSTON LING ING DING [SSH]	12,000	708,541	16.517
28 NOV 2023 - 29 NOV 2023	ECOFIRS	MADAM YEOH SIOK CHOO [SSH]	4,800	144,236	11.948	28 NOV 2023 - 28 NOV 2023	ICAP	CITY OF LONDON INVESTMENT MANAGEMENT COM- PANY LIMITED [SSH]	41	32,371	23.122
28 NOV 2023 - 29 NOV 2023	ECOFIRS	MR TAN YOU TIONG [SSH]	4,800	227,236	18.824	29 NOV 2023 - 29 NOV 2023	IFCAMSC	MR YONG KEANG CHEUN [DIR/CEO]	300	224,595	37.11
24 NOV 2023 - 24 NOV 2023	ECOFIRS	MADAM YEOH SIOK CHOO [SSH]	3,000	139,436	11.551	29 NOV 2023 - 29 NOV 2023	IFCAMSC	MR YONG KEANG CHEUN [SSH]	300	224,595	37.11
24 NOV 2023 - 24 NOV 2023	ECOFIRS	MR TAN YOU TIONG [SSH]	3,000	222,436	18.427	29 NOV 2023 - 29 NOV 2023	IFCAMSC	MR YONG KIAN KEONG [DIR/CEO]	300	224,595	37.111
28 NOV 2023 - 28 NOV 2023	ECONBHD	EMPLOYEES PROVIDENT FUND BOARD [SSH]	664	97,489	6.878	29 NOV 2023 - 29 NOV 2023	IFCAMSC	MR YONG KIAN KEONG [SSH]	300	224595	37.111
27 NOV 2023 - 27 NOV 2023	ECONBHD	EMPLOYEES PROVIDENT FUND BOARD [SSH]	614	96,825	6.831	28 NOV 2023 - 28 NOV 2023	IGBREIT	KUMPULAN WANG PERSARAAN (DEPERBADANKAN)	-332	257,698	7.155
24 NOV 2023 - 24 NOV 2023	ECONBHD	EMPLOYEES PROVIDENT FUND BOARD [SSH]	-368	96,211	6.787	27 NOV 2023 - 27 NOV 2023	IGBREIT	[SSH] KUMPULAN WANG PERSARAAN (DEPERBADANKAN)	-210	258,030	7.165
23 NOV 2023 - 23 NOV 2023	ECONBHD	EMPLOYEES PROVIDENT FUND BOARD [SSH]	-2,686	96,579	6.813			[SSH]			
22 NOV 2023 - 22 NOV 2023	ECONBHD	EMPLOYEES PROVIDENT FUND BOARD [SSH]	-1,096	99,265	7.003	24 NOV 2023 - 24 NOV 2023	IGBREIT	KUMPULAN WANG PERSARAAN (DIPERBADANKAN) [SSH]	-208	258,240	7.17
30 NOV 2023 - 30 NOV 2023	EDEN	KOPERASI BELIA ISLAM MALAYSIA BERHAD [SSH]	-1,205	54,904	11.951	28 NOV 2023 - 28 NOV 2023	IHH	EMPLOYEES PROVIDENT FUND BOARD [SSH]	-2,096	918,590	10.43
24 NOV 2023 - 24 NOV 2023	EDEN	KOPERASI BELIA ISLAM MALAYSIA BERHAD [SSH] MR I EE PENG SIAN [DIR/CEO]	5,107	57,718	12.563	27 NOV 2023 - 27 NOV 2023	IHH	EMPLOYEES PROVIDENT FUND BOARD [SSH]	-3,000	920,686	10.454
27 NOV 2023 - 27 NOV 2023 27 NOV 2023 - 28 NOV 2023	ELKDESA	MR LEE PENG SIAN [DIR/CEO] MR TEOH SENG HEE [DIR/CEO]	-1,000 159	1,167 3,545	1.358 0.78	24 NOV 2023 - 24 NOV 2023	IHH	EMPLOYEES PROVIDENT FUND BOARD [SSH]	-1,246	923,686	10.488
27 NOV 2023 - 28 NOV 2023 23 NOV 2023 - 24 NOV 2023	ELKDESA	MR TEOH SENG HEE [DIR/CEO]	106	3,386	0.78	23 NOV 2023 - 23 NOV 2023	IHH	EMPLOYEES PROVIDENT FUND BOARD [SSH]	284	924,927	10.502
24 NOV 2023 - 24 NOV 2023	ENGTEX	NG YIK SOON [DIR/CEO]	635	9,785	2.217	22 NOV 2023 - 22 NOV 2023	IHH	EMPLOYEES PROVIDENT FUND BOARD [SSH]	-3,165	924,643	10.499
24 NOV 2023 - 24 NOV 2023	ENGTEX-WB	NG YIK SOON [DIR/CEO]	541	4,730	4.336	28 NOV 2023 - 28 NOV 2023	IJM	URUSHARTA JAMAAH SDN BHD [SSH]	0.2	177,374	5.059
28 NOV 2023 - 28 NOV 2023	F&N	EMPLOYEES PROVIDENT FUND BOARD [SSH]	20	43,061	11.74	27 NOV 2023 - 27 NOV 2023	IJM	URUSHARTA JAMAAH SDN BHD [SSH]	147	177,374	5.059
27 NOV 2023 - 27 NOV 2023	F&N	EMPLOYEES PROVIDENT FUND BOARD [SSH]	20	43,041	11.735	24 NOV 2023 - 24 NOV 2023	IJM	KUMPULAN WANG PERSARAAN (DIPERBADANKAN) [SSH]	1,292	330,321	9.421
24 NOV 2023 - 24 NOV 2023	F&N	EMPLOYEES PROVIDENT FUND BOARD [SSH]	20	43,021	11.73	30 NOV 2023 - 30 NOV 2023	ILB	AGROBULK HOLDINGS SDN BHD [SSH]	17,000	17,000	8.999
23 NOV 2023 - 23 NOV 2023	F&N	EMPLOYEES PROVIDENT FUND BOARD [SSH]	20	43,001	11.724	21 NOV 2023 - 21 NOV 2023	IMPIANA	DATO' SERI ISMAIL @ FAROUK BIN ABDULLAH [DIR/	9,698	99,476	11.576
22 NOV 2023 - 22 NOV 2023	F&N	EMPLOYEES PROVIDENT FUND BOARD [SSH]	-12	42,981	11.719	21 NOV 2023 - 21 NOV 2023	IMPLANA	DATO: SEDI ISMAII © EADOLIK BIN ABDIII I AH [SSH]	0.609	00.476	11 576
29 NOV 2023 - 29 NOV 2023	FITTERS	MR HO JIEN SHIUNG [SSH]	-49,000	193,211	8.252	21 NOV 2023 - 21 NOV 2023 21 NOV 2023 - 21 NOV 2023	IMPIANA	DATO' SERI ISMAIL @ FAROUK BIN ABDULLAH [SSH] IMPIANA SDN BHD [SSH]	9,698	99,476 62,943	7.325
29 NOV 2023 - 29 NOV 2023	FM	MR ONG LOOI CHAI [DIR/CEO]	90	11,181	2.002	28 NOV 2023 - 28 NOV 2023	INARI	EMPLOYEES PROVIDENT FUND BOARD [SSH]	-206	338,854	9.045
28 NOV 2023 - 28 NOV 2023	FM	MR ONG LOOLCHAI [DIR/CEO]	40	11,091	1.986	27 NOV 2023 - 27 NOV 2023	INARI	EMPLOYEES PROVIDENT FUND BOARD [SSH]	56	339,059	9.051
27 NOV 2023 - 27 NOV 2023	FM	MR ONG LOOLCHAI [DIR/CEO]	180	11,051	1.978	24 NOV 2023 - 24 NOV 2023	INARI	EMPLOYEES PROVIDENT FUND BOARD [SSH]	-550	339,253	9.056
24 NOV 2023 - 24 NOV 2023 29 NOV 2023 - 29 NOV 2023	FOCUS	MR ONG LOOI CHAI [DIR/CEO] MITSUBISHI UFJ FINANCIAL GROUP INC [SSH]	193 -371	10,871	1.946 9.7	23 NOV 2023 - 23 NOV 2023	INARI	EMPLOYEES PROVIDENT FUND BOARD [SSH]	2,185	339,803	9.071
29 NOV 2023 - 29 NOV 2023 29 NOV 2023 - 29 NOV 2023	FOCUS	MORGAN STANLEY [SSH]	-371	618,096	9.7	22 NOV 2023 - 22 NOV 2023	INARI	EMPLOYEES PROVIDENT FUND BOARD [SSH]	-3,030	337,618	9.016
29 NOV 2023 - 29 NOV 2023 29 NOV 2023 - 29 NOV 2023	FRONTKN	MR OOI KENG THYE [SSH]	-1,594	144,416	9.193	23 NOV 2023 - 23 NOV 2023	INFOTEC	MISS OLIVIA LIM [DIR/CEO]	-100	50	0.014
28 NOV 2023 - 28 NOV 2023	FRONTKN	EMPLOYEES PROVIDENT FUND BOARD [SSH]	-735	104,545	6.655	27 NOV 2023 - 27 NOV 2023	IOICORP	EMPLOYEES PROVIDENT FUND BOARD [SSH]	209	699,055	11.268
27 NOV 2023 - 27 NOV 2023	FRONTKN	EMPLOYEES PROVIDENT FUND BOARD [SSH]	111	105,280	6.702	28 NOV 2023 - 28 NOV 2023	IOIPG	MR LEE YEOW SENG [DIR/CEO]	10,000	3,779,666	68.644
24 NOV 2023 - 24 NOV 2023	FRONTKN	EMPLOYEES PROVIDENT FUND BOARD [SSH]	-130	105,169	6.695	28 NOV 2023 - 28 NOV 2023	IOIPG	MR LEE YEOW SENG [SSH]	10,000	3,779,666	68.644
23 NOV 2023 - 23 NOV 2023	FRONTKN	EMPLOYEES PROVIDENT FUND BOARD [SSH]	92	105,299	6.703	27 NOV 2023 - 27 NOV 2023	IOIPG	EMPLOYEES PROVIDENT FUND BOARD [SSH]	-5,834	373,433	6.782
22 NOV 2023 - 22 NOV 2023	FRONTKN	EMPLOYEES PROVIDENT FUND BOARD [SSH]	-36	105,208	6.697	27 NOV 2023 - 27 NOV 2023	IOIPG	MR LEE YEOW SENG [DIR/CEO]	10,000	3,769,666	68.463
28 NOV 2023 - 28 NOV 2023	GAMUDA	EMPLOYEES PROVIDENT FUND BOARD (EPF BOARD) [SSH]	-12,234	282,787	10.48	27 NOV 2023 - 27 NOV 2023	IOIPG	MR LEE YEOW SENG [SSH]	10,000	3,769,666	68.463
27 NOV 2023 - 27 NOV 2023	GAMUDA	EMPLOYEES PROVIDENT FUND BOARD (EPF BOARD)	-2,200	295,022	10.93	29 NOV 2023 - 29 NOV 2023 29 NOV 2023 - 29 NOV 2023	JSB JSB	DATUK CHU BOON TIONG [DIR/CEO] ENCIK JEEERI BIN MUHAMAD YUSUP [DIR/CEO]	-4,423 -550	28,143	3.977 4.949
		[SSH]	,	-,022		29 NOV 2023 - 29 NOV 2023	JOD	ENCIK JEEFRI BIN MUHAMAD YUSUP [DIR/CEO]	-550	20,799	4.949



Notice Period is 26th No	v – 02nd De	c 2023				Notice Period is 26th Nov - 02nd Dec 2023						
	Stock		Bought /	No. of Shares			Stock		Bought /	No. of S		
Effective Change Date	Stock Name	Buyer/ Seller Name [Classification]	(Sold) ['000]	After Trac	de ['000] % Held	Effective Change Date	Stock Name	Buyer/ Seller Name [Classification]	(Sold) ['000]	After Tra	de ['000] % Held	
24 NOV 2023 - 24 NOV 2023	KAB	MR KINGTON TONG KUM LOONG [SSH]	Total 10,000	Total 209,887	% Held 10.791	27 NOV 2023 - 27 NOV 2023	NICE	MR JULIAN FOO KUAN LIN [DIR/CEO]	Total 15,000	Total 230,930	% Held	
28 NOV 2023 - 28 NOV 2023	KERJAYA	EMPLOYEES PROVIDENT FUND BOARD [SSH]	300	69,235	5.49	27 NOV 2023 - 27 NOV 2023	NICE	MR JULIAN FOO KUAN LIN [SSH]	15,000	230,930	19.658	
27 NOV 2023 - 27 NOV 2023	KLCC	EMPLOYEES PROVIDENT FUND BOARD [SSH]	18	184,215	10.204	27 NOV 2023 - 27 NOV 2023	NICE-WB	MR JULIAN FOO KUAN LIN [DIR/CEO]	15,000	28,600	15.088	
27 NOV 2023 - 27 NOV 2023	KLCC	EMPLOYEES PROVIDENT FUND BOARD [SSH]	18	184,215	10.204	01 DEC 2023 - 01 DEC 2023	OPPSTAR	BIGCORE TECHNOLOGY SDN. BHD. [SSH]	39	21262	3.342	
28 NOV 2023 - 28 NOV 2023	KLK	EMPLOYEES PROVIDENT FUND BOARD [SSH]	-464	116,741	10.825	01 DEC 2023 - 01 DEC 2023	OPPSTAR	MR CHEAH HUN WAH [DIR/CEO]	39	155451	24.434	
27 NOV 2023 - 27 NOV 2023	KLK	EMPLOYEES PROVIDENT FUND BOARD [SSH]	3	117,205	10.868	01 DEC 2023 - 01 DEC 2023	OPPSTAR	MR CHEAH HUN WAH [SSH]	39	155451	24.434	
24 NOV 2023 - 24 NOV 2023	KLK	EMPLOYEES PROVIDENT FUND BOARD [SSH]	-334	117,202	10.868	01 DEC 2023 - 01 DEC 2023	OPPSTAR	MR NG MENG THAI [DIR/CEO]	39	148,867	23.399	
23 NOV 2023 - 23 NOV 2023 22 NOV 2023 - 22 NOV 2023	KLK	EMPLOYEES PROVIDENT FUND BOARD [SSH]	-48 -13	117,536 117,584	10.899	01 DEC 2023 - 01 DEC 2023	OPPSTAR OPPSTAR	MR NG MENG THAI [SSH] MR TAN CHUN CHIAT [DIR/CEO]	39	148,867	23.399	
27 NOV 2023 - 27 NOV 2023	KOSSAN	EMPLOYEES PROVIDENT FUND BOARD [SSH] EMPLOYEES PROVIDENT FUND BOARD [SSH]	-152	130,306	5.107	01 DEC 2023 - 01 DEC 2023 01 DEC 2023 - 01 DEC 2023	OPPSTAR	MR TAN CHUN CHIAT [SIH]	39	106,498	16.74	
24 NOV 2023 - 24 NOV 2023	KOSSAN	EMPLOYEES PROVIDENT FUND BOARD [SSH]	-92	130,458	5.113	30 NOV 2023 - 30 NOV 2023	OPPSTAR	BIGCORE TECHNOLOGY SDN. BHD. [SSH]	39	21,223	3.336	
24 NOV 2023 - 24 NOV 2023	KOSSAN	MR LIM KUANG WANG [SSH]	-300	957,988	37.544	30 NOV 2023 - 30 NOV 2023	OPPSTAR	MR CHEAH HUN WAH [DIR/CEO]	39	155,412	24.428	
23 NOV 2023 - 23 NOV 2023	KOSSAN	EMPLOYEES PROVIDENT FUND BOARD [SSH]	700	130,550	5.116	30 NOV 2023 - 30 NOV 2023	OPPSTAR	MR CHEAH HUN WAH [SSH]	39	155,412	24.428	
22 NOV 2023 - 22 NOV 2023	KOSSAN	EMPLOYEES PROVIDENT FUND BOARD [SSH]	-200	129,850	5.089	30 NOV 2023 - 30 NOV 2023	OPPSTAR	MR NG MENG THAI [DIR/CEO]	39	148,828	23.393	
27 NOV 2023 - 27 NOV 2023	LAMBO	MITSUBISHI UFJ FINANCIAL GROUP INC [SSH]	188,822	188,822	12.26	30 NOV 2023 - 30 NOV 2023	OPPSTAR	MR NG MENG THAI [SSH]	39	148,828	23.393	
27 NOV 2023 - 27 NOV 2023	LAMBO	MORGAN STANLEY [SSH]	188,822	188,822	12.26	30 NOV 2023 - 30 NOV 2023	OPPSTAR	MR TAN CHUN CHIAT [DIR/CEO]	39	106,459	16.734	
30 NOV 2023 - 30 NOV 2023	LEFORM	MISS LEE WEE LENG [DIR/CEO]	-100	100	0.007	28 NOV 2023 - 29 NOV 2023	OPPSTAR	DATO YEO ENG HONG [DIR/CEO]	30	530	0.083	
29 NOV 2023 - 30 NOV 2023	LHI	AFFINITY ASIA PACIFIC FUND IV (NO.2) L.P. [SSH]	-3,800	288,807	7.913 7.913	23 NOV 2023 - 23 NOV 2023	OPPSTAR OPTIMAX	MR TAN CHUN CHIAT [SSH]	39 400	106,459	16.734 56.859	
29 NOV 2023 - 30 NOV 2023 29 NOV 2023 - 30 NOV 2023	LHI	AFFINITY ASIA PACIFIC FUND IV L.P. [SSH] CLARINDEN INVESTMENTS PTE LTD [SSH]	-3,800 -3,800	288,807	7.913	30 NOV 2023 - 30 NOV 2023 30 NOV 2023 - 30 NOV 2023	OPTIMAX	PUAN SRI DATIN LIM SHO HOO [SSH] TAN SRI DATO' DR TAN BOON HOCK [DIR/CEO]	400	307,038	56.858	
29 NOV 2023 - 30 NOV 2023	LHI	CONCORDANT INVESTMENTS PTE LTD [SSH]	-3,800	288,807	7.913	30 NOV 2023 - 30 NOV 2023	OPTIMAX	TAN SRI DATO' DR TAN BOON HOCK [SSH]	400	307,038	56.858	
29 NOV 2023 - 29 NOV 2023	LHI	TAN SRI DATO' LAU ENG GUANG [DIR/CEO]	-3,800	107,119	2.935	28 NOV 2023 - 28 NOV 2023	ORIENT	EMPLOYEES PROVIDENT FUND BOARD [SSH]	-37	49,030	7.903	
27 NOV 2023 - 28 NOV 2023	LHI	AFFINITY ASIA PACIFIC FUND IV (NO.2) L.P. [SSH]	-2,353	292,607	8.017	27 NOV 2023 - 27 NOV 2023	ORIENT	EMPLOYEES PROVIDENT FUND BOARD [SSH]	-53	49,067	7.909	
27 NOV 2023 - 28 NOV 2023	LHI	AFFINITY ASIA PACIFIC FUND IV L.P. [SSH]	-2,353	292,607	8.017	24 NOV 2023 - 24 NOV 2023	ORIENT	EMPLOYEES PROVIDENT FUND BOARD [SSH]	-224	49120	7.918	
27 NOV 2023 - 28 NOV 2023	LHI	CLARINDEN INVESTMENTS PTE LTD [SSH]	-2,353	292,607	8.017	23 NOV 2023 - 23 NOV 2023	ORIENT	EMPLOYEES PROVIDENT FUND BOARD [SSH]	-98	49343	7.954	
27 NOV 2023 - 28 NOV 2023	LHI	CONCORDANT INVESTMENTS PTE LTD [SSH]	-2,353	292,607	8.017	22 NOV 2023 - 22 NOV 2023	ORIENT	EMPLOYEES PROVIDENT FUND BOARD [SSH]	-13	49441	7.97	
24 NOV 2023 - 24 NOV 2023	LHI	AFFINITY ASIA PACIFIC FUND IV (NO.2) L.P. [SSH]	-2,031	294,959	8.081	29 NOV 2023 - 29 NOV 2023	OSK	TAN SRI ONG LEONG HUAT @ WONG JOO HWA [DIR/ CEO]	190	1143488	55.452	
24 NOV 2023 - 24 NOV 2023 24 NOV 2023 - 24 NOV 2023	LHI	AFFINITY ASIA PACIFIC FUND IV L.P. [SSH] CLARINDEN INVESTMENTS PTE LTD [SSH]	-2,031 -2,031	294,959	8.081	24 NOV 2023 - 27 NOV 2023	OVH	MR KENNY RONALD NGALIN [DIR/CEO]	-1,600	25422	6.054	
24 NOV 2023 - 24 NOV 2023 24 NOV 2023 - 24 NOV 2023	LHI	CONCORDANT INVESTMENTS PTE LTD [SSH]	-2,031	294,959	8.081	24 NOV 2023 - 27 NOV 2023	OVH	MR KENNY RONALD NGALIN [SSH]	-1,600	25422	6.054	
30 NOV 2023 - 30 NOV 2023	LUXCHEM	MADAM CHIN SONG MOOI [DIR/CEO]	943	458,882	42.896	28 NOV 2023 - 28 NOV 2023	PADINI	EMPLOYEES PROVIDENT FUND BOARD [SSH]	12	39366	5.983	
30 NOV 2023 - 30 NOV 2023	LUXCHEM	MADAM CHIN SONG MOOI [SSH]	943	458,882	42.896	27 NOV 2023 - 27 NOV 2023	PADINI	EMPLOYEES PROVIDENT FUND BOARD [SSH]	51	39354	5.982	
30 NOV 2023 - 30 NOV 2023	LUXCHEM	MR TANG YING SEE [DIR/CEO]	943	458,882	42.896	24 NOV 2023 - 24 NOV 2023	PADINI	EMPLOYEES PROVIDENT FUND BOARD [SSH]	-18	39304	5.974	
30 NOV 2023 - 30 NOV 2023	LUXCHEM	MR TANG YING SEE [SSH]	943	458,882	42.896	23 NOV 2023 - 23 NOV 2023 22 NOV 2023 - 22 NOV 2023	PADINI	EMPLOYEES PROVIDENT FUND BOARD [SSH] EMPLOYEES PROVIDENT FUND BOARD [SSH]	-25 -76	39322 39347	5.977	
27 NOV 2023 - 27 NOV 2023	MALAKOF	KUMPULAN WANG PERSARAAN (DIPERBADANKAN) ("KWAP") [SSH]	3,109	452,444	9.258	28 NOV 2023 - 28 NOV 2023	PANAMY	EMPLOYEES PROVIDENT FUND BOARD [SSH]	-2	7585	12.487	
24 NOV 2023 - 27 NOV 2023	MAXIM	TAN SRI DATUK SERI GAN SEONG LIAM [DIR/CEO]	1,000	193,858	26.374	28 NOV 2023 - 30 NOV 2023	PARAGON	MR KOON HOI CHUN [DIR/CEO]	332	41919	50.005	
24 NOV 2023 - 27 NOV 2023	MAXIM	TAN SRI DATUK SERI GAN SEONG LIAM [SSH]	1,000	193,858	26.374	28 NOV 2023 - 30 NOV 2023	PARAGON	MR KOON HOI CHUN [SSH]	332	41919	50.005	
28 NOV 2023 - 28 NOV 2023	MAXIS	EMPLOYEES PROVIDENT FUND BOARD ('EPF BOARD')	525	866,247	11.06	28 NOV 2023 - 28 NOV 2023	PBBANK	EMPLOYEES PROVIDENT FUND BOARD [SSH]	-5,270	3032786	15.62	
29 NOV 2023 - 29 NOV 2023	MAYBANK	[SSH] AMANAHRAYA TRUSTEES BERHAD - AMANAH SAHAM	-1,423	3,656,708	30.32	27 NOV 2023 - 27 NOV 2023	PBBANK	EMPLOYEES PROVIDENT FUND BOARD [SSH]	-1,000	3038056	15.65	
29 NOV 2023 - 29 NOV 2023	WATDANK	BUMIPUTERA [SSH]	-1,420	3,030,700	30.32	24 NOV 2023 - 24 NOV 2023	PBBANK	EMPLOYEES PROVIDENT FUND BOARD [SSH]	-1,991	3039056	15.66	
28 NOV 2023 - 28 NOV 2023	MAYBANK	EMPLOYEES PROVIDENT FUND BOARD [SSH]	-3,969	1,637,351	13.576	23 NOV 2023 - 23 NOV 2023	PBBANK	EMPLOYEES PROVIDENT FUND BOARD [SSH]	-1,917	3041047	15.67	
29 NOV 2023 - 29 NOV 2023	MAYBANK	KUMPULAN WANG PERSARAAN (DIPERBADANKAN) ("KWAP") [SSH]	-352	604,006	5.008	22 NOV 2023 - 22 NOV 2023	PBBANK	EMPLOYEES PROVIDENT FUND BOARD [SSH]	2,005	3042964	15.68	
27 NOV 2023 - 27 NOV 2023	MAYBANK	AMANAHRAYA TRUSTEES BERHAD - AMANAH SAHAM	-86	3,658,131	30.332	30 NOV 2023 - 30 NOV 2023 30 NOV 2023 - 30 NOV 2023	PCCS	CCS CAPITAL SDN. BHD. [SSH] MADAM TAN KWEE KEE [SSH]	30	92538	41.95	
24 NOV 2023 - 24 NOV 2023	MAYBANK	BUMIPUTERA [SSH] EMPLOYEES PROVIDENT FUND BOARD [SSH]	2,988	1,641,320	13.609	30 NOV 2023 - 30 NOV 2023	PCCS	MR CHAN CHOO SING [SSH]	30	102816	46.609	
24 NOV 2023 - 24 NOV 2023 24 NOV 2023 - 24 NOV 2023	MAYBANK	AMANAHRAYA TRUSTEES BERHAD - AMANAH SAHAM	-5,333	3,658,217	30.333	30 NOV 2023 - 30 NOV 2023	PCCS	MR CHAN WEE KIANG [DIR/CEO]	30	94750	42.953	
241107 2020 241107 2020	WATBAIN	BUMIPUTERA [SSH]	0,000	0,000,217	00.000	30 NOV 2023 - 30 NOV 2023	PCCS	MR CHAN WEE KIANG [SSH]	30	94750	42.953	
23 NOV 2023 - 23 NOV 2023	MAYBANK	EMPLOYEES PROVIDENT FUND BOARD [SSH]	4,922	1,638,332	13.585	27 NOV 2023 - 27 NOV 2023	PCHEM	EMPLOYEES PROVIDENT FUND BOARD ("EPF BOARD") [SSH]	100	933450	11.668	
23 NOV 2023 - 23 NOV 2023	MAYBANK	AMANAHRAYA TRUSTEES BERHAD - AMANAH SAHAM BUMIPUTERA [SSH]	-5,500	3,663,550	30.377	23 NOV 2023 - 23 NOV 2023	PCHEM	EMPLOYEES PROVIDENT FUND BOARD ("EPF BOARD")	50	933014	11.663	
22 NOV 2023 - 22 NOV 2023	MAYBANK	EMPLOYEES PROVIDENT FUND BOARD [SSH]	3,449	1,633,410	13.544			[SSH]				
28 NOV 2023 - 28 NOV 2023	MBMR	EMPLOYEES PROVIDENT FUND BOARD [SSH]	-427	24,264	6.207	22 NOV 2023 - 22 NOV 2023	PCHEM	EMPLOYEES PROVIDENT FUND BOARD ("EPF BOARD") [SSH]	95	932964	11.662	
27 NOV 2023 - 27 NOV 2023	MBMR	EMPLOYEES PROVIDENT FUND BOARD [SSH]	-81	24,691	6.317	30 NOV 2023 - 30 NOV 2023	PENSONI	DATO' DR LAI KIM TENG [SSH]	13,000	26000	20.031	
24 NOV 2023 - 24 NOV 2023	MBMR	EMPLOYEES PROVIDENT FUND BOARD [SSH]	-262	24,772	6.337	30 NOV 2023 - 30 NOV 2023	PENSONI	DATO' SERI CHEW WENG KHAK @ CHEW WENG KIAK	-10,000	17296	13.326	
29 NOV 2023 - 29 NOV 2023	MCEHLDG	WOO CHIEW LOONG [SSH]	48	5,500	8.903	30 NOV 2023 - 30 NOV 2023	PENSONI	[DIR/CEO] DATO' SERI CHEW WENG KHAK @ CHEW WENG KIAK	-10,000	13296	10.244	
30 NOV 2023 - 01 DEC 2023 30 NOV 2023 - 01 DEC 2023	MFCB MFCB	CAM PROPERTY (MALAYSIA) SDN BHD [SSH] CAMASIA LIMITED [SSH]	55 55	200,749	21.294	30 140 ¥ 2023 - 30 140 ¥ 2023	PENSON	[SSH]	-10,000	13290	10.244	
30 NOV 2023 - 01 DEC 2023	MFCB	GOH NAN KIOH [DIR/CEO]	55	328,314	34.825	30 NOV 2023 - 30 NOV 2023	PENSONI	SPHERE CORPORATION SDN BHD [SSH]	13,000	26000	20.031	
30 NOV 2023 - 01 DEC 2023	MFCB	LAJU RIANG SDN BHD [SSH]	55	200,749	21.294	30 NOV 2023 - 30 NOV 2023	PEN- SONI-WB	DATO' SERI CHEW WENG KHAK @ CHEW WENG KIAK [DIR/CEO]	-6,060	1830	3.014	
30 NOV 2023 - 01 DEC 2023	MFCB	MR GOH NAN KIOH [SSH]	55	328,314	34.825	28 NOV 2023 - 28 NOV 2023	PESTECH	MR LIM PAY CHUAN [DIR/CEO]	-40,000	151542	15.392	
30 NOV 2023 - 01 DEC 2023	MFCB	RUBBER THREAD INDUSTRIES (M) SDN BERHAD [SSH]	55	200,749	21.294	28 NOV 2023 - 28 NOV 2023	PESTECH	MR LIM PAY CHUAN [SSH]	-40,000	151542	15.392	
28 NOV 2023 - 28 NOV 2023	MISC	EMPLOYEES PROVIDENT FUND BOARD [SSH]	205	547,620	12.268	28 NOV 2023 - 28 NOV 2023	PETDAG	EMPLOYEES PROVIDENT FUND BOARD ("EPF BOARD") [SSH]	317	123362	12.417	
27 NOV 2023 - 27 NOV 2023	MISC	EMPLOYEES PROVIDENT FUND BOARD [SSH]	1,677	547,415	12.264	27 NOV 2023 - 27 NOV 2023	PETDAG	EMPLOYEES PROVIDENT FUND BOARD ("EPF BOARD")	391	123044	12.386	
24 NOV 2023 - 24 NOV 2023 23 NOV 2023 - 23 NOV 2023	MISC	EMPLOYEES PROVIDENT FUND BOARD [SSH] EMPLOYEES PROVIDENT FUND BOARD [SSH]	2,431 1,195	545,738 543,307	12.226		DETDAG	[SSH]	120	100650	10.046	
22 NOV 2023 - 23 NOV 2023 22 NOV 2023 - 22 NOV 2023	MISC	EMPLOYEES PROVIDENT FUND BOARD [SSH] EMPLOYEES PROVIDENT FUND BOARD [SSH]	-723	543,307	12.1/2	24 NOV 2023 - 24 NOV 2023	PETDAG	EMPLOYEES PROVIDENT FUND BOARD ("EPF BOARD") [SSH]	129	122653	12.346	
30 NOV 2023 - 30 NOV 2023	MKH	DATUK CHEN FOOK WAH [DIR/CEO]	-500	237,851	41.192	23 NOV 2023 - 23 NOV 2023	PETDAG	EMPLOYEES PROVIDENT FUND BOARD ("EPF BOARD") [SSH]	153	122525	12.333	
30 NOV 2023 - 30 NOV 2023	мкн	DATUK CHEN FOOK WAH [SSH]	-500	237,851	41.192	22 NOV 2023 - 22 NOV 2023	PETDAG	EMPLOYEES PROVIDENT FUND BOARD ("EPF BOARD")	890	122372	12.318	
27 NOV 2023 - 27 NOV 2023	MNHLDG	DATO' TOH ENG KEAT [DIR/CEO]	300	90,947	22.25			[SSH]				
27 NOV 2023 - 27 NOV 2023	MNHLDG	DATO' TOH ENG KEAT [SSH]	300	90,947	22.25	30 NOV 2023 - 30 NOV 2023	PETGAS	KUMPULAN WANG PERSARAAN (DIPERBADANKAN) ("KWAP") [SSH]	50	199379	10.076	
28 NOV 2023 - 28 NOV 2023	MPAY	DATO' CHEW CHEE SENG [DIR/CEO]	10,000	220,222	25.566	28 NOV 2023 - 28 NOV 2023	PETGAS	EMPLOYEES PROVIDENT FUND BOARD [SSH]	-1,143	261136	13.197	
28 NOV 2023 - 28 NOV 2023	MPAY	DATO' CHEW CHEE SENG [SSH]	10,000	220,222	25.566	27 NOV 2023 - 27 NOV 2023	PETGAS	EMPLOYEES PROVIDENT FUND BOARD [SSH]	319	262280	13.255	
29 NOV 2023 - 30 NOV 2023	MYCRON MYCRON	KHYRA LEGACY BERHAD [SSH] MEI EWAR EQUITIES (RVI) LTD [SSH]	-538 -538	19,650	90.32	24 NOV 2023 - 24 NOV 2023	PETGAS	EMPLOYEES PROVIDENT FUND BOARD [SSH]	-212	261960	13.239	
29 NOV 2023 - 30 NOV 2023 29 NOV 2023 - 30 NOV 2023	MYCRON MYCRON	MELEWAR EQUITIES (BVI) LTD [SSH] MELEWAR INDUSTRIAL GROUP BERHAD [SSH]	-538 -538	19,650 19,650	90.32	23 NOV 2023 - 23 NOV 2023	PETGAS	EMPLOYEES PROVIDENT FUND BOARD [SSH]	-603	262172	13.249	
29 NOV 2023 - 30 NOV 2023 29 NOV 2023 - 30 NOV 2023	MYCRON	MELEWAR KHYRA SDN BHD [SSH]	-538	19,650	90.32	22 NOV 2023 - 22 NOV 2023	PETGAS	EMPLOYEES PROVIDENT FUND BOARD [SSH]	-1,207	262775	13.28	
29 NOV 2023 - 30 NOV 2023	MYCRON	TUNKU DATO' YAACOB KHYRA [DIR/CEO]	-538	19,650	90.32	27 NOV 2023 - 27 NOV 2023	PLYTEC	MR YANG KIAN LOCK [DIR/CEO]	400	448885	74.066	
29 NOV 2023 - 30 NOV 2023	MYCRON	TUNKU DATO' YAACOB KHYRA [SSH]	-538	19,650	90.32	27 NOV 2023 - 27 NOV 2023 28 NOV 2023 - 28 NOV 2023	PLYTEC PMBTECH	MR YANG KIAN LOCK [SSH]	100	448885 85560	74.066 5.345	
27 NOV 2023 - 27 NOV 2023	MYEG	DATO' DR NORRAESAH BINTI HAJI MOHAMAD [DIR/	-6,000	40207	0.539	28 NOV 2023 - 28 NOV 2023 28 NOV 2023 - 28 NOV 2023	PMBTECH	DATIN CHAN HEAN HEOH [SSH] DATO' KOON POH TAT [DIR/CEO]	100	85560 85560	5.345	
28 NOV 2023 - 28 NOV 2023	NATGATE	DATO' SERI WONG SIEW HAI [DIR/CEO]	-20	6,115	0.295	28 NOV 2023 - 28 NOV 2023	PMBTECH	DATO' KOON POH TAT [SSH]	100	85560	5.345	
27 NOV 2023 - 27 NOV 2023	NATGATE	DATO SERI WONG SIEW HAI [DIR/CEO] DATO' FAIZA BINTI ZULKIFLI [DIR/CEO]	-154	400	0.295	30 NOV 2023 - 30 NOV 2023	PPB	DATO' AHMAD SUFIAN @ QURNAIN BIN ABDUL	10	20	0.001	
28 DEC 2023 - 28 DEC 2023	NESTLE	EMPLOYEES PROVIDENT FUND BOARD [SSH]	-16	22,888	9.76	20 NOV2002 - 00 NOV2005	DDD	RASHID [DIR/CEO]	215	120004	0.0	
27 NOV 2023 - 27 NOV 2023	NESTLE	EMPLOYEES PROVIDENT FUND BOARD [SSH]	71	22,904	9.767	28 NOV 2023 - 28 NOV 2023 27 NOV 2023 - 27 NOV 2023	PPB PPB	EMPLOYEES PROVIDENT FUND BOARD [SSH] EMPLOYEES PROVIDENT FUND BOARD [SSH]	-4,922	130884	9.2	
24 NOV 2023 - 24 NOV 2023	NESTLE	EMPLOYEES PROVIDENT FUND BOARD [SSH]	155	22,833	9.737	24 NOV 2023 - 24 NOV 2023 24 NOV 2023 - 24 NOV 2023	PPB	EMPLOYEES PROVIDENT FUND BOARD [SSH] EMPLOYEES PROVIDENT FUND BOARD [SSH]	-4,922	135632	9.188	
23 NOV 2023 - 23 NOV 2023	NESTLE	EMPLOYEES PROVIDENT FUND BOARD [SSH]	65	22,679	9.671	23 NOV 2023 - 23 NOV 2023	PPB	EMPLOYEES PROVIDENT FUND BOARD [SSH]	376	135924	9.555	
22 NOV 2023 - 22 NOV 2023	NESTLE	EMPLOYEES PROVIDENT FUND BOARD [SSH]	57	22,614	9.643							



Modern CompanyModern CompanyProbabilityModern CompanyModern Co	Notice Period is 26th No	ov – 02n <u>d De</u>	c 2023				Notice Period is 26th Nov - 02nd Dec 2023						
Member and the state of the	Effective Change Date		Buyer/ Seller Name [Classification]	(Sold) ['000]	After Tra	de ['000]	Effective Change Date		Buyer/ Seller Name [Classification]	(Sold) ['000]	After Tra	de ['000]	
Modern State of Modern State o	22 NOV 2023 - 22 NOV 2023	PPB	EMPLOYEES PROVIDENT FUND BOARD [SSH]				28 NOV 2023 - 28 NOV 2023	TCHONG	EMPLOYEES PROVIDENT FUND BOARD [SSH]				
000000000000000000000000000000000000	28 NOV 2023 - 28 NOV 2023	PWROOT	MR WONG TAK KEONG [DIR/CEO]	2,400	51731	11.184	27 NOV 2023 - 27 NOV 2023	TENAGA	EMPLOYEES PROVIDENT FUND BOARD [SSH]	228	957476	16.54	
	28 NOV 2023 - 28 NOV 2023	PWROOT	MR WONG TAK KEONG [SSH]	2,400	51731	11.184	27 NOV 2023 - 27 NOV 2023	TEOSENG	MR NA HAP CHENG [SSH]	30	154473	52.661	
Month	30 NOV 2023 - 30 NOV 2023	RHBBANK		-1,078	245998	5.739	28 NOV 2023 - 28 NOV 2023	TGUAN	EASTSPRING INVESTMENTS BERHAD [SSH]	332	20524	5.194	
Month	20 NOV 2022 20 NOV 2022	DUDDANIK		E 171	1750110	41.017	28 NOV 2023 - 28 NOV 2023	TGUAN	PRUDENTIAL PLC [SSH]	332	21504	5.441	
							23 NOV 2023 - 23 NOV 2023	TGUAN	EASTSPRING INVESTMENTS BERHAD [SSH]	691	20192	5.11	
							23 NOV 2023 - 23 NOV 2023	TGUAN	PRUDENTIAL PLC [SSH]	691	21171	5.357	
Month	27 NOV 2020 - 27 NOV 2020	KIIDDAKK		-50	247070	3.704	30 NOV 2023 - 30 NOV 2023	TIMECOM		229	109677	5.939	
Mathematical Property		RHBBANK	EMPLOYEES PROVIDENT FUND BOARD [SSH]	-1,312	1753936	40.919	28 NOV 2023 - 28 NOV 2023	TIMECOM		-834	140586	7.612	
Modern SymbolModern Michael Modern Modern Symbol1Modern Modern M							29 NOV 2023 - 29 NOV 2023	TIMECOM		-373	109448	5.926	
1968 1968 1969				<u>'</u>									
1908 1908 <th< td=""><td></td><td></td><td></td><td></td><td></td><td></td><td></td><td></td><td></td><td></td><td></td><td>_</td></th<>												_	
1968 1969 1969 1960							28 NOV 2023 - 28 NOV 2023	TIMECOM		-610	109821	5.946	
Можен об тем о				-			24 NOV 2023 - 24 NOV 2023	TIMECOM	EMPLOYEES PROVIDENT FUND BOARD [SSH]	-1,148	142627	7.723	
Northern services of the servi							27 NOV 2023 - 27 NOV 2023	TIMECOM		-505	110432	5.979	
Modern Programmer Pro							23 NOV 2023 - 23 NOV 2023	TIMECOM		-A10	1/13775	7 785	
Per													
	29 NOV 2023 - 29 NOV 2023	SIME		228	525633	7.713	22 NOV 2023 - 22 NOV 2023		EMPLOYEES PROVIDENT FUND BOARD [SSH]			7.808	
	28 NOV 2023 - 28 NOV 2023	SIME	EMPLOYEES PROVIDENT FUND BOARD [SSH]	-5,876	1026779	15.065	23 NOV 2023 - 23 NOV 2023	TM		1,300	664350	17.316	
Mathematical State	27 NOV 2023 - 27 NOV 2023	SIME	EMPLOYEES PROVIDENT FUND BOARD [SSH]	-2,413	1032656	15.151	22 NOV 2023 - 22 NOV 2023	TM	EMPLOYEE PROVIDENT FUND BOARD (EPF BOARD)	2,394	663050	17.282	
AMORED-PROVIDED BYSINEMATCHISTORY OF PROVIDED BYSINEAMORED BYSINE AND PROVIDED BYSINE B	28 NOV 2023 - 28 NOV 2023	SIME		431	525405	7.709							
	04 NOV 2022 - 24 NOV 2022	CINAT		2040	1005060	15 107							
												-	
	27 NOV 2023 - 27 NOV 2023	SIME		-43	324973	7.703							
	23 NOV 2023 - 23 NOV 2023	SIME	EMPLOYEES PROVIDENT FUND BOARD [SSH]	1,421	1038016	15.23						_	
	22 NOV 2023 - 22 NOV 2023	SIME	EMPLOYEES PROVIDENT FUND BOARD [SSH]	-3,208	1036596	15.209							
Pack	21 NOV 2023 - 21 NOV 2023	SIME	EMPLOYEES PROVIDENT FUND BOARD [SSH]	-11,723	1039803	15.257							
Minor													
Part	28 NOV 2023 - 28 NOV 2023	SIMEPLT		-140	457232	6.611					13019	6.206	
	24 NOV 2023 - 24 NOV 2023	SIMEPLT	EMPLOYEES PROVIDENT FUND BOARD [SSH]	393	1025179	14.824		UMW		1,054	122903	10.52	
Page	27 NOV 2023 - 27 NOV 2023	SIMEPROP		-3,000	452481	6.653	27 NOV 2023 - 27 NOV 2023	UMW	EMPLOYEES PROVIDENT FUND BOARD [SSH]	373	121848	10.43	
Part	00 NOV 0000 00 NOV 0000	OL ADT		010	1.170	0.005	23 NOV 2023 - 23 NOV 2023	UMW	EMPLOYEES PROVIDENT FUND BOARD [SSH]	36	121475	10.398	
Part							22 NOV 2023 - 22 NOV 2023	UMW	EMPLOYEES PROVIDENT FUND BOARD [SSH]	6	121439	10.395	
Part							29 NOV 2023 - 29 NOV 2023	UTDPLT		-295	20991	5.061	
Part							27 NOV 2023 - 27 NOV 2023	LITOPLT		10	130	0.031	
March													
MAY									PERAK [SSH]				
2 NOV 2023 - 2 NOV 2023 STAR MALAYSMA CHINESE ASSOLATION [SIN] 1914 1	28 NOV 2023 - 30 NOV 2023	STAR		649	336932	46.489							
2 MOY 2022 - 3 MOY 2023 SIRAL MALAYSIA CHINKER ASSOLATION [SIN] 95 94.09 94.	24 NOV 2023 - 27 NOV 2023	STAR	MALAYSIAN CHINESE ASSOCIATION [SSH]	1,416	336283	46.399							
2 NOV 2023 - 2 NOV 2023 2 NOCKES DATO TRANS NEMBER (DIRECE) 4 C 15 C 2 NOV 2023 - 2 NOV 2023 2 NOV 2023 - 2	22 NOV 2023 - 23 NOV 2023	STAR	MALAYSIAN CHINESE ASSOCIATION [SSH]	955	334867	46.204							
2 No. 1	28 NOV 2023 - 28 NOV 2023	SUCCESS	DATO' TAN WEI NENG [DIR/CEO]	4	163	0.069							
2 NOV 2023 - 28 NOV 2023 SUCCESS MISTAN CHUNC LING [DIRCEC] 154 6.256 2.859 2.810 2.220 2.810	28 NOV 2023 - 28 NOV 2023	SUCCESS	DATO' YEOH KIM WAH [DIR/CEO]	32	1324	0.563							
2 NOV 2023 - 28 NOV 2023 SUCCESS MISTAN CHUNG CHUNG INDERICEO] 4 199 0.06 2 NOV 2023 - 28 NOV 2023 SUCCESS MISTAN CHUNG INDERICEO] 2.445 10842 4.010 2 NOV 2023 - 28 NOV 2023 SUCCESS MISTAN AH BAH@TAN AH PING IDIR/CEO] 2.445 10842 4.010 2 NOV 2023 - 28 NOV 2023 SUCCESS MISTAN AH BAH@TAN AH PING ISSH 2.445 10842 4.010 2 NOV 2023 - 28 NOV 2023 SUCCESS MISTAN AH BAH@TAN AH PING ISSH 2.445 10842 4.010 2 NOV 2023 - 28 NOV 2023 SUCCESS MISTAN AH BAH@TAN AH PING ISSH 2.454 10842 4.010 2 NOV 2023 - 28 NOV 2023 SUCCESS MISTAN AH BAH@TAN AH PING ISSH 2.454 10842 4.010 2 NOV 2023 - 28 NOV 2023 SURCESS MISTAN AH BAH@TAN AH PING ISSH 2.454 10842 4.010 2 NOV 2023 - 28 NOV 2023 SURCESS MISTAN AH BAH@TAN AH PING ISSH 2.454 10842 4.010 2 NOV 2023 - 28 NOV 2023 SURCESS MISTAN AH BAH@TAN AH PING ISSH 2.454 10842 4.010 2 NOV 2023 - 28 NOV 2023 SURCESS MISTAN AH BAH@TAN AH PING ISSH 2.454 1.010 2.454 1.010 2 NOV 2023 - 28 NOV 2023 SURCESS MISTAN AH BAH@TAN AH PING ISSH 2.454 1.010 2.454 1.010 2 NOV 2023 - 28 NOV 2023 SURCESS MISTAN AH BAH@TAN AH PING ISSH 2.454 2.454 1.010 2.454 1.010 2.454 1.010 2.454 2 NOV 2023 - 28 NOV 2023 SURCESS MISTAN AH BAH@TAN AH PING ISSH 2.454 2	28 NOV 2023 - 28 NOV 2023	SUCCESS	MADAM PAN KIM FOON [SSH]	2,645	108442	46.101							
2 NOV 2023 - 28 NOV 2023 SUCCESS MISS TAN CHUNG LING [DIRICCEO] 2,45 10842 4.010 2.000 10842 4.010 2.000 2.000 10842 4.010 2.000	28 NOV 2023 - 28 NOV 2023	SUCCESS	MISS TAN CHUNG CHIAH [DIR/CEO]	154	6326	2.689						_	
28 NOV 2023 - 28 NOV 2023 SUCCESS METAN AH BAIL® TAN AH PING [SSH] 2.64 108013 45919 28 NOV 2023 - 28 NOV 2023 SUNCOV MEMOLYCES PROVIDENT FUND BOARD [SSH] 2.64 108013 45919 28 NOV 2023 - 28 NOV 2023 SUNCOV MEMOLYCES PROVIDENT FUND BOARD [SSH] 2.67 2.													
28 NOV 2023 - 28 NOV 2023 SUNCEN MEMOVÉES PROVIDENT FUND BOARD [SSH] 26 70 129106 10.018 24 NOV 2023 - 28 NOV 2023 SUNCEN EMPLOYÉES PROVIDENT FUND BOARD [SSH] 207 129106 10.018 24 NOV 2023 - 28 NOV 2023 SUNCEN EMPLOYÉES PROVIDENT FUND BOARD [SSH] 7.0 52836 15.56 24 NOV 2023 - 28 NOV 2023 SUNCENT EMPLOYÉES PROVIDENT FUND BOARD [SSH] 3.95 52905 15.56 24 NOV 2023 - 28 NOV 2023 SUNCENT DATO WONG KUO HEA [GIRCEO] 219 88762 31.701 28 NOV 2023 - 29 NOV 2023 SWEPLNT DATO WONG KUO HEA [GIRCEO] 219 88762 31.701 29 NOV 2023 - 29 NOV 2023 59 NOV 2023 50 NOV 2023								WIDAD	TAN SRI MUHAMMAD IKMAL OPAT BIN ABDULLAH		1126648	36.385	
28 NOV 2023 - 28 NOV 2023 SUNCEN EMPLOYEES PROVIDENT FUND BOARD [SSH] 70 532836 15.558 24 NOV 2023 - 24 NOV 2023 SUNREIT EMPLOYEES PROVIDENT FUND BOARD [SSH] 355 532905 15.568 24 NOV 2023 - 24 NOV 2023 SUNREIT EMPLOYEES PROVIDENT FUND BOARD [SSH] 355 532905 15.568 24 NOV 2023 - 24 NOV 2023 SUNREIT DATO WONG KUO HEA [DIR/CEO] 219 88762 31.701 28 NOV 2023 - 29 NOV 2023 SWEPLIT DATO WONG KUO HEA [SISH] 219 88762 31.701 29 NOV 2023 - 29 NOV 2023 SWEPLIT DATO WONG KUO HEA [SISH] 219 88762 31.701 29 NOV 2023 - 29 NOV 2023 SWEPLIT DATO WONG KUO HEA [SISH] 219 88762 31.701 27 NOV 2023 - 29 NOV 2023 SWEPLIT DATO WONG KUO HEA [SISH] 219 88762 31.701 29 NOV 2023 - 29 NOV 2023 TARIN TING LINA @ DING LINA [DIR/CEO] 48 213449 56.255 24 NOV 2023 - 29 NOV 2023 TARIN DATO WONG SEC CHIEN [SISH] 48 213449 56.255 28 NOV 2023 - 29 NOV 2023 TARIN DATO SRI WONG SEC CHIEN [SISH] 48 213449 56.255 29 NOV 2023 - 29 NOV 2023 TARIH DATO SRI WONG SEC CHIEN [SISH] 46 12085 14.342 27 NOV 2023 - 27 NOV 2023 TARIH DATO SRI WONG SEC CHIEN [SISH] 46 12085 14.342 27 NOV 2023 - 27 NOV 2023 TARIH EMPLOYEES PROVIDENT FUND BOARD [SISH] 45 NOV 2023 - 28 NOV 2023 TARIH EMPLOYEES PROVIDENT FUND BOARD [SISH] 45 NOV 2023 - 28 NOV 2023 TARIH EMPLOYEES PROVIDENT FUND BOARD [SISH] 45 NOV 2023 - 28 NOV 2023 TARIH EMPLOYEES PROVIDENT FUND BOARD [SISH] 45 NOV 2023 - 28 NOV 2023 TARIH EMPLOYEES PROVIDENT FUND BOARD [SISH] 45 NOV 2023 - 28 NOV 2023 TARIH EMPLOYEES PROVIDENT FUND BOARD [SISH] 45 NOV 2023 - 28 NOV 2023 TARIH EMPLOYEES PROVIDENT FUND BOARD [SISH] 45 NOV 2023 - 28 NOV 2023 TARIH EMPLOYEES PROVIDENT FUND BOARD [SISH] 45 NOV 2023 - 28 NOV 2023 TARIH EMPLOYEES PROVIDENT FUND BOARD [SISH] 45 NOV 2023 - 28 NOV 2023 TARIH EMPLOYEES PROVIDENT FUND BOARD [SISH] 45 NOV 2023 - 28 NOV 2023 TARIH EMPLOYEES PROVIDENT FUND BOARD [SISH] 45 NOV 20													
2 NOV 2023 - 2 NOV 2023 SUNREIT EMPLOYEES PROVIDENT FUND BOARD [SSH] -70 53286 15.58 24 NOV 2023 - 24 NOV 2023 SUNREIT EMPLOYEES PROVIDENT FUND BOARD [SSH] -355 532905 15.56 24 NOV 2023 - 29 NOV 2023 SWREIT DATO WONG KUO HEA [DIR/CEQ] 219 88762 31.701 28 NOV 2023 - 29 NOV 2023 TARIN TING LINA @ DIRG LINA [DIR/CEQ] 60 705 88762 31.701 29 NOV 2023 - 29 NOV 2023 TARIN TING LINA @ DIRG LINA [DIR/CEQ] 48 213449 56.255 29 NOV 2023 - 29 NOV 2023 TARIN DATO SRI WONG SZE CHIEN [DIR/CEQ] 48 213449 56.255 24 NOV 2023 - 24 NOV 2023 TARIN DATO SRI WONG SZE CHIEN [DIR/CEQ] 30 1205 0.318 29 NOV 2023 - 29 NOV 2023 TARIN EMPLOYEES PROVIDENT FUND BOARD [SSH] 48 213449 56.255 29 NOV 2023 - 29 NOV 2023 TARIN DATO SRI WONG SZE CHIEN [DIR/CEQ] 30 1205 0.318 29 NOV 2023 - 29 NOV 2023 TARIN EMPLOYEES PROVIDENT FUND BOARD [SSH] 48 213449 56.255 29 NOV 2023 - 29 NOV 2023 TARIN EMPLOYEES PROVIDENT FUND BOARD [SSH] 48 213449 56.255 29 NOV 2023 - 29 NOV 2023 TARIN EMPLOYEES PROVIDENT FUND BOARD [SSH] 48 213449 56.255 29 NOV 2023 - 29 NOV 2023 TARIN EMPLOYEES PROVIDENT FUND BOARD [SSH] 48 213449 56.255 29 NOV 2023 - 29 NOV 2023 TARIN EMPLOYEES PROVIDENT FUND BOARD [SSH] 48 213449 56.255 29 NOV 2023 - 29 NOV 2023 TARIN EMPLOYEES PROVIDENT FUND BOARD [SSH] 48 213449 56.255 29 NOV 2023 - 29 NOV 2023 TARIN EMPLOYEES PROVIDENT FUND BOARD [SSH] 48 213449 56.255 29 NOV 2023 - 29 NOV 2023 TARIN EMPLOYEES PROVIDENT FUND BOARD [SSH] 48 213449 56.255 29 NOV 2023 - 29 NOV 2023 - 29 NOV 2023 TARIN EMPLOYEES PROVIDENT FUND BOARD [SSH] 48 213449							27 NOV 2023 - 27 NOV 2023	WIDAD		-4,318	1119446	36.152	
22 NOV 2023 - 22 NOV 2023 SUNREIT MPLOYEES PROVIDENT FUND BOARD [SSH] 355 S32905 15.56 28 NOV 2023 - 29 NOV 2023 SWKPLNT DATO WONG KUO HEA [DIR/CEO] 219 88762 31.701 28 NOV 2023 - 29 NOV 2023 SWKPLNT DATO WONG KUO HEA [SSH] 219 88762 31.701 29 NOV 2023 - 29 NOV 2023 TAANN TING LINA @ DING LINA [DIR/CEO] 60 75 0.16 29 NOV 2023 - 29 NOV 2023 TAFI DATO 'SRI WONG SZE CHIEN [ISKH] 48 213449 56.255 24 NOV 2023 - 24 NOV 2023 - 27 NOV 2023 TAFI DATO 'SRI WONG SZE CHIEN [SSH] 48 213449 56.255 24 NOV 2023 - 27 NOV 2023 TAFI DATO 'SRI WONG SZE CHIEN [SSH] 48 213449 56.255 24 NOV 2023 - 27 NOV 2023 TAFI DATO 'SRI WONG SZE CHIEN [SSH] 48 213449 56.255 24 NOV 2023 - 28 NOV 2023 TAFI DATO 'SRI WONG SZE CHIEN [SSH] 48 213449 56.255 24 NOV 2023 - 28 NOV 2023 TAFI DATO 'SRI WONG SZE CHIEN [SSH] 48 213449 56.255 24 NOV 2023 - 27 NOV 2023 TAFI DATO 'SRI WONG SZE CHIEN [SSH] 48 213449 56.255 24 NOV 2023 - 27 NOV 2023 TAFI DATO 'SRI WONG SZE CHIEN [SSH] 48 213449 56.255 25 NOV 2023 - 27 NOV 2023 TAFI DATO 'SRI WONG SZE CHIEN [SSH] 48 213449 56.255 26 NOV 2023 - 28 NOV 2023 TAFI DATO 'SRI WONG SZE CHIEN [SSH] 48 213449 56.255 27 NOV 2023 - 27 NOV 2023 TAFI DATO 'SRI WONG SZE CHIEN [SSH] 48 213449 56.255 28 NOV 2023 - 28 NOV 2023 TAFI DATO 'SRI WONG SZE CHIEN [SSH] 48 213449 56.255 28 NOV 2023 - 28 NOV 2023 TAFI DATO 'SRI WONG SZE CHIEN [SSH] 48 213449 56.255 29 NOV 2023 - 28 NOV 2023 TAFI DATO 'SRI WONG SZE CHIEN [SSH] 49 4 12017 14.352 27 NOV 2023 - 27 NOV 2023 TAFI DATO 'SRI WONG SZE CHIEN [SSH] 49 4 12017 14.352 28 NOV 2023 - 28 NOV 2023 TAFI DATO 'SRI WONG SZE CHIEN [SSH] 49 4 12017 14.352 29 NOV 2023 - 28 NOV 2023 TAFI DATO 'SRI WONG SZE CHIEN [SSH] 49 4 12017 14.352 29 NOV 2023 - 28 NOV 2023 TAFI DATO 'SRI WONG SZE CHIEN [SSH] 49 4 12017 14.352 29 NOV 2023 - 28 NOV 2023 TAFI DATO 'SRI WONG SZE CHIEN [SSH] 49 4 12017 14.352 29 NOV 2023 - 28 NOV 2023 TAFI DATO 'SRI WONG SZE CHIEN [SSH] 49 4 12017 14.352 29 NOV 2023 - 28 NOV 2023 TAFI DATO 'SRI WONG SZE CHIEN [SSH] 49 40 12017 14.352 29 NOV 2023 - 28 NOV 2023 TAFI DATO 'SRI WONG S							24 NOV 2023 - 24 NOV 2023	WIDAD		-3,922	1123764	36.292	
28 NOV 2023 - 29 NOV 2023 SWKPLNT DATO WONG KUO HEA [DIR/CEO] 219 88762 31.701 28 NOV 2023 - 29 NOV 2023 SWKPLNT DATO WONG KUO HEA [SSH] 219 88762 31.701 29 NOV 2023 - 29 NOV 2023 TAANN TING LINA @ DING LINA [DIR/CEO] 60 705 0.16 29 NOV 2023 - 29 NOV 2023 TAANN TING LINA @ DING LINA [DIR/CEO] 48 213449 56.255 29 NOV 2023 - 29 NOV 2023 TAFI DATO 'SRI WONG SZE CHIEN [DIR/CEO] 48 213449 56.255 24 NOV 2023 - 29 NOV 2023 TAFI DATO 'SRI WONG SZE CHIEN [SSH] 48 213449 56.255 24 NOV 2023 - 28 NOV 2023 TAFI DATO 'SRI WONG SZE CHIEN [DIR/CEO] 30 1205 0.318 27 NOV 2023 - 28 NOV 2023 TAFI DATO 'SRI WONG SZE CHIEN [SSH] 48 213449 56.255 28 NOV 2023 - 28 NOV 2023 TAKAFUL EMPLOYEES PROVIDENT FUND BOARD [SSH] 94 120171 14.352 29 NOV 2023 - 28 NOV 2023 TAKAFUL EMPLOYEES PROVIDENT FUND BOARD [SSH] 94 120171 14.352 29 NOV 2023 - 29 NOV 2023 TAKAFUL EMPLOYEES PROVIDENT FUND BOARD [SSH] 94 120171 14.352 29 NOV 2023 - 29 NOV 2023 TAKAFUL EMPLOYEES PROVIDENT FUND BOARD [SSH] 94 120171 14.352 29 NOV 2023 - 29 NOV 2023 TAKAFUL EMPLOYEES PROVIDENT FUND BOARD [SSH] 94 120171 14.352 29 NOV 2023 - 29 NOV 2023 TAKAFUL EMPLOYEES PROVIDENT FUND BOARD [SSH] 1,150 120265 14.363 29 NOV 2023 - 29 NOV 2023 TAKAFUL EMPLOYEES PROVIDENT FUND BOARD [SSH] 1,150 120265 14.363 29 NOV 2023 - 29 NOV 2023 TAKAFUL EMPLOYEES PROVIDENT FUND BOARD [SSH] 1,150 120265 14.363 29 NOV 2023 - 29 NOV 2023 TAKAFUL EMPLOYEES PROVIDENT FUND BOARD [SSH] 1,150 120265 14.363 29 NOV 2023 - 29 NOV 2023 TAKAFUL EMPLOYEES PROVIDENT FUND BOARD [SSH] 1,150 120265 14.363 29 NOV 2023 - 29 NOV 2023 TAKAFUL EMPLOYEES PROVIDENT FUND BOARD [SSH] 1,150 120265 14.363 29 NOV 2023 - 29 NOV 2023 TAKAFUL EMPLOYEES PROVIDENT FUND BOARD [SSH] 1,150 120265 14.363 29 NOV 2023 - 29 NOV 2023 TAKAFUL EMPLOYEES PROVIDENT FUND BOARD [SSH] 1,150 120265 14.363 29 NOV 2023 - 29 NOV 2023 TAKAFUL EMPLOYEES PROVIDENT FUND BOARD [SSH] 1,150 120265 14.363 29 NOV 2023 - 29 NOV 2023 TAKAFUL EMPLOYEES PROVIDENT FUND BOARD [SSH] 1,150 120265 14.363 29 NOV 2023 - 29 NOV 2023 TAKAFUL EMPLOYEES PROVIDENT FUND BOARD							04440440000 04440440000	1400 4 0		0.000	1004050	00.50	
28 NOV 2023 - 29 NOV 2023 TAANN TING LINA @ DING LINA [DIR/CEO] 60 705 0.16 27 NOV 2023 - 29 NOV 2023 TAFI DATO 'SRI WONG SZE CHIEN [DIR/CEO] 48 213449 56.251 29 NOV 2023 - 29 NOV 2023 TAFI DATO 'SRI WONG SZE CHIEN [SIH] 48 213449 56.255 24 NOV 2023 - 29 NOV 2023 TAFI DATO 'SRI WONG SZE CHIEN [SIH] 48 213449 56.255 27 NOV 2023 - 27 NOV 2023 TAFI DATO 'SRI WONG SZE CHIEN [SIH] 48 213449 56.255 27 NOV 2023 - 27 NOV 2023 TAFI DATO 'SRI WONG SZE CHIEN [SIH] 48 213449 56.255 27 NOV 2023 - 27 NOV 2023 TAFI DATO 'SRI WONG SZE CHIEN [SIH] 48 213449 56.255 27 NOV 2023 - 27 NOV 2023 TAFI DATO 'SRI WONG SZE CHIEN [SIH] 48 213449 56.255 27 NOV 2023 - 27 NOV 2023 TAFI DATO 'SRI WONG SZE CHIEN [SIH] 48 213449 56.255 27 NOV 2023 - 27 NOV 2023 TAFI DATO 'SRI WONG SZE CHIEN [SIH] 48 213449 56.255 27 NOV 2023 - 27 NOV 2023 TAFI DATO 'SRI WONG SZE CHIEN [SIH] 48 213449 56.255 27 NOV 2023 - 27 NOV 2023 TAFI DATO 'SRI WONG SZE CHIEN [SIH] 48 213449 56.255 27 NOV 2023 - 27 NOV 2023 TAFI DATO 'SRI WONG SZE CHIEN [SIH] 48 213449 56.255 27 NOV 2023 - 27 NOV 2023 TAFI DATO 'SRI WONG SZE CHIEN [SIH] 48 213449 56.255 27 NOV 2023 - 27 NOV 2023 TAFI DATO 'SRI WONG SZE CHIEN [SIH] 48 213449 56.255 27 NOV 2023 - 27 NOV 2023 TAFI DATO 'SRI WONG SZE CHIEN [SIH] 48 213449 56.255 27 NOV 2023 - 27 NOV 2023 TAFI DATO 'SRI WONG SZE CHIEN [SIH] 48 213449 56.255 27 NOV 2023 - 27 NOV 2023 TAFI DATO 'SRI WONG SZE CHIEN [SIH] 48 213449 56.255 27 NOV 2023 - 27 NOV 2023 TAFI DATO 'SRI WONG SZE CHIEN [SIH] 48 213449 56.255 27 NOV 2023 - 27 NOV 2023 TAFI DATO 'SRI WONG SZE CHIEN [SIH] 48 213449 56.255 27 NOV 2023 - 27 NOV 2023 TAFI DATO 'SRI WONG SZE CHIEN [SIH] 48 213449 56.255 27 NOV 2023 - 27 NOV 2023 TAFI DATO 'SRI WONG SZE CHIEN [SIH] 48 213449 56.255 27 NOV 2023 - 27 NOV 2023 TAFI DATO 'SR												_	
29 NOV 2023 - 30 NOV 2023 TARNN TING LINA @ DING LINA [DIR/CEO] 48 213449 56.251 24 NOV 2023 - 29 NOV 2023 TAFI DATO 'SRI WONG SZE CHIEN [SIRH] 48 213449 56.251 27 NOV 2023 - 29 NOV 2023 TAFI DATO 'SRI WONG SZE CHIEN [SIRH] 48 213449 56.251 27 NOV 2023 - 29 NOV 2023 TAFI DATO 'SRI WONG SZE CHIEN [SIRH] 48 213449 56.251 27 NOV 2023 - 29 NOV 2023 TAFI DATO 'SRI WONG SZE CHIEN [SIRH] 48 213449 56.251 27 NOV 2023 - 29 NOV 2023 TAFI DATO 'SRI WONG SZE CHIEN [SIRH] 48 213449 56.251 27 NOV 2023 - 29 NOV 2023 TAFI DATO 'SRI WONG SZE CHIEN [SIRH] 48 48 48 48 48 48 48 4													
29 NOV 2023 - 29 NOV 2023 TAFI DATO' SRI WONG SZE CHIEN [DIR/CEO] 48 213449 56.255 29 NOV 2023 - 29 NOV 2023 TAFI DATO' SRI WONG SZE CHIEN [SSH] 48 213449 56.255 27 NOV 2023 - 24 NOV 2023 TAFI DATO' SRI WONG SZE CHIEN [SSH] 48 213449 56.255 27 NOV 2023 - 24 NOV 2023 TAFI DATO' SRI ONG CHEE KEAN [DIR/CEO] 30 1205 0.318 27 NOV 2023 - 28 NOV 2023 TAKAFUL EMPLOYEES PROVIDENT FUND BOARD [SSH] -94 120171 14.352 27 NOV 2023 - 27 NOV 2023 TAKAFUL EMPLOYEES PROVIDENT FUND BOARD [SSH] -94 120171 14.352 27 NOV 2023 - 24 NOV 2023 TAKAFUL EMPLOYEES PROVIDENT FUND BOARD [SSH] -94 120171 14.352 27 NOV 2023 - 27 NOV 2023 TAKAFUL EMPLOYEES PROVIDENT FUND BOARD [SSH] -150 120265 14.363 29 NOV 2023 - 29 NOV 2023 TAKAFUL EMPLOYEES PROVIDENT FUND BOARD [SSH] -150 100535 50.04 29 NOV 2023 - 29 NOV 2023 TAKAFUL EMPLOYEES PROVIDENT FUND BOARD [SSH] -450 100535 50.04 29 NOV 2023 - 29 NOV 2023 TAKAFUL EMPLOYEES PROVIDENT FUND BOARD [SSH] -450 100535 50.04 29 NOV 2023 - 29 NOV 2023 TAKAFUL EMPLOYEES PROVIDENT FUND BOARD [SSH] -450 100535 50.04 29 NOV 2023 - 29 NOV 2023 TAKAFUL EMPLOYEES PROVIDENT FUND BOARD [SSH] -450 100535 50.04 29 NOV 2023 - 29 NOV 2023 TAKAFUL EMPLOYEES PROVIDENT FUND BOARD [SSH] -450 100535 50.04 29 NOV 2023 - 29 NOV 2023 TAKAFUL EMPLOYEES PROVIDENT FUND BOARD [SSH] -165 15.882 27 NOV 2023 - 29 NOV 2023 TAKAFUL EMPLOYEES PROVIDENT FUND BOARD [SSH] -165 15.882 27 NOV 2023 - 29 NOV 2023 TAKAFUL EMPLOYEES PROVIDENT FUND BOARD [SSH] -165 15.882 27 NOV 2023 - 29 NOV 2023 TAKAFUL EMPLOYEES PROVIDENT FUND BOARD [SSH] -165 15.882 27 NOV 2023 - 29 NOV 2023 TAKAFUL EMPLOYEES PROVIDENT FUND BOARD [SSH] -165 15.882 27 NOV 2023 - 29 NOV 2023 TAKAFUL EMPLOYEES PROVIDENT FUND BOARD [SSH] -165 15.882 27 NOV 2023 - 29 NOV 2023 TAKAFUL EMPLOYEES PROVIDENT FUND BOARD [SSH] -165 15.882 27 NOV 2023 - 29	29 NOV 2023 - 30 NOV 2023	TAANN	TING LINA @ DING LINA [DIR/CEO]	60	705	0.16							
29 NOV 2023 - 29 NOV 2023	29 NOV 2023 - 29 NOV 2023	TAFI	DATO' SRI WONG SZE CHIEN [DIR/CEO]	48	213449	56.255							
24 NOV 2023 - 24 NOV 2023 TAFI DATO'SRI ONG CHEE KEAN [DIR/CEO] 30 1205 0.318 27 NOV 2023 - 28 NOV 2023 TAKAFUL EMPLOYEES PROVIDENT FUND BOARD [SSH] -86 120085 14.342 28 NOV 2023 - 27 NOV 2023 TAKAFUL EMPLOYEES PROVIDENT FUND BOARD [SSH] -94 120171 14.352 27 NOV 2023 - 24 NOV 2023 TAKAFUL EMPLOYEES PROVIDENT FUND BOARD [SSH] 1,150 120265 14.363 29 NOV 2023 - 29 NOV 2023 TAKAFUL EMPLOYEES PROVIDENT FUND BOARD [SSH] 1,150 120265 14.363 29 NOV 2023 - 29 NOV 2023 TAKAFUL EMPLOYEES PROVIDENT FUND BOARD [SSH] 2,200 461414 15.874 24.00 × 2023 - 24.00	29 NOV 2023 - 29 NOV 2023	TAFI	DATO' SRI WONG SZE CHIEN [SSH]	48	213449	56.255							
28 NOV 2023 - 28 NOV 2023 TAKAFUL EMPLOYEES PROVIDENT FUND BOARD [SSH] -94 120171 14.352 27 NOV 2023 - 27 NOV 2023 TAKAFUL EMPLOYEES PROVIDENT FUND BOARD [SSH] -94 120171 14.352 27 NOV 2023 - 27 NOV 2023 TAKAFUL EMPLOYEES PROVIDENT FUND BOARD [SSH] 1,150 120265 14.363 24 NOV 2023 - 29 NOV 2023 - 29 NOV 2023 TAKAFUL EMPLOYEES PROVIDENT FUND BOARD [SSH] 1,150 120265 14.363 24 NOV 2023 - 24 NOV 2023 YINSON EMPLOYEES PROVIDENT FUND BOARD [SSH] 2,200 461414 15.874 15.798 1	24 NOV 2023 - 24 NOV 2023	TAFI	DATO' SRI ONG CHEE KEAN [DIR/CEO]	30	1205	0.318							
24 NOV 2023 - 24 NOV 2023 TAKAFUL EMPLOYEES PROVIDENT FUND BOARD [SSH] 1,150 120265 14.363 24 NOV 2023 - 24 NOV 2023 TAKCO DATO' SRI ANDREW TAN JUN SUAN [DIR/CEO] 4,500 1005535 50.04 23 NOV 2023 - 29 NOV 2023 TAKCO DATO' SRI ANDREW TAN JUN SUAN [SSH] 4,500 1005535 50.04 22 NOV 2023 - 29 NOV 2023 TAKCO DATO' SRI ANDREW TAN JUN SUAN [SSH] 4,500 1005535 50.04 22 NOV 2023 - 20 NOV 2023 TAKCO DATO' SRI ANDREW TAN JUN SUAN [SSH] 4,500 1005535 50.04 22 NOV 2023 - 20 NOV 2023 TAKCO DATO' SRI ANDREW TAN JUN SUAN [SSH] 4,500 1005535 50.04 22 NOV 2023 - 20 NOV 2023 TAKCO TAK	28 NOV 2023 - 28 NOV 2023	TAKAFUL	EMPLOYEES PROVIDENT FUND BOARD [SSH]	-86	120085	14.342		YINSON			461657	15.882	
29 NOV 2023 - 29 NOV 2023 TANCO DATO' SRI ANDREW TAN JUN SUAN [DIR/CEO] 4,500 1005535 50.04 23 NOV 2023 - 23 NOV 2023 - 23 NOV 2023 TANCO DATO' SRI ANDREW TAN JUN SUAN [SSH] 4,500 1005535 50.04 22 NOV 2023 - 29 NOV 2023 TANCO DATO' SRI ANDREW TAN JUN SUAN [SSH] 4,500 1005535 50.04 22 NOV 2023 - 20 NOV 2023 TANCO DATO' SRI ANDREW TAN JUN SUAN [SSH] 4,500 1005535 50.04 22 NOV 2023 - 20 NOV 2023 TANCO TANCHON TOWN THE MEMORY TAN JUN SUAN [SSH] 4,500 1005535 50.04 22 NOV 2023 - 20 NOV 2023 TANCO TANCHON TOWN THE MEMORY TAN JUN SUAN [SSH] 4,500 1005535 50.04 22 NOV 2023 - 20 NOV 2023 TANCO TANCHON TOWN THE MEMORY TAN JUN SUAN [SSH] 4,500 1005535 50.04 22 NOV 2023 - 20 NOV 2023 TANCO TANCHON THE MEMORY TAN JUN SUAN [SSH] 4,500 1005535 50.04 22 NOV 2023 - 20 NOV 2023 TANCO TANCHON THE MEMORY TAN JUN SUAN [SSH] 4,500 1005535 50.04 22 NOV 2023 - 20 NOV 2023 TANCO TANCHON THE MEMORY TAN JUN SUAN [SSH] 4,500 1005535 50.04 22 NOV 2023 - 20 NOV 2023 TANCO TANCHON THE MEMORY TAN JUN SUAN [SSH] 4,500 1005535 50.04 22 NOV 2023 - 20 NOV 2023 TANCO TANCHON THE MEMORY TAN JUN SUAN [SSH] 4,500 1005535 50.04 22 NOV 2023 - 20 NOV 2023 TANCO TANCHON THE MEMORY TAN JUN SUAN [SSH] 4,500 1,5688 22 NOV 2023 - 20 NOV 2023 TANCO TANCHON THE MEMORY TAN JUN SUAN [SSH] 4,500 1,5688 22 NOV 2023 - 20 NOV 2023 TANCO TANCHON THE MEMORY TAN JUN SUAN [SSH] 4,500 1,5688 22 NOV 2023 - 20 NOV 2023 TANCO TANCHON THE MEMORY TAN JUN SUAN [SSH] 4,500 1,5688 22 NOV 2023 - 20 NOV 2023 TANCO TANCHON THE MEMORY TAN JUN SUAN [SSH] 4,500 1,5688 22 NOV 2023 - 20 NOV 2023 TANCO TANCHON THE MEMORY TAN JUN SUAN [SSH] 4,56021 1,5688 22 NOV 2023 - 20 NOV 2023 TANCO TANCHON THE MEMORY TAN JUN SUAN [SSH] 4,56021 1,5688 22 NOV 2023 - 20 NOV 2023 TANCO TANCHON THE MEMORY TAN JUN SUAN [SSH] 4,56021 1,5688 22 NOV 2023 - 20 NOV 2023 TANCO TANCHON THE	27 NOV 2023 - 27 NOV 2023	TAKAFUL	EMPLOYEES PROVIDENT FUND BOARD [SSH]	-94	120171	14.352	27 NOV 2023 - 27 NOV 2023	YINSON	EMPLOYEES PROVIDENT FUND BOARD [SSH]	2,200	461414	15.874	
29 NOV 2023 - 29 NOV 2023 TANCO DATO' SRI ANDREW TAN JUN SUAN [SSH] 4,500 1005535 50.04 22 NOV 2023 - 22 NOV 2023 71NSON EMPLOYEES PROVIDENT FUND BOARD [SSH] 1,536 454834 15.647 100 10						14.363	24 NOV 2023 - 24 NOV 2023	YINSON	EMPLOYEES PROVIDENT FUND BOARD [SSH]	3,193	459214	15.798	
30 NOV 2023 - 30 NOV 2023 TASHIN FORMULA NAGA SDN. BHD. [SSH] -2,100 107516 30.808 29 NOV 2023 - 29 NOV 2023 ZHULIAN MR TEOH BENG SENG [SSH] -7 282212 61.35 29 NOV 2023 - 29 NOV 2023 - 29 NOV 2023 ZHULIAN THE BEST SOURCE HOLDINGS PTE. LTD. [SSH] -7 79265 17.23 28 NOV 2023 - 29 NOV 2023 - 29 NOV 2023 ZHULIAN MR TEOH BENG SENG [SSH] -499 282218 61.35 29 NOV 2023 - 29 NOV 2023 ZHULIAN MR TEOH BENG SENG [SSH] -499 282218 61.35 29 NOV 2023 - 29 NOV 2023 - 29 NOV 2023 ZHULIAN MR TEOH BENG SENG [SSH] -499 282218 61.35 29 NOV 2023 - 29 NOV 2023 ZHULIAN MR TEOH BENG SENG [SSH] -499 282218 61.35 29 NOV 2023 - 29 NOV 2023 ZHULIAN MR TEOH BENG SENG [SSH] -499 282218 61.35 29 NOV 2023 - 29 NOV 2023 ZHULIAN MR TEOH BENG SENG [SSH] -499 282218 61.35 29 NOV 2023 - 29 NOV 2023 ZHULIAN MR TEOH BENG SENG [SSH] -499 282218 61.35 29 NOV 2023 - 29 NOV 2023 ZHULIAN MR TEOH BENG SENG [SSH] -499 282218 61.35 29 NOV 2023 - 29 NOV 2023 ZHULIAN MR TEOH BENG SENG [SSH] -499 282218 61.35 29 NOV 2023 ZHULIAN MR TEOH BENG SENG [SSH] -499 282218 61.35 29 NOV 2023 ZHULIAN -400 20 NOV 2023 29 NOV 2023 29 NOV 2023 ZHULIAN -400 20 NOV 2023 29 NOV 20							23 NOV 2023 - 23 NOV 2023	YINSON	EMPLOYEES PROVIDENT FUND BOARD [SSH]	1,187	456021	15.688	
30 NOV 2023 - 30 NOV 2023 TASHIN MR LEE MENG YIM [SSH] -2,100 111086 31.831 29 NOV 2023 - 29 NOV 2023 ZHULIAN THE BEST SOURCE HOLDINGS PTE. LTD. [SSH] -7 79265 17.23 17.23 17.24							22 NOV 2023 - 22 NOV 2023	YINSON	EMPLOYEES PROVIDENT FUND BOARD [SSH]	1,536	454834	15.647	
30 NOV 2023 - 30 NOV 2023 TASHIN MR LIM CHOON TEIK [DIR/CEO] -2,100 111516 31.954 28 NOV 2023 - 28 NOV 2023 ZHULIAN MR TEOH BENG SENG [SSH] -499 282218 61.35							29 NOV 2023 - 29 NOV 2023	ZHULIAN	MR TEOH BENG SENG [SSH]	-7	282212	61.35	
20 NOV 2023 - 20 NOV 20 NOV 2023 - 20 NOV 20								ZHULIAN	THE BEST SOURCE HOLDINGS PTE. LTD. [SSH]	-7	79265	17.23	
28 NOV 2023 - 28													
	30 NOV 2023 - 30 NOV 2023	IASHIN	WINLING GROOM TEIN [SSFI]	2,100	111516	31.954	28 NOV 2023 - 28 NOV 2023	ZHULIAN	THE BEST SOURCE HOLDINGS PTE. LTD. [SSH]	-499	79271	17.23	

Disclaimer: The Information in Insider Activity is extracted from www.shareinvestor.com/fundamental/insider_trades. The information on this page is provided as a service to readers. It does not constitute financial advice and/or any investment recommendations. We assume no liability for damages resulting from or arising out of the use of such information. Whilst every effort is made to ensure accuracy, the information presented is not the official record of shareholder fillings. Readers are advised to read the original fillings on the Bursa Malaysia website at www.bursamalaysia.com



CELEBRATING IALAYSIAN ENTREPRENEURSHIP

10 Malaysian-Made Gifts for the Holidays

ere's a list of 10 home-grown ecofriendly products to gift yourself and your loved ones!

This year, as the spirit of giving intertwines with social consciousness, we were inspired to spotlight the diverse array of Malaysian-made products, celebrating our nation's talented entrepreneurs and aligning with the sustainability movement. Read on to experience the essence of Malaysia's craftsmanship this holiday season as we looked within our borders to seek out gift ideas before the year wraps up.

Realising the bourses have been on a roller coaster ride this year, our list ranges from moderately priced items around RM100 to those above RM1,000. You'll find that many of the items on our list are also aligned to sustainable practices - made of ecofriendly materials and promote low-energy usage and social impact purchases.









MADE-IN-MALAYSIA GIFT IDEAS



ove leather but concerned about environmental impact and animal cruelty? The fashion industry is abuzz with the rise of vegan leather. Tracey, a local handbag manufacturer, offers an extensive catalogue of options crafted from coffee or apple leather.

This company originated from one man's determination to design an organised handbag for his wife. As Tracey gained



Product name: **City Lite Tote (coffee edition)** Price: **RM 329.00**

momentum, the team realised the need to adopt a more ecofriendly approach. Embracing sustainability in fashion, Tracey ventured into environmentally conscious fashion with its Conscious Edit collection. The brand specifically utilises apple leather, coffee leather, and recycled nylon to fashion its bags.

Coffee leather is derived from coffee pulp combined with natural ingredients, while apple leather utilises waste from juiced apples, treated and blended with recycled materials like polyester and cotton. Items from the Conscious Edit collection are priced around RM299 for apple leather and start from RM229 for coffee leather.

Tracey's sustainable products are endorsed by the Global Recycle Standards, verifying their source and confirming that all items comprise at least 20% recycled material.

You can shop for Tracey bags online at Tracey - Take it with you. Shipping is free for purchases above RM150 within Peninsula Malaysia.

Coconest, coconut themed Airbnb

nd your year or perhaps begin the new year on ■an adventurous note by exploring Coconest, a unique glamping retreat in Langkawi available on Airbnb. Nestled at the base of Tanjung Rhu's King Kong Mountain, this Airbnb resembles a floating coconut resting peacefully on the Andaman Sea. Its exterior mimics a coconut husk, while the inside boasts a modern aesthetic with premium wooden furnishings. Although perfect for a cozy stay for two, Coconest also



offers communal spaces for larger gatherings.

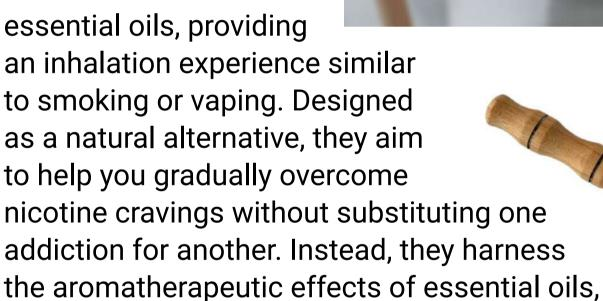
It's important to remember that Coconest is actually out in the middle of the sea! Accessible only by a quick five-minute boat shuttle, so make sure you bring along everything you need. Guests can either cook on-site with available facilities or arrange water taxis to nearby floating restaurants.

Going green, Coconest operates entirely off-the-grid, powered by Solar Panels and Batteries. Beyond its unique design, Coconest, winner of Airbnb's OMG! Fund Competition in 2022, used part of the winnings to establish a coral nursery allowing guests to partake in coral planting. The owners say it's their contribution towards restoring the rapidly dwindling coral reefs in the area and a testament of their dedication to sustainable tourism.

This is an experience no one should miss. Get your bookings done at https://www.airbnb.com/ rooms/682474721416529522?source_impression_ id=p3_1701682501_0ATY4YcAMBPbPtLE.

WooS, aromatherapy inhalers

truggling to kick the smoking habit? Say goodbye to the habit and discover this unique homegrown solution aromatherapy inhalers. These inhalers come in wood or steel options and are filled with



addressing the psychological and sensory aspects of

addiction.

These sustainable inhalers are a one-time purchase, available in wood (RM99) or steel (RM109). Users only need to replace the cotton wick containing the essential oils, estimated to last up to three days. A pack of five cotton wicks (RM25 to RM30), available in various flavors, can last up to 15 days. Whether for yourself or as a thoughtful gift for a friend on their journey to a healthier lifestyle, these inhalers are an excellent choice. Get the starter pack at RM119 for a wood inhaler with 2-pack wicks at WooS (mywoos.co).





his proudly Malaysiancrafted oral-care brand is dedicated to 'changing the world, one smile at a time.' Gogy Natural, formulated with natural ingredients, advocates a skincare approach to oral hygiene. The dynamic duo behind this innovative brand has ingeniously designed a comprehensive oral-care regimen. The morning cleanse toothpaste, ideal for daily brushing, shields against tooth decay and effectively



diminishes plaque buildup. Complementing this, the night cleanse toothpaste serves as an essential part of the bedtime routine, adept at eradicating food colouring stains and combating bacteria responsible for unpleasant breath.

Adding to this innovative lineup is the night exfoliate paste, recommended three times a week, which works wonders in banishing stubborn coffee, tea, or tobacco stains. Through this gentle exfoliation, it unveils brighter, shinier teeth, promoting a confident smile.

What sets Gogy Natural apart is its commitment to utilising premium-grade natural ingredients. The brand prides itself on avoiding harmful chemicals like Sodium Lauryl Sulfate (SLS), often utilised for its foaming properties but known for potential adverse effects. Gogy Natural champions a safe, natural, and effective oral-care solution, aligning with the ethos of preserving oral health while maintaining an unwavering dedication to environmental sustainability and customer well-being.

For the brightest smile this Christmas, get the bundle set which starts at RM90.10 available online at **Bundles/Kits** (gogynatural.com).





o maybe your mama don't dance and your daddy don't rock and roll, but you sure do! Then you deserve the HILCS hand-crafted, made-toorder guitar. This guitar epitomises precision and delivers exceptional tonal performance. Exclusively



introduced by Brado Guitars, the HILCS boasts three distinct models: the Standard Series Custom, the Tonebreaker Roasted Neck Standard, and the Tonebreaker Premium. Each model is meticulously assembled using top-tier components to ensure unparalleled sound quality.

The guitar's body is constructed from high-grade poplar wood, while the neck offers versatility with options like roasted maple or rosewood, catering to various playing preferences. Moreover, the customisable aspect allows you to choose from an array of vibrant hues – solid, metallic, pearl, or candy colors, available in both polyurethane or nitrocellulose finishes.

Priced starting at RM1,650, the HILCS Standard Series also offers a convenient instalment plan, allowing you to pay RM660 per month over three months, making your dream guitar more accessible. To secure your piece, pre-ordering online is required, with an estimated waiting period of approximately 14 days. Order at Hilcs Guitars - Brado Guitars, and start rocking your musical dream.



JackalX and ToyPanic

here's a big market out there for collectibles, and it doesn't take the Big Bang Theory to tell us just how big Comic Cons can get. The inception of ToyPanic traces back to its founder's childhood passion for toys, leading to the creation of Malaysia's inaugural action figure line, JackalX. ToyPanic specialises in curating a diverse array of toys, figures, games, and collectibles from global sources, catering to both collectors and gamers. With a Brick & Mortar store in Penang



Ophiuchus: Dawn of the Humanoids series based on a combination of science fiction and military genre.

and an online platform www.ToyPanic.com, ToyPanic also offers a free service enabling enthusiasts to buy, trade, or sell their used collectibles and games.

While ToyPanic fulfills the market for licensed action figures like Star Wars, Marvel, DC, and Transformers, JackalX was conceived to serve an expanding community seeking unique designer toys. These designer toys boast distinctive designs and limited releases, providing collectors with a one-of-a-kind and gratifying collecting experience.

If you're in pursuit of collectibles or seeking the exclusive thrill of designer toys, explore ToyPanic for an exceptional range. Dive into the world of <u>JackalX</u>, Malaysia's pioneering action figure line, each with an enthralling backstory.



Apollo Men's Wellness Centre

hile spas and wellness centres often cater predominantly to women, there's now a haven that caters specifically to men's wellness needs. Offering tailored wellness packages designed to rejuvenate and revitalise men, it's an ideal gift for oneself to indulge in or to gift another in need of some pampering. With the holiday season upon us, there's no better time for a much-needed relaxation and rejuvenation session.

These exclusive packages, starting from RM10,000, are meticulously crafted to address specific male needs. Services range from targeted hair loss treatments to addressing tissue hypoxia reversal and utilising innovative technology like Emsculpt Neo-an advanced noninvasive method to simultaneously build muscles and reduce fat.



Furthermore, they provide personalised diagnostic tests to delve into DNA analysis, hormonal status, and early cancer cell detection. Armed with these comprehensive insights, their expert doctors curate bespoke treatment plans, aiming to rectify any imbalances and optimise individual wellness.

Visit HOME | Apollo Men Wellness (apollomenswellness.com) for more information.



s COP 28 unfolds, here's something to inspire your environmental efforts – the MunchBOT compost machine. This portable hybrid composter, proudly made in Malaysia, features a built-in grinder and is designed to process up to 2kg of daily food waste within a mere 24 hours. Enhanced with an odourfree filtering system, this lightweight, portable machine operates on a low power consumption of 650W, exemplifying its energy-efficient nature and commitment to environmental preservation. It stands out as Inve\$t's greenest gift recommendation this season.

Equipped with sensors and an intelligent control system, the MunchBOT accelerates the necessary metabolic process for composting. Your purchase includes Speedozyme™ Aerobic Microbes, and under the machine's precise temperature, humidity, and aeration conditions, it transforms food waste into nutrient-rich compost usable in your garden within 24 hours.

This compact version of MAEKO's renowned MunchBOT is impeccably designed to fit seamlessly into homes, kitchens, and office pantries. Visit MunchBOT | Munch it to Mulch and find out how you can get this green-gadget to join your family this season.







n need of gift ideas for Christmas parties or all out of ideas for the Secret Santa exchange? Explore https:// earthheir.com/ for an impressive collection of handcrafted heritage gifts offered at various price points, all meticulously crafted by refugees and local tribes. Every purchase contributes to improving their lives. Inve\$t showcased Earth Heir's impactful mission in



Description: Ikat Luxury Clutch, on promotion for RM615.

Inve\$t Issue #156, advocating for conscious consumerism.

Earth Heir stands as a platform featuring sustainable and socially responsible Malaysian-made products curated from several NGOs dedicated to social impact and eco-friendly goods. Their selection includes handbags, jewellery, apparel, snacks, soaps, and candles, all perfect for thoughtful gifting.

These organisations support diverse causes, from empowering refugees and at-risk youth to aiding underprivileged communities in Sarawak. Earth Heir also collaborates with Sea Monkey Project to repurpose ocean plastic waste into necklaces, rulers, and other innovative items. Recognised as Fair Trade Certified, Social Enterprise Certified, and a Certified B Corporation, Earth Heir consistently demonstrates outstanding social and environmental performance.





erfumes remain an evergreen choice for gifting, offering an enduring appeal across all seasons. Amidst a sea of international fragrance brands with varying price tags, there exists a refreshing and distinctive offering in Olfac3—a homegrown brand born from the founder's profound love for scents. At its heart, each Olfac3 perfume embodies uniqueness, drawing inspiration from indelible moments, emotions, and vivid flights of imagination.



This collection of scents is an evocative journey designed to stir memories, evoke mystery, capture beauty, and evoke a spectrum of emotions, creating a captivating experience for the olfactory senses.

Step into the world of OLFAC3 Perfumes and immerse yourself in the enchanting world of scents curated by its chief perfumer. Explore a diverse array of fragrances including Matahari, Bunga, Ombak, Borneo, and Adonis, among other captivating scents. Catering to both men and women, Olfac3 boasts a versatile range, including unisex fragrances. With most 50ml bottles priced at RM250, Olfac3 is currently offering a tempting Buy 1 Free 1 promotion for its 30ml range. Moreover, shipping within Malaysia is complimentary. Visit <u>OLFAC3 Perfumes</u>. <u>Discover #loveatfirstscent</u> today. and experience and explore Olfac3's meticulously crafted perfumes that encapsulate unique stories and emotions within each exquisite bottle.





Axiata Group Berhad (AXIATA)

announces that it had entered into an unconditional sale and purchase agreement with Spectrlite UK Limited for the sale of Reynolds Holding Limited

which owns approximately 80% equity stake in Ncell Axiata Limited. The Group's decision to withdraw from Nepal is based on a thorough evaluation of the prevailing business environment in Nepal, which led to the conclusion that continuing operations under the current conditions of unfair taxation READ MORE and regulatory uncertainties was no longer sustainable for Axiata.



The Board of Directors of Capital A Berhad (CAPITALA) wishes to announce that Asia Aviation Capital Limited, an indirect wholly



owned subsidiary of the Company, has on 5 December 2023, entered into Aircraft Lease Agreement with AirAsia X Berhad for the leasing of one A330-300 aircraft bearing manufacturer serial number 1596 and subject to the terms and conditions as stipulated in the Agreement.





The Board of Directors of Cypark Resources Berhad (CYPARK) is pleased to announce that the Company has on 1 December 2023 signed a MOU with Abu Dhabi Future Energy Company PJSC - Masdar to formalise the intention of the Parties to further discuss the following potential areas of collaboration and possibly potential projects and services related thereto, upon the terms and conditions stipulated in the MOU.



celcomdigi

CelcomDigi Berhad (CDB) wishes to announce that its whollyowned subsidiary, CelcomDigi

had on 1 December 2023 entered into a conditional share subscription agreement with MoF Inc. and Digital Nasional Berhad to subscribe for new ordinary shares in Digital Nasional Berhad and provide shareholder advances to DNB, together with the Proposed Subscription and READ MORE Proposed Acquisition, in accordance with the

terms as set out in the SSA.







The Board of Directors of Gamuda **Berhad (GAMUDA)** wishes to announce



that its Gamuda Berhad Singapore Branch has been awarded the design and construction of West Coast station and tunnels by the Land Transport Authority of Singapore on 6 December 2023.





The Board of Directors of Kinergy Advancement Berhad (KAB) wishes to announce that the Company had on 5 December 2023 accepted a Letter of Award issued by Myvilla Development Sdn Bhd, a

subsidiary of Mah Sing Group Berhad, for the Appointment of the Nominated of Sub-Contractor for Electrical, Telephone and Extra Low Voltage Services for a total of 2,080 units Suite Apartments at Lot 80646, Jalan Lingkaran Tengah II, Mukim Batu, Kuala Lumpur.





The Board of Directors of **Sarawak Consolidated Industries Berhad (SCIB)** wishes to announce that SCIB **Industrialised Building System**

Sdn Bhd, a wholly-owned subsidiary of SCIB, had on 4 December 2023, accepted a letter of Award and Acceptance for securing a Sub-Contract Works from S & I Urban Designers Sdn Bhd subject to the terms and conditions as stipulated in the LOA.





Telekom Malaysia Berhad (TM) wishes to announce that it has on 1 December 2023 executed a Share Subscription Agreement with Minister of Finance (Incorporated) and Digital

Nasional Berhad to: (i) pay RM100,000.00 to DNB in consideration of 100,000 ordinary shares in DNB; and (ii) advance a sum of RM233,233,333.00 as prepayment under the Access Agreement with DNB, pursuant to an Access Agreement Letter to be executed with DNB and governed by the SSA.



Disclaimer:

The information in the Investor Relations page is extracted from individual companies' announcements in www.bursamalaysia.com. The information on this page is extracted from individual companies' announcements in www.bursamalaysia.com. liability for damages resulting from or arising out of the use of such information. Whilst every effort is made to ensure accuracy, the information presented has been simplified for your reading pleasure. Readers are

Upcoming PC					
NAME OF COMPANY	OFFER I	PERIOD CLOSING	ISSUE PRICE (Per Ordinary Share)	LISTING SOUGHT	DATE OF LISTING
JATI TINGGI GROUP BERHAD	30 Nov 2023	6 Dec 2023	RM0.27	ACE MARKET	20 Dec 2023
CRITICAL HOLDINGS BERHAD	27 Nov 2023	5 Dec 2023	RM0.35	ACE MARKET	18 Dec 2023