A Weekly e-Publication by SHAREINVESTOR.com



03 BETTER RISK-REWARD IN SMALL AND MID-CAPS – RHB RESEARCH

08 LEADERBOARD

10 BEHIND THE ACTION

15 SHARIAH HOT STOCKS

16 COMPANY SPOTLIGHT

18 SHARIAH MOMENTUM UP

STOCKS

20 UP TRENDING STOCKS

22 GROWTH STOCKS

24 DIVIDEND STOCKS

26 LONG COMPANIES

28 CAREERS AT SHAREINVESTOR

30 BROKERS' CALL

31 INSIDER ACTIVITY

33 INVESTOR RELATIONS

36 REGIONAL MARKETS



Invest with Knowledge

### **CORPORATE**

Managing Director (Malaysia) & Publisher **Edward Stanislaus** 

edward@shareinvestor.com

### **SALES & MARKETING**

Director

Elizabeth Tan

elizabeth.tan@shareinvestor.com

### Online IR

Manager Letticia Wong

letticia.wong@shareinvestor.com

### **Advertising & Sponsorship Sales**

Manager

Sharon Lee

sharon.lee@shareinvestor.com

### MARKET DATA ANALYTICS

(marketdata.my@shareinvestor.com)

**Account Manager** 

Foo Yong Jui

yongjui.foo@shareinvestor.com

**Account Manager** 

Heidee Ahmad

heidee.ahmad@shareinvestor.com

Coordinator Watie Nordin

### **MARKET DATA ANALYTICS** & EDITORIAL

Market Data & Media Coordinator Silas Emmanuel Joseph silas.joseph@shareinvestor.com

### **MARKET DATA ANALYTICS** & EDITORIAL

Market Data Analyst

Nickson Aw

nickson.aw@shareinvestor.com

### **MARKETING COMMUNICATIONS**

Marcomm Manager

Danny Ng

### **CREATIVE & DESIGN**

Manager Andric See Asst. Manager Ivy Yap Web Developer Nurul Atiqah Aiman Jasmin

Izwa n Rusli Umairah Ishak

### **IT APPS**

**Project Manager Amir Yusoff** Sr. Software Engineer Mohd. Qasem Software Engineer Lian Kok Keong

### FINANCE, ADMIN & HR

| Shireen Goh Manager Sn. Accounts Executive | Jessie Ho Accounts Assistant | Ng Jin Yng

### **SHAREINVESTOR HOLDINGS**

| Patrick Daniel Chairman **Group CEO** Christopher Lee **Group COO** Lim Dau Hee **Group CFO** | Teo Siew May



GIVE A MAN A FISH AND YOU FEED HIM FOR A DAY; TEACH A MAN TO FISH AND YOU FEED HIM FOR A LIFETIME



ShareInvestor Malaysia Sdn. Bhd. (200001023956) (526564-M) (Formerly known as SI Portal.com Sdn. Bhd.)

Unit No. DF2-07-03A. Level 7, Persoft Tower, 6B Persiaran Tropicana,

47410 Petaling Jaya, Selangor Darul Ehsan.

Hotline : 603 7803 1791 : 011 6343 8939 Mobile : 603 7803 1792

Website: www.ShareInvestor.com.my

www.ShareInvestorHoldings.com www.Facebook.com/ShareInvestorMalaysia

ADVERTISEMENT ENQUIRY

## SHAREINVESTOR WEBPR



C<sup>2</sup> Chart is WebPro's new feature-packed technical analysis tool for the modern stock investor





## Over 100 Indicators

Select your preferred indicators to best suit your technical strategies



## **Drawing Tools**

Multiple drawing tools to easily identify chart patterns



## **Events Indicators**

Key events can be pinned onto your charts for a better overview



## Compare Tool

Conveniently compare multiple stock prices at the same time



## Historical Data

Extract price data from over 30 years



## **Over 10 Chart Styles**

Various charts to suit your preferred style



## No App Needed

Access your charts from any computer or mobile



## Easy Zoom

Intuitive zooming function on charts

## BETTER RISK-REWARD IN SMALL AND MID-CAPS - RHB RESEARCH

ccording to RHB Research analyst Lee Meng Horng, it is time to be nimble in small and mid-caps on Bursa Malaysia given the better risk-reward ratio on current forward price to earnings (P/E). Both the FBM 70 and FBM SC are trading below their five-year means, and at about two times P/E discounts to that of the FBM KLCI - based on RHB's stock coverage universe. In addition, the valuation of the MSCI Malaysia Small Cap Index is on par with the MSCI benchmark index, reversing the trend of the outperformance of small-cap indices in the past two years. This came as investors refocused on value-oriented big caps amid rising interest rates and greater market volatility. It is time to go long in this current sell-down with the expectation of a rangebound market amid a volatile backdrop and below-mean valuation. The investor's strategy should be two-pronged — rotational play on sectors and bottom-up stock-picking — while continuing to look for ideas based on unique turnarounds, event-driven catalysts, exporters and politically linked thematic plays. The research house has a preference for the consumer discretionary, technology, logistics, oil and gas, and plantation sectors. The outperformance of the FBM SC (+5.3% year to date) continues in 2022, despite the market being range-bound overall in the absence of major positive catalysts, while uncertainties from external events linger. The FBM SC's stronger performance has been underpinned by commodity-related stocks that benefited from the surge in various commodity prices. On the other hand, the FBM 70 (-5.8% year



to date) has underperformed the FBM KLCI (-0.2% year to date) so far this year, as heavyweights that consist of mainly technology sectorrelated stocks took a beating amid high inflation and rising interest rates. The return of foreign fund inflows has supported the FBM KLCI so far, thanks to the Malaysian market's defensive attributes, while the spike in commodity prices has been a boon. The market liquidity has declined, with the cautious tone from local institutions and a lack of participation from retail investors — further exacerbated by the risk-averse sentiment casting a further pall on the market. These factors were partially cushioned by the return of foreign fund inflows. Compounded by the resumption of intra-day short selling (IDSS), the market has witnessed a rather volatile market in the first quarter of 2022, especially for the small-mid cap space. In fact, year-to-date traded value for the FBM 70 and FBM SC declined by 32% and 61% respectively. Against the backdrop of a full-blown economic recovery in 2022, and supported by in-house gross domestic product (GDP) growth forecast of 5.5% year on year, certainly there are companies that are expected to perform well and record growth. However market volatility is expected to remain high for a large part of 2022, no thanks to the fluid situation and prevailing uncertainties. The upside is capped, as the expectation of a broad-based economic recovery seems priced in, while the downside continues to be supported by bottom-fishing activities. A 'buy' at the support level and 'sell' at the resistance level approach could thrive.

## BNM RAISES OPR TO 2% FROM RECORD LOW OF 1.75%

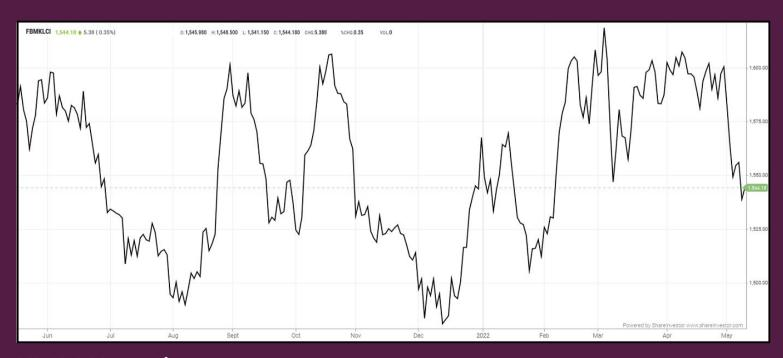
Bank Negara Malaysia's (BNM) Monetary Policy Committee (MPC) on Wednesday (May 11) increased the overnight policy rate (OPR) by 25 basis points to 2% from a record low of 1.75% as global inflationary pressures have increased sharply and after taking into account that the sustained reopening of global economy and improvement in labour markets continue to support the recovery of economic activity from the impact of Covid-19-driven movement restrictions. The ceiling and floor rates of the OPR's corridor are correspondingly increased to 2.25% and 1.75% respectively. Inflationary pressures have increased sharply due to a rise in commodity prices, strained supply chains and strong demand conditions, particularly in the US. For the Malaysian economy, latest indicators show that growth is on a firmer footing, driven by strengthening domestic demand amid sustained export growth. The OPR at 1.75% was the lowest dating back to 2004. The sustained reopening of the global economy and improvement in labour market conditions continue to support the recovery of economic activity. The global growth outlook will continue to be affected by the developments surrounding the conflict in Ukraine, Covid-19, global supply chain conditions, commodity price shocks, and financial market volatility. On the Malaysian economy, the latest indicators show that the country's economic growth is on a firmer footing, driven by strengthening domestic demand amid sustained export growth. The labour market is further lifted by a lower unemployment rate, higher labour participation and better income prospects. The transition to endemicity on April 1, 2022 is expected to strengthen economic activity, in line with further easing of restrictions and the reopening of international borders. Investment activity and prospects have also improved, underpinned by the realisation of multi-year projects and positive growth outlook. However, risks to growth remain, which include a weaker-than-expected global growth, further escalation of geopolitical conflicts, worsening supply chain disruptions, and adverse developments surrounding Covid-19. Malaysia's headline inflation, as measured by the consumer price index, is projected to average between 2.2% and 3.2% in 2022. Given the improvement in economic activity amid lingering cost pressures, the country's underlying inflation, as measured by core inflation, is expected to trend higher to average between 2% and 3% in 2022. Nevertheless, upward pressure on prices would be partly contained by existing price controls and the continued spare capacity in the economy. The inflation outlook continues to be subject to global commodity price developments, arising mainly from the ongoing military conflict in Ukraine and prolonged supply-related disruptions, as well as domestic policy measures on administered prices. Looking back over the course of the Covid-19 crisis, the OPR was reduced by



a cumulative 125 basis points to a historic low of 1.75% to provide support to the Malaysian economy. The unprecedented conditions that necessitated such monetary actions have since abated. With the domestic [economic] growth on a firmer footing, the MPC decided to begin reducing the degree of monetary accommodation. This will be done in a measured and gradual manner, ensuring that monetary policy remains accommodative to support a sustainable economic growth in an environment of price stability.

## **EYE ON THE MARKETS**

This week, on Friday (13May), the Ringgit opened at 4.3930 against the USD from 4.3760 on Monday (9May). Meanwhile, the Ringgit was 3.1476 to the Sing Dollar on Friday (13May). On Monday (9May), the FBM KLCI opened at 1563.80. As at Friday (13May) 10:00am, the FBM KLCI is down 19.22 points for the week at 1544.58. Over in US, the overnight Dow Jones Industrial Average closed down 103.81 points (-0.33%) to 31,730.30 whilst the NASDAQ added 6.73 points (+0.06%) to 11,370.96.



**KLCI 1 Year Chart** 



# Trade CME Micro Futures at only USD2.50\*

1 May - 31 July 2022







**US Indices** // Silver // Treasury Yields



\*USD2.50 refers to commission rate.



Use leverage for greater capital efficiency



国的经验



More precisely scale in or out of positions to fine tune exposure



Around the clock trading

Risk Disclaimer: This advertisement is for general information only and does not constitute a recommendation, offer or solicitation to buy or sell any investment product. It does not have regard to your specific investment objectives, financial situation or particular needs. Investments are subject to investment risks. The risk of loss in Futures trading can be substantial and you could lose in excess of your initial funds. You may wish to seek advice from a registered representative, pursuant to a separate engagement, and to read the governing Terms and Conditions and the Risk Disclosure Statement carefully before making a decision whether or not to invest in such products. The Securities Commission Malaysia has not reviewed this marketing/promotional material and takes no responsibilities for the contents of this marketing/promotional material and expressly disclaims all liability, however arising from this marketing/promotional material.



## www.shareinvestor.com - market data at your fingertips



## ShareInvestor WebPro (www.shareinvestor.com/my) Prices > Stock Prices > Bursa > click Stocks tab

- 1. mouse over Ranking > select Top Active > all Shariah stocks are denoted with an [S] > mouse over Column Layout > select Edit Customs > select Name > select Volume > select Last Done Price > Mouse Over Column Layout > select Custom
- 2. mouse over Ranking > select Top Turnover > all Shariah stocks are denoted with an [S] > mouse over Column Layout > select Edit Customs > select Name > select Last Done Price > select Value > Mouse Over Column Layout > select Custom
- 3. mouse over Ranking > select Top Gainers (Over 5 Trading Days) > mouse over Column Layout > select Edit Customs > select Name > select Last Done Price > select 5 Days Change > select 5 Days % Change > Mouse Over Column Layout > select Custom
- 4. mouse over Ranking > select Top Losers (Over 5 Trading
- 5. mouse over Ranking > select Top % Gainers (Over 5 Trading Days)
- 6. mouse over Ranking > select Top % Losers (Over 5 Trading

## Shariah Top Actives (as at Yesterday)

Name	Price (RM)	Volume
SERBADK [S]	0.085	3,523,200
MNC [S]	0.020	3,282,451
TECHNAX [S]	0.115	1,885,620
DNEX [S]	0.930	701,597
MYEG [S]	0.865	613,510
BPURI [S]	0.070	574,158
PUC [S]	0.050	495,156
WIDAD [S]	0.360	437,331
HIBISCS [S]	1.310	427,610
AHB [S]	0.210	306,271

### **Shariah Top Turnover** (as at Yesterday)

Name	Price (RM)	Value (RM)
PCHEM [S]	9.870	104,544,570
HENGYUAN [S]	6.560	86,175,250
DNEX [S]	0.930	68,277,535
PMETAL [S]	4.800	66,498,320
HIBISCS [S]	1.310	57,861,482
INARI [S]	2.510	56,150,628
MYEG [S]	0.865	53,507,983
TOPGLOV [S]	1.490	42,032,008
KLK [S]	26.380	38,506,682
SIMEPLT [S]	4.900	37,833,588

## **Top Gainers** (over 5 Trading days as at Yesterday)

	rrading days as a	
Name	Price (RM)	Change (RM)
NESTLE	132.000	+0.800
FAVCO	3.250	+0.670
YNHPROP	3.370	+0.470
TOYOVEN	0.750	+0.265
HEIM	24.000	+0.240
PETGAS	16.960	+0.240
IMASPRO	3.680	+0.230
SHANG	3.450	+0.180
WPRTS	4.090	+0.150
МРНВСАР	1.490	+0.130

**Top % Gainers** (over 5 Trading days as at Yesterday)

Name	Price (RM)	Change (%)
ANZO	0.015	+200.00
TOYOVEN	0.750	+54.64
BPURI	0.070	+27.27
FAVCO	3.250	+25.97
EDUSPEC	0.025	+25.00
JOE	0.035	+16.67
ILB	0.605	+16.35
YNHPROP	3.370	+16.21
JERASIA	0.040	+14.29
AFUJIYA	0.445	+14.10

## **Top Losers** (over 5 Trading days as at Yesterday)

Name	Price (RM)	Change (RM)
KLK	26.380	-2.520
MPI	29.300	-1.520
BKAWAN	27.700	-1.300
MSC	3.470	-1.190
GENP	8.050	-1.070
PMETAL	4.800	-1.040
PETDAG	20.600	-1.000
UTDPLT	14.400	-0.860
SOP	5.830	-0.730
DLADY	33.500	-0.600

Top % Losers (over 5 Trading days as at Yesterday)

	rrading days as c	,
Name	Price (RM)	Change (%)
SERBADK	0.085	-75.71
BARAKAH	0.025	-44.44
GOCEAN	0.015	-40.00
ETH	0.100	-37.50
CAP	0.010	-33.33
COMPUGT	0.010	-33.33
FINTEC	0.010	-33.33
SCOMIES	0.025	-28.57
HONGSENG	1.850	-27.73
MMIS	0.240	-27.27

Disclaimer: The information on this page is provided as a service to readers. It does not constitute financial advice and/or any investment recommendations. Past performance is not indicative of future



## **Get Exclusive Insights!** Join us for this in-person Interview with the CEO of CapitaLand Integrated **Commercial Trust, Tony Tan**



**Date** 21 May 2022



Time 11.00AM



**Hybrid Event Limited Seating Capacity** 

Register Now



## A BRUTAL WEEK AS REALITY BITES



Pankaj C Kumar

Pankaj is a former **CIO** and Head of Research, presently focused on economic, market and corporate analyses. The views expressed here are entirely the writer's own.

he era of low-interest rates and benign inflation prints has indeed come to an end as even Bank Negara, which is always seen to take an accommodative stance as well as one that supports the economic growth, decided to move the needle and join other central banks globally in raising the Overnight Policy Rate (OPR) to 2.00% from 1.75%. The surprise move was seen as the central bank's decision to stay ahead of the curve and at the same time to help limit the weakness of the Ringgit, which has dropped some 5.5% year-to-date to 4.3940 to the Dollar. Meanwhile, Malaysia's international reserves recorded a steep decline of US\$1.9bil or RM8.25bil to US\$112.5bil at the end of April 2022 as compared with US\$114.4bil as at April 15, 2022. In Ringgit terms, the reserves dropped from RM480.85bil to RM472.6bil.

Even the US Federal Reserve recognized the changing financial landscape when it warned of the deteriorating liquidity conditions across key financial markets not only due to the current high global inflationary pressure but also stemming from the Russia-Ukraine war and monetary tightening moves by major central banks. Markets tumbled as investors see persistent inflationary pressure while sell-off in the tech sector, newly

## **BEHIND THE ACTION**



listed start-ups, and cryptocurrencies, sent shivers across the globe while Dollar bulls sent the greenback to fresh 20-year highs.

## **ECONOMY**

Out of the US, the April jobs data was mixed as Non-Farm Payrolls came in at 428,000 and well above expectations of a 380,000 print. However, the unemployment rate held steady at 3.6% and missed the market estimate of a drop to 3.5%. Average Hourly Earnings rose by 5.5% y-o-y, which suggests that the US labour market remains tight. The much-awaited Consumer Price Index (CPI) prints for April saw headline and core inflation rising by 8.3% and 6.2% respectively. Although the readings were below the preceding month's pace of 8.5% and 6.5%, both the data came in much faster than the market forecast of an 8.1% and 6.0% jump respectively.

Meanwhile, the impact of China's battle against the resurgence in the number of Covid-19 cases showed in the external trade data released this week as exports growth slowed to just 3.6% y-o-y, against a y-o-y growth of 14.7% in March, while imports were unchanged y-o-y. Other data from China too are now beginning to show weakness as new home sales in 23 major cities fell by 33% y-o-y while new car sales tumbled 35.7% y-o-y in April due to restricted movements, which curtailed output and buyers' interest. Despite the softness in economic data points, China's inflation prints remain elevated as the headline CPI and Producer Price Index (PPI) surged to 2.1% and 8.0% in April from the 1.8% and 7.8% forecasted by the market.

In GDP data released this week, Indonesia's 1Q 2022 GDP of 5.01% y-o-y was within market expectations of a 5.00% print and just a tad slower than the preceding quarter's growth of 5.02%. The Philippines too saw a robust 1Q 2022 GDP data as the economy expanded 8.3% y-o-y, well ahead of the market forecast of a 6.8% jump. Meanwhile, Thailand and the Philippines had mixed inflation prints for April as the former saw headline inflation ease to 4.6% y-o-y from the preceding month's 5.7% pace, but the latter experienced a sharper reading of 4.9% y-o-y against the 4% in March.

Locally, the March labour market indicators continued to show strength as the number of employed persons increased by 38,500 to 15.77mil while the number of unemployed persons improved by another 2,600 to 669,200. Malaysia's unemployment rate held steady at 4.1%. Meanwhile, the March Manufacturing Sales jumped 13.9% y-o-y to RM144.6bil, driven by a 25.9% y-o-y surge in sales of Electrical and Electronic products and a 14.4% y-o-y increase in sales of Food, Beverage, and Tobacco sub-sector. Wholesale and Retail Trade too was firm, rising by 9.8% y-o-y to RM123.8bil, led by an 11.1% y-o-y rise in Motor Vehicle sales to RM16.7bil, and a 10.8% y-o-y rise in Retail Trade to RM49.9bil. Wholesale Trade improved 8.6% y-o-y to RM57.2bil.

In other news, the Industrial Production Index (IPI) for March saw a decent growth of 5.1% y-o-y, driven by a 6.9% y-o-y surge in the Manufacturing sector, while both the Mining and Electricity component expanded at a modest pace of 0.3% and 0.8% respectively.

Meanwhile, palm oil statistics for April saw production fall by 4.3% y-o-y to 1.47mil metric tonnes (MT) while stock level jumped 6.2% y-o-y to 1.64mil MT as exports for the month declined by 21.7% to just 1.06mil MT. In a related development, Malaysia is considering cutting the current export tax of 8% on palm oil to ensure the global market has sufficient supply as a result of Indonesia's move to ban the export of palm products since the end of last month.

## **CORPORATE**

SCGM entered into a share sale agreement to dispose of its whollyowned subsidiary, Lee Soon Seng Plastic Industries (LSSPI,) for RM544.4m cash to Mitsui & Co Ltd and FP Corporation (FPCO). Upon the completion of the sale, SCGM will recognize a gain on disposal amounting to RM393.7m and intends to undertake a capital repayment and special dividend amounting to RM2.21 per share in total. In contract news, Uzma won a RM101.8m engineering, procurement, construction, and commissioning provision contract for the development of a 29.99 MW large-scale solar (LSS) photovoltaic plant project in Bestari Jaya, Selangor.

## **EQUITY**

It was carnage for global equity markets led by massive selling out of major US indices, which saw the Nasdaq Composite Index plunging by 12.3% for the week in review. All other major indices too fell with losses of between 0.2% to as much as 8.7% on the Jakarta Composite Index. The local bourse too dropped in tandem with the global market selloff with the KLCI closing the week at 1,538.80 pts, down 44.18 pts or 2.8%. For the week ended May 12, retail market participants emerged as sole net buyers with an inflow of RM299.4mil while foreigners and local institutions turned net sellers with an outflow of RM174.1mil and RM125.3mil respectively.

## **EYE ON WEEK AHEAD**

Later today, Bank Negara will be releasing the 1Q 2022 GDP data, which the market expects to see Malaysia recording a GDP growth of 4% y-o-y, faster than the 3.6% pace in 4Q of 2021, but below the projected, 5.3-6.3% GDP print envisaged for the year.

Next week, on Monday, May 16, three key economic data out of China are due and they include the April IPI, which is expected to show a modest expansion of 0.4% y-o-y while Retail Sales data is expected to show continuous deterioration in consumption as the data is likely to show a contraction of 6% y-o-y. In addition, data for the cumulative fixed asset investment too will be released, which is expected to grow by 7% y-o-y. Out of the US, some key housing data are due on Wednesday, May 18. This includes the April Housing Starts data and Building Permits, which will likely show little change, while Existing Home Sales for April is due the next day.

## PURNELL

PURNELL

FORGED CARBON

**Purnell Asia** 

**Tel.:** +65.9817.3378

Email: sales.sg@purnellwatches.com

Purnell\_Official

www.purnellwatches.com





## Price & Volume Distribution Charts (as at Yesterday)

**Technical Analysis** 

DEFINITION: Shariah compliant stocks with Technical Analysis showing 5-days & 10-days Moving Average Price below Yesterday's Close over past 3 days and with Volume Spike.

CHART GUIDE: Volume Distribution Chart is a statistical interpretation of the current sentiment on each stock in graphical format. The highest bar categorized as >150k is likely to be traded by institutions or super dealers, while the lowest bar categorized as <15k usually represents retail investors. "Buy Up" refers to more buyers snatching up the lots queued at selling price. "Sell Down" refers to sellers selling their shares to the buying queue





ShareInvestor WebPro > Screener > Market Screener (FA &

### TA)>select BURSA>add criteria

- > click Add Criteria
- Technical Analysis Conditions tab select (i) Moving Average Below Close (ii) Volume Spike
- Fundamental Analysis Conditions tab >select (iii) Revenue
   Prices & Other Conditions tab > select (iv) Is Shariah Compliant
- Prices & Other Conditions tab > select (iv) Is Shariah Compliar
   Technical Analysis Conditions tab select (v) Moving Average
- Prices & Other Conditions tab > select (vi) Last Done Price
- Technical Analysis Conditions tab select (vii) Moving Average Below Close

### B. Conditions (Criteria Filters)

- Moving Average Below Close select (MA) type (5) below close price for type (3) days
- 2. Volume Spike Volume type (1) greater than type (5) days average 3. Revenue ("000) - select (more than) type (1) for the past select (1)
- 3. Revenue ("000) select (more than) type (1) for the past select (1) financial year(s)
- 4. Is Shariah Compliant select Yes
- 5. Moving Average Below Close select (MA) type (10) below close price for type (3) days
- 6. Last Done Price select (more than) type (0.3)
- 7. Moving Average Below Close select (EMA) type (5) below close price for type (3) days
- > click Save Template > Create New Template type (Shariah Hot Stocks) > click Create
- > click Save Template as > select Shariah Hot Stocks >
- > click Screen Now (may take a few minutes)
- > Sort By: Select (Vol) Select (Desc)
- > Mouse over stock name > Charts > click C<sup>2</sup> Charts or Volume Distribution

## **HENGYUAN REFINING COMPANY BERHAD (4324)**

### C<sup>2</sup> Chart



## Analysis 🕦

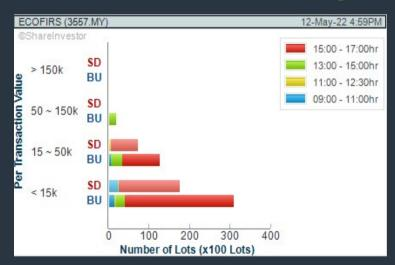


## **ECOFIRST CONSOLIDATED BERHAD (3557)**







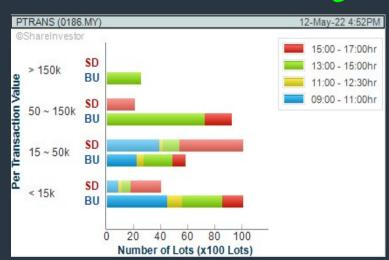


## **PERAK TRANSIT BERHAD (0186)**

## C<sup>2</sup> Chart



## Analysis (



**Disclaimer:** The information on this page is provided as a service to readers. It does not constitute financial advice and/or any investment recommendations. Past performance is not indicative of future results. We assume no liability for damages resulting from or arising out of the use of such information. It would be best if you did your own research to make your personal investment decisions wisely or consult a licenced investment advisor.



## **COMPANY BACKGROUND**

## **Hengyuan Refining Company Berhad**

(HRC), operates in the oil and gas industry. The Company is involved in the refining and manufacturing of petroleum products from crude oil. It produces a range of petroleum products such as liquefied petroleum gas (LPG), propylene, petrol, jet fuel, diesel and sulphur. The Company also produces petroleum components.





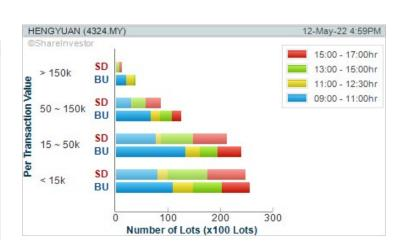






## **Key Statistics with Total Shareholder Returns**

Period		Dividend Received	Capital Appreciation	Total Shareholder Return
	5 Days		+0.750	+12.91 %
hort Term Return	10 Days		+1.750	+36.38 %
	20 Days		+2.390	+57.31 %
3 Months  Medium Term Return 6 Months  1 Year	·	+2.440	+59.22 %	
	6 Months		+2.320	+54,72 %
	1 Year	¥	+0.870	+15.29 %
	2 Years	0.040	+2.600	+66.67 %
ng Term Return	3 Years	0.040	+0.420	+7.49 %
	5 Years	0.060	+1.810	+39.37 %
nnualised Return	Annualised			+6.86 %







## Price & Volume Distribution Charts (as at Yesterday)

**Technical Analysis** 

**DEFINITION:** Shariah compliant stocks with Technical Analysis showing Bullish Momentum and Price Uptrend. The share price closed at the highest price yesterday. The typical price was higher than the previous day's typical price.

CHART GUIDE: Volume Distribution Chart is a statistical interpretation of the current sentiment on each stock in graphical format. The highest bar categorized as >150k is likely to be traded by institutions or super dealers, while the lowest bar categorized as <15k usually represents retail investors. "Buy Up" refers to more buyers snatching up the lots queued at selling price. "Sell Down" refers to sellers selling their shares to the buying queue.

SHAREINVESTOR
WEBPR
step-by-step
GUIDE

ShareInvestor WebPro > Screener > Market Screener (FA & TA)>select BURSA>add criteria

### A. Criteria

- > click Add Criteria
- Fundamental Analysis Conditions tab >select (i) Revenue
- Technical Analysis Conditions tab select (ii) Average Volume
   Prices & Other Conditions tab > select (iii) Last Done Price
- Prices & Other Conditions tab > select (iii) Last Done Price
   Prices & Other Conditions tab > select (iv) Is Shariah Compliant
- Technical Analysis Conditions tab select (v) RSI Overbought
   Technical Analysis Conditions tab select (vi) Moving Average
- Technical Analysis Conditions tab select (vi) Moving Average Below Close
- · Technical Analysis Conditions tab select (vii) CCI Overbought

### **B. Conditions (Criteria Filters)**

- Revenue ("000) select (more than) type (1) for the past select (1) financial year(s)
- 2. Average Volume type (1) days average volume greater than type (10000) lots
- 3. Last Done Price select (more than) type (0.3)
- 4. Is Shariah Compliant select Yes
- 5. RSI Overbought select RSI 1 above 99 for 1 days
- 6. Moving Average Below Close select (MA) type (10) below close
- 7. CCI Overbought select CCI (2) above (0) for (1) days
- > click Save Template > Create New Template type (Shariah Momentum Up Stocks) > click Create
- > click Save Template as > select Shariah Momentum
  Up Stocks > click Save
- > click Screen Now (may take a few minutes)

Sort By: Select (Vol) Select (Desc)

Mouse over stock name > Charts > click C<sup>2</sup> Charts tab

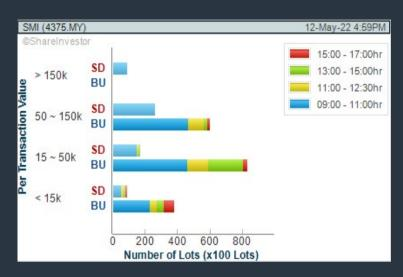
Mouse over stock name > Charts > click C<sup>2</sup> Charts tall or Volume Distribution

## **SOUTH MALAYSIA INDUSTRIES BERHAD (4375)**

### C<sup>2</sup> Chart



## Analysis 🕦



## SEDANIA INNOVATOR BERHAD (0178) C<sup>2</sup> Chart



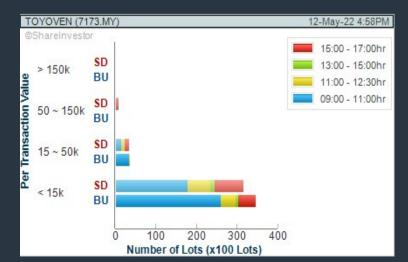




## TOYO VENTURES HOLDINGS BERHAD (7173) C<sup>2</sup> Chart







**Disclaimer:** The information on this page is provided as a service to readers. It does not constitute financial advice and/or any investment recommendations. Past performance is not indicative of future results. We assume no liability for damages resulting from or arising out of the use of such information. It would be best if you did your own research to make your personal investment decisions wisely or consult a licenced investment advisor.





## **ShareInvestor** App is now available on iOS

Gain access to free data while on the move. Keep abreast with all company's movement and price trend, and more!

Prices of companies across 7 markets

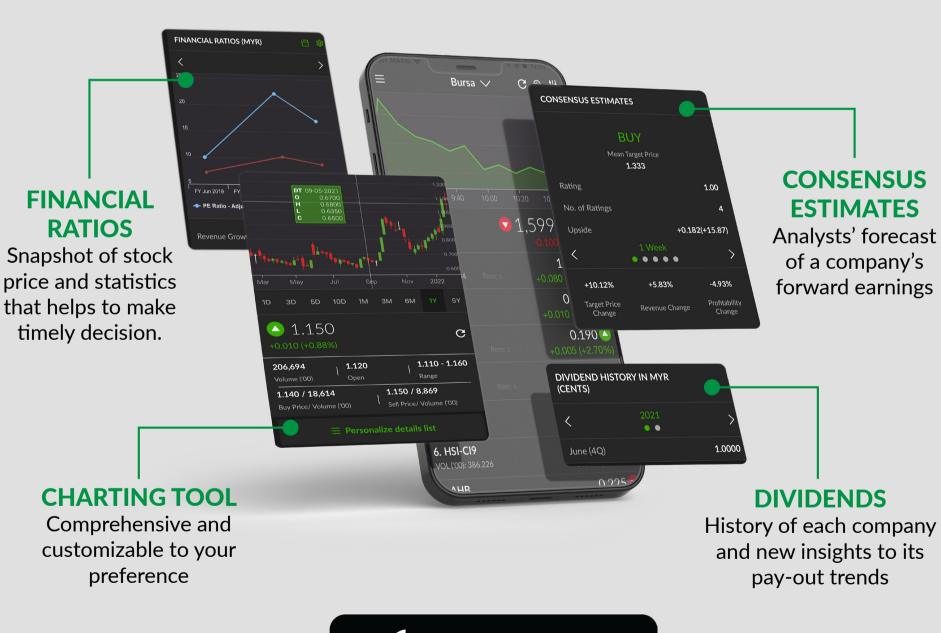
Company's **key** statistics and financial health


Latest company news and market movements

Recorded time and sales of every counter daily

**Events** Compilation of corporate actions

## ShareInvestor Station and ShareInvestor WebPro members rejoice! Log in and access even more features:







## Price & Volume Distribution Charts (Over 5 trading days as at Yesterday)

**Technical Analysis** 

**DEFINITION:** Stocks with Technical Analysis showing Bullish Momentum and Price Uptrend

**CHART GUIDE**: Volume Distribution Chart is a statistical interpretation of the current sentiment on each stock in graphical format. The highest bar categorized as >150k is likely to be traded by institutions or super dealers, while the lowest bar categorized as <15k usually represents retail investors. "Buy Up" refers to more buyers snatching up the lots queued at selling price. "Sell Down" refers to sellers selling their shares to the buying queue.

SHAREINVESTOR
WEBPR
step-by-step
GUIDE

**ShareInvestor WebPro > Screener >** Market Screener (FA & TA) > select BURSA > add criteria

### A. Criteria

- > click Add Criteria
- Fundamental Analysis Conditions tab >select (i) Revenue
- Technical Analysis Conditions tab select (ii) Moving Average
  Relow Close
- Technical Analysis Conditions tab select (iii) Average Volume
   Prices & Other Conditions tab > select (iv) Last Done Price
- Technical Analysis Conditions tab select (v) Moving Average
- Technical Analysis Conditions tab select (v) Moving Average Bullish Crossover

### **B. Conditions**

- 1. Revenue select (more than) type (1) for the past select (1) financial year(s)
- Moving Average Below Close select (MA) type (20) below close price for type (1) days
- 3. Average Volume type (5) days average volume type (10000) lots
- 4. Last Done Price select (more than) type (0.3)
- Moving Average Below Close select (MA) type (10) below close price for type (1) days
- Moving Average Bullish Crossover select (MA) type (5) crossed above select (MA) type (10)
- > click Save Template > Create New Template type (Non-Shariah Up-Trending Stocks) > click Create Click Save Template As > select Non-Shariah Up Trending Stocks > click Save
- > click Screen Now (may take a few minutes)

Sort By: Select (Vol) Select (Desc)
Mouse over stock name > Charts > click C² Charts tab

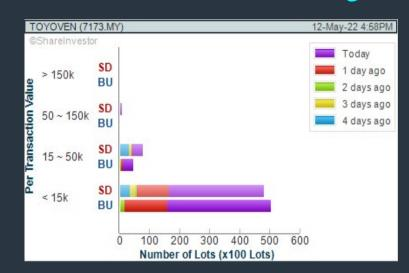
below close or Volume Distribution

## **TOYO VENTURES HOLDINGS BERHAD (7173)**

### C<sup>2</sup> Chart



## Analysis 🕦

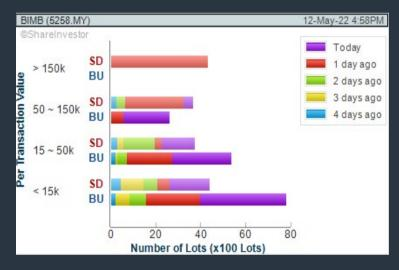


## **BANK ISLAM MALAYSIA BERHAD (5258)**

## C<sup>2</sup> Chart







Disclaimer: The information on this page is provided as a service to readers. It does not constitute financial advice and/or any investment recommendations. Past performance is not indicative of future results. We assume no liability for damages resulting from or arising out of the use of such information. It would be best if you did your own research to make your personal investment decisions wisely or consult a licenced investment advisor



## SHARE NVESTOR WEBPRO



## Stock Markets Data At Your Fingertips

Powerful browser-based market analytics platform. Access from anywhere

click here to start your 9 Day free trial



## **Smiley Grid**

## Are you struggling to analyse financial information? Do you find financial data overwhelming?

## Worry not, introducing our NEW feature, Smiley Grid

Smiley Grid makes the Factsheet fast and easy to understand.

It is a shortcut where key financial data have now been interpreted for you, and presented in easy-to-understand, colour coded icons.











With just a glance, you can easily identify strong or weak areas of a particular counter.

We do the analysis so you can make faster decisions.



Sign up for our 9 Days Free Trial and give it a try

9-Days FREE TRIAL WORTH (RM 9)



## Price & Total Shareholder Return (as at Yesterday)

Fundamental Analysis

**DEFINITION:** Company revenue is growing and making good quality of earnings with positive Free Cash Flow.

**CHART GUIDE**: Total Shareholder Return (TSR) combines share price appreciation and distributions paid to show the total return to the shareholder expressed as a percentage.





**ShareInvestor WebPro > Screener >** Market Screener (FA & TA) > select BURSA > add criteria

### A. Criteria

- Free Cash Flow,
   (ii) Revenue Growth, (iii) Gross Profit (Earnings) Margin, (iv) Quality of Earnings, (v) Total Shareholder Returns,
- > click Add Criteria
- 2. Fundamental Analysis Conditions tab >select (vi) Total Shareholder Returns
- > click Add Criteria

### **B.Conditions (Criteria Filters)**

- 1. Free Cash Flow select (more than) type (1) for the past select (1) financial year(s)
- 2. Revenue Growth select (more than) type (1) for the past select (1) financial year(s)
- 3. Gross Profit (Earnings) Margin select (more than) type (30) % for the past select (1) financial year(s)
- 4. Quality of Earnings select (more than) type (1) for the past select
- (1) financial year(s) 5.Total Shareholder Return - - select (more than) type (5) % for the
- past select (3) financial year(s) 6. Total Shareholder Return - - select (more than) type (5) % for the past select (5) financial year(s)
- click Save Template > Create New Template type (Growth Companies) > click Create
- > click Save Template as > select Growth Companies > click Save
- > click Screen Now (may take a few minutes)
- > Sort By: Select (Revenue Growth) Select (Desc)
- > Mouse over stock name > Factsheet > looking for Total Shareholder Return

## MENANG CORPORATION (M) BERHAD (1694)



## Analysis (



## PETRONAS CHEMICALS GROUP BERHAD (5183)






Period		Dividend Capital Received Appreciation		Total Shareholder Return	
	5 Days	(87)	-0.015	1	-2.46 %
Short Term Return	10 Days	-	-0.025	1	-4.03 9
	20 Days	38	-0.035	T .	-5.56 %
	3 Months	100	+0.100	-	+20.20
Medium Term Return	6 Months	120	-0.002		-0.34 9
Return	1 Year	120	+0.128	_	+27.41
	2 Years	121	+0.338		+131.52
Long Term Return	3 Years	150	+0.245		+70.00
	5 Years	(8)	+0.131	-	+28.23
Annualised Return	Annualised	12	2	1	+5.10

## TA ANN HOLDINGS BERHAD (5012)





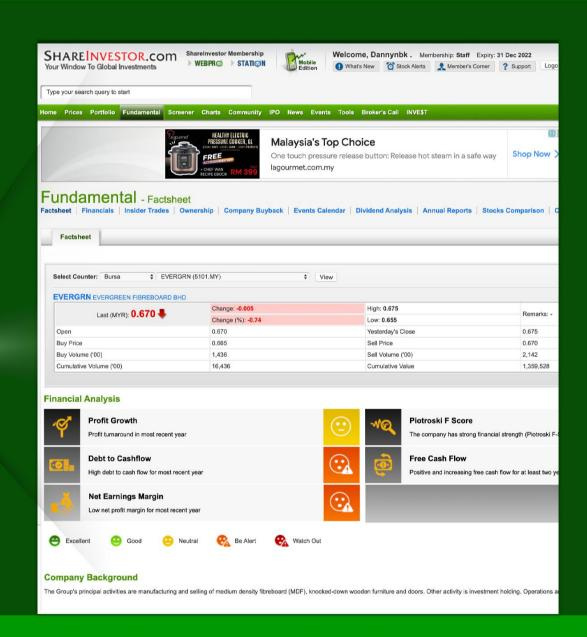
TAANN (5012.MY)						
Period		Dividend Capital Received Appreciation		Total Shareholder Return		
	5 Days		+0.030	31	+1.66 %	
Short Term Return	10 Days		-0.050	1	-2.65 %	
	20 Days	0.120	-0.060		+3.16 %	
	3 Months	0.120	-0.110		+0.51 %	
Medium Term Return	6 Months	0.240	-0.510		-11.49 9	
Return	1 Year	0.480	-2.090		-40.97 %	
	2 Years	0.650	-0.798		-5.61 %	
Long Term Return	3 Years	0.710	+0.010	2	+39.34 9	
	5 Years	0.910	+0.406		+91.77 %	
Annualised Return	Annualised	-	-	_	+13.91	

## **COMPANY ANALYSIS AT YOUR FINGERTIPS**

Click the Analysis buttons to access the Factsheets of any company featured on the Hot Stocks, Momentum-Up, Up-Trending, Growth and Dividend Stocks pages.

## Invest with knowledge





Company Background Candlestick Chart

**Current Price** 

**Key Statistics** 

Peer Comparison Total Shareholder Returns

Price Movements IPO performance

Financial Reports Historical Price Data

**Latest News** 

More



Analysis





## Price & Total Shareholder Return (as at Yesterday)

**Fundamental Analysis** 

**DEFINITION:** Company is paying out dividend with low or moderate leverage.

CHART GUIDE: Total Shareholder Return (TSR) combines share price appreciation and distributions paid to show the total return to the shareholder expressed as a percentage.





ShareInvestor WebPro > Screener > Market Screener (FA & TA) > select BURSA > add criteria

### A. Criteria

> click Add Criteria

Dividend Per Share

- Fundamental Analysis Conditions tab >select (i) Dividend Yield Fundamental Analysis Conditions tab >select (ii) Dividend Payout
- (Historical) Fundamental Analysis Conditions tab >select (iii) Total Debt To
- Fundamental Analysis Conditions tab >select (iv) Total Shareholder Returns
- holder Returns Fundamental Analysis Conditions tab / >select (vi) CAGR of
- Fundamental Analysis Conditions tab >select (v) Total Share-
- Fundamental Analysis Conditions tab >select (vii) CAGR of Dividend Per Share

### **B. Conditions (Criteria Filters)**

- 1. Dividend Yield select (more than) type (1) % for the past select (1)
- 2. Dividend Payout (Historical) select (between) type (0.5) to type (1) times for the past select (1) financial year(s)
- 3. Total Debt to Equity select (less than) type (1) for the past select
- 4. Total Shareholder Return - select (more than) type (5) % for the past select (3) financial year(s)
- 5. Total Shareholder Return - select (more than) type (5) % for the past select (5) financial year(s)
- (30) % for the past select (5) financial year(s) 7. CAGR of Dividend Per Share – select (more than) type (1) % for the past select (5) financial year(s)
- > click Save Template > Create New Template type (Dividend Companies) > click Create
- > click Save Template as > select Dividend Companies >
- > click Screen Now (may take a few minutes)
- > Sort By: Select (Dividend Yield) Select (Desc)
- > Mouse over stock name > Factsheet > looking for Total Shareholder Return

## **UNITED PLANTATIONS BERHAD (2089)**

### C<sup>2</sup> Chart



## **Analysis**

Period		Dividend Capital Received Appreciation		Total Shareholder Return	
	5 Days	18	-1.300		-8.28 9
Short Term Return	10 Days	0.850	-2.000	•	-7.01 9
	20 Days	0.850	-1.704		-5.30 9
	3 Months	0.850	+0.470	-	+9.48
Medium Term Return	6 Months	1.150	+0.490	=	+11.79
	1 Year	1.150	+0.490	=	+11.79
	2 Years	2.000	+2.416		+36.85
Long Term Return	3 Years	3.350	+2.352		+47.33
	5 Years	6.250	+2.547		+74.22
Annualised Return	Annualised	12	25	-	+11.74

## **UCHI TECHNOLOGIES BERHAD (7100)**

## C<sup>2</sup> Chart



## **Analysis**

Period		Dividend Capital Received Appreciation		Total Shareholder Return	
	5 Days		-0.090	1	-2.96 9
Short Term Return	10 Days		-0.100	1	-3.28
	20 Days	(*)	-0.140	1	-4.53
Medium Term 6 Return	3 Months		-0.070	1	-2.32
	6 Months	0.090	-0.200	1	-3.49
	1 Year	0.185	-0.140	1	+1.46
	2 Years	0.345	+0.430		+30.75
Long Term Return	3 Years	0.490	+0.200		+25.09
	5 Years	0.890	+1.321		+135.73
Annualised Return	Annualised		121	-	+18.71

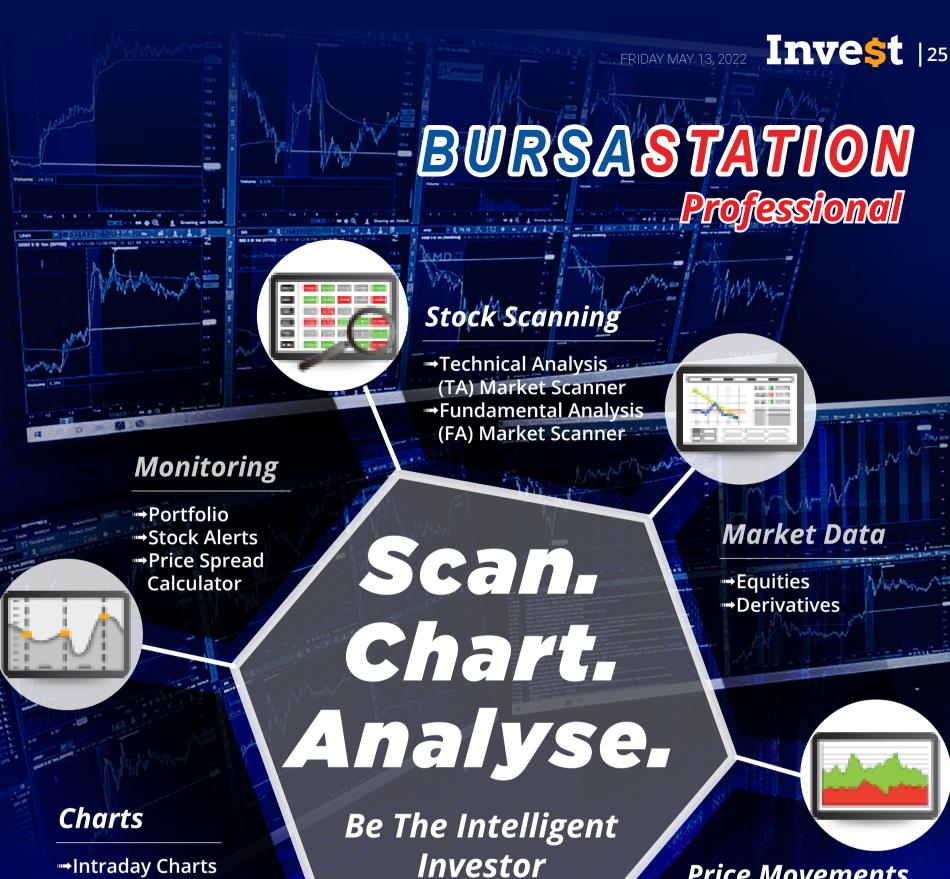
## **GAS MALAYSIA BERHAD (5209)**

### C<sup>2</sup> Chart





GASMSIA (5209.MY)						
Period		Dividend Capital Received Appreciation		Total Shareholder Return		
	5 Days		51		951	
Short Term Return	10 Days	15			-	
	20 Days	-	+1			
	3 Months	0.060	+0.080		+5.24 %	
Medium Term Return	6 Months	0.060	+0.090		+5.64 %	
Return	1 Year	0.162	+0.040		+7.45 %	
	2 Years	0.304	-0.020		+10.25 %	
Long Term Return	3 Years	0.445	-0.140		+10.55 %	
	5 Years	0.713	-0.210		+16.99 %	
Annualised Return	Annualised	121	-	-	+3.19 %	



- **→Intraday Charts**
- **→Interactive Charts**
- → Historical Charts
- →Volume Distribution Charts



## **Fundamentals**

- **→** Factsheets
- **→** Financials
- **→**Insider Trades



## **Price Movements**

- **→**Streaming Prices
- **→**Time & Sales
- → Trade Summary Matrix
- **→Quote Movements**
- →5 Levels Market Depth
- →Historical Price Download

Brought to you as a collaborative effort by ShareInvestor and Bursa Malaysia, BursaStation Professional is designed with you, the user, in mind, as a user-friendly yet full of powerful features that will appeal to investors/traders who need instant access to fundamental, technical, and trading data, anytime, anywhere. **BursaStation Professional** is a state-of-the-art Stock Market Tracker with Charting Software that places in your hands the power to make better investment decisions.

CLICK HERE TO START YOUR 14-DAYS FREE TRIAL

FRIDAY MAY 13, 2022

**DEFINITION:** Top 10 stocks with Technical Analysis plus Pattern Matching by 60 pre-defined indicators by the system showing a higher probability of bullish sentiment on the share price.



ShareInvestor WebPro > Screener > Predefined TA Screens > select market BURSA > Most Long Signals > click Scan Results or mouse over each company



## SOUTH MALAYSIA INDUSTRIES BERHAD (4375.MY)

Price updated at 12 May 2022 16:59

Last: <b>0.375</b>	Change: <b>+0.010</b>	Volume: <b>246,991</b>
Last: <b>0.3/3</b>	Change (%): <b>+2.74</b>	Range: <b>0.365 - 0.380</b>

TA Scanner Results based on historical data up to 12 May 2022

Condition	Signal	Explanation
Bollinger Band: Bullish Long Term Volatility Breakout and Trending	Long	<ol> <li>Close price above upper bollinger band(33,1).</li> <li>Volume above average volume(50).</li> <li>Average volume(50) is above 300,000.</li> </ol>
Bollinger Band: High Above Upper Bollinger Band	Neutral	<ol> <li>High above upper bollinger band(20,2).</li> <li>Average volume(5) is above 100,000.</li> </ol>
DM: Bullish Directional Movement	Long	-DI(14) crossed below +DI(14)
Donchian Channels: High Above Upper Donchian Channels	Long	High crossed above the upper Donchian Channel(14,4)
Price: New 52 Week High	Long	<ol> <li>Stock reach a new 52 week high.</li> <li>Average volume(30) is above 50000.</li> </ol>
Volume: 10 Days large value Buy Up trade	Long	1. 150K value Buy Up greater than Sell Down by 20% for 10 days. 2. 50K-100K value Buy Up greater than Sell Down by 20% for 10 days. 3. Average volume(10) is above 1000000
Volume: 5 Days large value Buy Up trade	Long	1. 150K value Buy Up greater than Sell Down by 20% for 5 days. 2. 50K-100K value Buy Up greater than Sell Down by 20% for 5 days. 3. Average volume(10) is above 1000000
Williams %R: Bearish Williams %R	Short	1. Williams %R(26) between 0 and -20. 2. Average volume(5) is above 100,000.



## BANK ISLAM MALAYSIA BERHAD (5258.MY)

## **BIMB**

Price updated at 12 May 2022 16:58

Change: +0.020	Change: <b>+0.020</b>	Volume: <b>21,215</b>
Last: <b>2.970</b>	Change (%): +0.68	Range: <b>2.950 - 2.990</b>

TA Scanner Results based on historical data up to 12 May 2022

Condition	Signal	Explanation
Bollinger Band: Bullish Long Term Volatility Breakout and Trending	Long	<ol> <li>Close price above upper bollinger band(33,1).</li> <li>Volume above average volume(50).</li> <li>Average volume(50) is above 300,000.</li> </ol>
Bollinger Band: Bullish Short Term Volatility Breakout and Trending	Long	<ol> <li>Close price above upper bollinger band(33,1).</li> <li>Volume above average volume(10).</li> <li>Average volume(10) is above 300,000.</li> </ol>
Bollinger Band: High Above Upper Bollinger Band	Neutral	1. High above upper bollinger band(20,2). 2. Average volume(5) is above 100,000.
Donchian Channels: High Above Upper Donchian Channels	Long	High crossed above the upper Donchian Channel(14,4)
MA: Bullish Price Crossover	Long	Close price crossed above MA(40) within the last 1 day.     Previous day close price is below the MA(10) for the last 5 days
Parabolic SAR: Bearish Parabolic SAR Reversal	Neutral	Parabolic SAR 1 day ago above close price     day ago for the last 5 days.     Parabolic SAR below close price
RSI: Short Term RSI 50 Bullish Crossover	Long	1. RSI(20) crossed above 50 within the last 1 day and RSI(20) 1 day ago below 50 for the last 5 days. 2. Volume above average volume(125). 3. Average volume(5) is above 100,000.

**Disclaimer:** The information on this page is provided as a service to readers. It does not constitute financial advice and/or any investment recommendations. Past performance is not indicative of future results. We assume no liability for damages resulting from or arising out of the use of such information. It would be best if you did your own research to make your personal investment decisions wisely or consult a licenced investment advisor.

## RESINTECH BERHAD (7232.MY)

## RESINTC

Price updated at 12 May 2022 16:58

Last: <b>0.855</b>	Change: -0.080	Volume: <b>15,317</b>
Last: U.633	Change (%): -8.56	Range: <b>0.850 - 0.955</b>

TA Scanner Results based on historical data up to 12 May 2022

Condition	Signal	Explanation
Bollinger Band: Bullish Lower Bollinger Band Support	Long	<ol> <li>Low 1 day ago below lower bollinger band(20,2).</li> <li>Close above close 1 day ago.</li> <li>Average volume(5) is above 100,000.</li> </ol>
Bollinger Band: Low Below Lower Bollinger Band	Neutral	<ol> <li>Low below lower bollinger band(20,2).</li> <li>Average volume(5) is above 100,000.</li> </ol>
CCI: Bullish CCI Oversold And Reversing	Long	1. CCI(26) below -100 and CCI(26) 1 day ago decreasing for the last 3 days. 2. CCI(26) above CCI(26) 1 day ago
MACD: Oversold	Long	<ol> <li>MACD Histogram(12,26,9) reached a new 6 month low.</li> <li>MACD Histogram(12,26,9) has been below 0 for the last 3 weeks.</li> </ol>
Volume: 10 Days large value Buy Up trade	Long	1. 150K value Buy Up greater than Sell Down by 20% for 10 days. 2. 50K-100K value Buy Up greater than Sell Down by 20% for 10 days. 3. Average volume(10) is above 1000000
Volume: 5 Days large value Buy Up trade	Long	1. 150K value Buy Up greater than Sell Down by 20% for 5 days. 2. 50K-100K value Buy Up greater than Sell Down by 20% for 5 days. 3. Average volume(10) is above 1000000



## HARTALEGA HOLDINGS BERHAD (5168.MY)

## **HARTA**

Price updated at 12 May 2022 16:59

4 250	Change: -	Volume: <b>51,449</b>
Last: <b>4.350</b>	Change (%): -	Range: <b>4.300 - 4.360</b>

TA Scanner Results based on historical data up to 12 May 2022

Condition	Signal	Explanation
Stochastic: Fast Stochastic Buy Signal	Long	1. Fast Stochastic(15,5) %K crossed above 20. 2. Fast Stochastic(15,5) %K 1 day ago was below 20 for the last 5 days. 3. Average volume(30) is above 50000
Volume: 10 Days large value Buy Up trade	Long	1. 150K value Buy Up greater than Sell Down by 20% for 10 days. 2. 50K-100K value Buy Up greater than Sell Down by 20% for 10 days. 3. Average volume(10) is above 1000000
Volume: 5 Days large value Buy Up trade	Long	1. 150K value Buy Up greater than Sell Down by 20% for 5 days. 2. 50K-100K value Buy Up greater than Sell Down by 20% for 5 days. 3. Average volume(10) is above 1000000
Williams %R: Bullish Williams %R	Long	1. Williams %R(26) between -80 and -100. 2. Average volume(5) is above 100,000.

## SIN HENG CHAN (MALAYA) BERHAD (4316.MY)

## **SHCHAN**

Price updated at 12 May 2022 16:56

	,	
0 415	Change: -0.015	Volume: <b>2,227</b>
Last: <b>0.415</b>	Change (%): -3.49	Range: <b>0.415 - 0.430</b>

TA Scanner Results based on historical data up to 12 May 2022

Condition	Signal	Explanation
Bollinger Band: Bullish Lower Bollinger Band Support	Long	<ol> <li>Low 1 day ago below lower bollinger band(20,2).</li> <li>Close above close 1 day ago.</li> <li>Average volume(5) is above 100,000.</li> </ol>
Candlestick: Bullish Engulfing	Long	Bullish: Engulfing
DM: Bullish Directional Movement	Long	-DI(14) crossed below +DI(14)
MA: Medium Term Bullish Moving Average Crossover	Long	MA(25) crossed above MA(50) within the last 1 day.





## PETRONAS GAS BERHAD (6033.MY)

## **PETGAS**

Price updated at 12 May 2022 16:57

Change: -0.080 Volume: **9,480** Last: 16.960 Change (%): -0.47 Range: 16.900 - 17.140

TA Scanner Results based on historical data up to 12 May 2022

Condition	Signal	Explanation
Bollinger Band: Bullish Long Term Volatility Breakout and Trending	Long	<ol> <li>Close price above upper bollinger band(33,1).</li> <li>Volume above average volume(50).</li> <li>Average volume(50) is above 300,000.</li> </ol>
Bollinger Band: Bullish Short Term Volatility Breakout and Trending	Long	<ol> <li>Close price above upper bollinger band(33,1).</li> <li>Volume above average volume(10).</li> <li>Average volume(10) is above 300,000.</li> </ol>
Bollinger Band: High Above Upper Bollinger Band	Neutral	1. High above upper bollinger band(20,2). 2. Average volume(5) is above 100,000.
CCI: Bearish CCI Overbought And Reversing	Short	1. CCI(26) above 100 and CCI(26) 1 day ago increasing for the last 3 days. 2. CCI(26) below CCI(26) 1 day ago
Candlestick: Bullish Engulfing	Long	Bullish: Engulfing
Donchian Channels: High Above Upper Donchian Channels	Long	High crossed above the upper Donchian Channel(14,4)
MACD: Bullish MACD Crossover	Long	1. MACD(12,26) diff line crossed above the MACD(12,26) signal line. 2. MACD Histogram(12,26) is above 0.



## YINSON HOLDINGS BERHAD (7293.MY)

## **YINSON**

Price updated at 12 May 2022 16:55

Last: <b>2.230</b>	Change: -0.050	Volume: <b>25,604</b>
Last: <b>2.230</b>	Change (%): -2.19	Range: <b>2.230 - 2.290</b>

TA Scanner Results based on historical data up to 12 May 2022

Condition	Signal	Explanation
Bollinger Band: Low Below Lower Bollinger Band	Neutral	1. Low below lower bollinger band(20,2). 2. Average volume(5) is above 100,000.
CCI: Bullish CCI Oversold And Reversing	Long	1. CCI(26) below -100 and CCI(26) 1 day ago decreasing for the last 3 days. 2. CCI(26) above CCI(26) 1 day ago
Candlestick: Indecision Doji	Neutral	Indecision: Doji
Chaikin Volatility: Increasing Chaikin Volatility	Neutral	Chaikin Volatility(10,10) has been increasing for 5 days
Volume: 10 Days large value Buy Up trade	Long	1. 150K value Buy Up greater than Sell Down by 20% for 10 days. 2. 50K-100K value Buy Up greater than Sell Down by 20% for 10 days. 3. Average volume(10) is above 1000000
Volume: 5 Days large value Buy Up trade	Long	1. 150K value Buy Up greater than Sell Down by 20% for 5 days.     2. 50K-100K value Buy Up greater than Sell Down by 20% for 5 days.     3. Average volume(10) is above 1000000
Williams %R: Bullish Williams %R	Long	1. Williams %R(26) between -80 and -100. 2. Average volume(5) is above 100,000.



## TOYO VENTURES HOLDINGS BERHAD (7173.MY)

## **TOYOVEN**

Price updated at 12 May 2022 16:58

Last: <b>0.750</b>	Change: <b>+0.080</b>	Volume: <b>75,593</b>
Last: <b>0.750</b>	Change (%): +11.94	Range: <b>0.630 - 0.835</b>

TA Scanner Results based on historical data up to 12 May 2022

Condition	Signal	Explanation
DM: Bullish Directional Movement	Long	-DI(14) crossed below +DI(14)

## JAG BERHAD (0024.MY)

## **JAG**

Price updated at 12 May 2022 16:57

Last: <b>0.345</b>	Change: <b>-0.025</b>	Volume: <b>190,824</b>
Last: <b>0.343</b>	Change (%): -6.76	Range: <b>0.345 - 0.375</b>

TA Scanner Results based on historical data up to 12 May 2022

Condition	Signal	Explanation		
Bollinger Band: Bullish Long Term Volatility Breakout and Trending	Long	<ol> <li>Close price above upper bollinger band(33,1).</li> <li>Volume above average volume(50).</li> <li>Average volume(50) is above 300,000.</li> </ol>		
Bollinger Band: Bullish Short Term Volatility Breakout and Trending	Long	<ol> <li>Close price above upper bollinger band(33,1).</li> <li>Volume above average volume(10).</li> <li>Average volume(10) is above 300,000.</li> </ol>		
Volume: 10 Days large value Buy Up trade	Long	1. 150K value Buy Up greater than Sell Down by 20% for 10 days. 2. 50K-100K value Buy Up greater than Sell Down by 20% for 10 days. 3. Average volume(10) is above 1000000		
Volume: 5 Days large value Buy Up trade	Long	1. 150K value Buy Up greater than Sell Down by 20% for 5 days. 2. 50K-100K value Buy Up greater than Sell Down by 20% for 5 days. 3. Average volume(10) is above 1000000		
Williams %R: Bearish Williams %R	Short	1. Williams %R(26) between 0 and -20. 2. Average volume(5) is above 100,000.		



## **NESTCON BERHAD (0235.MY)**

## **NESTCON**

Price updated at 12 May 2022 16:59

Last: <b>0.480</b>	Change: -0.025	Volume: <b>93,298</b>
Last: <b>0.400</b>	Change (%): -4.95	Range: <b>0.480 - 0.510</b>

TA Scanner Results based on historical data up to 12 May 2022

Condition	Signal	Explanation
Bollinger Band: Bullish Lower Bollinger Band Support	Long	<ol> <li>Low 1 day ago below lower bollinger band(20,2).</li> <li>Close above close 1 day ago.</li> <li>Average volume(5) is above 100,000.</li> </ol>
MA: Bullish Price Crossover	Long	Close price crossed above MA(40) within the last 1 day.     Previous day close price is below the MA(10) for the last 5 days
RSI: Short Term RSI 50 Bullish Crossover	Long	1. RSI(20) crossed above 50 within the last 1 day and RSI(20) 1 day ago below 50 for the last 5 days. 2. Volume above average volume(125). 3. Average volume(5) is above 100,000.
Volume: 10 Days large value Buy Up trade	Long	1. 150K value Buy Up greater than Sell Down by 20% for 10 days. 2. 50K-100K value Buy Up greater than Sell Down by 20% for 10 days. 3. Average volume(10) is above 1000000
Volume: 5 Days large value Buy Up trade	Long	1. 150K value Buy Up greater than Sell Down by 20% for 5 days. 2. 50K-100K value Buy Up greater than Sell Down by 20% for 5 days. 3. Average volume(10) is above 1000000

### Disclaimer:

The information on this page is provided as a service to readers. It does not constitute financial advice and/or any investment recommendations. Past performance is not indicative of future results. We assume no liability for damages resulting from or arising out of the use of such information. It would be best if you did your own research to make your personal investment decisions wisely or consult a licenced investment advisor.

Condition	Signal	Explanation
MACD: Bullish MACD Crossover	Long	1. MACD(12,26) diff line crossed above the MACD(12,26) signal line. 2. MACD Histogram(12,26) is above 0.
Parabolic SAR: Bearish Parabolic SAR Reversal	Neutral	Parabolic SAR 1 day ago above close price 1 day ago for the last 5 days.     Parabolic SAR below close price
RSI: Short Term RSI 30 Bullish Crossover	Long	1. RSI(20) crossed above 30 within the last 1 day and RSI(20) 1 day ago below 30 for the last 5 days. 2. Volume above average volume(125). 3. Average volume(5) is above 100,000.
Stochastic: Fast Stochastic Buy Signal	Long	1. Fast Stochastic(15,5) %K crossed above 20. 2. Fast Stochastic(15,5) %K 1 day ago was below 20 for the last 5 days. 3. Average volume(30) is above 50000

## **CAREER WITH US**



ShareInvestor is a technology based company with a focus on Internet media and we have operations in Malaysia,
Singapore and Thailand.

We are the market leader in providing a combination of market data, analysis and news on various platforms to traders and investors.

Our websites include <u>www.shareinvestor.com</u> and <u>www.bursastation.com</u>. More information about our products and services can be found at <u>www.shareinvestorholdings.com</u>

We're looking for Drupal Developers who will be in charge of front-end development and back-end/module development. This role requires expertise in PHP, HTML, CSS, JS, and an eye for design aesthetics. The candidates should be familiar and have a passion working with content management systems.

Interested candidates are encouraged to apply with full resume, present and expected salary and a recent photograph.

Please send these to <a href="https://www.nr.gov/hr.my@shareinvestor.com">hr.my@shareinvestor.com</a> for processing. ShareInvestor regrets that only shortlisted candidates shall be notified.

## Drupal Developers (2 vacancies)

## Job Responsibilities:

- Active participation in all UI / UX decisions
- Contribute actively to the continuous development and maintenance of development projects
- Enhance Drupal development quality
- Provide solutions to issues and suggestions for improvements.
- Designing and implementing new features to the system
- Ensuring optimal performance

## Required Skills:

- At least 3 years of Drupal Theming and Front-End Development experience
- Proficient in PHP, HTML5/XHTML, CSS, Javascript, jQuery, AJAX, XML, Ison
- Good Diploma/Degree in Computer Science/Computer Engineering.
- Experience working with Drupal's main modules, such as CTools, Views, Rules, Webform, and so on
- Ability to create custom Drupal modules
- Strong troubleshooting skills to fix bugs

### **Benefits:**

- Career & growth opportunities
- Interesting projects
- Medical Insurance
- Incentives



## **CAREER WITH US**

FRIDAY MAY 13, 2022 **Inveșt** | 29

ShareInvestor is a technology based company with a focus on Internet media and we have operations in Malaysia, Singapore and Thailand.

We are the market leader in providing a combination of market data, analysis and news on various platforms to traders and investors.

Our websites include <u>www.shareinvestor.com</u> and <u>www.bursastation.com</u>. More information about our products and services can be found at <u>www.shareinvestorholdings.com</u>

We are looking for Developers to join our team, in a challenging, yet fun and fulfilling environment. The successful applicants will leverage on the latest Internet technologies to help create financial applications and platforms for investors, listed companies and financial institutions. Fresh graduates are welcome to apply.

Interested candidates are encouraged to apply with full resume, present and expected salary and a recent photograph.

Please send these to <a href="https://www.nr.gov/hr.my@shareinvestor.com">hr.my@shareinvestor.com</a> for processing. ShareInvestor regrets that only shortlisted candidates shall be notified.

Ruby on Rails Developer (1 vacancy)

## **Responsibilities:**

- Develop quality web-based software modules on schedule with a focus on Ruby and Ruby on Rails applications.
- Explore and utilize the latest web-based technologies.
- Document design specifications, logic concepts and module description.
- Maintain and enhance existing web-based applications.

## **Requirements:**

- Experience in web-based programming/scripting is essential.
   Candidate must be able to explain clearly technical aspects of his/her past experiences and projects.
- Passion for programming and desire to learn new languages like Go.
- Good Diploma/Degree in Computer Science/Computer Engineering.
- Able to work well in a team and be able to follow documentation and coding standards.
- Knowledge in any of the following would be an added advantage
  - Ruby and Ruby on Rails Framework
  - Javascript and jQuery library
  - Go
  - Perl

# Application Developer (C++/STL) (1 vacancy)

## **Responsibilities:**

- Deliver quality software modules on schedule.
- Document design specifications, conceptions, module description.
- Maintain and enhance existing applications.

## **Requirements:**

- Passion for programming and desire to learn.
- Good Diploma/Degree in Computer Science/Computer Engineering.
- Skills in C++ is essential.
- Experience with Visual Studio, networking stack and Golang would be an advantage.
- Proactive, resourceful and self-motivated with strong analytical skills.
- Good interpersonal, written and communication skills.
- Able to work with little supervision.

## **BROKERS' CALL**

Week: 15 - 21 April 2022





APEX	See More	Call	Target Price	Release Date
Frontken Corporation Berhad (0128)		HOLD	RM2.66	11 May 2022
AMINVESTMENT BANK	See More	Call	Target Price	Release Date
Sunway Construction Berhad (6777)		HOLD	RM1.69	9 May 2022
Bermaz Auto Berhad (5248)		BUY	RM2.25	10 May 2022
Hartalega Holdings Berhad (5168)		HOLD	RM 4.55	11 May 2022
BIMB SECURITIES SDN BHI	D See More	Call	Target Price	Release Date
Hartalega Holdings Berhad (5168)		HOLD	RM4.70	11 May 2022
CGS CIMB	See More	Call	Target Price	Release Date
Taliworks Corporation Berhad (8524)		ADD	RM1.15	9 May 2022
Hartalega Holdings Berhad (5168)		HOLD	RM4.70	10 May 2022
KENANGA	See More	Call	Target Price	Release Date
Sunway Construction Group Berhad (52	263)	MARKET PERFORM	RM1.52	9 May 2022
SCGM Bhd (7247)		MARKET PERFORM	RM2.53	10 May 2022
Hartalega Holdings Berhad (5168)		OUTPERFORM	RM5.60	11 May 2022
Heineken Malaysia Berhad (3255)		OUTPERFORM	RM27.40	12 May 2022
MALACCA SECURITIES SDN	N BHD See More	Call	Target Price	Release Date
OM Holdings Limited (5298)		BUY	RM4.01	6 May 2022
Econpile Holdings Berhad (5253)		BUY	RM0.32	10 May 2022
SLP Resources Berhad (7248)		HOLD	RM 0.82	11 May 2022
MIDF	See More	Call	Target Price	Release Date
FHartalega Holdings Berhad (5168)		NEUTRAL	RM4.31	11 May 2022
UOB KAYHIAN	See More	Call	Target Price	Release Date
Hap Seng Plantations Holdings Berhad	l (5138)	BUY	RM4.00	6 May 2022
Lii Hen Industries Bhd. (6666)		BUY	RM3.41	9 May 2022
Public Bank Berhad (1295)		HOLD	RM4.85	10 May 2022
Mynews Holdings Berhad (5275)		BUY	RM0.81	11 May 2022

## **INSIDER ACTIVITY**

FRIDAY MAY 13, 2022 **Invest** | 31

**DEFINITION:** Insider Activity shows the trades made by substantial shareholders or directors of the company. Purchases by the directors and company share buyback may indicate the share price is undervalued and brings confidence to the price trend of the share price.



ShareInvestor WebPro > Fundamental > Insider Trades > click Search tab > Select Bursa > click Stock name > scroll up and leave at <Select Counter> Type Date Range for Announcement Date > click Search

/ (Sold) Afte	7 17.009 16.355 18.203 13.298 13.315 10.59 9.323 9.302 24 24 6.72 6.71
Total   Total   Total   Total   Total   28 Apr 2022 - 28 Apr 2022   ABMB	Held  11.817  11.849  6.2  10.566  6.714  9.66  20.899  26.407  5.827  5.827  7 17.009  16.355  18.203  13.298  13.315  10.59  9.323  9.302  24  24  6.72  6.71  15.99
27 Apr 2022 - 27 Apr 2022         ABMB         EMPLOYEES PROVIDENT FUND BOARD [SSH]         150         183,432           29 Apr 2022 - 29 Apr 2022         ADVPKG         KSL CAPITAL SDN BHD [SSH]         1,216         1,216           27 Apr 2022 - 27 Apr 2022         AEON         EMPLOYEES PROVIDENT FUND BOARD [SSH]         -500         148,350           27 Apr 2022 - 27 Apr 2022         ALLIANZ         EMPLOYEES PROVIDENT FUND BOARD [SSH]         0.3         11,949           27 Apr 2022 - 27 Apr 2022         ALLIANZ         EMPLOYEES PROVIDENT FUND BOARD [SSH]         0.3         11,949           28 Apr 2022 - 05 May 2022         ANCOMNY         DATO SIEW KA WEI [SIBH]         56         60,253           28 Apr 2022 - 05 May 2022         ANCOMNY         DATO SIEW KA WEI [DIR/CEO]         56         60,253           28 Apr 2022 - 27 Apr 2022         ANCOMNY         DATO SIEW KA WEI [DIR/CEO]         5         16,799           27 Apr 2022 - 27 Apr 2022         ANCOMNY         MR LEE CHEUN WEI [SIR/GEO]         5         16,799           28 Apr 2022 - 28 Apr 2022         AXIATA         EMPLOYEES PROVIDENT FUND BOARD [SSH]         472         1,560,94           28 Apr 2022 - 27 Apr 2022         AXIATA         EMPLOYEES PROVIDENT FUND BOARD [SSH]         -602         11,560,94           28 Apr 2022 - 28 Apr 2022	11.849 6.2 10.566 6.714 9.66 20.899 20.899 26.407 5.827 5.827 5.827 17.004 7 17.009 16.355 18.203 13.298 13.315 10.59 9.323 9.302 24 24 24 6.72 6.71 25.99
29 Apr 2022 - 29 Apr 2022         ADVPKG         KSL CAPITAL SDN BHD [SSH]         1,216         1,216           27 Apr 2022 - 27 Apr 2022         AEON         EMPLOYEES PROVIDENT FUND BOARD [SSH]         -500         148,350           27 Apr 2022 - 27 Apr 2022         ALLIANZ         EMPLOYEES PROVIDENT FUND BOARD [SSH]         0.3         11,949           27 Apr 2022 - 27 Apr 2022         AMBANK         EMPLOYEES PROVIDENT FUND BOARD [SSH]         424         320,124           28 Apr 2022 - 05 May 2022         ANCOMNY         DATO SIEW KA WEI [SSH]         56         60,253           28 Apr 2022 - 05 May 2022         ANCOMNY         DATO SIEW KA WEI [DIR/CEO]         56         60,253           28 Apr 2022 - 05 May 2022         ANCOMNY         DATO SIEW KA WEI [DIR/CEO]         5         16,799           27 Apr 2022 - 27 Apr 2022         ANCOMNY         MR LEE CHEUN WEI [SIR/GEO]         5         16,799           27 Apr 2022 - 27 Apr 2022         ANCOMNY         MR LEE CHEUN WEI [SSH]         5         16,799           28 Apr 2022 - 28 Apr 2022         AXIATA         EMPLOYEES PROVIDENT FUND BOARD [SSH]         472         1,560,43           27 Apr 2022 - 27 Apr 2022         AXIATA         EMPLOYEES PROVIDENT FUND BOARD [SSH]         -602         1,560,90           28 Apr 2022 - 28 Apr 2022         BAUTO <td>6.2 10.566 6.714 9.66 20.899 20.899 26.407 5.827 5.827 5.17.004 7 17.009 16.355 18.203 13.298 13.315 10.59 9.323 9.302 24 24 24 6.72 6.71 15.99</td>	6.2 10.566 6.714 9.66 20.899 20.899 26.407 5.827 5.827 5.17.004 7 17.009 16.355 18.203 13.298 13.315 10.59 9.323 9.302 24 24 24 6.72 6.71 15.99
27 Apr 2022 - 27 Apr 2022         AEON         EMPLOYEES PROVIDENT FUND BOARD [SSH]         -500         148,350           27 Apr 2022 - 27 Apr 2022         ALLIANZ         EMPLOYEES PROVIDENT FUND BOARD [SSH]         0.3         11,949           27 Apr 2022 - 27 Apr 2022         ALLIANZ         EMPLOYEES PROVIDENT FUND BOARD [SSH]         424         320,124           28 Apr 2022 - 05 May 2022         ANCOMNY         DATO SIEW KA WEI [SSH]         56         60,253           28 Apr 2022 - 05 May 2022         ANCOMNY         DATO SIEW KA WEI [DIR/CEO]         56         60,253           28 Apr 2022 - 05 May 2022         ANCOMNY         DATO SIEW KA WEI [DIR/CEO]         5         60,253           28 Apr 2022 - 27 Apr 2022         ANCOMNY         MR LEE CHEUN WEI [DIR/CEO]         5         16,799           27 Apr 2022 - 27 Apr 2022         ANCOMNY         MR LEE CHEUN WEI [SSH]         5         16,799           28 Apr 2022 - 28 Apr 2022         AXIATA         EMPLOYEES PROVIDENT FUND BOARD [SSH]         472         1,560,43           27 Apr 2022 - 27 Apr 2022         AXIATA         EMPLOYEES PROVIDENT FUND BOARD [SSH]         -602         1,560,90           28 Apr 2022 - 28 Apr 2022         BAYEI ELEMBAGA TABUNG ANGKATAN TENTER [SSH]         -300         267,324           28 Apr 2022 - 28 Apr 2022         BIMB	10.566 6.714 9.66 20.899 20.899 26.407 5.827 5.827 7 17.009 16.355 18.203 13.298 13.315 10.59 9.323 9.302 24 24 6.72 6.71 21 15.99
27 Apr 2022 - 27 Apr 2022         ALLIANZ         EMPLOYEES PROVIDENT FUND BOARD [SSH]         0.3         11,949           27 Apr 2022 - 27 Apr 2022         AMBANK         EMPLOYEES PROVIDENT FUND BOARD [SSH]         424         320,124           28 Apr 2022 - 05 May 2022         ANCOMNY         DATO SIEW KA WEI [SSH]         56         60,253           28 Apr 2022 - 05 May 2022         ANCOMNY         DATO SIEW KA WEI [DIR/CEO]         56         60,253           28 Apr 2022 - 27 Apr 2022         ANCOMNY         DATO SIEW KA WEI [DIR/CEO]         8         14,007           27 Apr 2022 - 27 Apr 2022         ANCOMNY         MR LEE CHEUN WEI [DIR/CEO]         5         16,799           28 Apr 2022 - 28 Apr 2022         ANCOMNY         MR LEE CHEUN WEI [SSH]         5         16,799           28 Apr 2022 - 28 Apr 2022         AXIATA         EMPLOYEES PROVIDENT FUND BOARD [SSH]         -472         1,560,43           28 Apr 2022 - 28 Apr 2022         AXREIT         EMPLOYEES PROVIDENT FUND BOARD [SSH]         -602         1,560,90           28 Apr 2022 - 28 Apr 2022         BAUTO         EMPLOYEES PROVIDENT FUND BOARD [SSH]         -63         211,559           28 Apr 2022 - 29 Apr 2022         BIMB         EMPLOYEES PROVIDENT FUND BOARD [SSH]         -1,203         286,612           28 Apr 2022 - 29 Apr 2022	6.714 9.66 20.899 26.407 5.827 5.827 6.7 17.009 16.355 18.203 13.298 13.315 10.59 9.323 9.302 24 24 24 6.72 6.71 15.99
27 Apr 2022 - 27 Apr 2022         AMBANK         EMPLOYEES PROVIDENT FUND BOARD [SSH]         424         320,124           28 Apr 2022 - 05 May 2022         ANCOMNY         DATO' SIEW KA WEI [SSH]         56         60,253           28 Apr 2022 - 05 May 2022         ANCOMNY         DATO SIEW KA WEI [DIR/CEO]         56         60,253           28 Apr 2022 - 05 May 2022         ANCOMNY         DATO SIEW KA WEI [DIR/CEO]         8         14,007           27 Apr 2022 - 27 Apr 2022         ANCOMNY         MR LEE CHEUN WEI [DIR/CEO]         5         16,799           28 Apr 2022 - 28 Apr 2022         ANCOMNY         MR LEE CHEUN WEI [SSH]         5         16,799           28 Apr 2022 - 28 Apr 2022         AXIATA         EMPLOYEES PROVIDENT FUND BOARD [SSH]         -472         1,560,45           27 Apr 2022 - 27 Apr 2022         AXIATA         EMPLOYEES PROVIDENT FUND BOARD [SSH]         -602         1,560,90           28 Apr 2022 - 28 Apr 2022         BAUTO         EMPLOYEES PROVIDENT FUND BOARD [SSH]         -300         267,324           28 Apr 2022 - 28 Apr 2022         BIMB         EMPLOYEES PROVIDENT FUND BOARD [SSH]         -1,203         286,612           27 Apr 2022 - 27 Apr 2022         BIMB         EMPLOYEES PROVIDENT FUND BOARD [SSH]         -1,203         286,965           28 Apr 2022 - 29 Apr 2022	9.66 20.899 20.899 26.407 5.827 5.827 6.17.004 7 17.009 16.355 18.203 13.298 13.315 10.59 9.323 9.302 24 24 6.72 6.71 21 15.99
28 Apr 2022 - 05 May 2022         ANCOMNY         DATO' SIEW KA WEI [SSH]         56         60,253           28 Apr 2022 - 05 May 2022         ANCOMNY         DATO SIEW KA WEI [DIR/CEO]         56         60,253           28 Apr 2022 - 05 May 2022         ANCOMNY         DATO SIEW KA WEI [DIR/CEO]         8         14,007           27 Apr 2022 - 27 Apr 2022         ANCOMNY         MR LEE CHEUN WEI [DIR/CEO]         5         16,799           28 Apr 2022 - 27 Apr 2022         ANCOMNY         MR LEE CHEUN WEI [SSH]         5         16,799           28 Apr 2022 - 28 Apr 2022         AXIATA         EMPLOYEES PROVIDENT FUND BOARD [SSH]         -472         1,560,43           27 Apr 2022 - 28 Apr 2022         AXIATA         EMPLOYEES PROVIDENT FUND BOARD [SSH]         -602         1,560,93           28 Apr 2022 - 28 Apr 2022         AXREIT         EMPLOYEES PROVIDENT FUND BOARD [SSH]         -602         1,560,93           28 Apr 2022 - 28 Apr 2022         BAUTO         EMPLOYEES PROVIDENT FUND BOARD [SSH]         -63         211,559           28 Apr 2022 - 28 Apr 2022         BIMB         EMPLOYEES PROVIDENT FUND BOARD [SSH]         -1,203         286,612           27 Apr 2022 - 27 Apr 2022         BIRA         EMPLOYEES PROVIDENT FUND BOARD [SSH]         -1,203         286,612           28 Apr 2022 - 28 Apr 2022	20.899 20.899 26.407 5.827 5.827 7 17.009 16.355 18.203 13.298 13.315 10.59 9.323 9.302 24 24 6.72 6.71 21 15.99
28 Apr 2022 - 05 May 2022         ANCOMNY         DATO SIEW KA WEI [DIR/CEO]         56         60,253           28 Apr 2022 - 05 May 2022         ANCOMNY         DATO SIEW KA WEI [DIR/CEO]         8         14,007           27 Apr 2022 - 27 Apr 2022         ANCOMNY         MR LEE CHEUN WEI [DIR/CEO]         5         16,799           27 Apr 2022 - 27 Apr 2022         ANCOMNY         MR LEE CHEUN WEI [SSH]         5         16,799           28 Apr 2022 - 28 Apr 2022         AXIATA         EMPLOYEES PROVIDENT FUND BOARD [SSH]         -472         1,560,43           27 Apr 2022 - 27 Apr 2022         AXIATA         EMPLOYEES PROVIDENT FUND BOARD [SSH]         -602         1,560,93           28 Apr 2022 - 28 Apr 2022         AXREIT         EMPLOYEES PROVIDENT FUND BOARD [SSH]         -300         267,324           28 Apr 2022 - 28 Apr 2022         BAUTO         EMPLOYEES PROVIDENT FUND BOARD [SSH]         -63         211,559           28 Apr 2022 - 28 Apr 2022         BIMB         EMPLOYEES PROVIDENT FUND BOARD [SSH]         -353         286,612           27 Apr 2022 - 27 Apr 2022         BIMB         EMPLOYEES PROVIDENT FUND BOARD [SSH]         -1,203         286,962           28 Apr 2022 - 29 Apr 2022         BURSA         EMPLOYEES PROVIDENT FUND BOARD [SSH]         -1,704         75,454           27 Apr 2022 - 27 Apr 20	20.899 26.407 5.827 5.827 7 17.009 16.355 18.203 13.298 13.315 10.59 9.323 9.302 24 24 6.72 6.71
28 Apr 2022 - 05 May 2022         ANCOMNY         DATO SIEW KA WEI [DIR/CEO]         8         14,007           27 Apr 2022 - 27 Apr 2022         ANCOMNY         MR LEE CHEUN WEI [DIR/CEO]         5         16,799           27 Apr 2022 - 27 Apr 2022         ANCOMNY         MR LEE CHEUN WEI [SSH]         5         16,799           28 Apr 2022 - 28 Apr 2022         AXIATA         EMPLOYEES PROVIDENT FUND BOARD [SSH]         -472         1,560,43           27 Apr 2022 - 27 Apr 2022         AXIATA         EMPLOYEES PROVIDENT FUND BOARD [SSH]         -602         1,560,90           28 Apr 2022 - 28 Apr 2022         AXREIT         EMPLOYEES PROVIDENT FUND BOARD [SSH]         -300         267,324           28 Apr 2022 - 28 Apr 2022         BAUTO         EMPLOYEES PROVIDENT FUND BOARD [SSH]         -63         211,559           28 Apr 2022 - 28 Apr 2022         BIMB         EMPLOYEES PROVIDENT FUND BOARD [SSH]         -353         286,612           27 Apr 2022 - 27 Apr 2022         BIMB         EMPLOYEES PROVIDENT FUND BOARD [SSH]         -1,203         286,965           28 Apr 2022 - 29 Apr 2022         BILMB         EMPLOYEES PROVIDENT FUND BOARD [SSH]         -1,203         286,965           28 Apr 2022 - 29 Apr 2022         BURSA         EMPLOYEES PROVIDENT FUND BOARD [SSH]         174         75,544           27 Apr 2022 -	26.407 5.827 5.827 7 17.004 7 17.009 16.355 18.203 13.298 13.315 10.59 9.323 9.302 24 24 6.72 6.71
27 Apr 2022 - 27 Apr 2022 ANCOMNY MR LEE CHEUN WEI [DIR/CEO] 5 16,799 27 Apr 2022 - 27 Apr 2022 ANCOMNY MR LEE CHEUN WEI [SSH] 5 16,799 28 Apr 2022 - 28 Apr 2022 AXIATA EMPLOYEES PROVIDENT FUND BOARD [SSH] -472 1,560,43 27 Apr 2022 - 27 Apr 2022 AXIATA EMPLOYEES PROVIDENT FUND BOARD [SSH] -602 1,560,90 28 Apr 2022 - 28 Apr 2022 AXREIT EMPLOYEES PROVIDENT FUND BOARD [SSH] -300 267,324 28 Apr 2022 - 28 Apr 2022 BAUTO EMPLOYEES PROVIDENT FUND BOARD [SSH] -63 211,559 28 Apr 2022 - 28 Apr 2022 BIMB EMPLOYEES PROVIDENT FUND BOARD [SSH] -353 286,612 27 Apr 2022 - 27 Apr 2022 BIMB EMPLOYEES PROVIDENT FUND BOARD [SSH] -1,203 286,965 28 Apr 2022 - 29 Apr 2022 BPLANT LEMBAGA TABUNG ANGKATAN TENTERA [SSH] -8,316 237,206 28 Apr 2022 - 29 Apr 2022 BURSA EMPLOYEES PROVIDENT FUND BOARD [SSH] 174 75,454 27 Apr 2022 - 27 Apr 2022 BURSA EMPLOYEES PROVIDENT FUND BOARD [SSH] 174 75,454 27 Apr 2022 - 27 Apr 2022 BURSA EMPLOYEES PROVIDENT FUND BOARD [SSH] 245 75,280 05 May 2022 - 05 May 2022 CAELY DATO WIRA NG CHUN HAU [DIR/CEO] -5,000 61,977 05 May 2022 - 05 May 2022 CIMB KUMPULAN WANG PERSARAAN (DIPERBADANKAN) [SSH] 314 703,651 29 Apr 2022 - 28 Apr 2022 CIMB EMPLOYEES PROVIDENT FUND BOARD [SSH] -594 1,675,16 27 Apr 2022 - 28 Apr 2022 CIMB EMPLOYEES PROVIDENT FUND BOARD [SSH] -594 1,675,16 28 Apr 2022 - 28 Apr 2022 CIMB EMPLOYEES PROVIDENT FUND BOARD [SSH] -594 1,675,16 28 Apr 2022 - 28 Apr 2022 CIMB EMPLOYEES PROVIDENT FUND BOARD [SSH] -594 1,675,16 28 Apr 2022 - 28 Apr 2022 CIMB EMPLOYEES PROVIDENT FUND BOARD [SSH] -594 1,675,16 28 Apr 2022 - 28 Apr 2022 CIMB EMPLOYEES PROVIDENT FUND BOARD [SSH] -594 1,675,16 28 Apr 2022 - 28 Apr 2022 CIMB EMPLOYEES PROVIDENT FUND BOARD [SSH] -594 1,675,16 28 Apr 2022 - 28 Apr 2022 CIMB EMPLOYEES PROVIDENT FUND BOARD [SSH] -594 1,675,16 28 Apr 2022 - 28 Apr 2022 CIMB EMPLOYEES PROVIDENT FUND BOARD [SSH] -594 1,675,16 28 Apr 2022 - 28 Apr 2022 CIMB EMPLOYEES PROVIDENT FUND BOARD [SSH] -594 702,098 28 Apr 2022 - 26 Apr 2022 CIMB EMPLOYEES PROVIDENT FUND BOARD [SSH] -594 702,098	5.827 5.827 7 17.004 7 17.009 16.355 18.203 13.298 13.315 10.59 9.323 9.302 24 24 6.72 6.71
27 Apr 2022 - 27 Apr 2022         ANCOMNY         MR LEE CHEUN WEI [SSH]         5         16,799           28 Apr 2022 - 28 Apr 2022         AXIATA         EMPLOYEES PROVIDENT FUND BOARD [SSH]         -472         1,560,43           27 Apr 2022 - 27 Apr 2022         AXIATA         EMPLOYEES PROVIDENT FUND BOARD [SSH]         -602         1,560,93           28 Apr 2022 - 28 Apr 2022         AXREIT         EMPLOYEES PROVIDENT FUND BOARD [SSH]         -300         267,324           28 Apr 2022 - 28 Apr 2022         BAUTO         EMPLOYEES PROVIDENT FUND BOARD [SSH]         -63         211,559           28 Apr 2022 - 28 Apr 2022         BIMB         EMPLOYEES PROVIDENT FUND BOARD [SSH]         -353         286,612           27 Apr 2022 - 27 Apr 2022         BIMB         EMPLOYEES PROVIDENT FUND BOARD [SSH]         -1,203         286,965           28 Apr 2022 - 29 Apr 2022         BURSA         EMPLOYEES PROVIDENT FUND BOARD [SSH]         -1,203         286,965           28 Apr 2022 - 28 Apr 2022         BURSA         EMPLOYEES PROVIDENT FUND BOARD [SSH]         174         75,454           27 Apr 2022 - 27 Apr 2022         BURSA         EMPLOYEES PROVIDENT FUND BOARD [SSH]         174         75,280           05 May 2022 - 05 May 2022         CAELY         DATO' WIRA NG CHUN HAU [DIR/CEO]         -5,000         61,977	5.827 5 17.004 7 17.009 16.355 18.203 13.298 13.315 10.59 9.323 9.302 24 24 6.72 6.71 2 15.99
28 Apr 2022 - 28 Apr 2022       AXIATA       EMPLOYEES PROVIDENT FUND BOARD [SSH]       -472       1,560,43         27 Apr 2022 - 27 Apr 2022       AXIATA       EMPLOYEES PROVIDENT FUND BOARD [SSH]       -602       1,560,93         28 Apr 2022 - 28 Apr 2022       AXREIT       EMPLOYEES PROVIDENT FUND BOARD [SSH]       -300       267,324         28 Apr 2022 - 28 Apr 2022       BAUTO       EMPLOYEES PROVIDENT FUND BOARD [SSH]       -63       211,559         28 Apr 2022 - 28 Apr 2022       BIMB       EMPLOYEES PROVIDENT FUND BOARD [SSH]       -353       286,612         27 Apr 2022 - 27 Apr 2022       BIMB       EMPLOYEES PROVIDENT FUND BOARD [SSH]       -1,203       286,965         28 Apr 2022 - 29 Apr 2022       BPLANT       LEMBAGA TABUNG ANGKATAN TENTERA [SSH]       -8,316       237,206         28 Apr 2022 - 28 Apr 2022       BURSA       EMPLOYEES PROVIDENT FUND BOARD [SSH]       174       75,454         27 Apr 2022 - 27 Apr 2022       BURSA       EMPLOYEES PROVIDENT FUND BOARD [SSH]       245       75,280         05 May 2022 - 05 May 2022       CAELY       DATO' WIRA NG CHUN HAU [DIR/CEO]       -5,000       61,977         05 May 2022 - 05 May 2022       CAELY       DATO' WIRA NG CHUN HAU [SSH]       -5,000       61,977         05 May 2022 - 05 May 2022       CIMB       KUMPULAN WANG PERSARANN	5 17.004 7 17.009 16.355 18.203 13.298 13.315 10.59 9.323 9.302 24 24 6.72 6.71
27 Apr 2022 - 27 Apr 2022         AXIATA         EMPLOYEES PROVIDENT FUND BOARD [SSH]         -602         1,560,90           28 Apr 2022 - 28 Apr 2022         AXREIT         EMPLOYEES PROVIDENT FUND BOARD [SSH]         -300         267,324           28 Apr 2022 - 28 Apr 2022         BAUTO         EMPLOYEES PROVIDENT FUND BOARD [SSH]         -63         211,559           28 Apr 2022 - 28 Apr 2022         BIMB         EMPLOYEES PROVIDENT FUND BOARD [SSH]         -353         286,612           27 Apr 2022 - 27 Apr 2022         BIMB         EMPLOYEES PROVIDENT FUND BOARD [SSH]         -1,203         286,965           28 Apr 2022 - 29 Apr 2022         BPLANT         LEMBAGA TABUNG ANGKATAN TENTERA [SSH]         -8,316         237,206           28 Apr 2022 - 28 Apr 2022         BURSA         EMPLOYEES PROVIDENT FUND BOARD [SSH]         174         75,454           27 Apr 2022 - 27 Apr 2022         BURSA         EMPLOYEES PROVIDENT FUND BOARD [SSH]         245         75,280           05 May 2022 - 05 May 2022         CAELY         DATO' WIRA NG CHUN HAU [DIR/CEO]         -5,000         61,977           05 May 2022 - 05 May 2022         CAELY         DATO' WIRA NG CHUN HAU [SSH]         -5,000         61,977           05 May 2022 - 05 May 2022         CIMB         KUMPULAN WANG PERSARANA (DIPERBADANKAN) [SSH]         734         703,651	7 17.009 16.355 18.203 13.298 13.315 10.59 9.323 9.302 24 24 6.72 6.71
28 Apr 2022 - 28 Apr 2022         AXREIT         EMPLOYEES PROVIDENT FUND BOARD [SSH]         -300         267,324           28 Apr 2022 - 28 Apr 2022         BAUTO         EMPLOYEES PROVIDENT FUND BOARD [SSH]         -63         211,559           28 Apr 2022 - 28 Apr 2022         BIMB         EMPLOYEES PROVIDENT FUND BOARD [SSH]         -353         286,612           27 Apr 2022 - 27 Apr 2022         BIMB         EMPLOYEES PROVIDENT FUND BOARD [SSH]         -1,203         286,965           28 Apr 2022 - 29 Apr 2022         BPLANT         LEMBAGA TABUNG ANGKATAN TENTERA [SSH]         -8,316         237,206           28 Apr 2022 - 28 Apr 2022         BURSA         EMPLOYEES PROVIDENT FUND BOARD [SSH]         174         75,454           27 Apr 2022 - 27 Apr 2022         BURSA         EMPLOYEES PROVIDENT FUND BOARD [SSH]         245         75,280           05 May 2022 - 05 May 2022         CAELY         DATO' WIRA NG CHUN HAU [DIR/CEO]         -5,000         61,977           05 May 2022 - 05 May 2022         CIMB         KUMPULAN WANG PERSARAN (DIPERBADANKAN) [SSH]         734         703,651           29 Apr 2022 - 29 Apr 2022         CIMB         KUMPULAN WANG PERSARAN (DIPERBADANKAN) [SSH]         819         702,915           27 Apr 2022 - 27 Apr 2022         CIMB         EMPLOYEES PROVIDENT FUND BOARD [SSH]         1,675,16	16.355 18.203 13.298 13.315 10.59 9.323 9.302 24 24 6.72 6.71
28 Apr 2022 - 28 Apr 2022         BAUTO         EMPLOYEES PROVIDENT FUND BOARD [SSH]         -63         211,559           28 Apr 2022 - 28 Apr 2022         BIMB         EMPLOYEES PROVIDENT FUND BOARD [SSH]         -353         286,612           27 Apr 2022 - 27 Apr 2022         BIMB         EMPLOYEES PROVIDENT FUND BOARD [SSH]         -1,203         286,965           28 Apr 2022 - 29 Apr 2022         BPLANT         LEMBAGA TABUNG ANGKATAN TENTERA [SSH]         -8,316         237,206           28 Apr 2022 - 28 Apr 2022         BURSA         EMPLOYEES PROVIDENT FUND BOARD [SSH]         174         75,454           27 Apr 2022 - 27 Apr 2022         BURSA         EMPLOYEES PROVIDENT FUND BOARD [SSH]         245         75,280           05 May 2022 - 05 May 2022         CAELY         DATO' WIRA NG CHUN HAU [DIR/CEO]         -5,000         61,977           05 May 2022 - 05 May 2022         CAELY         DATO' WIRA NG CHUN HAU [SSH]         -5,000         61,977           05 May 2022 - 05 May 2022         CIMB         KUMPULAN WANG PERSARAN (DIPERBADANKAN) [SSH]         734         703,651           29 Apr 2022 - 29 Apr 2022         CIMB         KUMPULAN WANG PERSARAN (DIPERBADANKAN) [SSH]         819         702,917           28 Apr 2022 - 27 Apr 2022         CIMB         EMPLOYEES PROVIDENT FUND BOARD [SSH]         1,675,16 <t< td=""><td>18.203 13.298 13.315 10.59 9.323 9.302 24 24 6.72 6.71 2 15.99</td></t<>	18.203 13.298 13.315 10.59 9.323 9.302 24 24 6.72 6.71 2 15.99
28 Apr 2022 - 28 Apr 2022         BAUTO         EMPLOYEES PROVIDENT FUND BOARD [SSH]         -63         211,559           28 Apr 2022 - 28 Apr 2022         BIMB         EMPLOYEES PROVIDENT FUND BOARD [SSH]         -353         286,612           27 Apr 2022 - 27 Apr 2022         BIMB         EMPLOYEES PROVIDENT FUND BOARD [SSH]         -1,203         286,965           28 Apr 2022 - 29 Apr 2022         BPLANT         LEMBAGA TABUNG ANGKATAN TENTERA [SSH]         -8,316         237,206           28 Apr 2022 - 28 Apr 2022         BURSA         EMPLOYEES PROVIDENT FUND BOARD [SSH]         174         75,454           27 Apr 2022 - 27 Apr 2022         BURSA         EMPLOYEES PROVIDENT FUND BOARD [SSH]         245         75,280           05 May 2022 - 05 May 2022         CAELY         DATO' WIRA NG CHUN HAU [DIR/CEO]         -5,000         61,977           05 May 2022 - 05 May 2022         CAELY         DATO' WIRA NG CHUN HAU [SSH]         -5,000         61,977           05 May 2022 - 05 May 2022         CIMB         KUMPULAN WANG PERSARAN (DIPERBADANKAN) [SSH]         734         703,651           29 Apr 2022 - 29 Apr 2022         CIMB         KUMPULAN WANG PERSARAN (DIPERBADANKAN) [SSH]         819         702,917           28 Apr 2022 - 27 Apr 2022         CIMB         EMPLOYEES PROVIDENT FUND BOARD [SSH]         1,675,16 <t< td=""><td>13.298 13.315 10.59 9.323 9.302 24 24 6.72 6.71 2 15.99</td></t<>	13.298 13.315 10.59 9.323 9.302 24 24 6.72 6.71 2 15.99
27 Apr 2022 - 27 Apr 2022         BIMB         EMPLOYEES PROVIDENT FUND BOARD [SSH]         -1,203         286,965           28 Apr 2022 - 29 Apr 2022         BPLANT         LEMBAGA TABUNG ANGKATAN TENTERA [SSH]         -8,316         237,206           28 Apr 2022 - 28 Apr 2022         BURSA         EMPLOYEES PROVIDENT FUND BOARD [SSH]         174         75,454           27 Apr 2022 - 27 Apr 2022         BURSA         EMPLOYEES PROVIDENT FUND BOARD [SSH]         245         75,280           05 May 2022 - 05 May 2022         CAELY         DATO' WIRA NG CHUN HAU [DIR/CEO]         -5,000         61,977           05 May 2022 - 05 May 2022         CAELY         DATO' WIRA NG CHUN HAU [SSH]         -5,000         61,977           05 May 2022 - 05 May 2022         CIMB         KUMPULAN WANG PERSARAAN (DIPERBADANKAN) [SSH]         734         703,651           29 Apr 2022 - 29 Apr 2022         CIMB         KUMPULAN WANG PERSARAAN (DIPERBADANKAN) [SSH]         819         702,917           28 Apr 2022 - 28 Apr 2022         CIMB         EMPLOYEES PROVIDENT FUND BOARD [SSH]         -594         1,675,16           27 Apr 2022 - 27 Apr 2022         CIMB         EMPLOYEES PROVIDENT FUND BOARD [SSH]         1,218         1,675,36           28 Apr 2022 - 28 Apr 2022         CIMB         KUMPULAN WANG PERSARAN (DIPERBADANKAN) [SSH]         274         702,098 </td <td>13.315 10.59 9.323 9.302 24 24 6.72 6.71 2 15.99</td>	13.315 10.59 9.323 9.302 24 24 6.72 6.71 2 15.99
27 Apr 2022 - 27 Apr 2022         BIMB         EMPLOYEES PROVIDENT FUND BOARD [SSH]         -1,203         286,965           28 Apr 2022 - 29 Apr 2022         BPLANT         LEMBAGA TABUNG ANGKATAN TENTERA [SSH]         -8,316         237,206           28 Apr 2022 - 28 Apr 2022         BURSA         EMPLOYEES PROVIDENT FUND BOARD [SSH]         174         75,454           27 Apr 2022 - 27 Apr 2022         BURSA         EMPLOYEES PROVIDENT FUND BOARD [SSH]         245         75,280           05 May 2022 - 05 May 2022         CAELY         DATO' WIRA NG CHUN HAU [DIR/CEO]         -5,000         61,977           05 May 2022 - 05 May 2022         CAELY         DATO' WIRA NG CHUN HAU [SSH]         -5,000         61,977           05 May 2022 - 05 May 2022         CIMB         KUMPULAN WANG PERSARAN (DIPERBADANKAN) [SSH]         734         703,651           29 Apr 2022 - 29 Apr 2022         CIMB         KUMPULAN WANG PERSARAN (DIPERBADANKAN) [SSH]         819         702,917           28 Apr 2022 - 28 Apr 2022         CIMB         EMPLOYEES PROVIDENT FUND BOARD [SSH]         -594         1,675,16           27 Apr 2022 - 27 Apr 2022         CIMB         EMPLOYEES PROVIDENT FUND BOARD [SSH]         1,218         1,675,32           28 Apr 2022 - 28 Apr 2022         CIMB         KUMPULAN WANG PERSARAN (DIPERBADANKAN) [SSH]         274         702,098 <td>10.59 9.323 9.302 24 24 6.72 6.71 2 15.99</td>	10.59 9.323 9.302 24 24 6.72 6.71 2 15.99
28 Apr 2022 - 29 Apr 2022         BPLANT         LEMBAGA TABUNG ANGKATAN TENTERA [SSH]         -8,316         237,206           28 Apr 2022 - 28 Apr 2022         BURSA         EMPLOYEES PROVIDENT FUND BOARD [SSH]         174         75,454           27 Apr 2022 - 27 Apr 2022         BURSA         EMPLOYEES PROVIDENT FUND BOARD [SSH]         245         75,280           05 May 2022 - 05 May 2022         CAELY         DATO' WIRA NG CHUN HAU [DIR/CEO]         -5,000         61,977           05 May 2022 - 05 May 2022         CAELY         DATO' WIRA NG CHUN HAU [SSH]         -5,000         61,977           05 May 2022 - 05 May 2022         CIMB         KUMPULAN WANG PERSARAN (DIPERBADANKAN) [SSH]         734         703,651           29 Apr 2022 - 29 Apr 2022         CIMB         KUMPULAN WANG PERSARAN (DIPERBADANKAN) [SSH]         819         702,917           28 Apr 2022 - 28 Apr 2022         CIMB         EMPLOYEES PROVIDENT FUND BOARD [SSH]         -594         1,675,16           27 Apr 2022 - 27 Apr 2022         CIMB         EMPLOYEES PROVIDENT FUND BOARD [SSH]         1,218         1,675,32           28 Apr 2022 - 28 Apr 2022         CIMB         KUMPULAN WANG PERSARAN (DIPERBADANKAN) [SSH]         274         702,098           26 Apr 2022 - 26 Apr 2022         CIMB         EMPLOYEES PROVIDENT FUND BOARD [SSH]         44,515         1,674,12 <td>10.59 9.323 9.302 24 24 6.72 6.71 2 15.99</td>	10.59 9.323 9.302 24 24 6.72 6.71 2 15.99
28 Apr 2022 - 28 Apr 2022         BURSA         EMPLOYEES PROVIDENT FUND BOARD [SSH]         174         75,454           27 Apr 2022 - 27 Apr 2022         BURSA         EMPLOYEES PROVIDENT FUND BOARD [SSH]         245         75,280           05 May 2022 - 05 May 2022         CAELY         DATO' WIRA NG CHUN HAU [DIR/CEO]         -5,000         61,977           05 May 2022 - 05 May 2022         CAELY         DATO' WIRA NG CHUN HAU [SSH]         -5,000         61,977           05 May 2022 - 05 May 2022         CIMB         KUMPULAN WANG PERSARAN (DIPERBADANKAN) [SSH]         734         703,651           29 Apr 2022 - 29 Apr 2022         CIMB         KUMPULAN WANG PERSARAN (DIPERBADANKAN) [SSH]         819         702,917           28 Apr 2022 - 28 Apr 2022         CIMB         EMPLOYEES PROVIDENT FUND BOARD [SSH]         -594         1,675,16           27 Apr 2022 - 27 Apr 2022         CIMB         EMPLOYEES PROVIDENT FUND BOARD [SSH]         1,218         1,675,32           28 Apr 2022 - 28 Apr 2022         CIMB         KUMPULAN WANG PERSARAN (DIPERBADANKAN) [SSH]         274         702,098           26 Apr 2022 - 26 Apr 2022         CIMB         EMPLOYEES PROVIDENT FUND BOARD [SSH]         44,515         1,674,712           25 Apr 2022 - 25 Apr 2022         CIMB         EMPLOYEES PROVIDENT FUND BOARD [SSH]         44,515         1,674,712 <td>9.323 9.302 24 24 6.72 6.71 2 15.99</td>	9.323 9.302 24 24 6.72 6.71 2 15.99
27 Apr 2022 - 27 Apr 2022         BURSA         EMPLOYEES PROVIDENT FUND BOARD [SSH]         245         75,280           05 May 2022 - 05 May 2022         CAELY         DATO' WIRA NG CHUN HAU [DIR/CEO]         -5,000         61,977           05 May 2022 - 05 May 2022         CAELY         DATO' WIRA NG CHUN HAU [SSH]         -5,000         61,977           05 May 2022 - 05 May 2022         CIMB         KUMPULAN WANG PERSARAN (DIPERBADANKAN) [SSH]         734         703,651           29 Apr 2022 - 29 Apr 2022         CIMB         KUMPULAN WANG PERSARAN (DIPERBADANKAN) [SSH]         819         702,917           28 Apr 2022 - 28 Apr 2022         CIMB         EMPLOYEES PROVIDENT FUND BOARD [SSH]         -594         1,675,16           27 Apr 2022 - 27 Apr 2022         CIMB         EMPLOYEES PROVIDENT FUND BOARD [SSH]         1,218         1,675,32           28 Apr 2022 - 28 Apr 2022         CIMB         KUMPULAN WANG PERSARAN (DIPERBADANKAN) [SSH]         274         702,098           26 Apr 2022 - 26 Apr 2022         CIMB         EMPLOYEES PROVIDENT FUND BOARD [SSH]         44,515         1,674,12           25 Apr 2022 - 25 Apr 2022         CIMB         EMPLOYEES PROVIDENT FUND BOARD [SSH]         2,719         1,629,61	9.302 24 24 6.72 6.71 2 15.99
05 May 2022 - 05 May 2022         CAELY         DATO' WIRA NG CHUN HAU [DIR/CEO]         -5,000         61,977           05 May 2022 - 05 May 2022         CAELY         DATO' WIRA NG CHUN HAU [SSH]         -5,000         61,977           05 May 2022 - 05 May 2022         CIMB         KUMPULAN WANG PERSARAN (DIPERBADANKAN) [SSH]         734         703,651           29 Apr 2022 - 29 Apr 2022         CIMB         KUMPULAN WANG PERSARAN (DIPERBADANKAN) [SSH]         819         702,917           28 Apr 2022 - 28 Apr 2022         CIMB         EMPLOYEES PROVIDENT FUND BOARD [SSH]         -594         1,675,14           27 Apr 2022 - 27 Apr 2022         CIMB         EMPLOYEES PROVIDENT FUND BOARD [SSH]         1,218         1,675,34           28 Apr 2022 - 28 Apr 2022         CIMB         KUMPULAN WANG PERSARAN (DIPERBADANKAN) [SSH]         274         702,098           26 Apr 2022 - 26 Apr 2022         CIMB         EMPLOYEES PROVIDENT FUND BOARD [SSH]         44,515         1,674,12           25 Apr 2022 - 25 Apr 2022         CIMB         EMPLOYEES PROVIDENT FUND BOARD [SSH]         2,719         1,629,61	24 24 6.72 6.71 2 15.99
05 May 2022 - 05 May 2022         CAELY         DATO' WIRA NG CHUN HAU [SSH]         -5,000         61,977           05 May 2022 - 05 May 2022         CIMB         KUMPULAN WANG PERSARAN (DIPERBADANKAN) [SSH]         734         703,651           29 Apr 2022 - 29 Apr 2022         CIMB         KUMPULAN WANG PERSARAN (DIPERBADANKAN) [SSH]         819         702,917           28 Apr 2022 - 28 Apr 2022         CIMB         EMPLOYEES PROVIDENT FUND BOARD [SSH]         -594         1,675,16           27 Apr 2022 - 27 Apr 2022         CIMB         EMPLOYEES PROVIDENT FUND BOARD [SSH]         1,218         1,675,34           28 Apr 2022 - 28 Apr 2022         CIMB         KUMPULAN WANG PERSARAN (DIPERBADANKAN) [SSH]         274         702,098           26 Apr 2022 - 26 Apr 2022         CIMB         EMPLOYEES PROVIDENT FUND BOARD [SSH]         44,515         1,674,12           25 Apr 2022 - 25 Apr 2022         CIMB         EMPLOYEES PROVIDENT FUND BOARD [SSH]         2,719         1,629,61	24 6.72 6.71 2 15.99
05 May 2022 - 05 May 2022         CIMB         KUMPULAN WANG PERSARAAN (DIPERBADANKAN) [SSH]         734         703,651           29 Apr 2022 - 29 Apr 2022         CIMB         KUMPULAN WANG PERSARAAN (DIPERBADANKAN) [SSH]         819         702,917           28 Apr 2022 - 28 Apr 2022         CIMB         EMPLOYEES PROVIDENT FUND BOARD [SSH]         -594         1,675,14           27 Apr 2022 - 27 Apr 2022         CIMB         EMPLOYEES PROVIDENT FUND BOARD [SSH]         1,218         1,675,34           28 Apr 2022 - 28 Apr 2022         CIMB         KUMPULAN WANG PERSARAAN (DIPERBADANKAN) [SSH]         274         702,098           26 Apr 2022 - 26 Apr 2022         CIMB         EMPLOYEES PROVIDENT FUND BOARD [SSH]         44,515         1,674,12           25 Apr 2022 - 25 Apr 2022         CIMB         EMPLOYEES PROVIDENT FUND BOARD [SSH]         2,719         1,629,61	6.72 6.71 2 15.99
29 Apr 2022 - 29 Apr 2022         CIMB         KUMPULAN WANG PERSARAAN (DIPERBADANKAN) [SSH]         819         702,917           28 Apr 2022 - 28 Apr 2022         CIMB         EMPLOYEES PROVIDENT FUND BOARD [SSH]         -594         1,675,16           27 Apr 2022 - 27 Apr 2022         CIMB         EMPLOYEES PROVIDENT FUND BOARD [SSH]         1,218         1,675,34           28 Apr 2022 - 28 Apr 2022         CIMB         KUMPULAN WANG PERSARAAN (DIPERBADANKAN) [SSH]         274         702,098           26 Apr 2022 - 26 Apr 2022         CIMB         EMPLOYEES PROVIDENT FUND BOARD [SSH]         44,515         1,674,12           25 Apr 2022 - 25 Apr 2022         CIMB         EMPLOYEES PROVIDENT FUND BOARD [SSH]         2,719         1,629,61	6.71
28 Apr 2022 - 28 Apr 2022       CIMB       EMPLOYEES PROVIDENT FUND BOARD [SSH]       -594       1,675,16         27 Apr 2022 - 27 Apr 2022       CIMB       EMPLOYEES PROVIDENT FUND BOARD [SSH]       1,218       1,675,34         28 Apr 2022 - 28 Apr 2022       CIMB       KUMPULAN WANG PERSARAAN (DIPERBADANKAN) [SSH]       274       702,098         26 Apr 2022 - 26 Apr 2022       CIMB       EMPLOYEES PROVIDENT FUND BOARD [SSH]       44,515       1,674,12         25 Apr 2022 - 25 Apr 2022       CIMB       EMPLOYEES PROVIDENT FUND BOARD [SSH]       2,719       1,629,61	2 15.99
27 Apr 2022 - 27 Apr 2022     CIMB     EMPLOYEES PROVIDENT FUND BOARD [SSH]     1,218     1,675,34       28 Apr 2022 - 28 Apr 2022     CIMB     KUMPULAN WANG PERSARAAN (DIPERBADANKAN) [SSH]     274     702,098       26 Apr 2022 - 26 Apr 2022     CIMB     EMPLOYEES PROVIDENT FUND BOARD [SSH]     44,515     1,674,12       25 Apr 2022 - 25 Apr 2022     CIMB     EMPLOYEES PROVIDENT FUND BOARD [SSH]     2,719     1,629,61	
28 Apr 2022 - 28 Apr 2022     CIMB     KUMPULAN WANG PERSARAAN (DIPERBADANKAN) [SSH]     274     702,098       26 Apr 2022 - 26 Apr 2022     CIMB     EMPLOYEES PROVIDENT FUND BOARD [SSH]     44,515     1,674,12       25 Apr 2022 - 25 Apr 2022     CIMB     EMPLOYEES PROVIDENT FUND BOARD [SSH]     2,719     1,629,61	15.99
26 Apr 2022 - 26 Apr 2022         CIMB         EMPLOYEES PROVIDENT FUND BOARD [SSH]         44,515         1,674,12           25 Apr 2022 - 25 Apr 2022         CIMB         EMPLOYEES PROVIDENT FUND BOARD [SSH]         2,719         1,629,61	6.74
25 Apr 2022 - 25 Apr 2022 CIMB EMPLOYEES PROVIDENT FUND BOARD [SSH] 2,719 1,629,61	6.71
05 May 2022 - 05 May 2022	
	33.294
05 May 2022 - 05 May 2022	24.154
28 Apr 2022 - 28 Apr 2022	6.256
28 Apr 2022 - 28 Apr 2022 DAYANG URUSHARTA JAMAAH SDN. BHD. [SSH] 319 95,148	8.22
28 Apr 2022 - 28 Apr 2022 DIALOG EMPLOYEES PROVIDENT FUND BOARD [SSH] 445 781,687	13.85
27 Apr 2022 - 27 Apr 2022         DIALOG         EMPLOYEES PROVIDENT FUND BOARD [SSH]         242         781,241	13.85
28 Apr 2022 - 28 Apr 2022 DIGI EMPLOYEE PROVIDENT FUND BOARD [SSH] -500 1,171,78	
27 Apr 2022 - 27 Apr 2022         DIGI         EMPLOYEE PROVIDENT FUND BOARD [SSH]         -500         1,172,28	1 15.078
05 May 2022 - 05 May 2022 DOLMITE MR LEW CHOONG KEONG [DIR/CEO] 122 375	0.063
29 Apr 2022 - 29 Apr 2022         DOLMITE         MR LEW CHOONG KEONG [DIR/CEO]         2         253	0.042
28 Apr 2022 - 28 Apr 2022         DPHARMA         PERMODALAN NASIONAL BERHAD [SSH]         228         406,275	43.14
28 Apr 2022 - 28 Apr 2022         DPHARMA         YAYASAN PELABURAN BUMIPUTRA [SSH]         228         406,275	43.14
28 Apr 2022 - 28 Apr 2022         DRBHCOM         EMPLOYEES PROVIDENT FUND BOARD [SSH]         300         210,004	10.863
05 May 2022 - 05 May 2022         ENGTEX         DATIN YAP SENG KUAN [DIR/CEO]         300         119,645	27.491
05 May 2022 - 05 May 2022 ENGTEX DATO' NG HOOK [SSH] 300 119,645	27.491
05 May 2022 - 05 May 2022 ENGTEX DATIN YAP SENG KUAN [SSH] 300 119,645	27.491
05 May 2022 - 05 May 2022 ENGTEX DATO' NG HOOK [DIR/CEO] 300 119,645	27.491
27 Apr 2022 - 27 Apr 2022         FFB         EMPLOYEES PROVIDENT FUND BOARD [SSH]         497         100,659	5.418
06 May 2022 - 06 May 2022         FPGROUP         DATO' ONG CHOON HENG [SSH]         275         186,336	34.487
06 May 2022 - 06 May 2022         FPGROUP         DATO' ONG CHOON HENG [DIR/CEO]         275         186,336	34.487
29 Apr 2022 - 29 Apr 2022         GAMUDA         KUMPULAN WANG PERSARAAN (DIPERBADANKAN) [KWAP]         90         205,068           [SSH]	8.03
29 Apr 2022 - 05 May 2022 GCAP MR LEE POH HIN [SSH] 1,134 30,490	9.507
29 Apr 2022 - 29 Apr 2022 GCAP MR LEE YEE LONG [SSH] 134 29,727	9.269
29 Apr 2022 - 29 Apr 2022 GENETEC MR CHEN KHAI VOON [SSH] -37,368 131,689	19.311
28 Apr 2022 - 28 Apr 2022 GENP EMPLOYEES PROVIDENT FUND BOARD [SSH] 26 111,993	12.483
27 Apr 2022 - 27 Apr 2022         GENP         EMPLOYEES PROVIDENT FUND BOARD [SSH]         13         111,967	12.48
29 Apr 2022 - 29 Apr 2022 GPACKET MR TEH CHEE HOE [SSH] 200,000 200,000	12.54
05 May 2022 - 06 May 2022 GTRONIC MR NG KWENG CHONG [DIR/CEO] 8 39,390	5.88
27 Apr 2022 - 27 Apr 2022 HARTA EMPLOYEES PROVIDENT FUND BOARD [SSH] -212 278,397	8.122
29 Apr 2022 - 29 Apr 2022 HEXTAR DATO ONG CHOO MENG [SSH] -2,889 877,355	67.405
	67.405
27 API 2022 27 API 2022   HEATAN   DATO UNO CHOO WEING [DIR/CEO]   "Z.089   8//.355	
29 Apr 2022 - 29 Apr 2022         HEXTAR         DATO' ONG CHOO MENG [DIR/CEO]         -2,889         877,355           29 Apr 2022 - 29 Apr 2022         HEXTAR         HEXTAR HOLDINGS SDN. BHD. [SSH]         -2,889         762,301	58.566
	58.566 58.566

Notice Period is 1 May 20	22 - 7 May	2022			
Effective Change Date	Stock Name	Buyer/ Seller Name [Classification]	Bought / (Sold) ['000]	No. of Shares After Trade ['000]	
			Total	Total	% Held
28 Apr 2022 - 28 Apr 2022	HLBANK	EMPLOYEES PROVIDENT FUND BOARD [SSH]	-334	207,240	9.932
27 Apr 2022 - 27 Apr 2022	HLBANK	EMPLOYEES PROVIDENT FUND BOARD [SSH]	96	207,574	9.948
28 Apr 2022 - 29 Apr 2022	HSL	DATO YU CHEE HOE [SSH]	193	496,968	90.437
28 Apr 2022 - 29 Apr 2022	HSL	DATO YU CHEE HOE [DIR/CEO]	193	496,968	90.437
28 Apr 2022 - 29 Apr 2022	HSL	MADAM TANG SING NGIIK [SSH]	193	475,129	86.463
28 Apr 2022 - 29 Apr 2022	HSL	HOCK SENG LEE ENTERPRISE SDN BHD [SSH]	193	467,497	85.074
29 Apr 2022 - 29 Apr 2022	HSPLANT	HAP SENG CONSOLIDATED BERHAD [SSH]	-830	566,538	70.845
27 Apr 2022 - 28 Apr 2022	HSPLANT	TAN SRI DATUK SERI PANGLIMA LAU CHO KUN @ LAU YU CHAK [SSH]	-2,553	567,368	70.949
27 Apr 2022 - 28 Apr 2022	HSPLANT	GEK POH (HOLDINGS) SDN BHD [SSH]	-2,553	567,368	70.949
28 Apr 2022 - 28 Apr 2022	IGBCR	TAN CHIN NAM SDN BHD ("TCNSB") [SSH]	6,389	1,632,599	70.336
28 Apr 2022 - 28 Apr 2022	IGBCR	DATO' SERI ROBERT TAN CHUNG MENG [DIR/CEO]	6,389	1,488,896	64.145
28 Apr 2022 - 28 Apr 2022	IGBCR	DATO' SERI ROBERT TAN CHUNG MENG [SSH]	6,389	1,488,896	64.145
28 Apr 2022 - 28 Apr 2022	IGBCR	MISS PAULINE TAN SUAT MING [SSH]	6,389	1,487,793	64.097
28 Apr 2022 - 28 Apr 2022	IGBCR	TAN KIM YEOW SDN BHD [SSH]	6,389	1,483,566	63.915
28 Apr 2022 - 28 Apr 2022	IGBCR	WAH SEONG (MALAYA) TRADING CO. SDN BHD [SSH]	6,389	1,415,830	60.997
28 Apr 2022 - 28 Apr 2022	IGBCR	IGB BERHAD [SSH]	6,389	1,213,751	52.291
05 May 2022 - 05 May 2022	IGBREIT	DATO SERI ROBERT TAN CHUNG MENG [SSH]	3,989	1,944,954	54.337
05 May 2022 - 05 May 2022	IGBREIT	DATO SERI ROBERT TAN CHUNG MENG [DIR/CEO]	3,989	1,944,954	54.337
05 May 2022 - 05 May 2022	IGBREIT	MR TONY TAN CHOON KEAT [SSH]	3,989	1,929,681	53.91
05 May 2022 - 05 May 2022	IGBREIT	TAN KIM YEOW SENDIRIAN BERHAD [SSH]	3,989	1,928,681	53.882
05 May 2022 - 05 May 2022	IGBREIT	IGB BERHAD [SSH]	3,989	1,913,591	53.461
05 May 2022 - 05 May 2022	IGBREIT	IGB REIT MANAGEMENT SDN BHD [SSH]	3,989	179,428	5.013
28 Apr 2022 - 28 Apr 2022	IGBREIT	EMPLOYEES PROVIDENT FUND BOARD ("EPF BOARD") [SSH]	800	408,500	11.412
28 Apr 2022 - 28 Apr 2022	IHH	EMPLOYEES PROVIDENT FUND BOARD [SSH]	-114	854,392	9.706
27 Apr 2022 - 27 Apr 2022	IHH	EMPLOYEES PROVIDENT FUND BOARD [SSH]	-12	854,506	9.707
28 Apr 2022 - 05 May 2022	IMPIANA	DATO' SERI ISMAIL @ FAROUK BIN ABDULLAH [SSH]	-1,500	645,871	44.718
28 Apr 2022 - 05 May 2022	IMPIANA	DATO' SERI ISMAIL @ FAROUK BIN ABDULLAH [DIR/CEO]	-1,500	645,871	44.718
28 Apr 2022 - 05 May 2022	IMPIANA	IMPIANA SDN BHD [SSH]	-1,500	352,127	24.38
05 May 2022 - 05 May 2022	INARI	KUMPULAN WANG PERSARAAN (DIPERBADANKAN) [SSH]	1,000	336,549	9.08
05 May 2022 - 05 May 2022	INARI	MR LAU KEAN CHEONG [DIR/CEO]	200	39,314	1.061
27 Apr 2022 - 27 Apr 2022	INARI	EMPLOYEES PROVIDENT FUND BOARD [SSH]	-400	288,645	7.787
28 Apr 2022 - 28 Apr 2022	IOICORP	EMPLOYEES PROVIDENT FUND BOARD [SSH]	-2,003	692,486	11.146
27 Apr 2022 - 27 Apr 2022	IOICORP	EMPLOYEES PROVIDENT FUND BOARD [SSH]	-764	694,489	11.178
27 Apr 2022 - 27 Apr 2022	JERASIA	MR YEE JIA CHENG [SSH]	500	5,698	6.944
29 Apr 2022 - 29 Apr 2022	JHM	MR KHOR CHENG KWANG [DIR/CEO]	39	39	0.007
28 Apr 2022 - 28 Apr 2022	KLK	EMPLOYEES PROVIDENT FUND BOARD [SSH]	-53	107,214	9.944
27 Apr 2022 - 27 Apr 2022	KLK	EMPLOYEES PROVIDENT FUND BOARD [SSH]	-139	107,267	9.949
28 Apr 2022 - 28 Apr 2022	KOSSAN	EMPLOYEES PROVIDENT FUND BOARD [SSH]	1,027	223,299	8.751
27 Apr 2022 - 27 Apr 2022	KOSSAN	EMPLOYEES PROVIDENT FUND BOARD [SSH]	-797	222,272	8.711
05 May 2022 - 05 May 2022	KSSC	MR YAP CHEE KHENG [SSH]	22	8,768	7.611
05 May 2022 - 05 May 2022	KSSC	MR YAP CHEE KHENG [DIR/CEO]	22	8,768	7.611
29 Apr 2022 - 29 Apr 2022	KSSC	KOH SENG LEE [DIR/CEO]	595	22,454	19.491
29 Apr 2022 - 29 Apr 2022	KSSC	MR KOH SENG LEE [SSH]	595	22,454	19.491
28 Apr 2022 - 28 Apr 2022	MALAKOF	EMPLOYEES PROVIDENT FUND BOARD [SSH]	-484	524,058	10.723
27 Apr 2022 - 27 Apr 2022	MALAKOF	EMPLOYEES PROVIDENT FUND BOARD [SSH]	-1,000	524,543	10.733
28 Apr 2022 - 28 Apr 2022	MAYBANK	EMPLOYEES PROVIDENT FUND BOARD [SSH]	-3,000	1,651,610	13.798
27 Apr 2022 - 27 Apr 2022	MAYBANK	EMPLOYEES PROVIDENT FUND BOARD [SSH]	-1,800	1,654,610	13.823
29 Apr 2022 - 29 Apr 2022	MAYBULK	DATO: CHIN YOKE CHOON [CSH]	160,000	160,000	16
29 Apr 2022 - 29 Apr 2022 05 May 2022 - 05 May 2022	MAYBULK MESB	DATO' CHIN YOKE CHOON [SSH]  DATUK WONG SAK KUAN [DIR/CEO]	160,000	160,000 515	1.41
29 Apr 2022 - 29 Apr 2022	MEGROUP	DATUK WONG SAK KUAN [DIR/CEO]	210	376	1.028
29 Apr 2022 - 29 Apr 2022 29 Apr 2022 - 29 Apr 2022	MFGROUP	DATO' WONG BOON MING [DIR/CEO]  DATO' WONG BOON MING [SSH]	5,000	281,685	88.031 88.031
29 Apr 2022 - 29 Apr 2022 29 Apr 2022 - 29 Apr 2022	MFGROUP	DATIO WONG BOON MING [SSH]  DATIN LIM GUN KIAU [SSH]	5,000	281,685	88.031
29 Apr 2022 - 29 Apr 2022 29 Apr 2022 - 29 Apr 2022	MFGROUP	DATIN LIM GUN KIAU [SSH]  DATIN LIM GUN KIAU [DIR/CEO]	5,000	281,685	88.031
29 Apr 2022 - 29 Apr 2022 27 Apr 2022 - 27 Apr 2022	MISC	EMPLOYEES PROVIDENT FUND BOARD [SSH]	-1	552,706	12.38
03 May 2022 - 03 May 2022	MTOUCHE	MORGAN STANLEY [SSH]	-0.001	61,800	6.669
03 May 2022 - 03 May 2022	MYEG	MITSUBISHI UFJ FINANCIAL GROUP INC [SSH]	-0.001	61,800	5.222
27 Apr 2022 - 27 Apr 2022	MYEG	EMPLOYEES PROVIDENT FUND BOARD [SSH]	859	386,394	5.232
29 Apr 2022 - 29 Apr 2022	NGGB	DATO' GAN KONG HIOK [SSH]	-454	151,083	19.624
05 May 2022 - 05 May 2022	PAVREIT	KUMPULAN WANG PERSARAAN (DIPERBADANKAN) [SSH]		184,722	14.89
28 Apr 2022 - 28 Apr 2022	PBBANK	EMPLOYEES PROVIDENT FUND BOARD [SSH]	-4,000	2,890,673	
27 Apr 2022 - 27 Apr 2022	PBBANK	EMPLOYEES PROVIDENT FUND BOARD [SSH]	-326	2,894,673	14.91

**Disclaimer:** The Information in Insider Activity is extracted from <a href="https://www.shareinvestor.com/fundamental/insider\_trades">www.shareinvestor.com/fundamental/insider\_trades</a>. The information on this page is provided as a service to readers. It does not constitute financial advice and/or any investment recommendations. We assume no liability for damages resulting from or arising out of the use of such information. Whilst every effort is made to ensure accuracy, the information presented is not the official record of shareholder filings. Readers are advised to read the original filings on the Bursa Malaysia website at www.bursamalaysia.com







StromWatch Asia Tele:+65.9817.3378 Email: ll.stromasia@gmail.com WWW.STROMWATCH.SWISS

Notice Period is 1 May 2022 - 7 May 2022						
Effective Change Date	Stock Name	Buyer/ Seller Name [Classification]	Bought / (Sold) ['000]	No. of Shares After Trade ['000]		
			Total	Total	% Held	
27 Apr 2022 - 27 Apr 2022	PCHEM	EMPLOYEES PROVIDENT FUND BOARD ("EPF BOARD") [SSH]	1,880	573,821	7.173	
05 May 2022 - 05 May 2022	PELIKAN	MR LOO HOOI KEAT [DIR/CEO]	50	101,177	16.773	
05 May 2022 - 05 May 2022	PELIKAN	MR LOO HOOI KEAT [SSH]	50	101,038	16.75	
28 Apr 2022 - 28 Apr 2022	PENTA	LEMBAGA TABUNG HAJI [SSH]	500	37,076	5.212	
05 May 2022 - 05 May 2022	PESTECH	MR LIM PAY CHUAN [SSH]	180	189,849	19.21	
05 May 2022 - 05 May 2022	PESTECH	MR LIM PAY CHUAN [DIR/CEO]	180	189,849	19.21	
27 Apr 2022 - 27 Apr 2022	PETDAG	EMPLOYEES PROVIDENT FUND BOARD ("EPF BOARD") [SSH]	20	117,288	11.806	
05 May 2022 - 05 May 2022	PGF	MR FONG WERN SHENG [DIR/CEO]	-5	35,051	21.91	
05 May 2022 - 05 May 2022	PGF	MR FONG WERN SHENG [SSH]	-5	35,051	21.91	
28 Apr 2022 - 28 Apr 2022	PPB	EMPLOYEES PROVIDENT FUND BOARD [SSH]	-87	161,186	11.33	
27 Apr 2022 - 27 Apr 2022	PPB	EMPLOYEES PROVIDENT FUND BOARD [SSH]	-304	161,272	11.336	
06 May 2022 - 06 May 2022	PTRANS	DATIN SRI LIM SOW KENG [SSH]	925	198,681	28.456	
06 May 2022 - 06 May 2022	PTRANS	DATO' SRI CHEONG KONG FITT [DIR/CEO]	925	198,681	28.456	
06 May 2022 - 06 May 2022	PTRANS	DATO' SRI CHEONG KONG FITT [SSH]	925	198,681	28.456	
05 May 2022 - 05 May 2022	PWROOT	KUMPULAN WANG PERSARAAN (DIPERBADANKAN) [SSH]	34	27,578	6.655	
27 Apr 2022 - 27 Apr 2022	QL	EMPLOYEES PROVIDENT FUND BOARD [SSH]	-175	166,284	6.833	
06 May 2022 - 06 May 2022	RGTECH	MR TEVANAIGAM RANDY CHITTY [DIR/CEO]	30	1,600	0.305	
05 May 2022 - 05 May 2022	RHBBANK	KUMPULAN WANG PERSARAAN (DIPERBADANKAN) [SSH]	-123	228,592	5.518	
28 Apr 2022 - 28 Apr 2022	RHBBANK	EMPLOYEES PROVIDENT FUND BOARD [SSH]	-3,000	1,740,673	42.016	
27 Apr 2022 - 27 Apr 2022	RHBBANK	EMPLOYEES PROVIDENT FUND BOARD [SSH]	-713	1,743,673	42.088	
29 Apr 2022 - 29 Apr 2022	SCIPACK	SAMARANG UCITS - SAMARANG ASIAN PROSPERITY [SSH]	0.3	17,276	5.277	
05 May 2022 - 05 May 2022	SDS	MR TAN KIM SENG [SSH]	50	102,432	25.241	
05 May 2022 - 05 May 2022	SDS	MR TAN KIM SENG [DIR/CEO]	50	102,432	25.241	
28 Apr 2022 - 28 Apr 2022	SIME	EMPLOYEES PROVIDENT FUND BOARD [SSH]	177	596,241	8.755	
27 Apr 2022 - 27 Apr 2022	SIME	EMPLOYEES PROVIDENT FUND BOARD [SSH]	1,000	596,064	8.753	
28 Apr 2022 - 28 Apr 2022	SIMEPLT	KUMPULAN WANG PERSARAAN (DIPERBADANKAN) [SSH]	100	449,056	6.493	
25 Apr 2022 - 26 Apr 2022	SIMEPLT	EMPLOYEES PROVIDENT FUND BOARD [SSH]	-8,924	956,671	13.833	
29 Apr 2022 - 29 Apr 2022	SLIC	MR SOON SENG TECK [SSH]	-1,470	89,030	70.102	
29 Apr 2022 - 29 Apr 2022	SLIC	MR SOON SENG TECK [DIR/CEO]	-1,470	89,030	70.102	
05 May 2022 - 05 May 2022	SNTORIA	TWL CAPITAL BERHAD [SSH]	68,000	68,000	12.193	
05 May 2022 - 05 May 2022	SNTORIA	DATO GAN KIM LEONG [DIR/CEO]	-68,000	231,427	41.498	
05 May 2022 - 05 May 2022	SNTORIA	DATO GAN KIM LEONG [SSH]	-68,000	231,427	41.498	
05 May 2022 - 05 May 2022	SNTORIA	DATO CHAN KONG SAN [SSH]	-49,900	230,800	41.386	
05 May 2022 - 05 May 2022	SNTORIA	DATO CHAN KONG SAN [DIR/CEO]	-49,900	230,800	41.386	

Notice Period is 1 May 2022 - 7 May 2022					
Effective Change Date	Stock Name	Buyer/ Seller Name [Classification]	Bought / (Sold) ['000]	No. of S After T ['00	rade
	Nume		Total	Total	% Held
05 May 2022 - 05 May 2022	SNTORIA	SENTORIA CAPITAL SDN. BHD. [SSH]	-49,900	230,800	41.386
29 Apr 2022 - 29 Apr 2022	SPRITZER	FMR LLC [SSH]	-24	10,579	5.038
29 Apr 2022 - 29 Apr 2022	SPRITZER	ABIGAIL P. JOHNSON [SSH]	-24	10,579	5.038
28 Apr 2022 - 28 Apr 2022	SPRITZER	LANGIT MAKMUR SDN. BHD. [SSH]	45	66,419	31.633
28 Apr 2022 - 28 Apr 2022	SPRITZER	FMR LLC [SSH]	-85	10,602	5.049
28 Apr 2022 - 28 Apr 2022	SPRITZER	ABIGAIL P. JOHNSON [SSH]	-85	10,602	5.049
28 Apr 2022 - 28 Apr 2022	SPSETIA	EMPLOYEES PROVIDENT FUND BOARD [SSH]	45	237,252	5.832
27 Apr 2022 - 27 Apr 2022	SPSETIA	EMPLOYEES PROVIDENT FUND BOARD [SSH]	500	237,207	5.831
27 Apr 2022 - 06 May 2022	STRAITS	ANG TUN YOUNG [SSH]	120	67,901	7.7
28 Apr 2022 - 28 Apr 2022	SUNREIT	EMPLOYEES PROVIDENT FUND BOARD [SSH]	547	537,557	15.7
27 Apr 2022 - 27 Apr 2022	SUNWAY	EMPLOYEES PROVIDENT FUND BOARD [SSH]	312	409,196	8.37
29 Apr 2022 - 29 Apr 2022	TAFI	DATO' SRI ANDREW LIM ENG GUAN [DIR/CEO]	180	199,000	52.448
29 Apr 2022 - 29 Apr 2022	TAFI	DATO' SRI ANDREW LIM ENG GUAN [SSH]	180	199,000	52.448
27 Apr 2022 - 27 Apr 2022	TAKAFUL	EMPLOYEES PROVIDENT FUND BOARD [SSH]	48	87,361	10.434
27 Apr 2022 - 27 Apr 2022	TIMECOM	EMPLOYEES PROVIDENT FUND BOARD [SSH]	-196	202,238	11.078
05 May 2022 - 05 May 2022	ТМ	KUMPULAN WANG PERSARAAN (DIPERBADANKAN) [SSH]	130	396,603	10.51
29 Apr 2022 - 05 May 2022	TOYOVEN	MR SONG KOK CHEONG [SSH]	-483	7,877	6.692
29 Apr 2022 - 29 Apr 2022	TWL	DATIN SEK CHIAN NEE [SSH]	1,120	635,566	17.903
29 Apr 2022 - 29 Apr 2022	TWL	MISS TAN LEE CHIN [SSH]	1,120	635,566	17.903
29 Apr 2022 - 29 Apr 2022	TWL	DATO' TAN WEI LIAN [SSH]	1,120	635,566	17.902
29 Apr 2022 - 29 Apr 2022	TWL	DATO' TAN WEI LIAN [DIR/CEO]	1,120	635,566	17.902
29 Apr 2022 - 29 Apr 2022	TWL	MISS TAN LEE CHIN [DIR/CEO]	1,120	635,566	17.903
29 Apr 2022 - 29 Apr 2022	TWL	DATIN SEK CHIAN NEE [DIR/CEO]	1,120	635,566	17.903
29 Apr 2022 - 05 May 2022	UMCCA	DATO' SRI TEE LIP SIN [DIR/CEO]	480	48,170	22.964
29 Apr 2022 - 05 May 2022	UMCCA	MR TEE CHENG HUA [DIR/CEO]	480	42,408	20.217
27 Apr 2022 - 27 Apr 2022	UWC	EMPLOYEES PROVIDENT FUND BOARD [SSH]	148	75,023	6.812
05 May 2022 - 05 May 2022	WPRTS	KUMPULAN WANG PERSARAAN (DIPERBADANKAN) [SSH]	17	213,335	6.257
29 Apr 2022 - 29 Apr 2022	WPRTS	KUMPULAN WANG PERSARAAN (DIPERBADANKAN) [SSH]	12	213,318	6.256
27 Apr 2022 - 27 Apr 2022	WPRTS	EMPLOYEES PROVIDENT FUND BOARD [SSH]	350	243,533	7.142
06 May 2022 - 06 May 2022	XL	MR NG MIN LIN [SSH]	300	33,464	15.366
06 May 2022 - 06 May 2022	XL	MR NG MIN LIN [DIR/CEO]	300	33,464	15.366

Disclaimer: The Information in Insider Activity is extracted from <a href="https://www.shareinvestor.com/fundamental/insider\_trades.">www.shareinvestor.com/fundamental/insider\_trades.</a>. The information on this page is provided as a service to readers. It does not constitute financial advice and/or any investment recommendations. We assume no liability for damages resulting from or arising out of the use of such information. Whilst every effort is made to ensure accuracy, the information presented is not the official record of shareholder filings. Readers are advised to read the original filings on the Bursa Malaysia website at www.bursamalaysia.com



Learn how to identify Hot Stocks using Technical Analysis (TA) and Fundamental Analysis (FA)

SIGN UP
FOR Inve\$t Now
IT'S 厚尾!!!

**Click here** 

Scan me



Via email, every Friday.

Get market moving news and analyses. Regular columns include **Behind The Action** and **From The Observer** 

Leaderboard · Shariah Hot Stocks · Shariah Momentum Up Stocks · Non Shariah Hot Stocks · Up Trending Stocks · Growth Stocks · Dividend Stocks · Long Companies · Insider Activity · Investor Relations · Regional Markets





## **AFFIN BANK BERHAD**

On behalf of the Board of Directors of Affin Bank Berhad (AFFIN), Affin Hwang Investment Bank Berhad wishes to announce that Bank Negara Malaysia in its letter dated 6 May 2022, informed the Company that the Minister of Finance had approved the proposed AXA Affin Life Insurance Berhad disposal and proposed AXA Affin General Insurance Berhad.

A new locally incorporated company will be established to hold all of the shares in AXA Affin Life Insurance



Berhad and AXA Affin General Insurance Berhad which will be merged with MPI Generali Insurans Bhd pursuant to the Proposed Merger. Affin Bank Berhad will, in turn, be holding 30% equity interest in the Newco and the remaining 70% equity interest in the Newco will be held by Generali Asia.



## **TECHNODEX BHD**

The Board of Directors of Technodex Bhd (TDEX) wishes to announce that the Company had on 6 May 2022

entered into a Joint Venture Agreement with Nordic Apiary Holding AB to jointly set up a Malaysia-Nordic-South East Asian Value Added-Distributor (VAD) in Malaysia. Technodex Berhad shall market the Services and resell Services in the Malaysia whereas Nordic Apiary shall market the joint venture Services and recruit and contract suitable European Services and technology companies in the Nordics.

## FOCUS POINT




## **FOCUS POINT HOLDINGS BERHAD**

On behalf of the Board of Directors of Focus Point Holdings Berhad (FOCUSP), RHB Investment Bank Berhad wishes to announce that the Company proposes to undertake the transfer of the listing and quotation of the entire issued share capital of Focus Point from the ACE Market to the Main Market of Bursa Securities. Focus Point Group and its subsidiaries have met the requirements for the Proposed Transfer as set out in the Equity Guidelines issued by the Securities Commission Malaysia and the Main Market Listing Requirements of Bursa Securities which include, amongst others, states that a corporation must have an uninterrupted profit of 3 to 5 full financial years based on audited financial statements prior to submission to the Securities Commission Malaysia with an aggregate after-tax profit of at least RM20.00 million and an after-tax profit for the most recent financial year of at least RM6.00 million. In fulfilling the profit requirements, contribution from associated companies must not exceed those of subsidiary companies.



## **TELADAN SETIA GROUP BERHAD**

Teladan Setia Group Berhad (TELADAN) starts the year strong with RM9.5 million net profit in 1QFY22, highest since its IPO. The Company has announced its first quarter results for the period ended 31 March 2022. Revenue grew by 42.4% year-on-year to RM58.9 million in 1QFY22 from RM41.4 million in 1QFY21. In tandem with that, net profit came in at RM9.5 million, a one-



third increase from RM7.1 million reported last year. Growth was mainly driven by higher property sales as well as quicker construction progress. This was further elevated by the launch of Taman Bertam Heights Phase 1B in February 2022. The improved financial performance was reflective of the economic recovery which started in the final quarter of last year.



24th May 2022

**CNERGENZ BERHAD** (ACE MARKET)

14th June 2022

UNITRADE INDUSTRIES BERHAD (ACE MARKET)

Disclaimer:

The information in the Investor Relations page is extracted from individual companies' announcements in www.bursamalaysia.com. The information on this page is provided as a service to readers. We assume no liability for damages resulting from or arising out of the use of such information. Whilst every effort is made to ensure accuracy, the information presented has been simplified for your reading pleasure. Readers are advised to read the original and complete filings on the Bursa Malaysia website at https://www.bursamalaysia.com/market\_information/announcements/company\_announcement

## Invest |36

## **Over 5 trading days**



- ShareInvestor WebPro (www.shareinvestor.com/my)
- Price > Stock Prices
   Select Market: NASDAQ / NYSE / IDX / SET / HKEX / SGX (One bourse at a time)
   select Stocks Tab

- 4. select Ranking Top Gainers or Top Losers (Over 5 Trading Days)
  5. Mouse over Column Layout > select Edit Customs > select Name > select Last Done Price > select 5 Days Change > select 52 Weeks High > select 52 Weeks Low > Mouse Over Column Layout > select Custom

Top Gainers					
Name	Last Done	Change Over 5 Days	52 Weeks High	52 Weeks Low	
COCA-COLA CONSOLIDATED INC	514.010	+44.280	638.000	288.150	
OREILLY AUTOMOTIVE INC NEW	622.340	+18.790	748.680	519.320	
BIONTECH SE SPON ADS EACH REP 1 ORD SHS	158.000	+16.080	464.000	121.320	
IRHYTHM TECHNOLOGIES INC	129.780	+11.660	169.540	41.656	
CHARTER COMMUNICATIONS INC	465.260	+9.060	825.620	410.330	

Top Losers				
Name	Last Done	Change Over 5 Days	52 Weeks High	52 Weeks Low
MERCADOLIBRE INC	722.930	-190.290	1,970.130	764.005
AMAZON COM INC	2,138.610	-156.840	3,773.078	2,088.570
TESLA INC	728.000	-145.280	1,243.490	546.980
MICROSTRATEGY	171.180	-143.340	891.380	208.370
BOOKING HOLDINGS INC	2,053.050	-118.860	2,715.660	1,796.450

## NYSE (USD)

Top damers						
Name	Last Done	Change Over 5 Days	52 Weeks High	52 Weeks Low		
WHITE MOUNTAINS INSURANCE GROUP	1,147.360	+97.340	1,226.350	978.505		
BIOHAVEN PHARMACEUTICAL HLDG CO LTD	140.600	+44.270	151.510	65.240		
SMUCKER(J.M.)CO	144.710	+7.110	146.740	118.550		
TREEHOUSE FOODS INC	37.890	+7.040	52.165	29.470		
MCKESSON CORPORATION	322.010	+6.780	339.940	184.430		

lop Losers					
Name	Last Done	Change Over 5 Days	52 Weeks High	52 Weeks Low	
BERKSHIRE HATHAWAY INC	461,631.000	-17,869.000	544,389.260	407,773.230	
NVR INC	4,247.750	-198.250	5,982.445	4,100.720	
TEXAS PACIFIC LAND CORPORATION	1,295.690	-108.460	1,768.793	946.290	
METTLER-TOLEDO INTERNATIONAL INC	1,213.120	-98.230	1,714.750	1,175.960	
CHIPOTLE MEXICAN GRILL	1,281.120	-88.740	1,958.545	1,272.000	

## IDX (Rupiah)

Top damers					
Name	Last Done	Change Over 5 Days	52 Weeks High	52 Weeks Low	
BAYAN RESOURCES TBK.	44,500.000	+2000.000	49,850.000	13,350.000	
INDO-RAMA SYNTHETICS TBK.	7,975.000	+1800.000	9,200.000	3,650.000	
INDO TAMBANGRAYA MEGAH TBK.	29,500.000	+1100.000	30,750.000	12,525.000	
SUMBER GLOBAL ENERGY TBK.	3,240.000	+1030.000	3,240.000	35.143	
UNILEVER INDONESIA TBK.	4,690.000	+800.000	6,000.000	3,280.000	

iop Losers					
Name	Last Done	Change Over 5 Days	52 Weeks High	52 Weeks Low	
BANK JAGO TBK.	8,750.000	-2,900.000	19,500.000	8,750.000	
DIAN SWASTATIKA SENTOSA TBK	27,750.000	-2,250.000	56,400.000	9,100.000	
HARUM ENERGY TBK.	10,000.000	-1,525.000	14,750.000	4,700.000	
INDOSAT TBK.	5,750.000	-1,250.000	8,300.000	5,000.000	
TRANSCOAL PACIFIC TBK	8,850.000	-1,100.000	11,025.000	7,100.000	

## **SET (Thai Baht)**

Top Gainers					
Name	Last Done	Change Over 5 Days	52 Weeks High	52 Weeks Low	
СНОТІ	141.500	+10.500	144.000	64.000	
JCT	91.500	+8.500	91.750	76.000	
ADVANC	216.000	+7.000	242.000	167.000	
EGCO	171.500	+5.500	187.000	160.000	
ВН	166.000	+4.500	175.000	116.500	

iop Losers					
Name	Last Done	Change Over 5 Days	52 Weeks High	52 Weeks Low	
JTS	482.000	-36.000	594.000	10.700	
DELTA	325.000	-29.000	790.000	313.000	
KWC	251.000	-18.000	283.000	233.000	
JMT	68.500	-11.500	88.250	38.345	
scc	360.000	-11.000	464.000	356.000	

## HKEX (HKD)

Top Gainers					
Name	Last Done	Change Over 5 Days	52 Weeks High	52 Weeks Low	
ANGELALIGN TECHNOLOGY INC	118.200	+8.100	490.000	100.000	
SHANGHAI JUNSHI BIOSCIENCES CO LTD	63.450	+2.850	82.800	36.500	
SHANGHAI BIO-HEART BIOLOGICAL TECHN	48.500	+2.200	57.350	18.320	
ZYLOX-TONBRIDGE MEDICAL TECHNOLOGY	13.140	+1.280	59.750	10.520	
SHANGHAI FOSUN PHARMACEUTICAL GROUP	33.300	+1.150	82.000	25.750	

Top Losers					
Name	Last Done	Change Over 5 Days	52 Weeks High	52 Weeks Low	
JD.COM INC	192.000	-49.600	365.000	160.100	
NIO INC	100.900	-36.900	196.000	100.800	
BILIBILI INC	147.700	-31.300	1,052.000	125.000	
BEIGENE LTD	74.350	-24.000	278.600	73.800	
TRIP COM GROUP LTD	158.500	-23.600	326.000	123.300	

## SGX (SGD)

Top Gainers						
Name	Last Done	Change Over 5 Days	52 Weeks High	52 Weeks Low		
AZEUS	8.000	+1.800	10.060	1.730		
MEGACHEM	0.450	+0.065	0.500	0.380		
DIGILIFE TECH	1.860	+0.060	2.570	1.140		
SINGTEL 10	2.820	+0.060	2.870	2.220		
SINGTEL	2.810	+0.050	2.880	2.210		

Top Losers						
Name	Last Done	Change Over 5 Days	52 Weeks High	52 Weeks Low		
JMH USD	51.280	-3.190	66.610	49.980		
DBS	31.060	-2.540	37.490	28.530		
UOB	28.080	-1.820	33.330	24.730		
JARDINE C&C	28.000	-1.650	30.740	18.930		
VENTURE	17.140	-1.120	19.700	16.240		

**Disclaimer:** The information on this page is provided as a service to readers. It does not constitute financial advice and/or any investment recommendations. Past performance is not indicative of future results. We assume no liability for damages resulting from or arising out of the use of such information. It would be best if you did your own research to make your personal investment decisions wisely or consult a licenced investment advisor.