

A Weekly e-Publication by SHAREINVESTOR.com

ISSUE

FRIDAY 02 SEPTEMBER

2022

HIGHERRAFES & LONGER PEROD

- 03 LEADERBOARD
- 05 SHARIAH HOT STOCKS
- 06 COMPANY SPOTLIGHT
- O8 SHARIAH MOMENTUM UP STOCKS
- 10 NON SHARIAH HOT STOCKS
- 12 UP TRENDING STOCKS

- 14 VALUE STOCKS
- 16 GROWTH STOCKS
- 17 DIVIDEND STOCKS
- 18 BROKERS' CALL
- 20 LONG COMPANIES
- 21 MARKET SENTIMENTS

24 REGIONAL MARKETS

(page 25)

Scan/Click QR to Register

Via email, every Friday

- 25 BEHIND THE ACTION
- 29 FROM THE OBSERVER
- 34 INSIDER ACTIVITY
- 37 INVESTOR RELATIONS
- 40 CAREERS AT SHAREINVESTOR



CORPORATE

Managing Director (Malaysia) & Publisher **Edward Stanislaus** edward@shareinvestor.com

SALES & MARKETING

Director Elizabeth Tan elizabeth.tan@shareinvestor.com

Online IR Manager Letticia Wong letticia.wong@shareinvestor.com

Advertising & Sponsorship Sales Manager Sharon Lee sharon.lee@shareinvestor.com

MARKET DATA ANALYTICS

(marketdata.my@shareinvestor.com) Account Manager Heidee Ahmad heidee.ahmad@shareinvestor.com Coordinator Watie Nordin watie.nordin@shareinvestor.com

MARKET DATA ANALYTICS

& EDITORIAL Market Data & Media Coordinator Silas Emmanuel Joseph silas.joseph@shareinvestor.com



A true icon lasts. A true icon evolves.

Since 2002, Okamura Contessa has set the standard for seating in office spaces around the world.

Contessa unites the flowing, organic lines and charm of the original with new engineering and functionality. With more color options for the mesh, fabric, and frame. All to meet the demands of the modern work style.

Contessa is the evolution of an icon – for the workplace of today, and of tomorrow.

Invest with Knowledge

MARKET DATA ANALYTICS

& EDITORIAL

Market Data Analyst Nickson Aw nickson.aw@shareinvestor.com

MARKETING COMMUNICATIONS

Marcomm Manager Danny Ng

CREATIVE & DESIGN

Manager Asst. Manager Web Developer

Project Manager

Software Engineer

IT APPS

Andric See Ivy Yap Nurul Atigah Aiman Jasmin Izwan Rusli

Amir Yusoff Mohd. Qasem Lian Kok Keong

FINANCE, ADMIN & HR | Shireen Goh

Sr. Software Engineer

Manager Sn. Accounts Executive | Jessie Ho Accounts Assistant

SHAREINVESTOR HOLDINGS

Chairman Group CEO Group COO Group CFO

| Patrick Daniel | Christopher Lee | Lim Dau Hee | Teo Siew May

| Ng Jin Yng

<complex-block></complex-block>
FOR A DAY; TEACH A MAN TO FISH AND YOU FEED HIM FOR A LIFETIME
ShareInvestor Malaysia Sdn. Bhd. (200001023956) (526564-M) (Formerly known as SI Portal.com Sdn. Bhd.) Unit No. DF2-07-03A. Level 7, Persoft Tower, 6B Persiaran Tropicana, 47410 Petaling Jaya, Selangor Darul Ehsan.
Hotline : 603 7803 1791 Mobile : 011 6343 8939 Fax : 603 7803 1792
Website : www.ShareInvestor.com.my www.ShareInvestorHoldings.com



ADVERTISEMENT ENQUIRY



okamura ×



LEADERBOARD

3

www.shareinvestor.com - market data at your fingertips



ShareInvestor WebPro (www.shareinvestor.com/my) Prices > Stock Prices > Bursa > click Stocks tab

- mouse over Ranking > select Top Active > all Shariah stocks are denoted with an [S] > mouse over Column Layout > select Edit Customs > select Name > select Volume > select Last Done Price > Mouse Over Column Layout > select Custom
- mouse over Ranking > select Top Turnover > all Shariah stocks are denoted with an [S] > mouse over Column Layout > select Edit Customs > select Name > select Last Done Price > select Value > Mouse Over Column Layout > select Custom

Shariah Top Actives (as at Yesterday)

Name	Price (RM)	Volume
JADEM [S]	0.310	1,088,579
DNEX [S]	0.820	558,752
TOPGLOV [S]	0.800	529,761
SERBADK [S]	0.035	529,410
MNC [S]	0.010	500,710
CNERGEN [S]	0.865	445,390
SMI [S]	0.510	422,432
HIBISCS [S]	0.990	416,135
MYEG [S]	0.795	413,090
VC [S]	0.180	369,919

Top Gainers (over 5 Trading days as at Yesterday)

Name	Price (RM)	Change (RM)
BJFOOD	4.200	+3.390
KLK	22.500	+0.740
PANAMY	26.700	+0.600
РРВ	17.260	+0.480
HARISON	5.950	+0.420
PERSTIM	4.270	+0.350
ORIENT	7.050	+0.330
TIMECOM	4.740	+0.240
UCHITEC	3.310	+0.210
AORB	2.300	+0.200

Top Losers (over 5 Trading days as at Yesterday)

Name	Price (RM)	Change (RM)
MPI	30.000	-3.000
NESTLE	132.900	-2.300
F&N	22.000	-1.100
BKAWAN	23.000	-1.000
PETRONM	5.100	-0.700
HENGYUAN	5.240	-0.570
JADEM	0.310	-0.535
HEIM	24.080	-0.520
PETDAG	21.640	-0.360
HAPSENG	6.930	-0.340

- mouse over Ranking > select Top Gainers (Over 5 Trading Days) > mouse over Column Layout > select Edit Customs
 select Name > select Last Done Price > select 5 Days Change > select 5 Days % Change > Mouse Over Column Layout > select Custom
- 4. mouse over Ranking > select Top Losers (Over 5 Trading Days)
- 5. mouse over Ranking > select Top % Gainers (Over 5 Trading Days)
- 6. mouse over Ranking > select Top % Losers (Over 5 Trading Days)

Name	Price (RM)	Value (RM)
PCHEM [S]	8.780	72,878,870
DNEX [S]	0.820	46,739,701
HENGYUAN [S]	5.240	42,560,068
TOPGLOV [S]	0.800	42,264,671
HIBISCS [S]	0.990	41,693,527
PMETAL [S]	4.700	41,672,409
CNERGEN [S]	0.865	39,834,427
HARTA [S]	1.600	38,326,465
JADEM [S]	0.310	35,411,068
MYEG [S]	0.795	32,904,106

Shariah Top Turnover (as at Yesterday)

Top % Gainers (over 5 Trading days as at Yesterday)

Name	Price (RM)	Change (%)
BJFOOD	4.200	+418.52
IVORY	0.085	+70.00
ANZO	0.015	+50.00
AT	0.015	+50.00
AEM	0.020	+33.33
SYSCORP	0.595	+29.35
IQZAN	0.045	+28.57
BTM	0.120	+26.32
EVD	0.225	+21.62
BARAKAH	0.030	+20.00

Top % Losers	(over 5	Trading	days a	s at Y	(esterday)
--------------	---------	---------	--------	--------	------------

	č ,	,
Name	Price (RM)	Change (%)
JADEM	0.310	-63.31
MNC	0.010	-33.33
DGB	0.015	-25.00
EDUSPEC	0.015	-25.00
JOE	0.015	-25.00
MLAB	0.015	-25.00
MQTECH	0.030	-25.00
FLEXI	0.220	-21.43
PESTECH	0.315	-21.25
GDB	0.150	-21.05

Disclaimer: The information on this page is provided as a service to readers. It does not constitute financial advice and/or any investment recommendations. Past performance is not indicative of future results. We assume no liability for damages resulting from or arising out of the use of such information. It would be best if you did your own research to make your personal investment decisions wisely or consult a licenced investment advisor.









SHARIAH HOT STOCKS

Price & Volume Distribution Charts (as at Yesterday)

DEFINITION: Shariah compliant stocks with Technical Analysis showing 5-days & 10-days Moving Average Price below Yesterday's Close over past 3 days and with Volume Spike.

CHART GUIDE: Volume Distribution Chart is a statistical interpretation of the current sentiment on each stock in graphical format. The highest bar categorized as >150k is likely to be traded by institutions or super dealers, while the lowest bar categorized as <15k usually represents retail investors. "Buy Up" refers to more buyers snatching up the lots queued at selling price. "Sell Down" refers to sellers selling their shares to the buying queue



A. Criteria > click Add Criteria

Below Close

TA)>select BURSA>add criteria

• Technical Analysis Conditions tab select (i) Moving Average Below Close (ii) Volume Spike

ShareInvestor WebPro > Screener > Market Screener (FA &

- Fundamental Analysis Conditions tab >select (iii) Revenue
 Prices & Other Conditions tab > select (iv) Is Shariah Compliant Technical Analysis Conditions tab select (v) Moving Average
- - financial year(s)

 - price for type (3) days
 - Last Done Price select (more than) type (0.3)
- **B.** Conditions (Criteria Filters)
- 1. Moving Average Below Close select (MA) type (5) below close price for type (3) days
- 2. Volume Spike Volume type (1) greater than type (5) days average 3. Revenue ("000) - select (more than) type (1) for the past select (1)
 - 4. Is Shariah Compliant select Yes
 - 5. Moving Average Below Close select (MA) type (10) below close

 - 7. Moving Average Below Close select (EMA) type (5) below close price for type (3) days
- > click Save Template > Create New Template type (Shariah Hot Stocks) > click Create

Invest

- > click Save Template as > select Shariah Hot Stocks >
- > Sort By: Select (Vol) Select (Desc) > Mouse over stock name > Charts > click C² Charts or Volume Distribution

Analysis

 Technical Analysis Conditions tab select (vii) Moving Average Below Close

SHIN YANG SHIPPING CORP BERHAD (5173)

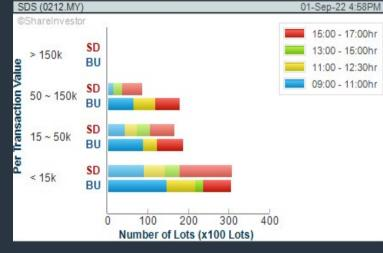




SDS GROUP BERHAD (0212)

C² Chart





DATASONIC GROUP BERHAD (5216)





Analysis 01-Sep-22 4:58PM

Analysis

Disclaimer: The information on this page is provided as a service to readers. It does not constitute financial advice and/or any investment recommendations. Past performance is not indicative of future



Technical Analysis

|5

COMPANY SPOTLIGHT

COMPANY BACKGROUND

Shin Yang Shipping Corporation Berhad is primarily engaged in shipbuilding, shipping services, ship repair and fabrication of metal structures. Most of the vessels built by Shin Yang Shipping Corporation Berhad were exported to Australia, Holland, United Arab Emirates, Singapore, Thailand, and other European markets. The company also carries out shipping business on regional routes within Malaysia and the ASEAN region, and international routes to Japan, Korea, China, Philippines and the UAE.



YSCORP SHIN YANG SHIPPING CORP BHD			Upd	ared at 01 Sep 2022 18:
0.505	Change: +0.075	High: 0.615	Remarks: -	
Last (MYR): 0.595 👚	Change (%): +14.42	Low: 0.520	Remarks	
Open	0.525	Yesterday's Close	0.520	
Buy Price	0.590	Sell Price	0.595	
			2 million 1	
Buy Volume ('00)	608	Sell Volume ('00)	9	
Buy Volume ('00) Cumulative Volume ('00) ancial Analysis	608 221,200	Sell Volume ('00) Cumulative Value	9 12,873,848	
Cumulative Volume ('00)	221,200	Cumulative Value Cumulative Value Profit Growth		(

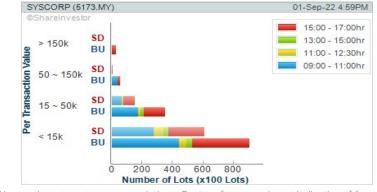




(worth RM9) Sign Up Now

Key Statistics with Total Shareholder Returns

eriod		Dividend Received	Capital Appreciation	Total Shareholder Return
	6 Days	5	+0.140	
hort Term Return	10 Days	18	+0.155	-
	20 Days		+0.185	_
	3 Months		+0.185	_
ledium Term Return	6 Months	15	+0.240	_
	1 Year		+0.245	_
	2 Years	19	+0.425	
ong Term Return	3 Years	0	+0.355	
	5 Years		+0.345	



Disclaimer: The information on this page is provided as a service to readers. It does not constitute financial advice and/or any investment recommendations. Past performance is not indicative of future results. We assume no liability for damages resulting from or arising out of the use of such information. It would be best if you did your own research to make your personal investment decisions wisely or consult a licenced investment advisor.

+30.77 %

+35.23 %

+45.12%

+45.12 %

+70.00 %

+250.00 %

+147.92 %

+18.94 %

FRIDAY SEP 02, 2022 Invest |7

CREATE YOUR NAUTICAL ADVENTURE With Us



The Boat Shop Asia offers an unique boating journey from training to boat ownership and everything else in between

Click the arrow to start your boating journey



BSAMalaysia



tbsa_malaysia



DOWNLOAD OUR BROCHURE

601126708721

SHARIAH MOMENTUM UP STOCKS

FRIDAY SEP 02, 2022

Price & Volume Distribution Charts (as at Yesterday)

DEFINITION: Shariah compliant stocks with Technical Analysis showing Bullish Momentum and Price Uptrend. The share price closed at the highest price yesterday. The typical price was higher than the previous day's typical price.

CHART GUIDE: Volume Distribution Chart is a statistical interpretation of the current sentiment on each stock in graphical format. The highest bar categorized as >150k is likely to be traded by institutions or super dealers, while the lowest bar categorized as <15k usually represents retail investors. "Buy Up" refers to more buyers snatching up the lots queued at selling price. "Sell Down" refers to sellers selling their shares to the buying queue.



ShareInvestor WebPro > Screener > Market Screener (FA & TA)>select BURSA>add criteria A. Criteria

- > click Add Criteria
 Fundamental Analysis Conditions tab >select (i) Revenue
 Technical Analysis Conditions tab select (ii) Average Volume
- Prices & Other Conditions tab > select (iii) Average Volume
 Prices & Other Conditions tab > select (iv) Is Shariah Compliant
- Prices & Other Conditions tab > select (iv) Is Shariah Compliant
 Technical Analysis Conditions tab select (v) RSI Overbought
- Technical Analysis Conditions tab select (vi) Moving Average
 Below Close
- Technical Analysis Conditions tab select (vii) CCI Overbought

B. Conditions (Criteria Filters)

- 1. Revenue (*000) select (more than) type (1) for the past select (1) financial year(s)
- Average Volume type (1) days average volume greater than type (10000) lots
- 3. Last Done Price select (more than) type (0.3)
- 4. Is Shariah Compliant select Yes 5. RSI Overbought – select RSI 1 above 99 for 1 days
- 6. Moving Average Below Close select (MA) type (10) below close price for type (1) days
- 7. CCI Overbought select CCI (2) above (0) for (1) days
- click Save Template > Create New Template type (Shariah Momentum Up Stocks) > click Create
- click Save Template as > select Shariah Momentum

Invest

Technical Analysis

8

- Up Stocks > click Save > click Screen Now (may take a few minutes)
- Sort By: Select (Vol) Select (Desc)
- or Volume Distribution

Analysis

SOUTH MALAYSIA INDUSTRIES BERHAD (4375)





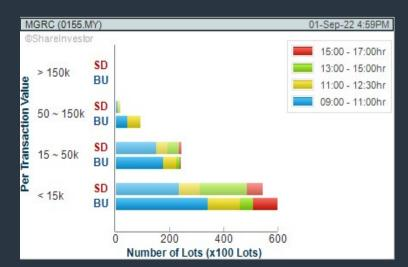
SHIN YANG SHIPPING CORP BERHAD (5173) C² Chart



SYSCORP (5173.MY) 01-Sep-22 4:59PM hareInvestor 15:00 - 17:00hr SD 13:00 - 15:00hr > 150k BU **Tansaction Value** 11:00 - 12:30hr 09:00 - 11:00hr SD 50~150k BU SD 15~50k BU Per SD < 15k BU 200 400 600 800 0 Number of Lots (x100 Lots)

MSIAN GENOMICS RES CENTRE BERHAD (0155) C² Chart





Disclaimer: The information on this page is provided as a service to readers. It does not constitute financial advice and/or any investment recommendations. Past performance is not indicative of future results. We assume no liability for damages resulting from or arising out of the use of such information. It would be best if you did your own research to make your personal investment decisions wisely or consult a licenced investment advisor

Analysis 🕥

Analysis



SHARE INVESTOR WEBPRE

<section-header><section-header>

22 August 2022 – 30 September 2022

ENJOY

when you Subscribe, Renew or Extend

Coupon Code MYMERDEKA22

SUBSCRIBE NOW

Valid for 12 months subscriptions only

NON SHARIAH HOT STOCK

Price & Volume Distribution Charts (as at Yesterday)

DEFINITION: Stocks with Technical Analysis showing 5-days & 10-days Moving Average Price below Close over past 1 days and with Volume Spike

CHART GUIDE: Volume Distribution Chart is a statistical interpretation of the current sentiment on each stock in graphical format. The highest bar categorized as >150k is likely to be traded by institutions or super dealers, while the lowest bar categorized as <15k usually represents retail investors. "Buy Up" refers to more buyers snatching up the lots queued at selling price. "Sell Down" refers to sellers selling their shares to the buying queue.



select BURSA > add criteria A. Criteria

> click Add Criteria

 Technical Analysis Conditions tab select (i) Moving Average Below Close (ii) Volume Spike • Fundamental Ánalysis Conditions tab >select (iii) Revenue Prices & Other Conditions tab > select (iv) Is Shariah Compliant Technical Analysis Conditions tab select (v) Moving Average **Below Close** • Prices & Other Conditions tab > select (vi) Last Done Price

ShareInvestor WebPro > Screener > Market Screener (FA & TA) >

 Technical Analysis Conditions tab select (vii) Moving Average Below Close

B. Conditions (Criteria Filters)

- . Moving Average Below Close select (MA) type (5) below close price for type (3) days 2. Volume Spike - Volume type (1) greater than type (5) days average
- 3. Revenue ("000) select (more than) type (1) for the past select (1) financial year(s)
- 4. Is Shariah Compliant select NO 5. Moving Average Below Close - select (MA) type (10) below close
- 6. Last Done Price select (more than) type (0.3)
 7. Moving Average Below Close select (EMA) type (5) below close
- price for type (1) days

> click Save Template > Create New Template type (Non-Shariah Hot Stocks) > click Create

- click Save Template as > select Non-Shariah Hot Stocks > click Save
- Sort By: Select (Vol) Select (Desc)
- Mouse over stock name > Charts > click C² Charts tab or Volume Distribution

Analysis

Analysis

Analysis

UMEDIC GROUP BERHAD (0256)

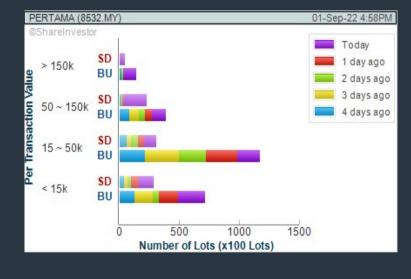




PERTAMA DIGITAL BERHAD (8532)

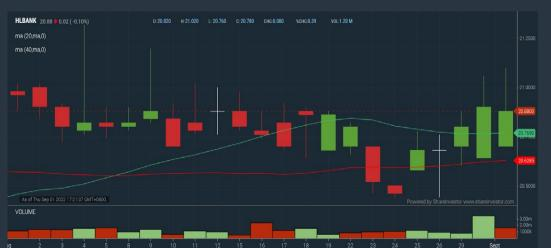
C² Chart





HONG LEONG BANK BERHAD (5819)

C² Chart





Disclaimer: The information on this page is provided as a service to readers. It does not constitute financial advice and/or any investment recommendations. Past performance is not indicative of future

Technical Analysis

Invest |10

Italian Masterpieces

Coupé De Luxe bed designed by GamFratesi Grant ottoman designed by Tristan Auer

poltronafrau.com



Invest |11

FRIDAY SEP 02

The Gardens Mall, Mid Valley City, Lot S-236 & 237 2nd flr Linkaran Syed Putra, Kuala Lumpur T. +603 2282 9088 | living@xtrafurniture.com | xtrafurniture.com XTRAfurniture | xtrafurnituremsia



UP TRENDING STOCKS

FRIDAY SEP 02, 2022 Invest | 12

Technical Analysis

Price & Volume Distribution Charts (Over 5 trading days as at Yesterday)

DEFINITION: Stocks with Technical Analysis showing Bullish Momentum and Price Uptrend

CHART GUIDE: Volume Distribution Chart is a statistical interpretation of the current sentiment on each stock in graphical format. The highest bar categorized as >150k is likely to be traded by institutions or super dealers, while the lowest bar categorized as <15k usually represents retail investors. "Buy Up" refers to more buyers snatching up the lots queued at selling price. "Sell Down" refers to sellers selling their shares to the buying queue.



ShareInvestor WebPro > Screener > Market Screener (FA & TA) > select BURSA > add criteria A. Criteria > click Add Criteria

 Fundamental Analysis Conditions tab >select (i) Revenue Technical Analysis Conditions tab select (ii) Moving Average Below Close Technical Analysis Conditions tab select (iii) Average Volume • Prices & Other Conditions tab > select (iv) Last Done Price Technical Analysis Conditions tab select (v) Moving Average **Below Close**

Technical Analysis Conditions tab select (v) Moving Average **Bullish Crossover**

- **B.** Conditions 1. Revenue - select (more than) type (1) for the past select (1) financial year(s)
- 2. Moving Average Below Close select (MA) type (20) below close price for type (1) days 3. Average Volume - type (5) days average volume type (10000) lots
- 4. Last Done Price select (more than) type (0.3) 5. Moving Average Below Close - select (MA) type (10) below close price for type (1) days
- 6. Moving Average Bullish Crossover select (MA) type (5) crossed above select (MA) type (10)

> click Save Template > Create New Template type (Non-Shariah Up-Trending Stocks) > click Create Click Save Template As > select Non-Shariah Up Trending

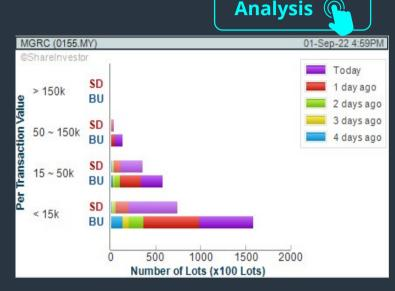
- > click Screen Now (may take a few minutes) Sort By: Select (Vol) Select (Desc)
- Mouse over stock name > Charts > click C² Charts tab or Volume Distribution

Analysis

Analysis

MSIAN GENOMICS RES CENTRE BERHAD (0155)

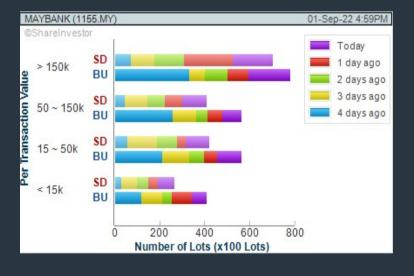




MALAYAN BANKING BERHAD (1155)

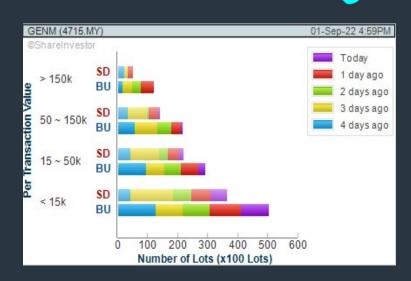
C² Chart





GENTING MALAYSIA BERHAD (4715) C² Chart





Disclaimer: The information on this page is provided as a service to readers. It does not constitute financial advice and/or any investment recommendations. Past performance is not indicative of future

OFF

SHARE INVESTOR STATION

<text>

22 August 2022 – 30 September 2022

when you Subscribe, Renew or Extend

Coupon Code MYMERDEKA22

ENJOY



Valid for 12 months subscriptions only

VALUE STOCKS

Price & Total Shareholder Return (as at Yesterday)

DEFINITION: Share price of a company trading at a lower price as compared to its fundamentals (FA) such as financial performance and dividend, allowing it to be attractive to value investors.

CHART GUIDE: Total Shareholder Return (TSR) combines share price appreciation and dividend distributions paid to show the total return to the shareholder expressed as a percentage.



ShareInvestor WebPro > Screener > Market Screener (FA & TA) > select BURSA > add criteria A. Criteria

Scherheiteria
Fundamental Analysis Conditions tab (i) Price Earnings Ratio
Fundamental Analysis Conditions tab >select (ii) CAGR of Net Earn-

Ings • Fundamental Analysis Conditions tab >select (iii) Net Debt To Equity • Fundamental Analysis Conditions tab >select (iv) Return On Equity (ROE)

B. Conditions

- 1. Price Earnings Ratio select (less than) type (15) times now 2. CAGR of Net Earnings select (more than) type (10) % for the
- past type (3) financial year(s)
- 3. Net Debt To Equity select (less than) type (1) for the past
- select (1) financial year(s) 4. Return On Equity (ROE) – select (more than) type (10) % for the
- past select (1) financial year(s)

3A (0012.MY)

> click Save Template > Create New Template type
 (Value Stock) > click Create
 > click Save Template as > select Value Companies >

- click Save > click Screen Now (may take a few minutes)
- Mouse over stock name > Factsheet > looking for
- Total Shareholder Return > Mouse over stock name > Charts > click C2 Charts tab

THREE-A RESOURCES BERHAD (0012)



AGESON BERHAD (7145)

C² Chart



ANCOM NYLEX BERHAD (4758)

C² Chart



Period		Dividend Capital Received Appreciation	Total Shareholder Return		
	5 Days		+0.025	-	+;
Short Term Return	10 Days	-	+0.035	_	+
	20 Days	-	+0.030		+;
	3 Months		+0.035		+4
Medium Term Return	6 Months	201	-0.070	_	-7
	1 Yoar	0.030	0.003	-	+3
	2 Years	0.052	+0.071		+1
Long Term Return	3 Yoars	0.072	+0.081		+1
	5 Years	0.110	-0.345		-4
Annualised Return	Annualised	14	-	_	4

AGES (7145.MY) Period Capital Total Shareholder Return Dividen Received 5 Days -0.055 -10.68 % 10 Davs -0.105 -18.58 % 20 Days -0.005 -1.08 % +119.05 % 10.250 3 Months +0.097 +26.72 % Term Re 1 Year -0.920 -66.67 % 2 Years -1 791 -79.56 % Long Term -75.64 % 3 Years -1.428 -1.501 -76.54 % 5 Years -25.17 % Annualised

Analysis

Period		Dividend Capital Received Appreciation		Total Shareholder Return	
	5 Days		-0.015		-1.59 %
Short Term Return	10 Days	-	-0.080		-7.92 %
	20 Days	-	-0.120	1	-11.43 %
	3 Months		-0.107	I.	-10.32 %
Medium Term Return	6 Months		-0.377		-28.84 %
	1 Year	4	10.450		+93.75 %
	2 Years	- C -	+0.631		+211.04 9
Long Term Return	3 Years		+0.780		+520.00
	5 Years	-	+0.743		+397.33 9
Annualised Return	Annualised				+37.83 %

Disclaimer: The information on this page is provided as a service to readers. It does not constitute financial advice and/or any investment recommendations. Past performance is not indicative of future results. We assume no liability for damages resulting from or arising out of the use of such information. It would be best if you did your own research to make your personal investment decisions wisely or consult a licenced investment advisor.



Analysis



Fundamental Analysis

Stock Scanning

Technical Analysis

 (TA) Market Scanner
 Fundamental Analysis
 (FA) Market Scanner

Monitoring

→Portfolio
 →Stock Alerts
 →Price Spread
 Calculator

Market Data

Professional

Invest |15

FRIDAY SEP 02, 2022

BURSASTATION

→Equities
→Derivatives

Charts

 →Intraday Charts
 →Interactive Charts
 →Historical Charts
 →Volume Distribution Charts Be The Intelligent Investor

Analyse.

Scan.

Chart.

Fundamentals

→Factsheets
 →Financials
 →Insider Trades





- →Streaming Prices
- →Time & Sales
- →Trade Summary Matrix
- →Quote Movements
- →5 Levels Market Depth
- Historical Price Download

Brought to you as a collaborative effort by ShareInvestor and Bursa Malaysia, **BursaStation Professional** is designed with you, the user, in mind, as a user-friendly yet full of powerful features that will appeal to investors/traders who need instant access to fundamental, technical, and trading data, anytime, anywhere. **BursaStation Professional** is a state-of-the-art Stock Market Tracker with Charting Software that places in your hands the power to make better investment decisions.

CLICK HERE TO START YOUR 14-DAYS FREE TRIAL

GROWTH STOCKS

A.Criteria

Price & Total Shareholder Return (as at Yesterday)

DEFINITION: Company revenue is growing and making good quality of earnings with positive Free Cash Flow.

CHART GUIDE: Total Shareholder Return (TSR) combines share price appreciation and distributions paid to show the total return to the shareholder expressed as a percentage.



ShareInvestor WebPro > Screener > Market Screener (FA & TA) > select BURSA > add criteria

- Fundamental Analysis Conditions tab >select (i) Free Cash Flow,
 (ii) Revenue Growth, (iii) Gross Profit (Earnings) Margin, (iv)
 Quality of Earnings, (v) Total Shareholder Returns,
- > click Add Criteria
 2.Fundamental Analysis Conditions tab >select (vi) Total Shareholder Returns
 > click Add Criteria
- B.Conditions (Criteria Filters)
- Free Cash Flow select (more than) type (1) for the past select (1) financial year(s)
 Revenue Growth select (more than) type (1) for the past select (1)
- financial year(s) 3.Gross Profit (Earnings) Margin - select (more than) type (30) % for
- the past select (1) financial year(s) 4.Quality of Earnings – select (more than) type (1) for the past select (1) financial year(s)
- (1) financial year(s)
 5. Total Shareholder Return - select (more than) type (5) % for the past select (3) financial year(s)
- past select (3) financial year(s) 6. Total Shareholder Return - – select (more than) type (5) % for the
- past select (5) financial year(s)

 > click Save Template > Create New Template type (Growth Companies) > click Create

- > click Save Template as > select Growth Companies > click Save
- > click Screen Now (may take a few minutes)
 > Sort By: Select (Revenue Growth) Select (Desc)
 > Mouse over stock name > Factsheet > looking for Total Shareholder Return



DAGANG NEXCHANGE BERHAD (4456)



HIBISCUS PETROLEUM BERHAD (5199)



INNOPRISE PLANTATIONS BERHAD (6262)

C² Chart



Period		Dividend Received	Capital Appreciation	Total Shareholder Ret	urn
	5 Days	(*)	-0.040	1	-4.65
Short Term Return	10 Days		-0.075		-8.38
	20 Days	-	+0.025	1	+3.14
	3 Months		-0.210		-20.39
Medium Term Return	6 Months	0.006	-0.300		-26.25
Return	1 Year	0.006	+0.085		+12.38
	2 Years	0.006	+0.585		+251.4
Long Term Return	3 Years	0.006	+0.565		+223.9
	5 Years	0.016	+0.345	-	+76.00
Annualised Return	Annualised	121			+11.97



Period		Dividend Received	Capital Appreciation	Total Shareholder Re	eturn
	5 Days	-	+0.110	2 6 1	+7.64 %
Short Term Return	10 Days		+0.050)	+3.33 %
	20 Days	5 2 3	+0.110	1	+7.64 %
	3 Months	0.060	-0.350		-15.26 %
Medium Term Return	6 Months	0.120	-0.340		-11.64 %
Return	1 Year	0.260	+0.319	-	+47.03 %
	2 Years	0.345	+0.581		+95.56 %
Long Term Return	3 Years	0.365	+0.920		+203.97
	5 Years	0.425	+0.435		+77.13 9
Annualised Return	Annualised	1.5	2	3 8 .)	+12.11 %



Analysis

Invest |16

Fundamental Analysis

Disclaimer: The information on this page is provided as a service to readers. It does not constitute financial advice and/or any investment recommendations. Past performance is not indicative of future results. We assume no liability for damages resulting from or arising out of the use of such information. It would be best if you did your own research to make your personal investment decisions wisely or consult a licenced investment advisor.

DIVIDEND STOCKS

Price & Total Shareholder Return (as at Yesterday)

DEFINITION: Company is paying out dividend with low or moderate leverage.

CHART GUIDE: Total Shareholder Return (TSR) combines share price appreciation and distributions paid to show the total return to the shareholder expressed as a percentage.

Per Share

B. Conditions (Criteria Filters)

(1) financial year(s)

times for the past select (1) financial year(s)

• Fundamental Analysis Conditions tab >select (vii) CAGR of Dividend

1. Dividend Yield - select (more than) type (1) % for the past select (1)

2. Dividend Payout (Historical) - select (between) type (0.5) to type (1)

3. Total Debt to Equity - select (less than) type (1) for the past select

4. Total Shareholder Return - - select (more than) type (5) % for the

UTDPLT (2089.MY)



ShareInvestor WebPro > Screener > Market Screener (FA & TA) > select BURSA > add criteria A. Criteria > click Add Criteria

- Fundamental Analysis Conditions tab >select (i) Dividend Yield Fundamental Analysis Conditions tab >select (ii) Dividend Payout
- (Historical) Fundamental Analysis Conditions tab >select (iii) Total Debt To
- Fundamental Analysis Conditions tab >select (iv) Total Share-
- holder Returns
- Fundamental Analysis Conditions tab >select (v) Total Share-
- holder Returns Fundamental Analysis Conditions tab / >select (vi) CAGR of
- Dividend Per Share

KIM LOONG RESOURCES BERHAD (5027)



past select (3) financial year(s) Total Shareholder Return 5. Total Shareholder Return - - select (more than) type (5) % for the past select (5) financial year(s) Analysis

Period		Dividend Received	Capital Appreciation	Total Shareholder Re	eturn
	5 Days	(*)	+0.010		+0.59
Short Term Return	10 Days		+0.010		+0.59
	20 Days	0.050			+2.92
	3 Months	0.050	-0.200		-7.85
Medium Term Return	6 Months	0.050	-0.420	-	-17.37
Return	1 Year	0.140	+0.235		+25.42
	2 Years	0.240	+0.380		+46.62
Long Term Return	3 Years	0.270	+0.638		+84.70
	5 Years	0.510	+0.507		+84.54
Annualised Return	Annualised	121	12	-	+13.04

UNITED PLANTATIONS BERHAD (2089)

C² Chart



ORIENTAL HOLDINGS BERHAD (4006)

C² Chart





Period		Dividend Received	Capital Appreciation	Total Shareholder Re	turn
	5 Days	12-2	+0.390	-	+5.86 %
Short Term Return	10 Days		+0.260	2 m 1	+3.83 9
	20 Days		+0.410	/ 💻	+6.17 9
	3 Months	0.100	-0.070		+0.42 %
Medium Term Return	6 Months	0.300	+0.990		+21.29
Return	1 Year	0.400	+1.910		+44.94
	2 Years	0.600	+1.850		+47.12
Long Term Return	3 Years	0.900	+0.765		+26.49
	5 Years	1.700	+0.874		+41.68
Annualised Return	Annualised	12	2		+7.22 %



Analysis



0



Invest |17

Fundamental Analysis

(30) % for the past select (5) financial year(s) 7. CAGR of Dividend Per Share - – select (more than)

type (1) % for the past select (5) financial year(s)

> click Save Template > Create New Template type

> click Save Template as > select Dividend Companies >

(Dividend Companies) > click Create

> click Screen Now (may take a few minutes)

> Sort By: Select (Dividend Yield) Select (Desc)

> Mouse over stock name > Factsheet > looking for



BROKERS' CALL

FRIDAY SEP 02, 2022 Invest | 18

Week: 26 August - 01 September 2022	2	More Br	okers' Call
APEX See Mor	e Call	Target Price	Release Date
UMW Holdings Berhad (4588)	BUY	RM3.68	29 Aug 2022
AMINVESTMENT BANK See Mor	e Call	Target Price	Release Date
Malaysia Building Society Berhad (1171)	BUY	RM0.73	29 Aug 2022
Sime Darby Property Berhad (5288)	BUY	RM0.63	30 Aug 2022
BIMB SECURITIES SDN BHD See Mor	e Call	Target Price	Release Date
Padini Holdings Berhad (7052)	BUY	RM4.00	29 Aug 2022
Reservoir Link Energy Bhd (0219)	BUY	RM0.52	30 Aug 2022
Cocoaland Holdings Berhad (7205)	SELL	RM1.22	01 Sep 2022
CGS CIMB See Mor	e Call	Target Price	Release Date
Bumi Armada Berhad (5210)	ADD	RM0.55	26 Aug 2022
Senheng New Retail Berhad (5305)	ADD	RM0.90	29 Aug 2022
KENANGA See Mor	e Call	Target Price	Release Date
Kimlun Corporation Berhad (5171)	OUTPERFORM	RM1.10	29 Aug 2022
Kimlun Corporation Berhad (5171) RHB Bank Berhad (1066)	OUTPERFORM OUTPERFORM	RM1.10 RM7.00	29 Aug 2022 30 Aug 2022
	_		-
RHB Bank Berhad (1066)	OUTPERFORM OUTPERFORM Call	RM7.00	30 Aug 2022
RHB Bank Berhad (1066) Uzma Berhad (7250) MALACCA SECURITIES SDN BHD	OUTPERFORM OUTPERFORM Call	RM7.00 RM0.58	30 Aug 2022 01 Sep 2022
RHB Bank Berhad (1066) Uzma Berhad (7250) MALACCA SECURITIES SDN BHD See Mor	e OUTPERFORM OUTPERFORM Call	RM7.00 RM0.58 Target Price	30 Aug 2022 01 Sep 2022 Release Date
RHB Bank Berhad (1066) Uzma Berhad (7250) MALACCA SECURITIES SDN BHD See Mor OSK Holdings Berhad (5053)	OUTPERFORM OUTPERFORM Call BUY HOLD	RM7.00 RM0.58 Target Price RM1.41	30 Aug 2022 01 Sep 2022 Release Date 30 Aug 2022
RHB Bank Berhad (1066) Uzma Berhad (7250) MALACCA SECURITIES SDN BHD See Mor OSK Holdings Berhad (5053) Leong Hup International Berhad (6633)	OUTPERFORM OUTPERFORM Call BUY HOLD	RM7.00 RM0.58 Target Price RM1.41 RM0.53	30 Aug 2022 01 Sep 2022 Release Date 30 Aug 2022 01 Sep 2022
RHB Bank Berhad (1066) Uzma Berhad (7250) MALACCA SECURITIES SDN BHD See Mor OSK Holdings Berhad (5053) Leong Hup International Berhad (6633) MIDF	e Call	RM7.00 RM0.58 Target Price RM1.41 RM0.53 Target Price	30 Aug 2022 01 Sep 2022 Release Date 30 Aug 2022 01 Sep 2022 Release Date
RHB Bank Berhad (1066) Uzma Berhad (7250) MALACCA SECURITIES SDN BHD See Mor OSK Holdings Berhad (5053) Leong Hup International Berhad (6633) MIDF See Mor Ranhill Utilities Berhad (5050)	e Call e	RM7.00 RM0.58 Target Price RM1.41 RM0.53 Target Price RM0.67	30 Aug 2022 01 Sep 2022 Release Date 30 Aug 2022 01 Sep 2022 01 Sep 2022 01 Sep 2022 02 Aug 2022 Release Date 29 Aug 2022
RHB Bank Berhad (1066) Uzma Berhad (7250) MALACCA SECURITIES SDN BHD See Mor OSK Holdings Berhad (5053) Leong Hup International Berhad (6633) MIDF See Mor Ranhill Utilities Berhad (5050) RHB Bank Berhad (1066)	OUTPERFORM OUTPERFORM Call BUY HOLD e Call e Call BUY BUY BUY	RM7.00 RM0.58 Target Price RM1.41 RM0.53 Target Price RM0.67 RM0.67	30 Aug 2022 01 Sep 2022 Release Date 30 Aug 2022 01 Sep 2022 01 Sep 2022 01 Sep 2022 02 Aug 2022 03 Aug 2022 03 Aug 2022 03 Aug 2022 03 Aug 2022 30 Aug 2022 30 Aug 2022
RHB Bank Berhad (1066) Uzma Berhad (7250) MALACCA SECURITIES SDN BHD See Mor OSK Holdings Berhad (5053) Leong Hup International Berhad (6633) MIDF See Mor Ranhill Utilities Berhad (5050) RHB Bank Berhad (1066) Hong Leong Financial Group Berhad (1082)	OUTPERFORM OUTPERFORM Call BUY HOLD e Call e Call BUY BUY BUY	RM7.00 RM0.58 Target Price RM1.41 RM0.53 Target Price RM0.67 RM6.94 RM23.51	30 Aug 2022 01 Sep 2022 Release Date 30 Aug 2022 01 Sep 2022 Release Date 29 Aug 2022 30 Aug 2022 01 Sep 2022

Disclaimer: Inve\$t does not accept any liability whatsoever for any direct, indirect or consequential losses (including loss of profit) or damages that may arise from the use of information or opinions in this publication. The information and opinions in Inve\$t are not to be considered as an offer to sell or buy any of the securities discussed. Opinions expressed are subject to change without notice. The Brokers may, from time to time, have interests or positions in the securities mentioned. For the full report on each item listed on this page , please visit https://www.shareinvestor.com/my/brokers_call.

LONG COMPANIES

DEFINITION: Top 9 stocks with Technical Analysis plus Pattern Matching by 60 pre-defined indicators by the

system showing a higher probability of bullish sentiment on the share price.

KIM TECK CHEONG CONSOLIDATED BERHAD (0180.MY)

KTC

Price updated at 01 Sep 2022 16:53

Last: 0.150	Change: -0.005	Volume: 30,059			
Last: U. I 3U	Change (%): -3.23	Range: 0.145 - 0.155			
TA Scanner Results based on historical data up to 01 Sep 2022					

Condition	Signal	Explanation
Bollinger Band: Bullish Long Term Volatility Breakout and Trending	Long	 Close price above upper bollinger band(33,1). Volume above average volume(50). Average volume(50) is above 300,000.
Bollinger Band: Bullish Short Term Volatility Breakout and Trending	Long	 Close price above upper bollinger band(33,1). Volume above average volume(10). Average volume(10) is above 300,000.
Bollinger Band: High Above Upper Bollinger Band	Neutral	 High above upper bollinger band(20,2). Average volume(5) is above 100,000.
DM: Bullish Directional Movement	Long	-DI(14) crossed below +DI(14)
Donchian Channels: High Above Upper Donchian Channels	Long	High crossed above the upper Donchian Channel(14,4)
MACD: Bullish MACD Crossover	Long	 MACD(12,26) diff line crossed above the MACD(12,26) signal line. MACD Histogram(12,26) is above 0.
Volume: Volume Spike	Long	 Volume is more than 500% above average volume(10). Volume above 200000. Close price above 0.10

MY E.G. SERVICES BERHAD (0138.MY)

MYEG

Price updated at 01 Sep 2022 16:59

Volume: 413,090 Change: -0.005 Last: 0.795 Range: 0.780 - 0.810 Change (%): -0.63 TA Scanner Results based on historical data up to 01 Sep 2022 Condition Signal Explanation Bollinger Band: Bullish Long 1. Close price above upper bollinger Long Term Volatility Breakout and band(33,1). Trending 2. Volume above average volume(50). 3. Average volume(50) is above 300,000.

Bollinger Band: Bullish Lower Bollinger Band Support	Long	 Low 1 day ago below lower bollinger band(20,2). Close above close 1 day ago. Average volume(5) is above 100,000.
Bollinger Band: Bullish Short Term Volatility Breakout and Trending	Long	 Close price above upper bollinger band(33,1). Volume above average volume(10). Average volume(10) is above 300,000.
Bollinger Band: Low Below Lower Bollinger Band	Neutral	 Low below lower bollinger band(20,2). Average volume(5) is above 100,000.
Chaikin Volatility: Increasing Chaikin Volatility	Neutral	Chaikin Volatility(10,10) has been increasing for 5 days
DM: Bullish Directional Movement	Long	-DI(14) crossed below +DI(14)
MA: Bullish Price Crossover	Long	 Close price crossed above MA(40) within the last 1 day. Previous day close price is below the MA(10) for the last 5 days
Parabolic SAR: Bearish Parabolic SAR Reversal	Neutral	 Parabolic SAR 1 day ago above close price 1 day ago for the last 5 days. Parabolic SAR below close price
RSI: Short Term RSI 50 Bullish Crossover	Long	 RSI(20) crossed above 50 within the last 1 day and RSI(20) 1 day ago below 50 for the last 5 days. 2. Volume above average volume(125). Average volume(5) is above 100,000.

Disclaimer: The information on this page is provided as a service to readers. It does not constitute financial advice and/or any investment recommendations. Past performance is not indicative of future results. We assume no liability for damages resulting from or arising out of the use of such information. It would be best if you did your own research to make your personal investment decisions wisely or consult a licenced investment advisor.



ShareInvestor WebPro > Screener > Predefined TA Screens > select market BURSA > Most Long Signals > click Scan Results or mouse over each company

PETRONAS DAGANGAN BERHAD (5681.MY)

PETDAG

Price updated at 01 S	ep 2022 16:57

	Change: -1.860	Volume: 6,028
Last: 21.640	Change (%): -7.91	Range: 21.560 -
		23.000

TA Scanner Results based on historical data up to 01 Sep 2022

Condition	Signal	Explanation
Bollinger Band: Bullish Lower Bollinger Band Support	Long	 Low 1 day ago below lower bollinger band(20,2). Close above close 1 day ago. Average volume(5) is above 100,000.
Bollinger Band: Bullish Short Term Volatility Breakout and Trending	Long	 Close price above upper bollinger band(33,1). Volume above average volume(10). Average volume(10) is above 300,000.
Bollinger Band: High Above Upper Bollinger Band	Neutral	 High above upper bollinger band(20,2). Average volume(5) is above 100,000.
DM: Bullish Directional Movement	Long	-DI(14) crossed below +DI(14)
Donchian Channels: High Above Upper Donchian Channels	Long	High crossed above the upper Donchian Channel(14,4)
MA: Bullish Price Crossover	Long	 Close price crossed above MA(40) within the last 1 day. Previous day close price is below the MA(10) for the last 5 days
Parabolic SAR: Bearish Parabolic SAR Reversal	Neutral	 Parabolic SAR 1 day ago above close price 1 day ago for the last 5 days. Parabolic SAR below close price
Price: New 52 Week High	Long	 Stock reach a new 52 week high. Average volume(30) is above 50000.

DATASONIC GROUP BERHAD (5216.MY)

DSONIC

Price updated at 01 Sep 2022 16:59					
Last: 0.525	Change: -			Volume: 75,805	
Last: U.323	Change (%): -		Range: 0.515 - 0.530	
TA Scanner Resu	lts based or	n historical	data up	to 01 Sep 2022	
Conditio	'n	Signal		Explanation	
Bollinger Band: Bullish Long Term Volatility Breakout and TrendingBollinger Band: Bullish Short Term Volatility Breakout and TrendingBollinger Band: High Above Upper Bollinger BandCCI: Bearish CCI Overbought And ReversingMACD: Bullish MACD CrossoverParabolic SAR: Bearish Parabolic SAR ReversalVolume: 10 Days large value Buy Up tradeVolume: 5 Days large value Buy Up trade		Long	band(33 2. Volum	price above upper bollinger ,1). ne above average volume(50). ge volume(50) is above 300,000.	
		Long	band(33 2. Volum	price above upper bollinger ,1). ne above average volume(10). ge volume(10) is above 300,000.	
		Neutral		above upper bollinger band(20,2). ge volume(5) is above 100,000.	
		Short	increasi	6) above 100 and CCI(26) 1 day ago ng for the last 3 days. 6) below CCI(26) 1 day ago	
		Long	MACD(1	0(12,26) diff line crossed above the 2,26) signal line.) Histogram(12,26) is above 0.	
		Neutral	price 1 d	olic SAR 1 day ago above close lay ago for the last 5 days. olic SAR below close price	
		Long	Down by 2. 50K-1 Down by	value Buy Up greater than Sell 20% for 10 days. 00K value Buy Up greater than Sell 20% for 10 days. ge volume(10) is above 1000000	
		Long	Down by 2. 50K-1 Down by	value Buy Up greater than Sell 20% for 5 days. 00K value Buy Up greater than Sell 20% for 5 days. ge volume(10) is above 1000000	
Williams %R: Bearish	n Williams %R	Short		ms %R(26) between 0 and -20. ge volume(5) is above 100,000.	





1. Parabolic SAR 1 day ago above close price

1 day ago for the last 5 days. 2. Parabolic SAR below close price

HENG HUAT RESOURCES GROUP BERHAD (0175.MY) Mĩ

HHGROUP

Price updated at 01 Sep 2022 16:53

0.240	Change: -0.010	Volume: 18,641		
Last: 0.340 Change (%): -2.86 Range: 0.335 - 0.350				
TA Scanner Results based on historical data up to 01 Sep 2022				

Condition	Signal	Explanation
Bollinger Band: Bullish Long Term Volatility Breakout and Trending	Long	1. Close price above upper bollinger band(33,1). 2. Volume above average volume(50). 3. Average volume(50) is above 300,000.
Bollinger Band: Bullish Short Term Volatility Breakout and Trending	Long	 Close price above upper bollinger band(33,1). Volume above average volume(10). Average volume(10) is above 300,000.
Bollinger Band: High Above Upper Bollinger Band	Neutral	 High above upper bollinger band(20,2). Average volume(5) is above 100,000.
Candlestick: Bullish Engulfing	Long	Bullish: Engulfing
Donchian Channels: High Above Upper Donchian Channels	Long	High crossed above the upper Donchian Channel(14,4)
MACD: Bullish MACD Crossover	Long	 MACD(12,26) diff line crossed above the MACD(12,26) signal line. MACD Histogram(12,26) is above 0.
Williams %R: Bearish Williams %R	Short	1. Williams %R(26) between 0 and -20. 2. Average volume(5) is above 100,000.

TRC SYNERGY BERHAD (5054.MY) **Y**Ĩ

TRC

Price updated at 01 Sep 2022 16:50

Last: 0.320	Change: -0.020	Volume: 50
Last: U.32U	Change (%): -5.88	Range: 0.320 - 0.320
TA Scanner Resu	lts based on historical data up	to 01 Sep 2022

TA Scanner Results based or	n historica	data up to 01 Sep 2022
Condition	Signal	Explanation
DM: Bullish Directional	Long	-DI(14) crossed below +DI(14)

Movement	Long	-DI(14) crossed below +DI(14)
Donchian Channels: High Above Upper Donchian Channels	Long	High crossed above the upper Donchian Channel(14,4)
MA: Bullish Price Crossover	Long	 Close price crossed above MA(40) within the last 1 day. Previous day close price is below the MA(10) for the last 5 days
Parabolic SAR: Bearish Parabolic SAR Reversal	Neutral	 Parabolic SAR 1 day ago above close price 1 day ago for the last 5 days. Parabolic SAR below close price
RSI: Short Term RSI 50 Bullish Crossover	Long	 RSI(20) crossed above 50 within the last 1 day and RSI(20) 1 day ago below 50 for the last 5 days. 2. Volume above average volume(125). Average volume(5) is above 100,000.
Volume: Volume Spike	Long	 Volume is more than 500% above average volume(10). Volume above 200000. Close price above 0.10
Williams %R: Bearish Williams %R	Short	1. Williams %R(26) between 0 and -20. 2. Average volume(5) is above 100,000.

AMMB HOLDINGS BERHAD (1015.MY) M

AMBANK

Trending

Price updated at 01 Sep 2022 16:59

	Change:	-0.220		Volume: 94,483
Last: 3.960	Change	(%): -5.	26	Range: 3.960 - 4.070
TA Scanner Resul	ts based	on historio	cal data	up to 01 Sep 2022
Condition		Signal		Explanation
Bollinger Band: Bullis Term Volatility Break	5	Long	1. Close band(33	e price above upper bollinger 3,1).

2. Volume above average volume(50). 3. Average volume(50) is above 300,000.

YTL POWER INTERNATIONAL
BERHAD (6742.MY)

YTI POWR

Price updated at (01 Sep 20)22 16:58		
L 0 740	Change:	-0.015	5	Volume: 20,319
Last: U. / 4U	Last: 0.740 Change		99	Range: 0.730 - 0.750
TA Scanner Results based on historical data up to 01 Sep 2022				
Condition		Signal		Explanation
Bollinger Band: Bulli Term Volatility Brea Trending	-	Long	band(3 2. Volui	e price above upper bollinger 3,1). me above average volume(50). age volume(50) is above 300,000.
Bollinger Band: Bulli Term Volatility Breal Trending		Long	band(3 2. Volui	e price above upper bollinger 3,1). me above average volume(10). age volume(10) is above 300,000.
Bollinger Band: High Above Upper Bollinger Band		Neutral		above upper bollinger band(20,2). age volume(5) is above 100,000.
Donchian Channels: High Above Upper Donchian Channels		Long	High cr Channe	ossed above the upper Donchian !(14,4)
MACD: Bullish MAC Crossover	D	Long	MACD(D(12,26) diff line crossed above the 12,26) signal line. D Histogram(12,26) is above 0.
		1		

PAPPAJACK BERHAD (0242.MY) **Y**ĩ

PPJACK

Parabolic SAR: Bearish

Parabolic SAR Reversal

Price updated at 01 Sep 2022 16:59

Last: 0.485	Change: -0.010	Volume: 33,670
Last: 0.403	Change (%): -2.02	Range: 0.480 - 0.500

TA Scanner Results based on historical data up to 01 Sep 2022

Neutral

Condition	Signal	Explanation	
Bollinger Band: Bullish Long Term Volatility Breakout and Trending	Long	"1. Close price above upper bollinger band(33,1). 2. Volume above average volume(50). 3. Average volume(50) is above 300,000."	
MA: Short Term Bullish Moving Average Crossover	Long	MA(10) crossed above MA(15) within the last 1 day.	
Volume: 10 Days large value Buy Up trade	Long	 "1. 150K value Buy Up greater than Sell Down by 20% for 10 days. 2. 50K-100K value Buy Up greater than Sell Down by 20% for 10 days. 3. Average volume(10) is above 1000000" 	
Volume: 5 Days large value Buy Up trade	Long	 "1. 150K value Buy Up greater than Sell Down by 20% for 5 days. 2. 50K-100K value Buy Up greater than Sell Down by 20% for 5 days. 3. Average volume(10) is above 1000000" 	

Disclaimer: The information on this page is provided as a service to readers. It does not constitute financial advice and/or any investment recommendations. Past performance is not indicative of future results. We assume no liability for damages resulting from or arising out of the use of such information. It would be best if you did your own research to make your personal investment decisions wisely or consult a licenced investment advisor.

Condition	Signal	Explanation
Bollinger Band: Bullish Short Term Volatility Breakout and Trending	Long	 Close price above upper bollinger band(33,1). Volume above average volume(10). Average volume(10) is above 300,000.
Bollinger Band: High Above Upper Bollinger Band	Neutral	 High above upper bollinger band(20,2). Average volume(5) is above 100,000.
Donchian Channels: High Above Upper Donchian Channels	Long	High crossed above the upper Donchian Channel(14,4)
MACD: Bullish MACD Crossover	Long	 MACD(12,26) diff line crossed above the MACD(12,26) signal line. MACD Histogram(12,26) is above 0.
Price: New 52 Week High	Long	 Stock reach a new 52 week high. Average volume(30) is above 50000.

FOREIGN CAPITAL INFLOWS TO BOLSTER MARKET -RAKUTEN

ccording to Kenny Yee, head of research at Rakuten Trade, the benchmark FBM KLCI is expected to be at the 1,600 to 1,650 level by year's end due to increased foreign capital inflow and improved corporate results. The growth momentum is anticipated to continue into the following year, with the barometer index likely to be more stable than it was this year. The net inflow of foreign funds has already reached RM8bil following the introduction of Rakuten Trade's currency facility here. It is a plus point since volatility is still low in Malaysia compared to the region. Next year will be even smoother with much better corporate earnings. For this year, even though there was still uncertainty in the market, coupled with the implementation of the prosperity tax (Cukai Makmur), the corporates had managed to record good earnings growth. Saying to watch out for next year as it's going to be much better as the inflationary pressure is still not as bad as in the developed countries. Over the short term, the Ringgit is still on the weak side. However, it is only weakening against the US dollar, whereas against the region's currencies it is strengthening. However once the US Federal Reserve has eased its quantitative tightening, then the Ringgit may rebound.

Tech stocks are currently "sexy" but his personal preference is banking stocks, real estate investment trusts and telco counters. The healthcare sector, especially rubber glove companies, still has a lot of uncertainty adding that fundamentally, things are still not that positive.

MARKET SENTIMENTS

Meanwhile, the brokerage has launched its enhanced foreign market service that includes the benefits of a FX facility. Investors can now convert funds between the ringgit and the US dollar via its iSpeed. my app and web platform. Conversions are made in real-time, at competitive rates and with no additional FX charges imposed on intercurrency trades. With the rollout, investors can now trade in either the ringgit or the US dollar at low brokerage rates of RM7 to RM100 or US\$1.88 to US\$25, respectively.

FRIDAY SEP 02, 2022 Invest | 22

According to Rakuten CEO Kazumasa Mise, almost 25,000 US trading accounts have been activated through Rakuten Trade since the service was first introduced in January and it has also served as a catalyst for new investors to test trading strategies on Bursa Malaysia before diversifying onto the US markets. To date, more than 85% of Rakuten Trade's clients trade first on Bursa Malaysia before going into US markets. The brokerage continues to record strong and steady trading growth on the New York Stock Exchange and Nasdaq.

FOREIGN FUND INFLOWS CONTINUED FOR SIXTH CONSECUTIVE WEEK – MIDF RESEARCH

According to MIDF Research, Bursa Malaysia continued to see foreign fund inflows for the sixth consecutive week for the week ended Aug 26, although at a much more moderated pace, with an inflow of RM355.1 million compared with the net inflow of RM615.5 million in the previous week. Malaysia was among five Asian exchanges which were in the positive region last week. Strong inflows were seen in South Korea (US\$463.7 million), India (US\$405.8 million), Thailand (US\$259.5 million) and Indonesia (US\$119.5 million).

In its weekly Fund Flow Report, the research house that said foreigners were net buyers on every trading day last week except on Wednesday, where they disposed of RM90.5 million worth of equities, while local institutions remain as net sellers. Foreign investors were net buyers on Monday (RM56.2 million) and Tuesday (RM14.2 million), and on Thursday (RM193 million) and Friday (RM71.7 million), respectively. However, local institutions remained net sellers for the seventh

MARKET SENTIMENTS

consecutive week at RM286.2 million. They have been net sellers for every trading day since Aug 3 before briefly turning into net buyers on Wednesday (Aug 24) at RM24.3 million. They were net sellers on Monday (RM92.4 million), Tuesday (RM40.4 million), Thursday (RM114.3 million) and Friday (RM63.5 million). Meanwhile, local retailers maintained their net buying spree for the third consecutive week at RM41.7 million. They bought RM128.6 million net from Monday to Wednesday before net selling RM87 million over the next two days.

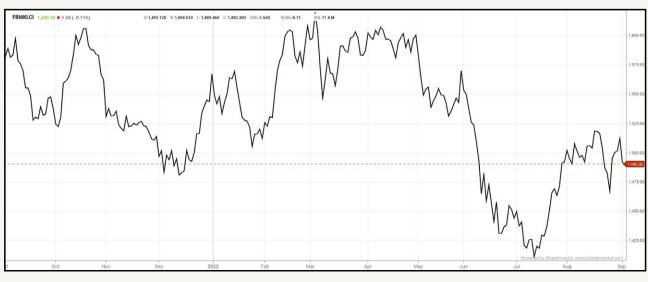
FRIDAY SEP 02, 2022 **Invest** | 23

To date, international funds have been net buyers in Bursa Malaysia for 23 out of the 34 weeks of 2022, with a total net inflow of RM7.97 billion. Local retailers have been net buyers for 22 out of 34 weeks of 2022 at RM1.8 billion year-to-date. On the other hand, local institutions were net sellers for 27 out of 34 weeks, with a total net outflow of RM9.76 billion. In terms of participation, there has been a decline in average daily trade value (ADTV) across the board, led by local institutions (-8.9 per cent), retailers (-2.97 per cent) and foreign investors (0.9 per cent).

EYE ON THE MARKETS

This week, on Friday (2Sept), the Ringgit opened at 4.4845 against the USD from 4.4740 on Monday (29Aug). Meanwhile, the Ringgit was 3.2001 to the Sing Dollar on Friday (2Sept). On Monday (29Aug), the FBM KLCI opened at 1486.52. As at Friday (2Sept) 10:00am, the FBM KLCI is up 3.82 points for the week at 1490.34. Over in US, the overnight Dow Jones Industrial Average closed up 145.99 points (+0.46%) to 31,656.42

whilst the NASDAQ shed 31.08 (-0.26%) to 11,785.13.



KLCI 1 Year Chart

REGIONAL MARKETS



Over 5 trading days

	\$	SHAREINVESTOR WEBPR step-by-step GUIDE
--	----	---

Price > Stock Prices
 Select Market: NASDAQ / NYSE / IDX / SET / HKEX / SGX (One bourse at a time)
 select Stocks Tab

ShareInvestor WebPro (www.shareinvestor.com/my)

select Ranking Top Gainers or Top Losers (Over 5 Trading Days)
 Mouse over Column Layout > select Edit Customs > select Name > select Last Done Price > select 5 Days Change > select 52 Weeks High > select 52 Weeks Low > Mouse Over Column Layout > select Custom

				NASD/	AQ (USD)	NASDAQ (USD)												
	Top Gainers					Top Losers												
NameLast DoneChange Over 5 Days52 Weeks High52 Weeks LowNameLast DoneChange Over 5 Days52 Weeks High52 Weeks Low																		
SHIFTPIXY INC	20.580	+20.365	2.030	0.172	BOOKING HOLDINGS INC	1,852.510	-156.030	2,715.660	1,669.340									
PINDUODUO INC SPON ADS EACH REP 4	71.420	+11.590	109.790	23.210	MONGODB INC	241.110	-122.630	590.000	213.390									
ORD SHS					MONOLITHIC POWER SYSTEM INC	425.470	-88.960	580.000	348.020									
BELITE BIO INC SPON ADS EACH REP 1 ORD SHS	36.700	+11.280	44.700	8.800	MERCADOLIBRE INC	858.790	-60.390	1,970.130	600.685									
FORMA THERAPEUTICS HLDGS INC	20.240	+7.890	25.210	4.950	MICROSTRATEGY	220.920	-51.890	891.380	134.090									
APELLIS PHARMACEUTICALS INC	63.580	+7.750	69.980	27.500														
NYSE (USD)																		

Top Gainers												
Last Done	Change Over 5 Days	52 Weeks High	52 Weeks Low									
341.120	+13.620	361.250	249.565									
314.000	+6.000	314.000	209.900									
71.320	+3.720	71.550	45.850									
300.120	+3.550	463.590	283.030									
74.480	+3.430	77.470	51.450									
_	341.120 314.000 71.320 300.120	Last Done Over 5 Days 341.120 +13.620 314.000 +6.000 71.320 +3.720 300.120 +3.550	Last Done Over 5 Days 52 weeks High 341.120 +13.620 361.250 314.000 +6.000 314.000 71.320 +3.720 71.550 300.120 +3.550 463.590									

Top Losers												
Name	Last Done	Change Over 5 Days	52 Weeks High	52 Weeks Low								
BERKSHIRE HATHAWAY INC	424,289.980	-11,911.020	544,389.260	396,500.000								
NVR INC	4,116.660	-248.330	5,982.445	3,576.010								
METTLER-TOLEDO INTERNATIONAL INC	1,208.330	-115.630	1,714.750	1,082.780								
AMTD DIGITAL INC SPON ADS EACH REP 0.4 ORD SHS	112.200	-58.800	2,555.300	12.050								
TRANSDIGM GROUP INC	605.430	-48.700	686.060	500.080								

IDX (Rupiah)												
	Top Gaine	ers			Top Losers							
Name	Last Done	Change Over 5 Days	52 Weeks High	52 Weeks Low	Name	Last Done	Change Over 5 Days	52 Weeks High	52 Weeks Low			
INDO TAMBANGRAYA MEGAH TBK.	40,200.000	+1700.000	41,275.000	16,250.000	GUDANG GARAM TBK.	23,800.000	-1,250.000	36,050.000	23,500.000			
ASURANSI TUGU PRATAMA INDONE- SIA TBK.	2,600.000	+790.000	2,930.000	1,285.000	DIAN SWASTATIKA SENTOSA TBK	31,850.000	-900.000	56,400.000	17,475.000			
					MD PICTURES TBK.	2,500.000	-470.000	3,100.000	332.000			
PRATAMA ABADI NUSA INDUSTRI TBK.	1,880.000	+715.000	1,955.000	18.614	BANK JAGO TBK.	8,250.000	-450.000	19,500.000	6,600.000			
AKASHA WIRA INTERNATIONAL TBK.	6,875.000	+700.000	7,925.000	2,500.000	ASURANSI BINA DANA ARTA TBK.	5,700.000	-350.000	9,275.000	5,450.000			
INDO KORDSA TBK.	8,750.000	+425.000	13,750.000	5,500.000								

Top GainersTop LosersNameLast DoneChange Over 5 Days52 Weeks High52 Weeks LowNameLast DoneChange Over 5 Days52 Weeks High52 Weeks LowOHTL460.00+32.00468.00300.00DELTA524.00-34.00790.00287.00NSI148.500+8.500186.00077.000JTS77.250-17.750594.000467.50AYUD50.750+6.75055.00031.000INSURE418.000-14.000700.00022.000BUI24.900+5.50044.75010.700BE854.50055.50052.00023.100		SET (Thai Baht)											
Name Last Done Over 5 Days 52 weeks High 52 weeks Low Name Last Done Over 5 Days 52 weeks High 52 weeks Low OHTL 460.000 +32.000 468.000 300.000 DELTA 524.000 -34.000 790.000 287.000 NSI 148.500 +85.00 186.000 77.000 JTS 77.250 -17.750 594.000 467.50 AYUD 50.750 +6.750 55.000 31.000 INSURE 418.000 -14.000 700.000 22.000		Top Gainers				Top Losers							
NSI 148.500 +6.750 55.000 31.000 JTS 77.250 -17.750 594.000 46.750 22.000	Name	Last Done	Over 5				Name	Last Done	Over 5				
AYUD 50.750 +6.750 55.000 31.000 INSURE 418.000 -14.000 700.000 22.000	OHTL	460.000	+32.000	468.000	300.000		DELTA	524.000	-34.000	790.000	287.000		
	NSI	148.500	+8.500	186.000	77.000		JTS	77.250	-17.750	594.000	46.750		
BUI 24.900 +5.500 44.750 10.700 BE8 54.500 -5.750 62.000 23.100	AYUD	50.750	+6.750	55.000	31.000		INSURE	418.000	-14.000	700.000	22.000		
	BUI	24.900	+5.500	44.750	10.700		BE8	54.500	-5.750	62.000	23.100		
SMK 6.200 +3.460 30.500 2.500 AEONTS 162.500 -5.500 209.000 152.000	SMK	6.200	+3.460	30.500	2.500		AEONTS	162.500	-5.500	209.000	152.000		

	HKEX (HKD)												
		[*]											
Name	Last Done	Change Over 5 Days	52 Weeks High	52 Weeks Low	Name	Last Done	Change Over 5 Days	52 Weeks High	52 Weeks Low				
CHINA TOURISM GROUP DUTY FREE CORP	171.000	+13.000	182.300	120.000	ORIENT OVERSEAS INT	160.000	-61.000	284.800	111.300				
ZTO EXPRESS (CAYMAN) INC	210.200	+10.000	261.200	141.200	BYD COMPANY LIMITED	232.600	-29.600	333.000	165.000				
KOOLEARN TECHNOLOGY HLDG LTD	30.250	+9.650	33.300	2.840	TRIP COM GROUP LTD	198.000	-25.000	261.200	123.300				
POLY PROPERTY SERVICES CO LTD	46.600	+6.300	65.900	38.100	HONG KONG EXCHANGES & CLEARING	311.400	-20.200	515.000	311.400				
HANGZHOU TIGERMED CONSULTING CO LTD	76.650	+4.350	177.000	66.150	YUM CHINA HOLDINGS INC	387.800	-13.600	500.000	281.000				

SGX (SGD)												
	Top Gainers	[_]			Top Losers							
Name	Last Done	Change Over 5 Days	52 Weeks High	52 Weeks Low	Name	Last Done	Change Over 5 Days	52 Weeks High	52 Weeks Low			
JMH USD	54.340	+2.980	62.100	49.500	DBS	32.550	-0.450	37.490	29.180			
KEPPEL CORP	7.410	+0.330	7.450	5.040	VENTURE	18.130	-0.430	19.520	16.240			
IFAST	4.660	+0.230	10.100	3.700	AEM USD	3.270	-0.330	3.910	3.260			
MICRO-MECHANICS	3.250	+0.170	3.450	2.900	UOB	27.180	-0.330	33.330	25.280			
JARDINE C&C	33.420	+0.160	34.000	18.930	SGX	9.490	-0.200	10.300	8.930			

Disclaimer: The information on this page is provided as a service to readers. It does not constitute financial advice and/or any investment recommendations. Past performance is not indicative of future results. We assume no liability for damages resulting from or arising out of the use of such information. It would be best if you did your own research to make your personal investment decisions wisely or consult a licenced investment advisor.

HIGHER RATES & LONGER PERIOD



Pankaj C Kumar

Pankaj is a former CIO and Head of Research, presently focused on economic, market and corporate analyses. The views expressed here are entirely the writer's own. The Jackson Hole Symposium held last week rattled markets as the Fed Chair, Jerome Powell, was seen turning ultra-hawkish with his comments that the Federal Reserve will continue its battle against inflation "until the job is done" of getting the core Personal Consumption Expenditure (PCE) back to its 2% target. Powell also commented that the cost of bringing down inflation will "bring some pain to households and businesses" as higher rates for a longer period will be necessary to contain inflationary pressure. Stocks tanked and bond yields rose while Dollar resumed its uphill climb.

ECONOMY

Out of the US, according to the US Bureau of Economic Analysis, the July headline and core PCE moderated with a y-o-y increase of 6.3% and

4.6% from 6.8% and 4.8% seen in the preceding month respectively. The core PCE was also marginally lower than market expectations of a 4.7% increase. In other news, the Conference Board's August Consumer Confidence data was surprisingly stronger, coming in at 103.2, and well above the market's forecast of 98.0 and July's reading of 95.3.

FRIDAY SEP 02, 2022 Invest | 26

Meanwhile, the Eurozone inflation print remains red-hot with the August Consumer Price Index (CPI) rising 9.1% y-o-y, while core inflation surged 4.3% y-o-y. As a result, the market is now increasingly pricing a 75bps hike with the European Central Bank (ECB) meeting next Thursday, Sept 8. Meanwhile, the August Final Eurozone S&P Global Manufacturing Purchasing Managers' Index (PMI) eased to 49.6, a fresh 26-month low, from 49.8 in the preceding month. Out of China, the August Manufacturing PMI rose to 49.4 and 52.6 from last month's reading of 49.0 but the Non-Manufacturing PMI eased to 52.6 from 53.8 in July.

Locally, Malaysia's headline and core inflation prints continue to scale new heights as the former rose by 4.4% y-o-y in July, matching market expectations, while the latter increased by 3.4% y-o-y, accelerating further from the 3.0% y-o-y rise in June. Year-to-date, the headline, and core inflation prints are higher by 2.8% and 2.3% and within the Bank Negara's guidance of between 2.2%-3.2% and 2%-3% respectively. On a positive note, the Producer Price Index (PPI) for July came off sharply with an increase of 7.6% y-o-y as compared with a 10.9% jump in the preceding month. In other news, the August S&P Global Manufacturing PMI for Malaysia dropped to 50.3 from 50.6 in July.

Meanwhile, Malaysia's banking sector saw loan growth for July expanding by 5.9% y-o-y, with household loan growth rising by 6.1% y-o-y while businesses saw healthy loan growth of 5.8% y-o-y. However, the Gross Impaired Loans ratio rose marginally to 1.85% from June's level of 1.78%.

In other news, Petronas reported a spectacular 2Q report card as revenue surged to RM93.9bil, up 18.5% q-o-q and 63.5% y-o-y, while net profit, although down by 1.9% q-o-q to RM23bil, surged 138.6% y-o-y. The strong performance has enabled Petronas to announce a second RM25bil dividend to the government, bringing the year-to-date total to RM50bil.

FRIDAY SEP 02, 2022 Invest | 27

CORPORATE

Sime Darby Property has decided to exercise a call option that will enable it to purchase a 948.8-acre landbank located at Mukim of Kapar, Klang, from Sime Darby for a total cash consideration of RM618mil or just under RM15psf. Icon Offshore has entered into an agreement with ADES Arabia Holding for the latter to acquire the company's jackup rig, Perisai Pacific 101, for US\$85mil. The sale will enable Icon Offshore to realize a gain on disposal of RM185.5mil or 6.9 sen per share. In contract news, Citaglobal won a RM373.5mil contract for the engineering, procurement, and construction (EPC) contract to provide design, construction, and equipping work for Phase 1 of the Perlis Inland Port. Meanwhile, Muhibbah Engineering as a lead partner in a consortium has secured a RM240mil contract for the provision of procurement, construction, and commissioning of Module 9 and Pipeline for Integrated Bekok Oil Project, offshore Terengganu, from Petronas CARIGALI Sdn. Bhd. In other contract news, Inta Bina won a RM137.8mil construction contract from Selangor Dredging for the main building works for 26 units of three-storey super-link homes and six blocks of three and four-storey condo villa with some 196 units, located in Gombak, Selangor.

EQUITY

The Fed's ultra-hawkish stance and determination to bring core PCE down to 2% as well as expectations that the Fed Fund Rate will be at a higher level and for a longer period saw investors taking bets off the table with equity markets mostly down for the week. Except for a flat close on Mumbai's SENSEX Index, all other markets fell for the week with losses ranging between 0.2% to as much as 4.9% on the Nasdaq Composite Index. The local bourse too closed on a weaker note, losing 3.54 pts or 0.2% to close at 1,491.95 pts.

For the holiday-shortened week ended August 30, foreign market participants stepped up their buying interest with a net inflow of RM545.8mil, while both the local institutions and retailers emerged as

net sellers with an outflow of RM498.8mil and RM47mil respectively. For August, foreigners net purchased some RM2.05bil worth of Malaysian stocks, while retailers too were marginal net buyers with an inflow of RM141.1mil. This left the local institutions sustaining their net selling position in the market with an outflow of RM2.19bil. Year-to-date, both the foreign institutions and retailers are net buyers with an inflow of RM8.26bil and RM1.83bil respectively, while local institutions are net sellers with an outflow of RM10.09bil.

FRIDAY SEP 02, 2022 Invest | 28

EYE ON WEEK AHEAD

Later today, the US Bureau of Labor Statistics will be releasing the August jobs report, with the market looking at Non-Farm Payrolls to drop to 300,000 from last month's massive 528,000 addition. The unemployment rate is seen steady at 5.3% while Average Hourly Earnings is seen rising by 5.3%

y-o-y. On Monday, Sept 5, the Eurozone S&P Global Composite PMI is due while the next day will see the Reserve Bank of Australia making its decision on the Official Cash Rate, by raising it by another 50bps to 2.35%. Over from the US, the Institute for Supply Management's (ISM) Services PMI is expected to be released. On Wednesday, Sept 7, China will be releasing the August external trade performance while the Bank of Canada is expected to raise its benchmark rate by another 75bps to 3.25%, taking the BoC's total rate hikes for the year to a full 3.00%. Over in the US, the Fed will also be releasing the Beige Book, providing an update on the latest US economic conditions.

Locally, on Wednesday, Sept 7, Bank Negara will be releasing the international reserves position as at 30 August 2022, while on Thursday, Sept 8, all eyes will be on the Monetary Policy Committee's press statement as it concludes the two-day meeting with high conviction that the Overnight Policy Rate (OPR) will be raised for the third time with another 25bps hike to 2.5%, bringing the cumulative rate hikes to 75bps year-to-date.

WHEN SILENCE IS NOT GOLDEN



Devanesan Evanson

Chief Executive Officer, Minority Shareholders Watch Group n 19 August 2022, news started making the rounds in news outlets and social media that GDB Holdings Berhad, a Bursa Malaysia-listed construction firm had suspended its work on the 8 Conlay project site at Jalan Conlay, Kuala Lumpur. With a contract value of approximately RM1.25 billion, the 8 Conlay development is the single-largest project ever undertaken by GDB.



A stroll down Jalan Conlay, Kuala Lumpur on 22 August 2022 (Monday) afternoon showed little construction activities taking place at the 8 Conlay project site.

When GDB was awarded the project in November 2020, it was appointed as the main contractor

FROM THE OBSERVER

of the project to complete the remaining main building works for 8 Conlay. The contract was to last for 32 months and was slated to be completed by 22 September 2023. So far, GDB has been tight-lipped on what has transpired between them and the client. According to some news outlets (e.g., Nanyang Business Daily, Sin Chew Daily), a GDB's spokesperson had apparently confirmed the work suspension to a local financial daily but no further details were divulged. To add further concern to shareholders, the financial daily later retracted the report just hours after it circulated on the internet.

Meanwhile, KSK Land Sdn Bhd, the developer of 8 Conlay had dismissed market talks that the project is facing work suspension. Before this, the developer had refuted talks of financial distress, stressing that it had not missed or defaulted on loan repayments. At the time of writing this article, GDB has not issued any official announcement, statement, or press release related to the rumour of the work suspension on the 8 Conlay project site. As of 30 June 2022, GDB's outstanding order book amounted to RM1.23 billion consisting of construction works for Park Regent at Desa ParkCity, Perla Ara Sentral in Ara Damansara, Hyatt Centric Hotel in Kota Kinabalu, Sabah and 8 Conlay.

SHOULD AN ANNOUNCEMENT HAVE BEEN MADE?

The latest development at GDB has raised doubts about whether the construction firm should announce to Bursa Malaysia given the materiality of the work suspension on its business. Rumour of this adverse development had unnerved investors. On 19 August, GDB's share price tumbled by 17% to an intraday low of 22 sen from the previous closing of 26.5 sen. The counter was down by 15% and settled at 22.5 sen at end of the trading day. At the same time, 21.05 million shares changed hands on 19 August, compared to the 1.1 million shares the day before. Share price of GDB slid further to 19 sen on 25 August.

While it is hard to draw a causal link between GDB's recent sharp drop in share price and the work suspension, the stock price reaction may

FROM THE OBSERVER

have been due to the market not taking GDB's reticence lightly. As per Chapter 9 - Continuing Disclosure of Bursa Malaysia Securities Listing Requirements (LRs), a listed issuer must, in accordance with LRs, disclose to the public all material information necessary for informed investing and take reasonable steps to ensure that all who invest in its securities enjoy equal access to such information. As a rule of thumb, information is considered material if it is reasonably expected to have a material effect on the price, value or market activity of securities, or influence the decision or action of shareholders. The information which concerns the listed issuer's business, financial condition, prospects, or which relates to dealings with employees, suppliers, and customers is considered material for public disclosure and knowledge.

FRIDAY SEP 02, 2022 **Invest** | 31

Furthermore, PLCs must ensure that the disclosure of material information shall not be made individually or selective basis to analysts, shareholders, journalists et cetera unless the information has previously been fully disclosed and disseminated to the public. Having said that, things may not be as straightforward in practice. Subject to the board and management's discretion, PLCs may temporarily refrain from publicly disclosing material information if they deem the immediate disclosure of such information would jeopardise their ability to pursue its corporate objectives, or when things are in a state of flux and a more appropriate moment for disclosure is imminent.

BLEAK NEAR-TERM PROSPECT

Financially, GDB remained profitable over the three-months ended 30 June 2022 (Q2FY2022), despite a sharp margin squeeze. Its quarterly revenue jumped 83% to RM147.5 million from RM80.72 million the year before, while net profit was lower at RM3.44 million compared to RM4.92 million earlier. For the first six months of FY2022, GDB's revenue had jumped by 65% to RM316.47 million but with a lower profit of RM11.25 million (Q2FY2021: RM13.72 million). The decline in profit was mainly due to lower profit margins from ongoing projects because of the increase in building material prices and labour costs. It also in-

FROM THE OBSERVER

curred higher project preliminaries and staff costs due to the prolonged contract duration arising from lockdown measures imposed earlier. For the three-months ended 30 June, GDB had incurred net operating cash outflow of RM24.53 million, as compared to net operating cash inflow of RM18.44 million a year ago.

Overall, it anticipates a challenging outlook for FY2022 due to prolonged labour shortage issues, higher construction costs and higher preliminaries resulting from the prolonged construction period which has exerted pressure on its profitability for ongoing projects. Some analysts hold a bearish view on GDB's near-term prospects. Hong Leong Investment Bank (HLIB) has downgraded the stock to "sell" from "hold", and cut the target price by 26 sen to 15 sen. Likewise, TA Securities also downgraded GDB to "sell" from "buy" with a revised target price of 21 sen – a 32 sen cut from 53 sen projected earlier. The research house announced the cessation of coverage of the counter "due to the lack of access to management".

The phrase 'lack of access to management' is a worrying pronouncement by a research firm. While the rumours of the stopwork order on the 8 Conlay project have not been clarified, confirmed or denied by the management, analysts may have already priced in this uncertainty into their projection. HLIB estimated that the 8 Conlay project formed about a third of GDB's unbilled orderbook with receivables plus contract assets of about RM100 million. The analyst anticipated slower financial recognition of the said project, reduced GDB's margin assumptions and was cautious on orderbook replenishment amid a challenging tender environment. The research house slashed GDB's FY2022, 2023, and 2024 forecasts by 39.6%, 42.5% and 28.1% respectively. Meanwhile, TA Securities took a conservative approach by removing the outstanding order book value of the 8 Conlay project from its projection, and slashed the earnings forecasts for FY2022, 2023, and 2024 by 57.6%, 62.3% and 39.8% respectively.

FRIDAY SEP 02, 2022 **Invest** | 32

CONCLUSION

The decision to withhold certain information from the investing public may be due to confidentiality. However, minority shareholders expect PLCs to confirm, clarify or deny pricesensitive information that is floating around. Silence is said to be golden but sometimes silence gives rise to suspicions. Rumours abound when there is a vacuum of information.

(Inve\$t Note: This MSWG article is at Friday August 26. A news report titled '<u>8 Conlay's full completion would depend on talks</u> <u>between the contractor and developer</u>' appeared in NST dated August 30)

This article appeared in the The Observer, a weekly newsletter published by The Minority Shareholders Watch Group (MSWG) and reproduced here with their permission.

Do follow MSWG's Twitter account at @MSWGMalaysia and share your thought on their tweets from time to time.



INSIDER ACTIVITY

IN: Insider Activity shows the trades made by substantial shareholders or directors of the company. Purchases by the directors and company share buyback may indicate the share price is undervalued and brings confidence to the price trend of the share price.



ShareInvestor WebPro > Fundamental > Insider Trades > click Search tab > Select Bursa > click Stock name > scroll up and leave at <Select Counter> Type Date Range for Announcement Date > click Search

Netice Devied is 24 Avenue	-+ 2022 27	A				/			
Notice Period is 21 Augus	Stock	Buyer/ Seller Name [Classification]	Bought / (Sold) ['000]	No. of S After ['00	Trade		Notice Period is 21 Augus	Stock	August 2022 Buyer/ Seller Name [Classification]
, i i i i i i i i i i i i i i i i i i i	Name		Total	Total	% Held			Name	
18 Aug 2022 - 18 Aug 2022	3A	MR TEO KWEE HOCK [SSH]	96	48,772	9.973		19 Aug 2022 - 19 Aug 2022	CCB	JARDINE MATHESON HOLDINGS LIMITED [SSH]
22 Aug 2022 - 22 Aug 2022	ABMB	EMPLOYEES PROVIDENT FUND BOARD [SSH]	-142	163,969	10.592		19 Aug 2022 - 19 Aug 2022	CCB	JMH INVESTMENTS LIMITED [SSH]
19 Aug 2022 - 19 Aug 2022	ABMB	EMPLOYEES PROVIDENT FUND BOARD [SSH]	-90	164,111	10.601		19 Aug 2022 - 19 Aug 2022	CCB	JSH ASIAN HOLDINGS LIMITED [SSH]
18 Aug 2022 - 18 Aug 2022	ABMB	EMPLOYEES PROVIDENT FUND BOARD [SSH]	-500	164,201	10.607		19 Aug 2022 - 19 Aug 2022	CHINHIN	DATUK SERI CHIAU BENG TEIK JP [SSH]
17 Aug 2022 - 17 Aug 2022	ABMB	EMPLOYEES PROVIDENT FUND BOARD [SSH]	-540	164,701	10.639	1 -	19 Aug 2022 - 19 Aug 2022	CHINHIN	DATUK SERI CHIAU BENG TEIK JP [DIR/CEO]
22 Aug 2022 - 22 Aug 2022	AIRPORT	EMPLOYEES PROVIDENT FUND BOARD [SSH]	486	257,310	15.508	1 -	19 Aug 2022 - 19 Aug 2022	CHINHIN	MR CHIAU HAW CHOON [DIR/CEO]
19 Aug 2022 - 19 Aug 2022	AIRPORT	EMPLOYEES PROVIDENT FUND BOARD [SSH]	112	256,823	15.479		19 Aug 2022 - 19 Aug 2022	CHINHIN	MR CHIAU HAW CHOON [SSH]
22 Aug 2022 - 22 Aug 2022	AIRPORT	KUMPULAN WANG PERSARAAN (DIPERBADANKAN) [SSH]	367	98,455	5.934		19 Aug 2022 - 19 Aug 2022	CHINHIN	PP CHIN HIN REALTY SDN. BHD. [SSH]
18 Aug 2022 - 18 Aug 2022	AIRPORT	EMPLOYEES PROVIDENT FUND BOARD [SSH]	388	256,712	15.472		19 Aug 2022 - 19 Aug 2022	CHINHIN	DATIN SERI WONG MEE LENG [SSH]
19 Aug 2022 - 19 Aug 2022	AIRPORT	KUMPULAN WANG PERSARAAN (DIPERBADANKAN) [SSH]	73	98,088	5.912		25 Aug 2022 - 25 Aug 2022	CIMB	KUMPULAN WANG PERSARAAN (DIPERBADANKAN) [SSH]
17 Aug 2022 - 17 Aug 2022	AIRPORT	EMPLOYEES PROVIDENT FUND BOARD [SSH]	270	256,324	15.449		24 Aug 2022 - 24 Aug 2022	CIMB	KUMPULAN WANG PERSARAAN (DIPERBADANKAN) [SSH]
22 Aug 2022 - 22 Aug 2022	ALLIANZ	EMPLOYEES PROVIDENT FUND BOARD [SSH]	4	12,434	6.987		23 Aug 2022 - 23 Aug 2022	CIMB	KUMPULAN WANG PERSARAAN (DIPERBADANKAN) [SSH]
19 Aug 2022 - 19 Aug 2022	ALLIANZ	EMPLOYEES PROVIDENT FUND BOARD [SSH]	0.6	12,430	6.985		18 Aug 2022 - 18 Aug 2022	CIMB	KUMPULAN WANG PERSARAAN (DIPERBADANKAN) [SSH]
18 Aug 2022 - 18 Aug 2022	ALLIANZ	EMPLOYEES PROVIDENT FUND BOARD [SSH]	19	12,429	6.984		17 Aug 2022 - 17 Aug 2022	CIMB	EMPLOYEES PROVIDENT FUND BOARD [SSH]
17 Aug 2022 - 17 Aug 2022	ALLIANZ	EMPLOYEES PROVIDENT FUND BOARD [SSH]	5	12,410	6.973		16 Aug 2022 - 16 Aug 2022	CIMB	EMPLOYEES PROVIDENT FUND BOARD [SSH]
23 Aug 2022 - 23 Aug 2022	AMBANK	EMPLOYEES PROVIDENT FUND BOARD [SSH]	1,000	341,927	10.322		15 Aug 2022 - 15 Aug 2022	CIMB	EMPLOYEES PROVIDENT FUND BOARD [SSH]
22 Aug 2022 - 22 Aug 2022	AMBANK	EMPLOYEES PROVIDENT FUND BOARD [SSH]	1,000	340,927	10.29		17 Aug 2022 - 17 Aug 2022	CLMT	EMPLOYEES PROVIDENT FUND BOARD [SSH]
19 Aug 2022 - 19 Aug 2022	AMBANK	EMPLOYEES PROVIDENT FUND BOARD [SSH]	930	339,927	10.259		24 Aug 2022 - 24 Aug 2022	CNOUHUA	MR CHIN KUAN HAOK @ CHEN KOH FOOK [SSH]
18 Aug 2022 - 18 Aug 2022	AMBANK	EMPLOYEES PROVIDENT FUND BOARD [SSH]	2,300	338,997	10.23		16 Aug 2022 - 16 Aug 2022	CNOUHUA	MR CHIN KUAN HAOK @ CHEN KOH FOOK [SSH]
17 Aug 2022 - 17 Aug 2022	AMBANK	EMPLOYEES PROVIDENT FUND BOARD [SSH]	-507	336,697	10.16		17 Jun 2022 - 19 Aug 2022	CNOUHUA	MR CHIN KUAN HAOK @ CHEN KOH FOOK [SSH]
22 Aug 2022 - 22 Aug 2022	ANCOMNY	MR LEE CHEUN WEI [SSH]	70	59,905	6.904		23 Aug 2022 - 23 Aug 2022	CTOS	EMPLOYEES PROVIDENT FUND BOARD [SSH]
22 Aug 2022 - 22 Aug 2022	ANCOMNY	MR LEE CHEUN WEI [DIR/CEO]	70	59,905	6.904		18 Aug 2022 - 18 Aug 2022	CTOS	EMPLOYEES PROVIDENT FUND BOARD [SSH]
19 Aug 2022 - 23 Aug 2022	ANCOMNY	DATO' SIEW KA WEI [SSH]	105	185,854	21.427		23 Aug 2022 - 23 Aug 2022	DAYANG	URUSHARTA JAMAAH SDN. BHD. [SSH]
19 Aug 2022 - 23 Aug 2022	ANCOMNY	DATO SIEW KA WEI [DIR/CEO]	105	185,854	21.427		22 Aug 2022 - 22 Aug 2022	DAYANG	URUSHARTA JAMAAH SDN. BHD. [SSH]
19 Aug 2022 - 19 Aug 2022	APM	EMPLOYEES PROVIDENT FUND BOARD [SSH]	-74	10,679	5.463		19 Aug 2022 - 19 Aug 2022	DAYANG	URUSHARTA JAMAAH SDN. BHD. [SSH]
18 Aug 2022 - 18 Aug 2022	APM	EMPLOYEES PROVIDENT FUND BOARD [SSH]	-100	10,753	5.501		18 Aug 2022 - 18 Aug 2022	DAYANG	URUSHARTA JAMAAH SDN. BHD. [SSH]
17 Aug 2022 - 17 Aug 2022	APM	EMPLOYEES PROVIDENT FUND BOARD [SSH]	-100	10,853	5.552		18 Aug 2022 - 18 Aug 2022	DLADY	AMANAHRAYA TRUSTEES BERHAD - AMANAH SAHAM
23 Aug 2022 - 25 Aug 2022	ASIAFLE	ABIGAIL P. JOHNSON [SSH]	-128	11,855	6.086	-			BUMIPUTERA [SSH]
23 Aug 2022 - 25 Aug 2022	ASIAFLE	FMR LLC [SSH]	-128	11,855	6.086	-	17 Aug 2022 - 17 Aug 2022	DPHARMA	EMPLOYEES PROVIDENT FUND BOARD [SSH]
23 Aug 2022 - 25 Aug 2022	ASIAFLE	FIDELITY MANAGEMENT & RESEARCH COMPANY LLC [SSH]	-128	11,204	5.752	-	19 Aug 2022 - 19 Aug 2022	DRBHCOM	EMPLOYEES PROVIDENT FUND BOARD [SSH]
19 Aug 2022 - 22 Aug 2022	ASIAFLE	FMR LLC [SSH]	-288	11,983	6.152		18 Aug 2022 - 18 Aug 2022	DRBHCOM	EMPLOYEES PROVIDENT FUND BOARD [SSH]
19 Aug 2022 - 22 Aug 2022	ASIAFLE	ABIGAIL P. JOHNSON [SSH]	-288	11,983	6.152	-	17 Aug 2022 - 17 Aug 2022	DRBHCOM	EMPLOYEES PROVIDENT FUND BOARD [SSH]
19 Aug 2022 - 22 Aug 2022	ASIAFLE	FIDELITY MANAGEMENT & RESEARCH COMPANY LLC [SSH]	-288	11,332	5.818	-	22 Aug 2022 - 22 Aug 2022	DSONIC	URUSHARTA JAMAAH SDN. BHD. [SSH]
22 Aug 2022 - 22 Aug 2022	ASTRO	EMPLOYEES PROVIDENT FUND BOARD ("EPF") [SSH]	-316	343,614	6.59	-	24 Aug 2022 - 24 Aug 2022	DSONIC	DATUK HAJI ABU HANIFAH BIN NOORDIN [SSH]
19 Aug 2022 - 19 Aug 2022	ASTRO	EMPLOYEES PROVIDENT FUND BOARD ("EPF") [SSH]	-356	343,930	6.596		23 Aug 2022 - 23 Aug 2022	DSONIC	DATUK HAJI ABU HANIFAH BIN NOORDIN (SSH)
18 Aug 2022 - 18 Aug 2022	ASTRO	EMPLOYEES PROVIDENT FUND BOARD ("EPF") [SSH]	-2,000	344,285	6.602	-	22 Aug 2022 - 22 Aug 2022	DSONIC	DATUK HAJI ABU HANIFAH BIN NOORDIN [SSH]
16 Aug 2022 - 16 Aug 2022	ASTRO	EMPLOYEES PROVIDENT FUND BOARD ("EPF") [SSH]	-180	346,285	6.641	-	17 Aug 2022 - 17 Aug 2022	DSONIC	URUSHARTA JAMAAH SDN. BHD. [SSH]
15 Aug 2022 - 15 Aug 2022	ATRIUM	MITSUI SUMITOMO INSURANCE COMPANY LIMITED [SSH]	5,500	20,872	8.5		22 Aug 2022 - 22 Aug 2022	ENGTEX	DATIN YAP SENG KUAN [DIR/CEO]
16 Aug 2022 - 16 Aug 2022	AXIATA	EMPLOYEES PROVIDENT FUND BOARD [SSH]	-88	1,533,258	16.708	-	22 Aug 2022 - 22 Aug 2022	ENGTEX	DATIN YAP SENG KUAN (SSH)
18 Aug 2022 - 18 Aug 2022	AXREIT	EMPLOYEES PROVIDENT FUND BOARD [SSH]	-81	264,933	16.144	-	22 Aug 2022 - 22 Aug 2022	ENGTEX	DATO' NG HOOK [DIR/CEO]
17 Aug 2022 - 17 Aug 2022	AXREIT	EMPLOYEES PROVIDENT FUND BOARD [SSH]	-116	265,014	16.149		22 Aug 2022 - 22 Aug 2022 19 Aug 2022 - 19 Aug 2022	ENGTEX	DATO' NG HOOK [SSH]
24 Aug 2022 - 24 Aug 2022	BAUTO	KUMPULAN WANG PERSARAAN (DIPERBADANKAN) [SSH]	-34	61,339	5.28	-		ENGTEX	DATIN YAP SENG KUAN [DIR/CEO]
23 Aug 2022 - 23 Aug 2022	BAUTO	KUMPULAN WANG PERSARAAN (DIPERBADANKAN) [SSH]	-367	61,373	5.282		19 Aug 2022 - 19 Aug 2022	ENGTEX	DATO' NG HOOK [DIR/CEO]
19 Aug 2022 - 19 Aug 2022	BJFOOD	DATUK ZAINUN AISHAH BINTI AHMAD [DIR/CEO]	-100	165	0.047	-	19 Aug 2022 - 19 Aug 2022	ENGTEX	DATO' NG HOOK [SSH]
25 Aug 2022 - 25 Aug 2022	BORNOIL	MT 23 RESOURCES LTD [SSH]	-4,000	661,656	7.62		19 Aug 2022 - 19 Aug 2022	ENGTEX	DATIN YAP SENG KUAN (SSH)
25 Aug 2022 - 25 Aug 2022	BORNOIL	JANE BINTI RANJAH [SSH]	-4,000	661,656	7.62	-	22 Aug 2022 - 22 Aug 2022	F&N F&N	EMPLOYEES PROVIDENT FUND BOARD [SSH]
25 Aug 2022 - 25 Aug 2022	BORNOIL	DATO AWANG BIN AHMAD @ AWANG ARIFFIN [SSH]	-4,000	661,656	7.62	-	19 Aug 2022 - 19 Aug 2022	F&N	EMPLOYEES PROVIDENT FUND BOARD [SSH]
25 Aug 2022 - 25 Aug 2022	BORNOIL	AA DAMAI SENTRAL SDN BHD [SSH]	-4,000	661,656	7.62		18 Aug 2022 - 18 Aug 2022	F&N	EMPLOYEES PROVIDENT FUND BOARD [SSH]
24 Aug 2022 - 24 Aug 2022	BORNOIL	MT 23 RESOURCES LTD [SSH]	26,350	665,656	7.66		17 Aug 2022 - 17 Aug 2022 23 Aug 2022 - 23 Aug 2022	FFB	EMPLOYEES PROVIDENT FUND BOARD [SSH]
24 Aug 2022 - 24 Aug 2022	BORNOIL	JANE BINTI RANJAH [SSH]	26,350	665,656	7.66			FFB	EMPLOYEES PROVIDENT FUND BOARD [SSH]
24 Aug 2022 - 24 Aug 2022	BORNOIL	DATO AWANG BIN AHMAD @ AWANG ARIFFIN [SSH]	26,350	665,656	7.66		22 Aug 2022 - 22 Aug 2022 19 Aug 2022 - 19 Aug 2022	FIAMMA	MR NGO WEE BIN [SSH]
24 Aug 2022 - 24 Aug 2022	BORNOIL	AA DAMAI SENTRAL SDN BHD [SSH]	26,350	665,656	7.66	-	25 Aug 2022 - 19 Aug 2022	GAMUDA	
23 Aug 2022 - 23 Aug 2022	BORNOIL	MT 23 RESOURCES LTD [SSH]	33,950	639,306	7.36		25 Aug 2022 - 25 Aug 2022	GAMIODA	RAJA DATO' SERI ELEENA BINTI ALMARHUM SULTAN AZLAN MUHIBBUDDIN SHAH AL-MAGHFUR-LAH [DIR/CEO]
23 Aug 2022 - 23 Aug 2022	BORNOIL	AA DAMAI SENTRAL SDN BHD [SSH]	33,950	639,306	7.36		23 Aug 2022 - 23 Aug 2022	GAMUDA	EMPLOYEES PROVIDENT FUND BOARD (EPF BOARD) [SSH]
23 Aug 2022 - 23 Aug 2022	BORNOIL	JANE BINTI RANJAH [SSH]	33,950	639,306	7.36		24 Aug 2022 - 24 Aug 2022	GAMUDA	KUMPULAN WANG PERSARAAN (DIPERBADANKAN) [KWAP]
23 Aug 2022 - 23 Aug 2022	BORNOIL	DATO AWANG BIN AHMAD @ AWANG ARIFFIN [SSH]	33,950	639,306	7.36	-			
22 Aug 2022 - 22 Aug 2022	BORNOIL	DATUK JOSEPH LEE YOK MIN @ AMBROSE [DIR/CEO]	50	1,431,057	16.522	-	22 Aug 2022 - 22 Aug 2022	GAMUDA	EMPLOYEES PROVIDENT FUND BOARD (EPF BOARD) [SSH]
24 Aug 2022 - 25 Aug 2022	CCB	JARDINE STRATEGIC LIMITED [SSH]	240	95,480	94.774		23 Aug 2022 - 23 Aug 2022	GAMUDA	KUMPULAN WANG PERSARAAN (DIPERBADANKAN) [KWAP] [SSH]
24 Aug 2022 - 25 Aug 2022	CCB	JMH INVESTMENTS LIMITED [SSH]	240	95,480	94.774		19 Aug 2022 - 19 Aug 2022	GAMUDA	EMPLOYEES PROVIDENT FUND BOARD (EPF BOARD) [SSH]
22 Aug 2022 - 23 Aug 2022	ССВ	JARDINE CYCLE & CARRIAGE LIMITED [SSH]	312	95,241	94.537		18 Aug 2022 - 18 Aug 2022	GAMUDA	EMPLOYEES PROVIDENT FUND BOARD (EPF BOARD) [SSH]
22 Aug 2022 - 23 Aug 2022	CCB	JARDINE STRATEGIC SINGAPORE PTE LTD [SSH]	312	95,241	94.537	-	17 Aug 2022 - 17 Aug 2022	GAMUDA	EMPLOYEES PROVIDENT FUND BOARD (EPF BOARD) [SSH]
22 Aug 2022 - 23 Aug 2022	ССВ	JARDINE MATHESON HOLDINGS LIMITED [SSH]	312	95,241	94.537	-	22 Aug 2022 - 23 Aug 2022	GASMSIA	LEMBAGA TABUNG HAJI [SSH]
22 Aug 2022 - 23 Aug 2022	ССВ	JSH ASIAN HOLDINGS LIMITED [SSH]	312	95,241	94.537	-	22 Aug 2022 - 22 Aug 2022	GCAP	MR LEE POH HIN [SSH]
22 Aug 2022 - 23 Aug 2022	ССВ	JARDINE STRATEGIC LIMITED [SSH]	312	95,241	94.537	-	22 Aug 2022 - 24 Aug 2022	GTRONIC	MR NG KWENG CHONG [DIR/CEO]
22 Aug 2022 - 23 Aug 2022	ССВ	JMH INVESTMENTS LIMITED [SSH]	312	95,241	94.537	-	23 Aug 2022 - 23 Aug 2022	GUOCO	TAN SRI QUEK LENG CHAN [SSH]
19 Aug 2022 - 19 Aug 2022	ССВ	JARDINE CYCLE & CARRIAGE LIMITED [SSH]	198	94,928	94.227	-	23 Aug 2022 - 23 Aug 2022	GUOCO	HONG REALTY (PRIVATE) LIMITED [SSH]
19 Aug 2022 - 19 Aug 2022	ССВ	JARDINE STRATEGIC LIMITED [SSH]	198	94,928	94.227	-	23 Aug 2022 - 23 Aug 2022	GUOCO	KWEK HOLDINGS PTE LTD [SSH]
19 Aug 2022 - 19 Aug 2022	ССВ	JARDINE STRATEGIC SINGAPORE PTE LTD [SSH]	198	94,928	94.227		23 Aug 2022 - 23 Aug 2022	GUOCO	MR KWEK LENG BENG [SSH]
							22 May 2022 20 May 2022		

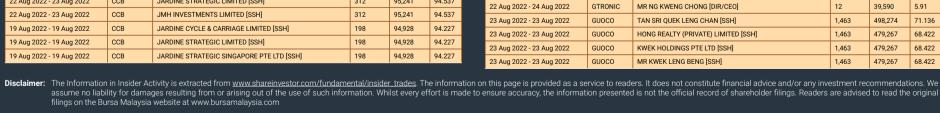




Purnell_Official



www.purnellwatches.com





Bought / (Sold)

['000]

Total

198

198

198

323,81

323,817

323,817

323,817

323,817

323,817

188

166

161

1,260

-5,131

-4,000

-5,000

158

3,183

4.800

38,921

547

1,448

-327

-1,673

-3,239

500

12

946

-12

-300

-150

400

400

400

400

-600

300

300 300

300

257

257

257

257

26

46

31

296

254

1,500

-200

-1,384

-333

1,622

-839

-29

-1,029

775

-426 160 No. of Shares After Trade

['000]

Held

94.227

94.227

94.227

51.572

51.572

42.425 42.425

36.594

36.594

6.77 6.77

6.77

6.77

15.36

15.37 15.41

13.484

11.521

5.218

11.045

6.391

6.367

7.23

7.26

7.4

7.68

7.797

9.494

10.827

10.804 10.82

9.21

7.677

7.664

7.65 9.196

28.886

28.886

28.886 28.886

28.817 28.817

28.817

28.817 13.152

13.15

13.143

13.13

5.76

5.744

11.497

4.42

14.49

7.85

14.54

7.86

14.61

14.61

14.65 7.748

10.043

Total

94,928

94,928

94,928

912,718

912,718

750,823

750,823

647.635

647,635

708.930

708,742

708,576

708,415

1,604,621

,609,752

1,613,752

290,616

76,962

34.859

73,779

147.623

147,076

83,716

84,043

85,716

88,955

4,990

90,407

209,311

208.876

209,176

263,806

219,899

219,499

219,099

263,406

125,576

125,576

125,576

125,576

125.276

125,276

125.276

125,276

48,240

48,231

48,205

48,159

107,012

106,717

58,388

112.865

370,065

200,368

371,448

200,701

373,070

373,100

374,129

99,474

32.209

INSIDER ACTIVITY

Notice Period is 21 August 2022 - 27 August 2022

FRIDAY SEP 02, 202

Notice Period is 21 August 2022 - 27 August 2022

Invest |35

	Stock Name	August 2022 Buyer/ Seller Name [Classification]	Bought / (Sold) ['000]	No. of S After T ['00	Trade	Notice Period is 21 Augu Effective Change Date	Stock Name	Buyer/ Seller Name [Classification]	Bought / (Sold) ['000]	No. of S After T ['00	Trade
	Name		Total	Total	% Held		Name		Total	Total	% Held
	GUOCO	DAVOS INVESTMENT HOLDINGS PRIVATE LIMITED [SSH]	1,463	479,267	68.422	18 Aug 2022 - 18 Aug 2022	KLK	EMPLOYEES PROVIDENT FUND BOARD [SSH]	503	112,927	10.474
	GUOCO	MR KWEK LENG KEE [SSH]	1,463	479,267	68.422	17 Aug 2022 - 17 Aug 2022	KLK	EMPLOYEES PROVIDENT FUND BOARD [SSH]	-1,665	112,425	10.427
	GUOCO GUOCO	HONG LEONG INVESTMENT HOLDINGS PTE. LTD. [SSH] GUOLINE CAPITAL ASSETS LIMITED [SSH]	1,463 -68	479,267 455,507	68.422 65.03	18 Aug 2022 - 18 Aug 2022 22 Aug 2022 - 22 Aug 2022	KOSSAN LBS	MR LIM KUANG WANG [SSH] TAN SRI DATO' SRI LIM HOCK SAN JP [DIR/CEO]	-200 100	1,238,443 597,795	48.535
	HCK-WA	DATO' DIONG TAK CHONG @ TIONG TAK CHONG [DIR/CEO]	3,480	4,347	2.43	22 Aug 2022 - 22 Aug 2022 22 Aug 2022 - 22 Aug 2022	LBS	TAN SRI DATO SRI LIM HOCK SAN JP [DIA/GEO]	100	593,042	38.031
	HEVEA	MR YOONG TEIN SENG @ YONG KIAN SENG [DIR/CEO]	-140	196,172	34.667	24 Aug 2022 - 24 Aug 2022	LUXCHEM	TAN SRI DATO'LIM KUANG SIA [SSH]	49,200	79,532	7.435
	HEVEA	MR YOONG TEIN SENG @ YONG KIAN SENG [SSH]	-140	196,172	34.667	18 Aug 2022 - 19 Aug 2022	MATANG	MR ANG KIAN YOU [SSH]	260	192,580	8.06
23 Aug 2022 - 24 Aug 2022	HEVEA	MR YOONG HAU CHUN [DIR/CEO]	-140	186,719	32.997	22 Aug 2022 - 22 Aug 2022	MAXIS	EMPLOYEES PROVIDENT FUND BOARD ('EPF BOARD') [SSH]	45	927,980	11.851
23 Aug 2022 - 24 Aug 2022	HEVEA	MR YOONG HAU CHUN [SSH]	-140	186,719	32.997	17 Aug 2022 - 17 Aug 2022	MAXIS	EMPLOYEES PROVIDENT FUND BOARD ('EPF BOARD') [SSH]	100	927,935	11.851
23 Aug 2022 - 24 Aug 2022	HEVEA	MISS YOONG LI YEN [DIR/CEO]	-140	185,393	32.763	22 Aug 2022 - 22 Aug 2022	MAYBANK	EMPLOYEES PROVIDENT FUND BOARD [SSH]	28	1,556,927	13.007
23 Aug 2022 - 24 Aug 2022	HEVEA	MISS YOONG LI YEN [SSH]	-140	185,393	32.763	22 Aug 2022 - 22 Aug 2022	MAYBANK	AMANAHRAYA TRUSTEES BERHAD - AMANAH SAHAM BUMIPUTERA [SSH]	-2,250	4,013,061	33.526
22 Aug 2022 - 22 Aug 2022	HEVEA	MR YOONG TEIN SENG @ YONG KIAN SENG [DIR/CEO]	274	196,312	34.692	19 Aug 2022 - 19 Aug 2022	MAYBANK	EMPLOYEES PROVIDENT FUND BOARD [SSH]	-1,293	1,556,899	13.007
22 Aug 2022 - 22 Aug 2022	HEVEA	MR YOONG TEIN SENG @ YONG KIAN SENG [SSH]	274	196,312	34.692	19 Aug 2022 - 19 Aug 2022	MAYBANK	AMANAHRAYA TRUSTEES BERHAD - AMANAH SAHAM	-50	4,015,311	33.545
22 Aug 2022 - 22 Aug 2022	HEVEA	MR YOONG HAU CHUN [DIR/CEO]	274	186,859	33.022			BUMIPUTERA [SSH]			
	HEVEA	MR YOONG HAU CHUN [SSH]	274 274	186,859 185,532	33.022 32.788	18 Aug 2022 - 18 Aug 2022	MAYBANK	EMPLOYEES PROVIDENT FUND BOARD [SSH]	-4,464	1,558,192	13.017
	HEVEA	MISS YOONG LI YEN [DIR/CEO] MISS YOONG LI YEN [SSH]	274	185,532	32.788	18 Aug 2022 - 18 Aug 2022	MAYBANK	AMANAHRAYA TRUSTEES BERHAD - AMANAH SAHAM BUMIPUTERA [SSH]	-784	4,015,361	33.545
	HEVEA	MR YOONG TEIN SENG @ YONG KIAN SENG [DIR/CEO]	207	196,038	34.644	17 Aug 2022 - 17 Aug 2022	MAYBANK	EMPLOYEES PROVIDENT FUND BOARD [SSH]	-3,000	1,562,656	13.055
19 Aug 2022 - 19 Aug 2022	HEVEA	MR YOONG TEIN SENG @ YONG KIAN SENG [SSH]	207	196,038	34.644	17 Aug 2022 - 17 Aug 2022	MBMR	EMPLOYEES PROVIDENT FUND BOARD [SSH]	-300	38,701	9.901
	HEVEA	MR YOONG HAU CHUN [DIR/CEO]	207	186,585	32.974	22 Aug 2022 - 22 Aug 2022	MISC	EMPLOYEES PROVIDENT FUND BOARD [SSH]	61	570,438	12.78
19 Aug 2022 - 19 Aug 2022	HEVEA	MR YOONG HAU CHUN [SSH]	207	186,585	32.974	23 Aug 2022 - 23 Aug 2022	MISC	KUMPULAN WANG PERSARAAN (DIPERBADANKAN) (KWAP) [SSH]	57	240,147	5.38
19 Aug 2022 - 19 Aug 2022	HEVEA	MISS YOONG LI YEN [DIR/CEO]	207	185,258	32.739	19 Aug 2022 - 19 Aug 2022	MISC	EMPLOYEES PROVIDENT FUND BOARD [SSH]	194	570,378	12.78
19 Aug 2022 - 19 Aug 2022	HEVEA	MISS YOONG LI YEN [SSH]	207	185,258	32.739	18 Aug 2022 - 18 Aug 2022	MISC	EMPLOYEES PROVIDENT FUND BOARD [SSH]	-140	570,183	12.77
19 Aug 2022 - 19 Aug 2022	HEXTECH	HEXTAR TECH SDN. BHD. [SSH]	7,458	64,460	50.105	19 Aug 2022 - 19 Aug 2022	MISC	KUMPULAN WANG PERSARAAN (DIPERBADANKAN) (KWAP)	900	240,090	5.38
23 Aug 2022 - 23 Aug 2022	HLBANK	EMPLOYEES PROVIDENT FUND BOARD [SSH]	253	217,828	10.439			[SSH]			
	HLBANK	EMPLOYEES PROVIDENT FUND BOARD [SSH]	175	217,575	10.427	17 Aug 2022 - 17 Aug 2022	MISC	EMPLOYEES PROVIDENT FUND BOARD [SSH]	468	570,323	12.78
	HLBANK	EMPLOYEES PROVIDENT FUND BOARD [SSH]	75	217,399	10.419	25 Aug 2022 - 25 Aug 2022	MRDIY		4,787,844	4,787,844	50.79
18 Aug 2022 - 18 Aug 2022	HLBANK	EMPLOYEES PROVIDENT FUND BOARD [SSH]	1,000	217,324	10.415	22 Aug 2022 - 24 Aug 2022	MTRONIC	FITTERS DIVERSIFIED BERHAD [SSH]	38,000	160,723	10.497
	HLBANK	EMPLOYEES PROVIDENT FUND BOARD [SSH]	345	216,324	10.367	22 Aug 2022 - 24 Aug 2022	MTRONIC	FITTERS PROPERTY DEVELOPMENT SDN BHD [SSH]	38,000	160,723 122,723	8.015
	HONGSENG	MR NG KEOK CHAI [DIR/CEO] EMPLOYEES PROVIDENT ELIND BOARD ("EPE BOARD") [SSH]	2,090	2,090	0.041	08 Aug 2022 - 19 Aug 2022 08 Aug 2022 - 19 Aug 2022	MTRONIC	FITTERS PROPERTY DEVELOPMENT SDN BHD [SSH] FITTERS DIVERSIFIED BERHAD [SSH]	-109,977	122,723	8.015
23 Aug 2022 - 23 Aug 2022 24 Aug 2022 - 24 Aug 2022	IGBREIT	EMPLOYEES PROVIDENT FUND BOARD ("EPF BOARD") [SSH] KUMPULAN WANG PERSARAAN (DIPERBADANKAN) [SSH]	-183 16	410,231 263,992	7.367	24 Aug 2022 - 19 Aug 2022 24 Aug 2022 - 24 Aug 2022	MYNEWS	MR DANG TAI HOCK [DIR/CEO]	118	396,735	58.15
	IGBREIT	EMPLOYEES PROVIDENT FUND BOARD ("EPF BOARD") [SSH]	-466	410,413	11.454	24 Aug 2022 - 24 Aug 2022	MYNEWS	MR DANG TAI WEN [SSH]	118	396,735	58.159
23 Aug 2022 - 23 Aug 2022	IGBREIT	KUMPULAN WANG PERSARAAN (DIPERBADANKAN) [SSH]	63	263,976	7.367	24 Aug 2022 - 24 Aug 2022	MYNEWS	MR DANG TAI LUK [SSH]	118	396,735	58.159
	IGBREIT	EMPLOYEES PROVIDENT FUND BOARD ("EPF BOARD") [SSH]	94	410,879	11.467	24 Aug 2022 - 24 Aug 2022	MYNEWS	MR DANG TAI HOCK [SSH]	118	396,735	58.159
22 Aug 2022 - 22 Aug 2022	IGBREIT	KUMPULAN WANG PERSARAAN (DIPERBADANKAN) [SSH]	17	263,913	7.365	24 Aug 2022 - 24 Aug 2022	MYNEWS	MR DANG TAI LUK [DIR/CEO]	118	396,735	58.159
18 Aug 2022 - 18 Aug 2022	IGBREIT	EMPLOYEES PROVIDENT FUND BOARD ("EPF BOARD") [SSH]	-57	410,785	11.464	22 Aug 2022 - 22 Aug 2022	MYNEWS	MR DANG TAI HOCK [DIR/CEO]	327	396,617	58.142
19 Aug 2022 - 19 Aug 2022	IGBREIT	KUMPULAN WANG PERSARAAN (DIPERBADANKAN) [SSH]	47	263,895	7.364	22 Aug 2022 - 22 Aug 2022	MYNEWS	MR DANG TAI WEN [SSH]	327	396,617	58.142
17 Aug 2022 - 17 Aug 2022	IGBREIT	EMPLOYEES PROVIDENT FUND BOARD ("EPF BOARD") [SSH]	-418	410,842	11.466	22 Aug 2022 - 22 Aug 2022	MYNEWS	MR DANG TAI LUK [SSH]	327	396,617	58.142
23 Aug 2022 - 23 Aug 2022	інн	EMPLOYEES PROVIDENT FUND BOARD [SSH]	-739	834,718	9.479	22 Aug 2022 - 22 Aug 2022	MYNEWS	MR DANG TAI HOCK [SSH]	327	396,617	58.142
19 Aug 2022 - 19 Aug 2022	ІНН	EMPLOYEES PROVIDENT FUND BOARD [SSH]	-1,402	835,458	9.487	22 Aug 2022 - 22 Aug 2022	MYNEWS	MR DANG TAI LUK [DIR/CEO]	327	396,617	58.142
18 Aug 2022 - 18 Aug 2022	ІНН	EMPLOYEES PROVIDENT FUND BOARD [SSH]	-1,452	836,859	9.503	19 Aug 2022 - 19 Aug 2022	MYNEWS	MR DANG TAI HOCK [DIR/CEO]	200	396,290	58.094
	IHH	EMPLOYEES PROVIDENT FUND BOARD [SSH]	66	838,312	9.52	19 Aug 2022 - 19 Aug 2022	MYNEWS	MR DANG TALWIK [SSH]	200	396,290	58.094
	INARI	KUMPULAN WANG PERSARAAN (DIPERBADANKAN) [SSH]	-2,037	346,870	9.35	19 Aug 2022 - 19 Aug 2022 19 Aug 2022 - 19 Aug 2022	MYNEWS MYNEWS	MR DANG TAI LUK [SSH] MR DANG TAI HOCK [SSH]	200	396,290 396,290	58.094
	INARI	KUMPULAN WANG PERSARAAN (DIPERBADANKAN) [SSH] DATIN CHEAH KIM CHOO [DIR/CEO]	-1,873 -300	348,907 527,957	9.405 74.794	19 Aug 2022 - 19 Aug 2022	MYNEWS	MR DANG TALHOCK [35H] MR DANG TALLUK [DIR/CEO]	200	396,290	58.094
	INNATURE	DATIN CHEAH KIM CHOO [SSH]	-300	507,029	71.829	19 Aug 2022 - 19 Aug 2022	MYNEWS	MR DING LIEN BING [DIR/CEO]	95	1,370	0.201
	INNATURE	FONG HUI SAIN [DIR/CEO]	300	824	0.117	23 Aug 2022 - 23 Aug 2022	NESTLE	EMPLOYEES PROVIDENT FUND BOARD [SSH]	-21	21,118	9.005
	IOICORP	EMPLOYEES PROVIDENT FUND BOARD [SSH]	-287	652,063	10.496	22 Aug 2022 - 22 Aug 2022	NESTLE	EMPLOYEES PROVIDENT FUND BOARD [SSH]	-3	21,138	9.014
18 Aug 2022 - 18 Aug 2022	IOICORP	EMPLOYEES PROVIDENT FUND BOARD [SSH]	-1,488	652,350	10.501	18 Aug 2022 - 18 Aug 2022	NESTLE	EMPLOYEES PROVIDENT FUND BOARD [SSH]	-4	21,141	9.015
17 Aug 2022 - 17 Aug 2022	IOICORP	EMPLOYEES PROVIDENT FUND BOARD [SSH]	-1,645	653,838	10.525	17 Aug 2022 - 17 Aug 2022	NESTLE	EMPLOYEES PROVIDENT FUND BOARD [SSH]	-14	21,145	9.017
23 Aug 2022 - 23 Aug 2022	IOIPG	EMPLOYEES PROVIDENT FUND BOARD [SSH]	-495	442,958	8.045	16 Aug 2022 - 16 Aug 2022	NESTLE	EMPLOYEES PROVIDENT FUND BOARD [SSH]	-68	21,160	9.023
	IOIPG	EMPLOYEES PROVIDENT FUND BOARD [SSH]	-18	443,453	8.054	22 Aug 2022 - 22 Aug 2022	OCNCASH	MR TAN SIEW CHIN [DIR/CEO]	20	138,161	52.976
	IOIPG	EMPLOYEES PROVIDENT FUND BOARD [SSH]	-500	443,471	8.054	22 Aug 2022 - 22 Aug 2022	OCNCASH	MISS CHEN LEE CHEW [SSH]	20	138,161	52.976
	IWCITY	MR LIM CHEN HERNG [DIR/CEO]	504	3,296	0.358	22 Aug 2022 - 22 Aug 2022	OCNCASH	MR TAN SIEW CHIN [SSH]	20	138,161	52.976
	IWCITY	MR LIM CHEN HERNG [DIR/CEO]	681	2,792	0.303	24 Aug 2022 - 24 Aug 2022	PA	DATUK SERI LAU KUAN KAM [DIR/CEO] EMPLOYEES PROVIDENT FUND BOARD [SSH]	300 -4	63,339 8,078	4.802
	IWCITY	MR LIM CHEN HERNG [DIR/CEO]	446	2,110	0.229	23 Aug 2022 - 23 Aug 2022 25 Aug 2022 - 25 Aug 2022	PANAMY	DATO' CHEW TING LENG [DIR/CEO]	62	154,363	18.802
		MR LIM CHEN HERNG [DIR/CEO]	601	1,664	0.181	25 Aug 2022 - 25 Aug 2022 25 Aug 2022 - 25 Aug 2022	PANTECH	DATO CHEW TING LENG [SH]	62	154,363	18.802
	JADEM	MR LIM CHEN HERNG [DIR/CEO] DATO' KHOO YIK CHOU [DIR/CEO]	1,012	1,063 14,368	4.38	25 Aug 2022 - 25 Aug 2022 25 Aug 2022 - 25 Aug 2022	PANTECH	DATIO CHEW HING LENG [35H] DATIN SHUM KAH LIN [SSH]	62	154,363	18.801
	JADEM	DATO KHOO TIK CHOO [DIR/CEO] DATO' SRI CHONG WEI CHUAN [SSH]	730	25,627	7.812	19 Aug 2022 - 19 Aug 2022	PANTECH	DATO' CHEW TING LENG [SSH]	75	154,301	18.803
	JADEM	X INFINITY HOLDING SDN. BHD. [SSH]	730	22,235	6.778	19 Aug 2022 - 19 Aug 2022	PANTECH	DATO' CHEW TING LENG [DIR/CEO]	75	154,301	18.803
22 Aug 2022 - 24 Aug 2022	JADEM	X INFINITY GROUP BERHAD [SSH]	730	22,235	6.778	23 Aug 2022 - 23 Aug 2022	PBBANK	EMPLOYEES PROVIDENT FUND BOARD [SSH]	646	2,924,731	15.07
19 Aug 2022 - 19 Aug 2022	JADEM	DATO' SRI CHONG WEI CHUAN [SSH]	-700	24,897	7.59	22 Aug 2022 - 22 Aug 2022	PBBANK	EMPLOYEES PROVIDENT FUND BOARD [SSH]	-2,518	2,924,085	15.06
19 Aug 2022 - 19 Aug 2022	JADEM	X INFINITY GROUP BERHAD [SSH]	-700	21,505	6.556	19 Aug 2022 - 19 Aug 2022	PBBANK	EMPLOYEES PROVIDENT FUND BOARD [SSH]	-750	2,926,603	15.08
19 Aug 2022 - 19 Aug 2022	JADEM	X INFINITY HOLDING SDN. BHD. [SSH]	-700	21,505	6.556	18 Aug 2022 - 18 Aug 2022	PBBANK	EMPLOYEES PROVIDENT FUND BOARD [SSH]	-7,210	2,927,353	15.08
	JIANKUN	DATO' SAIFUL NIZAM BIN MOHD YUSOFF D.I.M.P [DIR/CEO]	5,100	21,000	8.576	17 Aug 2022 - 17 Aug 2022	PBBANK	EMPLOYEES PROVIDENT FUND BOARD [SSH]	-7,605	2,934,563	15.12
	JIANKUN	DATO' SAIFUL NIZAM BIN MOHD YUSOFF D.I.M.P [SSH]	5,100	21,000	8.576	23 Aug 2022 - 23 Aug 2022	PCHEM	EMPLOYEES PROVIDENT FUND BOARD ("EPF BOARD") [SSH]	1,790	668,226	8.353
	KFIMA	DATIN ROZILAWATI BINTI HAJI BASIR [DIR/CEO]	0.3	170,284	60.335	22 Aug 2022 - 22 Aug 2022	PCHEM	EMPLOYEES PROVIDENT FUND BOARD ("EPF BOARD") [SSH]	462	666,436	8.33
	KFIMA	PUAN ROZANA ZETI BINTI BASIR [DIR/CEO]	0.3	170,284	60.335	19 Aug 2022 - 19 Aug 2022	PCHEM PCHEM	EMPLOYEES PROVIDENT FUND BOARD ("EPF BOARD") [SSH]	-694	665,975 666,669	8.325
	KFIMA	PUAN ROZANA ZETI BINTI BASIR [SSH]	0.3	170,284 170,284	60.335 60.332	18 Aug 2022 - 18 Aug 2022 17 Aug 2022 - 17 Aug 2022	PCHEM	EMPLOYEES PROVIDENT FUND BOARD ("EPF BOARD") [SSH] EMPLOYEES PROVIDENT FUND BOARD ("EPF BOARD") [SSH]	-2,468	669,137	8.333
	KFIMA	DR ROSHAYATI BINTI BASIR [SSH] BHR ENTERPRISE SDN BHD [SSH]	0.3	149,828	53.087	19 Aug 2022 - 19 Aug 2022	PENTA	LEMBAGA TABUNG HAJI [SSH]	-90	38,776	5.451
	KKB	DATO SRI KHO KAK BENG [DIR/CEO]	23	117,683	40.759	18 Aug 2022 - 18 Aug 2022	PENTA	EMPLOYEES PROVIDENT FUND BOARD [SSH]	207	57,297	8.055
	KKB	DATO SRI KHO KAK BENG [SSH]	23	117,195	40.739	17 Aug 2022 - 17 Aug 2022	PENTA	EMPLOYEES PROVIDENT FUND BOARD [SSH]	968	57,090	8.026
	ККВ	MADAM KHO POH LIN [DIR/CEO]	23	113,355	39.26	16 Aug 2022 - 16 Aug 2022	PENTA	EMPLOYEES PROVIDENT FUND BOARD [SSH]	172	56,122	7.89
	ККВ	MR KHO POK TONG [SSH]	23	112,961	39.124	17 Aug 2022 - 17 Aug 2022	PETDAG	EMPLOYEES PROVIDENT FUND BOARD ("EPF BOARD") [SSH]	-160	117,261	11.80
	ККВ	MR KHO POK TONG [DIR/CEO]	23	112,961	39.124	22 Aug 2022 - 22 Aug 2022	PETGAS	EMPLOYEES PROVIDENT FUND BOARD [SSH]	-224	273,759	13.83
19 Aug 2022 - 22 Aug 2022	ККВ	MADAM KHO POH LIN [SSH]	23	112,755	39.052	19 Aug 2022 - 19 Aug 2022	PETGAS	EMPLOYEES PROVIDENT FUND BOARD [SSH]	-3	273,983	13.84
19 Aug 2022 - 22 Aug 2022	ККВ	DATIN SRI LIEW MOI FAH [SSH]	23	112,432	38.941	18 Aug 2022 - 18 Aug 2022	PETGAS	EMPLOYEES PROVIDENT FUND BOARD [SSH]	-164	273,986	13.84
19 Aug 2022 - 22 Aug 2022	ККВ	MADAM KHO POH JOO [SSH]	23	112,328	38.905	17 Aug 2022 - 17 Aug 2022	PETGAS	EMPLOYEES PROVIDENT FUND BOARD [SSH]	-92	274,151	13.85
19 Aug 2022 - 22 Aug 2022	ККВ	KHO KAK BENG HOLDING COMPANY SDN. BHD. [SSH]	23	112,136	38.838	22 Aug 2022 - 22 Aug 2022	PPB	EMPLOYEES PROVIDENT FUND BOARD [SSH]	-1	157,607	11.07
22 Aug 2022 - 22 Aug 2022	KLCC	EMPLOYEES PROVIDENT FUND BOARD [SSH]	4	181,556	10.057	19 Aug 2022 - 19 Aug 2022	PPB	EMPLOYEES PROVIDENT FUND BOARD [SSH]	-65	157,608	11.0
	KLCC	EMPLOYEES PROVIDENT FUND BOARD [SSH]	4	181,556	10.057	18 Aug 2022 - 18 Aug 2022	PPB	EMPLOYEES PROVIDENT FUND BOARD [SSH]	-389	157,673	11.0
	KLCC	EMPLOYEES PROVIDENT FUND BOARD [SSH]	2	181,551	10.056	17 Aug 2022 - 17 Aug 2022	PPB	EMPLOYEES PROVIDENT FUND BOARD [SSH]	-528	158,062	11.1
	KLCC	EMPLOYEES PROVIDENT FUND BOARD [SSH]	2	181,551	10.056	25 Aug 2022 - 26 Aug 2022	PTRANS	DATIN SRI LIM SOW KENG [SSH]	-33,673	216,922	31.0
17 Aug 2022 17 4 0000	KLCC	EMPLOYEES PROVIDENT FUND BOARD [SSH]	28 28	181,550	10.056	23 Aug 2022 - 23 Aug 2022 22 Aug 2022 - 22 Aug 2022	QL QL	EMPLOYEES PROVIDENT FUND BOARD [SSH] EMPLOYEES PROVIDENT FUND BOARD [SSH]	-1,790 -274	146,300 148,090	6.012
	KLCC	EMPLOYEES DROVIDENT FUND DOADD TOOUT		181,550	10.056	LE MUY 2022 - 22 MUY 2022	44				0.000
17 Aug 2022 - 17 Aug 2022	KLCC	EMPLOYEES PROVIDENT FUND BOARD [SSH]			10.46	19 Aug 2022 - 19 Aug 2022	QL	EMPLOYEES PROVIDENT FUND BOARD [SSH]			6.094
17 Aug 2022 - 17 Aug 2022 23 Aug 2022 - 23 Aug 2022	KLCC KLK KLK	EMPLOYEES PROVIDENT FUND BOARD [SSH] EMPLOYEES PROVIDENT FUND BOARD [SSH] EMPLOYEES PROVIDENT FUND BOARD [SSH]	-26 -108	112,774	10.46 10.462	19 Aug 2022 - 19 Aug 2022 18 Aug 2022 - 18 Aug 2022	QL QL	EMPLOYEES PROVIDENT FUND BOARD [SSH] EMPLOYEES PROVIDENT FUND BOARD [SSH]	-183 -340	148,364 148,547	6.096

Disclaimer: The Information in Insider Activity is extracted from www.shareinvestor.com/fundamental/insider trades. The information on this page is provided as a service to readers. It does not constitute financial advice and/or any investment recommendations. We assume no liability for damages resulting from or arising out of the use of such information. Whilst every effort is made to ensure accuracy, the information presented is not the official record of shareholder filings. Readers are advised to read the original filings on the Bursa Malaysia website at www.bursamalaysia.com

INSIDER ACTIVITY

Invest |36

Notice Period is 21 Augus	Stock		Bought / (Sold) ['000]	No. of S After T ['00	rade	Notice Period is 21 Augu	Stock	Buyer/ Seller Name [Classification]		No. of S After T	Trade
Effective Change Date	Name	Buyer/ Seller Name [Classification]	Total	Total	% Held	Effective Change Date	Name	Buyen seller Name [classification]	['000] Total	Total	% Held
16 Aug 2022 - 16 Aug 2022	QL	EMPLOYEES PROVIDENT FUND BOARD [SSH]	-1,050	149,864	6.158	19 Aug 2022 - 22 Aug 2022	SUCCESS	FIL LIMITED [SSH]	-200	15,601	6.809
22 Aug 2022 - 22 Aug 2022	RCECAP	TAN SRI AZMAN HASHIM [SSH]	187	427,621	58.395	19 Aug 2022 - 22 Aug 2022	SUCCESS	483A BAY STREET HOLDINGS MANAGEMENT LLC [SSH]	-200	15,601	6.809
22 Aug 2022 - 22 Aug 2022	RCECAP	AMCORP GROUP BERHAD [SSH]	187	392,225	53.561	22 Aug 2022 - 22 Aug 2022	SUNWAY	EMPLOYEES PROVIDENT FUND BOARD [SSH]	13	407,458	8.33
22 Aug 2022 - 22 Aug 2022	RCECAP	CEMPAKA EMPAYAR SDN BHD [SSH]	187	392,225	53.561	19 Aug 2022 - 19 Aug 2022	SUNWAY	EMPLOYEES PROVIDENT FUND BOARD [SSH]	-200	407,445	8.33
22 Aug 2022 - 22 Aug 2022 19 Aug 2022 - 19 Aug 2022	RCECAP RCECAP	CLEAR GOAL SDN BHD [SSH] TAN SRI AZMAN HASHIM [SSH]	187 190	392,225 427,434	53.561 58.369	18 Aug 2022 - 18 Aug 2022 17 Aug 2022 - 17 Aug 2022	SUNWAY	EMPLOYEES PROVIDENT FUND BOARD [SSH] EMPLOYEES PROVIDENT FUND BOARD [SSH]	177 -152	407,645 407,468	8.34 8.33
19 Aug 2022 - 19 Aug 2022	RCECAP	AMCORP GROUP BERHAD [SSH]	190	392,038	53.535	18 Aug 2022 - 18 Aug 2022	SWIFT	MR LOO HOOI KEAT [SSH]	20	341,982	38.574
19 Aug 2022 - 19 Aug 2022	RCECAP	CLEAR GOAL SDN BHD [SSH]	190	392,038	53.535	18 Aug 2022 - 18 Aug 2022	SWIFT	MR LOO HOOI KEAT [DIR/CEO]	20	341,982	38.574
19 Aug 2022 - 19 Aug 2022	RCECAP	CEMPAKA EMPAYAR SDN BHD [SSH]	190	392,038	53.535	22 Aug 2022 - 22 Aug 2022	TAKAFUL	EMPLOYEES PROVIDENT FUND BOARD [SSH]	117	96,681	11.547
18 Aug 2022 - 18 Aug 2022	RCECAP	TAN SRI AZMAN HASHIM [SSH]	48	427,244	58.343	19 Aug 2022 - 19 Aug 2022	TAKAFUL	EMPLOYEES PROVIDENT FUND BOARD [SSH]	12	96,564	11.533
18 Aug 2022 - 18 Aug 2022	RCECAP	CLEAR GOAL SDN BHD [SSH]	48	391,848	53.51	18 Aug 2022 - 18 Aug 2022	TAKAFUL	EMPLOYEES PROVIDENT FUND BOARD [SSH]	15	96,553	11.531
18 Aug 2022 - 18 Aug 2022 18 Aug 2022 - 18 Aug 2022	RCECAP	AMCORP GROUP BERHAD [SSH] CEMPAKA EMPAYAR SDN BHD [SSH]	48 48	391,848 391,848	53.51 53.51	17 Aug 2022 - 17 Aug 2022 16 Aug 2022 - 16 Aug 2022	TAKAFUL TAKAFUL	EMPLOYEES PROVIDENT FUND BOARD [SSH] EMPLOYEES PROVIDENT FUND BOARD [SSH]	-463 10	96,537 97,000	11.53 11.585
22 Aug 2022 - 22 Aug 2022	RESINTC	DATO DR TEH KIM POO [DIR/CEO]	6,042	102,803	52.52	22 Aug 2022 - 23 Aug 2022	TALIWRK	LEMBAGA TABUNG HAJI [SSH]	-174	155,817	7.73
22 Aug 2022 - 22 Aug 2022	RESINTC	DATIN GAN JEW [SSH]	22,378	102,803	52.52	18 Aug 2022 - 18 Aug 2022	TALIWRK	LEMBAGA TABUNG HAJI [SSH]	-431	155,991	7.738
22 Aug 2022 - 22 Aug 2022	RESINTC	DATO DR TEH KIM POO [SSH]	6,042	102,803	52.52	18 Aug 2022 - 18 Aug 2022	TENAGA	EMPLOYEES PROVIDENT FUND BOARD [SSH]	-171	901,303	15.67
22 Aug 2022 - 22 Aug 2022	RESINTC	DATIN GAN JEW [DIR/CEO]	22,378	102,803	52.52	23 Aug 2022 - 23 Aug 2022	TIMECOM	EMPLOYEES PROVIDENT FUND BOARD [SSH]	-1,717	183,214	9.976
22 Aug 2022 - 22 Aug 2022	RESINTC	MISS WEI HWEI HONG [DIR/CEO]	2,618	13,171	6.729	22 Aug 2022 - 22 Aug 2022	TIMECOM	EMPLOYEES PROVIDENT FUND BOARD [SSH]	-2	184,930	10.069
22 Aug 2022 - 22 Aug 2022	RESINTC	MR TEH LENG KANG [SSH]	675	13,171	6.729	19 Aug 2022 - 19 Aug 2022	TIMECOM	EMPLOYEES PROVIDENT FUND BOARD [SSH]	-753	184,933	10.069
22 Aug 2022 - 22 Aug 2022 22 Aug 2022 - 22 Aug 2022	RESINTC	MISS WEI HWEI HONG [SSH] MR TEH LENG KANG [DIR/CEO]	2,618 675	13,171 13,171	6.729 6.729	18 Aug 2022 - 18 Aug 2022 17 Aug 2022 - 17 Aug 2022	TIMECOM	EMPLOYEES PROVIDENT FUND BOARD [SSH] EMPLOYEES PROVIDENT FUND BOARD [SSH]	244	185,686 185,442	10.11
25 Aug 2022 - 25 Aug 2022	RHBBANK	KUMPULAN WANG PERSARAAN (DIPERBADANKAN) [SSH]	500	222,929	5.292	25 Aug 2022 - 25 Aug 2022	тм	KUMPULAN WANG PERSARAAN (DIPERBADANKAN) [SSH]	-1,090	395,759	10.448
23 Aug 2022 - 23 Aug 2022	RHBBANK	EMPLOYEES PROVIDENT FUND BOARD [SSH]	-1,249	1,766,048	41.928	23 Aug 2022 - 23 Aug 2022	тм	EMPLOYEE PROVIDENT FUND BOARD (EPF BOARD) [SSH]	-1,735	707,715	18.685
22 Aug 2022 - 22 Aug 2022	RHBBANK	EMPLOYEES PROVIDENT FUND BOARD [SSH]	102	1,767,297	41.958	24 Aug 2022 - 24 Aug 2022	тм	KUMPULAN WANG PERSARAAN (DIPERBADANKAN) [SSH]	-871	396,848	10.477
23 Aug 2022 - 23 Aug 2022	RHBBANK	KUMPULAN WANG PERSARAAN (DIPERBADANKAN) [SSH]	-6	222,429	5.28	22 Aug 2022 - 22 Aug 2022	тм	EMPLOYEE PROVIDENT FUND BOARD (EPF BOARD) [SSH]	-902	709,450	18.731
19 Aug 2022 - 19 Aug 2022	RHBBANK	EMPLOYEES PROVIDENT FUND BOARD [SSH]	-164	1,767,195	41.955	23 Aug 2022 - 23 Aug 2022	TM	KUMPULAN WANG PERSARAAN (DIPERBADANKAN) [SSH]	526	397,719	10.501
22 Aug 2022 - 22 Aug 2022	RHBBANK	KUMPULAN WANG PERSARAAN (DIPERBADANKAN) [SSH]	40 -1,045	222,435	5.28 41.959	19 Aug 2022 - 19 Aug 2022	тм тм	KUMPULAN WANG PERSARAAN (DIPERBADANKAN) [SSH]	-386 -590	397,193 710,352	10.487 18.754
18 Aug 2022 - 18 Aug 2022 19 Aug 2022 - 19 Aug 2022	RHBBANK	EMPLOYEES PROVIDENT FUND BOARD [SSH] KUMPULAN WANG PERSARAAN (DIPERBADANKAN) [SSH]	430	1,767,359 222,395	5.279	17 Aug 2022 - 17 Aug 2022 25 Aug 2022 - 25 Aug 2022	TSH	EMPLOYEE PROVIDENT FUND BOARD (EPF BOARD) [SSH] TAN AIK PEN [DIR/CEO]	500	295,649	21.421
17 Aug 2022 - 17 Aug 2022	RHBBANK	EMPLOYEES PROVIDENT FUND BOARD [SSH]	-804	1,768,405	41.984	24 Aug 2022 - 24 Aug 2022	тѕн	TAN AIK PEN [SSH]	500	295,149	21.385
25 Aug 2022 - 25 Aug 2022	RL	MR THIEN CHIET CHAI [DIR/CEO]	410	101,090	34.805	24 Aug 2022 - 24 Aug 2022	тѕн	TAN AIK PEN [DIR/CEO]	500	295,149	21.385
25 Aug 2022 - 25 Aug 2022	RL	MR THIEN CHIET CHAI [SSH]	410	101,090	34.805	23 Aug 2022 - 23 Aug 2022	TSH	TAN AIK PEN [SSH]	500	294,649	21.349
25 Aug 2022 - 25 Aug 2022	RL	DATO' WAN HASSAN BIN MOHD JAMIL [DIR/CEO]	-410	91,359	31.455	23 Aug 2022 - 23 Aug 2022	TSH	TAN AIK PEN [DIR/CEO]	500	294,649	21.349
25 Aug 2022 - 25 Aug 2022	RL	DATO' WAN HASSAN BIN MOHD JAMIL [SSH]	-410	91,359	31.455	22 Aug 2022 - 22 Aug 2022	TSH	TAN AIK PEN [SSH]	500	294,149	21.312
24 Aug 2022 - 24 Aug 2022	RL	MR THIEN CHIET CHAI [DIR/CEO]	75 75	100,680	34.664	22 Aug 2022 - 22 Aug 2022	TSH TSH	TAN AIK PEN [DIR/CEO]	500	294,149	21.312 21.276
24 Aug 2022 - 24 Aug 2022 24 Aug 2022 - 24 Aug 2022	RL	MR THIEN CHIET CHAI [SSH] DATO' WAN HASSAN BIN MOHD JAMIL [DIR/CEO]	75	100,680 91,769	34.664 31.596	19 Aug 2022 - 19 Aug 2022 23 Aug 2022 - 23 Aug 2022	TWL	TAN AIK PEN [SSH] DATIN SEK CHIAN NEE [SSH]	500 610	293,649 1,137,360	30.491
24 Aug 2022 - 24 Aug 2022	RL	DATO' WAN HASSAN BIN MOHD JAMIL [SSH]	75	91,769	31.596	23 Aug 2022 - 23 Aug 2022	TWL	TWL CAPITAL BERHAD [SSH]	-4,900	1,137,360	30.491
24 Aug 2022 - 24 Aug 2022	RL	ENCIK MAD HAIMI BIN ABU HASSAN [SSH]	75	84,801	29.197	23 Aug 2022 - 23 Aug 2022	TWL	DATIN SEK CHIAN NEE [DIR/CEO]	610	1,137,360	30.491
24 Aug 2022 - 24 Aug 2022	RL	RESERVOIR LINK HOLDINGS SDN BHD [SSH]	75	82,175	28.293	23 Aug 2022 - 23 Aug 2022	TWL	MISS TAN LEE CHIN [SSH]	-5,510	1,137,360	30.491
23 Aug 2022 - 23 Aug 2022	RL	MR THIEN CHIET CHAI [SSH]	500	100,605	34.638	23 Aug 2022 - 23 Aug 2022	TWL	DATO' TAN WEI LIAN [SSH]	-5,510	1,137,360	30.491
23 Aug 2022 - 23 Aug 2022	RL	MR THIEN CHIET CHAI [DIR/CEO]	500	100,605	34.638	23 Aug 2022 - 23 Aug 2022	TWL	MISS TAN LEE CHIN [SSH]	-5,510	1,137,360	30.491
22 Aug 2022 - 22 Aug 2022 22 Aug 2022 - 22 Aug 2022	RL	MR THIEN CHIET CHAI [SSH] MR THIEN CHIET CHAI [DIR/CEO]	500 500	100,105	34.466 34.466	23 Aug 2022 - 23 Aug 2022 18 Aug 2022 - 18 Aug 2022	TWL	DATO' TAN WEI LIAN [SSH] DATO' SRI TEE LIP SIN [DIR/CEO]	-5,510 12	1,137,360 49,196	30.491 23.453
19 Aug 2022 - 19 Aug 2022	RL	MR THIEN CHIET CHAI [SSH]	500	99,605	34.294	18 Aug 2022 - 18 Aug 2022	UMCCA	MR TEE CHENG HUA [DIR/CEO]	12	43,404	20.692
19 Aug 2022 - 19 Aug 2022	RL	MR THIEN CHIET CHAI [DIR/CEO]	500	99,605	34.294	22 Aug 2022 - 22 Aug 2022	UMW	EMPLOYEES PROVIDENT FUND BOARD [SSH]	18	145,129	12.422
19 Aug 2022 - 19 Aug 2022	RL	DATO' WAN HASSAN BIN MOHD JAMIL [SSH]	500	91,694	31.57	19 Aug 2022 - 19 Aug 2022	UMW	EMPLOYEES PROVIDENT FUND BOARD [SSH]	8	145,111	12.421
19 Aug 2022 - 19 Aug 2022	RL	DATO' WAN HASSAN BIN MOHD JAMIL [DIR/CEO]	500	91,694	31.57	18 Aug 2022 - 18 Aug 2022	UMW	EMPLOYEES PROVIDENT FUND BOARD [SSH]	70	145,102	12.42
19 Aug 2022 - 19 Aug 2022	RL	ENCIK MAD HAIMI BIN ABU HASSAN [SSH]	500	84,726	29.171	17 Aug 2022 - 17 Aug 2022	UMW	EMPLOYEES PROVIDENT FUND BOARD [SSH]	21	145,033	12.414
19 Aug 2022 - 19 Aug 2022	RL	RESERVOIR LINK HOLDINGS SDN BHD [SSH]	500 1	82,100	28.267 7.179	22 Aug 2022 - 22 Aug 2022	UOADEV	EMPLOYEES PROVIDENT FUND BOARD ("EPF BOARD") [SSH]	265	247,676	10.288
24 Aug 2022 - 24 Aug 2022 23 Aug 2022 - 23 Aug 2022	SAPIND SAPIND	MR KOH KOK HOOI [SSH] MR KOH KOK HOOI [SSH]	2	5,225 5,224	7.179	18 Aug 2022 - 18 Aug 2022 17 Aug 2022 - 17 Aug 2022	UOADEV	EMPLOYEES PROVIDENT FUND BOARD ("EPF BOARD") [SSH] EMPLOYEES PROVIDENT FUND BOARD ("EPF BOARD") [SSH]	162 40	247,411 247,249	10.277
15 Aug 2022 - 15 Aug 2022	SCIENTX	TAN SRI DATO' MOHD SHERIFF BIN MOHD KASSIM [DIR/CEO]	-5	932	0.06	22 Aug 2022 - 22 Aug 2022	UTDPLT	EMPLOYEES PROVIDENT FUND BOARD [SSH]	-396	37,444	9.027
25 Aug 2022 - 26 Aug 2022	SENFONG	MR ER HOCK LAI [SSH]	1,151	309,960	59.727	19 Aug 2022 - 19 Aug 2022	UTDPLT	EMPLOYEES PROVIDENT FUND BOARD [SSH]	-26	37,839	9.123
25 Aug 2022 - 26 Aug 2022	SENFONG	MR ER HOCK LAI [DIR/CEO]	1,151	309,960	59.727	18 Aug 2022 - 18 Aug 2022	UTDPLT	EMPLOYEES PROVIDENT FUND BOARD [SSH]	-428	37,866	9.129
25 Aug 2022 - 26 Aug 2022	SENFONG	SUMBER PANJI SDN. BHD. [SSH]	1,151	309,360	59.612	17 Aug 2022 - 17 Aug 2022	UTDPLT	EMPLOYEES PROVIDENT FUND BOARD [SSH]	-100	38,294	9.232
22 Aug 2022 - 22 Aug 2022	SIME	EMPLOYEES PROVIDENT FUND BOARD [SSH]	-1,800	650,938	9.559	23 Aug 2022 - 25 Aug 2022	VS	MR BEH CHERN WEI [DIR/CEO]	-2,500	126,199	3.289
22 Aug 2022 - 22 Aug 2022	SIME	AMANAHRAYA TRUSTEES BERHAD - AMANAH SAHAM BUMIPUTERA [SSH]	-2,000	2,738,000	40.206	22 Aug 2022 - 22 Aug 2022 18 Aug 2022 - 18 Aug 2022	VS VS	KUMPULAN WANG PERSARAAAN [SSH] EMPLOYEES PROVIDENT FUND BOARD [SSH]	-2,169 1,316	330,672 201,864	8.636 5.272
19 Aug 2022 - 19 Aug 2022	SIME	EMPLOYEES PROVIDENT FUND BOARD [SSH]	-2,285	652,738	9.585	17 Aug 2022 - 17 Aug 2022	VS VS	EMPLOYEES PROVIDENT FUND BOARD [SSH] EMPLOYEES PROVIDENT FUND BOARD [SSH]	2,000	201,864	5.272
18 Aug 2022 - 18 Aug 2022	SIME	EMPLOYEES PROVIDENT FUND BOARD [SSH]	-2,000	655,023	9.618	16 Aug 2022 - 16 Aug 2022	VS	EMPLOYEES PROVIDENT FUND BOARD [SSH]	1,390	198,548	5.185
19 Aug 2022 - 19 Aug 2022	SIME	KUMPULAN WANG PERSARAAN (DIPERBADANKAN) [SSH]	800	523,090	7.682	19 Aug 2022 - 19 Aug 2022	WANGZNG	MR HUI CHING CHI [DIR/CEO]	4,000	94,863	59.82
17 Aug 2022 - 17 Aug 2022 16 Aug 2022 - 16 Aug 2022	SIME	EMPLOYEES PROVIDENT FUND BOARD [SSH] EMPLOYEES PROVIDENT FUND BOARD [SSH]	-1,953 264	657,023 658,977	9.648 9.677	19 Aug 2022 - 19 Aug 2022	WANGZNG	MR HUI CHING CHI [SSH]	4,000	94,863	59.82
19 Aug 2022 - 19 Aug 2022	SIMEPLT	EMPLOYEES PROVIDENT FUND BOARD [SSH]	878	935,883	13.532	19 Aug 2022 - 19 Aug 2022	WIDAD	TAN SRI MUHAMMAD IKMAL OPAT BIN ABDULLAH [SSH]	19,592	1,441,241	52.362
18 Aug 2022 - 18 Aug 2022	SIMEPLT	EMPLOYEES PROVIDENT FUND BOARD [SSH]	640	935,004	13.52	19 Aug 2022 - 19 Aug 2022	WIDAD	WIDAD BUSINESS GROUP SDN. BHD. [SSH]	9,592	1,275,895	46.354
17 Aug 2022 - 17 Aug 2022	SIMEPLT	EMPLOYEES PROVIDENT FUND BOARD [SSH]	-481	934,364	13.51	25 Aug 2022 - 25 Aug 2022 23 Aug 2022 - 23 Aug 2022	WPRTS WPRTS	KUMPULAN WANG PERSARAAN (DIPERBADANKAN) [SSH] EMPLOYEES PROVIDENT FUND BOARD [SSH]	593 418	229,885 282,427	6.742 8.282
16 Aug 2022 - 16 Aug 2022	SIMEPLT	EMPLOYEES PROVIDENT FUND BOARD [SSH]	726	934,845	13.517	24 Aug 2022 - 24 Aug 2022	WPRTS	KUMPULAN WANG PERSARAAN (DIPERBADANKAN) [SSH]	350	229,292	6.724
19 Aug 2022 - 19 Aug 2022	SIMEPROP	EMPLOYEES PROVIDENT FUND BOARD [SSH]	-500	619,748	9.112	22 Aug 2022 - 22 Aug 2022	WPRTS	EMPLOYEES PROVIDENT FUND BOARD [SSH]	401	282,009	8.27
18 Aug 2022 - 18 Aug 2022	SIMEPROP	EMPLOYEES PROVIDENT FUND BOARD [SSH]	-500	620,248	9.12	23 Aug 2022 - 23 Aug 2022	WPRTS	KUMPULAN WANG PERSARAAN (DIPERBADANKAN) [SSH]	6	228,942	6.714
17 Aug 2022 - 17 Aug 2022 24 Aug 2022 - 24 Aug 2022	SIMEPROP	EMPLOYEES PROVIDENT FUND BOARD [SSH] MR ONG KAH HOE [SSH]	-500 2,947	620,748 5,351	9.127 11.027	19 Aug 2022 - 19 Aug 2022	WPRTS	EMPLOYEES PROVIDENT FUND BOARD [SSH]	55	281,608	8.258
24 Aug 2022 - 24 Aug 2022 25 Aug 2022 - 25 Aug 2022	SKPRES	KUMPULAN WANG PERSARAAN (DIPERBADANKAN) [SSH]	-1,367	136,890	8.762	22 Aug 2022 - 22 Aug 2022	WPRTS	KUMPULAN WANG PERSARAAN (DIPERBADANKAN) [SSH]	57	228,936	6.714
19 Aug 2022 - 19 Aug 2022	SKPRES	EMPLOYEES PROVIDENT FUND BOARD [SSH]	-279	84,144	5.386	18 Aug 2022 - 18 Aug 2022	WPRTS	EMPLOYEES PROVIDENT FUND BOARD [SSH]	299	281,553	8.257
22 Aug 2022 - 22 Aug 2022	SKPRES	KUMPULAN WANG PERSARAAN (DIPERBADANKAN) [SSH]	-200	138,257	8.849	19 Aug 2022 - 19 Aug 2022 17 Aug 2022 - 17 Aug 2022	WPRTS WPRTS	KUMPULAN WANG PERSARAAN (DIPERBADANKAN) [SSH] EMPLOYEES PROVIDENT FUND BOARD [SSH]	503 230	228,879 281,254	6.712 8.248
18 Aug 2022 - 18 Aug 2022	SKPRES	EMPLOYEES PROVIDENT FUND BOARD [SSH]	-158	84,423	5.404	17 Aug 2022 - 17 Aug 2022 18 Aug 2022 - 19 Aug 2022	YBS	MUSHARAKA TECH VENTURE SDN BHD [SSH]	-522	17,752	7.053
18 Aug 2022 - 18 Aug 2022	STAR	MALAYSIAN CHINESE ASSOCIATION [SSH]	40	318,207	43.905	25 Aug 2022 - 25 Aug 2022	YINSON	KUMPULAN WANG PERSARAAN (DIPERBADANKAN) [SSH]	-460	218,061	7.502
18 Aug 2022 - 18 Aug 2022	STRAITS	RITHAUDDIN HUSSEIN JAMALATIFF BIN JAMALUDDIN [SSH]	280	78,437	8.325	23 Aug 2022 - 23 Aug 2022	YINSON	EMPLOYEES PROVIDENT FUND BOARD [SSH]	102	485,708	16.707
19 Aug 2022 - 22 Aug 2022 19 Aug 2022 - 22 Aug 2022	SUCCESS SUCCESS	FIDELITY INVESTMENTS CANADA ULC [SSH] BLUEJAY LUX 1 S.À R.L. [SSH]	-200 -200	15,601 15,601	6.809 6.809	24 Aug 2022 - 24 Aug 2022	YINSON	KUMPULAN WANG PERSARAAN (DIPERBADANKAN) [SSH]	-31	218,521	7.518
19 Aug 2022 - 22 Aug 2022 19 Aug 2022 - 22 Aug 2022	SUCCESS	BLUEJAY LUX T S.A.R.L. [SSH] FIDELITY MANAGEMENT & RESEARCH COMPANY LLC [SSH]	-200	15,601	6.809	22 Aug 2022 - 22 Aug 2022	YINSON	EMPLOYEES PROVIDENT FUND BOARD [SSH]	77	485,606	16.7
19 Aug 2022 - 22 Aug 2022	SUCCESS	ABIGAIL P. JOHNSON [SSH]	-200	15,601	6.809	18 Aug 2022 - 18 Aug 2022	YTL	EMPLOYEES PROVIDENT FUND BOARD [SSH]	-949	638,655	5.825
19 Aug 2022 - 22 Aug 2022	SUCCESS	FMR LLC [SSH]	-200	15,601	6.809	17 Aug 2022 - 17 Aug 2022	YTL	EMPLOYEES PROVIDENT FUND BOARD [SSH]	-705	639,604	5.834
19 Aug 2022 - 22 Aug 2022	SUCCESS	PANDANUS ASSOCIATES INC. [SSH]	-200	15,601	6.809	22 Aug 2022 - 22 Aug 2022 19 Aug 2022 - 19 Aug 2022	ZECON	TAN SRI TOMMY BIN BUGO [SSH] TAN SRI TOMMY BIN BUGO [SSH]	11 140	20,437 20,426	13.865 13.858
19 Aug 2022 - 22 Aug 2022	SUCCESS	483A BAY STREET HOLDINGS MANAGEMENT LIMITED [SSH]	-200	15,601	6.809	12 10g 2022 17 Aug 2022	22001		. 10	20,720	10.030

Disclaimer: The Information in Insider Activity is extracted from <u>www.shareinvestor.com/fundamental/insider_trades</u>. The information on this page is provided as a service to readers. It does not constitute financial advice and/or any investment recommendations. We assume no liability for damages resulting from or arising out of the use of such information. Whilst every effort is made to ensure accuracy, the information presented is not the official record of shareholder filings. Readers are advised to read the original filings on the Bursa Malaysia website at www.bursamalaysia.com

INVESTOR RELATIONS

FRIDAY SEP 02, 2022 **Inveșt** | 37



AWANBIRU TECHNOLOGY BERHAD

AwanBiru Technology Berhad (AWANTEC), today reported its fourth quarter (Q4) results for the financial year ended 30 June 2022 (FY2022), recording higher revenue from both Software & Services and Talent segments. The Group Q4FY2022 revenue increased RM9.4 million, to RM12.2 million from RM2.8 million recorded in Q4FY2021. A healthy Profit Before Taxation of RM266,000 was also recorded for Q4FY2022 against a loss before taxation of RM1.8 million in Q4 FY2021. For the 12-month period under review, the Group managed to significantly strengthen its financial performance by recording a Gross Profit of RM27.6 million in FY2022, a huge jump from RM19.8 million recorded in FY2021. This was underpinned by improved margins from higher valueadded products and service offerings. Awantec remains confident that the year-on-year revenue and core operating profits as it pivots to the cloud will continue to show improvements. Awantec will leverage on the recent success and inroads with clients to build on the deal pipeline and focus on its conversion into the orderbook. With the recent inclusion of Malaysia as 12th Google Cloud Region in APAC i.e 3rd in SEA, Awantec is confident that Google Cloud expansion will strengthen its proposition as a Managed Service Provider to the Government of Malaysia, as well as a Google Cloud Authorised Training Partner in Malaysia. The company is cautiously optimistic as the contribution from new business including but not limited to the partnership with Google and existing opportunities in the Talent segment have demonstrated good growth from FY2021 to this FY2022 while it continues to seed new opportunities.

INVESTOR RELATIONS



ABLE GLOBAL BERHAD

The Board of Directors of Able Global Berhad **(ABLEGLOB)** is pleased to declare a Single Tier 2nd Interim Dividend of 1.5 sen per share in respect of the financial

year ending 31 December 2022. The payment date and entitlement date of the Single Tier 2nd Interim Dividend will be determined at a later date.



GAMUDA BERHAD

On behalf of the Board of Gamuda Berhad **(GAMUDA)**,

RHB Investment Bank



wishes to announce that based on the valid dividend reinvestment forms received, Gamuda Berhad will be issuing 37,138,423 new Gamuda Shares at an issue price of RM3.22 per New Share pursuant to the Dividend Reinvestment Plan Application. The New Shares to be issued represent approximately 78.06% of the total number of 47,579,086 New Shares that would have been issued pursuant to the DRP Application had all the entitled shareholders of Gamuda elected to reinvest the electable portion of their FYE 2022 Second Interim Dividend into New Shares.

Disclaimer: The information in the Investor Relations page is extracted from individual companies' announcements in www.bursamalaysia.com. The information on this page is provided as a service to readers. We assume no liability for damages resulting from or arising out of the use of such information. Whilst every effort is made to ensure accuracy, the information presented has been simplified for your reading pleasure. Readers are advised to read the original and complete filings on the Bursa Malaysia website at <a href="https://www.bursamalaysia.com/market_information/announcements/company_announcements/comp

INVESTOR RELATIONS

FRIDAY SEP 02, 2022 Inveșt | 39



LEONG HUP INTERNATIONAL BERHAD

Leong Hup International Berhad **(LHI)**, one of the largest integrated producers of poultry, eggs and livestock feed in Southeast Asia, announced its unaudited consolidated financial results for the second quarter

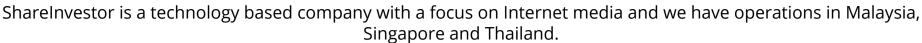
of 2022 (Q2FY22). The Group registered profit after tax and minority interests of RM40.5 million, an increase of 32.8% from RM30.5 million in the preceding year's corresponding quarter ended 30 June 2021 (Q2FY21). Revenue of livestock and poultry segment and feed-mill segment expanded by 28.0% and 16.4% respectively as the Group benefited from the reopening of economies across the region. The increase in livestock and poultry segment was due mainly to higher average selling price and sales volume of broiler chickens and eggs in Vietnam, higher average selling price of eggs in Malaysia as well as higher average selling price and sales volume of broiler chickens in Indonesia and Philippines. Meanwhile, the increase in feed-mill revenue was due mainly to higher average selling price and sales volume of broiler chickens in Indonesia, Malaysia and Philippines.

Lifting of dine-in restrictions has seen tremendous increase in demand for livestock as consumers flock to restaurants and food services. Leong Hup International Berhad is well placed to benefit from the improvement in economic activities. The Group's ability to drive its strategies and press on with execution within its operating markets illustrate the strength of our business model".

NAME OF COMPANY	OFFER	PERIOD	ISSUE PRICE	LISTING	DATE OF
	OPENING	CLOSING	(Per Ordinary Share)	SOUGHT	LISTING
SNS NETWORK TECHNOLOGY BERHAD	27 July 2022	18 Aug 2022	RM1.15	ACE MARKET	2 Sep 2022
AME REAL ESTATE INVESTMENT TRUST	17 Aug 2022	24 Aug 2022	RM0.25	MAIN MARKET	20 Sep 2022
PT RESOURCES HOLDINGS BERHAD	30 Aug 2022	12 Sep 2022	RM0.36	ACE MARKET	27 Sep 2022

Disclaimer: The information in the Investor Relations page is extracted from individual companies' announcements in www.bursamalaysia.com. The information on this page is provided as a service to readers. We assume no liability for damages resulting from or arising out of the use of such information. Whilst every effort is made to ensure accuracy, the information presented has been simplified for your reading pleasure. Readers are advised to read the original and complete filings on the Bursa Malaysia website at <a href="https://www.bursamalaysia.com/market_information/announcements/company_announcements/comp

CAREER WITH US



We are the market leader in providing a combination of market data, analysis and news on various platforms to traders and investors.

Our websites include <u>www.shareinvestor.com</u> and <u>www.bursastation.com</u>. More information about our products and services can be found at <u>www.shareinvestorholdings.com</u>

We're looking for Drupal Developers who will be in charge of front-end development and backend/module development. This role requires expertise in PHP, HTML, CSS, JS, and an eye for design aesthetics. The candidates should be familiar and have a passion working with content management systems.

Interested candidates are encouraged to apply with full resume, present and expected salary and a recent photograph. Please send these to <u>hr.my@shareinvestor.com</u> for processing. ShareInvestor regrets that only shortlisted candidates shall be notified.

Drupal Developers (2 vacancies)

Job Responsibilities:

- Active participation in all UI / UX decisions
- Contribute actively to the continuous development and maintenance of development projects
- Enhance Drupal development quality
- Provide solutions to issues and suggestions for improvements.
- Designing and implementing new features to the system
- Ensuring optimal performance

Required Skills:

- At least 3 years of Drupal Theming and Front-End Development experience
- Proficient in PHP, HTML5/XHTML, CSS, Javascript, jQuery, AJAX, XML, Json
- Good Diploma/Degree in Computer Science/Computer Engineering.
- Experience working with Drupal's main modules, such as CTools, Views, Rules, Webform, and so on
- Ability to create custom Drupal modules
- Strong troubleshooting skills to fix bugs

Benefits:

- Career & growth opportunities
- Interesting projects
- Medical Insurance
- Incentives

Ruby on Rails Developer (1 vacancy)

Job Responsibilities:

- Develop quality web-based software modules on schedule with a focus on Ruby and Ruby on Rails applications.
- Explore and utilize the latest web-based technologies.
- Document design specifications, logic concepts and module description.
- Maintain and enhance existing web-based applications.

Required Skills:

- Experience in web-based programming/scripting is essential. Candidate must be able to explain clearly technical aspects of his/her past experiences and projects.
- Passion for programming and desire to learn new languages like Go.
- Good Diploma/Degree in Computer Science/Computer Engineering.
- Able to work well in a team and be able to follow documentation and coding standards.
- Knowledge in any of the following would be an added advantage
 - Ruby and Ruby on Rails Framework
 - Javascript and jQuery library
 - Go
 - Perl

CAREER WITH US

FRIDAY SEP 02, 2022 Invest |41

Application Developer (C++/STL) (1 vacancy)

Job Responsibilities

- Deliver quality software modules on schedule.
- Document design specifications, conceptions, module description.
- Maintain and enhance existing applications.

Required Skills:

- Passion for programming and desire to learn.
- Good Diploma/Degree in Computer Science/Computer Engineering.
- Skills in C++ is essential.
- Experience with Visual Studio, networking stack and Golang would be an advantage.
- Proactive, resourceful and self-motivated with strong analytical skills.
- Good interpersonal, written and communication skills.
- Able to work with little supervision.

Graphic Designer (1 vacancy)

Job Responsibilities

- Conceptualise and create visual artwork for inhouse publications, promotional posters, web banners, social media posts, infographics, and other marketing collaterals
- Understand creative directions and objectives
- Experienced in desktop publishing
- Meticulous with housekeeping and good organisational skills to manage design assets

Required Skills

- Diploma / Degree in Advertising/Visual Communications, Graphic Design or equivalent
- Minimum 2 years of Designer experience
- Highly proficient with Adobe CC apps (Adobe InDesign, Illustrator, Photoshop, etc) and Microsoft Office software
- Proven experience in graphic design with a strong portfolio
- Video production and web design experience will be an advantage

Marketing Executive (1 vacancy)

Job Responsibilities

- Assist MarCom Manager in all marketing undertakings
- Coordinating with all relevant parties to ensure timely delivery of projects
- Manage social media assets and digital marketing campaigns
- Execution of online & on-ground events

Required Skills

- Graduate with Degree/Diploma in any Marketing disciplines.
- Minimum 1 year experience
- Excellent command of English and BM, both written and spoken.
- Familiar with digital platforms. (Google, Facebook, YouTube, LinkedIn, Instagram, WhatsApp and Telegram).

Interested candidates are encouraged to apply with full resume, present and expected salary and a recent photograph. Please send these to <u>hr.my@shareinvestor.com</u> for processing. ShareInvestor regrets that only shortlisted candidates shall be notified.