



A free weekly e-Publication by SHARE INVESTOR.com



- 02 PNB COMMITTED TO **RAISING FINANCIAL** LITERACY VIA MINGGU SAHAM DIGITAL
- **()4** LEADERBOARD
- 06 BEHIND THE ACTION
- SHARIAH HOT STOCKS 10
- **CAREERS AT**
- 11 SHAREINVESTOR
- SHARIAH MOMENTUM **UP STOCKS**
- 13 NON SHARIAH HOT STOCKS

- 15 GROWTH STOCKS
- 16 **DIVIDEND STOCKS**
- 17 LONG COMPANIES
- 18 **INSIDER ACTIVITY**
- 23 investor relations

08 from the observer

- 14 UP TRENDING STOCKS

24 REGIONAL MARKETS



xtrafurniture.com





· · ·	
Corporate Managing Director (Malaysia) & Publisher	Edward Stanislaus edward@shareinvestor.com
Sales & Marketing Director	Elizabeth Tan elizabeth.tan@shareinvestor.com
Online IR	
Manager	Letticia Wong letticia.wong@shareinvestor.com
Advertising & Sponsorship S	ales
Manager	Sharon Lee
	sharon.lee@shareinvestor.com
Market Data Analytics Account Manager	(marketdata.my@shareinvestor.com) Heidee Ahmad
	heidee.ahmad@shareinvestor.com
Assistant Manager	Foo Yong Jui
	yongjui.foo@shareinvestor.com
Coordinator	Watie Nordin
Market Data Analytics	& Editorial
Market Data &	Silas Emmanuel Joseph
Media Coordinator	silas.joseph@shareinvestor.com
Market Data Analyst	Nickson Aw nickson.aw@shareinvestor.com
Marketing Communica	ations
Marcomm Manager	Danny Ng
Creative & Design	
Manager	Andric See

Manager Asst. Manager

Web Developer

| Andric See | Ivy Yap | Nurul Atiqah | Aiman Jasmin | Izwan Rusli | Hamed Bohloul

Amir Yusoff

| Mohd. Qasem

| Lian Kok Keong

IT Apps

Project Manager Sr. Software Engineer Software Engineer

Finance, Admin & HR

Manager	Shireen Goh
Accounts Executive	Jessie Ho

Shareinvestor Holdings

Patrick Daniel
Christopher Lee
Lim Dau Hee
Teo Siew May

in our dealings with others Decisions through Collective Leadership CORES

PNB committed to raising financial literacy via Minggu Saham Digital

ccording to Permodalan Nasional Bhd (PNB) president and group chief executive Ahmad Zulqarnain Onn, the Malaysian government-owned fund management entity's focus on creating value and generating longterm sustainable returns for its unitholders goes hand in hand with PNB's commitment to raising financial literacy standards and empowering Malaysians to make better financial decisions for their future. PNB's statement was issued in conjunction with the Thursday pre-launch of PNB's Minggu Saham Digital (MSD) from Nov 17 to 23, 2021 after a successful inaugural run in 2020. With the same goal as its predecessor Minggu Saham Amanah Malaysia (MSAM), MSD remains as PNB's integrated financial literacy platform to achieve this aim. MSD is an evolution from PNB's MSAM which had been held physically from 2000 until 2019. The digital event is now accessible to a much wider audience throughout the country from the comfort of their own homes and at the touch of their fingertips. MSD 2021 will be broadcast daily between 12.30pm and 10.00pm from Nov 17 to 23, 2021 through its official Facebook page and YouTube channel. The official launch ceremony of MSD 2021 is scheduled for Nov 18, 2021 at 1pm. MSD 2021 follows the encouraging response PNB received for its maiden MSD in 2020 during which the programme received over two million views across its Facebook page and YouTube channel. Learning from last year and seeing the success of MSD 2020 from a number's standpoint, he is confident and hopes to be able to attract more viewers and engage them with even higher quality content this year. He believes that while planning for financial well-being is a serious matter, learning the ropes need not be. With the official theme #LaburBersama, MSD makes available various resources and educational materials on unit trust investments, risk and return, and financial planning for all Malaysians in the comfort of their own homes.

Malaysia's consumer spending to begin recovery in 2022 - Fitch

According to Fitch Solutions Country Risk & Industry Research in its Malaysia 2022 Consumer Outlook report, it has forecast household spending in Malaysia to grow by a real rate of 5.1% over 2022 as consumers recover from two years of contraction in spending levels. Spending will follow the wider economic recovery as higher vaccination rates over the first half of 2022 allow for more localities to lift restrictions that have hampered retail sales. However several risks remain to the outlook over 2022, especially in the first quarter of the year, including elevated inflation and the possibility of new Covid-19 variants, which could lead to the reimposition of Covid-19 related restrictions. Total consumer spending would fall to RM855 billion over 2021 5.4% lower than the RM905 billion recorded in 2019 in the pre-Covid-19 environment. As such the Malaysian consumer recovery from Covid-19 will only begin in 2022. However, the recovery will be rapid enough to total RM915 billion in 2022, building slightly on the figure recorded pre-pandemic. Retail sales in Malaysia had been weak over 2021, with growth mainly coming from a low base. This weakness stems from the prolonged lockdown restrictions impacting both consumers and retailers. These restrictions have been severe in populated regions of the country, like the Klang Valley (centred on Kuala Lumpur and includes its adjoining cities and towns in Selangor) which accounts for approximately 60% of retail sales in Malaysia, delaying the recovery in retail sales. Although vaccination is accelerating, it is unlikely that the country achieves herd immunity before the end of 2021, making a surge in retail sales towards the end of the year improbable. Further downside risks to the forecast, given the high level of political risk since the beginning of 2H21 and the risk that the Covid-19 outbreak could worsen over the coming months, which could further affect both retail sales and consumer confidence. Its consumer spending forecast is in line with its country risk view that the wider economy is forecast to grow by 5.5% over 2022. Malaysia's economic recovery from the Covid-19 pandemic will be slow, with the country being in a constant state of lockdown for nearly two years. The domestic demand outlook had weakened considerably, with consumer spending in 2021 likely to be worse than in 2020. Citing the Department of Statistics Malaysia, unemployment is likely to rise over 2H21, and already started to climb to 4.8% in June 2021 from 4.5% in May 2021 when unemployment had averaged 3.3% pre-pandemic. Industries Unite, an association of 115 Malaysian businesses, had warned in early July 2021 of impending mass unemployment if the lockdowns were to persist. The serious outbreak will also set back any plans to reopen to international travel, dashing any prospects of tourism and other related sectors beginning to recover in 2021.

Government will step up efforts to help MSMEs - Mustapa

According to Minister in the Prime Minister's Department (Economy) Datuk Seri Mustapa Mohamed, in his keynote address on "Shifting the Malaysian Economy Into Higher Gear: Assessment, Strategy, and Action" at the virtual Perdana Leadership Foundation CEO Forum 2021, the government will intensify its efforts to help micro, small and medium enterprises (MSMEs), especially small business owners, by implementing income-raising and capacitybuilding programmes in urban and rural areas, as well as by encouraging entrepreneurship and access to financing facilities. The government has recognised that it cannot adopt a "business-asusual" approach in dealing with post-pandemic challenges. Some of the vulnerabilities and weaknesses exposed by this crisis are certainly not new. Hence, it is imperative that the government take this opportunity to reform the economy and 'build back better'. In building back better, the 12th Malaysia Plan (12MP) aims to ensure that the nation can achieve high income status by 2025 and be more sustainable in order to ensure that it can become a carbon neutral country at the earliest in 2050. The plan will also provide more balanced development across regions and states to ensure that the fruits of development are equally shared by the citizens. The government's priorities in the next five years include increasing incomes, eliminating absolute poverty, and reducing development gaps between states and regions, as well as ensuring quality growth that is sustainable.



ShareInvestor Malaysia Sdn. Bhd. (200001023956) (526564-M) (Formerly known as SI Portal.com Sdn. Bhd.)

Unit No. DF2-07-03A. Level 7, Persoft Tower, 6B Persiaran Tropicana, 47410 Petaling Jaya, Selangor Darul Ehsan.


Hotline : 603 7803 1791 Mobile : 011 6343 8939 Fax : 603 7803 1792

Website : www.ShareInvestor.com.my www.ShareInvestorHoldings.com www.Facebook.com/ShareInvestorMalaysia



Eye On The Markets

This week, on Friday (22Oct), the Ringgit opened at 4.1550 against the USD from 4.1590 on Monday (18Oct). Meanwhile, the Ringgit was 3.0949 to the Sing Dollar on Friday (22Oct). On Monday (18Oct), the FBM KLCI opened at 1602.89. As at Friday (22Oct) 10:00am, the FBM KLCI is down 17.38 points for the week at 1585.51. Over in US, the overnight Dow Jones Industrial Average closed down 6.26 points (-0.02%) to 35,603.08 whilst the NASDAQ added 94.0 points (+0.62%) to 15,215.70.



KLCI 1 Year Chart







SAPPHIRE

Purnell Asia Tel.: +65.9817.3378 Email: sales.sg@purnellwatches.com @ Purnell_Official www.purnellwatches.com

PLAY

Leaderboard



ShareInvestor WebPro (www.shareinvestor.com/my) Stock Prices > Bursa > click Stocks tab mouse over Ranking > select Top Active > all Shariah stocks are denoted with an [5] > mouse over Column Layout > select Edit Customs > select Name > select Volume > select Last Done Price > Mouse Over Column Layout > select Custom

- mouse over Ranking > select Top Turnover > all Shariah stocks are denoted with an [S] > mouse over Column Layout > select Edit Customs > select Name > select Last Done Price > select Value > Mouse Over Column Layout > select Custorn 3. mouse over Column Layout > select Custorn 9. mouse over Ranking > select Top Gainers (Over 5 Trading Days) > mouse over Column Layout > select Edit Customs > select Name

Shariah Top Actives

(as at resteruay)				
Name	Price (RM)	Volume		
KANGER [S]	0.050	1,308,587		
SERBADK [S]	0.370	808,417		
SUPERMX [S]	2.050	783,440		
JADI [S]	0.110	484,521		
HIAPTEK [S]	0.650	454,815		
MACPIE [S]	0.125	435,320		
MYEG [S]	1.040	418,689		
KAB [S]	0.415	381,671		
LIONIND [S]	0.880	376,377		
CHEETAH [S]	0.270	358,633		

Shariah Top Turnover

(as at Yesterday)		
Name	Price (RM)	Value (RM)
SUPERMX [S]	2.050	159,951,048
INARI [S]	3.890	108,273,580
PCHEM [S]	8.810	75,756,669
CTOS [S]	1.890	68,975,957
TOPGLOV [S]	2.730	66,710,838
KOSSAN [S]	2.440	66,210,517
DIALOG [S]	2.930	54,902,195
PMETAL [S]	5.910	48,986,682
MYEG [S]	1.040	43,316,526
MMCCORP [S]	1.960	40,607,777

Name	Price (RM)	Change (RM)
GENETEC	47.560	+5.120
MPI	46.600	+2.100
F&N	28.580	+0.800
NESTLE	134.500	+0.700
HLCAP	7.950	+0.660
PETDAG	20.240	+0.640
SKBSHUT	2.340	+0.590
VITROX	20.220	+0.560
AEONCR	13.740	+0.540
SAM	22.680	+0.540

Top % Gainers

Top Gainers

Name	Price (RM)	Change (%)
DAYA	0.015	+50.00
мсом	0.150	+42.86
SKBSHUT	2.340	+33.71
EDUSPEC	0.020	+33.33
IDBTECH	0.090	+28.57
TIGER	0.050	+25.00
BDB	0.660	+24.53
NGGB	1.190	+23.32
PRKCORP	0.390	+18.18
KHEESAN	0.200	+17.65

> select Last Done Price > select 5 Days Change > select 5 Days % Change > Mouse Over Column Layout > select Custom
4. mouse over Ranking > select Top Losers (Over 5 Trading Days)
5. mouse over Ranking > select Top % Gainers (Over 5 Trading Days)
6. mouse over Ranking > select Top % Losers (Over 5 Trading Days)

Top Losers

www.shareinvestor.com - market data at your fingertips

(over 5 Trading days as at Yesterday)				
Name	Price (RM)	Change (RM)		
CARZO	3.560	-0.410		
PETGAS	16.660	-0.340		
HLFG	18.000	-0.320		
ТНЕТА	1.140	-0.300		
PMETAL	5.910	-0.290		
BRAHIMS	0.180	-0.280		
GENP	7.300	-0.270		
BSLCORP	2.310	-0.250		
HAPSENG	7.930	-0.250		
BURSA	7.600	-0.230		

Top % Losers

Name	Price (RM)	Change (%)
BRAHIMS	0.180	-60.87
COMPUGT	0.015	-25.00
СНЕЕТАН	0.270	-22.86
ТНЕТА	1.140	-20.83
CNOUHUA	0.085	-19.05
EASTLND	0.095	-17.39
BORNOIL	0.025	-16.67
ALCOM	0.915	-14.49
ОРСОМ	1.130	-14.39
IQZAN	0.065	-13.33

Disclaimer: The information on this page is provided as a service to readers. It does not constitute financial advice and/or any investment recommendations. Past performance is not indicative of future results. We assume no liability for damages resulting from or arising out of the use of such information. It would be best if you did your own research to make your personal investment decisions wisely or consult a licenced investment advisor.





suit your technical strategies



Drawing Tools Multiple drawing tools to easily identify chart patterns



Events Indicators

Key events can be pinned onto your charts for a better overview



Compare Tool Conveniently compare multiple stock prices at the same time




No App Needed

Access your charts from any computer or mobile



Easy Zoom Intuitive zooming function on charts





BursaStation Professional is a state-of-the-art Stock Market Tracker / Share Market Tracker cum Charting Software (Charting Tool) that places in your hands the power to make better investment decisions.

BursaStation is designed with you, the user, in mind, as a user-friendly yet full of powerful features that will appeal to investors/traders who need instant access to fundamental, technical, and trading data, via the Internet, anywhere, anytime.







Pankaj C Kumar

Hits & Misses

Markets

Despite the selloff in the bond market on rising concern that central banks may have to raise rates sooner than expected, global markets were broadly firmer this week on the back of strong quarterly results from major US corporates. Meanwhile, the International Monetary Fund (IMF) cut its outlook for Asia-Pacific to 6.5% this year, which is 1.1 percentage points lower than its forecast in April. However, the IMF raised its forecast for 2022 to 5.7%, higher than the 5.4% forecast made six months ago. The revised outlook was mainly due to the Delta variant, which continues to impact economic activities, as well as the slow pace of vaccination in certain countries.

It was a memorable week for markets as the debut of the ProShares Bitcoin Strategy Exchange Traded Fund (ETF) based on Bitcoin futures contract. The new ETF was met with an overwhelming response, which saw a turnover of US\$2.2bil on its first two days of trading and closed more than 8% higher from its reference price of US\$40 per unit. The ETF also made history by achieving huge net inflows at it hit the US\$1bil mark in assets under management in just two days, as Bitcoin hit a fresh record high of US\$66,000 per coin. Locally, Crude Palm Oil too made a fresh record high as the benchmark January 2022 contract traded on Bursa Malaysia Derivatives hit an intra-day record high RM5,220 before settling at RM5,173 on Thursday.

Economy

Last Friday, for the first time since the outbreak of the pandemic, the weekly US jobless claims fell below 300,000. Investors were also encouraged by a smaller than expected rise in the US Producer Price Index for September, which grew by 8.6% y-o-y against a forecast of 8.8%. Meanwhile, the preliminary University of Michigan Consumer Sentiment Index fell to its second-lowest point in 10 years as the October reading dropped to 71.4 from 72.8 in the preceding month, and below the consensus estimate of 73.1. Nevertheless, despite the weakness in sentiment, US retail sales remained buoyant as September retail sales jumped 13.9% y-o-y, while the m-o-m data showed retail sales grew by 0.7% against the market's forecast of a 0.2% decline. In other news, the September US Industrial Production Index dropped 1.3% m-o-m, the fastest pace in seven months, reflecting supply chain disruptions and material shortage due to a surge in commodity prices. US housing starts missed market expectations as September data fell by 1.6% m-o-m to just 1.56mil annualized rate and much slower than the consensus estimate of a 1.63mil. Meanwhile, Building Permit for September too came in way below

expectations with a sharp fall of 7.7% m-o-m to an annualized rate of just 1.59mil units against the market forecast of 1.72mil pace.

Meanwhile, the Federal Reserve's Beige Book showed the U.S. economy is growing at a modest to moderate pace, but inflationary pressure remains due to supply-chain bottlenecks and tight labour market conditions.

Out of China, the much-anticipated 3Q GDP data was disappointing as the world's secondlargest economy expanded by just 4.9% y-o-y against the consensus estimate of a 5.2% growth. In other related economic data that was released, China's September Industrial Production rose by 3.1% y-o-y, which was below the market estimate of a 3.8% rise, while September Retail Sales came in ahead of expectations, with a jump of 4.4% y-o-y. For fixed-asset investment, China recorded an increase of 7.3% in the first nine months from a year ago, lower than the consensus estimate of 7.8% rise.

In other news, Japan saw a better than expected growth in exports for September but the pace of growth at just 13% y-o-y was almost half the preceding month as the land of the rising sun too is battling against pandemic related supply chain disruptions. Meanwhile, Bank Indonesia left the key benchmark rate unchanged at 3.5% and at the same time reiterated its GDP growth projection for this year at between 3.5% and 4.3%.

Locally, the Malaysian Automotive Association revealed that the September Total Industry Volume (TIV) stood at 44,275 units, up 153% m-o-m, but lower by 23.3% y-o-y. For the first nine months period, TIV reached 318,874 units, down 7.3% y-o-y from last year's cumulative figures for the same period of 344,019 units.

Corporate

Air Asia X (AAX), which is undertaking a debt restructuring exercise for its RM33.65bil of liabilities, has proposed to pay just 0.5% to its creditors. According to AAX, the cash payment will be made from operating cash flow one year after the debt restructuring goes into effect. In other news, Gamuda has acquired 5.6 hectares of land located at Binh Duong New City, Vietnam for US\$53.88mil or RM224.1mil. Gamuda intends to undertake property-related development with a potential gross development value of US\$117mil or RM487mil. Inari Amertron is taking a big step in venturing into the Outsourced Semiconductor Assembly and Test (OSAT) business in China by entering into a Memorandum of Understanding (MoU) with China Fortune-Tech Capital Co. Ltd. Under the MoU, both parties will work towards forming a joint-venture, in which Inari will own 55% shareholding upon completion of capital injection. Other corporate news of

the week was related to MyEG Services and Axis Real Estate Investment Trust's proposed new private placement exercise to raise approximately RM309mil and RM353.5mil respectively.

Meanwhile, Supermax Corporation became the latest glove manufacturer to be subjected to US Customs and Border Protection which issued a withhold release order against the company based on information that "reasonably indicates" the use of forced labour. Supermax also responded to the Exchange that it has appointed an independent international consulting firm to conduct an audit on its labour practices. In other glove-related news, Kossan Rubber Industries announced their 3Q guarterly results which saw revenue and net earnings falling by 41.8% and 50.4% q-o-q to RM1.303bil and RM528.2mil respectively.

Equity

World equity markets were broadly firmer this week with gains of between 0.1% to as much as 4.2% on the Hang Seng Index. Locally, the KLCI closed relatively flat with a drop of 0.9 points at 1,591.62, as selling pressure on Thursday caused the KLCI to lose 14.70 points and wiped out gains made earlier.

For the holiday-shortened week ended Oct 20th, foreigners raised their net buying interest in the market with an inflow of RM863mil, while both local institutions and retailers were net sellers with an outflow of RM728.1mil and RM134.9mil respectively.

Eye on Week Ahead

Later today, IHS Markit will be releasing the Flash Eurozone Composite and Manufacturing Purchasing Managers' Index (PMI) with the consensus expected a slight dip in the reading at 57.0 and 55.2 against 58.6 and 56.2 in the preceding month respectively. Next week Tuesday, Oct 26, the Conference Board will release the US Consumer Confidence data for October while the September New Home Sales data is due on the same day too while the next day will see the release of the US September Durable Goods Order. Thursday, Oct 28 is a big day for global markets as both the Japanese and European Central Bank will decide on benchmark interest rates while the US will release the 3Q GDP advanced estimate, which consensus is expected a slower growth of just 3.2% against 6.7% in the 2Q. Locally, the Department of Statistics Malaysia (DOSM) will be releasing the September Consumer Price Index (CPI) today. On Monday, Oct 25, Bank Negara Malaysia will be announcing Malaysia's International Reserves as at Oct 15, 2021. Meanwhile, DOSM will be releasing data on Malaysia's external trade and Producer Price Index for September on Thursday, Oct 28.

Pankaj is a former CIO and Head of Research, presently focused on economic, market and corporate analyses. The views expressed here are entirely the writer's own.

XTRAFREEDOM HEADREST
"THE GOLD STANDARD IN OFFICE SEATING"

as voted by The New York Times



Humanscale[®] Freedom Headrest

Available in special upholstery, Lotus antimicrobial fabric and chrome-free Ticino leather. Lotus is easy to clean and protects against the growth of certain microorganisms, while Ticino leathers are free from heavy metals, reducing the risk of causing harm to the environment during production.



SPECIAL PRICE

RM9800 rm**7,999** (Lotus antimicrobial fabric)

RM12980 rm**9,989** (Ticino chrome-free leather)

*Special price is only valid for XTRA online store, while stocks last.

The choice chair of World Leaders

(and intelligent movies with your favourite movie stars)





Devanesan Evanson

Chief Executive Officer, Minority Shareholders Watch Group

CHHB shareholders subject to dilution with new shares issuance to pay for executive chairman's assets

On 6 October 2021, Country Heights Holdings Bhd (CHHB) announced that it has inked five heads of agreements (HOA) to acquire assets from the private investment holdings of its executive chairman Tan Sri Lee Kim Yew in exchange for a 100% issuance of CHHB shares. According to CHHB, the corporate exercise is intended to delineate a clearer line of operations between the private interests of the controlling shareholder and the public listed group.

In essence, the five HOAs are:

• A 29.63% stake in Country Heights Health Tourism Sdn Bhd

The acquisition of 29.63% stake in Country Heights Health Tourism Sdn Bhd from Country Heights Venture Sdn Bhd for RM6 million through the issuance of five million new ordinary shares in CHHB at an issue price of RM1.20 apiece. This will result in CHHB owning 80% of the wellness division with the current CEO holding the remaining interest. GHHS Healthcare, the brand name for Country Heights Health Tourism will present an expansion plan for CHHB group wellness operations as it has tremendous growth potential to expand their existing 30,000 membership and wellness offerings into TCM (Traditional Chinese Medicine) hospital; confinement hotel; elderly daycare; and pharmacy.

Mines Waterfront Business Park (MWBP) Level 9 & 10

The acquisition of 9th and 10th Floor of Block A of The Mines Waterfront Business Park @ The Mines Resort City with a total area of approximately 22,500 sq ft from Fresh Avenue Sdn Bhd for RM12 million through the issuance of 10 million new CHHB shares at an issue price of RM1.20 per share. This exercise will allow CHHB to consolidate all units in MWBP for future corporate exercises.

• Two pieces of land in Ulu Langat for future high-rise development

The acquisition of a plot of 5.62 acres land in Daerah Ulu Langat from Bee Garden Holdings Sdn Bhd for RM42 million through the issuance of 35 million new CHHB shares at RM1.20/share. The acquisition of another plot of land in Daerah Ulu Langat measuring circa 2.82 acres from Castlepark Sdn Bhd for RM21 million through issuance of 17.5 million CHHB shares at RM1.20/share.

• Land in the Mines Township

The acquisition of a parcel of waterfront development land measuring 37.98 acres which is dubbed the jewel in the Mines Township from Mines Wonderland Sdn Bhd for RM400 million through the issuance of 333.33 million new CHHB shares at RM1.20/ share.

• Leasehold land to be developed into Dream City Phase 2

A HOA with Mines Resort Sdn Bhd to acquire a portion of leasehold land measuring 4.325 acres (of a total 7.244 acres) in Pekan Baru Sungei Besi, (on which 4 blocks of service apartments will be developed and identified as phase 2 of Dream City), together with the rights and interests in the joint development of Dream City Phase 2 for RM73 million through the issuance of 60.83 million new CHHB shares at RM1.20/share.

Collectively, the five HOA amounted RM554 million, all of which are to be financed through the issuance of CHHB shares. The vendors are deemed related parties by virtue of Tan Sri Lee's interest in these entities. According to CHHB, the corporate exercise is part of an ongoing transformation exercise which will also involve raising funds from the capital market and other digital initiatives to be announced in due course. Besides, Tan Sri Lee said the transfer of some of the "most attractive assets" under his private holdings to CHHB is to create immediate value in the Group as well as create a clearer line of separation between the listed entities and his private investments. This will also provide CHHB better foundation with which to expand the healthcare division and take the next step into its digital initiatives which will be revealed soon.

Echoing the view expressed by Tan Sri Lee, CHHB's managing director Datuk assets will ultimately create a clearer line between the controlling shareholders and the listed entity. "This is part of our overall transformation plan and will create a larger capitalisation, better value and greater economies of scale for CHHB," he added.

Safeguards for minority shareholders

Although the Board is of the opinion that the corporate exercise is in the best interest of CHHB, minority shareholders who are opposed or not in favour of the exercise need not resort to pressing the panic button so abruptly. This is because the proposed acquisitions are still subject to the approval of CHHB's shareholders at an extraordinary general meeting (EGM) which will be convened on a later date. In all fairness, it will be too early at this juncture to jump to conclusions as to whether the whole corporate exercise will create value to shareholders or otherwise given more details and circulars are likely to be on the way as the parties involved may after all be 'tweaking the deal' to ensure it becomes more appealing to all shareholders. What is certain for now based on what the five HOAs entail is that a dilution effect to CHHB's shares is inevitable following the issuance of new shares to offset the acquisition costs for assets belonging to the CHHB's founder/family.

FHMH Corporate Advisory Sdn Bhd has been appointed as the independent adviser to advise the non-interested shareholders of CHHB on whether they should vote in favour of the Proposed Acquisitions and to comment on the fairness and reasonableness of the deal.

Conclusion

The earnings per share has a direct correlation to share prices as compared to net assets or net tangible assets of a PLC. The increases in earnings tend to move the needle more directly in comparison to increases in net asset values. Given the current property overhang, injecting properties alone will not move the needle. As such, minority shareholders should look forward to the injection of profitable ventures as opposed to pure assets which do not have a profit track record. At the very least, profit guarantees will be a bit comforting to

Jared Lim noted that acquiring the said mi

minority shareholders.

This article appeared in the The Observer, a weekly newsletter published by The Minority Shareholders Watch Group (MSWG) and reproduced here with their permission. Do follow MSWG's Twitter account at @MSWGMalaysia and share your thought on their tweets from time to time.

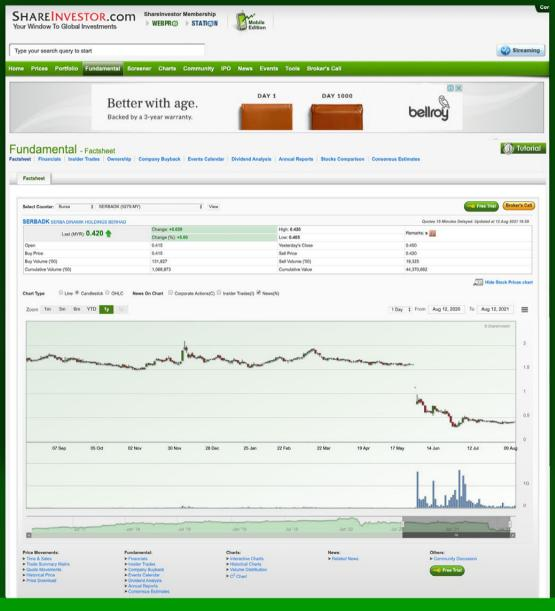


COMPANY ANALYSIS AT YOUR FINGERTIPS

Click the Analysis buttons to access the Factsheets of any company featured on the Hot Stocks, Momentum-Up, Up-Trending, Growth and Dividend Stocks pages.

Invest with knowledge

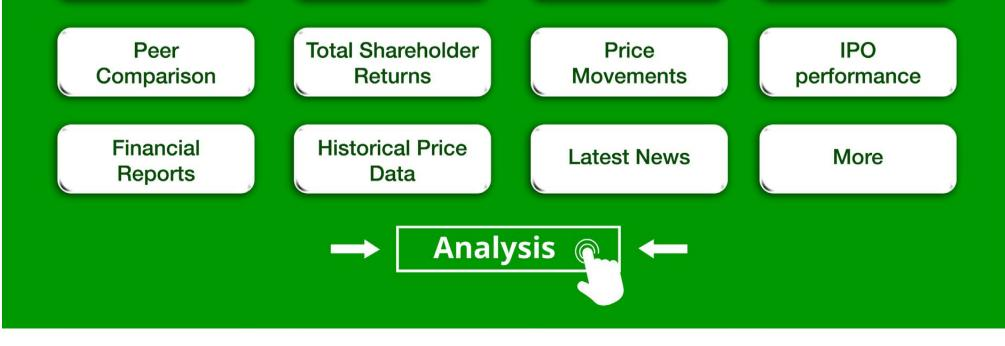


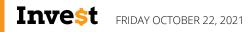


Company Background Candlestick Chart

Current Price

Key Statistics





SHARIAH GEMS | 10

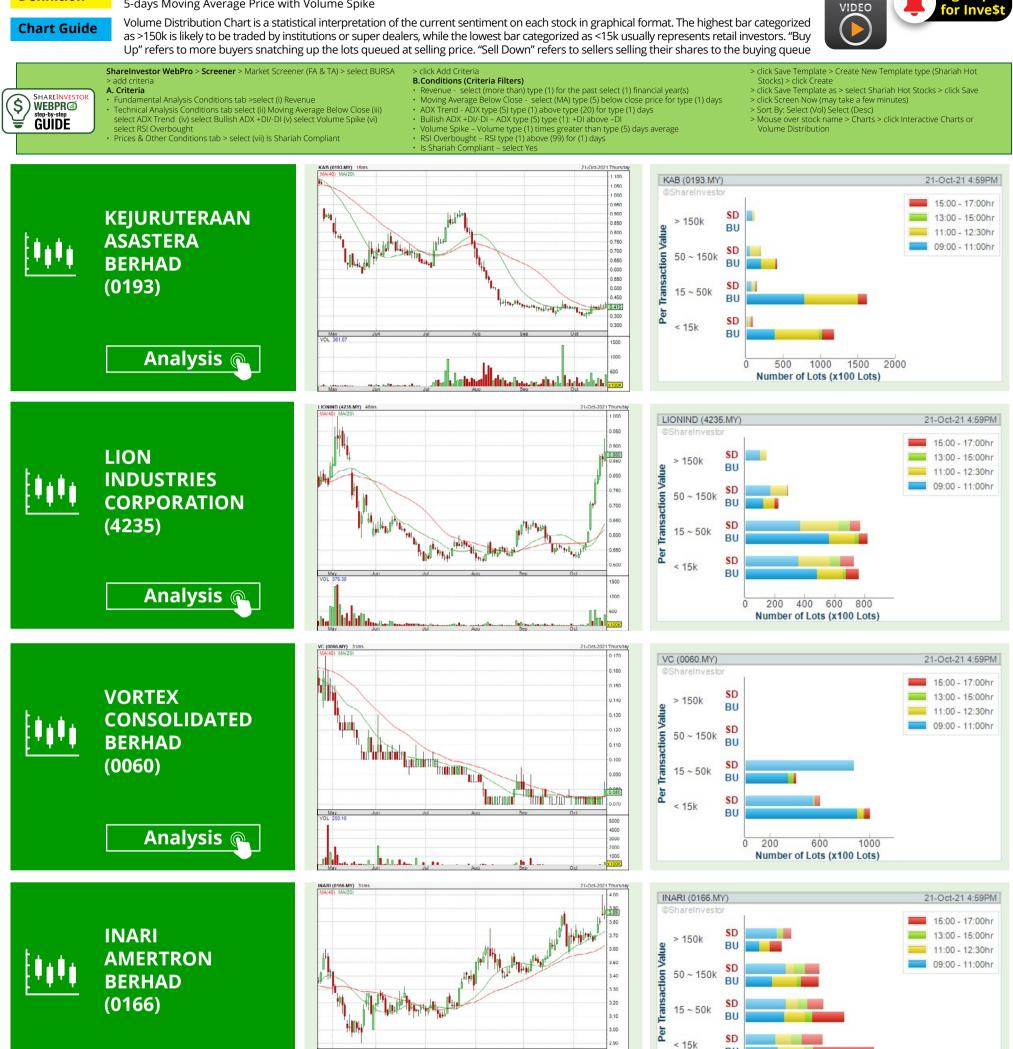
Technical Analysis

SHARIAH HOT STOCKS

Price & Volume Distribution Charts (as at Yesterday)

Shariah compliant stocks with Technical Analysis showing the closing price Yesterday is higher than previous closing price and Definition 5-days Moving Average Price with Volume Spike



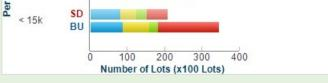




BERHAD

(0166)





50~150k

15~50k

BU

SD

BU

ansaction

3.40

3 30

3.20

3.10



Disclaimer: The information on this page is provided as a service to readers. It does not constitute financial advice and/or any investment recommendations. Past performance is not indicative of future results. We assume no liability for damages resulting from or arising out of the use of such information. It would be best if you did your own research to make your personal investment decisions wisely or consult a licenced investment advisor

ShareInvestor is a technology based company with a focus on Internet media and we have operations in Malaysia, Singapore and Thailand. We are the market leader in providing a combination of market data, analysis and news on various platforms to traders and investors.

> Our websites include www.shareinvestor.com and www.bursastation.com. More information about our products and services can be found at <u>www.shareinvestorholdings.com</u>

We are looking for Developers to join our team, in a challenging, yet fun and fulfilling environment. The successful applicants will leverage on the latest Internet technologies to help create financial applications and platforms for investors, listed companies and financial institutions. Fresh graduates are welcome to apply.

Interested candidates are encouraged to apply with full resume, present and expected salary and a recent photograph. Please send these to hr.my@shareinvestor.com for processing. ShareInvestor regrets that only shortlisted candidates shall be notified.

Ruby on Rails Developer

Application Developer (C++/STL)

 \mathbf{PHP} Developer

Responsibilities:

- · Develop quality web-based software modules on schedule with a focus on Ruby and Ruby on Rails applications.
- Explore and utilize the latest web-based technologies.
- Document design specifications, logic concepts and module description.
- Maintain and enhance existing web-based applications.

Requirements:

- Experience in web-based programming/scripting is essential. Candidate must be able to explain clearly technical aspects of his/her past experiences and projects.
- Passion for programming and desire to learn new languages like Go.
- Good Diploma/Degree in Computer Science/Computer Engineering.
- Able to work well in a team and be able to follow documentation and coding standards.
- Knowledge in any of the following would be an added advantage
- Ruby and Ruby on Rails Framework
- Javascript and jQuery library
- Go
- Perl

Responsibilities:

- Deliver quality software modules on schedule.
- Document design specifications, conceptions, module description.
- Maintain and enhance existing applications.

Requirements:

- Passion for programming and desire to learn.
- · Good Diploma/Degree in Computer Science/Computer Engineering.
- Skills in C++ is essential.
- Experience with Visual Studio, networking stack and Golang would be an advantage.
- · Proactive, resourceful and self-motivated with strong analytical skills.
- · Good interpersonal, written and communication skills.
- Able to work with little supervision.

Responsibilities:

- Develop web applications in PHP
- Work with Front-End Developers for integration with visuals.
- Perform R&D work based on new ideas and concepts for future requirements and enhancement.
- Use JSON and REST API's for integration

- Advise and consult on technical queries on web development.
- Present ideas and concepts internally and be creative to propose and deliver solutions
- Provide support and maintenance for all related projects.
- Be actively involved in internal discussions, brainstorm-sessions, and other meetings.

Requirements:

- Bachelor's Degree/Diploma in Computer Science; Information Technology or equivalent.
- Minimum 3-5 years of experience working with at least one of the following PHP based frameworks: Symfony, WordPress
- Experience with AWS & Containerisation (Docker, GitLab, Podman) strongly preferred.
- · Proven experience developing custom modules or framework extensions
- Very comfortable integrating with 3rd party APIs
- Strong skills in PHP, MySQL, BootStrap, HTML, CSS, Javascript/Jquery.
- Excellent communication skills to support healthy relationships with teammates and clients
- Good problem solving capabilities
- Able to showcase PHP projects which the candidate has implemented before.
- Familiar with secure coding practices



SHARIAH GEMS | 12

SHARIAH MOMENTUM UP STOCKS

Price & Volume Distribution Charts (as at Yesterday)

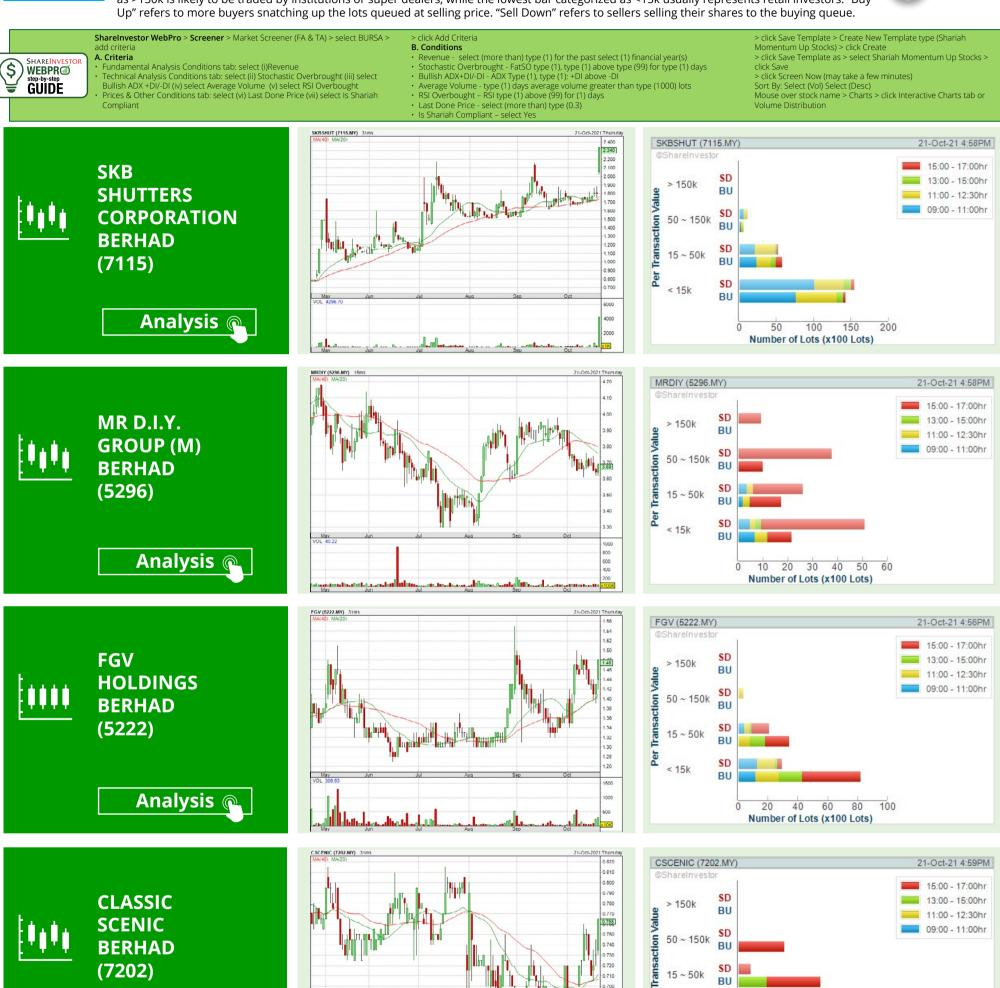
Technical Analysis



Chart Guide


Shariah compliant stocks with Technical Analysis showing Bullish Momentum and Price Uptrend. The share price closed at the highest price yesterday. Both the highest and lowest price were higher than the previous day's highest and lowest price.

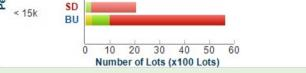
Volume Distribution Chart is a statistical interpretation of the current sentiment on each stock in graphical format. The highest bar categorized as >150k is likely to be traded by institutions or super dealers, while the lowest bar categorized as <15k usually represents retail investors. "Buy





(7202)





SD

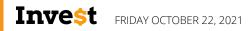
BU

15~50k

ъ



Disclaimer: The information on this page is provided as a service to readers. It does not constitute financial advice and/or any investment recommendations. Past performance is not indicative of future results. We assume no liability for damages resulting from or arising out of the use of such information. It would be best if you did your own research to make your personal investment decisions wisely or consult a licenced investment advisor.



NON SHARIAH HOT STOCK

Price & Volume Distribution Charts

(Over 5 trading days as at Yesterday)

Technical Analysis

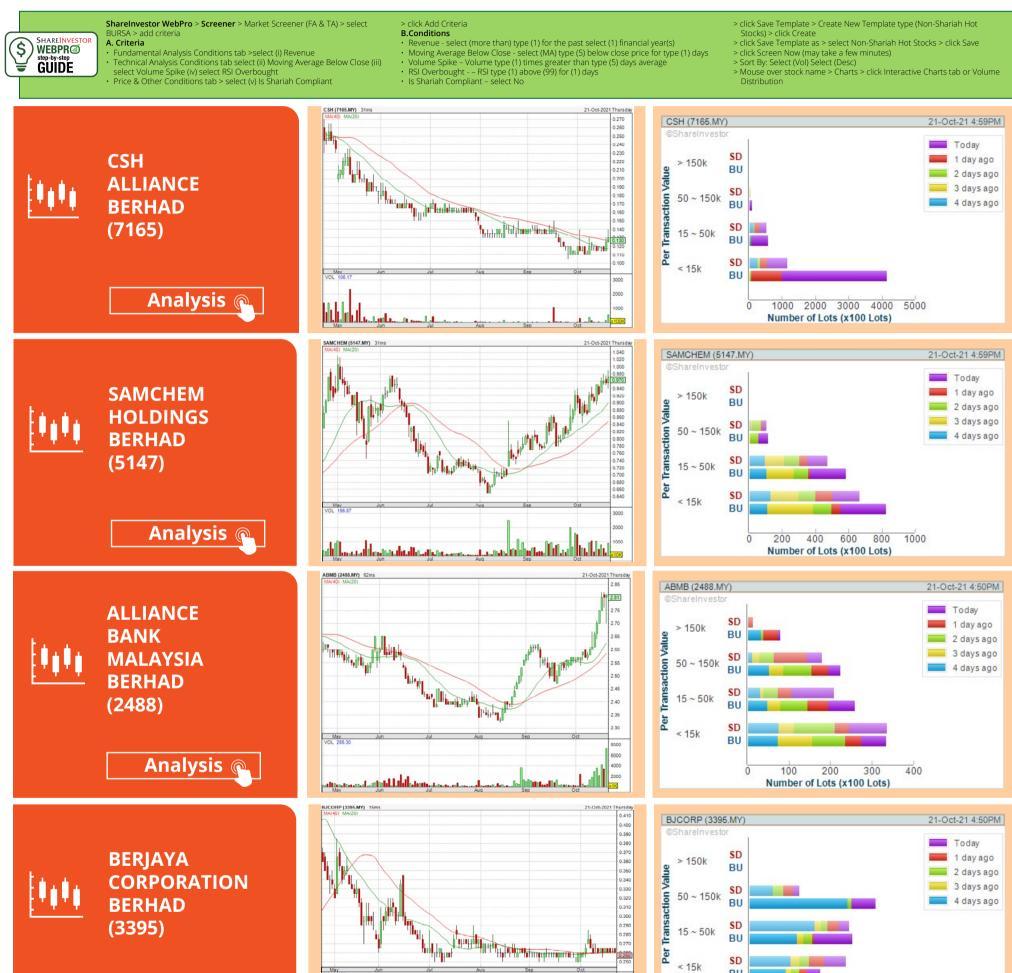


Non-Shariah compliant stocks with Technical Analysis showing the closing price Yesterday is higher than previous closing price and 5-days Moving Average Price with Volume Spike



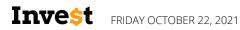
Chart Guide

Volume Distribution Chart is a statistical interpretation of the current sentiment on each stock in graphical format. The highest bar categorized as >150k is likely to be traded by institutions or super dealers, while the lowest bar categorized as <15k usually represents retail investors. "Buy Up" refers to more buyers snatching up the lots queued at selling price. "Sell Down" refers to sellers selling their shares to the buying queue.





Disclaimer: The information on this page is provided as a service to readers. It does not constitute financial advice and/or any investment recommendations. Past performance is not indicative of future results. We assume no liability for damages resulting from or arising out of the use of such information. It would be best if you did your own research to make your personal investment decisions wisely or consult a licenced investment advisor.



(4235)

UP TRENDING STOCKS Price & Volume Distribution Charts (Over 5 trading days as at Yesterday)

Technical Analysis



Chart Guide

Stocks with Technical Analysis showing Bullish Momentum and Price Uptrend.

Volume Distribution Chart is a statistical interpretation of the current sentiment on each stock in graphical format. The highest bar categorized as >150k is likely to be traded by institutions or super dealers, while the lowest bar categorized as <15k usually represents retail investors. "Buy Up" refers to more buyers snatching up the lots queued at selling price. "Sell Down" refers to sellers selling their shares to the buying queue.



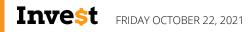


SD

BU

15~50k

Disclaimer: The information on this page is provided as a service to readers. It does not constitute financial advice and/or any investment recommendations. Past performance is not indicative of future results. We assume no liability for damages resulting from or arising out of the use of such information. It would be best if you did your own research to make your personal investment decisions wisely or consult a licenced investment advisor



GROWTH STOCKS Price & Total Shareholder Return (as at Yesterday)

Fundamental Analysis

GROWTH STOCKS 15



SHAREINVEST

GUIDE

\$

A growth company is any company whose business generates significant positive cash flows or earnings which increase at significantly faster rates than the overall economy. A growth company tends to have very profitable reinvestment opportunities for its own retained earnings.



Chart Guide Total Shareholder Return (TSR) combines share price appreciation and dividends paid to show the total return to the shareholder expressed as a percentage.

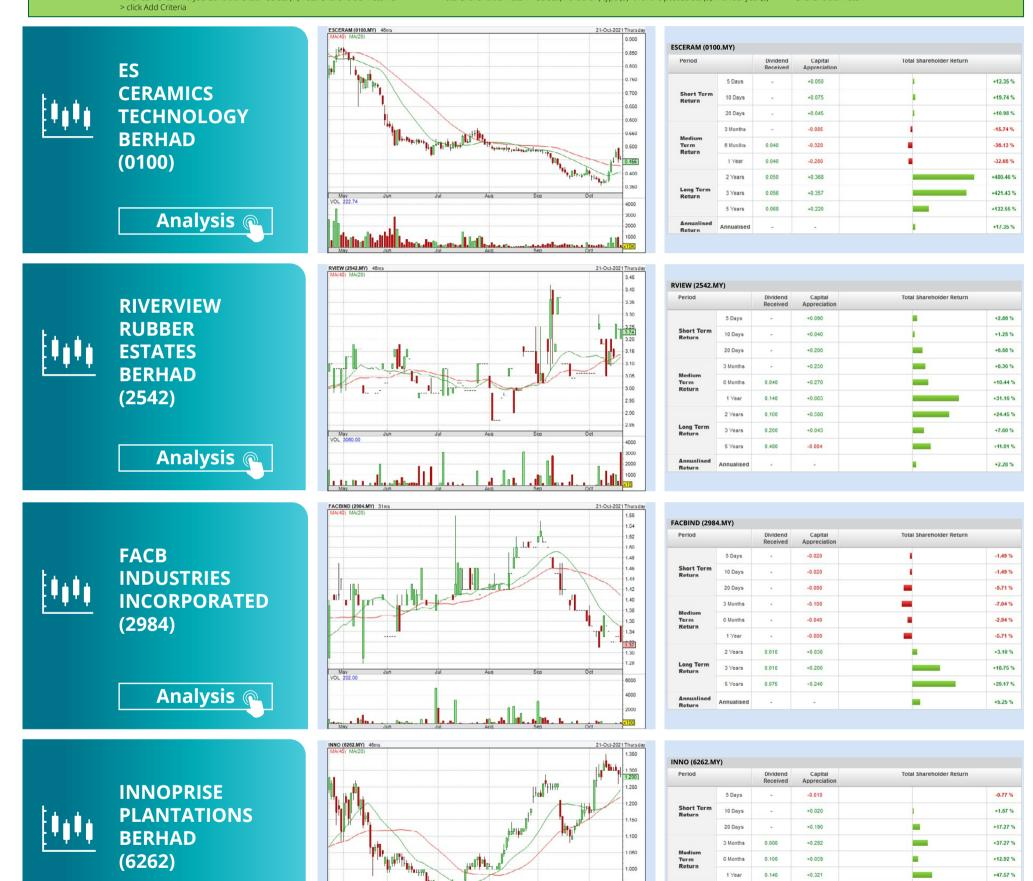
ShareInvestor WebPro > Screener > Market Screener (FA & TA) > select BURSA A.Criteria ndamental Analysis Conditions tab > select (i) Free Cash Flow, (ii) Revenue Growth, (iii) Gross Profit (Earnings) Margin, (iv) Quality of Earnings, (v) Total Shareholder Returns, > click Add Criteria ntal Analysis Conditions tab >select (vi) Total Shareholder Returns Fund

- **B.Conditions (Criteria Filters)**
- Free Cash Flow select (more than) type (1) for the past select (1) financial year(s) Revenue Growth select (more than) type (1) for the past select (1) financial year(s) Gross Profit (Earnings) Margin select (more than) type (30) % for the past select (1) financial
- Quality of Earnings select (more than) type (1) for the past select (1) financial year(s) Total Shareholder Return select (more than) type (5) % for the past select (3) financial year(s) Total Shareholder Return select (more than) type (5) % for the past select (5) financial year(s)

> click Save Template > Create New Template type (Growth) Companies) > click Create > click Save Template as > select Growth Companies > click

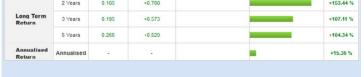
- Save

> Sorte By: Select (Revenue Growth) Select (Desc)
 > Mouse over stock name > Factsheet > looking for Total Shareholder Return









+0.321

+47.57 %

-4.65 %

6.11 %

+9.65 %

+9.65 %

+31.22 %

+37.35 %

+43.30 %

+21.33 %

+3.94 %

0.140

1 Year

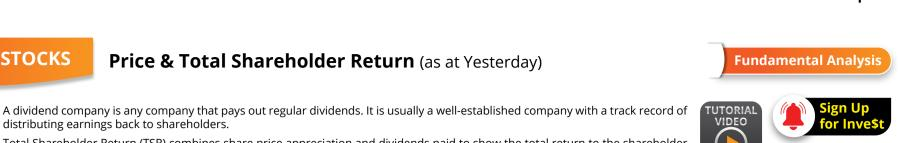


Disclaimer: The information on this page is provided as a service to readers. It does not constitute financial advice and/or any investment recommendations. Past performance is not indicative of future results. We assume no liability for damages resulting from or arising out of the use of such information. It would be best if you did your own research to make your personal investment decisions wisely or consult a licenced investment advisor.



DIVIDEND STOCKS

DIVIDEND STOCKS 16



Oct-2021 Thursd

6.00 5.80

5.60 5.40 5.00 4.60 4.60 4.40 4.20 3.60 3.60 3.60 3.20

2.80

000

2000

-Ocl-2021 Thurs 1.08

> 1.96 1.94

> 1.92

1.91

.00

1.86

1.84 1.82

1.80 1.78

200

Chart Guide

GUIDE

Ê

Definition

Total Shareholder Return (TSR) combines share price appreciation and dividends paid to show the total return to the shareholder expressed as a percentage.

year(s)

*#: #68

hand all a start and the second

The fort atebe

TOPGLOV (7113.MY)

May 2410.32

ShareInvestor WebPro > Screener > Market Screener (FA & TA) > select **B.Conditions (Criteria Filters)** click Save Template > Create New Template type (Dividend Companies) > click Create
 click Save Template as > select Dividend Companies > Dividend Yield - select (more than) type (5) % for the past select (1) financial year(s) Dividend Payout (Historical) - select (more than) type (0.5) times for the past select (1) > add criteria A.Criteria Fundamental Analysis Conditions tab > select (i) Dividend Yield, (ii) Dividend
 Payout, (iii) Total Debt To Equity, (iv) Total Shareholder Returns
 click Add Criteria financial year(s) click Save > Sort By: Select (Dividend Yield) Select (Desc)
> Mouse over stock name > Factsheet > looking for Total Shareholder Return Total Debt To Equity – select (less than) type (1) for the past select (1) financial year(s) Total Shareholder Return – select (more than) type (5) % for the past select (3) financial year(s) Total Shareholder Return – select (more than) type (5) % for the past select (5) financial

 Fundamental Analysis Conditions tab >select (v) Total Shareholder Returns > click Add Criteria

TOP **GLOVE** uu CORPORATION **BERHAD** (7113)



ES CERAMICS **TECHNOLOGY BERHAD** (0100)

ESCERAM (0100.MY) 31m -Ocl-2021 Thurso 0.900 0.850 800 .750 0.700 0.650 .600 **NOPHIN** .660 0.500 0.466 0.400 360 May /OL 222.74 3000 000 000 Inn





Period		Dividend Capital Received Appreciation		Total Shareholder Return	
	5 Days		-0.060		-2.15 %
Short Term Return	10 Days		-0.010		-0.36 %
	20 Days	0.054	-0 080		-0.93 %
Medium Term Return	3 Months	0.054	-1.430		33.08 %
	6 Months	0.234	-2.658	-	-44.99 %
	1 Year	0.651	-6.049	-	-61.49 %
Long Term Return	2 Years	0.876	+1.283		+149.21 %
	3 Years	0.961	+0.865	_	+97.91 %
	5 Years	1.261	+1.942		+406.47 %
Annualised Return	Annualised			-	+30.33 %

Period		Dividend Capital Received Appreciation		Total Shareholder Return	
			Appreciation		+12.36 %
	5 Days		+0.050		+12.36 %
Short Term Return	10 Days	<i>.</i>	+0.075		+19.74 %
	20 Days		+0.045	(a)	+10.98 %
Medium Term Return	3 Months		-0.005	1 I I I I I I I I I I I I I I I I I I I	-15.74 %
	6 Months	0.040	-0.320		-36.13 %
Return	1 Year	0.040	0.280		32.66 %
Long Term Return	2 Years	0.050	+0.368	_	+480.46 %
	3 Years	0.056	+0.357		+421.43 %
	5 Years	0.060	+0.220		+122.55 %
Annualised	Annualised			10	+17.35 %

Period		Dividend Capital Received Appreciation		Total Shareholder Return	
	5 Days		+0.040	1.1	+2.14 %
Short Term Return	10 Days		+0.050	1 C	+2.69 %
	20 Days		+0.070	(a.)	+3.80 %
Medium Term Return	3 Months	0.030	+0.010	1 C C	+2.11 %
	6 Months	0.060	-0.060		1.41
	1 Year	0.170	+0 461		+43.55 1
Long Term Return	2 Years	0.310	+0.470		+54.17 9
	3 Years	0.410	+0.696		+91.10 9
	5 Years	0.555	+0.670		+98.79 9
Annualised	Annualised	-	4	-	+14.73

Period		Dividend Received	Capital Appreciation	Total Shareholder Re	eturn
	5 Days		+0.010		+1.21 %
Short Term Return	10 Days		+0.010	1 C	+1.21 %
	20 Days	-	+0.005	1	+0.60 %
	3 Months	0.017	-0.015		+0.24 %
Medium Term Return	6 Months	0.033	+0.005		+4.58 %
	1 Year	0.066	+0.010		+9.21 %
	2 Years	0.140	-0.005	-	+4.84 %
Long Term Return	3 Years	0.176	+0.085		+34.80
	5 Years	0.316	-0.077		+26.21
Annualised	Annualised			· · ·	+4.76 %



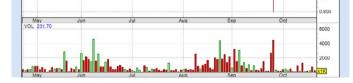
ZHULIAN CORPORATION **BERHAD** (5131)

111











Period		Dividend Received	Capital Appreciation	Total Shareholder Re	turn
	5 Days		-0.170	1	-2.19 %
Short Term Return	10 Days	-	+0.260		+3.54 %
	20 Days	-	+0.270		+3.60 %
	3 Months	0.240	-0.010		+3.02 %
Medium Term Return	6 Months	0.240	-0.860	-	-7.33 %
	1 Year	0 240	-1 250		-11.41 %
	2 Years	0.514	+1.540		+33.89 %
Long Term Return	3 Years	0.734	-0.140		+7.67 %
	5 Years	1.659	+1.967		+64.37 %
Annualised	Annualised		-	-	+10.45 %

BURSA MALAYSIA **BERHAD** (1818)



LONG COMPANIES | 17

Long Companies

SHAREINVESTO ShareInvestor WebPro > Screener > Predefined TA Screens > select market BURSA > Most Long Signals > click Scan Results or mouse over each \$ **WEBPR** GUIDE company > Charts > click Interactive Charts for Price & Volume Distribution

Definition

Top 10 stocks with Technical Analysis plus Pattern Matching by 60 pre-defined indicators by the system showing a higher probability of bullish sentiment on the share price.



INSAS BHD (3379)

INSAS

Price updated at 21 Oct 2021 16:57

Volume: 5 Days large value Long

Buy Up trade

YĨÎ

WPRTS

Last: **4.480**

and Trending

Price updated at 21 Oct 2021 16:55

Condition

Term Volatility Breakout

Bollinger Band: Bullish Short Term Volatility

Breakout and Trending

Upper Bollinger Band

Donchian Channels: High

Above Upper Donchian

Volume: Consecutive Days

MACD: Bullish MACD

Of Increasing Average

Channels

Crossover

Volume

Bollinger Band: High Above

Bollinger Band: Bullish Long Long

		-		
Last: 1.020	Chan	ge: -0.010)	Volume: 14,403
Last: 1.020	Chan	ge (%): -0	.97	Range: 1.010 - 1.040
TA Scanner Results bas	TA Scanner Results based on historical da			ct 2021
Condition		Signal		Explanation
Bollinger Band: Bullis Long Term Volatility Breakout and Trendir		Long	band(33,1) 2. Volume	ice above upper bollinger above average volume(50). volume(50) is above 300,000.
Bollinger Band: Bullish Short Term Volatility Breakout and Trending		Long	band(33,1) 2. Volume	ice above upper bollinger above average volume(10). volume(10) is above 300,000.
Bollinger Band: High Above Upper Bollinger Band		Neutral	band(20,2)	ove upper bollinger volume(5) is above 100,000.
CCI: Bearish CCI Overbought And Reversing		Short	ago increas	above 100 and CCI(26) 1 day sing for the last 3 days. pelow CCI(26) 1 day ago
Parabolic SAR: Bearish Parabolic SAR Reversal		Neutral	price 1 day	c SAR 1 day ago above close r ago for the last 5 days. c SAR below close price
Price: Consecutive Days Gains		Long	the last 5 d	ice has been increasing over lays. volume(5) above 100,000.
Volume: 10 Days larg value Buy Up trade	e	Long	Down by 2 2. 50K-100 Sell Down	ue Buy Up greater than Sell 0% for 10 days. K value Buy Up greater than by 20% for 10 days. volume(10) is above 1000000

1. 150K value Buy Up greater than Sell Down by 20% for 5 days. 2. 50K-100K value Buy Up greater than

Sell Down by 20% for 5 days. 3. Average volume(10) is above 1000000

Volume: 39,743

Range: 4.480 - 4.650

Explanation

1. Close price above upper bollinger

2. Volume above average volume(50).

1. Close price above upper bollinger band(33,1).

1. High above upper bollinger

the MACD(12,26) signal line.

3. Average volume(50) is above 300,000.

Volume above average volume(10).
 Average volume(10) is above 300,000.

2. Average volume(5) is above 100,000.

High crossed above the upper Donchian Channel(14,4)

1. MACD(12,26) diff line crossed above

2. MACD Histogram(12,26) is above 0.

2. Average volume(20) is above 10000

1. Average Volume(20) has been

increasing over the last 2 weeks

WESTPORTS HOLDINGS

band(33,1).

band(20,2).

BERHAD (5246)

Change: -0.170

Change (%): -3.66 TA Scanner Results based on historical data up to 21 Oct 2021

Signal

Long

Neutral

Long

Long

Long

M COMPLETE LOGISTIC SERVICES BHD (5136) COMPLET

Price updated at 21 Oct 2021 16:52

2 090	Change: -0.010		Volume: 3,270		
Last: 2.080	Change (%): -0.	48	Range: 2.010 - 2.100		
TA Scanner Results based on historical data up to 21 Oct 2021					

Condition	Signal	Explanation
Bollinger Band: Bullish Long Term Volatility Breakout and Trending	Long	 Close price above upper bollinger band(33,1). Volume above average volume(50). Average volume(50) is above 300,000.
Bollinger Band: Bullish Short Term Volatility Breakout and Trending	Long	 Close price above upper bollinger band(33,1). Volume above average volume(10). Average volume(10) is above 300,000.
Candlestick: Bullish Engulfing	Long	Bullish: Engulfing
MACD: Bullish MACD Crossover	Long	1. MACD(12,26) diff line crossed above the MACD(12,26) signal line. 2. MACD Histogram(12,26) is above 0.
Williams %R: Bearish Williams %R	Short	1. Williams %R(26) between 0 and -20. 2. Average volume(5) is above 100,000.

OPENSYS (M) BHD (0040)

OPENSYS

Last: 0.460	Change: +0.015	Volume: 89,774
Last: U.40U	Change (%): +3.37	Range: 0.445 - 0.470
		0.000

Condition	Signal	Explanation	
Bollinger Band: Bullish Long Term Volatility Breakout and Trending	Long	 Close price above upper bollinger band(33,1). Volume above average volume(50). Average volume(50) is above 300,000. 	
Bollinger Band: Bullish Short Term Volatility Breakout and Trending	Long	 Close price above upper bollinger band(33,1). Volume above average volume(10). Average volume(10) is above 300,000. 	
MA: Short Term Bullish Moving Average Crossover	Long	MA(10) crossed above MA(15) within the last 1 day.	
MACD: Bullish MACD Crossover	Long	1. MACD(12,26) diff line crossed above the MACD(12,26) signal line. 2. MACD Histogram(12,26) is above 0.	
Parabolic SAR: Bearish Parabolic SAR Reversal	Neutral	1. Parabolic SAR 1 day ago above close price 1 day ago for the last 5 days. 2. Parabolic SAR below close price	

TH PLANTATIONS BHD **YY**î (5112)

THPLANT

Price updated at 21 Oct 2021 16:59 Volume: 66,805 Change: -0.015 Last: 0.815 Range: 0.780 - 0.850 Change (%): -1.81 TA Scanner Results based on historical data up to 21 Oct 2021 Condition Signal Explanation Candlestick: Bullish **Bullish: Engulfing** Long Engulfing Donchian Channels: Long High crossed above the upper Donchian High Above Upper Donchian Channels Channel(14,4) "1. Stock reach a new 52 week high Price: New 52 Week Long 2. Average volume(30) is above 50000. High Volume: Consecutive 1. Average Volume(20) has been increasing



HLCAP

Price updated at 21 Oct 2021 16:58				
	7 050	Change: +0.100 Volume: 14,178		
Last: 7.950	Change (%): +1.27	Range: 7.750 - 7.950		

TA Scanner Results based on historical data up to 21 Oct 2021

2024 46 56

Condition	Signal	Explanation
Accumulation Distribution: Bullish Accumulation Distribution	Long	Accumulation distribution increasing for the last 7 days
Bollinger Band: High Above Upper Bollinger Band	Neutral	1. High above upper bollinger band(20,2). 2. Average volume(5) is above 100,000.
Chaikin Volatility: Increasing Chaikin Volatility	Neutral	Chaikin Volatility(10,10) has been increasing for 5 days
RSI: RSI Overbought	Short	1. RSI(20) is above 80. 2. RSI(20) is increasing for the last 3 days. 3. Stock has more than 75 days of historical data.
Volume: 10 Days large value Buy Up trade	Long	1. 150K value Buy Up greater than Sell Down by 20% for 10 days. 2. 50K-100K value Buy Up greater than Sell Down by 20% for 10 days. 3. Average volume(10) is above 1000000
Volume: 5 Days large value Buy Up trade	Long	1. 150K value Buy Up greater than Sell Down by 20% for 5 days. 2. 50K-100K value Buy Up greater than Sell Down by 20% for 5 days. 3. Average volume(10) is above 1000000
Volume: Consecutive Days Of Increasing Average Volume	Long	1. Average Volume(20) has been increasing over the last 2 weeks. 2. Average volume(20) is above 100000

SUPERMAX CORPORATION Mĩ BHD (7106)

SUPERMX

Price updated at 21 Oct 2021 16:59

Last: 2.050 Change: -0 Change (%):		ge: -0.	.200	Volume: 783,440
		-8.89	Range: 2.000 - 2.120	
TA Scanner Results based on historica			data up to 21 O	ct 2021
Condition	Si	gnal		Explanation
Stochastic: Fast Stochastic Buy Signal		ng	2. Fast Stochas below 20 for th	tic(15,5) %K crossed above 20. tic(15,5) %K 1 day ago was ne last 5 days. ume(30) is above 50000
Volume: 10 Days large value Buy Up trade		ng	by 20% for 10 2. 50K-100K va Down by 20% 1	lue Buy Up greater than Sell
Volume: 5 Days large value Buy Up trade		ng	1. 150K value Buy Up greater than Sell D by 20% for 5 days. 2. 50K-100K value Buy Up greater than S Down by 20% for 5 days. 3. Average volume(10) is above 1000000	
Williams %R: Bullish Long Williams %R			(26) between -80 and -100. ume(5) is above 100,000.	

	CHIN HIN GROUP BERHAD (5273)				
CHINHIN					

Volume: 16,585

Range: 1.390 - 1.410

MĨ

DAYA MATERIALS BHD (0091)

16:57

TA Scanner Results based on historical data up to 21 Oct 2021

Condition	Signal	Explanation
Bollinger Band: Bullish Long Term Volatility Breakout and Trending	Long	 Close price above upper bollinger band(33,1). Volume above average volume(50). Average volume(50) is above 300,000.
Bollinger Band: Bullish Short Term Volatility Breakout and Trending	Long	 Close price above upper bollinger band(33,1). Volume above average volume(10). Average volume(10) is above 300,000.
MA: Short Term Bullish Moving Average Crossover	Long	MA(10) crossed above MA(15) within the last 1 day.
MACD: Bullish MACD Crossover	Long	1. MACD(12,26) diff line crossed above the MACD(12,26) signal line. 2. MACD Histogram(12,26) is above 0.
Parabolic SAR: Bearish Parabolic SAR Reversal	Neutral	1. Parabolic SAR 1 day ago above close price 1 day ago for the last 5 days. 2. Parabolic SAR below close price

DAYA

Price updated at 21 Oct 2021 16:54

0.01E	Change: -0.005	Volume: 146,935
Last: 0.015	Change (%): -25.00	Range: 0.015 - 0.020

TA Scanner Results based on historical data up to 21 Oct 2021

Condition	Signal	Explanation
Bollinger Band: Bullish Long Term Volatility Breakout and Trending	Long	 Close price above upper bollinger band(33,1). Volume above average volume(50). Average volume(50) is above 300,000.
Bollinger Band: Bullish Short Term Volatility Breakout and Trending	Long	 Close price above upper bollinger band(33,1). Volume above average volume(10). Average volume(10) is above 300,000.
Bollinger Band: High Above Upper Bollinger Band	Neutral	1. High above upper bollinger band(20,2). 2. Average volume(5) is above 100,000.
DM: Bullish Directional Movement	Long	-DI(14) crossed below +DI(14)
Donchian Channels: High Above Upper Donchian Channels	Long	High crossed above the upper Donchian Channel(14,4)
Price: New 52 Week High	Long	 Stock reach a new 52 week high. Average volume(30) is above 50000.

Days Of Increasing Average Volume	0	over the last 2 weeks. 2. Average volume(20) is above 100000				
Williams %R: Bearish Williams %R	Short	1. Williams %R(26) between 0 and -20. 2. Average volume(5) is above 100,000.				



BIASSET

Price updated at 21 Oct 2021 16:58

Last: 0.250	Change: -	Volume: 239
Last: 0.250	Change (%): -	Range: 0.245 - 0.250

TA Scanner Results based on historical data up to 21 Oct 2021

Long

Condition	Signal	Explanation
DM: Bullish Directional Movement	Long	-DI(14) crossed below +DI(14)
Donchian Channels: High Above Upper Donchian Channels	Long	High crossed above the upper Donchian Channel(14,4)
MA: Short Term Bullish Moving Average Crossover	Long	MA(10) crossed above MA(15) within the last 1 day.
MACD: Bullish MACD Crossover	Long	1. MACD(12,26) diff line crossed above the MACD(12,26) signal line. 2. MACD Histogram(12,26) is above 0.

TA Scanner Results based on historical data up to 21 Oct 2021

Change: +0.020

Change (%): +1.45

Price updated at 21 Oct 2021 16:54

Last: **1.400**

Condition Bollinger Band: Bullish Long Term Volatility Breakout and Trending Bollinger Band: Bullish Short Term Volatility Breakout and Trending Volume: 10 Days large value Buy Up trade Volume: 5 Days large value Buy Up trade	Signal	Explanation
Long Term Volatility	Long	 Close price above upper bollinger band(33,1). Volume above average volume(50). Average volume(50) is above 300,000.
Bollinger Band: Bullish Long Term Volatility Breakout and Trending Long Bollinger Band: Bullish Short Term Volatility Breakout and Trending Volume: 10 Days large value Buy Up trade Long Volume: 5 Days large value Long	Long	 Close price above upper bollinger band(33,1). Volume above average volume(10). Average volume(10) is above 300,000.
	Long	1. 150K value Buy Up greater than Sell Down by 20% for 10 days. 2. 50K-100K value Buy Up greater than Sell Down by 20% for 10 days. 3. Average volume(10) is above 1000000
	Long	1. 150K value Buy Up greater than Sell Down by 20% for 5 days. 2. 50K-100K value Buy Up greater than Sell Down by 20% for 5 days. 3. Average volume(10) is above 1000000

Disclaimer: The information on this page is provided as a service to readers. It does not constitute financial advice and/or any investment recommendations. Past performance is not indicative of future results. We assume no liability for damages resulting from or arising out of the use of such information. It would be best if you did your own research to make your personal investment decisions wisely or consult a licenced investment advisor.



INSIDER ACTIVITY 18



Insider Activity

Definition

Insider Activity shows the trades made by substantial shareholders or directors of the company. Purchases by the directors and company share buyback may indicate the share price is undervalued and brings confidence to the price trend of the share price.



ShareInvestor WebPro > Fundamental > Insider Trades > click Search tab > Select Bursa > **click Stock name** > scroll up and leave at <Select Counter> Type Date Range for Announcement Date > click Search

effective interactionpage and set interactionpage and set interaction10 mod 201 - 00 000000000000000000000000000000				Bought	No. of Sha	res Afte	
10 mbcsMathematical<	ective Change Date	tock Name	Buyer/ Seller Name [Classification]	/ (Sold) ['000]	Trade ['000]		
productionSimonNETO WERNOR SAMPLING SAMP				Total	Total	% Hel	
1000 1201 1000 1201MMMMMMONTES PROVIDENT FUND BOARD [SIN]121214.5311000 1201 1000 1201AMMBARCINES PROVIDENT FUND BOARD [SIN]14014.014.012000 1201 1000 1201AMMBARCINES PROVIDENT FUND BOARD [SIN]14014.014.012000 1201 1000 1201AMMBARCINES PROVIDENT FUND BOARD [SIN]140150.012000 1201 1000 1201AMMBARCINES PROVIDENT FUND BOARD [SIN]100150.012000 1201 1000 1201AMMBARCINES PROVIDENT FUND BOARD [SIN]100150.012000 1201 1000 1201AMMBARCINES PROVIDENT FUND BOARD [SIN]110250.012000 1201 1000 1201AMMBARCINES PROVIDENT FUND BOARD [SIN]110250.012000 1201 1000 1201AMMBARCINES PROVIDENT FUND BOARD [SIN]130250.012000 1201 1000 1201AMMBARCINES PROVIDENT FUND BOARD [SIN]130250.012000 1201 1000 1201AMMBARCINES PROVIDENT FUND BOARD [SIN]130250.012000 1201 1000 1201AMMBARCINES PROVIDENT FUND BOARD [SIN]140130.012000 1201 1000 1201AMMBARCINES PROVIDENT FUND BOARD [SIN]140.0140.012000 1201 1000 1201AMMBARCINES PROVIDENT FUND BOARD [SIN]<	Oct 2021 - 13 Oct 2021	BA	MR TEO KWEE HOCK [SSH]	-890	49,115	10.019	
10 dt 202110 dt 2021MAMBDMP.OTES PROVEDER TANE DAMOLSSIG21.4021.4080 dt 2021AMMBDMP.OTES PROVEDER TANE DAMOLSSIG21.4022.4080 dt 2021ACMASDMP.OTES PROVEDER TANE DAMOLSSIG21.4022.4081 dt 2021ACMASDMP.OTES PROVEDER TANE DAMOLSSIG21.4023.4081 dt 2021ACMASDMP.OTES PROVEDER TANE DAMOLSSIG21.4023.4081 dt 2021ACMASDMP.OTES PROVEDER TANE DAMOLSSIG21.4023.4082 dt 2021ACMASDMP.OTES PROVEDER TANE DAMOLSSIG31.4023.6082 dt 2021ACMASDMP.OTES PROVEDER TANE DAMOLSSIG31.4023.6082 dt 2021ACMASDMP.OTES PROVEDER TANE DAMOLSSIG31.4023.6082 dt 2021ALMASDMP.OTES PROVEDER TANE DAMOLSSIG31.4023.6082 dt 2021ALMASDMP.OTES PROVEDER TANE DAMOLSSIG31.4034.6082 dt 2021ALMASDMP.OTES PROVEDER TANE DAMOLSSIG31.4034.6082 dt 2021ALMASDMP.OTES PROVEDER TANE DAMOLSSIG31.4034.6082 dt 2021ALMASDMP.OTES PROVEDER TANE DAMOLSSIG31.4031.4082 dt 2021 <td>Oct 2021 - 08 Oct 2021</td> <td>BA</td> <td>MR TEO KWEE HOCK [SSH]</td> <td>-73</td> <td>50,004</td> <td>10.2</td>	Oct 2021 - 08 Oct 2021	BA	MR TEO KWEE HOCK [SSH]	-73	50,004	10.2	
with displayMembraMethod by Service Noncontribute N	Oct 2021 - 12 Oct 2021	ABMB	EMPLOYEES PROVIDENT FUND BOARD [SSH]	-125	214,531	13.858	
Part 2012MAMMBMANCRES PROVEDET AND BOARD [SSH]11213113 Dat 2011ADVIGSMAPTER LANG EK KORG [DIXCED]2113213 Dat 2011ADVIGSMAPTER LANG EK KORG [DIXCED]80015113 Dat 2011ID COL211ID COL211MANCHMANCRES PROVEDET FAID BOARD [SSH]80015115 Dat 2011ID COL211ID COL211MANCHMANCRES PROVEDET FAID BOARD [SSH]80013015 Dat 2011ADVIGSMANCRES PROVEDET FAID BOARD [SSH]13025415 Dat 2011ADVIGSMANCRES PROVEDET FAID BOARD [SSH]13125416 Dat 2011ADVIGSMANCRES PROVEDET FAID BOARD [SSH]13025416 Dat 2011ADVIGSMANCRES PROVEDET FAID BOARD [SSH]13025416 Dat 2011ADVIGSMANCRES PROVEDET FAID BOARD [SSH]130313117 Dat 2011ADVIGSMANCRES PROVEDET FAID BOARD [SSH]130313118 Dat 2011ADVIGSMANCRES PROVEDET FAID BOARD [SSH]130313119 Dat 2011ADVIGSMANCRES PROVEDET FAID BOARD [SSH]31313119 Dat 2011	Oct 2021 - 11 Oct 2021	ABMB	EMPLOYEES PROVIDENT FUND BOARD [SSH]	-17	214,656	13.866	
30 0 2321 - 14 0 2321 ADMYG MR PETER LING ER KONG [DIRCE] 2 192 30 0 2321 - 14 0 0 231 ADMYG MR PETER LING ER KONG [DIRCE] 2 192 30 0 2321 - 16 0 2321 ADON EMA/OVES FROVDENT FAND BOARD [S34] 407 193 30 0 2321 - 10 0 2321 ADON EMA/OVES FROVDENT FAND BOARD [S34] 410 256 30 0 2321 - 10 0 2321 ANDORT EMA/OVES FROVDENT FAND BOARD [S34] 410 256 30 0 2321 - 10 0 2321 ANDORT EMA/OVES FROVDENT FAND BOARD [S34] 313 256,60 30 0 2321 - 10 0 2321 ANDORT EMA/OVES FROVDENT FAND BOARD [S34] 33 256,80 30 0 2321 - 10 0 2321 ANDORT EMA/OVES FROVDENT FAND BOARD [S34] 33 256,80 30 0 2321 - 10 0 2321 ANDARY EMA/OVES FROVDENT FAND BOARD [S34] 346 313,118 10 0 2321 - 10 0 2321 ANDARY EMA/OVES FROVDENT FAND BOARD [S34] 346 313,118 10 0 2321 - 10 0 231 ANDARY EMA/OVES FROVDENT FAND BOARD [S34] 346 313,149 10 0 2321 - 10 0 231 ANDAY EMA/OVES FROVDENT FAND BOAR	Oct 2021 - 08 Oct 2021	ABMB	EMPLOYEES PROVIDENT FUND BOARD [SSH]	-24	214,673	13.867	
19 <td>Oct 2021 - 07 Oct 2021</td> <td>ABMB</td> <td>EMPLOYEES PROVIDENT FUND BOARD [SSH]</td> <td>-11</td> <td>214,697</td> <td>13.868</td>	Oct 2021 - 07 Oct 2021	ABMB	EMPLOYEES PROVIDENT FUND BOARD [SSH]	-11	214,697	13.868	
200 A201 - 10 A2021A60NBANCRES PROVEDER TAND BOARD [SS]90015110 C A201 - 10 C A201ADNDIMA CRES PROVEDER TAND BOARD [SS]10125410 C A201 - 10 C A201ABNOTEMA CRES PROVEDER TAND BOARD [SS]11025410 C A201 - 10 C A201AIRORTEMA CRES PROVEDER TAND BOARD [SS]13125410 C A201 - 10 C A201AIRORTEMA CRES PROVEDER TAND BOARD [SS]33025420 C A201 - 20 C A201AIRORTEMA CRES PROVEDER TAND BOARD [SS]1315420 C A201 - 20 C A201AIRORTEMA CRES PROVEDER TAND BOARD [SS]1345420 C A201 - 20 C A201AIRORTEMA CRES PROVEDER TAND BOARD [SS]1345420 C A201 - 20 C A201AIRORTEMA CRES PROVEDER TAND BOARD [SS]1,3431,3520 C A201 - 10 C A201AIRORTEMA CRES PROVEDER TAND BOARD [SS]1,3431,3520 C A201 - 20 C A201AIRORTEMA CRES PROVEDER TAND BOARD [SS]1,3631,3520 C A201 - 20 C A201AIRORTEMA CRES PROVEDER TAND BOARD [SS]1,3631,3520 C A201 - 20 C A201AIRORTEMA CRES PROVEDER TAND BOARD [SS]1,3631,3520 C A201 - 10 C A201AIRORTEMA CRES PROVEDER TAND BOARD [SS]1,3631,3621 C A201 - 10 C A201AIRORTEMA CRES PROVEDER TAND BOARD [SS]1,3631,3621 C A201 - 10 C A201AIRORTEMA CRES PROVEDER TAND BOARD [SS]1,3631,3621 C A201 - 10 C A201AIRORTEMA CRES PROVEDER TAND BOARD [SS]1,36<	Oct 2021 - 14 Oct 2021	ADVPKG	MR PETER LING EE KONG [SSH]	2	1,992	10.424	
10 0 2201 1 10 0 2201AE0NBMRCNEES PROVIDENT FUND BOARD [S91]19.36 0 0 2201 1 0 0 0 201AIRONEMMCNEES PROVIDENT FUND BOARD [S91]22619.26 0 0 2201 1 0 0 2201AIRONTEMMCNEES PROVIDENT FUND BOARD [S91]31025.07 0 0 2201 1 0 0 2201AIRONTEMMCNEES PROVIDENT FUND BOARD [S91]31025.07 0 0 2201 - 0 0 0 2201AIRONTEMMCNEES PROVIDENT FUND BOARD [S91]31025.08 0 0 2201 - 0 0 0 2201AIRONTEMMCNEES PROVIDENT FUND BOARD [S91]31032.013 0 0 2201 - 1 0 0 2201AIRONTEMMCNEES PROVIDENT FUND BOARD [S91]31031013 0 0 2201 - 1 0 0 2201AIRONTEMMCNEES PROVIDENT FUND BOARD [S91]31031.013 0 0 2201 - 1 0 0 2201AIRONTEMMCNEES PROVIDENT FUND BOARD [S91]31.031.010 0 2201 - 1 0 0 2201AIRONTEMMCNEES PROVIDENT FUND BOARD [S91]31.031.010 0 2201 - 1 0 0 2201AIRONTEMMCNEES PROVIDENT FUND BOARD [S91]31.031.010 0 2201 - 1 0 0 2201AIRONTEMMCNEES PROVIDENT FUND BOARD [S91]31.031.010 0 2201 - 1 0 0 2201AIRONTEMMCNEES PROVIDENT FUND BOARD [S91]30.051.0010 0 2201 - 1 0 0 2201AIRONTEMMCNEES PROVIDENT FUND BOARD [S91]30.031.0010 0 2201 - 1 0 0 2201AIRONTEMMCNEES PROVIDENT FUND BOARD [S91]30.031.0010 0 2201 - 1 0 0 2201AIRONTEMMCNEES PROVIDENT FUND BOARD [S91]30.031.00 <trr<tr>10 0 2201 - 1 0 0 2201AIRONT<td>Oct 2021 - 14 Oct 2021</td><td>ADVPKG</td><td>MR PETER LING EE KONG [DIR/CEO]</td><td>2</td><td>1,992</td><td>10.424</td></trr<tr>	Oct 2021 - 14 Oct 2021	ADVPKG	MR PETER LING EE KONG [DIR/CEO]	2	1,992	10.424	
Box 221 - 60 Qu 221AEONBMCOYEE PROVIDENT FUND BOARD [SSH]21031025410 C 02241 - 11 QU 221ANPORTEMMCOYEE SPROVDENT FUND BOARD [SSH]11625680 QU 221 - 60 QU 221ANPORTEMMCOYEES FORVIDENT FUND BOARD [SSH]137256050 QU 221 - 60 QU 221ANPORTEMMCOYEES FORVIDENT FUND BOARD [SSH]130250050 QU 221 - 60 QU 221ANPORTEMMCOYEES FORVIDENT FUND BOARD [SSH]130350050 QU 221 - 10 QU 221ANBARKEMMCOYEES FORVIDENT FUND BOARD [SSH]131350010 QU 221 - 10 QU 221ANBARKEMMCOYEES FORVIDENT FUND BOARD [SSH]1,66031,5710 QU 221 - 10 QU 221ANBARKEMMCOYEES FORVIDENT FUND BOARD [SSH]1,66031,5010 QU 221 - 10 QU 221ANBARKEMMCOYEES FORVIDENT FUND BOARD [SSH]1,66031,5010 QU 221 - 10 QU 221ANBARKEMMCOYEES FORVIDENT FUND BOARD [SSH]1,66031,5010 QU 221 - 10 QU 221ANBARKEMMCOYEES FORVIDENT FUND BOARD [SSH]1,66031,5020 QU 221 - 10 QU 221ANBARKEMMCOYEES FORVIDENT FUND BOARD [SSH]1,66031,6020 QU 221 - 10 QU 221ANBARKEMMCOYEES FORVIDENT FUND BOARD [SSH]4,61030,6020 QU 221 - 10 QU 221ANACEMMCOYEES FORVIDENT FUND BOARD [SSH]4,61030,6020 QU 221 - 10 QU 221ANACEMMCOYEES FORVIDENT FUND BOARD [SSH]4,61030,6020 QU 221 - 10 QU 221ANACEMMCOYEES FORVIDENT FUND BOARD [SSH]4,61030,6020 QU 221 - 10 QU	Oct 2021 - 12 Oct 2021	AEON	EMPLOYEES PROVIDENT FUND BOARD [SSH]	800	153,154	10.908	
12 04 221 - 1 04 2221 AMP ORT EMACOMES PROVIDENT FUND BOARD [SS4] 161 256.6 05 02 221 06 02 221 AMP ORT EMACOMES PROVIDENT FUND BOARD [SS4] 33 256.0 07 03 221 07 02 221 AMP ORT EMACOMES PROVIDENT FUND BOARD [SS4] 33 256.0 05 02 221 07 02 221 ALLAXE EMACOMES PROVIDENT FUND BOARD [SS4] 90 11.6 13 03 2221 ALLAXE EMACOMES PROVIDENT FUND BOARD [SS4] 91 1.6 33.0 13 03 2221 ALLAXE EMACOMES PROVIDENT FUND BOARD [SS4] 110 83.00 13 04 2221 AMBAMK EMACOMES PROVIDENT FUND BOARD [SS4] 1.6 31.50 10 04 2201 - 10 04 221 AMBAMK EMACOMES PROVIDENT FUND BOARD [SS4] 1.6 31.50 26 03 02 07 02 021 AMBAMK EMACOMES PROVIDENT FUND BOARD [SS4] 1.6 31.50 27 04 02 221 AMBAMK EMACOMES PROVIDENT FUND BOARD [SS4] 1.6 1.6 21 04 02 221 AMMAMK EMACOMES PROVIDENT FUND BOARD [SS4] 1.6 1.6 21 04 02 221 AMMA DATO TAM HEMACEOFIS MACOMES PR	Oct 2021 - 11 Oct 2021	AEON	EMPLOYEES PROVIDENT FUND BOARD [SSH]	-107	152,354	10.851	
11 04 2021 11 04 2021 ABP ORT BMR ORTES PROVIDENT FUND BOARD [SSr] 116 256.6 05 02 2021 07 02 2021 ABP ORT EMA ORTES PROVIDENT FUND BOARD [SSr] 137 256.6 05 02 2021 07 02 2021 ALBP ORT EMA ORTES PROVIDENT FUND BOARD [SSr] 130 258.0 05 02 2021 06 02 2021 ALBP ORT EMA ORTES PROVIDENT FUND BOARD [SSr] 130 258.0 11 05 2021 11 02 2021 ALBARET WAQAF ANAUR CORPORATION BER-NO [SSr] 1,140 310.8 12 05 2021 12 02 2021 AMBARE EMA ORTES PROVIDENT FUND BOARD [SSr] 1,363 312.3 05 02 2021 07 02 2021 AMBARE EMA ORTES PROVIDENT FUND BOARD [SSr] 1,361 312.3 05 02 2021 07 02 2021 AMBARE EMA ORTES PROVIDENT FUND BOARD [SSr] 1,661 312.3 05 02 2021 07 02 2021 AMBARE EMA ORTES PROVIDENT FUND BOARD [SSr] 1,661 312.3 05 02 2021 07 02 2021 AMBARE EMA ORTES PROVIDENT FUND BOARD [SSr] 1,661 30.3 10 02 2021 10 02 2011 AMBARE EMA ORTES PROVIDENT FUND BOARD [SSr] 1,661 30.3 10 02 2021 10 02 2011 <td>Oct 2021 - 06 Oct 2021</td> <td>AEON</td> <td>EMPLOYEES PROVIDENT FUND BOARD [SSH]</td> <td>220</td> <td>152,461</td> <td>10.859</td>	Oct 2021 - 06 Oct 2021	AEON	EMPLOYEES PROVIDENT FUND BOARD [SSH]	220	152,461	10.859	
Bit C 221-09 CA 2221 AMPORT EMPORTES PROVIDENT FUND BOARD [SSH] 137 256.00 C C 2221-0 C 2221-0 AMPORTE EMMORTES PROVIDENT FUND BOARD [SSH] 130 256.00 B CG 2221-0 C 2221-0 ALLINAZ EMMORTES PROVIDENT FUND BOARD [SSH] 110 55.00 B CG 2221-0 C 2221 ALMINAXE EMMORTES PROVIDENT FUND BOARD [SSH] 11.66 31.65 B CG 2221-0 C 2221 AMBAINK EMMORTES PROVIDENT FUND BOARD [SSH] 1.66 31.35 B CG 2221-0 C 2221 AMBAINK EMMORTES PROVIDENT FUND BOARD [SSH] 1.66 31.30 B CG 2221-0 C 2221 AMBAINK EMMORTES PROVIDENT FUND BOARD [SSH] 1.66 31.30 B CG 2221-1 C 2221 AMBAINK EMMORTES PROVIDENT FUND BOARD [SSH] 3.6 5.60 D C 2211-1 C 2221 AMBAINK EMMORTES PROVIDENT FUND BOARD [SSH] 3.6 5.60 D C 2211-1 C 221 AMAIN EMMORTES PROVIDENT FUND BOARD [SSH] 3.6 5.60 D C 2211-1 C 221 AMAIN EMMORTES PROVIDENT FUN	Oct 2021 - 12 Oct 2021	AIRPORT	EMPLOYEES PROVIDENT FUND BOARD [SSH]	-101	256,467	15.457	
Product 2011 - 0 Out 2021AMPORTIMMINORES PROVIDENT FUND BOARD [SSH]33256,00066 out 2011 - 60 Cut 2021ALLANCEMMINORES PROVIDENT FUND BOARD [SSH]1100256,00013 out 2021 - 13 out 2021ALLSMIWINACHES PROVIDENT FUND BOARD [SSH]110058,00012 out 2021 - 13 out 2021AMBANKEMMINORES PROVIDENT FUND BOARD [SSH]366315,30013 out 2021 - 10 out 2021AMBANKEMMINORES PROVIDENT FUND BOARD [SSH]366316,30016 out 2021 - 10 out 2021AMBANKEMMINORES PROVIDENT FUND BOARD [SSH]1,604313,30016 out 2021 - 10 out 2021AMBANKEMMINORES PROVIDENT FUND BOARD [SSH]1,616316,30016 out 2021 - 10 out 2021AMBANKEMMINORES PROVIDENT FUND BOARD [SSH]1,616316,30017 out 2021 - 10 out 2021AMBANKEMMINORES PROVIDENT FUND BOARD [SSH]1,616316,30010 out 2021 - 10 out 2021AMBANKEMMINORES PROVIDENT FUND BOARD [SSH]1,616316,30010 out 2021 - 10 out 2021AMBANCMITO TAN HENG CHEW [SHICO]0,001,60610 out 2021 - 10 out 2021AMMOnt TAN HENG CHEW [SHICO]1,00316,00010 out 2021 - 10 out 2021AMANOnt TAN HENG CHEW [SHICO]1,00316,00010 out 2021 - 10 out 2021AMANMILLION SANT CERUT SIN BID [SSH]4,00380,00010 out 2021 - 10 out 2021AMANMILLION SANT CERUT SIN BID [SSH]4,00360,00010 out 2021 - 10 out 2021AMANKMILLION SANT CERUT SIN BID [SSH]4,00	Oct 2021 - 11 Oct 2021	AIRPORT	EMPLOYEES PROVIDENT FUND BOARD [SSH]	-116	256,568	15.463	
Product 2011 - 0 Out 2021AMPORTIMMINORES PROVIDENT FUND BOARD [SSH]33256,00066 out 2011 - 60 Cut 2021ALLANCEMMINORES PROVIDENT FUND BOARD [SSH]1100256,00013 out 2021 - 13 out 2021ALLSMIWINACHES PROVIDENT FUND BOARD [SSH]110058,00012 out 2021 - 13 out 2021AMBANKEMMINORES PROVIDENT FUND BOARD [SSH]366315,30013 out 2021 - 10 out 2021AMBANKEMMINORES PROVIDENT FUND BOARD [SSH]366316,30016 out 2021 - 10 out 2021AMBANKEMMINORES PROVIDENT FUND BOARD [SSH]1,604313,30016 out 2021 - 10 out 2021AMBANKEMMINORES PROVIDENT FUND BOARD [SSH]1,616316,30016 out 2021 - 10 out 2021AMBANKEMMINORES PROVIDENT FUND BOARD [SSH]1,616316,30017 out 2021 - 10 out 2021AMBANKEMMINORES PROVIDENT FUND BOARD [SSH]1,616316,30010 out 2021 - 10 out 2021AMBANKEMMINORES PROVIDENT FUND BOARD [SSH]1,616316,30010 out 2021 - 10 out 2021AMBANCMITO TAN HENG CHEW [SHICO]0,001,60610 out 2021 - 10 out 2021AMMOnt TAN HENG CHEW [SHICO]1,00316,00010 out 2021 - 10 out 2021AMANOnt TAN HENG CHEW [SHICO]1,00316,00010 out 2021 - 10 out 2021AMANMILLION SANT CERUT SIN BID [SSH]4,00380,00010 out 2021 - 10 out 2021AMANMILLION SANT CERUT SIN BID [SSH]4,00360,00010 out 2021 - 10 out 2021AMANKMILLION SANT CERUT SIN BID [SSH]4,00	Oct 2021 - 08 Oct 2021	AIRPORT	EMPLOYEES PROVIDENT FUND BOARD [SSH]	-137	256,669	15.47	
88 04.2021 08 04.2021 ALLANZ EMPLOYES PROVIDENT FLND BOARD [SsH] 110 58.000 13 04 03.2021 ALSBET WAQAF AN KUR CORPORATION BERMAD [SsH] 11.04 58.000 10 04 2021 13 04 03.201 AMBANK EMPLOYES PROVIDENT FLND BOARD [SsH] -13.64 31.57 88 04 2021 - 06 04 03.021 AMBANK EMPLOYES PROVIDENT FLND BOARD [SSH] -13.64 31.80 97 03 021 - 07 03.021 OF 03.021 AMBANK EMPLOYES PROVIDENT FLND BOARD [SSH] -16.64 31.30 92 59 2021 - 20 59 2021 AMBANK EMPLOYES PROVIDENT FLND BOARD [SSH] -16.64 31.30 10 04 0201 - 10 04 0201 ANCOM DATO SIRV KA WE [ISH] 0.01 31.60 12 04 2021 - 14 04 03.21 APM DATO TAN HENG CHEW [SSH] -01 4 10.03 05 02 021 02 021 APM DATO TAN HENG CHEW [SSH] -01 4 10.03 05 02 021 03 021 40 APM DATO TAN HENG CHEW [SSH] -01 4 10.03 05 02 021 40 APM DATO TAN HENG CHEW [SSH] -02 10.03 34.03 35.30	Oct 2021 - 07 Oct 2021	AIRPORT	EMPLOYEES PROVIDENT FUND BOARD [SSH]	-33	256,806	15.478	
88 04.2021 08 04.2021 ALLANZ EMPLOYES PROVIDENT FLND BOARD [SsH] 110 58.000 13 04 03.2021 ALSBET WAQAF AN KUR CORPORATION BERMAD [SsH] 11.04 58.000 10 04 2021 13 04 03.201 AMBANK EMPLOYES PROVIDENT FLND BOARD [SsH] -13.64 31.57 88 04 2021 - 06 04 03.021 AMBANK EMPLOYES PROVIDENT FLND BOARD [SSH] -13.64 31.80 97 03 021 - 07 03.021 OF 03.021 AMBANK EMPLOYES PROVIDENT FLND BOARD [SSH] -16.64 31.30 92 59 2021 - 20 59 2021 AMBANK EMPLOYES PROVIDENT FLND BOARD [SSH] -16.64 31.30 10 04 0201 - 10 04 0201 ANCOM DATO SIRV KA WE [ISH] 0.01 31.60 12 04 2021 - 14 04 03.21 APM DATO TAN HENG CHEW [SSH] -01 4 10.03 05 02 021 02 021 APM DATO TAN HENG CHEW [SSH] -01 4 10.03 05 02 021 03 021 40 APM DATO TAN HENG CHEW [SSH] -01 4 10.03 05 02 021 40 APM DATO TAN HENG CHEW [SSH] -02 10.03 34.03 35.30		AIRPORT		-	256,825	15.479	
No. 2021-13 Oct 2021ALSRETWAQAF AN-KUR CORPORATION BERNAD [SSH]1-1096,04012 OCK 2021-12 OCK 2021AMBANKEMPLOYEES PROVIDENT FLND BOARD [SSH]-136.4313.610 OCK 2021-10 OCK 2021AMBANKEMPLOYEES PROVIDENT FLND BOARD [SSH]-136.7311.8920 OCK 2021-00 OCK 2021AMBANKEMPLOYEES PROVIDENT FLND BOARD [SSH]-146.6316.220 OCK 2021-00 OCK 2021AMBANKEMPLOYEES PROVIDENT FLND BOARD [SSH]-146.7317.8520 OCK 2021-00 OCK 2021ANCOMDATO SIEW AN WEI [SINCO)30051.46011 OCK 2021-11 OCK 2021ANCOMDATO SIEW AN WEI [SINCO)30151.46012 OCK 2021-14 OCK 2021APMDATO TAK WAR UEI [DIR/CCO]201-160.020 OCK 2021-14 OCK 2021APMDATO TAK HENG CHEW [DIR/CCD]20105.0320 OCK 2021-12 OCK 2021APMDATO TAK HENG CHEW [DIR/CCD]20130.0321 OCK 2021-12 OCK 2021APMDATO TAK HENG CHEW [DIR/CD]20130.0321 OCK 2021-12 OCK 2021APMDATO TAK HENG CHEW [DIR/CD]20130.0321 OCK 2021-12 OCK 2021APMDATO TAK HENG CHEW [DIR/CD]20130.0321 OCK 2021-12 OCK 2021APMDATO TAK HENG CHEW [DIR/CD]201202 <t< td=""><td></td><td></td><td></td><td></td><td></td><td>6.347</td></t<>						6.347	
12 0ct 2021 - 12 0ct 2021 AMBANK EMPLOYES PROVIDENT FUND BOARD [SH] -14.64 910.36 0 0ct 2021 - 10 0ct 2021 AMBANK EMPLOYES PROVIDENT FUND BOARD [SH] -1352 311.51 0 0ct 2021 - 60 0ct 2021 AMBANK EMPLOYES PROVIDENT FUND BOARD [SH] -1,664 313.23 0 0ct 2021 - 60 0ct 2021 AMBANK EMPLOYES PROVIDENT FUND BOARD [SH] -1,664 313.23 0 0ct 2021 - 60 0ct 2021 AMBANK EMPLOYES PROVIDENT FUND BOARD [SH] -1,464 313.23 0 0ct 2021 - 10 0ct 2021 ANCOM DATO SIEW KA WEI [SH] -1,464 310.31 0 0ct 2021 - 10 0ct 2021 APM DATO TAN HENG CHEW [DRI/CEO] -211 -210 12 0 0ct 2021 - 14 0ct 2021 APM DATO TAN HENG CHEW [DRI/CEO] 2<11						5.547	
11 0c. 2021 - 11 0c. 2021AMBANKEMPLOYES PROVIDENT FUND BOARD [SSH]-366311,5118 0c. 2021 - 08 0c. 2021AMBANKEMPLOYES PROVIDENT FUND BOARD [SSH]-1,064314,3005 0c. 2021 - 06 0c. 2021AMBANKEMPLOYES PROVIDENT FUND BOARD [SSH]-1,064317,0710 oc. 2021 - 10 0c. 2021AMBANKEMPLOYES PROVIDENT FUND BOARD [SSH]-1,064317,0710 oc. 2021 - 10 0c. 2021ANCOMDATO SIEW KA WEI [SMI]3005,16911 0c. 2021 - 11 0c. 2021ANCOMDATO SIEW KA WEI [SMI]3015,16912 0c. 2021 - 14 0c. 2021APBDATO TAN HENG CHEW [DIR/CCD]6100,2112 0c. 2021 - 14 0c. 2021APMDATO TAN HENG CHEW [DIR/CCD]2100,2112 0c. 2021 - 14 0c. 2021APMDATO TAN HENG CHEW [DIR/CCD]2100,2112 0c. 2021 - 14 0c. 2021APMDATO TAN HENG CHEW [DIR/CCD]2100,3112 0c. 2021 - 12 0c. 2021ADONMILLON SANT CREDT SDN BHD [SSH]430012 0c. 2021 - 12 0c. 2021ASDIONMILLON SANT CREDT SDN BHD [SSH]430112 0c. 2021 - 12 0c. 2021ASDIONMILLON SANT CREDT SDN BHD [SSH]430212 0c. 2021 - 12 0c. 2021ASDIONMILLON SANT CREDT SDN BHD [SSH]100036212 0c. 2021 - 12 0c. 2021ASDIONMILLON SANT CREDT SDN BHD [SSH]10036212 0c. 2021 - 12 0c. 2021ASDIONMILLON SANT CREDT SDN BHD [SSH]10036412 0c. 2021 - 12 0c. 2021ASDIONMILLON SANT CREDT SDN BHD [SSH] <td></td> <td></td> <td></td> <td>_</td> <td>310,365</td> <td>9.368</td>				_	310,365	9.368	
R0 AMBANK EMPLOYEES PROVIDENT FUND BOARD [SSH] 1,357 311,89 R0 C0 AMBANK EMPLOYEES PROVIDENT FUND BOARD [SSH] 1,667 312,30 R0 C0 S1469 314,30 R0 C0 C0 C0 C0 S1469 314,30 R0 C0 C0 C0 S1469 314,30 S1469 R0 C0 C0 C0 C0 S1469 314,30 314,30 R0 C0 C0 C0 C0 C0 C0 C0 C0 214 C0 C0 214 C0				-		9.368	
27.0 Cd 2021 - 07 Oct 2021 AMBANK EMPLOYEES PROVIDENT FUND BOARD [SSH] -1,054 313.25 36.0 Cd 2021 - 6 Oct 2021 AMBANK EMPLOYEES PROVIDENT FUND BOARD [SSH] -1,666 313.25 35.0 Cd 2021 - 10 Oct 2021 ANCOM DATO SIEW KA WEI [SSH] 30 51.469 11 Oct 2021 - 11 Oct 2021 ANCOM DATO SIEW KA WEI [SIN] 30 51.469 12 Oct 2021 - 12 Oct 2021 APB TAN TENNE KIUNN [DIR/CCO] 6 100.31 20 Oct 2021 - 14 Oct 2021 APM DATO TAN HENG CHEW [SH] 6 100.31 20 Oct 2021 - 14 Oct 2021 APM DATO TAN HENG CHEW [SH] 2 103.31 20 Oct 2021 - 68 Oct 2021 APM DATO TAN HENG CHEW [SH] 2 103.31 20 Oct 2021 - 68 Oct 2021 APM DATO TAN HENG CHEW [SH] 4 38.155 20 Oct 2021 - 68 Oct 2021 APM DATO TAN HENG CHEW [SH] 4 38.155 20 Oct 2021 - 68 Oct 2021 ASDION MILLION SANT CREDIT SON BHD [SH] 4 38.155 20 Oct 2021 - 10 Oct 2021 ASDION MILLION SANT CREDIT SON BHD [SH] 5				-			
Box 2021-06 Oct 2021 AMBANK EMPLOYEES PROVIDENT FUND BOARD [SSH] -1,667 314,30 BY SP 2021 AMBANK EMPLOYEES PROVIDENT FUND BOARD [SSH] -1,616 37,20 D1 Oct 2021-1 Oct 2021 ANCOM DATO SPEW KAWE [ISPICEO] 30 51,469 11 Oct 2021-1 Oct 2021 ANCOM DATO SPEW KAWE [ISPICEO] 30 51,469 12 Oct 2021-1 Oct 2021 APM DATO TAN HENG CHEW [DR/CEO] 6 103,22 20 oct 201-1 Oct 2021 APM DATO TAN HENG CHEW [DR/CEO] 6 103,32 20 oct 201-1 Oct 2021 APM DATO TAN HENG CHEW [DR/CEO] 100 4 106,69 20 oct 201-1 Oct 2021 APM DATO TAN HENG CHEW [DR/CEO] 100 32 30,32 20 oct 201-1 Oct 2021 ASDIO MILLION SAINT CREDT SIN BHO [SSH] 40 30,35 21 oct 201-1 Oct 2021 ASDIO MILLION SAINT CREDT SIN BHO [SSH] 100 56,20 36,72 20 oct 201-1 Oct 2021 ASDIO MILLION SAINT CREDT SIN BHO [SSH] 100 56,30 20 oct 201-1 Oct 2021 ASDIO MILLION S					311,897	9.415	
Page 2021 - 29 Sep 2021 AMBANK EMPLOYEES PROVIDENT FUND BOARD [SSH] 1,416 319.78 10 02 2021 - 11 02 2021 ANCOM DATO SIEW KA WEI [SIM/CEO] 30 51.469 10 02 2021 - 12 02 2021 APB TAN TENG KHUAM [DIR/CEO] 21 20 20 02 201 - 12 02 2021 APM DATO TAN HENG CHEW [DIR/CEO] 6 103.32 20 02 201 - 14 02 2021 APM DATO TAN HENG CHEW [DIR/CEO] 2 103.91 80 02 2021 - 68 02 2021 APM DATO TAN HENG CHEW [DIR/CEO] 2 103.91 80 02 2021 - 68 02 2021 APM DATO TAN HENG CHEW [DIR/CEO] 100 422 20 02 2021 - 12 02 2021 APM DATO TAN HENG CHEW [DIR/CEO] 100 422 20 02 2021 - 12 02 2021 ASDION MILLION SAINT CREDIT SON BHD [SSH] 400 38.135 20 02 2021 - 12 02 2021 ASDION MILLION SAINT CREDIT SON BHD [SSH] 1000 55.280 20 02 2021 - 12 02 2021 ASTRO EMPLOYEES PROVIDENT FUND BOARD [CFP] [SSH] 607 226.20 20 02 2021 - 12 02 2021 ASTRO EMPLOYEES PROVIDENT FUND BOARD [SSH]					313,255	9.456	
10 dc 2021 - 11 0ct 2021 ANCOM DATO SIEW KA WE [SSH] 30 51,469 10 dc 2021 - 11 0ct 2021 ANCOM DATO SIEW KA WE [DIR/CEO] 20 21 20 dc 2021 - 12 0ct 2021 APB TAN TENS KHUAN [DIR/CEO] 6 10322 20 dc 2021 - 14 0ct 2021 APM DATO TAN HENG CHEW [DIR/CEO] 6 10033 80 dc 2021 - 08 0ct 2021 APM DATO TAN HENG CHEW [DIR/CEO] 2 10391 80 dc 2021 - 08 0ct 2021 APM DATO TAN HENG CHEW [DIR/CEO] 2 10391 80 dc 2021 - 08 0ct 2021 APM DATO TAN HENG CHEW [DIR/CEO] 2 10391 10 dc 2021 - 12 0ct 2021 ARAINK MR GAA CHOON SUN [DIR/CEO] 402 38,175 11 dc 2021 - 11 0ct 2021 ASDION MILLION SAINT CREDIT SDN BHD [SSH] 400 35,280 10 dc 2021 - 12 0ct 201 ASDION MILLION SAINT CREDIT SDN BHD [SSH] 617 36,323 10 dc 2021 - 12 0ct 201 ASTRO EMR-OYEES PROVIDENT FUND BOARD (EPF) [SSH] 610 366 226,021 10 dc 2021 - 12 0ct 201 ASREIT EMR-OYEES PROVIDENT FUND BOARD					314,309	9.487	
No. 2021 - 11 0d: 2021 ANCOM DATO SIEW KA WEI [DIR/CEO] 30 51,469 2 0d: 2021 - 12 0d: 2021 APB TAN TENS KHUAU [DIR/CEO] 6 103,22 2 0d: 2021 - 14 0d: 2021 APM DATO TAN HENG CHEW [DIR/CEO] 6 100,31 2 0d: 2021 - 14 0d: 2021 APM DATO TAN HENG CHEW [SH] 6 100,31 8 0d: 2021 - 08 0d: 2021 APM DATO TAN HENG CHEW [SH] 100 4 10666 8 0d: 2021 - 02 0d: 21 APM DATO TAN HENG CHEW [SH] 100 4 2 103,31 2 0d: 2021 - 12 0d: 2021 ARIM DATO TAN HENG CHEW [SH] 400 38,73 3 0d: 2021 - 08 0d: 2021 ASION MILLION SAINT CREDIT SDN BHD [SH] 400 38,73 1 0d: 2021 - 12 0d: 2021 ASINO MILLION SAINT CREDIT SDN BHD [SH] 1,000 52,80 2 0d: 2021 - 12 0d: 2021 ASINO EMICOVEES PROVIDENT FUND BOARD (EPF) [SH] 60 22,62 2 0d: 2021 - 14 0d: 2021 ASINO EMICOVEES PROVIDENT FUND BOARD [EPF) [SH] 36 28,62 2 0d: 2021 - 14 0d: 2021 ASINET	Sep 2021 - 29 Sep 2021			-	319,783	9.653	
2 0 cd 2021 - 12 0 cd 2021 APB TAN TENG KHUAN [DIR/CE0] -21 2 0 cd 2021 - 14 0 cd 2021 APM DATO TAN HENG CHEW [DIR/CE0] 6 10352 2 0 cd 2021 - 14 0 cd 2021 APM DATO TAN HENG CHEW [SSH] 6 10031 80 cd 2021 - 68 0 cd 2021 APM DATO TAN HENG CHEW [SSH] 2 103,91 80 cd 2021 - 68 0 cd 2021 APM DATO TAN HENG CHEW [SSH] 2 103,91 80 cd 2021 - 68 0 cd 2021 APM DATO TAN HENG CHEW [SSH] 2 103,91 2 0 cd 2021 - 12 0 cd 2021 ARBIN MILLION SAINT CREDIT SDN BHD [SSH] 420 38,95 1 0 cd 2021 - 11 0 cd 2021 ASDION MILLION SAINT CREDIT SDN BHD [SSH] 4,18 39,95 2 0 cd 2021 - 12 0 cd 201 ASTRO EMR-OYEES PROVIDENT FLIND BOARD (FEPT [SSH] 607 26,22 2 0 cd 2021 - 12 0 cd 201 ASTRO EMR-OYEES PROVIDENT FLIND BOARD (FEPT [SSH] 1000 366 2 0 cd 2021 - 12 0 cd 201 ASTRT EMR-OYEES PROVIDENT FLIND BOARD (FEPT [SSH] 1000 362 2 0 cd 2021 - 10 Cd 2021 ASTRT EMR-OYEES PROVIDENT FLIND BOARD (Oct 2021 - 11 Oct 2021	ANCOM	DATO' SIEW KA WEI [SSH]	30	51,469	20.946	
2 0 cd 2021 - 14 Oct 2021 APM DATO TAN HENG CHEW [DIR/CEO] 6 103.92 2 0 cd 2021 - 14 Oct 2021 APM DATO TAN HENG CHEW [SSH] 6 100.31 8 0 cd 2021 - 08 Oct 2021 APM DATO TAN HENG CHEW [SSH] 4 10.66 8 0 cd 2021 - 08 Oct 2021 APM DATO TAN HENG CHEW [DIR/CEO] 2 103.91 8 0 cd 2021 - 08 Oct 2021 APM DATO TAN HENG CHEW [DIR/CEO] -100 422 2 0 cd 2021 - 12 Oct 2021 ARANK MR CAA CHOON SUN (DIR/CEO) -100 422 1 0 cd 2021 - 10 cd 2021 ASION MILLION SAINT CREDIT SDN BHD [SSH] -400 53.93 1 0 cd 2021 - 10 cd 2021 ASIRO EMPLOYEES PROVIDENT FUND BOAND ("EPF) [SSH] 1000 55.26 2 0 cd 2021 - 2 Oct 2021 ASTRO EMPLOYEES PROVIDENT FUND BOAND ("EPF) [SSH] 1000 36.62 1 0 cd 2021 - 10 cd 2021 ASTRO EMPLOYEES PROVIDENT FUND BOAND ("EPF) [SSH] 1000 28.62 1 0 cd 2021 - 10 cd 2021 ASTRT EMPLOYEES PROVIDENT FUND BOAND [SSH] 360 22.74 2 0 cd 2021 - 0 cd 2021 ASTRT EMP	Oct 2021 - 11 Oct 2021	ANCOM	DATO SIEW KA WEI [DIR/CEO]	30	51,469	20.946	
20 42 0221 - 14 Oct 2021 APM DATO TAN HENG CHEW [SSH] 6 (d) 100.31 18 Oct 2021 - 08 Oct 2021 APM EMPLOYEES PROVIDENT FUND BOARD [SSH] 2 (d) 103.91 20 Cdt 2021 - 08 Oct 2021 APM DATO TAN HENG CHEW [SSH] 2 (d) 100.31 20 Cdt 2021 - 12 Oct 2021 APAM MR GAN CHOON SUN [DIR/CEO] 100 422 21 Oct 2021 - 12 Oct 2021 ASDION MILLION SAINT CREDIT SDN BHD [SSH] -840 38,173 30 Cdt 2021 - 60 Oct 2021 ASDION MILLION SAINT CREDIT SDN BHD [SSH] -1,180 39,075 30 Cdt 2021 - 60 Oct 2021 ASTRO EMPLOYEES PROVIDENT FUND BOARD CEPF [SSH] 1,000 55,280 21 Oct 2021 - 14 Oct 2021 ASTRO EMPLOYEES PROVIDENT FUND BOARD CEPF [SSH] 1,000 366,22 20 Cdt 2021 - 12 Oct 2021 ASTRO EMPLOYEES PROVIDENT FUND BOARD CEPF [SSH] 366 227,43 21 Oct 2021 - 12 Oct 2021 ASTRO EMPLOYEES PROVIDENT FUND BOARD [SSH] 286 227,43 21 Oct 2021 - 12 Oct 2021 ASTRET EMPLOYEES PROVIDENT FUND BOARD [SSH] 280 227,43 21 Oct 2021 - 12	Oct 2021 - 12 Oct 2021	APB	TAN TENG KHUAN [DIR/CEO]	-21			
Bit No. EMPLOYEES PROVIDENT FUND BOARD [SSH] 4 10,666 B 00 C2021 APM DATO TAN HENG CHEW [DIR/CEO] 2 103,91 B 00 C2021 APM DATO TAN HENG CHEW [DIR/CEO] 2 100,31 B 00 C2021 APAM MR GAN CHOON SUN [DIR/CEO] 1000 422 2 00 C2021-12 OC 2021 ASDION MILLION SANT CREDIT SON BHD [SSH] -8400 38,153 1 00 C2021-08 OC 2021 ASDION MILLION SANT CREDIT SON BHD [SSH] -1,180 39,555 3 00 C2021-14 OC 2021 ASIRO EMPLOYEES PROVIDENT FUND BOARD (EPPT)[SSH] 617 666,220 0 C0 2021-12 OC 2021 ASIRO EMPLOYEES PROVIDENT FUND BOARD (EPPT)[SSH] 1,000 366,22 0 C0 2021-07 OC 2021 ASIRO EMPLOYEES PROVIDENT FUND BOARD (EPT)[SSH] 1,000 366,22 1 0 c0 2021-10 OC 2021 ASIRT EMPLOYEES PROVIDENT FUND BOARD (SSH] 306 228,00 1 0 c0 2021-12 OC 2021 ASIRT EMPLOYEES PROVIDENT FUND BOARD (SSH] 360 227,13 1 0 c0 2211-12 OC 2021 ASIRT EMPLOYEES PROVIDENT FUND BOARD (SSH] 360	Oct 2021 - 14 Oct 2021	APM	DATO TAN HENG CHEW [DIR/CEO]	6	103,920	53.158	
80 dt 2021 - 08 Oct 2021 APM DATO TAN HENG CHEW [DIR/CEO] 2 103,91 80 Oct 2021 - 08 Oct 2021 APM DATO TAN HENG CHEW [SSH] 2 100,31 20 oct 2021 - 12 Oct 2021 ASDION MILLION SAINT CREDIT SDN BHD [SSH] 402 38,975 20 oct 2021 - 10 Oct 2021 ASDION MILLION SAINT CREDIT SDN BHD [SSH] -620 38,975 30 oct 2021 - 08 Oct 2021 ASDION MILLION SAINT CREDIT SDN BHD [SSH] -1180 39,595 30 oct 2021 - 48 Oct 2021 ASTRO EMPLOYEES PROVIDENT FUND BOARD (FEPF) [SSH] 1000 55,280 20 oct 2021 - 12 Oct 2021 ASTRO EMPLOYEES PROVIDENT FUND BOARD (FEPF) [SSH] 1000 56,622 20 oct 2021 - 06 Oct 2021 ASTRO EMPLOYEES PROVIDENT FUND BOARD (FEPF) [SSH] 366 228,60 10 oct 2021 - 12 Oct 2021 AXREIT EMPLOYEES PROVIDENT FUND BOARD [SSH] 260 227,17 60 oct 2021 AXREIT EMPLOYEES PROVIDENT FUND BOARD [SSH] 260 227,17 10 oct 2021 - 07 Oct 2021 AXREIT EMPLOYEES PROVIDENT FUND BOARD [SSH] 260 227,17 10 oct 2021 - AX	Oct 2021 - 14 Oct 2021	APM	DATO TAN HENG CHEW [SSH]	6	100,317	51.315	
8 0ct 2021 - 08 Oct 2021 APM DATO TAN HENG CHEW [SSH] 2 100,31 2 0ct 2021 - 12 Oct 2021 ARANK MR GAN CHOON SUN [DIR/CEO] -100 422 2 0ct 2021 - 12 Oct 2021 ASDION MILLION SAINT CREDIT SDN BHD [SSH] -840 38,135 10 ct 2021 - 14 Oct 2021 ASDION MILLION SAINT CREDIT SDN BHD [SSH] -1,180 39,595 3 Oct 2021 - 14 Oct 2021 ASDION MILLION SAINT CREDIT SDN BHD [SSH] -1,180 39,595 3 Oct 2021 - 14 Oct 2021 ASTRO EMPLOYEES PROVIDENT FUND BOARD ("EPP") [SSH] 617 369,32 0 ct 2021 - 00 ct 2021 ASTRO EMPLOYEES PROVIDENT FUND BOARD ("EPP") [SSH] 10,000 366,62 0 ct 2021 - 00 ct 2021 ASTRO EMPLOYEES PROVIDENT FUND BOARD [SSH] 306 228,60 1 Oct 2021 - 14 Oct 2021 ASREIT EMPLOYEES PROVIDENT FUND BOARD [SSH] 306 228,67 2 Oct 2021 - 10 oct 2021 ASREIT EMPLOYEES PROVIDENT FUND BOARD [SSH] 206 227,43 7 Oct 2021 - ASREIT EMPLOYEES PROVIDENT FUND BOARD [SSH] 206 227,43 7 Oct 2021 - ASREIT EMPLOYEE	Oct 2021 - 08 Oct 2021	APM	EMPLOYEES PROVIDENT FUND BOARD [SSH]	4	10,666	5.456	
2 0 ct 2021 - 12 Oct 2021 ARANK MR GAN CHOON SUN [DIR/CEO] -100 422 2 0 ct 2021 - 12 Oct 2021 ASDION MILLION SAINT CREDIT SON BHD [SSH] -840 38,135 1 0 ct 2021 - 10 Oct 2021 ASDION MILLION SAINT CREDIT SON BHD [SSH] -620 38,975 3 0 ct 2021 - 10 Oct 2021 ASDION MILLION SAINT CREDIT SON BHD [SSH] -1,180 39,595 3 0 ct 2021 - 12 Oct 2021 ASTRO EMPLOYEES PROVIDENT FUND BOARD ("EPP") [SSH] 617 369,32 2 Oct 2021 - 07 Oct 2021 ASTRO EMPLOYEES PROVIDENT FUND BOARD ("EPP") [SSH] 306 228,627 3 Oct 2021 - 07 Oct 2021 ASRET EMPLOYEES PROVIDENT FUND BOARD [SSH] 306 228,627 3 Oct 2021 - 07 Oct 2021 ASRET EMPLOYEES PROVIDENT FUND BOARD [SSH] 260 227,43 0 Ct 2021 - 07 Oct 2021 ASRET EMPLOYEES PROVIDENT FUND BOARD [SSH] 260 227,43 0 Ct 2021 - 07 Oct 2021 ASRET EMPLOYEES PROVIDENT FUND BOARD [SSH] 306 227,03 0 Ct 2021 - 07 Oct 2021 ASRET EMPLOYEES PROVIDENT FUND BOARD [SSH] 306 227,03	Oct 2021 - 08 Oct 2021	APM	DATO TAN HENG CHEW [DIR/CEO]	2	103,913	53.154	
2 0ct 2021 - 12 Oct 2021 ARANK MR GAN CHOON SUN [DIR/CEO] -100 422 2 0ct 2021 - 12 Oct 2021 ASDION MILLION SAINT CREDIT SDN BHD [SSH] -840 38,135 1 Oct 2021 - 11 Oct 2021 ASDION MILLION SAINT CREDIT SDN BHD [SSH] -1000 55,280 3 Oct 2021 - 10 Oct 2021 ASDION MILLION SAINT CREDIT SDN BHD [SSH] 1,000 55,280 3 Oct 2021 - 12 Oct 2021 ASTRO EMPLOYEES PROVIDENT FUND BOARD ("EPP") [SSH] 617 369,32 2 Oct 2021 - 07 Oct 2021 ASTRO EMPLOYEES PROVIDENT FUND BOARD ("EPP") [SSH] 306 228,627 3 Oct 2021 - 07 Oct 2021 ASRET EMPLOYEES PROVIDENT FUND BOARD [SSH] 306 228,627 3 Oct 2021 - 07 Oct 2021 ASRET EMPLOYEES PROVIDENT FUND BOARD [SSH] 200 227,43 3 Oct 2021 - 07 Oct 2021 ASRET EMPLOYEES PROVIDENT FUND BOARD [SSH] 200 227,43 3 Oct 2021 - 07 Oct 2021 ASRET EMPLOYEES PROVIDENT FUND BOARD [SSH] 200 227,43 3 Oct 2021 - 07 Oct 2021 ASRET EMPLOYEES PROVIDENT FUND BOARD [SSH] 200 227,43 3	Oct 2021 - 08 Oct 2021	APM	DATO TAN HENG CHEW [SSH]	2	100,311	51.311	
2 0ct 2021 - 12 Oct 2021 ASDION MILLION SAINT CREDIT SDN BHD [SSH] -440 38,135 1 0ct 2021 - 11 0ct 2021 ASDION MILLION SAINT CREDIT SDN BHD [SSH] -620 38,975 8 0ct 2021 - 08 0ct 2021 ASDION MILLION SAINT CREDIT SDN BHD [SSH] -1,180 39,555 3 0ct 2021 - 14 0ct 2021 ASTRO EMPLOYEES PROVIDENT FUND BOARD ("EPP") [SSH] 617 366,71 2 0ct 2021 - 12 0ct 2021 ASTRO EMPLOYEES PROVIDENT FUND BOARD ("EPP") [SSH] 1000 368,62 2 0ct 2021 - 06 0ct 2021 ASTRO EMPLOYEES PROVIDENT FUND BOARD (SPH] 336 228,62 2 0ct 2021 - 10 0ct 2021 AXREIT EMPLOYEES PROVIDENT FUND BOARD [SSH] 336 228,27 2 0ct 2021 - 06 0ct 2021 AXREIT EMPLOYEES PROVIDENT FUND BOARD [SSH] 400 226,67 2 0ct 2021 - 06 0ct 2021 AXREIT EMPLOYEES PROVIDENT FUND BOARD [SSH] 400 226,67 3 0ct 2021 - 06 0ct 2021 AXREIT EMPLOYEES PROVIDENT FUND BOARD [SSH] 400 226,67 3 0ct 2021 - 14 0ct 2021 BAHVEST DATUK LO FUI MING [SSH] 500 192,70 <t< td=""><td>Oct 2021 - 12 Oct 2021</td><td>ARANK</td><td></td><td>-100</td><td>422</td><td>0.239</td></t<>	Oct 2021 - 12 Oct 2021	ARANK		-100	422	0.239	
11 Oct 2021 ASDION MILLION SAINT CREDIT SDN BHD [SSH] 420 38,975 18 Oct 2021 - 08 Oct 2021 ASDION MILLION SAINT CREDIT SDN BHD [SSH] 1,180 39,595 13 Oct 2021 - 14 Oct 2021 ASIRO MR TAN BOON SENG [SSH] 1,000 55,280 2 Oct 2021 - 12 Oct 2021 ASTRO EMPLOYEES PROVIDENT FUND BOARD ("EPP") [SSH] 617 369,32 2 Oct 2021 - 07 Oct 2021 ASTRO EMPLOYEES PROVIDENT FUND BOARD ("EPP") [SSH] 1,000 36,66,27 2 Oct 2021 - 10 Oct 2021 ASTRO EMPLOYEES PROVIDENT FUND BOARD ("EPP") [SSH] 336 228,60 2 Oct 2021 - 10 Oct 2021 ASTRET EMPLOYEES PROVIDENT FUND BOARD (SSH] 336 228,60 10 Oct 2021 - 04 Oct 201 AXREIT EMPLOYEES PROVIDENT FUND BOARD [SSH] 300 227,17 0 Oct 2021 - 04 Oct 2021 AXREIT EMPLOYEES PROVIDENT FUND BOARD [SSH] 400 226,67 10 Oct 2021 - 04 Oct 2021 AXREIT EMPLOYEES PROVIDENT FUND BOARD [SSH] 400 226,67 10 Oct 2021 - 06 Oct 2021 AXREIT EMPLOYEES PROVIDENT FUND BOARD [SSH] 400 226,67 <t< td=""><td></td><td></td><td></td><td>-</td><td></td><td>20.53</td></t<>				-		20.53	
80 Ct 2021 - 08 Oct 2021 ASDION MILLION SAINT CREDIT SDN BHD [SSH] 1,180 39,595 31 Oct 2021 - 14 Oct 2021 ASIAPAC MR TAN BOON SENG [SSH] 1,000 55,280 32 Oct 2021 - 12 Oct 2021 ASTRO EMPLOYEES PROVIDENT FUND BOARD ("EPP") [SSH] 617 369,32 37 Oct 2021 - 07 Oct 2021 ASTRO EMPLOYEES PROVIDENT FUND BOARD ("EPP") [SSH] 89 666,12 36 Oct 2021 - 06 Oct 2021 AXREIT EMPLOYEES PROVIDENT FUND BOARD ("EPP") [SSH] 366 228,60 21 Oct 2021 - 10 Oct 2021 AXREIT EMPLOYEES PROVIDENT FUND BOARD [SSH] 366 228,27 38 Oct 2021 - 08 Oct 2021 AXREIT EMPLOYEES PROVIDENT FUND BOARD [SSH] 600 227,43 39 Oct 2021 - 07 Oct 2021 AXREIT EMPLOYEES PROVIDENT FUND BOARD [SSH] 600 227,63 40 Oct 2021 - 07 Oct 2021 AXREIT EMPLOYEES PROVIDENT FUND BOARD [SSH] 500 192,70 40 Oct 2021 - 07 Oct 2021 AXREIT EMPLOYEES PROVIDENT FUND BOARD [SSH] 316 193,02 30 Oct 2021 - 08 Oct 2021 BAHVEST DATUK LO FUI MING [SH] 316 192,00				_		21.32	
A OC 2021 - 14 OC 2021 A SIAPAC MR TAN BOON SENG [SSH] 1,000 55,280 12 OC 2021 - 12 OC 2021 A STRO EMPLOYEES PROVIDENT FUND BOARD ("EPP") [SSH] 617 369,32 17 OC 2021 - 07 OC 2021 A STRO EMPLOYEES PROVIDENT FUND BOARD ("EPP") [SSH] 89 368,71 16 OC 2021 - 06 OC 2021 A STRO EMPLOYEES PROVIDENT FUND BOARD ("EPP") [SSH] 1,000 386,62 12 OC 2021 - 12 OC 2021 A XREIT EMPLOYEES PROVIDENT FUND BOARD (SSH] 336 228,60 10 OC 2021 - 10 OC 2021 A XREIT EMPLOYEES PROVIDENT FUND BOARD [SSH] 600 227,17 10 OC 2021 - 06 OC 2021 A XREIT EMPLOYEES PROVIDENT FUND BOARD [SSH] 400 226,67 14 OC 2021 - 14 OC 2021 A XREIT EMPLOYEES PROVIDENT FUND BOARD [SSH] 400 226,67 13 OC 2021 - 14 OC 2021 BAHVEST DATUK LO FUI MING [SSH] 316 193,02 13 OC 2021 - 14 OC 2021 BAHVEST DATUK LO FUI MING [SSH] 500 192,70 13 OC 2021 - 13 OC 2021 BAHVEST DATUK LO FUI MING [DIR/CEO] 138 192,20 13 OC 2021 - 13 OC 2021<						21.66	
2 Oct 2021 - 12 Oct 2021ASTROEMPLOYEES PROVIDENT FUND BOARD ("EPF") (SSH]617369,3270 Oct 2021 - 05 Oct 2021ASTROEMPLOYEES PROVIDENT FUND BOARD ("EPF") (SSH]89366,7116 Oct 2021 - 05 Oct 2021ASTROEMPLOYEES PROVIDENT FUND BOARD ("EPF") (SSH]1000366,6220 oct 2021 - 12 Oct 2021AXREITEMPLOYEES PROVIDENT FUND BOARD (SSH]336228,6010 oct 2021 - 10 oct 2021AXREITEMPLOYEES PROVIDENT FUND BOARD (SSH]839228,2730 oct 2021 - 06 Oct 2021AXREITEMPLOYEES PROVIDENT FUND BOARD (SSH]500227,1736 Oct 2021 - 07 Oct 2021AXREITEMPLOYEES PROVIDENT FUND BOARD (SSH]500227,1736 Oct 2021 - 06 Oct 2021AXREITEMPLOYEES PROVIDENT FUND BOARD (SSH]400226,6737 Oct 2021 - 14 Oct 2021BAHVESTDATUK LO FUI MING (ISSH)316193,0230 oct 2021 - 13 Oct 2021BAHVESTDATUK LO FUI MING (DIR/CEO)500192,7030 oct 2021 - 08 Oct 2021BAHVESTDATUK LO FUI MING (DIR/CEO)500192,7038 Oct 2021 - 08 Oct 2021BAHVESTDATUK LO FUI MING (DIR/CEO)138192,2039 Oct 2021 - 08 Oct 2021BAHVESTDATUK LO FUI MING (DIR/CEO)138192,2030 Oct 2021 - 08 Oct 2021BAHVESTDATUK LO FUI MING (DIR/CEO)138192,2130 oct 2021 - 08 Oct 2021BAHVESTDATUK LO FUI MING (DIR/CEO)138192,2130 oct 2021 - 13 Oct 2021BAHVESTDATUK LO FUI MING (DIR/CEO)138192,21<				_			
Product 2021 - 07 Out 2021 ASTRO EMPLOYEES PROVIDENT FUND BOARD ("EPF") [SSH] 89 368,71 66 Out 2021 - 06 Out 2021 ASTRO EMPLOYEES PROVIDENT FUND BOARD ("EPF") [SSH] 1,000 366,62 2 Out 2021 - 12 Out 2021 AXREIT EMPLOYEES PROVIDENT FUND BOARD (SSH] 336 228,60 1 Out 2021 - 11 Out 2021 AXREIT EMPLOYEES PROVIDENT FUND BOARD (SSH] 260 227,43 80 Out 2021 - 06 Out 2021 AXREIT EMPLOYEES PROVIDENT FUND BOARD (SSH] 400 226,67 4 Out 2021 - 06 Out 2021 AXREIT EMPLOYEES PROVIDENT FUND BOARD (SSH] 400 226,67 4 Out 2021 - 14 Out 2021 BARVEST DATUK LO FUI MING (SSH] 316 193,02 3 Out 2021 - 14 Out 2021 BAHVEST DATUK LO FUI MING (DIR/CEO] 316 193,02 3 Out 2021 - 13 Out 2021 BAHVEST DATUK LO FUI MING (SSH] 386 192,20 8 Out 2021 - 16 Out 2021 BAHVEST DATUK LO FUI MING (DIR/CEO] 318 192,20 8 Out 2021 - 16 Out 2021 BAHVEST DATUK LO FUI MING (SH] 386 192,20 8 Out 2021 - 16 Out 2021						5.262	
6 Oct 2021 - 06 Oct 2021 ASTRO EMPLOYEES PROVIDENT FUND BOARD ("EPP ISSH] 1,000 368,62 2 Oct 2021 - 12 Oct 2021 AXREIT EMPLOYEES PROVIDENT FUND BOARD (SSH] 336 228,60 1 Oct 2021 - 10 Oct 2021 AXREIT EMPLOYEES PROVIDENT FUND BOARD (SSH) 839 228,27 18 Oct 2021 - 07 Oct 2021 AXREIT EMPLOYEES PROVIDENT FUND BOARD (SSH) 500 227,17 16 Oct 2021 - 07 Oct 2021 AXREIT EMPLOYEES PROVIDENT FUND BOARD (SSH) 400 226,67 4 Oct 2021 - 14 Oct 2021 BAHVEST DATUK LO FUI MING (SSH) 316 193,02 3 Oct 2021 - 14 Oct 2021 BAHVEST DATUK LO FUI MING (SH) 500 192,70 8 Oct 2021 - 13 Oct 2021 BAHVEST DATUK LO FUI MING (SH) 500 192,70 8 Oct 2021 - 13 Oct 2021 BAHVEST DATUK LO FUI MING (SH) 500 192,70 8 Oct 2021 - 13 Oct 2021 BAHVEST DATUK LO FUI MING (SH) 500 192,70 8 Oct 2021 - 13 Oct 2021 BAHVEST DATUK LO FUI MING (SH) 138 192,21 8 Oct 2021 - 13 Oct 2021 BAHVEST				-		7.083	
2 Oct 2021 - 12 Oct 2021 AXREIT EMPLOYEES PROVIDENT FUND BOARD [SSH] 336 228,60 1 Oct 2021 - 11 Oct 2021 AXREIT EMPLOYEES PROVIDENT FUND BOARD [SSH] 839 228,27 18 Oct 2021 - 08 Oct 2021 AXREIT EMPLOYEES PROVIDENT FUND BOARD [SSH] 260 227,43 17 Oct 2021 - 07 Oct 2021 AXREIT EMPLOYEES PROVIDENT FUND BOARD [SSH] 500 227,17 16 Oct 2021 - 06 Oct 2021 AXREIT EMPLOYEES PROVIDENT FUND BOARD [SSH] 400 226,67 16 Oct 2021 - 14 Oct 2021 BAHVEST DATUK LO FUI MING [SSH] 316 193,02 3 Oct 2021 - 14 Oct 2021 BAHVEST DATUK LO FUI MING [SSH] 500 192,70 3 Oct 2021 - 13 Oct 2021 BAHVEST DATUK LO FUI MING [SSH] 138 192,20 8 Oct 2021 - 08 Oct 2021 BAHVEST DATUK LO FUI MING [DIR/CEO] 138 192,20 8 Oct 2021 - 08 Oct 2021 BAHVEST DATUK LO FUI MING [DIR/CEO] 138 192,20 8 Oct 2021 - 08 Oct 2021 BAHVEST DATUK LO FUI MING [DIR/CEO] 138 192,21 8 Oct 2021 - 08 Oct 2021 BAHVEST				_		7.071	
1 Oct 2021 - 11 Oct 2021 AXREIT EMPLOYEES PROVIDENT FUND BOARD [SSH] 839 228,27 80 Cdt 2021 - 08 Oct 2021 AXREIT EMPLOYEES PROVIDENT FUND BOARD [SSH] 260 227,43 70 Cdt 2021 - 07 Oct 2021 AXREIT EMPLOYEES PROVIDENT FUND BOARD [SSH] 400 226,67 40 Cdt 2021 - 14 Oct 2021 BAHVEST DATUK LO FUI MING [SSH] 316 193,02 4 Oct 2021 - 14 Oct 2021 BAHVEST DATUK LO FUI MING [SSH] 316 193,02 3 Oct 2021 - 13 Oct 2021 BAHVEST DATUK LO FUI MING [SSH] 500 192,70 3 Oct 2021 - 13 Oct 2021 BAHVEST DATUK LO FUI MING [SSH] 500 192,70 8 Oct 2021 - 08 Oct 2021 BAHVEST DATUK LO FUI MING [SSH] 500 192,70 8 Oct 2021 - 08 Oct 2021 BAHVEST DATUK LO FUI MING [SH] 138 192,20 8 Oct 2021 - 08 Oct 2021 BAHVEST DATUK LO FUI MING [SH] 138 192,20 8 Oct 2021 - 08 Oct 2021 BAHVEST DATUK LO FUI MING [SH] 138 192,20 9 Oct 2021 - 08 Oct 2021 BAHVEST DATUK LO FUI MING [SH]					368,622	7.069	
AR OCT 2021 - 08 OCT 2021AXREITEMPLOYEES PROVIDENT FUND BOARD [SSH]260227,4377 OCT 2021 - 07 OCT 2021AXREITEMPLOYEES PROVIDENT FUND BOARD [SSH]500227,1776 OCT 2021 - 06 OCT 2021AXREITEMPLOYEES PROVIDENT FUND BOARD [SSH]400226,674 OCT 2021 - 14 OCT 2021BAHVESTDATUK LO FUI MING [SSH]316193,024 OCT 2021 - 14 OCT 2021BAHVESTDATUK LO FUI MING [DIR/CEO]316193,023 OCT 2021 - 13 OCT 2021BAHVESTDATUK LO FUI MING [DIR/CEO]500192,703 OCT 2021 - 13 OCT 2021BAHVESTDATUK LO FUI MING [DIR/CEO]500192,708 OCT 2021 - 08 OCT 2021BAHVESTDATUK LO FUI MING [DIR/CEO]500192,708 OCT 2021 - 08 OCT 2021BAHVESTDATUK LO FUI MING [DIR/CEO]138192,208 OCT 2021 - 08 OCT 2021BAHVESTDATUK LO FUI MING [DIR/CEO]138192,208 OCT 2021 - 08 OCT 2021BAHVESTDATUK LO FUI MING [DIR/CEO]138192,218 OCT 2021 - 12 OCT 2021BAHVESTDATUK LO FUI MING [DIR/CEO]138192,219 OCT 2021 - 12 OCT 2021BAUTOKUMPULAN WANG PERSARAAN (DIPERBADANKAN) [SSH]25658,5902 OCT 2021 - 12 OCT 2021BAUTOABERDEEN ASSET MANAGEMENT PLC [SSH]38567,7052 OCT 2021 - 12 OCT 2021BAUTOABERDEEN ASSET MANAGEMENT PLC [SSH]38567,7052 OCT 2021 - 12 OCT 2021BAUTOABERDEN PLC (FORMERLY KNOWN AS STANDARD LIFE ABERDEEN PLC) [SSH]32167,3201 OCT 20		AXREIT	EMPLOYEES PROVIDENT FUND BOARD [SSH]	336	228,608	15.804	
7 Oct 2021 - 07 Oct 2021AXREITEMPLOYEES PROVIDENT FUND BOARD [SSH]500227,176 Oct 2021 - 06 Oct 2021AXREITEMPLOYEES PROVIDENT FUND BOARD [SSH]400226,674 Oct 2021 - 14 Oct 2021BAHVESTDATUK LO FUI MING [SSH]316193,024 Oct 2021 - 14 Oct 2021BAHVESTDATUK LO FUI MING [DIR/CEO]316193,023 Oct 2021 - 13 Oct 2021BAHVESTDATUK LO FUI MING [DIR/CEO]500192,703 Oct 2021 - 13 Oct 2021BAHVESTDATUK LO FUI MING [DIR/CEO]500192,708 Oct 2021 - 08 Oct 2021BAHVESTDATUK LO FUI MING [DIR/CEO]500192,708 Oct 2021 - 08 Oct 2021BAHVESTDATUK LO FUI MING [DIR/CEO]138192,208 Oct 2021 - 08 Oct 2021BAHVESTDATUK LO FUI MING [DIR/CEO]138192,208 Oct 2021 - 08 Oct 2021BAHVESTDATUK LO FUI MING [DIR/CEO]138192,214 Oct 2021 - 14 Oct 2021BAHVESTDATUK LO FUI MING [DIR/CEO]138192,214 Oct 2021 - 12 Oct 2021BAUTOKUMPULAN WANG PERSARAAN (DIPERBADANKAN) [SSH]25658,5902 Oct 2021 - 12 Oct 2021BAUTOABERDEEN ASSET MANAGEMENT PLC [SSH]38567,7052 Oct 2021 - 12 Oct 2021BAUTOABERDEEN ASSET MANAGEMENT PLC [SSH]38567,7052 Oct 2021 - 12 Oct 2021BAUTOABERDEN MALAYSIA SDN BHD (FORMERLY KNOWN AS ABERDEEN STANDARD27166,4911 Oct 2021 - 11 Oct 2021BAUTOABERDN PLC (FORMERLY KNOWN AS STANDARD LIFE ABERDEEN PLC) [SSH]32167,230<	Oct 2021 - 11 Oct 2021	AXREIT	EMPLOYEES PROVIDENT FUND BOARD [SSH]	839	228,272	15.78	
6 Oct 2021 · 06 Oct 2021 AXREIT EMPLOYEES PROVIDENT FUND BOARD [SSH] 400 226,67 4 Oct 2021 · 14 Oct 2021 BAHVEST DATUK LO FUI MING [SSH] 316 193,02 4 Oct 2021 · 14 Oct 2021 BAHVEST DATUK LO FUI MING [DIR/CEO] 316 193,02 3 Oct 2021 · 13 Oct 2021 BAHVEST DATUK LO FUI MING [DIR/CEO] 500 192,70 3 Oct 2021 · 13 Oct 2021 BAHVEST DATUK LO FUI MING [DIR/CEO] 500 192,70 8 Oct 2021 · 08 Oct 2021 BAHVEST DATUK LO FUI MING [DIR/CEO] 500 192,70 8 Oct 2021 · 08 Oct 2021 BAHVEST DATUK LO FUI MING [DIR/CEO] 138 192,20 8 Oct 2021 · 08 Oct 2021 BAHVEST DATUK LO FUI MING [DIR/CEO] 138 192,20 8 Oct 2021 · 08 Oct 2021 BAHVEST DATUK LO FUI MING [DIR/CEO] 138 192,22 8 Oct 2021 · 08 Oct 2021 BAHVEST DATUK LO FUI MING [DIR/CEO] 138 192,22 8 Oct 2021 · 08 Oct 2021 BAUTO KUMPULAN WANG PERSARAN (DIPERBADANKAN) [SSH] 256 58,590 2 Oct 2021 · 12 Oct 2021 BAUTO ABE	Oct 2021 - 08 Oct 2021	AXREIT	EMPLOYEES PROVIDENT FUND BOARD [SSH]	260	227,433	15.723	
4 Oct 2021 - 14 Oct 2021 BAHVEST DATUK LO FUI MING [SSH] 316 193,02 4 Oct 2021 - 14 Oct 2021 BAHVEST DATUK LO FUI MING [DIR/CE0] 316 193,02 3 Oct 2021 - 13 Oct 2021 BAHVEST DATUK LO FUI MING [DIR/CE0] 500 192,70 3 Oct 2021 - 13 Oct 2021 BAHVEST DATUK LO FUI MING [DIR/CE0] 500 192,70 3 Oct 2021 - 13 Oct 2021 BAHVEST DATUK LO FUI MING [DIR/CE0] 500 192,70 8 Oct 2021 - 08 Oct 2021 BAHVEST DATUK LO FUI MING [DIR/CE0] 138 192,20 8 Oct 2021 - 08 Oct 2021 BAHVEST DATUK LO FUI MING [DIR/CE0] 138 192,21 8 Oct 2021 - 08 Oct 2021 BAHVEST DATUK LO FUI MING [DIR/CE0] 138 192,21 8 Oct 2021 - 08 Oct 2021 BAHVEST DATUK LO FUI MING [DIR/CE0] 138 192,21 4 Oct 2021 - 14 Oct 2021 BAUTO KUMPULAN WANG PERSARAN (DIPERBADANKAN) [SSH] 256 58,590 2 Oct 2021 - 12 Oct 2021 BAUTO ABRON PLC (FORMERLY KNOWN AS STANDARD LIFE ABERDEEN PLC) [SSH] 385 67,705 2 Oct 2021 - 12 Oct 2021 B	Oct 2021 - 07 Oct 2021	AXREIT	EMPLOYEES PROVIDENT FUND BOARD [SSH]	500	227,173	15.70	
4 Oct 2021 - 14 Oct 2021 BAHVEST DATUK LO FUI MING [DIR/CEO] 316 193.02 3 Oct 2021 - 13 Oct 2021 BAHVEST DATUK LO FUI MING [SSH] 500 192.70 3 Oct 2021 - 13 Oct 2021 BAHVEST DATUK LO FUI MING [DIR/CEO] 500 192.70 3 Oct 2021 - 13 Oct 2021 BAHVEST DATUK LO FUI MING [DIR/CEO] 500 192.70 8 Oct 2021 - 08 Oct 2021 BAHVEST DATUK LO FUI MING [DIR/CEO] 138 192.20 9 Oct 2021 - 08 Oct 2021 BAHVEST DATUK LO FUI MING [DIR/CEO] 138 192.20 9 Oct 2021 - 08 Oct 2021 BAHVEST DATUK LO FUI MING [DIR/CEO] 138 192.21 9 Oct 2021 - 08 Oct 2021 BAHVEST DATUK LO FUI MING [DIR/CEO] 138 192.21 9 Oct 2021 - 08 Oct 2021 BAHVEST DATUK LO FUI MING [DIR/CEO] 138 192.21 4 Oct 2021 - 14 Oct 2021 BAUTO KUMPULAN WANG PERSARAN (DIPERBADANKAN) [SSH] 256 58.590 2 Oct 2021 - 12 Oct 2021 BAUTO ABRDENE PROVIDENT FUND BOARD [SSH] 385 67.705 2 Oct 2021 - 12 Oct 2021 BAUTO ABRON	Oct 2021 - 06 Oct 2021	AXREIT	EMPLOYEES PROVIDENT FUND BOARD [SSH]	400	226,673	15.67	
3 Oct 2021 - 13 Oct 2021 BAHVEST DATUK LO FUI MING [SSH] 500 192,70 3 Oct 2021 - 13 Oct 2021 BAHVEST DATUK LO FUI MING [DIR/CE0] 500 192,70 8 Oct 2021 - 13 Oct 2021 BAHVEST DATUK LO FUI MING [DIR/CE0] 500 192,70 8 Oct 2021 - 08 Oct 2021 BAHVEST DATUK LO FUI MING [DIR/CE0] 138 192,20 8 Oct 2021 - 08 Oct 2021 BAHVEST DATUK LO FUI MING [DIR/CE0] 138 192,21 8 Oct 2021 - 08 Oct 2021 BAHVEST DATUK LO FUI MING [DIR/CE0] 138 192,21 8 Oct 2021 - 08 Oct 2021 BAHVEST DATUK LO FUI MING [DIR/CE0] 138 192,21 4 Oct 2021 - 14 Oct 2021 BAUTO KUMPULAN WANG PERSARAAN (DIPERBADANKAN) [SSH] 256 58,590 2 Oct 2021 - 12 Oct 2021 BAUTO EMPLOYEES PROVIDENT FUND BOARD [SSH] 385 67,705 2 Oct 2021 - 12 Oct 2021 BAUTO ABRON PLC (FORMERLY KNOWN AS STANDARD LIFE ABERDEEN PLC) [SSH] 385 67,705 2 Oct 2021 - 12 Oct 2021 BAUTO ABRON PLC (FORMERLY KNOWN AS ABERDEEN STANDARD 271 66,491 1 Oct 2021 - 11 Oc	Oct 2021 - 14 Oct 2021	BAHVEST	DATUK LO FUI MING [SSH]	316	193,026	15.66	
3 Oct 2021 - 13 Oct 2021 BAHVEST DATUK LO FUI MING [DIR/CE0] 500 192,70 8 Oct 2021 - 08 Oct 2021 BAHVEST DATUK LO FUI MING [DIR/CE0] 138 192,20 8 Oct 2021 - 08 Oct 2021 BAHVEST DATUK LO FUI MING [DIR/CE0] 138 192,20 8 Oct 2021 - 08 Oct 2021 BAHVEST DATUK LO FUI MING [DIR/CE0] 138 192,20 8 Oct 2021 - 08 Oct 2021 BAHVEST DATUK LO FUI MING [DIR/CE0] 138 192,21 8 Oct 2021 - 08 Oct 2021 BAHVEST DATUK LO FUI MING [DIR/CE0] 138 192,21 4 Oct 2021 - 14 Oct 2021 BAUTO KUMPULAN WANG PERSARAAN (DIPERBADANKAN) [SSH] 256 58,590 2 Oct 2021 - 12 Oct 2021 BAUTO EMPLOYEES PROVIDENT FUND BOARD [SSH] 881 27,100 2 Oct 2021 - 12 Oct 2021 BAUTO ABRON MALAYSIA SDN BHD (FORMERLY KNOWN AS ABRENDEEN PLC) [SSH] 385 67,705 2 Oct 2021 - 12 Oct 2021 BAUTO ABRON MALAYSIA SDN BHD (FORMERLY KNOWN AS ABRENDEEN STANDARD 271 66,491 1 Oct 2021 - 11 Oct 2021 BAUTO KUMPULAN WANG PERSARAAN (DIPERBADANKAN) [SSH] 581 58,334	Oct 2021 - 14 Oct 2021	BAHVEST	DATUK LO FUI MING [DIR/CEO]	316	193,026	15.66	
3 Oct 2021 - 13 Oct 2021BAHVESTDATUK LO FUI MING [DIR/CE0]500192,708 Oct 2021 - 08 Oct 2021BAHVESTDATUK LO FUI MING [SSH]138192,208 Oct 2021 - 08 Oct 2021BAHVESTDATUK LO FUI MING [DIR/CE0]138192,208 Oct 2021 - 08 Oct 2021BAHVESTDATUK LO FUI MING [DIR/CE0]138192,218 Oct 2021 - 08 Oct 2021BAHVESTDATUK LO FUI MING [DIR/CE0]138192,218 Oct 2021 - 08 Oct 2021BAHVESTDATUK LO FUI MING [DIR/CE0]138192,214 Oct 2021 - 14 Oct 2021BAUTOKUMPULAN WANG PERSARAAN (DIPERBADANKAN) [SSH]25658,5902 Oct 2021 - 12 Oct 2021BAUTOABERDEEN ASSET MANAGEMENT PLC [SSH]38567,7052 Oct 2021 - 12 Oct 2021BAUTOABERDN PLC (FORMERLY KNOWN AS STANDARD LIFE ABERDEEN PLC) [SSH]38567,7052 Oct 2021 - 12 Oct 2021BAUTOABRON MALAYSIA SDN BHD (FORMERLY KNOWN AS ABERDEEN STANDARD27166,4911 Oct 2021 - 11 Oct 2021BAUTOEMPLOYEES PROVIDENT FUND BOARD [SSH]501224,912 Oct 2021 - 12 Oct 2021BAUTOKUMPULAN WANG PERSARAAN (DIPERBADANKAN) [SSH]5858,3341 Oct 2021 - 11 Oct 2021BAUTOABRON PLC (FORMERLY KNOWN AS STANDARD LIFE ABERDEEN PLC) [SSH]62,201 Oct 2021 - 11 Oct 2021BAUTOABRON PLC (FORMERLY KNOWN AS STANDARD LIFE ABERDEEN PLC) [SSH]62,201 Oct 2021 - 11 Oct 2021BAUTOABRON PLC (FORMERLY KNOWN AS STANDARD LIFE ABERDEEN PLC) [SSH]62,201 Oct 2021 - 11 Oct 2021BAUTOABRO	Oct 2021 - 13 Oct 2021	BAHVEST	DATUK LO FUI MING [SSH]	500	192,709	15.634	
8 Oct 2021 - 08 Oct 2021 BAHVEST DATUK LO FUI MING [SSH] 138 192,20 8 Oct 2021 - 08 Oct 2021 BAHVEST DATUK LO FUI MING [DIR/CE0] 138 192,20 8 Oct 2021 - 08 Oct 2021 BAHVEST DATUK LO FUI MING [DIR/CE0] 138 192,20 8 Oct 2021 - 08 Oct 2021 BAHVEST DATUK LO FUI MING [DIR/CE0] 138 192,21 8 Oct 2021 - 08 Oct 2021 BAHVEST DATUK LO FUI MING [DIR/CE0] 138 192,21 4 Oct 2021 - 14 Oct 2021 BAUTO KUMPULAN WANG PERSARAAN (DIPERBADANKAN) [SSH] 256 58,590 2 Oct 2021 - 12 Oct 2021 BAUTO EMPLOYEES PROVIDENT FUND BOARD [SSH] 4811 224,10 2 Oct 2021 - 12 Oct 2021 BAUTO ABERDEEN ASSET MANAGEMENT PLC [SSH] 385 67,705 2 Oct 2021 - 12 Oct 2021 BAUTO ABRON MALAYSIA SDN BHD (FORMERLY KNOWN AS ABERDEEN STANDARD 271 66,491 1 Oct 2021 - 11 Oct 2021 BAUTO EMPLOYEES PROVIDENT FUND BOARD [SSH] 581 58,334 1 Oct 2021 - 12 Oct 2021 BAUTO KUMPULAN WANG PERSARAAN (DIPERBADANKAN) [SSH] 586 58,334 1 Oct 20	Oct 2021 - 13 Oct 2021	BAHVEST		500	192,709	15.634	
8 Oct 2021 - 08 Oct 2021 BAHVEST DATUK LO FUI MING [DIR/CE0] 138 192,20 8 Oct 2021 - 08 Oct 2021 BAHVEST DATUK LO FUI MING [DIR/CE0] 138 192,21 8 Oct 2021 - 08 Oct 2021 BAHVEST DATUK LO FUI MING [DIR/CE0] 138 192,21 8 Oct 2021 - 08 Oct 2021 BAHVEST DATUK LO FUI MING [DIR/CE0] 138 192,21 4 Oct 2021 - 14 Oct 2021 BAUTO KUMPULAN WANG PERSARAAN (DIPERBADANKAN) [SSH] 256 58,590 2 Oct 2021 - 12 Oct 2021 BAUTO EMPLOYEES PROVIDENT FUND BOARD [SSH] 4811 224,10 2 Oct 2021 - 12 Oct 2021 BAUTO ABERDEEN ASSET MANAGEMENT PLC [SSH] 385 67,705 2 Oct 2021 - 12 Oct 2021 BAUTO ABRON MALAYSIA SDN BHD (FORMERLY KNOWN AS ABERDEEN STANDARD [SSH] 271 66,491 1 Oct 2021 - 11 Oct 2021 BAUTO EMPLOYEES PROVIDENT FUND BOARD [SSH] -501 224,91 2 Oct 2021 - 12 Oct 2021 BAUTO KUMPULAN WANG PERSARAAN (DIPERBADANKAN) [SSH] -58 58,334 1 Oct 2021 - 11 Oct 2021 BAUTO KUMPULAN WANG PERSARAAN (DIPERBADANKAN) [SSH] 58 58,334				-	192,209	15.59	
8 Oct 2021 - 08 Oct 2021 BAHVEST DATUK LO FUI MING [SSH] 138 192,21 8 Oct 2021 - 08 Oct 2021 BAHVEST DATUK LO FUI MING [DIR/CE0] 138 192,21 8 Oct 2021 - 08 Oct 2021 BAHVEST DATUK LO FUI MING [DIR/CE0] 138 192,21 4 Oct 2021 - 14 Oct 2021 BAUTO KUMPULAN WANG PERSARAAN (DIPERBADANKAN) [SSH] 256 58,590 2 Oct 2021 - 12 Oct 2021 BAUTO EMPLOYEES PROVIDENT FUND BOARD [SSH] 4811 224,10 2 Oct 2021 - 12 Oct 2021 BAUTO ABERDEEN ASSET MANAGEMENT PLC [SSH] 385 67,705 2 Oct 2021 - 12 Oct 2021 BAUTO ABRON PLC (FORMERLY KNOWN AS STANDARD LIFE ABERDEEN STANDARD 271 66,491 1 Oct 2021 - 11 Oct 2021 BAUTO EMPLOYEES PROVIDENT FUND BOARD [SSH] -501 224,91 2 Oct 2021 - 12 Oct 2021 BAUTO ABRON MALAYSIA SDN BHD (FORMERLY KNOWN AS ABERDEEN STANDARD 271 66,491 1 Oct 2021 - 11 Oct 2021 BAUTO KUMPULAN WANG PERSARAAN (DIPERBADANKAN) [SSH] -58 58,334 1 Oct 2021 - 11 Oct 2021 BAUTO KUMPULAN WANG PERSARAAN (NOWR AS STANDARD LIFE ABERDEEN PLC) [SSH] 821				_	192,209	15.59	
8 Oct 2021 - 08 Oct 2021 BAHVEST DATUK LO FUI MING [DIR/CE0] 138 192,21 4 Oct 2021 - 14 Oct 2021 BAUTO KUMPULAN WANG PERSARAAN (DIPERBADANKAN) [SSH] 256 58,590 2 Oct 2021 - 12 Oct 2021 BAUTO EMPLOYEES PROVIDENT FUND BOARD [SSH] 411 224,10 2 Oct 2021 - 12 Oct 2021 BAUTO ABERDEEN ASSET MANAGEMENT PLC [SSH] 385 67,705 2 Oct 2021 - 12 Oct 2021 BAUTO ABERDEEN ASSET MANAGEMENT PLC [SSH] 385 67,705 2 Oct 2021 - 12 Oct 2021 BAUTO ABERDE NALAYSIA SDN BHD (FORMERLY KNOWN AS STANDARD LIFE ABERDEEN PLC) [SSH] 385 67,705 2 Oct 2021 - 12 Oct 2021 BAUTO ABRDN NLC (FORMERLY KNOWN AS STANDARD LIFE ABERDEEN STANDARD LIFE ABERDEEN STANDARD LIFE ABERDEEN STANDARD LIFE ABUTO ABRDN MALAYSIA SDN BHD (FORMERLY KNOWN AS ABERDEEN STANDARD LIFE ABUTO 501 224,91 2 Oct 2021 - 11 Oct 2021 BAUTO KUMPULAN WANG PERSARAAN (DIPERBADANKAN) [SSH] -58 58,334 1 Oct 2021 - 11 Oct 2021 BAUTO ABERDEEN ASSET MANAGEMENT FUND BOARD LIFE ABERDEEN PLC) [SSH] 821 67,320 1 Oct 2021 - 11 Oct 2021 BAUTO ABERDEEN ASSET MANAGEMENT FUC [SSH] 821					192,210	15.59	
4 Oct 2021 - 14 Oct 2021 BAUTO KUMPULAN WANG PERSARAAN (DIPERBADANKAN) [SSH] 256 58,590 2 Oct 2021 - 12 Oct 2021 BAUTO EMPLOYEES PROVIDENT FUND BOARD [SSH] -811 224,10 2 Oct 2021 - 12 Oct 2021 BAUTO ABERDEEN ASSET MANAGEMENT PLC [SSH] 385 67,705 2 Oct 2021 - 12 Oct 2021 BAUTO ABERDEEN ASSET MANAGEMENT PLC [SSH] 385 67,705 2 Oct 2021 - 12 Oct 2021 BAUTO ABRDN PLC (FORMERLY KNOWN AS STANDARD LIFE ABERDEEN PLC) [SSH] 385 67,705 2 Oct 2021 - 12 Oct 2021 BAUTO ABRDN MALAYSIA SDN BHD (FORMERLY KNOWN AS ABERDEEN STANDARD LIFE ABERDEEN STANDARD INVESTMENTS (MALAYSIA) SDN BHD (SSH] -501 224,91 1 Oct 2021 - 11 Oct 2021 BAUTO KUMPULAN WANG PERSARAAN (DIPERBADANKAN) [SSH] -58 58,334 1 Oct 2021 - 11 Oct 2021 BAUTO ABRDN PLC (FORMERLY KNOWN AS STANDARD LIFE ABERDEEN PLC) [SSH] 821 67,320 1 Oct 2021 - 11 Oct 2021 BAUTO ABRDEEN ASSET MANAGEMENT PLC [SSH] 821 67,320 1 Oct 2021 - 11 Oct 2021 BAUTO ABRDEEN ASSET MANAGEMENT PLC [SSH] 821 67,320 1 Oct 2021 - 11 Oct 2021 BA					192,210	15.59	
2 Oct 2021 - 12 Oct 2021 BAUTO EMPLOYEES PROVIDENT FUND BOARD [SSH] -811 224,10 2 Oct 2021 - 12 Oct 2021 BAUTO ABERDEEN ASSET MANAGEMENT PLC [SSH] 385 67,705 2 Oct 2021 - 12 Oct 2021 BAUTO ABERDEEN ASSET MANAGEMENT PLC [SSH] 385 67,705 2 Oct 2021 - 12 Oct 2021 BAUTO ABRDN PLC (FORMERLY KNOWN AS STANDARD LIFE ABERDEEN PLC) [SSH] 385 67,705 2 Oct 2021 - 12 Oct 2021 BAUTO ABRDN MALAYSIA SDN BHD (FORMERLY KNOWN AS ABERDEEN STANDARD LIFE ABERDEEN STANDARD INVESTMENTS (MALAYSIA) SDN BHD [SSH] -501 224,91 1 Oct 2021 - 11 Oct 2021 BAUTO KUMPULAN WANG PERSARAAN (DIPERBADANKAN) [SSH] -58 58,334 1 Oct 2021 - 11 Oct 2021 BAUTO ABRDN PLC (FORMERLY KNOWN AS STANDARD LIFE ABERDEEN PLC) [SSH] 821 67,320 1 Oct 2021 - 11 Oct 2021 BAUTO ABRDEEN ASSET MANAGEMENT PLC [SSH] 821 67,320 1 Oct 2021 - 11 Oct 2021 BAUTO ABRDEEN ASSET MANAGEMENT PLC [SSH] 821 67,320 1 Oct 2021 - 11 Oct 2021 BAUTO ABRDEEN ASSET MANAGEMENT PLC [SSH] 821 67,320 1 Oct 2021 - 11 Oct 2021 BAUTO						5.045	
2 Oct 2021 - 12 Oct 2021 BAUTO ABERDEEN ASSET MANAGEMENT PLC [SSH] 385 67,705 2 Oct 2021 - 12 Oct 2021 BAUTO ABRDN PLC (FORMERLY KNOWN AS STANDARD LIFE ABERDEEN PLC) [SSH] 385 67,705 2 Oct 2021 - 12 Oct 2021 BAUTO ABRDN PLC (FORMERLY KNOWN AS STANDARD LIFE ABERDEEN PLC) [SSH] 385 67,705 2 Oct 2021 - 12 Oct 2021 BAUTO ABRDN MALAYSIA SDN BHD (FORMERLY KNOWN AS ABERDEEN STANDARD INVESTMENTS (MALAYSIA) SDN BHD [SSH] -501 224,91 2 Oct 2021 - 12 Oct 2021 BAUTO KUMPULAN WANG PERSARAAN (DIPERBADANKAN) [SSH] -58 58,334 1 Oct 2021 - 11 Oct 2021 BAUTO ABRDN PLC (FORMERLY KNOWN AS STANDARD LIFE ABERDEEN PLC) [SSH] 821 67,320 1 Oct 2021 - 11 Oct 2021 BAUTO ABRDN PLC (FORMERLY KNOWN AS STANDARD LIFE ABERDEEN PLC) [SSH] 821 67,320 1 Oct 2021 - 11 Oct 2021 BAUTO ABERDEEN ASSET MANAGEMENT PLC [SSH] 821 67,320 1 Oct 2021 - 11 Oct 2021 BAUTO ABRDN PLC (FORMERLY KNOWN AS ABERDEEN STANDARD 821 67,220 1 Oct 2021 - 11 Oct 2021 BAUTO ABERDEEN ASSET MANAGEMENT PLC [SSH] 821 67,220 1 Oct 2021 -						19.29	
2 Oct 2021 - 12 Oct 2021 BAUTO ABRDN PLC (FORMERLY KNOWN AS STANDARD LIFE ABERDEEN PLC) [SSH] 385 67,705 2 Oct 2021 - 12 Oct 2021 BAUTO ABRDN MALAYSIA SDN BHD (FORMERLY KNOWN AS ABERDEEN STANDARD INVESTMENTS (MALAYSIA) SDN BHD) [SSH] 271 66,491 1 Oct 2021 - 12 Oct 2021 BAUTO EMPLOYEES PROVIDENT FUND BOARD [SSH] -501 224,91 2 Oct 2021 - 12 Oct 2021 BAUTO KUMPULAN WANG PERSARAAN (DIPERBADANKAN) [SSH] -58 58,334 1 Oct 2021 - 11 Oct 2021 BAUTO ABRDN PLC (FORMERLY KNOWN AS STANDARD LIFE ABERDEEN PLC) [SSH] 821 67,320 1 Oct 2021 - 11 Oct 2021 BAUTO ABRDN PLC (FORMERLY KNOWN AS STANDARD LIFE ABERDEEN PLC) [SSH] 821 67,320 1 Oct 2021 - 11 Oct 2021 BAUTO ABRDN PLC (FORMERLY KNOWN AS STANDARD LIFE ABERDEEN PLC) [SSH] 821 67,320 1 Oct 2021 - 11 Oct 2021 BAUTO ABERDEEN ASSET MANAGEMENT PLC [SSH] 821 67,320 1 Oct 2021 - 11 Oct 2021 BAUTO ABRON PLC (FORMERLY KNOWN AS ABERDEEN STANDARD 821 66,220 1 Oct 2021 - 10 Oct 2021 BAUTO ABERDEEN STAN BHD (FORMERLY KNOWN AS ABERDEEN STANDARD 821 66,220				-		5.829	
2 Oct 2021 - 12 Oct 2021BAUTOABRDN MALAYSIA SDN BHD (FORMERLY KNOWN AS ABERDEEN STANDARD INVESTMENTS (MALAYSIA) SDN BHD) (SSH]27166,4911 Oct 2021 - 11 Oct 2021BAUTOEMPLOYEES PROVIDENT FUND BOARD [SSH]-501224,912 Oct 2021 - 12 Oct 2021BAUTOKUMPULAN WANG PERSARAAN (DIPERBADANKAN) [SSH]-5858,3341 Oct 2021 - 11 Oct 2021BAUTOABRDN PLC (FORMERLY KNOWN AS STANDARD LIFE ABERDEEN PLC) [SSH]82167,3201 Oct 2021 - 11 Oct 2021BAUTOABRDEN PLC (FORMERLY KNOWN AS STANDARD LIFE ABERDEEN PLC) [SSH]82167,3201 Oct 2021 - 11 Oct 2021BAUTOABRDEN NALAYSIA SDN BHD (FORMERLY KNOWN AS ABERDEEN STANDARD82166,2201 Oct 2021 - 11 Oct 2021BAUTOABRDEN MALAYSIA SDN BHD (FORMERLY KNOWN AS ABERDEEN STANDARD82166,2208 Oct 2021 - 08 Oct 2021BAUTOEMPLOYEES PROVIDENT FUND BOARD [SSH]450225,41							
INVESTMENTS (MALAYSIA) SDN BHD) [SSH] INVESTMENTS (MALAYSIA) SDN BHD (SSH] INVESTMENTS (MALAYS						5.829	
2 Oct 2021 - 12 Oct 2021 BAUTO KUMPULAN WANG PERSARAAN (DIPERBADANKAN) (SSH) -58 58,334 1 Oct 2021 - 11 Oct 2021 BAUTO ABRDN PLC (FORMERLY KNOWN AS STANDARD LIFE ABERDEEN PLC) (SSH) 821 67,320 1 Oct 2021 - 11 Oct 2021 BAUTO ABERDEEN ASSET MANAGEMENT PLC (SSH) 821 67,320 1 Oct 2021 - 11 Oct 2021 BAUTO ABERDE MANAGEMENT PLC (SSH) 821 66,220 1 Oct 2021 - 11 Oct 2021 BAUTO ABRDN MALAYSIA SDN BHD (FORMERLY KNOWN AS ABERDEEN STANDARD INVESTMENTS (MALAYSIA) SDN BHD) (SSH) 821 66,220 8 Oct 2021 - 08 Oct 2021 BAUTO EMPLOYEES PROVIDENT FUND BOARD (SSH) 450 25,411	000 2021 - 12 000 2021	5.010		2/1	00,491	5.725	
2 Oct 2021 - 12 Oct 2021 BAUTO KUMPULAN WANG PERSARAAN (DIPERBADANKAN) (SSH) -58 58,334 1 Oct 2021 - 11 Oct 2021 BAUTO ABRDN PLC (FORMERLY KNOWN AS STANDARD LIFE ABERDEEN PLC) (SSH) 821 67,320 1 Oct 2021 - 11 Oct 2021 BAUTO ABERDEEN ASSET MANAGEMENT PLC (SSH) 821 67,320 1 Oct 2021 - 11 Oct 2021 BAUTO ABERDE MANAGEMENT PLC (SSH) 821 66,220 1 Oct 2021 - 11 Oct 2021 BAUTO ABRDN MALAYSIA SDN BHD (FORMERLY KNOWN AS ABERDEEN STANDARD INVESTMENTS (MALAYSIA) SDN BHD) (SSH) 821 66,220 8 Oct 2021 - 08 Oct 2021 BAUTO EMPLOYEES PROVIDENT FUND BOARD (SSH) 450 25,411	Oct 2021 - 11 Oct 2021	BAUTO		-501	224,916	19.36	
1 Oct 2021 - 11 Oct 2021 BAUTO ABRDN PLC (FORMERLY KNOWN AS STANDARD LIFE ABERDEEN PLC) (SSH) B21 67,320 1 Oct 2021 - 11 Oct 2021 BAUTO ABERDEEN ASSET MANAGEMENT PLC (SSH) B21 67,320 1 Oct 2021 - 11 Oct 2021 BAUTO ABERDEN ASSET MANAGEMENT PLC (SSH) B21 66,220 1 Oct 2021 - 11 Oct 2021 BAUTO ABRON MALAYSIA SDN BHD (FORMERLY KNOWN AS ABERDEEN STANDARD INVESTMENTS (MALAYSIA) SDN BHD) (SSH) B21 66,220 8 Oct 2021 - 08 Oct 2021 BAUTO EMPLOYEES PROVIDENT FUND BOARD (SSH) 450 225,41		BAUTO		-58	58,334	5.023	
1 Oct 2021 - 11 Oct 2021 BAUTO ABERDEEN ASSET MANAGEMENT PLC [SSH] 821 67,320 1 Oct 2021 - 11 Oct 2021 BAUTO ABRDN MALAYSIA SDN BHD (FORMERLY KNOWN AS ABERDEEN STANDARD INVESTMENTS (MALAYSIA) SDN BHD) [SSH] 821 66,220 8 Oct 2021 - 08 Oct 2021 BAUTO EMPLOYEES PROVIDENT FUND BOARD [SSH] 450 25,41						5,796	
1 Oct 2021 - 11 Oct 2021 BAUTO ABRDN MALAYSIA SDN BHD (FORMERLY KNOWN AS ABERDEEN STANDARD INVESTMENTS (MALAYSIA) SDN BHD) (SSH] 821 66,220 8 Oct 2021 - 08 Oct 2021 BAUTO EMPLOYEES PROVIDENT FUND BOARD [SSH] 450 225,41						5.796	
80ct 2021 - 08 Oct 2021 BAUTO EMPLOYEES PROVIDENT FUND BOARD [SSH] 450 25.41				-			
	oct 2021 - 11 Oct 2021	DAUTU		821	66,220	5.702	
	Oct 2021 - 08 Oct 2021	BAUTO		-450	225,417	19.40	
			KUMPULAN WANG PERSARAAN (DIPERBADANKAN) [SSH]	-60	58,392	5.028	
					66,499	5.726	
						5.726	
8 Oct 2021 - 08 Oct 2021 BAUTO ABRDN MALAYSIA SDN BHD (FORMERLY KNOWN AS ABERDEEN STANDARD 1,999 65,399 INVESTMENTS (MALAYSIA) SDN BHD) [SSH] 1,999 65,399	Oct 2021 - 08 Oct 2021	SAUTO		1,999	65,399	5.631	
	Oct 2021 - 07 Oct 2021	BAUTO		-170	225,867	19.44	
					58,768	5.06	

			Bought / (Sold)	No. of Sha	res After	
Notice Period is 10 Cl Effective Change Date 07 Oct 2021 - 07 Oct 2021 - 07 Oct 2021 - 07 Oct 2021 - 07 Oct 2021 - 07 Oct 2021 - 10 Oct 2021 - 10 Oct 2021 - 11 Oct 2021 - 10 Oct 2021 - 08 Oct 2021 - 08 Oct 2021 - 08 Oct 2021 - 08 Oct 2021 - 11 Oct 2021 - 11 Oct 2021 - 11 Oct 2021 - 11 Oct 2021 - 13 Oct 2021 - 13 Oct 2021 - 13 Oct 2021 - 13 Oct 2021 - 13 Oct 2021 - 14 Oct 2021 - 13 Oct 2021 - 14 Oct 2021 - 13 Oct 2021 - 14 Oct 2021 - 13 Oct 2021 - 12 Oct 2021 - 13 Oct 2021 - 13 Oct 2021 - 14 Oct 2021 - 13 Oct 2021 - 15 Oct 2021 - 13 Oct 2021 - 16 Oct 2021 - 10 Oct 2021 - 17 Oct 2021 - 10 Oct 2021 - 18 Oct 2021 - 10 Oct 2021 - 19 Oct 2021 - 10 Oct 2021 - 10 Oct 2021 - 10 Oct 2021 - 11 Oct 2021 - 10 Oct 2021 - 12 Oct 2021 - 08 Oct 2021 - 13 Oct 2021 - 08 Oct 2021 - 13 Oct 2021 - 08 Oct 2021 - 14 Oct 2021 - 10 Oct 2021 -	Stock Name	Buyer/ Seller Name [Classification]	['000]	Trade ['000]		
07 Oct 2021 - 07 Oct 2021	BAUTO	ABERDEEN ASSET MANAGEMENT PLC [SSH]	Total 93	Total 64,501	% Held	
	BAUTO	ABRDN PLC (FORMERLY KNOWN AS STANDARD LIFE ABERDEEN PLC) [SSH]	93	64,501	5.554	
	BAUTO	ABRDN MALAYSIA SDN BHD (FORMERLY KNOWN AS ABERDEEN STANDARD	93	63,400	5.459	
C 0 + 2021 0C 0 + 2021	DAUTO	INVESTMENTS (MALAYSIA) SDN BHD) [SSH]	160	226.027	10.462	
	BAUTO BIMB	EMPLOYEES PROVIDENT FUND BOARD [SSH] EMPLOYEES PROVIDENT FUND BOARD [SSH]	-169	226,037 270,634	19.462	
	BIMB	EMPLOYEES PROVIDENT FUND BOARD [SSH]	-244	270,634	13.037	
	BIMB	EMPLOYEES PROVIDENT FUND BOARD [SSH]	272,293	272,293	13.117	
08 Oct 2021 - 08 Oct 2021	BIMB	EMPLOYEES PROVIDENT FUND BOARD [SSH]	-415	271,878	13.097	
07 Oct 2021 - 07 Oct 2021	BIMB	LEMBAGA TABUNG HAJI [SSH]	997,114	997,114	48.033	
08 Oct 2021 - 08 Oct 2021	BIMB	AMANAHRAYA TRUSTEES BERHAD-AMANAH SAHAM BUMIPUTERA [SSH]	142,986	142,986	6.888	
11 Oct 2021 - 11 Oct 2021	BINACOM	DYNAMIC PARADIGM SDN BHD [SSH]	25,714	25,714	7.947	
	BINACOM	ENCIK MOHD SOLEHUDDIN BIN YAHYA [SSH]	25,714	25,714	7.947	
	BINACOM	ENCIK NIK ABDUL HAKIM BIN ABD RAZAK [SSH]	25,714	25,714	7.947	
	BJCORP	TAN SRI DATO' SERI VINCENT TAN CHEE YIOUN [DIR/CEO]	-1,446	2,541,167	49.423	
	BJCORP BJCORP-LD	TAN SRI DATO' SERI VINCENT TAN CHEE YIOUN [SSH] TAN SRI DATO' SERI VINCENT TAN CHEE YIOUN [DIR/CEO]	-1,446 8,330	2,526,218	49.133	
	BJFOOD	TAN SRI DATO' SERI VINCENT TAN CHEE HOON [DINCEO]	600	224,703	62.718	
	BORNOIL	DATUK JOSEPH LEE YOK MIN @ AMBROSE [DIR/CEO]	200	158,989	2.197	
	BORNOIL	DATUK JOSEPH LEE YOK MIN @ AMBROSE [DIR/CEO]	100	158,789	2.194	
	BORNOIL	DATUK JOSEPH LEE YOK MIN @ AMBROSE [DIR/CEO]	100	158,689	2.193	
	BORNOIL	DATUK JOSEPH LEE YOK MIN @ AMBROSE [DIR/CEO]	1,100	158,589	2.192	
11 Oct 2021 - 11 Oct 2021	BORNOIL	DATUK JOSEPH LEE YOK MIN @ AMBROSE [DIR/CEO]	2,000	157,489	2.176	
12 Oct 2021 - 12 Oct 2021	BSLCORP	CITA REALITI SDN. BHD. [SSH]	110	6,028	6.237	
11 Oct 2021 - 11 Oct 2021	BSLCORP	CITA REALITI SDN. BHD. [SSH]	73	5,917	6.123	
08 Oct 2021 - 08 Oct 2021	BSLCORP	CITA REALITI SDN. BHD. [SSH]	80	5,844	6.047	
13 Oct 2021 - 13 Oct 2021	BSTEAD	KUMPULAN WANG PERSARAAN (DIPERBADANKAN) [SSH]	-667	136,159	6.717	
12 Oct 2021 - 12 Oct 2021	BSTEAD	KUMPULAN WANG PERSARAAN (DIPERBADANKAN) [SSH]	-521	136,826	6.75	
1 Oct 2021 - 11 Oct 2021	BSTEAD	KUMPULAN WANG PERSARAAN (DIPERBADANKAN) [SSH]	-2,000	137,346	6.776	
4 Oct 2021 - 14 Oct 2021	BTECH	PANG WEE SEE [DIR/CEO]	650	117,314	48.204	
	BTECH	MR PANG WEE SEE [SSH]	650	117,314	48.204	
	BTECH	YEE OII PAH @ YEE OOI WAH [DIR/CEO]	650	116,977	46.42	
	BURSA	EMPLOYEES PROVIDENT FUND BOARD [SSH]	7	64,401	7.958	
	BURSA	EMPLOYEES PROVIDENT FUND BOARD [SSH]	0.1	64,394	7.957	
	CIMB	EMPLOYEES PROVIDENT FUND BOARD [SSH]	-4,190	1,520,530	15.18	
	CIMB	KUMPULAN WANG PERSARAAN (DIPERBADANKAN) [SSH] EMPLOYEES PROVIDENT FUND BOARD [SSH]	-1,125	682,270 1,524,720	6.81 15.23	
	СІМВ	KUMPULAN WANG PERSARAAN (DIPERBADANKAN) [SSH]	-1,000	683,895	6.83	
	CIMB	EMPLOYEES PROVIDENT FUND BOARD [SSH]	-2,500	1,533,020	15.31	
	CIMB	KUMPULAN WANG PERSARAAN (DIPERBADANKAN) [SSH]	-1,000	684,895	6.84	
	CIMB	EMPLOYEES PROVIDENT FUND BOARD [SSH]	-2,486	1,535,520	15.33	
06 Oct 2021 - 06 Oct 2021	CIMB	EMPLOYEES PROVIDENT FUND BOARD [SSH]	-2,790	1,538,006	15.36	
05 Oct 2021 - 05 Oct 2021	СІМВ	EMPLOYEES PROVIDENT FUND BOARD [SSH]	188	1,540,796	15.39	
08 Oct 2021 - 08 Oct 2021	CMSB	LEMBAGA TABUNG HAJI [SSH]	-50	82,365	7.666	
08 Oct 2021 - 08 Oct 2021	COCOLND	LAU KEE VON [SSH]	92,252	184,504	41.078	
08 Oct 2021 - 08 Oct 2021	COCOLND	LAU KEE VON [DIR/CEO]	92,252	184,504	41.078	
08 Oct 2021 - 08 Oct 2021	COCOLND	MR LIEW YOON KEE [SSH]	91,572	183,145	40.776	
08 Oct 2021 - 08 Oct 2021	COCOLND	MR LAU KWAI CHOON [SSH]	91,501	183,003	40.744	
08 Oct 2021 - 08 Oct 2021	COCOLND	MR LEW FOO CHAY @ LAU FOO CHAY [SSH]	91,475	182,949	40.732	
	COCOLND	MR LIEW FOOK MENG [SSH]	91,475	182,949	40.732	
	COCOLND	MR LIEW FOOK MENG [DIR/CEO]	91,475	182,949	40.732	
	COCOLND	MR LAU PAK LAM [SSH]	91,475	182,949	40.732	
08 Oct 2021 - 08 Oct 2021	COCOLND	LAU PAK LAM [DIR/CEO]	91,475	182,949	40.732	
08 Oct 2021 - 08 Oct 2021	COCOLND	LEVERAGE SUCCESS SDN. BHD. [SSH]	91,437	182,873	40.715	
08 Oct 2021 - 08 Oct 2021	COCOLND	TAN SRI DATO' SRI KOH KIN LIP [DIR/CEO]	6,652	13,303	2.962	
08 Oct 2021 - 08 Oct 2021 08 Oct 2021 - 08 Oct 2021		DATO AZMAN BIN MAHMOOD [DIR/CEO] MR LAU KIM CHEW [DIR/CEO]	524	1,049 728	0.234	
08 Oct 2021 - 08 Oct 2021	COCOLND	MR LAU KIM CHEW [DIR/CEO] MR TAI CHUN WAH [DIR/CEO]	364 61	123	0.162	
08 Oct 2021 - 08 Oct 2021	COCOLND	MAXTOP MANAGEMENT CORP. [SSH]	62,211	124,423	27.702	
08 Oct 2021 - 08 Oct 2021	COCOLND	INTERBEV INVESTMENT LIMITED [SSH]	62,211	124,423	27.702	
08 Oct 2021 - 08 Oct 2021	COCOLND	INTERNATIONAL BEVERAGE HOLDINGS LIMITED [SSH]	62,211	124,423	27.702	
08 Oct 2021 - 08 Oct 2021	COCOLND	KHUNYING WANNA SIRIVADHANABHAKDI [SSH]	62,211	124,423	27.702	
08 Oct 2021 - 08 Oct 2021	COCOLND	MM GROUP LIMITED [SSH]	62,211	124,423	27.702	
08 Oct 2021 - 08 Oct 2021	COCOLND	FRASER & NEAVE LIMITED [SSH]	62,211	124,423	27.702	
08 Oct 2021 - 08 Oct 2021	COCOLND	THAI BEVERAGE PUBLIC COMPANY LIMITED [SSH]	62,211	124,423	27.702	
08 Oct 2021 - 08 Oct 2021	COCOLND	FRASER & NEAVE HOLDINGS BERHAD [SSH]	62,211	124,423	27.702	
08 Oct 2021 - 08 Oct 2021	COCOLND	TTC ASSETS LIMIITED [SSH]	62,211	124,423	27.702	
08 Oct 2021 - 08 Oct 2021	COCOLND	CHAROEN SIRIVADHANABHAKDI [SSH]	62,211	124,423	27.702	
08 Oct 2021 - 08 Oct 2021	COCOLND	SIRIWANA COMPANY LIMITED [SSH]	62,211	124,423	27.702	
08 Oct 2021 - 08 Oct 2021	COCOLND	SHINY TREASURE HOLDINGS LIMITED [SSH]	62,211	124,423	27.702	
12 Oct 2021 - 12 Oct 2021	COMFORT	DATO' LAU ENG GUANG [DIR/CEO]	-410	19,452	11.171	

08 Oct 2021 - 08 Oct 2021	BAUTO	KUMPULAN WANG PERSARAAN (DIPERBADANKAN) [SSH]	709	58,768	5.06
08 Oct 2021 - 08 Oct 2021	BAUTO	KUMPULAN WANG PERSARAAN (DIPERBADANKAN) [SSH]	-316	58,453	5.033

07 Oct 2021 - 11 Oct 2021	CWG	MR OOI CHIN SOON [SSH]	125	29,100	23.133
07 Oct 2021 - 11 Oct 2021	CWG	MR OOI CHIN SOON [DIR/CEO]	125	29,100	23.133

Disclaimer: The Information in Insider Activity is extracted from www.shareinvestor.com/fundamental/insider trades. The information on this page is provided as a service to readers. It does not constitute financial advice and/or any investment recommendations. We assume no liability for damages resulting from or arising out of the use of such information. Whilst every effort is made to ensure accuracy, the information presented is not the official record of shareholder filings. Readers are advised to read the original filings on the Bursa Malaysia website at www.bursamalaysia.com



fective Change Date	Stock Name	Buyer/ Seller Name [Classification]	Bought / (Sold) ['000]		ares After e ['000]	Effective Change Date	Stock Name	Buyer/ Seller Name [Classification]	Bought / (Sold) ['000]	No. of Sh Trade	
			Total	Total	% Held				Total	Total	9
Oct 2021 - 06 Oct 2021 Oct 2021 - 13 Oct 2021	CYPARK	EMPLOYEES PROVIDENT FUND BOARD [SSH] SCIENTEX HOLDINGS SDN BERHAD [SSH]	484	34,933 219,366	6.301 67.008	06 Oct 2021 - 06 Oct 2021 11 Oct 2021 - 11 Oct 2021	IHH	EMPLOYEES PROVIDENT FUND BOARD [SSH] EMPLOYEES PROVIDENT FUND BOARD [SSH]	-364 300	763,435 599,538	8
Oct 2021 - 13 Oct 2021	DAIBOCI	MR LIM PENG CHEONG [SSH]	484	219,366	67.008	13 Oct 2021 - 13 Oct 2021	IJM	KUMPULAN WANG PERSARAAN (DIPERBADANKAN) [SSH]	-159	294,229	8
Oct 2021 - 13 Oct 2021	DAIBOCI	SCIENTEX BERHAD [SSH]	484	219,366	67.008	11 Oct 2021 - 13 Oct 2021	IJMPLNT	ARUSHA ENTERPRISE SDN BHD [SSH]	44,293	772,356	
Oct 2021 - 13 Oct 2021	DAIBOCI	MR LIM PENG JIN [SSH]	484	219,366	67.008	11 Oct 2021 - 13 Oct 2021	IJMPLNT	WAN HIN INVESTMENTS SDN. BERHAD [SSH]	44,293	772,356	+
Oct 2021 - 08 Oct 2021 Oct 2021 - 08 Oct 2021	DAIBOCI	MR LIM PENG JIN [SSH] SCIENTEX BERHAD [SSH]	11	218,882	66.86 66.86	11 Oct 2021 - 13 Oct 2021 11 Oct 2021 - 13 Oct 2021	IJMPLNT	GRATEFUL BLESSINGS INC. [SSH] DATO' LEE HAU HIAN [SSH]	44,293	772,356	4
Oct 2021 - 08 Oct 2021	DAIBOCI	MR LIM PENG CHEONG [SSH]	11	218,882	66.86	11 Oct 2021 - 13 Oct 2021	IJMPLNT	BATU KAWAN BERHAD [SSH]	44,293	772,356	۲
Oct 2021 - 08 Oct 2021	DAIBOCI	SCIENTEX HOLDINGS SDN BERHAD [SSH]	11	218,882	66.86	11 Oct 2021 - 13 Oct 2021	IJMPLNT	CUBIC CRYSTAL CORPORATION [SSH]	44,293	772,356	
Oct 2021 - 13 Oct 2021	DATAPRP	TAN SRI MUHAMMAD IKMAL OPAT BIN ABDULLAH [SSH]	-12,600	248,355	37.06	11 Oct 2021 - 13 Oct 2021	IJMPLNT	HIGH QUEST ANSTALT [SSH]	44,293	772,356	
Oct 2021 - 13 Oct 2021	DATAPRP	WIDAD BUSINESS GROUP SDN BHD [SSH]	-12,600	248,055	37.02	11 Oct 2021 - 13 Oct 2021	IJMPLNT	DI-YI SDN BHD [SSH]	44,293	772,356	
Oct 2021 - 13 Oct 2021 Oct 2021 - 14 Oct 2021	DATAPRP	WARDAH COMMUNICATION SDN BHD [SSH] KUMPULAN WANG PERSARAAN (DIPERBADANKAN) [SSH]	-12,600	248,055 526,813	37.02 9.34	11 Oct 2021 - 13 Oct 2021 11 Oct 2021 - 13 Oct 2021	IJMPLNT	HIGH QUEST HOLDINGS SDN BHD [SSH] KUALA LUMPUR KEPONG BERHAD [SSH]	44,293	772,356	_
Oct 2021 - 12 Oct 2021	DIALOG	EMPLOYEES PROVIDENT FUND BOARD [SSH]	340	670,969	11.89	11 Oct 2021 - 13 Oct 2021	IJMPLNT	GRATEFUL BLESSINGS FOUNDATION [SSH]	44,293	772,356	-
Oct 2021 - 13 Oct 2021	DIALOG	KUMPULAN WANG PERSARAAN (DIPERBADANKAN) [SSH]	215	526,633	9.34	11 Oct 2021 - 13 Oct 2021	IJMPLNT	TAN SRI DATO' SERI LEE OI HIAN [SSH]	44,293	772,356	
Oct 2021 - 11 Oct 2021	DIALOG	EMPLOYEES PROVIDENT FUND BOARD [SSH]	-766	670,629	11.89	11 Oct 2021 - 13 Oct 2021	IJMPLNT	TAN SRI DATO' SERI LEE OI HIAN [DIR/CEO]	44,293	772,356	
Oct 2021 - 12 Oct 2021 Oct 2021 - 08 Oct 2021	DIALOG	KUMPULAN WANG PERSARAAN (DIPERBADANKAN) [SSH]	900	526,418 671,394	9.33	07 Oct 2021 - 07 Oct 2021	IJMPLNT	EMPLOYEES PROVIDENT FUND BOARD [SSH]	109,669		
Oct 2021 - 07 Oct 2021	DIALOG	EMPLOYEES PROVIDENT FUND BOARD [SSH] EMPLOYEES PROVIDENT FUND BOARD [SSH]	732	672,175	11.9	08 Oct 2021 - 08 Oct 2021 08 Oct 2021 - 08 Oct 2021	IJMPLNT	TAN SRI DATO' SERI LEE OI HIAN [DIR/CEO] HIGH QUEST HOLDINGS SDN BHD [SSH]	132,509	728,063 728,063	-
Oct 2021 - 08 Oct 2021	DIALOG	KUMPULAN WANG PERSARAAN (DIPERBADANKAN) [SSH]	-175	525,518	9.32	08 Oct 2021 - 08 Oct 2021	IJMPLNT	GRATEFUL BLESSINGS FOUNDATION [SSH]	132,509	728,063	-
Oct 2021 - 06 Oct 2021	DIALOG	EMPLOYEES PROVIDENT FUND BOARD [SSH]	2,328	671,442	11.9	08 Oct 2021 - 08 Oct 2021	IJMPLNT	TAN SRI DATO' SERI LEE OI HIAN [SSH]	132,509	728,063	
Oct 2021 - 12 Oct 2021	DIGI	EMPLOYEES PROVIDENT FUND BOARD [SSH]	430	1,178,976	15.164	08 Oct 2021 - 08 Oct 2021	IJMPLNT	HIGH QUEST ANSTALT [SSH]	132,509	728,063	
Oct 2021 - 07 Oct 2021 Oct 2021 - 07 Oct 2021	DOLMITE	MR BALDESH SINGH A/L DALBARA SINGH [SSH] EUROWAY CONSTRUCTION SDN BHD [SSH]	-771	58,068	9.829	08 Oct 2021 - 08 Oct 2021	IJMPLNT	GRATEFUL BLESSINGS INC. [SSH]	132,509	728,063	
Oct 2021 - 07 Oct 2021 Oct 2021 - 08 Oct 2021	DOLIMITE	EMPLOYEES PROVIDENT FUND BOARD [SSH]	-60	83,163	8.831	08 Oct 2021 - 08 Oct 2021 08 Oct 2021 - 08 Oct 2021	IJMPLNT	WAN HIN INVESTMENTS SDN. BERHAD [SSH]	132,509	728,063 728,063	-
Oct 2021 - 07 Oct 2021	DPHARMA	EMPLOYEES PROVIDENT FUND BOARD [SSH]	-240	83,223	8.837	08 Oct 2021 - 08 Oct 2021 08 Oct 2021 - 08 Oct 2021	IJMPLNT	ARUSHA ENTERPRISE SDN BHD [SSH] BATU KAWAN BERHAD [SSH]	132,509	728,063	F
Oct 2021 - 13 Oct 2021	DPS	EUGENE SOW CHUAN SHENG [SSH]	229,542	229,542	32.544	08 Oct 2021 - 08 Oct 2021	IJMPLNT	KUALA LUMPUR KEPONG BERHAD [SSH]	132,509	728,063	
Oct 2021 - 13 Oct 2021	DPS	EDMUND SOW YONG MING [SSH]	229,542	229,542	32.544	08 Oct 2021 - 08 Oct 2021	IJMPLNT	DI-YI SDN BHD [SSH]	132,509	728,063	
Oct 2021 - 08 Oct 2021		EMPLOYEES PROVIDENT FUND BOARD [SSH]	300	194,054 247.076	10.038	08 Oct 2021 - 08 Oct 2021	IJMPLNT	DATO' LEE HAU HIAN (SSH)	132,509	728,063	
Oct 2021 - 11 Oct 2021 Oct 2021 - 07 Oct 2021	DSONIC	URUSHARTA JAMAAH SDN. BHD. [SSH] URUSHARTA JAMAAH SDN. BHD. [SSH]	-378	247,076	8.6	08 Oct 2021 - 08 Oct 2021 05 Oct 2021 - 05 Oct 2021	IJMPLNT	CUBIC CRYSTAL CORPORATION [SSH] MR VELAYUTHAN A/L TAN KIM SONG [DIR/CEO]	-2,307	728,063	
Oct 2021 - 07 Oct 2021	DSONIC	MR CHEW BEN BEN [SSH]	-10,000	438,653	15.293	14 Oct 2021 - 14 Oct 2021	INARI	KUMPULAN WANG PERSARAAN (DIPERBADANKAN) [SSH]	-2,307	333,698	F
Oct 2021 - 15 Oct 2021	E&O	MR TEE ENG SENG [DIR/CEO]	712,586	712,586	49.78	12 Oct 2021 - 12 Oct 2021	INARI	EMPLOYEES PROVIDENT FUND BOARD [SSH]	1,222	270,092	
Oct 2021 - 13 Oct 2021	ECM	DATUK KAMARUDIN BIN MD ALI [DIR/CEO]	50	100	0.021	13 Oct 2021 - 13 Oct 2021	INARI	KUMPULAN WANG PERSARAAN (DIPERBADANKAN) [SSH]	226	333,750	
Oct 2021 - 12 Oct 2021	ECOFIRS	MR TAN YOU TIONG [SSH]	-1,000	221,771	20.09	11 Oct 2021 - 11 Oct 2021	INARI	EMPLOYEES PROVIDENT FUND BOARD [SSH]	-193	268,870	
Oct 2021 - 12 Oct 2021 Oct 2021 - 08 Oct 2021	ECOFIRS	MADAM YEOH SIOK CHOO [SSH] MR TAN YOU TIONG [SSH]	-1,000	222,771	20.181	12 Oct 2021 - 12 Oct 2021 08 Oct 2021 - 08 Oct 2021	INARI	KUMPULAN WANG PERSARAAN (DIPERBADANKAN) [SSH] EMPLOYEES PROVIDENT FUND BOARD [SSH]	-300 315	333,524 269,063	
Oct 2021 - 08 Oct 2021	ECOFIRS	MADAM YEOH SIOK CHOO [SSH]	-600	112,771	10.216	11 Oct 2021 - 11 Oct 2021	INARI	KUMPULAN WANG PERSARAAN (DIPERBADANKAN) [SSH]	-1,032	333,824	-
Oct 2021 - 14 Oct 2021	ECOWLD	DATO' LEONG KOK WAH [SSH]	-1,100	1,200,494	40.773	07 Oct 2021 - 07 Oct 2021	INARI	EMPLOYEES PROVIDENT FUND BOARD [SSH]	-621	268,748	-
Oct 2021 - 14 Oct 2021	ECOWLD	DATO' LEONG KOK WAH [DIR/CEO]	-1,100	1,200,494	40.773	08 Oct 2021 - 08 Oct 2021	INARI	KUMPULAN WANG PERSARAAN (DIPERBADANKAN) [SSH]	-100	334,856	
Oct 2021 - 14 Oct 2021	ECOWLD	TAN SRI ABDUL RASHID BIN ABDUL MANAF [DIR/CEO]	-1,100	230,575	7.831	08 Oct 2021 - 08 Oct 2021	INARI	MR HO PHON GUAN [DIR/CEO]	432	34,272	
Oct 2021 - 14 Oct 2021 Oct 2021 - 14 Oct 2021	ECOWLD	ECO WORLD DEVELOPMENT HOLDINGS SDN. BHD. [SSH] TAN SRI ABDUL RASHID BIN ABDUL MANAF [SSH]	-1,100	230,575	7.831	06 Oct 2021 - 06 Oct 2021	INARI	EMPLOYEES PROVIDENT FUND BOARD [SSH]	-798	269,369	_
Oct 2021 - 14 Oct 2021	ECOWLD-WA	DATO' LEONG KOK WAH [DIR/CEO]	-958	345,789	65.815	12 Oct 2021 - 12 Oct 2021 11 Oct 2021 - 11 Oct 2021	IOICORP	EMPLOYEES PROVIDENT FUND BOARD [SSH] EMPLOYEES PROVIDENT FUND BOARD [SSH]	-865	819,274 819,913	-
Oct 2021 - 14 Oct 2021	ECOWLD-WA	TAN SRI ABDUL RASHID BIN ABDUL MANAF [DIR/CEO]	-958	184,420	35.101	08 Oct 2021 - 08 Oct 2021	IOICORP	EMPLOYEES PROVIDENT FUND BOARD [SSH]	-1,518	820,778	-
Oct 2021 - 13 Oct 2021	EITA	MR CHONG YOKE PENG [DIR/CEO]	-100	2,933	3.384	07 Oct 2021 - 07 Oct 2021	IOICORP	EMPLOYEES PROVIDENT FUND BOARD [SSH]	-260	822,296	
Oct 2021 - 12 Oct 2021	ELKDESA	MR TEOH HOCK HOCK CHAI [DIR/CEO]		124,230	41.746	06 Oct 2021 - 06 Oct 2021	IOICORP	EMPLOYEES PROVIDENT FUND BOARD [SSH]	57	822,556	
Oct 2021 - 12 Oct 2021 Oct 2021 - 12 Oct 2021	ELKDESA	MR TEOH HOCK CHAI @ TEW HOCK CHAI [SSH] MR TEOH SENG HUI [DIR/CEO]		124,230 3,000	41.746	06 Oct 2021 - 06 Oct 2021 12 Oct 2021 - 12 Oct 2021	IOIPG IPMUDA	EMPLOYEES PROVIDENT FUND BOARD [SSH] MR NUM A/L DIN NIAM [SSH]	-260	448,621 7,170	_
Oct 2021 - 12 Oct 2021	EMETALL	DATO' GOH CHENG HUAT [SSH]	21	116,627	57.251	12 Oct 2021 - 12 Oct 2021	IPMUDA	DUTARIANG SDN BHD [SSH]	-346	7,170	-
Oct 2021 - 12 Oct 2021	EMETALL	DATO' GOH CHENG HUAT [DIR/CEO]	21	116,627	57.251	12 Oct 2021 - 12 Oct 2021	ITRONIC	BLUEMOUNT INVESTMENT FUND SPC [SSH]	-12,714	62,286	-
Oct 2021 - 12 Oct 2021	EMETALL	DATIN TAN PAK SAY [SSH]	21	116,627	57.252	12 Oct 2021 - 12 Oct 2021	JFTECH	DATO' FOONG WEI KUONG [SSH]		419,862	
Oct 2021 - 08 Oct 2021	EMETALL	DATO' GOH CHENG HUAT [SSH]	222	116,606	57.241	12 Oct 2021 - 12 Oct 2021	JFTECH	DATO' FOONG WEI KUONG [DIR/CEO]	4	419,862	
Oct 2021 - 08 Oct 2021 Oct 2021 - 08 Oct 2021	EMETALL	DATIN TAN PAK SAY [SSH] DATO' GOH CHENG HUAT [DIR/CEO]	222	116,606	57.241 57.241	11 Oct 2021 - 11 Oct 2021	KERJAYA	DATIN TOH SIEW CHUON [SSH]	1,615	888,988	_
Oct 2021 - 12 Oct 2021	ENRA	MR CHUA MING HUAT [SSH]	500	12,402	9.192	11 Oct 2021 - 11 Oct 2021 11 Oct 2021 - 11 Oct 2021	KERJAYA	DATIN TOH SIEW CHUON [DIR/CEO] DATUK TEE ENG HO [SSH]	1,615	888,988 888,988	-
Oct 2021 - 12 Oct 2021	F&N	EMPLOYEES PROVIDENT FUND BOARD [SSH]	-60	46,641	12.716	11 Oct 2021 - 11 Oct 2021	KERJAYA	DATUK TEE ENG HO [DIR/CEO]	1,615	882,999	-
Oct 2021 - 11 Oct 2021	F&N	EMPLOYEES PROVIDENT FUND BOARD [SSH]	-1	46,701	12.733	11 Oct 2021 - 11 Oct 2021	KERJAYA	TEE ENG SENG [SSH]	1,615	882,999	
Oct 2021 - 06 Oct 2021	F&N	EMPLOYEES PROVIDENT FUND BOARD [SSH]	-74	46,699	12.732	11 Oct 2021 - 11 Oct 2021	KERJAYA	MR TEE ENG SENG [DIR/CEO]	1,615	882,999	
Oct 2021 - 13 Oct 2021 Oct 2021 - 14 Oct 2021	FAJAR	TAN SRI DATUK TA KIN YAN [SSH] MR LEOW ING SENG [DIR/CEO]	1,010	42,110 260	0.104	11 Oct 2021 - 11 Oct 2021	KERJAYA	AMAZING PARADE SDN. BHD. [SSH]	1,615	255,613	_
Oct 2021 - 14 Oct 2021	GAMUDA	KUMPULAN WANG PERSARAAN (DIPERBADANKAN) [KWAP] [SSH]	26	206,362	8.21	11 Oct 2021 - 11 Oct 2021 11 Oct 2021 - 11 Oct 2021	KERJAYA	TEE ENG TIONG [DIR/CEO] DATO' ROSMAN BIN ABDULLAH [DIR/CEO]	-1,615	16,161 125	-
Oct 2021 - 13 Oct 2021	GAMUDA	KUMPULAN WANG PERSARAAN (DIPERBADANKAN) [KWAP] [SSH]	205	206,336	8.21	11 Oct 2021 - 11 Oct 2021	KKB	DATO ROSMAN BIN ABDOLLAR [DIRCEO] DATO SRI KHO KAK BENG [DIRCEO]	43	116,360	-
Oct 2021 - 11 Oct 2021	GAMUDA	KUMPULAN WANG PERSARAAN (DIPERBADANKAN) [KWAP] [SSH]	165	206,131	8.2	11 Oct 2021 - 13 Oct 2021	ККВ	DATO SRI KHO KAK BENG [SSH]	43	115,872	-
Oct 2021 - 13 Oct 2021	GENP	KUMPULAN WANG PERSARAAN (DIPERBADANKAN) [SSH]	-100	65,089	7.255	06 Oct 2021 - 08 Oct 2021	ККВ	DATO SRI KHO KAK BENG [DIR/CEO]	80	116,317	
Oct 2021 - 08 Oct 2021	GENP		-43	124,860	13.917	06 Oct 2021 - 08 Oct 2021	ККВ	DATO SRI KHO KAK BENG [SSH]	80	115,829	
Oct 2021 - 11 Oct 2021 Oct 2021 - 07 Oct 2021	GENP	KUMPULAN WANG PERSARAAN (DIPERBADANKAN) [SSH] EMPLOYEES PROVIDENT FUND BOARD [SSH]	-216	65,189 124,903	7.266	12 Oct 2021 - 12 Oct 2021	KLK	EMPLOYEES PROVIDENT FUND BOARD [SSH]	-453	160,406	
Oct 2021 - 07 Oct 2021 Oct 2021 - 08 Oct 2021	GENP	KUMPULAN WANG PERSARAAN (DIPERBADANKAN) [SSH]	-66	65,405	7.29	11 Oct 2021 - 11 Oct 2021 08 Oct 2021 - 08 Oct 2021	KLK KLK	EMPLOYEES PROVIDENT FUND BOARD [SSH] EMPLOYEES PROVIDENT FUND BOARD [SSH]	-631 -89	160,859 161,490	F
Oct 2021 - 06 Oct 2021	GENP	EMPLOYEES PROVIDENT FUND BOARD [SSH]	11	125,038	13.937	08 Oct 2021 - 08 Oct 2021	KLK	TAN SRI DATO' SERI LEE OI HIAN [SSH]	1	511,919	
Oct 2021 - 11 Oct 2021	GESHEN	MR CHAN CHOONG KONG [SSH]		74,826	68.012	08 Oct 2021 - 08 Oct 2021	KLK	TAN SRI DATO' SERI LEE OI HIAN [DIR/CEO]	1	511,919	
Oct 2021 - 11 Oct 2021	GESHEN		400	74,826	68.012	08 Oct 2021 - 08 Oct 2021	KLK	DATO' LEE HAU HIAN [DIR/CEO]	1	511,838	
Oct 2021 - 12 Oct 2021 Oct 2021 - 12 Oct 2021	GPHAROS GPHAROS	ENCIK MOHD BADARUDDIN BIN ISMAIL [DIR/CEO] ENCIK MUHAMMAD RAMIZU BIN MUSTAFFA [DIR/CEO]	100	100	0.071	08 Oct 2021 - 08 Oct 2021 08 Oct 2021 - 08 Oct 2021	KLK KLK	DATO' LEE HAU HIAN [SSH] DI-YI SDN BHD [SSH]	1	511,838 511,753	F
Oct 2021 - 12 Oct 2021 Oct 2021 - 13 Oct 2021	GTRONIC	LEMBAGA TABUNG HAJI [SSH]	-43	36,193		08 Oct 2021 - 08 Oct 2021 08 Oct 2021 - 08 Oct 2021	KLK	CUBIC CRYSTAL CORPORATION [SSH]	1	511,753	F
Oct 2021 - 12 Oct 2021	HARTA	EMPLOYEES PROVIDENT FUND BOARD [SSH]	-512	277,905	8.108	08 Oct 2021 - 08 Oct 2021	KLK	HIGH QUEST HOLDINGS SDN BHD [SSH]	1	511,753	ſ
Oct 2021 - 11 Oct 2021	HARTA	EMPLOYEES PROVIDENT FUND BOARD [SSH]	-1,196	278,417	8.123	08 Oct 2021 - 08 Oct 2021	KLK	GRATEFUL BLESSINGS FOUNDATION [SSH]	1	511,753	
Oct 2021 - 08 Oct 2021	HARTA	EMPLOYEES PROVIDENT FUND BOARD [SSH]	-792	279,614	8.158	08 Oct 2021 - 08 Oct 2021	KLK	GRATEFUL BLESSINGS INC. [SSH]	1	511,753	
Oct 2021 - 06 Oct 2021 Oct 2021 - 08 Oct 2021	HARTA	EMPLOYEES PROVIDENT FUND BOARD [SSH] MR SUNDRA MOORTHI A/L V.M. KRISHNASAMY [DIR/CEO]	-82	280,406 6,500	8.181	08 Oct 2021 - 08 Oct 2021 08 Oct 2021 - 08 Oct 2021	KLK KLK	HIGH QUEST ANSTALT [SSH] WAN HIN INVESTMENTS SDN BERHAD [SSH]	1	511,753 511,731	
Oct 2021 - 14 Oct 2021	HHGROUP	MR LIM ENG YAT [SSH]	-323	9,543	6.835	08 Oct 2021 - 08 Oct 2021 08 Oct 2021 - 08 Oct 2021	KLK	ARUSHA ENTERPRISE SDN. BHD. [SSH]	1	511,275	F
Oct 2021 - 14 Oct 2021	HHGROUP	POLARGAS SDN. BHD. [SSH]	-323	9,543	6.835	08 Oct 2021 - 08 Oct 2021	KLK	BATU KAWAN BERHAD [SSH]	1	511,275	
Oct 2021 - 12 Oct 2021	HLBANK	EMPLOYEES PROVIDENT FUND BOARD [SSH]	-94	197,704	9.475	07 Oct 2021 - 07 Oct 2021	KLK	EMPLOYEES PROVIDENT FUND BOARD [SSH]	-416	161,579	
Oct 2021 - 11 Oct 2021		EMPLOYEES PROVIDENT FUND BOARD [SSH]	-36	197,798	9.479	06 Oct 2021 - 06 Oct 2021	KLK	EMPLOYEES PROVIDENT FUND BOARD [SSH]	-906	161,995	
Oct 2021 - 08 Oct 2021 Oct 2021 - 07 Oct 2021	HLBANK	EMPLOYEES PROVIDENT FUND BOARD [SSH] EMPLOYEES PROVIDENT FUND BOARD [SSH]	-180	197,834	9.481	07 Oct 2021 - 07 Oct 2021 06 Oct 2021 - 08 Oct 2021	KOMARK KOSSAN	KEY ALLIANCE GROUP BERHAD [SSH] EMPLOYEES PROVIDENT FUND BOARD [SSH]	2,000	70,654 217,676	
Oct 2021 - 06 Oct 2021	HLBANK	EMPLOYEES PROVIDENT FUND BOARD [SSH]	-205	213,282	10.221	12 Oct 2021 - 12 Oct 2021	KOSSAN	EMPLOYEES PROVIDENT FUND BOARD [SSH] EMPLOYEES PROVIDENT FUND BOARD [SSH]	-1,467	548,837	F
Oct 2021 - 12 Oct 2021	HONGSENG	DATO SERI TEOH HAI HIN [DIR/CEO]	-1,000	116,339	13.674	11 Oct 2021 - 11 Oct 2021	КРЈ	EMPLOYEES PROVIDENT FUND BOARD [SSH]	-488	549,091	ſ
Oct 2021 - 07 Oct 2021	HSPLANT	EMPLOYEES PROVIDENT FUND BOARD ["EPF"] [SSH]	-20	70,739	8.846	08 Oct 2021 - 08 Oct 2021	КРЈ	EMPLOYEES PROVIDENT FUND BOARD [SSH]	810	549,233	
Oct 2021 - 07 Oct 2021	IBHD-PA		45	594,912	82.534	07 Oct 2021 - 07 Oct 2021	КРЈ	EMPLOYEES PROVIDENT FUND BOARD [SSH]	-463	548,423	
Oct 2021 - 07 Oct 2021 Oct 2021 - 07 Oct 2021	IBHD-PA IBHD-PA	TAN SRI LIM KIM HONG [DIR/CEO] SUMUR VENTURES SDN BHD [SSH]	45	594,912 572,710	82.534 79.453	08 Oct 2021 - 08 Oct 2021	KPJ	KUMPULAN WANG PERSARAAN (DIPERBADANKAN) [SSH]	440	232,677	
Oct 2021 - 07 Oct 2021 Oct 2021 - 07 Oct 2021	IBHD-PA	SUMUR VENTURES SUN BHD [SSH] SUMURWANG SDN BHD [SSH]	45	572,710	69.975	06 Oct 2021 - 06 Oct 2021	KPJ KSENG	EMPLOYEES PROVIDENT FUND BOARD [SSH]	-1,878	548,887 623	F
Oct 2021 - 07 Oct 2021 Oct 2021 - 08 Oct 2021	IBRACO	MR NG CHENG CHUAN [DIR/CEO]	-45,000	122,798	24.73	11 Oct 2021 - 14 Oct 2021 13 Oct 2021 - 14 Oct 2021	KSENG LBICAP	MR HO CHUNG KAIN (HE CHONGJING) [DIR/CEO] DATO' NG CHIN HENG [DIR/CEO]	490	623 59,345	
Oct 2021 - 08 Oct 2021	IBRACO	MR NG SHENG KIAN [SSH]	45,000	122,798	24.73	13 Oct 2021 - 14 Oct 2021 13 Oct 2021 - 14 Oct 2021	LBICAP	MR RAYMONG NG YEW FOONG [SSH]	490	59,345	F
Oct 2021 - 08 Oct 2021	IBRACO	MR NG CHENG CHUAN [SSH]	-45,000	122,798	24.73	13 Oct 2021 - 14 Oct 2021	LBICAP	DATIN LOW WEE CHIN [SSH]	490	59,345	
Oct 2021 - 12 Oct 2021	IGBB		-4,671	53,483	5.972	13 Oct 2021 - 14 Oct 2021	LBICAP	DATIN LOW WEE CHIN [DIR/CEO]	490	59,345	
Oct 2021 - 12 Oct 2021	IGBREIT	EMPLOYEES PROVIDENT FUND BOARD ("EPF BOARD") [SSH]	47	384,867	10.783	13 Oct 2021 - 14 Oct 2021	LBICAP	MR RAYMOND NG YEW FOONG [DIR/CEO]	490	59,345	
Oct 2021 - 08 Oct 2021 Oct 2021 - 07 Oct 2021	IGBREIT	EMPLOYEES PROVIDENT FUND BOARD ("EPF BOARD") [SSH] EMPLOYEES PROVIDENT FUND BOARD ("EPF BOARD") [SSH]	5	384,819 384,815	10.781	13 Oct 2021 - 14 Oct 2021	LBICAP	DATO' NG CHIN HENG [SSH]	490	59,345	
	IGBREIT	EMPLOYEES PROVIDENT FUND BOARD ("EPF BOARD") [SSH] EMPLOYEES PROVIDENT FUND BOARD ("EPF BOARD") [SSH]	112	384,815	10.781	13 Oct 2021 - 14 Oct 2021 13 Oct 2021 - 14 Oct 2021	LBICAP	MISS NG POOI MUN [SSH] MISS NG POOI YEE [SSH]	490 490	58,345 58,095	
Oct 2021 - 06 Oct 2021		EMPLOYEES PROVIDENT FUND BOARD [SSH]	-881	758,934	8.637	13 Oct 2021 - 14 Oct 2021 13 Oct 2021 - 14 Oct 2021	LBICAP	MISS NG POOL CHENG [SSH]	490	58,095	F
	інн	EMPEOTLES PROVIDENT FOND BOARD [331]	-001	750,554							
Det 2021 - 06 Oet 2021 Det 2021 - 12 Oet 2021 Det 2021 - 11 Oet 2021	інн інн	EMPLOYEES PROVIDENT FUND BOARD [531] EMPLOYEES PROVIDENT FUND BOARD [55H]	-1,723	759,816	8.647	13 Oct 2021 - 14 Oct 2021	LBICAP	DATO' NG TIONG SENG [SSH]	490	58,095	

Disclaimer: The Information in Insider Activity is extracted from www.shareinvestor.com/fundamental/insider_trades. The information on this page is provided as a service to readers. It does not constitute financial advice and/or any investment recommendations. We assume no liability for damages resulting from or arising out of the use of such information. Whilst every effort is made to ensure accuracy, the information presented is not the official record of shareholder filings. Readers are advised to read the original filings on the Bursa Malaysia website at www.bursamalaysia.com

Effective Change Date	Stock Name	Buyer/ Seller Name [Classification]	Bought / (Sold) ['000]	No. of Sha Trade		Notice Period is 10 Oc	1000	Jone
13 Oct 2021 - 14 Oct 2021	LBICAP		Total	Total	% Held	Effective Change Date	Stock Name	Buye
13 Oct 2021 - 14 Oct 2021	LBICAP	DATO' NG CHIN HENG [DIR/CEO] DATIN LOW WEE CHIN [DIR/CEO]	-580			11 Oct 2021 - 13 Oct 2021	MUDA	DATU
13 Oct 2021 - 14 Oct 2021	LBICAP	MR RAYMOND NG YEW FOONG [DIR/CEO]	-580			11 Oct 2021 - 13 Oct 2021	MUDA	PUAN
11 Oct 2021 - 12 Oct 2021 11 Oct 2021 - 12 Oct 2021	LBICAP	DATO' NG CHIN HENG [DIR/CEO] DATIN LOW WEE CHIN [DIR/CEO]	277	58,855 58,855	55.84 55.84	11 Oct 2021 - 13 Oct 2021 11 Oct 2021 - 13 Oct 2021	MUDA MUDA	MISS
11 Oct 2021 - 12 Oct 2021	LBICAP	MR RAYMOND NG YEW FOONG [DIR/CEO]	277	58,855	55.84	11 Oct 2021 - 13 Oct 2021	MUDA	DATI
11 Oct 2021 - 12 Oct 2021	LBICAP	MR RAYMOND NG YEW FOONG [SSH]	277	58,855	55.84	11 Oct 2021 - 13 Oct 2021	MUDA	MAD
11 Oct 2021 - 12 Oct 2021 11 Oct 2021 - 12 Oct 2021	LBICAP	DATO' NG CHIN HENG [SSH] DATIN LOW WEE CHIN [SSH]	277	58,855 58,855	55.84 55.84	11 Oct 2021 - 13 Oct 2021 11 Oct 2021 - 13 Oct 2021	MUDA MUDA	MISS
11 Oct 2021 - 12 Oct 2021	LBICAP	MISS NG POOI MUN [SSH]	277	58,855	54.89	11 Oct 2021 - 13 Oct 2021	MUDA	DATO
11 Oct 2021 - 12 Oct 2021	LBICAP	DATIN CHAN LAI HAR [SSH]	277	57,605	54.65	11 Oct 2021 - 13 Oct 2021	MUDA	DATO
11 Oct 2021 - 12 Oct 2021 11 Oct 2021 - 12 Oct 2021	LBICAP	DATO' NG TIONG SENG [SSH] MISS NG POOI YEE [SSH]	277 277	57,605 57,605	54.78 54.65	11 Oct 2021 - 13 Oct 2021 11 Oct 2021 - 12 Oct 2021	MUDA MUDAJYA	MR L
11 Oct 2021 - 12 Oct 2021	LBICAP	MISS NG POOI CHENG [SSH]	277	57,605	54.65	12 Oct 2021 - 12 Oct 2021	мин	MR A
11 Oct 2021 - 11 Oct 2021	MAA	TUNKU DATO' YAACOB KHYRA [DIR/CEO]	4,493	110,270	41.811	12 Oct 2021 - 12 Oct 2021	мин	MRA
11 Oct 2021 - 11 Oct 2021 11 Oct 2021 - 11 Oct 2021	MAA	TUNKU DATO' YAACOB KHYRA [SSH] KHYRA LEGACY BERHAD [SSH]	4,493 4,493	110,270 110,270	41.811	12 Oct 2021 - 12 Oct 2021 12 Oct 2021 - 12 Oct 2021	мин	MAD MR A
11 Oct 2021 - 11 Oct 2021	MAA	MELEWAR EQUITIES (BVI) LTD [SSH]	4,493	31,431	11.917	12 Oct 2021 - 12 Oct 2021	мин	MRA
07 Oct 2021 - 07 Oct 2021	MACPIE	KEY ALLIANCE GROUP BERHAD [SSH]	2,000	98,692	10.428	12 Oct 2021 - 12 Oct 2021	мин	MISS
12 Oct 2021 - 12 Oct 2021 11 Oct 2021 - 11 Oct 2021	MALAKOF MALAKOF	EMPLOYEES PROVIDENT FUND BOARD [SSH] EMPLOYEES PROVIDENT FUND BOARD [SSH]	-302 -208	630,069 630,371	12.892 12.899	12 Oct 2021 - 12 Oct 2021 12 Oct 2021 - 12 Oct 2021	мин	MISS INTE
08 Oct 2021 - 08 Oct 2021	MALAKOF	EMPLOYEES PROVIDENT FUND BOARD [SSH]	-239	630,578	12.903	07 Oct 2021 - 08 Oct 2021	мин	MR A
07 Oct 2021 - 07 Oct 2021	MALAKOF	EMPLOYEES PROVIDENT FUND BOARD [SSH]	-325	630,818	12.908	07 Oct 2021 - 08 Oct 2021	MUH	MRA
07 Oct 2021 - 08 Oct 2021 07 Oct 2021 - 08 Oct 2021	MALTON	TAN SRI LIM SIEW CHOON [SSH] TAN SRI LIM SIEW CHOON [DIR/CEO]	154 154	223,468 223,468	42.312 42.312	07 Oct 2021 - 08 Oct 2021 07 Oct 2021 - 08 Oct 2021	мин	MAD MR A
06 Oct 2021 - 11 Oct 2021	MAXIM	MISS CHAI CHANG GUAN [SSH]	273	495,296	39.539	07 Oct 2021 - 08 Oct 2021	мин	MISS
13 Oct 2021 - 13 Oct 2021	MAYBANK	AMANAHRAYA TRUSTEES BERHAD - AMANAH SAHAM BUMIPUTERA [SSH]	-1,184	4,041,082	34.559	07 Oct 2021 - 08 Oct 2021	мин	MISS
12 Oct 2021 - 12 Oct 2021 12 Oct 2021 - 12 Oct 2021	MAYBANK	EMPLOYEES PROVIDENT FUND BOARD [SSH] AMANAHRAYA TRUSTEES BERHAD - AMANAH SAHAM BUMIPUTERA [SSH]	249 -2,690	1,667,384 4,042,266	14.259 34.569	07 Oct 2021 - 08 Oct 2021 07 Oct 2021 - 08 Oct 2021	мин	MR A
11 Oct 2021 - 11 Oct 2021	MAYBANK	EMPLOYEES PROVIDENT FUND BOARD [SSH]	297	1,667,134	14.257	14 Oct 2021 - 14 Oct 2021	MYEG	KUM
11 Oct 2021 - 11 Oct 2021	MAYBANK	AMANAHRAYA TRUSTEES BERHAD - AMANAH SAHAM BUMIPUTERA [SSH]	-2,200	4,044,956	34.592	12 Oct 2021 - 12 Oct 2021	MYEG	EMP
08 Oct 2021 - 08 Oct 2021 08 Oct 2021 - 08 Oct 2021	MAYBANK	EMPLOYEES PROVIDENT FUND BOARD [SSH] AMANAHRAYA TRUSTEES BERHAD - AMANAH SAHAM BUMIPUTERA [SSH]	1,724 -5,000	1,666,838 4,047,156	14.255 34.611	13 Oct 2021 - 13 Oct 2021 11 Oct 2021 - 11 Oct 2021	MYEG MYEG	EMP
07 Oct 2021 - 07 Oct 2021	MAYBANK	EMPLOYEES PROVIDENT FUND BOARD [SSH]	1,981	1,665,113	14.24	12 Oct 2021 - 12 Oct 2021	MYEG	KUM
07 Oct 2021 - 07 Oct 2021	MAYBANK	AMANAHRAYA TRUSTEES BERHAD - AMANAH SAHAM BUMIPUTERA [SSH]	-3,000	4,052,156	34.654	08 Oct 2021 - 08 Oct 2021	MYEG	EMP
06 Oct 2021 - 06 Oct 2021 12 Oct 2021 - 12 Oct 2021	MAYBANK	EMPLOYEES PROVIDENT FUND BOARD [SSH] JINGSHI HOLDINGS (M) SDN BHD [SSH]	700	1,663,133 15,121	14.223 7.25	11 Oct 2021 - 11 Oct 2021 08 Oct 2021 - 08 Oct 2021	MYEG MYEG	KUM KUM
11 Oct 2021 - 12 Oct 2021 11 Oct 2021 - 11 Oct 2021	MBMR	EMPLOYEES PROVIDENT FUND BOARD [SSH]	6	35,402	9.057	06 Oct 2021 - 06 Oct 2021	MYEG	EMP
06 Oct 2021 - 06 Oct 2021	MBMR	EMPLOYEES PROVIDENT FUND BOARD [SSH]	14	35,396	9.055	13 Oct 2021 - 13 Oct 2021	MYNEWS	ABRI
11 Oct 2021 - 11 Oct 2021 11 Oct 2021 - 11 Oct 2021	MEGASUN	DATO' SRI LIANG CHEE FONG [DIR/CEO] DATO' YOW MOOI SIN [DIR/CEO]	2,400 1,600	2,400 1,600	12.973 8.649	13 Oct 2021 - 13 Oct 2021	MYNEWS	ABRI
08 Oct 2021 - 12 Oct 2021	MENANG	DATO YOW MOOI SIN [DIRCEO] DATO' LEE CHIN HWA [SSH]	2,057	55,593	11.562	13 Oct 2021 - 13 Oct 2021	MYNEWS	ABEF
08 Oct 2021 - 12 Oct 2021	MENANG	MR LEE MIN HUAT [DIR/CEO]	2,057	32,910	6.844	12 Oct 2021 - 12 Oct 2021	MYNEWS	ABRI
08 Oct 2021 - 12 Oct 2021 08 Oct 2021 - 12 Oct 2021	MENANG	MR LEE MIN HUAT (SSH)	2,057	32,910	6.844	12 Oct 2021 - 12 Oct 2021	MYNEWS	ABRI
15 Oct 2021 - 12 Oct 2021	MENANG MGB	CHIN LEONG THYE SDN. BHD. [SSH] DATUK WIRA LIM HOCK GUAN JP [DIR/CEO]	2,057 5	27,437 348,511	5.706 58.905	12 Oct 2021 - 12 Oct 2021 11 Oct 2021 - 11 Oct 2021	MYNEWS MYNEWS	ABER
15 Oct 2021 - 15 Oct 2021	MGB	DATUK WIRA LIM HOCK GUAN JP [SSH]	5	348,511	58.905	11 Oct 2021 - 11 Oct 2021	MYNEWS	ABRI
15 Oct 2021 - 15 Oct 2021	MGB	TAN SRI DATO' SRI LIM HOCK SAN JP [DIR/CEO]	5	348,068	58.83	11 Oct 2021 - 11 Oct 2021	MYNEWS	ABRI
15 Oct 2021 - 15 Oct 2021 15 Oct 2021 - 15 Oct 2021	MGB MGB	TAN SRI DATO' SRI LIM HOCK SAN JP [SSH] GATERICH SDN. BHD. [SSH]	5	348,068 346,991	58.83 58.648	07 Oct 2021 - 07 Oct 2021	MYNEWS	ABEF
15 Oct 2021 - 15 Oct 2021	MGB	LBS BINA GROUP BERHAD [SSH]	5	346,991	58.648	07 Oct 2021 - 07 Oct 2021	MYNEWS	ABR
12 Oct 2021 - 14 Oct 2021	MGB	DATUK WIRA LIM HOCK GUAN JP [SSH]	51	348,506	58.904	07 Oct 2021 - 07 Oct 2021	MYNEWS	ABRI INVE
12 Oct 2021 - 14 Oct 2021 12 Oct 2021 - 14 Oct 2021	MGB MGB	DATUK WIRA LIM HOCK GUAN JP [DIR/CEO] TAN SRI DATO' SRI LIM HOCK SAN JP [DIR/CEO]	51 51	348,506 348,063	58.904 58.829	12 Oct 2021 - 12 Oct 2021 11 Oct 2021 - 11 Oct 2021	NESTLE	EMP EMP
12 Oct 2021 - 14 Oct 2021	MGB	TAN SRI DATO' SRI LIM HOCK SAN JP [SSH]	51	348,063	58.829	08 Oct 2021 - 08 Oct 2021	NESTLE	EMP
12 Oct 2021 - 14 Oct 2021	MGB	GATERICH SDN. BHD. [SSH]	51	346,986	58.647	07 Oct 2021 - 07 Oct 2021	NESTLE	EMP
12 Oct 2021 - 14 Oct 2021 08 Oct 2021 - 11 Oct 2021	MGB MGB	LBS BINA GROUP BERHAD [SSH] DATUK WIRA LIM HOCK GUAN JP [DIR/CEO]	51 18	346,986 348,455	58.647 58.895	06 Oct 2021 - 06 Oct 2021 11 Oct 2021 - 11 Oct 2021	NESTLE	EMP TUAI
08 Oct 2021 - 11 Oct 2021	MGB	DATUK WIRA LIM HOCK GUAN JP [SSH]	18	348,455	58.895	11 Oct 2021 - 11 Oct 2021	NEXGRAM	TUA
08 Oct 2021 - 11 Oct 2021	MGB	TAN SRI DATO' SRI LIM HOCK SAN JP [SSH]	18	348,012	58.82	11 Oct 2021 - 11 Oct 2021	NEXGRAM	EME
08 Oct 2021 - 11 Oct 2021 08 Oct 2021 - 11 Oct 2021	MGB	TAN SRI DATO' SRI LIM HOCK SAN JP [DIR/CEO] GATERICH SDN. BHD. [SSH]	18 18	348,012 346,935	58.82 58.638	14 Oct 2021 - 14 Oct 2021	NGGB	DAT
08 Oct 2021 - 11 Oct 2021	MGB	LBS BINA GROUP BERHAD [SSH]	18	346,935	58.638	07 Oct 2021 - 07 Oct 2021 07 Oct 2021 - 07 Oct 2021	NGGB OCNCASH	DAT(
07 Oct 2021 - 07 Oct 2021	МНВ	CITIGROUP NOMINEES (TEMPATAN) SDN BHD URUSHARTA JAMAAH SDN BHD (1)-IC [SSH]	840	82,777	5.174	07 Oct 2021 - 07 Oct 2021	OCNCASH	MISS
11 Oct 2021 - 11 Oct 2021	мнс	MR CHAN KAM LEONG [DIR/CEO]	-80	863	0.439	07 Oct 2021 - 07 Oct 2021 11 Oct 2021 - 11 Oct 2021	OCNCASH OPCOM	MRT
15 Oct 2021 - 15 Oct 2021	MHCARE	COUNTRY RANGE SDN. BHD. [SSH]	24,693	37,039	6.006	12 Oct 2021 - 12 Oct 2021	ORIENT	DAT(EMP
14 Oct 2021 - 14 Oct 2021 14 Oct 2021 - 14 Oct 2021	MHCARE	DR TAY SWI PENG @ TEE SWI PENG [SSH] DR KONG LAN MOON [DIR/CEO]	211,949 95,401	498,064 498,064	80.762 80.761	11 Oct 2021 - 11 Oct 2021	ORIENT	EMP
14 Oct 2021 - 14 Oct 2021	MHCARE	MR TAY SWI PENG @ TEE SWI PENG [DIR/CEO]	211,949	498,064	80.762	08 Oct 2021 - 08 Oct 2021	ORIENT	EMP
14 Oct 2021 - 14 Oct 2021	MHCARE	DR KONG LAN MOON [SSH]	95,401	498,064	80.761	06 Oct 2021 - 06 Oct 2021 11 Oct 2021 - 11 Oct 2021	PADINI	EMP
14 Oct 2021 - 14 Oct 2021 14 Oct 2021 - 14 Oct 2021	MHCARE	MR TEE SIEW KAI [DIR/CEO] MR LIM WAI KHONG [DIR/CEO]	8,538 3,087	12,807 4,630	2.077 0.751	13 Oct 2021 - 13 Oct 2021	PANTECH	MISS
12 Oct 2021 - 13 Oct 2021	MICROLN	OMESTI HOLDINGS BERHAD [SSH]	404	531,199	54.742	13 Oct 2021 - 13 Oct 2021	PANTECH-WB	MISS
12 Oct 2021 - 13 Oct 2021 08 Oct 2021 - 11 Oct 2021	MICROLN	OMESTI BERHAD [SSH]	404	531,199 530,795	54.742 54.701	13 Oct 2021 - 13 Oct 2021 07 Oct 2021 - 07 Oct 2021	PARLO	MRV
08 Oct 2021 - 11 Oct 2021 08 Oct 2021 - 11 Oct 2021	MICROLN	OMESTI BERHAD [SSH] OMESTI HOLDINGS BERHAD [SSH]	1,055	530,795	54.701	07 Oct 2021 - 07 Oct 2021	PARLO	YAN
14 Oct 2021 - 14 Oct 2021	MISC	KUMPULAN WANG PERSARAAN (DIPERBADANKAN) (KWAP) [SSH]	-7	228,715	5.12	13 Oct 2021 - 13 Oct 2021	PASUKGB	GP A
12 Oct 2021 - 12 Oct 2021	MISC	EMPLOYEES PROVIDENT FUND BOARD [SSH] KUMPULAN WANG PERSARAAN (DIPERBADANKAN) (KWAP) [SSH]	683	522,189	11.7	13 Oct 2021 - 13 Oct 2021 08 Oct 2021 - 11 Oct 2021	PASUKGB	JOE H
13 Oct 2021 - 13 Oct 2021 11 Oct 2021 - 11 Oct 2021	MISC	EMPLOYEES PROVIDENT FUND BOARD [SSH]	-100 693	228,722 521,507	5.12 11.68	08 Oct 2021 - 11 Oct 2021	PASUKGB	JOE H
12 Oct 2021 - 12 Oct 2021	MISC	KUMPULAN WANG PERSARAAN (DIPERBADANKAN) (KWAP) [SSH]	45	228,822	5.13	08 Oct 2021 - 08 Oct 2021	PAVREIT	EMP
08 Oct 2021 - 08 Oct 2021	MISC	EMPLOYEES PROVIDENT FUND BOARD [SSH]	47	520,814	11.67	12 Oct 2021 - 12 Oct 2021 11 Oct 2021 - 11 Oct 2021	PBBANK	EMP EMP
07 Oct 2021 - 07 Oct 2021 06 Oct 2021 - 06 Oct 2021	MISC	EMPLOYEES PROVIDENT FUND BOARD [SSH] EMPLOYEES PROVIDENT FUND BOARD [SSH]	196 61	520,766 520,571	11.67 11.66	08 Oct 2021 - 08 Oct 2021	PBBANK	EMP
11 Oct 2021 - 11 Oct 2021	MMAG	MR KENNY KHOW CHUAN WAH [DIR/CEO]	-71,208	39,969	3.045	07 Oct 2021 - 07 Oct 2021	PBBANK	EMP
11 Oct 2021 - 11 Oct 2021	MMAG	MR CHONG KOON MENG [DIR/CEO]	-71,208	1,025	0.08	06 Oct 2021 - 06 Oct 2021 14 Oct 2021 - 14 Oct 2021	PBBANK PCCS	EMP MR 0
11 Oct 2021 - 11 Oct 2021 11 Oct 2021 - 11 Oct 2021	MMAG	MARINA TEGUH SDN. BHD. [SSH] MR KENNY KHOW CHUAN WAH [SSH]	71,208			14 Oct 2021 - 14 Oct 2021	PCCS	MR
11 Oct 2021 - 11 Oct 2021	MMAG	MR CHONG KOON MENG [SSH]	-71,208			14 Oct 2021 - 14 Oct 2021	PCCS	MAD
11 Oct 2021 - 11 Oct 2021	MMAG	MR WONG ENG SU [SSH]	-71,208			14 Oct 2021 - 14 Oct 2021 14 Oct 2021 - 14 Oct 2021	PCCS PCCS	MR
15 Oct 2021 - 15 Oct 2021 15 Oct 2021 - 15 Oct 2021	MMSV MMSV	MR TAN HOCK HIN [DIR/CEO] MR SAW CHONG KEAT [DIR/CEO]	63 147	5,260 1,964	2.554 0.953	14 Oct 2021 - 14 Oct 2021	PCCS	CCS
14 Oct 2021 - 14 Oct 2021	MQTECH	MR SAW CHONG REAL [DIR/CEO] MR TEH BOON HONG [SSH]	2	74,502	8.499	13 Oct 2021 - 13 Oct 2021	PCHEM	AMA
14 Oct 2021 - 14 Oct 2021	MQTECH	VALUEVEST VENTURES SDN. BHD. [SSH]	2	74,502	8.499	12 Oct 2021 - 12 Oct 2021 12 Oct 2021 - 12 Oct 2021	PCHEM PCHEM	EMP AMA
	MQTECH	VALUEVEST VENTURES SDN. BHD. [SSH]	74,500	74,500	9.254	12 Oct 2021 - 12 Oct 2021 11 Oct 2021 - 11 Oct 2021	PCHEM	EMP
02 Oct 2021 - 02 Oct 2021	MOTECH	MR TEH BOON HONG [SSH]	74,500	74,500	9.254 5.812	11 Oct 2021 - 11 Oct 2021	PCHEM	AMA
02 Oct 2021 - 02 Oct 2021	MQTECH MRCB	LEMBAGA TABUNG HAJI [SSH]	-100	259,998				-
02 Oct 2021 - 02 Oct 2021 02 Sep 2021 - 02 Sep 2021		LEMBAGA TABUNG HAJI [SSH] LEMBAGA TABUNG HAJI [SSH]	-150	259,998 260,098	5.822	08 Oct 2021 - 08 Oct 2021	PCHEM	
02 Oct 2021 - 02 Oct 2021 02 Sep 2021 - 02 Sep 2021 13 Oct 2021 - 13 Oct 2021 12 Oct 2021 - 12 Oct 2021 11 Oct 2021 - 11 Oct 2021	MRCB MRCB MRCB	LEMBAGA TABUNG HAJI [SSH] LEMBAGA TABUNG HAJI [SSH] LEMBAGA TABUNG HAJI [SSH]	-150 -70	260,098 260,248	5.825	08 Oct 2021 - 08 Oct 2021 08 Oct 2021 - 08 Oct 2021 07 Oct 2021 - 07 Oct 2021	PCHEM PCHEM PCHEM	AMA
02 Oct 2021 - 02 Oct 2021 02 Sep 2021 - 02 Sep 2021 13 Oct 2021 - 13 Oct 2021	MRCB MRCB	LEMBAGA TABUNG HAJI [SSH] LEMBAGA TABUNG HAJI [SSH]	-150	260,098		08 Oct 2021 - 08 Oct 2021 07 Oct 2021 - 07 Oct 2021 07 Oct 2021 - 07 Oct 2021	PCHEM PCHEM PCHEM	AMA EMPI AMA
02 Oct 2021 - 02 Oct 2021 02 Sep 2021 - 02 Sep 2021 13 Oct 2021 - 13 Oct 2021 12 Oct 2021 - 12 Oct 2021 11 Oct 2021 - 11 Oct 2021 12 Oct 2021 - 12 Oct 2021	MRCB MRCB MRCB MRCB MSC	LEMBAGA TABUNG HAJI (SSH) LEMBAGA TABUNG HAJI (SSH) LEMBAGA TABUNG HAJI (SSH) DATO' ROBERT TEO KENG TUAN [DIR/CEO]	-150 -70 -397	260,098 260,248 699	5.825 0.166	08 Oct 2021 - 08 Oct 2021 07 Oct 2021 - 07 Oct 2021 07 Oct 2021 - 07 Oct 2021 06 Oct 2021 - 06 Oct 2021	PCHEM PCHEM PCHEM PCHEM	AMA EMPI AMA EMPI
02 Oct 2021 - 02 Oct 2021 02 Sep 2021 - 02 Sep 2021 13 Oct 2021 - 13 Oct 2021 12 Oct 2021 - 12 Oct 2021 11 Oct 2021 - 11 Oct 2021 11 Oct 2021 - 11 Oct 2021 11 Oct 2021 - 11 Oct 2021 11 Oct 2021 - 13 Oct 2021	MRCB MRCB MRCB MSC MSC MTOUCHE MUDA	LEMBAGA TABUNG HAJI [SSH] LEMBAGA TABUNG HAJI [SSH] LEMBAGA TABUNG HAJI [SSH] DATO' ROBERT TEO KENG TUAN [DIR/CEO] DATO' ROBERT TEO KENG TUAN [DIR/CEO] DGB NETWORKS SDN. BHD. [SSH] TAN SRI LIM GUAN TEIK [DIR/CEO]	-150 -70 -397 -580 3,000 125	260,098 260,248 699 1,096 51,751 128,486	5.825 0.166 0.261 5.584 42.119	08 Oct 2021 - 08 Oct 2021 07 Oct 2021 - 07 Oct 2021 07 Oct 2021 - 07 Oct 2021	PCHEM PCHEM PCHEM	AMA EMPI AMA EMPI EMPI
02 Oct 2021 - 02 Oct 2021 02 Sep 2021 - 02 Sep 2021 13 Oct 2021 - 13 Oct 2021 12 Oct 2021 - 12 Oct 2021 11 Oct 2021 - 11 Oct 2021 12 Oct 2021 - 12 Oct 2021 11 Oct 2021 - 11 Oct 2021 11 Oct 2021 - 11 Oct 2021	MRCB MRCB MRCB MSC MSC MSC MTOUCHE	LEMBAGA TABUNG HAJI [SSH] LEMBAGA TABUNG HAJI [SSH] LEMBAGA TABUNG HAJI [SSH] DATO' ROBERT TEO KENG TUAN [DIR/CEO] DATO' ROBERT TEO KENG TUAN [DIR/CEO] DGB NETWORKS SDN. BHD. [SSH]	-150 -70 -397 -580 3,000	260,098 260,248 699 1,096 51,751	5.825 0.166 0.261 5.584	08 Oct 2021 - 08 Oct 2021 07 Oct 2021 - 07 Oct 2021 07 Oct 2021 - 07 Oct 2021 06 Oct 2021 - 06 Oct 2021 08 Oct 2021 - 08 Oct 2021	PCHEM PCHEM PCHEM PCHEM PENTA	EMPL AMA EMPL AMA EMPL EMPL EMPL

	ctober - 16 Oc	tober 2021			
Effective Change Date	Stock Name	Buyer/ Seller Name [Classification]	Bought / (Sold) ['000]	No. of Sha Trade	
			Total	Total	% Held
11 Oct 2021 - 13 Oct 2021 11 Oct 2021 - 13 Oct 2021	MUDA MUDA	DATUK WIRA LIM CHIUN CHEONG [SSH] PUAN SRI TEOW SOOK INN @ TEO AH KIANG [SSH]	125 125	128,486 128,486	42.12 42.119
11 Oct 2021 - 13 Oct 2021	MUDA	MISS LIM YEN WEE [SSH]	125	118,900	38.977
11 Oct 2021 - 13 Oct 2021	MUDA MUDA	MISS LIM YEN WEE [DIR/CEO] DATIN CHEONG KOON HOOI [SSH]	125 125	118,900 118,204	38.977 38.749
11 Oct 2021 - 13 Oct 2021	MUDA	MADAM SIN POAY SIM [SSH]	125	117,772	38.607
11 Oct 2021 - 13 Oct 2021	MUDA	MISS LIM SIEW LING [DIR/CEO]	125	117,772	38.607
11 Oct 2021 - 13 Oct 2021 11 Oct 2021 - 13 Oct 2021	MUDA	MISS LIM SIEW LING [SSH] DATO' AZAMAN ABU BAKAR [SSH]	125	117,772 115,015	38.607 37.704
11 Oct 2021 - 13 Oct 2021	MUDA	DATO AZAMAN ABU BAKAR [DIR/CEO]	125	115,015	37.704
11 Oct 2021 - 13 Oct 2021	MUDA	HARTABAN HOLDINGS SDN BHD [SSH]	125	114,204	37.438
11 Oct 2021 - 12 Oct 2021 12 Oct 2021 - 12 Oct 2021	MUDAJYA	MR LEE ENG LEONG [DIR/CEO] MR ANG KIM CHENG @ ANG TENG KOK [SSH]	700 5	700	0.05
12 Oct 2021 - 12 Oct 2021	мин	MR ANG KIM CHENG @ ANG TENG KOK [DIR/CEO]	5	17,735	31.434
12 Oct 2021 - 12 Oct 2021	мин	MADAM CHEONG CHIEW YOON [SSH]	5	17,709	31.389
12 Oct 2021 - 12 Oct 2021 12 Oct 2021 - 12 Oct 2021	MUH MUH	MR ANG HWEI CHYN [SSH] MR ANG HWEI CHYN [DIR/CEO]	5	16,232 16,232	28.77 28.77
12 Oct 2021 - 12 Oct 2021 12 Oct 2021 - 12 Oct 2021	MUH	MISS ANG AI WAY [SSH]	5	16,232	28.77
12 Oct 2021 - 12 Oct 2021	мин	MISS ANG AI WAY [DIR/CEO]	5	16,232	28.77
12 Oct 2021 - 12 Oct 2021	MUH	INTERASIA BLUECHIP SDN BHD [SSH]	5	16,232	28.77
07 Oct 2021 - 08 Oct 2021 07 Oct 2021 - 08 Oct 2021	мин	MR ANG KIM CHENG @ ANG TENG KOK [DIR/CEO] MR ANG KIM CHENG @ ANG TENG KOK [SSH]	27 27	17,730 17,730	31.425 31.425
07 Oct 2021 - 08 Oct 2021	MUH	MADAM CHEONG CHIEW YOON [SSH]	27	17,704	31.38
07 Oct 2021 - 08 Oct 2021	МИН	MR ANG HWEI CHYN [DIR/CEO]	27	16,227	28.761
07 Oct 2021 - 08 Oct 2021	MUH	MISS ANG AI WAY [DIR/CEO]	27 27	16,227	28.761 28.761
07 Oct 2021 - 08 Oct 2021 07 Oct 2021 - 08 Oct 2021	мин мин	MISS ANG AI WAY [SSH] MR ANG HWEI CHYN [SSH]	27	16,227 16,227	28.761
07 Oct 2021 - 08 Oct 2021	мин	INTERASIA BLUECHIP SDN BHD [SSH]	27	16,227	28.761
14 Oct 2021 - 14 Oct 2021	MYEG	KUMPULAN WANG PERSARAAN (DIPERBADANKAN) [SSH]	-2,022	516,888 461 580	7.18
12 Oct 2021 - 12 Oct 2021 13 Oct 2021 - 13 Oct 2021	MYEG MYEG	EMPLOYEES PROVIDENT FUND BOARD [SSH] KUMPULAN WANG PERSARAAN (DIPERBADANKAN) [SSH]	-6,891 -3,409	461,580 518,910	6.412 7.208
11 Oct 2021 - 11 Oct 2021	MYEG	EMPLOYEES PROVIDENT FUND BOARD [SSH]	1,188	468,471	6.508
12 Oct 2021 - 12 Oct 2021	MYEG	KUMPULAN WANG PERSARAAN (DIPERBADANKAN) [SSH]	-2,165	522,319	7.256
08 Oct 2021 - 08 Oct 2021 11 Oct 2021 - 11 Oct 2021	MYEG MYEG	EMPLOYEES PROVIDENT FUND BOARD [SSH] KUMPULAN WANG PERSARAAN (DIPERBADANKAN) [SSH]	1,680 -2,784	467,282 524,484	6.491 7.286
08 Oct 2021 - 08 Oct 2021	MYEG	KUMPULAN WANG PERSARAAN (DIPERBADANKAN) [SSH]	2,000	527,268	7.324
06 Oct 2021 - 06 Oct 2021	MYEG MYNEWS	EMPLOYEES PROVIDENT FUND BOARD [SSH]	1,000	465,602	6.468
13 Oct 2021 - 13 Oct 2021	MYNEWS	ABRDN MALAYSIA SDN BHD (FORMERLY KNOWN AS ABERDEEN STANDARD INVESTMENTS (MALAYSIA) SDN BHD) [SSH]	-145	37,576	5.508
13 Oct 2021 - 13 Oct 2021	MYNEWS	ABRDN PLC (FORMERLY KNOWN AS STANDARD LIFE ABERDEEN PLC) [SSH]	-145	37,576	5.508
13 Oct 2021 - 13 Oct 2021 12 Oct 2021 - 12 Oct 2021	MYNEWS	ABERDEEN ASSET MANAGEMENT PLC [SSH] ABRDN MALAYSIA SDN BHD (FORMERLY KNOWN AS ABERDEEN STANDARD	-145 -73	37,576 37,722	5.508
	MYNEWS	INVESTMENTS (MALAYSIA) SDN BHD) [SSH]	70		
12 Oct 2021 - 12 Oct 2021 12 Oct 2021 - 12 Oct 2021	MYNEWS	ABRDN PLC (FORMERLY KNOWN AS STANDARD LIFE ABERDEEN PLC) [SSH] ABERDEEN ASSET MANAGEMENT PLC [SSH]	-73 -73	37,722	5.53
11 Oct 2021 - 11 Oct 2021	MYNEWS	ABERDEEN ASSET MANAGEMENT PLC [SSH]	-389	37,795	5.54
11 Oct 2021 - 11 Oct 2021	MYNEWS	ABRDN MALAYSIA SDN BHD (FORMERLY KNOWN AS ABERDEEN STANDARD INVESTMENTS (MALAYSIA) SDN BHD) [SSH]	-389	37,795	5.54
11 Oct 2021 - 11 Oct 2021	MYNEWS	ABRDN PLC (FORMERLY KNOWN AS STANDARD LIFE ABERDEEN PLC) [SSH]	-389	37,795	5.54
07 Oct 2021 - 07 Oct 2021	MYNEWS	ABERDEEN ASSET MANAGEMENT PLC [SSH]	-723	38,184	5.598
07 Oct 2021 - 07 Oct 2021 07 Oct 2021 - 07 Oct 2021	MYNEWS MYNEWS	ABRDN PLC (FORMERLY KNOWN AS STANDARD LIFE ABERDEEN PLC) [SSH] ABRDN MALAYSIA SDN BHD (FORMERLY KNOWN AS ABERDEEN STANDARD	-723 -723	38,184 38,184	5.598 5.598
		INVESTMENTS (MALAYSIA) SDN BHD) [SSH]			
12 Oct 2021 - 12 Oct 2021 11 Oct 2021 - 11 Oct 2021	NESTLE	EMPLOYEES PROVIDENT FUND BOARD [SSH] EMPLOYEES PROVIDENT FUND BOARD [SSH]	47 88	22,135 22,087	9.439 9.419
08 Oct 2021 - 08 Oct 2021	NESTLE	EMPLOYEES PROVIDENT FUND BOARD [SSH]	0.6	21,999	9.381
07 Oct 2021 - 07 Oct 2021	NESTLE	EMPLOYEES PROVIDENT FUND BOARD [SSH]	-16	21,999	9.381
06 Oct 2021 - 06 Oct 2021 11 Oct 2021 - 11 Oct 2021	NESTLE	EMPLOYEES PROVIDENT FUND BOARD [SSH] TUAN HAJI MAZRU BIN MAT YUSOF [SSH]	24	22,015 1,011,087	9.388 22.906
11 Oct 2021 - 11 Oct 2021	NEXGRAM	TUAN HAJI MAZRU BIN MAT YUSOF [DIR/CEO]		1,011,087	22.906
11 Oct 2021 - 11 Oct 2021	NEXGRAM	EMEMY RESOURCES SDN BHD [SSH]	200,000	400,000	9.062
14 Oct 2021 - 14 Oct 2021	NGGB	DATO' DR KOE SENG KHENG [DIR/CEO]	500	500	0.069
07 Oct 2021 - 07 Oct 2021 07 Oct 2021 - 07 Oct 2021	NGGB OCNCASH	DATO' GAN KONG HIOK [SSH] MR TAN SIEW CHIN [DIR/CEO]	100 20	122,118 137,449	16.791 52.703
07 Oct 2021 - 07 Oct 2021	OCNCASH	MISS CHEN LEE CHEW [SSH]	20	137,449	52.703
07 Oct 2021 - 07 Oct 2021	OCNCASH	MR TAN SIEW CHIN [SSH]	20	137,449	52.703
11 Oct 2021 - 11 Oct 2021 12 Oct 2021 - 12 Oct 2021	OPCOM	DATO' ONG CHOO MENG [SSH] EMPLOYEE PROVIDENT FUND BOARD [SSH]	6,100 -42	44,344 56,514	19.231 9.11
1 Oct 2021 - 11 Oct 2021	ORIENT	EMPLOYEE PROVIDENT FUND BOARD [SSH]	-57	56,556	9.117
08 Oct 2021 - 08 Oct 2021	ORIENT	EMPLOYEE PROVIDENT FUND BOARD [SSH]	-84	56,613	9.126
06 Oct 2021 - 06 Oct 2021 11 Oct 2021 - 11 Oct 2021	ORIENT	EMPLOYEE PROVIDENT FUND BOARD [SSH] EMPLOYEES PROVIDENT FUND BOARD [SSH]	-1,376 -92	56,697 36,370	9.139 5.528
13 Oct 2021 - 13 Oct 2021	PADINI PANTECH	MISS NG LEE LEE [DIR/CEO]	-92 -497	8,909	1.157
13 Oct 2021 - 13 Oct 2021	PANTECH-WB	MISS NG LEE LEE [DIR/CEO]	-744		
13 Oct 2021 - 13 Oct 2021 07 Oct 2021 - 07 Oct 2021	PARLO PARLO	MR WING KWONG @ CHAN WING KWONG [DIR/CEO] MR YAP FU FAH [SSH]	2,643 500	13,124 56,513	3 12.94
07 Oct 2021 - 07 Oct 2021	PARLO	YAN FOONG SDN. BHD. [SSH]	500	56,513	12.94
3 Oct 2021 - 13 Oct 2021	PASUKGB	GP AUTOBAT SDN. BHD. [SSH]	30,000	260,310	22.491
13 Oct 2021 - 13 Oct 2021 08 Oct 2021 - 11 Oct 2021	PASUKGB PASUKGB	JOE HOLDING BERHAD (FORMERLY KNOWN AS GPA HOLDINGS BERHAD) [SSH] GP AUTOBAT SDN. BHD. [SSH]	30,000 34,000	260,310 230,310	22.491 19.899
08 Oct 2021 - 11 Oct 2021 08 Oct 2021 - 11 Oct 2021	PASUKGB	GP AUTOBAT SDN. BHD. [SSH] JOE HOLDING BERHAD (FORMERLY KNOWN AS GPA HOLDINGS BERHAD) [SSH]	34,000 34,000	230,310 230,310	19.899 19.899
08 Oct 2021 - 08 Oct 2021	PAVREIT	EMPLOYEES PROVIDENT FUND BOARD [SSH]	51	294,081	9.642
12 Oct 2021 - 12 Oct 2021	PBBANK	EMPLOYEES PROVIDENT FUND BOARD [SSH]	-41,413	2,840,803	14.64
11 Oct 2021 - 11 Oct 2021 08 Oct 2021 - 08 Oct 2021	PBBANK PBBANK	EMPLOYEES PROVIDENT FUND BOARD [SSH] EMPLOYEES PROVIDENT FUND BOARD [SSH]	-2,009 2,544	2,882,216 2,884,225	14.85 14.86
07 Oct 2021 - 07 Oct 2021	PBBANK	EMPLOYEES PROVIDENT FUND BOARD [SSH]	2,686	2,881,681	14.85
	PBBANK	EMPLOYEES PROVIDENT FUND BOARD [SSH]	4,339	2,878,995	14.83
	PCCS PCCS	MR CHAN CHOO SING [DIR/CEO] MR CHAN CHOO SING [SSH]	150 150	99,061 99,061	46.247
4 Oct 2021 - 14 Oct 2021		MADAM TAN KWEE KEE [SSH]	150	99,061	46.247
4 Oct 2021 - 14 Oct 2021 4 Oct 2021 - 14 Oct 2021	PCCS				42 642
4 Oct 2021 - 14 Oct 2021 4 Oct 2021 - 14 Oct 2021	PCCS PCCS	MR CHAN WEE KIANG [SSH]	150	91,274	
4 Oct 2021 - 14 Oct 2021 4 Oct 2021 - 14 Oct 2021	PCCS PCCS PCCS	MR CHAN WEE KIANG [DIR/CEO]	150	91,274	42.612
14 Oct 2021 - 14 Oct 2021 14 Oct 2021 - 14 Oct 2021	PCCS PCCS				42.612
14 Oct 2021 - 14 Oct 2021 14 Oct 2021 - 13 Oct 2021 13 Oct 2021 - 13 Oct 2021	PCCS PCCS PCCS PCCS PCCS	MR CHAN WEE KIANG [DIR/CEO] CCS CAPITAL SDN. BHD. [SSH]	150 150	91,274 89,063	42.612 41.579
4 Oct 2021 - 14 Oct 2021 4 Oct 2021 - 14 Oct 2021 3 Oct 2021 - 13 Oct 2021 2 Oct 2021 - 12 Oct 2021 2 Oct 2021 - 12 Oct 2021	PCCS PCCS PCCS PCCS PCCS PCHEM PCHEM	MR CHAN WEE KIANG [DIR/CEO] CCS CAPITAL SDN. BHD. [SSH] AMANAHRAYA TRUSTEES BERHAD - AMANAH SAHAM BUMIPUTERA ("ASB") [SSH] EMPLOYEES PROVIDENT FUND BOARD ("EPF BOARD") [SSH] AMANAHRAYA TRUSTEES BERHAD - AMANAH SAHAM BUMIPUTERA ("ASB") [SSH]	150 150 -3,098 -1,947 -3,000	91,274 89,063 414,064 574,332 417,163	42.612 41.579 5.176 7.179 5.215
4 Oct 2021 - 14 Oct 2021 4 Oct 2021 - 14 Oct 2021 3 Oct 2021 - 13 Oct 2021 2 Oct 2021 - 12 Oct 2021 2 Oct 2021 - 12 Oct 2021 1 Oct 2021 - 11 Oct 2021	PCCS PCCS PCCS PCCS PCHEM PCHEM PCHEM PCHEM	MR CHAN WEE KIANG [DIR/CEO] CCS CAPITAL SDN. BHD. [SSH] AMANAHRAYA TRUSTEES BERHAD - AMANAH SAHAM BUMIPUTERA ("ASB") [SSH] EMPLOYEES PROVIDENT FUND BOARD ("EPF BOARD") [SSH] AMANAHRAYA TRUSTEES BERHAD - AMANAH SAHAM BUMIPUTERA ("ASB") [SSH] EMPLOYEES PROVIDENT FUND BOARD ("EPF BOARD") [SSH]	150 150 -3,098 -1,947 -3,000 -3,652	91,274 89,063 414,064 574,332 417,163 576,280	42.612 41.579 5.176 7.179 5.215 7.203
4 Oct 2021 - 14 Oct 2021 4 Oct 2021 - 14 Oct 2021 3 Oct 2021 - 13 Oct 2021 2 Oct 2021 - 12 Oct 2021 1 Oct 2021 - 12 Oct 2021 1 Oct 2021 - 11 Oct 2021 1 Oct 2021 - 11 Oct 2021	PCCS PCCS PCCS PCCS PCCS PCHEM PCHEM	MR CHAN WEE KIANG [DIR/CEO] CCS CAPITAL SDN. BHD. [SSH] AMANAHRAYA TRUSTEES BERHAD - AMANAH SAHAM BUMIPUTERA ("ASB") [SSH] EMPLOYEES PROVIDENT FUND BOARD ("EPF BOARD") [SSH] AMANAHRAYA TRUSTEES BERHAD - AMANAH SAHAM BUMIPUTERA ("ASB") [SSH]	150 150 -3,098 -1,947 -3,000	91,274 89,063 414,064 574,332 417,163	42.612 41.579 5.176 7.179 5.215
4 Oct 2021 - 14 Oct 2021 4 Oct 2021 - 14 Oct 2021 3 Oct 2021 - 13 Oct 2021 2 Oct 2021 - 12 Oct 2021 1 Oct 2021 - 12 Oct 2021 1 Oct 2021 - 11 Oct 2021 1 Oct 2021 - 11 Oct 2021 8 Oct 2021 - 08 Oct 2021 8 Oct 2021 - 08 Oct 2021	PCCS PCCS PCCS PCCS PCHEM PCHEM PCHEM PCHEM PCHEM PCHEM PCHEM PCHEM PCHEM	MR CHAN WEE KIANG (DIR/CEO) CCS CAPITAL SDN. BHD. [SSH] AMANAHRAYA TRUSTEES BERHAD - AMANAH SAHAM BUMIPUTERA ("ASB") [SSH] EMPLOYEES PROVIDENT FUND BOARD ("EPF BOARD") [SSH] AMANAHRAYA TRUSTEES BERHAD - AMANAH SAHAM BUMIPUTERA ("ASB") [SSH] EMPLOYEES PROVIDENT FUND BOARD ("EPF BOARD") [SSH] AMANAHRAYA TRUSTEES BERHAD - AMANAH SAHAM BUMIPUTERA ("ASB") [SSH] EMPLOYEES PROVIDENT FUND BOARD ("EPF BOARD") [SSH] AMANAHRAYA TRUSTEES BERHAD - AMANAH SAHAM BUMIPUTERA ("ASB") [SSH]	150 150 -3,098 -1,947 -3,000 -3,652 -3,000 -55 -5,000	91,274 89,063 414,064 574,332 417,163 576,280 420,163 579,932 423,163	42.612 41.579 5.176 7.179 5.215 7.203 5.252 7.249 5.29
14 Oct 2021 - 14 Oct 2021 15 Oct 2021 - 13 Oct 2021 16 Oct 2021 - 12 Oct 2021 17 Oct 2021 - 11 Oct 2021 18 Oct 2021 - 11 Oct 2021 19 Oct 2021 - 10 Oct 2021 19 Oct 2021 - 10 Oct 2021 10 Oct 2021 - 11 Oct 2021 11 Oct 2021 - 08 Oct 2021 12 Oct 2021 - 08 Oct 2021 13 Oct 2021 - 07 Oct 2021	PCCS PCCS PCCS PCCHEM PCHEM	MR CHAN WEE KIANG (DIR/CEO) CCS CAPITAL SDN. BHD. [SSH] AMANAHRAYA TRUSTEES BERHAD - AMANAH SAHAM BUMIPUTERA ("ASB") [SSH] EMPLOYEES PROVIDENT FUND BOARD ("EPF BOARD") [SSH] AMANAHRAYA TRUSTEES BERHAD - AMANAH SAHAM BUMIPUTERA ("ASB") [SSH] EMPLOYEES PROVIDENT FUND BOARD ("EPF BOARD") [SSH] AMANAHRAYA TRUSTEES BERHAD - AMANAH SAHAM BUMIPUTERA ("ASB") [SSH] EMPLOYEES PROVIDENT FUND BOARD ("EPF BOARD") [SSH] AMANAHRAYA TRUSTEES BERHAD - AMANAH SAHAM BUMIPUTERA ("ASB") [SSH] EMPLOYEES PROVIDENT FUND BOARD ("EPF BOARD") [SSH] EMPLOYEES PROVIDENT FUND BOARD ("EPF BOARD") [SSH]	150 150 -3,098 -1,947 -3,000 -3,652 -3,000 -55 -5,000 -2,037	91,274 89,063 414,064 574,332 417,163 576,280 420,163 579,932 423,163 579,987	41.579 5.176 7.179 5.215 7.203 5.252 7.249 5.29 7.25
14 Oct 2021 - 14 Oct 2021 15 Oct 2021 - 13 Oct 2021 16 Oct 2021 - 12 Oct 2021 17 Oct 2021 - 11 Oct 2021 18 Oct 2021 - 11 Oct 2021 19 Oct 2021 - 10 Oct 2021 19 Oct 2021 - 08 Oct 2021 19 Oct 2021 - 07 Oct 2021	PCCS PCCS PCCS PCCS PCHEM PCHEM PCHEM PCHEM PCHEM PCHEM PCHEM PCHEM PCHEM	MR CHAN WEE KIANG (DIR/CEO) CCS CAPITAL SDN. BHD. [SSH] AMANAHRAYA TRUSTEES BERHAD - AMANAH SAHAM BUMIPUTERA ("ASB") [SSH] EMPLOYEES PROVIDENT FUND BOARD ("EPF BOARD") [SSH] AMANAHRAYA TRUSTEES BERHAD - AMANAH SAHAM BUMIPUTERA ("ASB") [SSH] EMPLOYEES PROVIDENT FUND BOARD ("EPF BOARD") [SSH] AMANAHRAYA TRUSTEES BERHAD - AMANAH SAHAM BUMIPUTERA ("ASB") [SSH] EMPLOYEES PROVIDENT FUND BOARD ("EPF BOARD") [SSH] AMANAHRAYA TRUSTEES BERHAD - AMANAH SAHAM BUMIPUTERA ("ASB") [SSH]	150 150 -3,098 -1,947 -3,000 -3,652 -3,000 -55 -5,000	91,274 89,063 414,064 574,332 417,163 576,280 420,163 579,932 423,163	42.612 41.579 5.176 7.179 5.215 7.203 5.252 7.249 5.29
36 Oct 2021 - 06 Oct 2021 14 Oct 2021 - 14 Oct 2021 15 Oct 2021 - 12 Oct 2021 12 Oct 2021 - 12 Oct 2021 10 Oct 2021 - 11 Oct 2021 11 Oct 2021 - 11 Oct 2021 10 Oct 2021 - 10 Oct 2021 10 Oct 2021 - 08 Oct 2021 10 Oct 2021 - 07 Oct 2021 10 Oct 2021 - 07 Oct 2021 10 Oct 2021 - 07 Oct 2021 11 Oct 2021 - 08 Oct 2021 11 Oct 2021 - 07 Oct 2021 11 Oct 2021 - 07 Oct 2021 11 Oct 2021 - 07 Oct 2021 11 Oct 2021 - 08 Oct 2021 11 Oct 2021 - 08 Oct 2021 11 Oct 2021 - 08 Oct 2021	PCCS PCCS PCCS PCHEM PCHEM	MR CHAN WEE KIANG (DIR/CEO) CCS CAPITAL SDN. BHD. [SSH] AMANAHRAYA TRUSTEES BERHAD - AMANAH SAHAM BUMIPUTERA ("ASB") [SSH] EMPLOYEES PROVIDENT FUND BOARD ("EPF BOARD") [SSH] AMANAHRAYA TRUSTEES BERHAD - AMANAH SAHAM BUMIPUTERA ("ASB") [SSH] EMPLOYEES PROVIDENT FUND BOARD ("EPF BOARD") [SSH] AMANAHRAYA TRUSTEES BERHAD - AMANAH SAHAM BUMIPUTERA ("ASB") [SSH] EMPLOYEES PROVIDENT FUND BOARD ("EPF BOARD") [SSH] AMANAHRAYA TRUSTEES BERHAD - AMANAH SAHAM BUMIPUTERA ("ASB") [SSH] EMPLOYEES PROVIDENT FUND BOARD ("EPF BOARD") [SSH] EMPLOYEES PROVIDENT FUND BOARD ("EPF BOARD") [SSH] EMPLOYEES PROVIDENT FUND BOARD ("EPF BOARD") [SSH] AMANAHRAYA TRUSTEES BERHAD - AMANAH SAHAM BUMIPUTERA ("ASB") [SSH] EMPLOYEES PROVIDENT FUND BOARD ("EPF BOARD") [SSH]	150 -3,098 -1,947 -3,000 -3,652 -3,000 -55 -5,000 -2,037 -2,000	91,274 89,063 414,064 574,332 417,163 576,280 420,163 579,932 423,163 579,987 428,163	42.612 41.579 5.176 7.179 5.215 7.203 5.252 7.249 5.29 7.25 5.252 7.25

Disclaimer: The Information in Insider Activity is extracted from www.shareinvestor.com/fundamental/insider trades. The information on this page is provided as a service to readers. It does not constitute financial advice and/or any investment recommendations. We assume no liability for damages resulting from or arising out of the use of such information. Whilst every effort is made to ensure accuracy, the information presented is not the official record of shareholder filings. Readers are advised to read the original filings on the Bursa Malaysia website at www.bursamalaysia.com

ective Change Date	Stock Name	Buyer/ Seller Name [Classification]	Bought / (Sold) ['000] Total	No. of Sha Trade	ares After ['000] % Held	Effective Change Date	Stock Name	Buyer/ Seller Name (Classification)	Bought / (Sold) ['000] Total	No. of Sha Trade Total	
Oct 2021 - 11 Oct 2021	PERSTIM	MITSUI & CO. LTD. [SSH]	-6	9,396	7.278	13 Oct 2021 - 13 Oct 2021	знн	MR TAN SIONG SUN [DIR/CEO]		3,024	3
ct 2021 - 12 Oct 2021	PETDAG PETGAS	EMPLOYEES PROVIDENT FUND BOARD [SSH] EMPLOYEES PROVIDENT FUND BOARD ("EPF BOARD") [SSH]	35 193	109,828 264,743	11.055 13.379	13 Oct 2021 - 13 Oct 2021	SIME	AMANAHRAYA TRUSTEES BERHAD - AMANAH SAHAM BUMIPUTERA [SSH]	-3,000	2,807,000 2,810,000	
ct 2021 - 12 Oct 2021 ct 2021 - 11 Oct 2021	PETGAS	EMPLOYEES PROVIDENT FUND BOARD ("EPF BOARD") [SSH]	195	264,745	13.379	12 Oct 2021 - 12 Oct 2021 11 Oct 2021 - 11 Oct 2021	SIME	AMANAHRAYA TRUSTEES BERHAD - AMANAH SAHAM BUMIPUTERA [SSH] EMPLOYEES PROVIDENT FUND BOARD [SSH]	1,000	614,179	
ct 2021 - 12 Oct 2021	PETGAS	KUMPULAN WANG PERSARAAN (DIPERBADANKAN) (KWAP) [SSH]	-158	208,688	10.546	11 Oct 2021 - 11 Oct 2021	SIME	AMANAHRAYA TRUSTEES BERHAD - AMANAH SAHAM BUMIPUTERA [SSH]	-1,300	2,813,700	
oct 2021 - 08 Oct 2021	PETGAS	EMPLOYEES PROVIDENT FUND BOARD ("EPF BOARD") [SSH]	331	264,360	13.36	12 Oct 2021 - 12 Oct 2021	SIMEPLT	KUMPULAN WANG PERSARAAN (DIPERBADANKAN) [SSH]	-129	448,712	
oct 2021 - 11 Oct 2021	PETGAS PETGAS	KUMPULAN WANG PERSARAAN (DIPERBADANKAN) (KWAP) [SSH] EMPLOYEES PROVIDENT FUND BOARD ("EPF BOARD") [SSH]	-12 238	208,846	10.554	11 Oct 2021 - 11 Oct 2021 08 Oct 2021 - 08 Oct 2021	SIMEPLT	EMPLOYEES PROVIDENT FUND BOARD [SSH] EMPLOYEES PROVIDENT FUND BOARD [SSH]	-876	1,131,661	_
Oct 2021 - 06 Oct 2021	PETGAS	EMPLOYEES PROVIDENT FUND BOARD ("EPF BOARD") [SSH]	416	263,791	13.331	07 Oct 2021 - 07 Oct 2021	SIMEPLT	EMPLOYEES PROVIDENT FUND BOARD [35H]	-1,924	1,133,450	-
Oct 2021 - 12 Oct 2021	РРВ	EMPLOYEES PROVIDENT FUND BOARD [SSH]	-30	177,827	12.5	06 Oct 2021 - 06 Oct 2021	SIMEPLT	EMPLOYEES PROVIDENT FUND BOARD [SSH]	-9,807	1,135,374	
Oct 2021 - 11 Oct 2021	PPB	EMPLOYEES PROVIDENT FUND BOARD [SSH]	-27	177,857	12.502	12 Oct 2021 - 12 Oct 2021	SIMEPROP	EMPLOYEES PROVIDENT FUND BOARD [SSH]	380	639,894	
Oct 2021 - 08 Oct 2021 Oct 2021 - 07 Oct 2021	PPB PPB	EMPLOYEES PROVIDENT FUND BOARD [SSH] EMPLOYEES PROVIDENT FUND BOARD [SSH]	-26	177,884	12.504	11 Oct 2021 - 11 Oct 2021 11 Oct 2021 - 11 Oct 2021	SIMEPROP	EMPLOYEES PROVIDENT FUND BOARD [SSH] DATO' SRI ANNE TEO [DIR/CEO]	350	639,515 493	_
Oct 2021 - 06 Oct 2021	РРВ	EMPLOYEES PROVIDENT FUND BOARD [SSH]	-392	178,333	12.536	08 Oct 2021 - 11 Oct 2021	sjc	CIMB COMMERCE TRUSTEE BERHAD [SSH]	-103	3,897	-
Oct 2021 - 12 Oct 2021	PTRANS	DATO' SRI CHEONG KONG FITT [SSH]	150	193,723	30.521	08 Oct 2021 - 08 Oct 2021	SJC	DATO' SRI ANNE TEO [DIR/CEO]	-4,082	1,873	
Oct 2021 - 12 Oct 2021	PTRANS	DATO' SRI CHEONG KONG FITT [DIR/CEO]	150	193,723	30.521	08 Oct 2021 - 08 Oct 2021	SJC	DATO' SRI ANNE TEO [SSH]	-4,082		
Oct 2021 - 12 Oct 2021 Oct 2021 - 12 Oct 2021	PTRANS PTRANS	DATIN SRI LIM SOW KENG [SSH] CBS LINK SDN BHD [SSH]	-56,420	193,723 57,607	30.52 9.076	11 Oct 2021 - 11 Oct 2021	SJC	DATIN LEE NAI YEE [DIR/CEO]	-105	6,398	
Oct 2021 - 13 Oct 2021	PUC	MADAM CHEOW SOOK MEI [SSH]	-7,000	93,636	7.49	11 Oct 2021 - 11 Oct 2021 14 Oct 2021 - 14 Oct 2021	SJC	DATIN LEE NAI YEE [SSH] KUMPULAN WANG PERSARAAN (DIPERBADANKAN) [SSH]	-105	6,398 148,105	-
Oct 2021 - 11 Oct 2021	PUC	ENCIK WAN HAZREEK PUTRA HUSSAIN YUSUF [DIR/CEO]	-500	44,425	3.554	11 Oct 2021 - 11 Oct 2021	SKPRES	KUMPULAN WANG PERSARAAN (DIPERBADANKAN) [SSH]	80	147,962	
Sep 2021 - 07 Oct 2021	PUC	ENCIK WAN HAZREEK PUTRA HUSSAIN YUSUF [DIR/CEO]	-1,350	44,925	3.594	08 Oct 2021 - 08 Oct 2021	SKPRES	KUMPULAN WANG PERSARAAN (DIPERBADANKAN) [SSH]	-171	147,881	
Oct 2021 - 12 Oct 2021	QL	EMPLOYEES PROVIDENT FUND BOARD [SSH]	-567	190,765	7.839	08 Oct 2021 - 08 Oct 2021	SLVEST-WA	MISS FONG SHIN NI [DIR/CEO]	-8	L	
Oct 2021 - 11 Oct 2021 Oct 2021 - 08 Oct 2021	QL	EMPLOYEES PROVIDENT FUND BOARD [SSH] EMPLOYEES PROVIDENT FUND BOARD [SSH]	-10	191,332 191,274	7.862	14 Oct 2021 - 14 Oct 2021	SMETRIC	LAW SEEH KEY [DIR/CEO]	1,500	179,175	_
Oct 2021 - 11 Oct 2021	QL	CHIA SONG KUN [SSH]	168	1,004,156	41.261	14 Oct 2021 - 14 Oct 2021 11 Oct 2021 - 13 Oct 2021	SMILE	LAW SEEH KEY [SSH] DATO DR. WONG RUEN YUAN [SSH]	250	179,175	-
Oct 2021 - 11 Oct 2021	QL	CHIA SONG KUN [DIR/CEO]	168	1,004,156	41.261	11 Oct 2021 - 13 Oct 2021	SMILE	DATO DR. WONG RUEN YUAN [DIR/CEO]	250	130,271	1
Oct 2021 - 11 Oct 2021	QL	CHIA SEONG POW [DIR/CEO]	168	296,399	12.179	11 Oct 2021 - 13 Oct 2021	SMILE	DATIN WONG CHIEN YUE [DIR/CEO]	250	129,926	
Oct 2021 - 11 Oct 2021	QL	CHIA SEONG POW [SSH]	168	296,399	12.179	11 Oct 2021 - 13 Oct 2021	SMILE	DATIN WONG CHIEN YUE [SSH]	250	129,926	
Oct 2021 - 11 Oct 2021 Oct 2021 - 11 Oct 2021	QL QL	CHIA SEONG FATT [SSH] CHIA SEONG FATT [DIR/CEO]	168	290,092	11.92 11.92	11 Oct 2021 - 13 Oct 2021 08 Oct 2021 - 08 Oct 2021	SMILE	SMILE-LINK RESOURCES (M) SDN BHD [SSH] DATO DR. WONG RUEN YUAN [SSH]	250	112,969	4
Oct 2021 - 07 Oct 2021	QL	EMPLOYEES PROVIDENT FUND BOARD [SSH]	-283	191,284	7.86	08 Oct 2021 - 08 Oct 2021 08 Oct 2021 - 08 Oct 2021	SMILE	DATO DR. WONG RUEN YUAN [DIR/CEO]	50	130,021	F
Oct 2021 - 06 Oct 2021	QL	EMPLOYEES PROVIDENT FUND BOARD [SSH]	-5	191,567	7.872	08 Oct 2021 - 08 Oct 2021	SMILE	DATIN WONG CHIEN YUE [SSH]	50	129,676	
Oct 2021 - 13 Oct 2021	RGTBHD	DATO' IR LOW KENG KOK [DIR/CEO]	2,000	2,000	0.301	08 Oct 2021 - 08 Oct 2021	SMILE	DATIN WONG CHIEN YUE [DIR/CEO]	50	129,676	
Oct 2021 - 12 Oct 2021 Oct 2021 - 12 Oct 2021	RGTBHD	VERTICAL PORTAL SDN BHD [SSH]	-20,000	58,000	8.716 8.716	08 Oct 2021 - 08 Oct 2021 12 Oct 2021 - 14 Oct 2021	SMILE SNTORIA	SMILE-LINK RESOURCES (M) SDN BHD [SSH] DATO GAN KIM LEONG [DIR/CEO]	50 70	112,719 300,287	
Oct 2021 - 12 Oct 2021	RGTBHD	KWAN YEE FAI [SSH]	-20,000	58,000	8.716	12 Oct 2021 - 14 Oct 2021 12 Oct 2021 - 14 Oct 2021	SNTORIA	DATO GAN KIM LEONG [DIR/CEO] DATO GAN KIM LEONG [SSH]	70	300,287	-
Oct 2021 - 12 Oct 2021	RGTBHD	DR OOI HUN PIN [DIR/CEO]	500	500	0.075	08 Oct 2021 - 11 Oct 2021	SNTORIA	DATO GAN KIM LEONG [SSH]	33	300,217	۲
Oct 2021 - 12 Oct 2021	RHBBANK	EMPLOYEES PROVIDENT FUND BOARD [SSH]	67	1,681,468	41.33	08 Oct 2021 - 11 Oct 2021	SNTORIA	DATO GAN KIM LEONG [DIR/CEO]	33	300,217	
Oct 2021 - 13 Oct 2021	RHBBANK	KUMPULAN WANG PERSARAAN (DIPERBADANKAN) [SSH]	-800	252,200	6.199	11 Oct 2021 - 11 Oct 2021	SOLUTN	ENCIK ZAINUDDIN BIN MUHAMAD [DIR/CEO]	-264	2,000	
Oct 2021 - 11 Oct 2021 Oct 2021 - 08 Oct 2021	RHBBANK	EMPLOYEES PROVIDENT FUND BOARD [SSH] EMPLOYEES PROVIDENT FUND BOARD [SSH]	-1,500	1,681,401	41.329	14 Oct 2021 - 14 Oct 2021 12 Oct 2021 - 12 Oct 2021	SPSETIA	KUMPULAN WANG PERSARAAN (DIPERBADANKAN) [SSH] EMPLOYEES PROVIDENT FUND BOARD [SSH]	2,634 876	414,394 246,845	-
Oct 2021 - 07 Oct 2021	RHBBANK	EMPLOYEES PROVIDENT FUND BOARD [SSH]	526	1,683,702	41.385	13 Oct 2021 - 13 Oct 2021	SPSETIA	KUMPULAN WANG PERSARAAN (DIPERBADANKAN) [SSH]	-2,000	411,760	-
Oct 2021 - 06 Oct 2021	RHBBANK	EMPLOYEES PROVIDENT FUND BOARD [SSH]	1,000	1,683,176	41.372	11 Oct 2021 - 11 Oct 2021	SPSETIA	EMPLOYEES PROVIDENT FUND BOARD [SSH]	237	245,969	
Oct 2021 - 15 Oct 2021	RHONEMA	DR LIM BAN KEONG [SSH]	-4,342	85,675	42.654	12 Oct 2021 - 12 Oct 2021	SPSETIA	KUMPULAN WANG PERSARAAN (DIPERBADANKAN) [SSH]	-935	413,760	
Oct 2021 - 15 Oct 2021 Oct 2021 - 15 Oct 2021	RHONEMA	DR LIM BAN KEONG [DIR/CEO] MR FOONG KAM WENG [SSH]	-4,342 2,315	85,675	42.654	08 Oct 2021 - 08 Oct 2021 07 Oct 2021 - 07 Oct 2021	SPSETIA	EMPLOYEES PROVIDENT FUND BOARD [SSH]	28	245,732	_
Oct 2021 - 15 Oct 2021	RHONEMA	MR FOOING KAM WENG [35F] MR FOOING KAM WENG [DIR/CEO]	2,315	83,766	41.704	06 Oct 2021 - 06 Oct 2021	SPSETIA	EMPLOYEES PROVIDENT FUND BOARD [SSH] EMPLOYEES PROVIDENT FUND BOARD [SSH]	960	245,703 245,631	-
Oct 2021 - 15 Oct 2021	RHONEMA	DR YIP LAI SIONG [SSH]	2,027	81,808	40.729	13 Oct 2021 - 13 Oct 2021	SUBUR	DATUK TIONG THAI KING [DIR/CEO]	987	987	
Oct 2021 - 15 Oct 2021	RHONEMA	DR YIP LAI SIONG [DIR/CEO]	2,027	81,808	40.729	06 Oct 2021 - 06 Oct 2021	SUBUR	TAN SRI DATUK SIR DIONG HIEW KING @ TIONG HIEW KING [SSH]	2	72,432	
Oct 2021 - 14 Oct 2021 Oct 2021 - 14 Oct 2021	RHONEMA RHONEMA	DR LIM BAN KEONG [DIR/CEO]	-18,077	90,017	44.816 44.816	07 Oct 2021 - 07 Oct 2021	SUNREIT	EMPLOYEES PROVIDENT FUND BOARD [SSH]	100	524,006	
Oct 2021 - 14 Oct 2021 Oct 2021 - 14 Oct 2021	RHONEMA	DR LIM BAN KEONG [SSH] MR FOONG KAM WENG [DIR/CEO]	-18,077	90,017 81,452	40.551	08 Oct 2021 - 08 Oct 2021 07 Oct 2021 - 11 Oct 2021	SUNWAY SUNWAY-PA	EMPLOYEES PROVIDENT FUND BOARD [SSH] TAN SRI DATO' SERI DR JEFFREY CHEAH FOOK LING AO [DIR/CEO]	253	413,828 659,369	-
Oct 2021 - 14 Oct 2021	RHONEMA	MR FOONG KAM WENG [SSH]	-18,077	81,452	40.551	07 Oct 2021 - 11 Oct 2021	SUNWAY-PA	MADAM SARENA CHEAH YEAN TIH [DIR/CEO]	29,624	658,540	
Oct 2021 - 14 Oct 2021	RHONEMA	DR YIP LAI SIONG [SSH]	-18,077	79,781	39.719	11 Oct 2021 - 11 Oct 2021	SUPERMX	DATO' TING HENG PENG [DIR/CEO]	-300	14,529	
Oct 2021 - 14 Oct 2021	RHONEMA	DR YIP LAI SIONG [DIR/CEO]	-18,077	79,781	39.719	06 Oct 2021 - 06 Oct 2021	SUPERMX	DATO TING HENG PENG [DIR/CEO]	-700	14,829	
Oct 2021 - 14 Oct 2021 Aug 2021 - 30 Aug 2021	RHONEMA RL-WA	BLUE ADVANTAGE SDN. BHD. [SSH] DATO' WAN HASSAN BIN MOHD JAMIL [DIR/CEO]	-100	9,089	37.654	12 Oct 2021 - 12 Oct 2021 12 Oct 2021 - 12 Oct 2021	SYF SYF	DATO' SRI CHEE HONG LEONG JP [DIR/CEO] DATO' SRI CHEE HONG LEONG JP [SSH]	500	39,557 39,557	_
Aug 2021 - 16 Aug 2021	RL-WA	DATO' WAN HASSAN BIN MOHD JAMIL [DIR/CEO]	-4,460	9,189	12.897	11 Oct 2021 - 11 Oct 2021	SYF	DATO'SRI CHEE HONG LEONG JP (DR/CEO)	500	39,057	+
Aug 2021 - 11 Aug 2021	RL-WA	DATO' WAN HASSAN BIN MOHD JAMIL [DIR/CEO]	-243	13,649	19.157	11 Oct 2021 - 11 Oct 2021	SYF	DATO' SRI CHEE HONG LEONG JP [SSH]	500	39,057	
Oct 2021 - 08 Oct 2021	SAB	LEMBAGA TABUNG HAJI [SSH]	-100	17,484	12.768	08 Oct 2021 - 08 Oct 2021	SYSCORP	MR LING CHIONG SIENG [SSH]	-300	664,178	
Oct 2021 - 14 Oct 2021	SCIB	DATU HAJI MOHIDIN BIN HAJI ISHAK [DIR/CEO]	10	519	0.089	12 Oct 2021 - 12 Oct 2021	TAKAFUL	EMPLOYEES PROVIDENT FUND BOARD [SSH]	-949	103,751	
Oct 2021 - 13 Oct 2021 Oct 2021 - 12 Oct 2021	SCNWOLF-WA	MR LAU TIANG HUA [DIR/CEO] MR LAU TIANG HUA [DIR/CEO]	-105	1,290	2.459	11 Oct 2021 - 11 Oct 2021 07 Oct 2021 - 07 Oct 2021	TAKAFUL	EMPLOYEES PROVIDENT FUND BOARD [SSH]	-2,898	104,805 236,109	-
Oct 2021 - 11 Oct 2021	SCNWOLF-WA	MR LAU TIANG HUA [DIR/CEO]	-20	1,434	2.733	08 Oct 2021 - 08 Oct 2021	TAKAFUL	EMPLOYEES PROVIDENT FUND BOARD [SSH]	64,254	107,702	-
Oct 2021 - 11 Oct 2021	SCOPE	MR TAN CHOON HEONG [DIR/CEO]	-35,178			07 Oct 2021 - 07 Oct 2021	TAKAFUL	KUMPULAN WANG PERSARAAN (DIPERBADANKAN) [SSH]	16,847	55,914	
Oct 2021 - 13 Oct 2021	SDS	MR TAN YONG THYE [SSH]	-150	20,540	5.061	07 Oct 2021 - 07 Oct 2021	TAKAFUL	BIMB HOLDINGS BERHAD [SSH]	-491,548		
Oct 2021 - 14 Oct 2021	SEACERA SEACERA	FINTEC GLOBAL BERHAD [SSH]	18,000	153,365 61,092	25.469 10.146	11 Oct 2021 - 13 Oct 2021	TAWIN	MR TAN POO CHUAN [DIR/CEO]	3,000	127,961	4
Oct 2021 - 14 Oct 2021 Oct 2021 - 13 Oct 2021	SEACERA	FINTEC GLOBAL LIMITED [SSH] FINTEC GLOBAL BERHAD [SSH]	18,000	135,365	22.48	27 Aug 2021 - 11 Oct 2021 27 Aug 2021 - 11 Oct 2021	TAWIN TAWIN	DATO' YEO BOON LEONG JP [SSH] DATO' YEO BOON LEONG JP [DIR/CEO]	4,698	378,541 378,541	-
Oct 2021 - 13 Oct 2021	SEACERA	FINTEC GLOBAL LIMITED [SSH]	12,000	43,092	7.156	12 Oct 2021 - 14 Oct 2021	TCHONG	DATO' TAN HENG CHEW [DIR/CEO]	21	322,713	
Oct 2021 - 12 Oct 2021	SEACERA	FINTEC GLOBAL LIMITED [SSH]	19,000	31,092	5.164	12 Oct 2021 - 14 Oct 2021	TCHONG	DATO' (DR) KHOR SWEE WAH @ KOH BEE LENG [DIR/CEO]	21	322,713	
Oct 2021 - 12 Oct 2021	SEACERA	FINTEC GLOBAL BERHAD [SSH]	19,000	123,365	20.487	12 Oct 2021 - 14 Oct 2021	TCHONG	DATO' TAN HENG CHEW [SSH]	21	308,153	
Oct 2021 - 11 Oct 2021 Oct 2021 - 12 Oct 2021	SEACERA SEEHUP	FINTEC GLOBAL BERHAD [SSH] DATO LEE HEAN GUAN [SSH]	12,092	104,365 28,496	17.332 35.597	12 Oct 2021 - 12 Oct 2021 07 Oct 2021 - 07 Oct 2021	TECHBND TECHNAX	MR LEE SENG THYE [DIR/CEO] DATUK LIM CHIH LI @ LIN ZHILI [DIR/CEO]	-4,500	1,850	
Det 2021 - 12 Oct 2021	SEEHUP	MR LEE HEAN HUAT [DIR/CEO]	180	12,943	16.168	12 Oct 2021 - 12 Oct 2021	TENAGA	EMPLOYEES PROVIDENT FUND BOARD [SSH]	-500	963,569	F
Oct 2021 - 12 Oct 2021	SEEHUP	MR LEE HEAN HUAT [SSH]	180	10,318	12.889	13 Oct 2021 - 13 Oct 2021	TENAGA	KUMPULAN WANG PERSARAAN (DIPERBADANKAN) [SSH]	-238	422,757	
Oct 2021 - 12 Oct 2021	SEEHUP	MR LEE HEAN TEIK [SSH]	180	9,996	12.487	11 Oct 2021 - 11 Oct 2021	TENAGA	EMPLOYEES PROVIDENT FUND BOARD [SSH]	-600	963,994	
Oct 2021 - 12 Oct 2021 Oct 2021 - 12 Oct 2021	SEEHUP	MR LEE HEAN SENG [SSH] MR LEE HEAN BENG [SSH]	180	9,981 9,948	12.469 12.427	08 Oct 2021 - 08 Oct 2021 07 Oct 2021 - 07 Oct 2021	TENAGA TENAGA	EMPLOYEES PROVIDENT FUND BOARD [SSH] EMPLOYEES PROVIDENT FUND BOARD [SSH]	-300	964,594 964,894	
Oct 2021 - 12 Oct 2021	SEEHUP	HEAN BROTHERS HOLDINGS SDN BHD [SSH]	180	9,543	11.921	06 Oct 2021 - 06 Oct 2021	TENAGA	EMPLOYEES PROVIDENT FUND BOARD [SSH] EMPLOYEES PROVIDENT FUND BOARD [SSH]	-300	965,194	F
Oct 2021 - 11 Oct 2021	SEEHUP	DATO LEE HEAN GUAN [SSH]	350	28,316	35.372	13 Oct 2021 - 14 Oct 2021	TFP	DATUK CHU BOON TIONG [DIR/CEO]	754	8,154	
Oct 2021 - 11 Oct 2021	SEEHUP	DATIN CHAN KOOI CHENG [SSH]	350	12,545	15.671	12 Oct 2021 - 12 Oct 2021	TFP	DATUK CHU BOON TIONG [DIR/CEO]	500	7,400	
Oct 2021 - 11 Oct 2021	SEEHUP	LHG HOLDINGS SDN BHD [SSH]	350	12,445 525 192	15.546	12 Oct 2021 - 13 Oct 2021	THETA	LEMBAGA TABUNG HAJI [SSH]	-5,470	35,709	
Oct 2021 - 13 Oct 2021 Oct 2021 - 08 Oct 2021	SEM SEM	TAN SRI DATO' SERI VINCENT TAN CHEE YIOUN [SSH] TAN SRI DATO' SERI VINCENT TAN CHEE YIOUN [SSH]	22	525,192 525,170	46.629	11 Oct 2021 - 14 Oct 2021 11 Oct 2021 - 14 Oct 2021	THETA THETA	ARCADIA ACRES SDN BHD [SSH] ENCIK ZAINAL 'ABIDIN BIN ABD JALIL [DIR/CEO]	-13,000	19,500 19,500	4
Oct 2021 - 08 Oct 2021	SENTRAL	EMPLOYEES PROVIDENT FUND BOARD [SSH]	-734	128,402	11.98	11 Oct 2021 - 14 Oct 2021	ТНЕТА	ENCIK ZANAL ABIDIN BIN ABD JALIL [DIRCEO] ENCIK ZANAL 'ABIDIN BIN ABD JALIL [SSH]	-13,000	19,500	A
JCC 2021 - 08 OCC 2021	SERBADK	DATUK ABDUL KADIER SAHIB [SSH]	1,330	605,831	16.331	11 Oct 2021 - 11 Oct 2021	TIGER	MR GOH CHING MUN [SSH]	59,750	303,707	
	SERBADK	DATUK ABDUL KADIER BIN SAHIB [DIR/CEO]	1,330	605,831	16.331	11 Oct 2021 - 11 Oct 2021	TIGER	DATIN SEK CHIAN NEE [DIR/CEO]	145,953	365,890	
Det 2021 - 11 Oct 2021 Det 2021 - 11 Oct 2021	SERBADK	DATO' AWANG DAUD BIN AWANG PUTERA [DIR/CEO] ABERDEEN ASSET MANAGEMENT PLC [SSH]	-1,330	9,904	0.267	11 Oct 2021 - 11 Oct 2021	TIGER	DATIN SEK CHIAN NEE [SSH]	145,953	365,890	
Oct 2021 - 11 Oct 2021 Oct 2021 - 11 Oct 2021 Oct 2021 - 11 Oct 2021	SHANG		-21	35,081	7.973	11 Oct 2021 - 11 Oct 2021 11 Oct 2021 - 11 Oct 2021	TIGER	MISS TAN LEE CHIN [DIR/CEO] MISS TAN LEE CHIN [SSH]	145,953	365,890 365,890	4
Det 2021 - 11 Oct 2021 Det 2021 - 11 Oct 2021	SHANG SHANG	ABRDN PLC (FORMERLY KNOWN AS STANDARD LIFE ABERDEEN PLC) [SSH]	-21	35,081						1	
Oct 2021 - 11 Oct 2021 Oct 2021 - 13 Oct 2021			-21 -21	35,081 28,430	6.461	11 Oct 2021 - 11 Oct 2021	TIGER	DATO' TAN WEI LIAN [SSH]	145,953	365,890	
Oct 2021 - 11 Oct 2021 Oct 2021 - 11 Oct 2021 Oct 2021 - 11 Oct 2021 Oct 2021 - 13 Oct 2021	SHANG	ABRDN PLC (FORMERLY KNOWN AS STANDARD LIFE ABERDEEN PLC) [SSH]				11 Oct 2021 - 11 Oct 2021 11 Oct 2021 - 11 Oct 2021	TIGER TIGER	DATO' TAN WEI LIAN [SSH] DATO' TAN WEI LIAN [DIR/CEO]	-	365,890 365,890	
bct 2021 - 11 Oct 2021 bct 2021 - 11 Oct 2021 bct 2021 - 11 Oct 2021 bct 2021 - 13 Oct 2021 bct 2021 - 12 Oct 2021 bct 2021 - 12 Oct 2021	SHANG SHANG SHANG SHANG	ABRDN PLC (FORMERLY KNOWN AS STANDARD LIFE ABERDEEN PLC) [SSH] ABERDEEN STANDARD INVESTMENTS (ASIA) LIMITED [SSH] ABRDN PLC (FORMERLY KNOWN AS STANDARD LIFE ABERDEEN PLC) [SSH] ABERDEEN ASSET MANAGEMENT PLC [SSH]	-21 -130 -130	28,430 35,102 35,102	6.461 7.978 7.978	11 Oct 2021 - 11 Oct 2021 14 Oct 2021 - 14 Oct 2021	TIGER TIMECOM	DATO' TAN WEI LIAN [DIR/CEO] KUMPULAN WANG PERSARAAN (DIPERBADANKAN) ("KWAP") [SSH]	145,953 145,953 100	365,890 92,861	
Act 2021 - 11 Oct 2021 Act 2021 - 11 Oct 2021 Act 2021 - 11 Oct 2021 Act 2021 - 13 Oct 2021	SHANG SHANG SHANG	ABRDN PLC (FORMERLY KNOWN AS STANDARD LIFE ABERDEEN PLC) [SSH] ABERDEEN STANDARD INVESTMENTS (ASIA) LIMITED [SSH] ABRDN PLC (FORMERLY KNOWN AS STANDARD LIFE ABERDEEN PLC) [SSH]	-21 -130	28,430 35,102	6.461 7.978	11 Oct 2021 - 11 Oct 2021	TIGER	DATO' TAN WEI LIAN [DIR/CEO]	145,953	365,890	

Disclaimer: The Information in Insider Activity is extracted from www.shareinvestor.com/fundamental/insider trades. The information on this page is provided as a service to readers. It does not constitute financial advice and/or any investment recommendations. We assume no liability for damages resulting from or arising out of the use of such information. Whilst every effort is made to ensure accuracy, the information presented is not the official record of shareholder filings. Readers are advised to read the original filings on the Bursa Malaysia website at www.bursamalaysia.com

			Bought / (Sold)	No. of Sha		Notice Period is 10 (October - 16 O	tober 2021	Deurstet		
Effective Change Date	Stock Name	Buyer/ Seller Name [Classification]	['000]	Trade		Effective Change Date	Stock Name	Ruwer/ Seller Name (Classification)	Bought / (Sold)	No. of Shares Aft Trade ('000)	
08 Oct 2021 - 08 Oct 2021	TIMECOM	EMPLOYEES PROVIDENT FUND BOARD [SSH]	Total	Total 203,584	% Held	Effective Change Date	Stock Name	Buyer/ Seller Name [Classification]	['000] Total	Total	% Held
07 Oct 2021 - 07 Oct 2021	TIMECOM	EMPLOYEES PROVIDENT FUND BOARD [SSH]	-23	203,567	11.151	06 Oct 2021 - 06 Oct 2021	UTDPLT	EMPLOYEES PROVIDENT FUND BOARD [SSH]	-171	52,916	12.758
07 Oct 2021 - 08 Oct 2021	TIMECOM	MR PATRICK CORSO [SSH]	-144	540.405	29.601	11 Oct 2021 - 11 Oct 2021	VC	MADAM CHAN SWEE YING [DIR/CEO]	-35.000		
07 Oct 2021 - 08 Oct 2021	TIMECOM	MR PATRICK CORSO [35/1]	-144	540,405	29.601	14 Oct 2021 - 15 Oct 2021	VS	MR BEH CHERN WEI [DIR/CEO]	-600	131,717	3.451
07 Oct 2021 - 08 Oct 2021	TIMECOM	MR FATRICK CORSO [DIRCEO] MR LEE GUAN HONG [DIRCEO]	-401	2.602	0.143	11 Oct 2021 - 11 Oct 2021	VS	EMPLOYEES PROVIDENT FUND BOARD [SSH]	545	201,516	5.28
06 Oct 2021 - 06 Oct 2021	TIMECOM	EMPLOYEES PROVIDENT FUND BOARD [SSH]	-401	2,002	11.152	06 Oct 2021 - 06 Oct 2021	VS	EMPLOYEES PROVIDENT FUND BOARD [SSH]	-816	200,971	5.266
14 Oct 2021 - 14 Oct 2021	TM	KUMPULAN WANG PERSARAAN (DIPERBADANKAN) [SSH]	129	383,232	10.155	15 Oct 2021 - 15 Oct 2021	VS-WB	DATO GAN TIONG SIA [DIR/CEO]	-113	7,587	0.996
12 Oct 2021 - 12 Oct 2021	TM	EMPLOYEE PROVIDENT FUND BOARD (EPF BOARD) [SSH]	-668	680,979	18.045	12 Oct 2021 - 14 Oct 2021	VS-WB	DATUK BEH KIM LING (DIR/CEO)	600	109,382	14.354
13 Oct 2021 - 13 Oct 2021	TM		23	383,104	10.152	11 Oct 2021 - 12 Oct 2021	WIDAD	TAN SRI MUHAMMAD IKMAL OPAT BIN ABDULLAH [SSH]	20,000	1,459,417	53.332
11 Oct 2021 - 11 Oct 2021	TM	KUMPULAN WANG PERSARAAN (DIPERBADANKAN) [SSH]	1,600	681,647	18.063	12 Oct 2021 - 12 Oct 2021	WIDETEC	MR WONG THEAN SOON ISSH1	20,000	14.331	32.022
12 Oct 2021 - 12 Oct 2021	TM	EMPLOYEE PROVIDENT FUND BOARD (EPF BOARD) [SSH]	495	383,081	10.151	12 Oct 2021 - 12 Oct 2021	WIDETEC	ASIA INTERNET HOLDINGS SDN BHD [SSH]		5.524	12.344
	TM		240						-170	2.841	6.348
11 Oct 2021 - 11 Oct 2021	ТМ	KUMPULAN WANG PERSARAAN (DIPERBADANKAN) [SSH]	240	382,586	10.138	12 Oct 2021 - 12 Oct 2021	WIDETEC	DISTINCT RICH SDN BHD [SSH]	-170	14.331	
08 Oct 2021 - 08 Oct 2021 07 Oct 2021 - 07 Oct 2021	ТМ	EMPLOYEE PROVIDENT FUND BOARD (EPF BOARD) [SSH]	23	680,047	18.021	08 Oct 2021 - 08 Oct 2021	WIDETEC	MR WONG THEAN SOON [SSH]			32.022
		EMPLOYEE PROVIDENT FUND BOARD (EPF BOARD) [SSH]		680,023		08 Oct 2021 - 08 Oct 2021	WIDETEC	ASIA INTERNET HOLDINGS SDN BHD [SSH]		5,524	12.344
08 Oct 2021 - 08 Oct 2021	TM	KUMPULAN WANG PERSARAAN (DIPERBADANKAN) [SSH]	12	382,346	10.131	08 Oct 2021 - 08 Oct 2021	WIDETEC	DISTINCT RICH SDN BHD [SSH]	-160	3,011	6.728
06 Oct 2021 - 06 Oct 2021	TM	EMPLOYEE PROVIDENT FUND BOARD (EPF BOARD) [SSH]	1,062	679,730	18.012	07 Oct 2021 - 07 Oct 2021	WIDETEC	MR WONG THEAN SOON [SSH]		14,331	32.022
06 Oct 2021 - 06 Oct 2021	TM	EMPLOYEE PROVIDENT FUND BOARD (EPF BOARD) [SSH]	1,062	679,730	18.012	07 Oct 2021 - 07 Oct 2021	WIDETEC	ASIA INTERNET HOLDINGS SDN BHD [SSH]		5,524	12.344
12 Oct 2021 - 12 Oct 2021	TOPGLOV	EMPLOYEES PROVIDENT FUND BOARD [SSH]	-500	498,818	6.23	07 Oct 2021 - 07 Oct 2021	WIDETEC	DISTINCT RICH SDN BHD [SSH]	-170	3,171	7.085
11 Oct 2021 - 11 Oct 2021	TOPGLOV	EMPLOYEES PROVIDENT FUND BOARD [SSH]	-116	499,318	6.236	12 Oct 2021 - 12 Oct 2021	WPRTS	EMPLOYEES PROVIDENT FUND BOARD [SSH]	-256	218,826	6.417
08 Oct 2021 - 08 Oct 2021	TOPGLOV	EMPLOYEES PROVIDENT FUND BOARD [SSH]	-500	499,434	6.237	13 Oct 2021 - 13 Oct 2021	WPRTS	KUMPULAN WANG PERSARAAN (DIPERBADANKAN) [SSH]	3,031	204,417	5.995
07 Oct 2021 - 07 Oct 2021	TOPGLOV	EMPLOYEES PROVIDENT FUND BOARD [SSH]	-41	499,934	6.244	11 Oct 2021 - 11 Oct 2021	WPRTS	EMPLOYEES PROVIDENT FUND BOARD [SSH]	216	219,082	6.425
06 Oct 2021 - 06 Oct 2021	TOPGLOV	EMPLOYEES PROVIDENT FUND BOARD [SSH]	-500	499,976	6.244	12 Oct 2021 - 12 Oct 2021	WPRTS	KUMPULAN WANG PERSARAAN (DIPERBADANKAN) [SSH]	540	201,386	5.906
12 Oct 2021 - 12 Oct 2021	TSH	EMPLOYEES PROVIDENT FUND BOARD [SSH]	-255	88,228	6.393	08 Oct 2021 - 08 Oct 2021	WPRTS	EMPLOYEES PROVIDENT FUND BOARD [SSH]	-961	218,866	6.418
13 Oct 2021 - 13 Oct 2021	TSH	KELVIN TAN AIK PEN [SSH]	400	243,149	17.617	11 Oct 2021 - 11 Oct 2021	WPRTS	KUMPULAN WANG PERSARAAN (DIPERBADANKAN) [SSH]	1,568	200,846	5.89
11 Oct 2021 - 11 Oct 2021	TSH	EMPLOYEES PROVIDENT FUND BOARD [SSH]	-387	88,483	6.411	07 Oct 2021 - 07 Oct 2021	WPRTS	EMPLOYEES PROVIDENT FUND BOARD [SSH]	454	219,827	6.447
13 Oct 2021 - 13 Oct 2021	TSH	KELVIN TAN AIK PEN [DIR/CEO]	400	243,149	17.617	08 Oct 2021 - 08 Oct 2021	WPRTS	KUMPULAN WANG PERSARAAN (DIPERBADANKAN) [SSH]	1,340	199,279	5.844
12 Oct 2021 - 12 Oct 2021	TSH	KELVIN TAN AIK PEN [SSH]	400	242,749	17.588	06 Oct 2021 - 06 Oct 2021	WPRTS	EMPLOYEES PROVIDENT FUND BOARD [SSH]	205	219,372	6.433
08 Oct 2021 - 08 Oct 2021	TSH	EMPLOYEES PROVIDENT FUND BOARD [SSH]	-303	88,870	6.439	12 Oct 2021 - 12 Oct 2021	WZSATU	DATO' SRI TENGKU UZIR BIN TENGKU DATO' UBAIDILLAH [DIR/CEO]	1,500	52,215	7.021
12 Oct 2021 - 12 Oct 2021	TSH	KELVIN TAN AIK PEN [DIR/CEO]	400	242,749	17.588	12 Oct 2021 - 12 Oct 2021	WZSATU	DATO' SRI TENGKU UZIR BIN TENGKU DATO' UBAIDILLAH [SSH]	1,500	52,215	7.021
11 Oct 2021 - 11 Oct 2021	TSH	KELVIN TAN AIK PEN [SSH]	400	242,349	17.559	11 Oct 2021 - 11 Oct 2021	WZSATU	DATO' SRI TENGKU UZIR BIN TENGKU DATO' UBAIDILLAH [DIR/CEO]	2,500	50,715	6.819
07 Oct 2021 - 07 Oct 2021	TSH	EMPLOYEES PROVIDENT FUND BOARD [SSH]	-107	89,173	6.461	11 Oct 2021 - 11 Oct 2021	WZSATU	DATO' SRI TENGKU UZIR BIN TENGKU DATO' UBAIDILLAH [SSH]	2,500	50,715	6.819
11 Oct 2021 - 11 Oct 2021	TSH	KELVIN TAN AIK PEN [DIR/CEO]	400	242,349	17.559	14 Oct 2021 - 14 Oct 2021	YINSON	KUMPULAN WANG PERSARAAN (DIPERBADANKAN) [SSH]	14	104,474	9.811
08 Oct 2021 - 08 Oct 2021	TSH	KELVIN TAN AIK PEN [SSH]	400	241,949	17.53	13 Oct 2021 - 13 Oct 2021	YINSON	KUMPULAN WANG PERSARAAN (DIPERBADANKAN) [SSH]	-89	104,459	9.809
06 Oct 2021 - 06 Oct 2021	TSH	EMPLOYEES PROVIDENT FUND BOARD [SSH]	-4,518	89,280	6.469	12 Oct 2021 - 12 Oct 2021	YINSON	EMPLOYEES PROVIDENT FUND BOARD [SSH]	-819	183,572	17.238
13 Oct 2021 - 13 Oct 2021	ULICORP	ENCIK SHARIFF BIN MOHD SHAH [DIR/CEO]	-50	609	0.279	12 Oct 2021 - 12 Oct 2021	YINSON	KUMPULAN WANG PERSARAAN (DIPERBADANKAN) [SSH]	70	104,548	9.818
08 Oct 2021 - 08 Oct 2021	UMCCA	MR TEE CHENG HUA [DIR/CEO]	12	41,593	19.828	11 Oct 2021 - 11 Oct 2021	YINSON	EMPLOYEES PROVIDENT FUND BOARD [SSH]	-1,148	184,390	17.315
14 Oct 2021 - 14 Oct 2021	UMW	KUMPULAN WANG PERSARAAN (DIPERBADANKAN) (KWAP) [SSH]	-125	103,954	8.898	12 Oct 2021 - 12 Oct 2021	YINSON	KUMPULAN WANG PERSARAAN (DIPERBADANKAN) [SSH]	-27	104,478	9.811
13 Oct 2021 - 13 Oct 2021	UMW	KUMPULAN WANG PERSARAAN (DIPERBADANKAN) (KWAP) [SSH]	-23	104,079	8.909	08 Oct 2021 - 08 Oct 2021	YINSON	EMPLOYEES PROVIDENT FUND BOARD [SSH]	-819	185,538	17.423
11 Oct 2021 - 11 Oct 2021	UMW	EMPLOYEES PROVIDENT FUND BOARD [SSH]	-46	153,247	13.117	07 Oct 2021 - 07 Oct 2021	YINSON	EMPLOYEES PROVIDENT FUND BOARD [SSH]	-819	186,357	17.5
12 Oct 2021 - 12 Oct 2021	UMW	KUMPULAN WANG PERSARAAN (DIPERBADANKAN) (KWAP) [SSH]	-44	104,102	8.911	08 Oct 2021 - 08 Oct 2021	YINSON	KUMPULAN WANG PERSARAAN (DIPERBADANKAN) [SSH]	-364	104,505	9.814
11 Oct 2021 - 11 Oct 2021	UOADEV	EMPLOYEES PROVIDENT FUND BOARD ("EPF BOARD") [SSH]	6	241,105	10.364	06 Oct 2021 - 06 Oct 2021	YINSON	EMPLOYEES PROVIDENT FUND BOARD [SSH]	75	187,176	17.577
11 Oct 2021 - 11 Oct 2021	UOAREIT	EMPLOYEES PROVIDENT FUND BOARD ("EPF BOARD") [SSH]	94	65,606	9.711	11 Oct 2021 - 11 Oct 2021	ZECON	HAJI ZAINURIN BIN HAJI AHMAD [DIR/CEO]	100	650	0.449
12 Oct 2021 - 12 Oct 2021	UTDPLT	EMPLOYEES PROVIDENT FUND BOARD [SSH]	-8	52,682	12.701	07 Oct 2021 - 07 Oct 2021	ZECON	DATUK HAJI ZAINAL ABIDIN BIN HAJI AHMAD [DIR/CEO]	260	61,311	42.365
11 Oct 2021 - 11 Oct 2021	UTDPLT	EMPLOYEES PROVIDENT FUND BOARD [SSH]	-18	52,690	12.703	07 Oct 2021 - 07 Oct 2021	ZECON	DATUK HAJI ZAINAL ABIDIN BIN HAJI AHMAD [SSH]	260	61,311	42.375
08 Oct 2021 - 08 Oct 2021	UTDPLT	EMPLOYEES PROVIDENT FUND BOARD [SSH]	-121	52,708	12.707	07 Oct 2021 - 07 Oct 2021	ZECON	HAJI JAMIL BIN HAJI JAMALUDIN [DIR/CEO]	15	40	0.028
07 Oct 2021 - 07 Oct 2021	UTDPLT	EMPLOYEES PROVIDENT FUND BOARD [SSH]	-87	52,829	12.737						-

Disclaimer: The Information in Insider Activity is extracted from <u>www.shareinvestor.com/fundamental/insider_trades</u>. The information on this page is provided as a service to readers. It does not constitute financial advice and/or any investment recommendations. We assume no liability for damages resulting from or arising out of the use of such information. Whilst every effort is made to ensure accuracy, the information presented is not the official record of shareholder filings. Readers are advised to read the original filings on the Bursa Malaysia website at www.bursamalaysia.com



Access from anywhere



INVESTOR RELATIONS 23



dığı

Digi.com Berhad

Digi.com Berhad **(DIGI)** delivered a resilient quarter, underpinned by efficient operations and

strong execution of strategic priorities. The company recorded RM1,343 million service revenue, sustained by improved momentum in postpaid and core prepaid segments. EBITDA was at RM788 million or a margin of 49.7%. In the quarter under review, Digi invested RM170 million Capex in network capacity enhancements and digitalisation of operations, as part of the company's priority to deliver quality internet experience to its customers to meet rising data consumption. Monthly average data usage now stands at 22.4GB per user. To further strengthen its network, Digi delivered 100% of its targets for new 4G sites rollout and site upgrades under the Jalinan Digital Negara (JENDELA) plan in the quarter. The process to gradually shut down 3G network is progressing well with less than 300,000 3G-only subscribers, against a growing internet subscribers base of 9.0 million.





Gamuda Berhad

The Board of Directors of Gamuda Berhad (**GAMUDA**) wishes to announce that its wholly owned foreign sub-subsidiary in Vietnam, Gamuda Land HCMC Joint Stock Company has continued its strong growth trajectory in Vietnam with the strategic Binh Duong Acquisition. The 13.8 acres residential plot of land is part of a 2,600acre integrated township set to be the administrative centre of the nation's affluent Binh Duong province in Vietnam. This acquisition is part of Gamuda Berhad Group's expansion plan in Vietnam.





KPJ Healthcare Berhad

The Board of Directors of KPJ Healthcare Berhad **(KPJ)** wishes to announce that Jeta Gardens (Qld) Pty Ltd ("JGPL"), a subsidiary of Kumpulan Perubatan (Johor) Sdn Bhd, a wholly-owned subsidiary of KPJ Healthcare Berhad, had entered into an amendment to lease with Al Aqar Australia Pty Ltd to vary the existing lease agreement including any amendment, supplemental or variation to the existing lease agreement for the properties owned by Al Aqar Australia Pty Ltd. The Amendment to Lease is to, among others, reflect the terms of the rental rate revision in respect of the lease of the JG Properties which comprise of the Jeta Gardens Aged Care Facility, Jeta Gardens Retirement Village and the development land.



Technodex Bhd



Disclaimer: The information in the Investor Relations page is extracted from individual companies' announcements in www.bursamalaysia.com. The information on this page is provided as a service to readers. We assume no liability for damages resulting from or arising out of the use of such information. Whilst every effort is made to ensure accuracy, the information presented has been simplified for your reading pleasure. Readers are advised to read the original and complete filings on the Bursa Malaysia website at https://www.bursamalaysia.com/market.information/announcements/company_announcement

The Board of Directors of Technodex Bhd **(TDEX)** wishes to inform that Technodex Berhad intends to seek its shareholders' approval on the Proposed Amendments to the Constitution of the Company at the forthcoming Seventeeth Annual General Meeting of the Company. The Proposed Amendments is primarily to align the Company's Constitution with the Companies (Amendment) Act 2019 which came into operation on 15 January 2020 in relation to the alteration of share capital and to enhance administrative efficiency.





REGIONAL MARKETS 24

Over 5 trading days

NASDAQ (USD)



ShareInvestor WebPro (www.shareinvestor.com/my)
Price > Stock Prices
Select Market: NASDAQ / NYSE / IDX / SET / HKEX / SGX (One bourse at a time)
select Stocks Tab
A select Boolsing Tap Calorer or Tap Looper (Over E Tapling Dava)

select Ranking Top Gainers or Top Losers (Over 5 Trading Days) Mouse over Column Layout > select Edit Customs > select Name > select Last Done Price > select 5 Days Change > select 52 Weeks High > select 52 Weeks Low > Mouse Over Column Layout > select Custom

Top Gainers				
Name	Last Done	Change Over 5 Days	52 Weeks High	52 Weeks Low
TESLA INC	894.000	+75.680	900.400	379.110
MERCADOLIBRE INC	1,583.940	+59.690	2,020.000	1,192.140
POOL CORPORATION	499.330	+46.460	500.850	305.470
EQUINIX INC	810.160	+40.510	885.260	586.730
COINBASE GLOBAL INC	300.010	+40.010	429.540	208.000

Top Losers 52 Weeks Change 52 Weeks Last Done Name Over 5 Days High Low BOOKING HOLDINGS INC 2,411.130 -85.090 2,540.000 1,589.000 ULTA BEAUTY INC 371.880 -32.030 414.980 200.500 NOVAVAX INC 138.790 -30.950 331.680 76.591 ATEA PHARMACEUTICALS INC 12.750 -27.700 94.174 10.760 UPSTART HLDGS INC 354.340 -25.340 401.490 22.610

NYSE (USD)

Top Gainers Change Over 5 Days 52 Weeks 52 Weeks Name Last Done Low High 297,817.000 BERKSHIRE HATHAWAY INC 431,680.000 +3979.000 445,000.000 SHOPIFY INC 1,496.710 +89.960 1,650.000 875.000 AUTOZONE INC 1,807.680 +71.650 1,815.570 1,085.850 **BIO RAD LABORATORIES INC** 759.850 +38.370 832.700 507.220 GENERAC HLDGS INC 471.710 +37.960 476.310 202.023

Top Losers				
Name	Last Done	Change Over 5 Days	52 Weeks High	52 Weeks Low
P10 INC	12.080	-149.150	169.750	140.000
NVR INC	4,900.000	-98.370	5,332.080	3,868.009
WHITE MOUNTAINS INSURANCE GROUP	1,091.890	-19.040	1,267.520	890.000
INTERNATIONAL BUS MACH CORP	128.330	-15.060	152.840	105.920
UNIFIRST CORP	202.140	-14.910	258.860	160.700

IDX (Rupiah)

Top Gainers

Name	Last Done	Change Over 5 Days	52 Weeks High	52 Weeks Low
BANK JAGO TBK.	14,750.000	+2375.000	19,050.000	2,206.014
ALLO BANK INDONESIA TBK.	6,025.000	+1125.000	6,025.000	54.299
MULTIPOLAR TECHNOLOGY TBK.	3,850.000	+940.000	5,750.000	570.000
INDOSAT TBK.	6,900.000	+625.000	6,475.000	1,190.000
GUDANG GARAM TBK.	35,200.000	+600.000	49,975.000	29,925.000

Top Losers				
Name	Last Done	Change Over 5 Days	52 Weeks High	52 Weeks Low
BAYAN RESOURCES TBK.	26,275.000	-2,125.000	16,000.000	11,175.000
INDO TAMBANGRAYA MEGAH TBK.	24,225.000	-1,325.000	27,750.000	8,050.000
M CASH INTEGRASI TBK.	11,400.000	-1,025.000	15,000.000	1,910.000
UNITED TRACTORS TBK.	24,700.000	-1,000.000	28,475.000	18,525.000
ASURANSI JIWA SINARMAS MSIG TBK.	5,575.000	-625.000	7,000.000	3,760.000

SET (Thai Baht)

Top Gainers				
Name	Last Done	Change Over 5 Days	52 Weeks High	52 Weeks Low
ВКІ	293.000	+20.000	308.000	263.000
DELTA	452.000	+14.000	838.000	162.000
МЕТСО	275.000	+13.000	340.000	161.500
JTS	63.750	+9.750	67.000	1.810
HANA	79.250	+8.250	84.000	33.250

Top Losers				
Name	Last Done	Change Over 5 Days	52 Weeks High	52 Weeks Low
ABFTH	1,268.000	-47.000	1,372.000	960.400
OHTL	336.000	-6.000	380.000	300.000
ADVANC	188.000	-3.500	201.000	164.000
MAKRO	48.750	-3.000	57.250	35.000
CBG	118.500	-2.500	156.000	104.000

HKEX (HKD)

Top Gainers				
Name	Last Done	Change Over 5 Days	52 Weeks High	52 Weeks Low
BILIBILI INC	637.500	+96.500	1,052.000	471.000
BYD COMPANY LIMITED	282.000	+28.200	295.000	132.200
JD.COM INC	327.000	+22.600	422.800	236.400
TENCENT HOLDINGS LIMITED	505.500	+22.300	775.500	412.200
MEITUAN	288.400	+19.400	460.000	183.200

Top Losers				
Name	Last Done	Change Over 5 Days	52 Weeks High	52 Weeks Low
ZAI LAB LIMITED	767.500	-33.000	1,509.000	624.000

TL NATURAL GAS HLDGS LTD	0.430	-11.050	11.680	0.350
TRIP COM GROUP LTD	241.000	-11.000	326.000	185.700
HANGZHOU TIGERMED CONSULTING CO LTD	147.600	-7.900	199.900	117.700
KEYMED BIOSCIENCES INC	40.700	-7.650	79.800	39.650

SGX (SGD)

Top Gainers				Top Losers					
Name	Last Done	Change Over 5 Days	52 Weeks High	52 Weeks Low	Name	Last Done	Change Over 5 Days	52 Weeks High	52 Weeks Low
JMH USD	56.950	+1.570	68.880	41.800	AZEUS	8.260	-1.140	10.060	1.300
VENTURE	19.370	+0.840	21.050	17.370	JARDINE C&C	22.520	-1.130	24.500	17.700
DBS	31.220	+0.800	31.740	20.250	SIA	5.240	-0.310	5.780	3.380
GREAT EASTERN	21.980	+0.610	24.080	17.740	POWERMATIC DATA	2.880	-0.120	3.400	2.269
IFAST	9.940	+0.490	10.100	2.580	CROMWELL REIT SGD	3.950	-0.110	4.470	3.450

Disclaimer: The information on this page is provided as a service to readers. It does not constitute financial advice and/or any investment recommendations. Past performance is not indicative of future results. We assume no liability for damages resulting from or arising out of the use of such information. It would be best if you did your own research to make your personal investment decisions wisely or consult a licenced investment advisor.