Invest

A free weekly e-Publication by SHARE INVESTOR.com





- O2 EAST MALAYSIA CPO FUTURES CONTRACT ENABLES GREATER PRICE TRANSPARENCY & BETTER RISK MANAGEMENT
- 05 leaderboard
- 07 BEHIND THE ACTION
- 09 FROM THE OBSERVER

- 11 SHARIAH HOT STOCKS
- 12 CAREERS AT SHAREINVESTOR
- 13 SHARIAH MOMENTUM UP STOCKS
- 14 нот этоскя
- 15 UP TRENDING STOCKS

- 16 GROWTH STOCKS
- 17 DIVIDEND STOCKS
- 18 LONG COMPANIES
- 19 insider activity
- 23 investor relations
- 24 REGIONAL MARKETS





The Gardens Mall, Second Floor Lot 236 & 237 xtrafurniture.com



Invest with Knowledge

Corporate

Managing Director (Malaysia) | Edward Stanislaus & Publisher

edward@shareinvestor.com

Sales & Marketing

Director

| Elizabeth Tan

elizabeth.tan@shareinvestor.com

Online IR

Manager

| Letticia Wong letticia.wong@shareinvestor.com

Advertising & Sponsorship Sales

Manager

| Sharon Lee sharon.lee@shareinvestor.com

Market Data Analytics: (marketdata.my@shareinvestor.com)

Account Manager

| Heidee Ahmad heidee.ahmad@shareinvestor.com

Assistant Manager

| Foo Yong Jui yongjui.foo@shareinvestor.com

Coordinator | Watie Nordin

Market Data Analytics & Editorial

Market Data & Media Coordinator Market Data Analyst | Silas Emmanuel Joseph silas.joseph@shareinvestor.com

| Nickson Aw

nickson.aw@shareinvestor.com

Marketing Communications

Marcomm Manager

| Danny Ng

Creative & Design

Manager Asst. Manager Web Developer | Andric See | Ivy Yap | Nurul Atigah | Aiman Jasmin | Izwan Rusli

| Hamed Bohloul

IT Apps

Project Manager Sr. Software Engineer Software Engineer

| Amir Yusoff | Mohd. Qasem | Lian Kok Keong

Finance, Admin & HR

Manager

Accounts Executive

| Shireen Goh | Jessie Ho

Shareinvestor Holdings

Chairman **Group CEO** Group COO

Group CFO

| Patrick Daniel | Christopher Lee | Lim Dau Hee | Teo Siew May



GIVE A MAN A FISH AND YOU FEED HIM FOR A DAY; TEACH A MAN TO FISH AND YOU FEED HIM FOR A LIFETIME

ShareInvestor Malaysia Sdn. Bhd. (200001023956) (526564-M) (Formerly known as SI Portal.com Sdn. Bhd.)

Unit No. DF2-07-03A. Level 7, Persoft Tower, 6B Persiaran Tropicana, 47410 Petaling Jaya, Selangor Darul Ehsan.

Hotline: 603 7803 1791 Mobile : 011 6343 8939 : 603 7803 1792

Website: www.ShareInvestor.com.my www.ShareInvestorHoldings.com www.Facebook.com/ShareInvestorMalaysia

ADVERTISEMENT ENQUIRY

East Malaysia CPO Futures contract enables greater price transparency & better risk management

ccording to Bursa Malaysia Bhd CEO and Bursa Malaysia Derivatives Bhd chairman Datuk Muhamad Umar Swift, the East Malaysia Crude Palm Oil Futures (FEPO) will provide greater price transparency for palm oil and risk management for oil palm players in Sabah and Sarawak. Compared with the crude palm oil futures (FCPO), FEPO has physical delivery ports in Sabah and Sarawak, which efficiently eliminates the logistical cost barrier that prevented East Malaysian firms from hedging with the existing futures contracts. This will improve the cost effectiveness of managing price risk for palm oil industry players in East Malaysia, both upstream and downstream. As a result, their refining margins and competitiveness in selling end products to their customers will also improve. Aside from the physical delivery location, trading of the East Malaysia futures contract begins at 9am compared with FCPO's start of 10.30am. In his welcome address at the virtual launch of FEPO, he explained that this is designed to meet the needs of participants who have exposure to East Malaysian palm oil as well as to meet the demand of arbitrageurs trading in China's market. The Covid-19 pandemic has greatly affected the global commodities sector, in production and demand, besides creating supply chain and market disruptions. In a highly volatile environment, it is critical for businesses to consider implementing a more robust price risk management strategy to mitigate against fluctuating commodity prices while remaining competitive. Looking ahead to 2022, market participants need to brace themselves for another uncertain year, with numerous key elements having the potential to cause heightened price volatility. These include the unpredictable weather conditions, uncertain economic recovery, and potential changes to global trade policy. Despite the volatile conditions, Bursa's derivatives market continued to see remarkable growth as it grew 35% in 2020 to hit a total trading volume of 18.2 million contracts. In addition, the year saw a record 14.6 million FCPO contracts traded, which is equivalent to 365 million tonnes of crude palm oil, representing five times the world's production.

Malaysia expected to see renewed interest in SPAC listing

According to Deloitte Malaysia IPO leader Wong Kar Choon, Malaysia may see a renewed interest in the special purpose acquisition company (SPAC) listing moving forward. One key reason is that SPACs is seen as a faster alternative in raising capital than the traditional initial public offerings (IPOs). There is no denying that certain businesses flourished and have been doing well in this trying time. To seize the opportunities, technology-based start-up companies are also seeking a different type of fundraising. Over the last couple of months, we have heard an increasing buzz on SPAC. There were also announcements made on a number of Southeast Asian (SEA) technology-based start-ups seeking a SPAC merger in the capital market in the United States. Based on data from Spacktrack.net, the current SPAC trust funds available in the US that is still searching for a viable business merger is about US\$114 billion. Last month, the Securities Commission Malaysia said it was still in the midst of reviewing its framework for SPAC listings amid developments in other markets. On the capital markets in Malaysia and SEA, there is continued support from retail investors. Although the average trading volumes have decreased from a high peak in 2020, it is hoped that the average trading volume would pick up towards the tail end of 2021 as vaccination rate increases for most countries and businesses open. In the first six months of 2021, Malaysia recorded 14 listings, of which two were on the Main Market, seven on the ACE Market, and five on the LEAP Market. They raised about RM395 million with a market capitalisation of RM1.5 billion.

Bursa Anywhere app now has eGO feature

According to Bursa Malaysia Bhd chief executive officer Datuk Muhamad Umar Swift, the exchange has introduced a new feature called electronic General Offer (eGO) to its Bursa Anywhere mobile application. eGO is aimed at providing convenience to investors by fast-tracking their general offer applications. Previously, investors were required to submit a transfer form to their brokers in order to transfer the securities and followed by the submission of an offer document for the acceptance of the offer. Now all applications and submission of documents can be performed via eGo. The shareholders no longer need to physically go to their brokers, or deal with the traditional method of delivering the physical transfer form to the broker for transfer execution, and share registrar for submission of the offer document. The new feature is timely as the COVID-19 outbreak had prompted most investors to switch to electronic investing options for improved security and convenience. It also offers investors tremendous cost and time savings by providing secure access to investment opportunities and services anytime anywhere, in line with the evolving demands of modern investors. Bursa Anywhere was developed to provide investors ease of accessibility in managing their central depository system (CDS) accounts remotely. The eGO feature complements the mobile app's existing extensive services, such as facilitating CDS account openings, rights issue subscriptions, as well as reactivation of dormant and inactive CDS accounts. The app



has garnered over 210,000 downloads since its release in June 2019.

RHB provides more than RM20.3b in financial assistance to SMEs

According to Jeffrey Ng, Managing Director of Group Community Banking of RHB Banking Group, the RHB Group continues to take a holisticapproachtobuildingresilienceamongst Small and Medium Enterprises during this challenging economic environment through the Group's financial relief facilities and repayment assistance programmes, providing access to new working capital, as well as implementing various targeted programmes to further stimulate SME business growth. Throughout the COVID-19 pandemic and the prolonged Movement Control Order ("MCO") period, the Group has continued to assist SMEs in bolstering their financial positions by providing more than RM20.3 billion in financial assistance comprising RM12 billion in Repayment / Payment Assistance and more than RM8.3 billion in loans and financing facilities. These include facilitating the smooth delivery of Government-led relief financing facilities such as the Special Relief Facility (SRF) and Targeted Relief and Recovery Facility (TRRF). In addition, RHB continues to supplement wider recovery efforts through its own RHB BizPower Relief Financing (BRF) programme to provide even more SME businesses, especially those impacted by the prolonged COVID-19 pandemic, access

to much needed capital at affordable rates. With the gradual re-opening of the economy, many SMEs in various industries continue to require additional assistance to sustain business operations. RHB has therefore remained proactive in engaging directly with SME customers to better understand their concerns and expectations, and by playing an active role towards their recovery. As such, it had recently launched its Retailer SME Relief Financing programme in partnership with shopping mall operators to provide a total of RM200 million in financing facilities with attractive terms to retailers impacted by the steep reduction in footfall in their respective shopping malls due to the MCO. The bank adopts a holistic approach in assisting and supporting SMEs throughout the prolonged MCO period, by providing relief facilities and payment assistance, as well as working with partners to enable SMEs build financial resilience. Since the start of the pandemic, various COVID-19 related financing facilities have been provided to almost 10,000 SME customers amounting to RM3.4 billion, and as at 22 September 2021 the Group has also provided Repayment / Payment Assistance to close to 7,000 SMEs with loan and financing facilities totalling RM12 billion.

In helping to drive business resilience, the bank has partnered with Beep.it, Food Market Hub, and Lapasar to provide its SME customers easy access to local e-commerce platforms at competitive rates, while through their ongoing RHB #JomSapot programme, it continues to actively assist SMEs to promote their products and services to its extensive customer base at no extra cost. Support is also extended through their comprehensive SME digital ecosystem towards improving operational efficiencies amongst the bank's SME customers. RHB will continue to reach out and provide financial support and other types of assistance to SME customers, including microenterprises, while actively driving the acceleration of local business activity in line with the gradual re-opening of the economy.

Eye On The Markets

This week, on Friday (8Oct), the Ringgit opened at 4.1820 against the USD from 4.1745 on Monday (4Oct). Meanwhile, the Ringgit was 3.0792 to the Sing Dollar on Friday (8Oct). On Monday (4Oct), the FBM KLCI opened at 1529.04. As at Friday (1Oct) 10:00am, the FBM KLCI is up 35.41 points for the week at 1564.45. Over in US, the overnight Dow Jones Industrial Average closed up 337.95 points (+0.98%) to 34,754.94 whilst the NASDAQ added 152.10 points (+1.05%) to 14,654.0.



KLCI 1 Year Chart









StromWatch Asia Tele: +65.9817.3378 Email: ll.stromasia@gmail.com **WWW.STROMWATCH.SWISS**



Invest FRIDAY OCTOBER 08, 2021



Leaderboard

www.shareinvestor.com - market data at your fingertips



ShareInvestor WebPro (www.shareinvestor.com/my)

- mouse over Ranking > select Top Active > all Shariah stocks are denoted with an [S] > mouse over Column Layout > select Edit Customs > select Name > select Volume > select Last Done Price > Mouse Over Column Layout > select Custom
- mouse over Ranking > select Top Turnover > all Shariah stocks are denoted with an [S] > mouse over Column Layout > select Edit Customs > select Name > select Last Done Price > select Value > Mouse Over Column Layout > select Custom
 mouse over Ranking > select Top Gainers (Over 5 Trading Days) > mouse over Column Layout > select Edit Customs > select Name
- > select Last Done Price > select 5 Days Change > select 5 Days % Change > Mouse Over Column Layout > select Custom

 4. mouse over Ranking > select Top Losers (Over 5 Trading Days)

 5. mouse over Ranking > select Top % Gainers (Over 5 Trading Days)
- 6. mouse over Ranking > select Top % Losers (Over 5 Trading Days)

Shariah Top Actives

Name	Price (RM)	Volume
SCBUILD [S]	0.165	2,101,978
NGGB [S]	0.915	952,565
SYF [S]	0.340	661,399
OPCOM [S]	1.460	615,222
TOPBLDS [S]	0.065	578,080
NWP [S]	0.280	506,138
ALAM [S]	0.055	483,632
THETA [S]	2.040	431,118
DIALOG [S]	2.900	419,161
ITRONIC [S]	0.200	418,188

Shariah Top Turnover

NGGB [S] 0.915 91,123,10 OPCOM [S] 1.460 85,581,80 THETA [S] 2.040 80,493,76 PCHEM [S] 8.680 70,381,80 INARI [S] 3.700 47,742,80 IHH [S] 6.630 39,384,04	Name	Price (RM)	Value (RM)
OPCOM [S] 1.460 85,581,80 THETA [S] 2.040 80,493,76 PCHEM [S] 8.680 70,381,80 INARI [S] 3.700 47,742,80 IHH [S] 6.630 39,384,04	DIALOG [S]	2.900	119,230,719
THETA [S] 2.040 80,493,76 PCHEM [S] 8.680 70,381,80 INARI [S] 3.700 47,742,80 IHH [S] 6.630 39,384,04	NGGB [S]	0.915	91,123,101
PCHEM [S] 8.680 70,381,80 INARI [S] 3.700 47,742,80 IHH [S] 6.630 39,384,04	OPCOM [S]	1.460	85,581,805
INARI [S] 3.700 47,742,80 IHH [S] 6.630 39,384,04	THETA [S]	2.040	80,493,762
IHH [S] 6.630 39,384,04	PCHEM [S]	8.680	70,381,806
	INARI [S]	3.700	47,742,803
CTOS (S) 2 050 34 785 89	IHH [S]	6.630	39,384,041
2.030	CTOS [S]	2.050	34,785,891
AIRASIA [S] 1.140 34,439,28	AIRASIA [S]	1.140	34,439,288
SCBUILD [S] 0.165 32,396,86	SCBUILD [S]	0.165	32,396,867

Top Gainers

(over 5 Trading days as at Yesterday)

(over 5 Trading days as at resterady)				
Name	Price (RM)	Change (RM)		
GENETEC	39.680	+3.680		
РМВТЕСН	15.140	+3.280		
SAM	23.000	+2.800		
KLK	22.300	+2.180		
CARZO	2.610	+1.620		
BKAWAN	22.280	+1.480		
AEONCR	13.780	+1.420		
THETA	2.040	+1.200		
HONGSENG	3.480	+1.060		
SUBUR	1.650	+0.825		

Top % Gainers

r 5 Trading days as at Yesterday)

Name	Price (RM)	Change (%)
мсом	0.150	+2900.00
CARZO	2.610	+163.64
THETA	2.040	+142.86
SUBUR	1.650	+100.00
SCBUILD	0.165	+83.33
SEB	1.480	+62.64
SRIDGE	0.330	+57.14
DAYA	0.015	+50.00
HONGSENG	3.480	+43.80
ОРСОМ	1.460	+33.94

Top Losers

(over 5 Trading days as at Yesterday)

Name	Price (RM)	Change (RM)
MPI	44.200	-1.200
HLFG	17.900	-0.400
VITROX	19.620	-0.380
MRDIY	3.650	-0.250
KESM	12.360	-0.240
KHIND	4.210	-0.230
PERSTIM	3.850	-0.220
ОРТІМАХ	1.260	-0.210
CARLSBG	22.200	-0.200
BINTAI	0.420	-0.185

Top % Losers

5 Trading days as at Yesterday)

Name	Price (RM)	Change (06)
Name	Price (RM)	Change (%)
M&G	0.070	-39.13
BINTAI	0.420	-30.58
ENCORP	0.455	-28.35
CNASIA	0.455	-24.17
SYF	0.340	-21.84
KEYASIC	0.090	-21.74
K1	0.190	-20.83
AEM	0.040	-20.00
LKL	0.160	-20.00
NEXGRAM	0.020	-20.00

Disclaimer: The information on this page is provided as a service to readers. It does not constitute financial advice and/or any investment recommendations. Past performance is not indicative of future results. We assume no liability for damages resulting from or arising out of the use of such information. It would be best if you did your own research to make your personal investment decisions wisely or consult a licenced investment advisor.

C² Chart is WebPro's new feature-packed technical analysis tool for the modern stock investor





Over 100 Indicators

Select your preferred indicators to best suit your technical strategies



Drawing Tools

Multiple drawing tools to easily identify chart patterns



Events Indicators

Key events can be pinned onto your charts for a better overview



Compare Tool

Conveniently compare multiple stock prices at the same time



Historical Data

Extract price data from over 30 years



Over 10 Chart Styles

Various charts to suit your preferred style



No App Needed

Access your charts from any computer or mobile



Easy Zoom

Intuitive zooming function on charts

Jom Trade with Phillip

Promotion valid until 31 October 2021



FTSE Bursa Malaysia KLCI Futures (FKLI)



Crude Palm Oil Futures



Receive Cash Reward & Foodpanda Vouchers!*



in 1 Contract of

Mini FTSE Bursa Malaysia Mid 70 Index Futures (FM70)



East Malaysia Crude **Palm Oil Futures**

Launching on 4 October 2021



Organised by:



Supported by:



For more information, you may visit www. phillipfutures.com.my

Kota Damansara 03-92122820 phillipfutures@poems.com.my

06-2250018 pfmk@poems.com.my Johor Bahru 07-5572188 pfjb@poems.com.my

Penang 04-2020038 pfpg@poems.com.my

Kuching 082-247633 pfkc@poems.com.my

084-377933 pfsibu@poems.com.my



Phillip Futures Sdn Bhd



Phillip Futures



Phillip Futures Sdn Bhd



phillipfuturesmalaysia

Risk Disclaimer: This advertisement is for general information only and does not constitute a recommendation, offer or solicitation to buy or sell any investment product. It does not have regard to your specific investment objectives, financial situation or particular needs. Investments are subject to investment risks. The risk of loss in Futures trading can be substantial and you could lose in excess of your initial funds. You may wish to seek advice from a registered representative, pursuant to a separate engagement, and to read the governing Terms and Conditions and the Risk Disclosure Statement carefully before making a decision whether or not to invest in such products. The Securities Commission Malaysia has not reviewed this marketing/promotional material and takes no responsibilities for the contents of this marketing/promotional material and expressly disclaims all liability, however arising from this marketing/promotional material.



Pankaj C Kumar

Commodities On A Tear

Markets

Global markets were mostly mixed to lower this week as investors turned cautious on the back of a rally in commodities, which spooked inflationary fears yet again. The debt-ceiling stand-off in the US Congress did not help sentiment either but the Democrat's offer to raise the ceiling for the short-term raised hopes of avoiding a potential default within the next ten days. This helped markets to rebound from the selling pressure over the past few days.

Globally, economic data were mixed. The September J.P. Morgan Global Composite Output Index rebounded from a 7-month low to 53.0 from 52.5 in the preceding month, but the J.P. Morgan Global Manufacturing Purchasing Managers' Index (PMI) for the same month stayed unchanged at 54.1. On a positive note, the ASEAN IHS Markit Manufacturing PMI for September registered a reading of 50.0 and higher than the preceding month's print of 44.5.

In politics, Japan got its 100th Prime Minister with the appointment of Fumio Kishida, who has immediately called for snap polls at the end of the month. Meanwhile, the International Monetary Fund expects global economic growth in 2021 to fall slightly below its July forecast of 6%, citing risks associated with debt, inflation, and divergent economic trends due to the Covid-19 pandemic.

While markets were mixed this week, rebounding from earlier sell-off, it was commodities that took the shine out of the equity markets as crude oil surged to a multiyear high of more than US\$80 per barrel while crude palm oil (CPO) spot-month October contract hit an all-time high of RM5,000 per metric tonne.

Meanwhile, investors are still on the lookout for further fallout among Chinese property developers even as the dust on Evergrande Group has yet to settle. This was after Fantasia Holdings declared that it had failed to make a US\$206 million debt payment on time.

Economy

Out of the US, the headline and core US Personal Consumption Expenditure (PCE) for August rose to 4.3% and 3.6% y-o-y respectively. While the headline PCE reading came in marginally ahead of forecast and at a fresh 30-year high, the core PCE was well within the forecast. In other news, the September US Institute of Supply Management (ISM) PMI for the manufacturing and the nonmanufacturing sector came in well ahead of forecast at 61.1 and 61.9 against 59.9 and 61.7 in August respectively. In other news, the US trade deficit surged to US\$73.3bil, a new record high, as imports of goods and services grew 1.4% while exports of the same showed a tepid growth of just 0.5%.

Meanwhile, the Final Eurozone IHS Markit Composite and Manufacturing PMI for

September registered a reading of 56.2 and 58.6, -0.1 and +0.1 firmer than the previously reported Flash readings respectively. On rates, New Zealand became the latest to hike interest rates with a 25bps move to 0.5% - the first rate hike in seven years, as it battles against a rising inflationary trend.

Locally, Malaysia's IHS Markit Manufacturing PMI for September bounced back to 48.1 from the August print of 43.4, signalling the return of business activities as the economy begins to open up after being disrupted by lockdowns. In other news, the international reserves of Bank Negara Malaysia (BNM) amounted to US\$115.2 billion as at end of 3Q 2021, a drop of US\$1 billion from a fortnight ago, after taking into account the quarterly foreign exchange revaluation changes. Meanwhile, except for two new criteria, Malaysia has reverted to the original conditions imposed on the existing Malaysian My Second Home (MM2H) programme. However, the ten new conditions will remain in place for new applicants.

Corporate

Recently listed CTOS Digital came under some selling pressure after BNM issued a directive to temporarily suspend all credit reporting agencies' access to the central credit reference information system in light of the alleged data leak of several governmental bodies.

In diversification-related news, Rubberex Corporation intends to diversify into property investments with a proposal that will see it emerging as a 20% shareholder in a newly established joint-venture (JV) company that will own the Empire City Mall. Subject to the approval of its shareholders at an EGM to be convened, Rubberex will invest RM180mil via subscription of new shares in the JV company.

In other deals, Landmarks is selling its Bintan-based hospitality assets to Singaporelisted Blumont Ltd in an all-share deal valued at S\$63.4mil or RM195mil. The transaction will see Landmarks emerging as a substantial shareholder of Blumont with a 29.3% stake.

Meanwhile, Insas, SYF Resources, and Mieco Chipboard entered into several separate agreements, which will see Insas injecting its 100% stake in M & A Securities to SYF for RM222mil in an all-share deal while SYF will be disposing of its furniture-related business and two parcels of lands to Mieco for a total consideration of RM71.2mil. In addition, SYF has also proposed a special dividend and capital repayment of 7 sen and 11 sen respectively, and a rights issue on the basis of one new share for every two shares held at 14 sen per share. SYF will then be renamed as M & A Capital Bhd, to reflect its financial services-related business, and will be 75.9% owned by Insas.

Not to be missed, Country Heights Holdings (CHHB) has entered into several Head of Agreement to acquire several assets privately owned by its major shareholder. In a deal worth some RM554mil, CHHB will acquire

the assets via the issuance of new shares at RM1.20 per share.

In contract news, Crest Builder won the award to undertake the development of two blocks of a condominium located in Mont Kiara valued at RM192.1mil, while Ireka Corporation clinched a RM196mil contract for the fibre-to-home connectivity project in Langkawi, Kedah. AirAsia was also in the news this week as it obtained approval from Danajamin Nasional for an 80% guaranteed loan of up to RM500mil.

Equity

World equity markets were mostly weaker this week as investors feared rising inflationary trends and slower global growth on the back of a rally in commodities. Nevertheless, weekon-week, most South-East Asian markets, except for the Philippines market, were firmer with gains ranging between 0.5% and 2.1%, while other markets that closed higher rose by between 0.1% and 0.9%. Markets that closed lower were mainly from North Asia, led by a steep 6% drop in the Nikkei 225. Other markets that were down for the week under review declined by between 0.1% and 3.6%. Locally, the KLCI closed 23.49 pts firmer at 1,561.29 pts as buying interest picked up among commodity-based stocks, led by the plantation and oil and gas stocks. For the week ended Oct 6th, foreigners turned net sellers with an outflow of RM399.5mil, while local institutions and retailers were net buyers with an inflow of RM346.7mil and RM52.8mil respectively.

Eye on Week Ahead

Out of the US, later today, the key data will be the September labour market report with eyes on both the unemployment rate and nonfarm payrolls, which the market is expecting at 488,000 and 5.1% respectively. On Wednesday, Oct 13, China will be releasing its September trade data with consensus expecting a growth of 17.1% and 26.8% for the country's exports and imports respectively. On the same day, all eyes will be on US headline inflation with consensus expecting a 5.4% y-o-y print. In addition, the minutes of the last Federal Open Market Committee (FOMC) too will be made available on the same day. Investors are likely to pick up any additional hints on the timing of the US tapering move, which is expected to start next month onwards. On Thursday, Oct 14, China will be releasing its inflation data for September as the market awaits any signs of further inflationary pressure, mainly due to the higher commodity prices.

Later today, the Department of Statistics Malaysia (DOSM) will be releasing the August monthly labour statistics, with a focus on the rate of unemployment. Next week Tuesday, Oct 12, the DOSM will announce the performance of the Malaysian Manufacturing Sector, Wholesale and Retail Trade, and the Industrial Production Index (IPI) for August.



BursaStation Professional is a state-of-the-art Stock Market Tracker / Share Market Tracker cum Charting Software (Charting Tool) that places in your hands the power to make better investment decisions.

BursaStation is designed with you, the user, in mind, as a user-friendly yet full of powerful features that will appeal to investors/traders who need instant access to fundamental, technical, and trading data, via the Internet, anywhere, anytime.



Other Key Features





Intraday Charts



Portfolio Management



World Indices



Bursa news



Financial; Results



Stock Alerts



Dynamic Data Exchange



Devanesan Evanson

Chief Executive Officer, Minority Shareholders Watch Group

Exceptionally low cost of the internal audit function – a concern

In the past few years, MSWG has been raising questions at AGMs on the exceptionally low cost spent by PLCs on their internal audit (IA) function. MSWG considers a cost of below RM24,000 per annum as exceptionally low. During the last year, a few of the PLCs queried have stated that the low IA cost was due to less or no audit work performed during the year because of movement controls arising from the COVID-19 pandemic. Meanwhile, most of the other PLCs replied that they felt that the cost was reasonable, and that the scope covered by the internal audit function was sufficient to ensure that internal control systems were adequate and effective.

Some of the other reasons provided for the low IA cost include:

- The management and CEO were also undertaking necessary steps to ensure internal control procedures are being followed.
- The Audit Committee was receiving assurance from the management that risk management and internal control systems were adequate and effective.
- The reduction was due to cost cutting measures due to difficult times.

Unreasonable reasons for low cost

The reasons provided by the PLCs for the low cost incurred for their IA function does not hold water. One of the reasons given was that management and CEO were also undertaking necessary steps to ensure that the internal control procedures were being followed. Another was that the Audit Committee was receiving assurance from the management that risk management and internal control systems were adequate and effective. In both these instances, the Audit Committee was relying on management for assurance on management when it should be relying on someone independent of management for that assurance – only an independent IA function, correctly positioned, can provide such independent assurance. Internal audit provides assurance on management – it does not make sense to ask management to provide assurance on itself – this is an obvious conflict of interest.

Another common reason given for the low IA cost was that it was due to cost-cutting exercises due to difficult times. The IA function should not just be regarded as any other 'cost centre' that can be downsized during difficult times. It is exactly in such difficult times that there should be a robust IA function. It appears that some companies maintain an IA function just to 'tick the box' to say that they have complied with the listing requirement to have an IA function.

Findings of the MSWG-ASEAN CG Scorecard 2020 assessment

The findings of the MSWG-ASEAN CG Scorecard 2020 assessment revealed that 158 PLCs had exceptionally low IA costs of RM24,000 per annum (or equivalent to RM2,000 per month) or less. The lowest cost incurred for the IA function was RM1,752 per annum (2019: RM1,488).

The bottom 5 PLCs with IA cost of RM6,000 per annum or below are: -

No	Company	IA cost (RM)	Revenue (RM)	Net Profit/ (Loss) (RM)
1	Inch Kenneth Kajang Rubber Public Ltd Co. *	1,752	14,214,000	(6,910,000)
2	SMTrack Berhad	4,000	1,698,113	(1,773,606)

3	Kuchai Development Bhd *	5,500	6,880,079	2,240,930
4	Top Builders Capital Berhad *	6,000	199,536,000	(159,546,000)
5	Inix Technologies Holdings Berhad	6,000	8,049,105	(3,359,542)

^{*} PLCs not monitored by MSWG

All the 5 PLCs listed above had outsourced their internal audit functions.

The finding of the MSWG-ASEAN scorecard assessment revealed that out of the 158 PLCs with IA cost of less than RM24,000 per year, 154 of them relied on outsourced service providers for their IA functions. An IA cost of RM1,752 per year for a PLC with more than RM10 million revenue and RM6,000 for a PLC with almost RM200 million revenue should spark concerns on the adequacy of the scope of work and the effectiveness of the IA function. For that matter, even the 158 PLCs which had IA cost of RM24,000 per annum or less should also be viewed with concern.

The role & function of internal audit

The IA function is considered as one of the four cornerstones of good corporate governance – the other three being the board, the management and external audit. IA is considered important enough to be mandated by the listing requirements. Chapter 15, Paragraph 15.27 of the Main Market Listing Requirements (MMLR) requires a listed issuer to establish an IA function that reports directly to the audit committee. The plans and scope of the IA function are determined by the audit committee of the PLC. As such, the role, the function, and the scope of the IA function could vary among PLCs. IA provides independent assurance to the board, through the audit committee, that all is well when it comes to risk management, control processes and governance structures and processes of organisations. Business organisations are susceptible to fraud and all kinds of wrong. As such an effective IA function is essential to safeguard the interest of the shareholders and other stakeholders.

Internal audit - the unregulated function

Unlike the external auditors of PLCs, who are regulated by the AOB, (and the Malaysian Institute of Accountants), under the purview of the SC, the internal auditors are unregulated. There is the Institute of Internal Auditors Malaysia, but it is not mandatory for an internal auditor, or for the head of an internal audit function, to be a member of that Institute. The unregulated nature of IA could be a reason for the low cost of the IA function. All things being equal, the lower the cost the lesser the quality, the competence and effectiveness. That which is unregulated tends to fall into disarray. Important professions are always regulated. With regulations, there is higher quality and more accountability.

It is well and good to realise the importance of IA and make it mandatory for listed companies. If the IA function is indeed that important enough to be acknowledged as a mandatory requirement under the listing requirements, then, surely, it is important enough to be regulated – just like any other profession worth its salt.






SI Portal.com is now

SHAREINVESTOR

MALAYSIA SDN. BHD.











ShareInvestor Malaysia Sdn. Bhd. (200001023956) (526564-M) (Formerly known as SI Portal.com Sdn. Bhd.)
Unit No. DF2-07-03A. Level 7, Persoft Tower, 6B Persiaran Tropicana, 47410 Petaling Jaya, Selangor Darul Ehsan.

Tel: (603) 7803 1791 Fax: (603) 7803 1792 www.ShareInvestorHoldings.com

SHARIAH HOT STOCKS

Price & Volume Distribution Charts (as at Yesterday)

Technical Analysis

Definition

Shariah compliant stocks with Technical Analysis showing the closing price Yesterday is higher than previous closing price and 5-days Moving Average Price with Volume Spike



Volume Distribution Chart is a statistical interpretation of the current sentiment on each stock in graphical format. The highest bar categorized as >150k is likely to be traded by institutions or super dealers, while the lowest bar categorized as <15k usually represents retail investors. "Buy Up" refers to more buyers snatching up the lots queued at selling price. "Sell Down" refers to sellers selling their shares to the buying queue







ShareInvestor WebPro > Screener > Market Screener (FA & TA) > select BURSA

ndamental Analysis Conditions tab >select (i) Revenue Technical Analysis Conditions tab select (ii) Moving Average Below Close (iii) select ADX Trend (iv) select Bullish ADX +DI/-DI (v) select Volume Spike (vi)

select RSI Overbought
Prices & Other Conditions tab > select (vii) Is Shariah Compliant

B.Conditions (Criteria Filters)

- B.Conditions (Criteria Filters)

 Revenue select (more than) type (1) for the past select (1) financial year(s)

 Moving Average Below Close select (MA) type (5) below close price for type (1) days

 ADX Trend ADX type (5) type (1) above type (20) for type (1) days

 Bullish ADX +DI/-DI ADX type (5) type (1): +DI above -DI

 Volume Spike Volume type (1) times greater than type (5) days average

 RSI Overbought RSI type (1) above (99) for (1) days

- Is Shariah Compliant select Yes

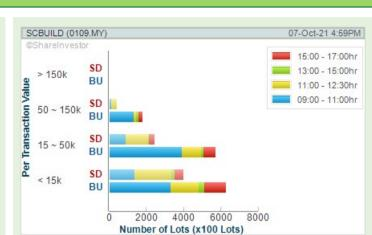
- > click Save Template > Create New Template type (Shariah Hot
- > click Screen Now (may take a few minutes) > Sort By: Select (Vol) Select (Desc)
- > Mouse over stock name > Charts > click Interactive Charts or



SC **ESTATE BUILDER BERHAD** (0109)

Analysis 🍙







NEXTGREEN GLOBAL BERHAD (7241)

Analysis @



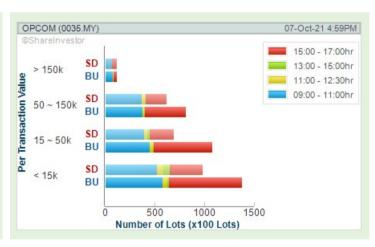




OPCOM HOLDINGS BERHAD (0035)

Analysis 🙉



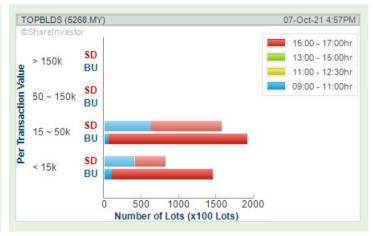




TOP BUILDERS CAPITAL BERHAD (5268)

Analysis @



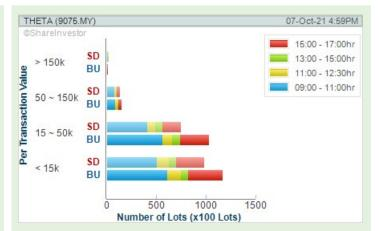




THETA EDGE BERHAD

Analysis @





ShareInvestor is a technology based company with a focus on Internet media and we have operations in Malaysia, Singapore and Thailand. We are the market leader in providing a combination of market data, analysis and news on various platforms to traders and investors.

Our websites include <u>www.shareinvestor.com</u> and <u>www.bursastation.com</u>. More information about our products and services can be found at <u>www.shareinvestorholdings.com</u>

We are looking for Developers to join our team, in a challenging, yet fun and fulfilling environment. The successful applicants will leverage on the latest Internet technologies to help create financial applications and platforms for investors, listed companies and financial institutions. Fresh graduates are welcome to apply.

Interested candidates are encouraged to apply with full resume, present and expected salary and a recent photograph. Please send these to hr.my@shareinvestor.com for processing. ShareInvestor regrets that only shortlisted candidates shall be notified.

Ruby on Rails Developer

Application Developer (C++/STL)

PHP Developer

Responsibilities:

- Develop quality web-based software modules on schedule with a focus on Ruby and Ruby on Rails applications.
- Explore and utilize the latest web-based technologies.
- Document design specifications, logic concepts and module description.
- Maintain and enhance existing web-based applications.

Requirements:

- Experience in web-based programming/scripting is essential. Candidate must be able to explain clearly technical aspects of his/her past experiences and projects.
- · Passion for programming and desire to learn new languages like Go.
- Good Diploma/Degree in Computer Science/Computer Engineering.
- Able to work well in a team and be able to follow documentation and coding standards.
- Knowledge in any of the following would be an added advantage
 - Ruby and Ruby on Rails Framework
 - Javascript and jQuery library
 - Go
 - Perl

Responsibilities:

- Deliver quality software modules on schedule.
- Document design specifications, conceptions, module description.
- · Maintain and enhance existing applications.

Requirements:

- Passion for programming and desire to learn.
- Good Diploma/Degree in Computer Science/Computer Engineering.
- Skills in C++ is essential.
- Experience with Visual Studio, networking stack and Golang would be an advantage.
- · Proactive, resourceful and self-motivated with strong analytical skills.
- Good interpersonal, written and communication skills.
- Able to work with little supervision.

Responsibilities:

- Develop web applications in PHP
- Work with Front-End Developers for integration with visuals.
- Perform R&D work based on new ideas and concepts for future requirements and enhancement.
- Use JSON and REST API's for integration
- Advise and consult on technical queries on web development.
- · Present ideas and concepts internally and be creative to propose and deliver solutions
- Provide support and maintenance for all related projects.
- Be actively involved in internal discussions, brainstorm-sessions, and other meetings.

Requirements:

- Bachelor's Degree/Diploma in Computer Science; Information Technology or equivalent.
- Minimum 3-5 years of experience working with at least one of the following PHP based frameworks: Symfony, WordPress
- Experience with AWS & Containerisation (Docker, GitLab, Podman) strongly preferred.
- Proven experience developing custom modules or framework extensions
- Very comfortable integrating with 3rd party APIs
- Strong skills in PHP, MySQL, BootStrap, HTML, CSS, Javascript/Jquery.
- Excellent communication skills to support healthy relationships with teammates and clients
- Good problem solving capabilities
- Able to showcase PHP projects which the candidate has implemented before.
- Familiar with secure coding practices

SHARIAH MOMENTUM UP STOCKS

Price & Volume Distribution Charts (as at Yesterday)

Technical Analysis

Definition

Shariah compliant stocks with Technical Analysis showing Bullish Momentum and Price Uptrend. The share price closed at the highest price yesterday. Both the highest and lowest price were higher than the previous day's highest and lowest price.

Chart Guide

Volume Distribution Chart is a statistical interpretation of the current sentiment on each stock in graphical format. The highest bar categorized as >150k is likely to be traded by institutions or super dealers, while the lowest bar categorized as <15k usually represents retail investors. "Buy Up" refers to more buyers snatching up the lots queued at selling price. "Sell Down" refers to sellers selling their shares to the buying queue.





ShareInvestor WebPro > Screener > Market Screener (FA & TA) > select BURSA >

- Letteria
 Fundamental Analysis Conditions tab: select (i)Revenue
 Technical Analysis Conditions tab: select (ii) Stochastic Overbrought (iii) select
 Bullish ADX +DI/-DI (iv) select Average Volume (v) select RSI Overbought
 Prices & Other Conditions tab: select (vi) Last Done Price (vii) select Is Shariah

B. Conditions

- Revenue select (more than) type (1) for the past select (1) financial year(s) Stochastic Overbrought FatSO type (1), type (1) above type (99) for type (1) days Bullish ADX+DI/-DI ADX Type (1), type (1): +DI above -DI Average Volume type (1) days average volume greater than type (1000) lots RSI Overbought RSI type (1) above (99) for (1) days

- Last Done Price select (more than) type (0.3)

> click Save Template > Create New Template type (Shariah Momentum Up Stocks) > click Create

> click Save Template as > select Shariah Momentum Up Stocks >

click Save > click Screen Now (may take a few minutes)

Sort By: Select (Vol) Select (Desc)
Mouse over stock name > Charts > click Interactive Charts tab or

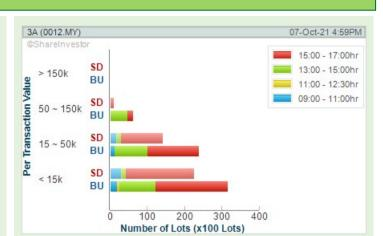
Volume Distribution



THREE-A **RESOURCES BERHAD** (0012)





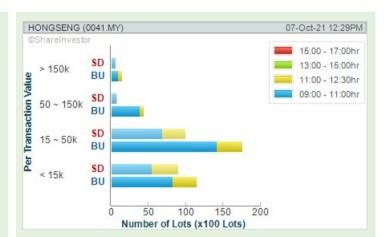




HONG SENG CONSOLIDATED BERHAD (0041)





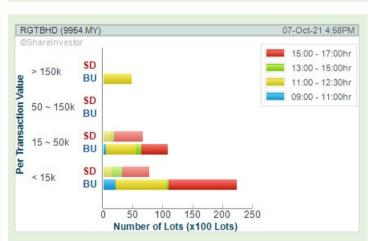




RGT BERHAD (9954)

Analysis @



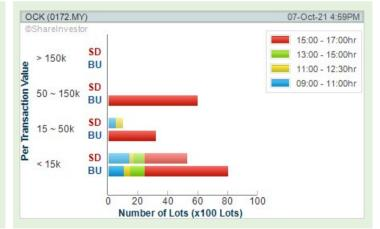




OCK GROUP (0172)

Analysis







KOSSAN RUBBER **INDUSTRIES BERHAD** (7153)

Analysis





HOT STOCKS

Price & Volume Distribution Charts (Over 5 trading days as at Yesterday)

Technical Analysis

Definition

Non-Shariah compliant stocks with Technical Analysis showing the closing price Yesterday is higher than previous closing price and 5-days Moving Average Price with Volume Spike



07-Oct-21 4:56PM Today

1 day ago

3 days ago

4 days ago

2 days ago

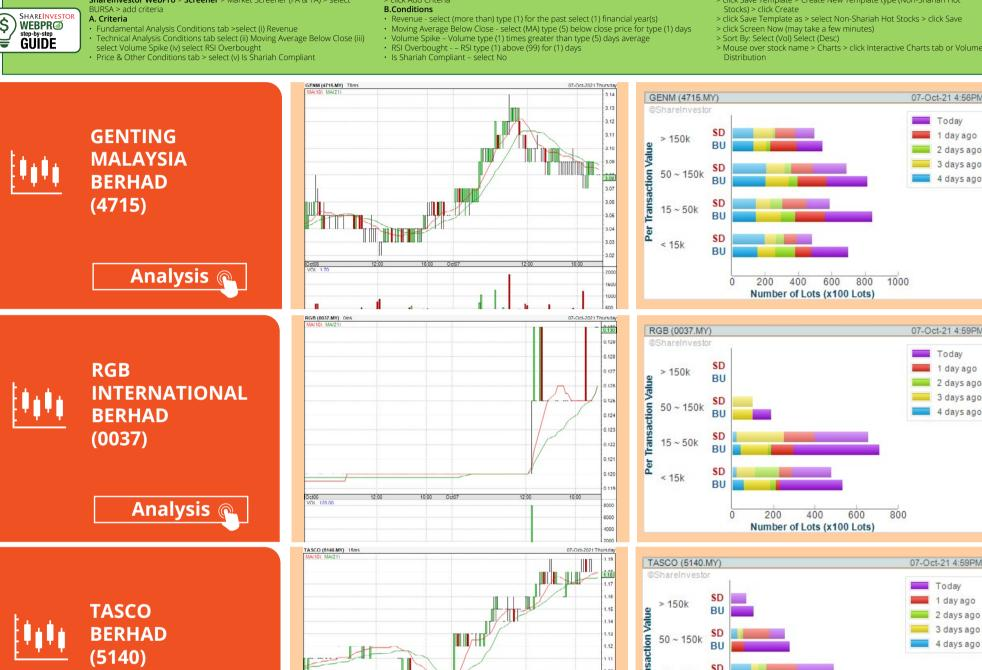
Chart Guide

Volume Distribution Chart is a statistical interpretation of the current sentiment on each stock in graphical format. The highest bar categorized as >150k is likely to be traded by institutions or super dealers, while the lowest bar categorized as <15k usually represents retail investors. "Buy Up" refers to more buyers snatching up the lots queued at selling price. "Sell Down" refers to sellers selling their shares to the buying queue.



ShareInvestor WebPro > Screener > Market Screener (FA & TA) > select

- Fundamental Analysis Conditions tab >select (i) Revenue
- **B.Conditions**
- > click Save Template > Create New Template type (Non-Shariah Hot





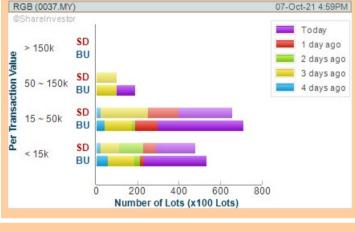


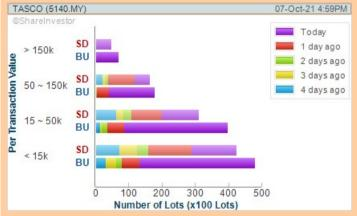


Analysis @

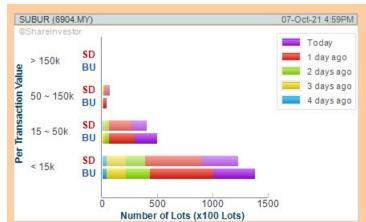












Invest FRIDAY OCTOBER 08, 2021

UP TRENDING STOCKS

Price & Volume Distribution Charts (Over 5 trading days as at Yesterday)

Technical Analysis

Definition

Stocks with Technical Analysis showing Bullish Momentum and Price Uptrend.



Volume Distribution Chart is a statistical interpretation of the current sentiment on each stock in graphical format. The highest bar categorized as >150k is likely to be traded by institutions or super dealers, while the lowest bar categorized as <15k usually represents retail investors. "Buy Up" refers to more buyers snatching up the lots queued at selling price. "Sell Down" refers to sellers selling their shares to the buying queue.





- ndamental Analysis Conditions tab >select (i) Revenue Technical Analysis Conditions tab (ii) select Moving Average Below Close (iii) select Average Volume (iv) select Bullish ADX +DI/-DI (v) select ADX Trend Prices & Other Conditions tab: select (vi) Last Done Price

- Technical Analysis Conditions tab (vii) select Moving Average Below Close
- > click Add Criteria

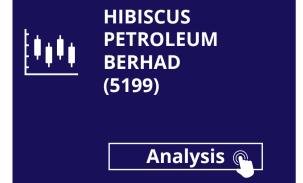
- B. Conditions
 Revenue select (more than) type (1) for the past select (1) financial year(s)
 Moving Average Below Close select (MA) type (20) below close price for type (1) days
 Average Volume type (5) days average volume type (1000) lots
 Last Done Price select (more than) type (0.3)
 Moving Average Below Close select (MA) type (40) below close price for type (1) days
 Bullish ADX ADX type (20) type (1): +DI above -DI
 ADX Trend ADX type (20), type (1) above type (20) for type (1) days

- Stocks > click Save > click Screen Now (may take a few minutes) Sort By: Select (Vol) Select (Desc) Mouse over stock name > Charts > click Interactive Charts tab or Volume Distribution

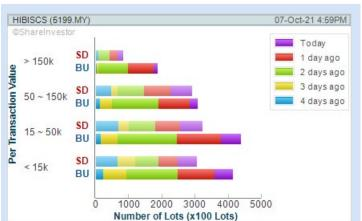
Stocks > click Save

> click Save Template > Create New Template type (Non-Shariah Up-Trending Stocks) > click Create
Click Save Template As > select Non-Shariah Up Trending









GROWTH STOCKS

Price & Total Shareholder Return (as at Yesterday)

Fundamental Analysis

Definition

A growth company is any company whose business generates significant positive cash flows or earnings which increase at significantly faster rates than the overall economy. A growth company tends to have very profitable reinvestment opportunities for its own retained earnings.



Chart Guide

Total Shareholder Return (TSR) combines share price appreciation and dividends paid to show the total return to the shareholder expressed as a percentage.



ShareInvestor WebPro > Screener > Market Screener (FA & TA) > select BURSA

- Fundamental Analysis Conditions tab > select (i) Free Cash Flow, (ii) Revenue Growth, (iii) Gross Profit (Earnings) Margin, (iv) Quality of Earnings, (v) Total Shareholder Returns,
- Fundamental Analysis Conditions tab >select (vi) Total Shareholder Returns > click Add Criteria

- Free Cash Flow select (more than) type (1) for the past select (1) financial year(s) Revenue Growth select (more than) type (1) for the past select (1) financial year(s) Gross Profit (Earnings) Margin select (more than) type (30) % for the past select (1) financial
- year(s)
 Quality of Earnings select (more than) type (1) for the past select (1) financial year(s)
 Total Shareholder Return select (more than) type (5) % for the past select (3) financial year(s)
 Total Shareholder Return select (more than) type (5) % for the past select (5) financial year(s)

- > click Save Template > Create New Template type (Growth Companies) > click Create > click Save Template as > select Growth Companies > click

- Save
 Save
 Save
 Sort By: Select (Revenue Growth) Select (Desc)
 Mouse over stock name > Factsheet > looking for Total Shareholder Return





Period		Dividend Capital Received Appreciation		Total Shareholder Return	
	5 Days	*	+0 050		+7.58 %
Short Term Return	10 Days		• 0.035	1	+5.19 %
	20 Days		+0.100	-	+16.39 %
Medium Term Return	3 Months	2	+0.140		+24.56 %
	6 Months		+0.110	_	+18.33 %
	1 Year		+0.410		+136.67 %
	2 Years		+0.310		+77.50 %
Long Term Return	3 Years	-	+0.260		+57.78 %
	5 Years		+0 040		+5.97 %
Annualised Return	Annualised				+1.17 %



ES **CERAMICS TECHNOLOGY BERHAD** (0100)





Period		Dividend Capital Received Appreciation		Total Shareholder Return	
	5 Days		-0.045	1	-10.84 %
Short Term Return	10 Days		-0.030		-7.50 %
	20 Days		-0.070		-15.91 %
	3 Months	2	-0.125		-25.25 %
Medium Term Return	6 Months	0.040	-0.495	-	-52.60 %
	1 Year	0.040	-0.215		-29.91 %
	2 Years	0.050	+0 285		+394.12
Long Term Return	3 Years	0 062	+0 277		+364.52
	5 Years	0.068	+0.125		+78.78 9
Annualised Return	Annualised			1	+12.32 9



FACB INDUSTRIES INCORPORATED (2984)





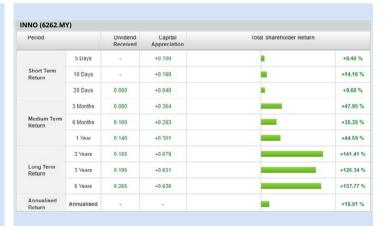
Period		Dividend Capital Received Appreciation		Total Shareholder Return	
	5 Days	¥	-0.050		-3.68 %
Short Term Return	10 Days		-0.070	-	-5.07 %
	20 Days		-0.150	_	-10.27 %
3 Months Medium Term Return 6 Months	3 Months		-0 090	-	-6.43 %
	6 Months	¥	-0.020		-1.50 %
	1 Year	-	-0.170	_	-11.49 %
	2 Years	0.010	+0.020		+2.33 %
Long Term Return	3 Years	0.010	+0.100	_	+9.09 %
	5 Years	0.075	+0.230		+28.24 %
Annualised Return	Annualised			_	+5.10 %



INNOPRISE PLANTATIONS BERHAD (6262)

Analysis @







FIAMMA HOLDINGS BERHAD (6939)

Analysis



AMMA (6939	P.MY)				
Period		Dividend Received	Capital Appreciation	Total Shareholder Retu	irn
	5 Days	-	+0.045	_	+7.38 %
Short Term Return	10 Days		+0.040	_	+6.50 %
	20 Days	0.010		1	+1.53 %
Madison Trees	3 Months	0.010	+0.090		+17.70 9
	6 Months	0.010	+0.085		+16.67 %
	1 Year	0 028	+0.195	4	+48.48 9
	2 Years	0.058	+0.165	á.	+45.51 9
Long Term Return	3 Years	0.080	+0.165	ii.	+50.00 %
	5 Years	0.113	+0.075		+32.41 9
Annualised Return	Annualised		2	_	+5.78 %

DIVIDEND STOCKS

Price & Total Shareholder Return (as at Yesterday)

Fundamental Analysis

Definition

A dividend company is any company that pays out regular dividends. It is usually a well-established company with a track record of distributing earnings back to shareholders.

Chart Guide

Total Shareholder Return (TSR) combines share price appreciation and dividends paid to show the total return to the shareholder expressed as a percentage.







ShareInvestor WebPro > Screener > Market Screener (FA & TA) > select

- Fundamental Analysis Conditions tab > select (i) Dividend Yield, (ii) Dividend Payout, (iii) Total Debt To Equity, (iv) Total Shareholder Returns > click Add Criteria

- · Fundamental Analysis Conditions tab >select (v) Total Shareholder Returns
- Dividend Yield select (more than) type (5) % for the past select (1) financial year(s)
 Dividend Payout (Historical) select (more than) type (0.5) times for the past select (1)

 - Total Debt To Equity select (less than) type (1) for the past select (1) financial year(s)
 Total Shareholder Return select (more than) type (5) % for the past select (3) financial
 - year(s)
 Total Shareholder Return select (more than) type (5) % for the past select (5) financial
- > click Save Template > Create New Template type (Dividend Companies) > click Create > click Save Template as > select Dividend Companies >

- click Save > click Screen Now (may take a few minutes) > Sort By: Select (Dividend Yield) Select (Desc) > Mouse over stock name > Factsheet > looking for Total Shareholder Return

TALIWORKS CORPORATION BERHAD (8524)Analysis (



Period		Dividend Received	Capital Appreciation	Total Shareholder Retu	irn
	5 Days		-0.005	1	0.61 %
Short Term Return	10 Days		-0.010		-1.20 %
	20 Days		-0.010		-1.20 %
Medium Term Return	3 Months	0.017	-0.025		-0.95 %
	6 Months	0.033	-0.030		+0.35 %
	1 Year	0.066	-0.015	_	+6.11 9
	2 Years	0 140	-0 090	_	+5.49 9
Long Term Return	3 Years	0.176	-0.014		+10.42
	5 Years	0.316	-0.092		+24.56
Annualised Return	Annualised			_	+4.49 9



ZHULIAN CORPORATION BERHAD (5131)





Period		Dividend Received	Capital Appreciation	Total Shareholder Re	turn
	5 Days		+0.020		+1.08 %
Short Term Return	10 Days		+0.010		+0.54 %
	20 Days		+0.020	l	+1.08 %
	3 Months	0.030		1	+1.60 %
Medium Term Return	6 Months	0.060	-0.030	1	+1.58 %
	1 Year	0.170	+0.440		+42.66 9
	2 Years	0.310	+0.345		+42.95 %
Long Term Return	3 Years	0.410	•0.628		+83.57 %
	5 Years	0.555	+0.593		+89.90 %
Annualised Return	Annualised			_	+13.69 %



FIMA CORPORATION **BERHAD** (3107)





Period		Dividend Received	Capital Appreciation	Total Shareholder Re	turn
	5 Days		+0.040		+2.13
Short Term Return	10 Days		+0.040		+2.13
	20 Days		+0.030		+1.59
Medium Term Return	3 Months	0.075	-0.080		-0.25
	6 Months	0.075	+0.070	_	+7.84
	1 Year	0.125	+0.420		+36.33
	2 Years	0.250	+0.170		*24.00
Long Term Return	3 Years	0.375	+0.120		+27.50
	5 Years	0.600	-0.203		+18.70
Annualised Return	Annualised				+3.49



COCOALAND HOLDINGS (7205)





Period		Dividend Received	Capital Appreciation	Total Shareholder Re	turn
	5 Days		+0.020)	+2.07 %
Short Term Return	10 Days		+0.050		+6.36 %
	20 Days	0.100	+0.060	_	+17.30 %
	3 Months	0.100	+0.060	_	+17.30 9
Medium Term Return	6 Months	0.100	+0.000	_	+19.09 %
	1 Year	0.180	+0.145		+38.69 %
	2 Years	0.280	-0 005		+27.78 %
Long Term Return	3 Years	0.340	-0.045		+28.64 9
	5 Years	0.570	+0.010		+59.49 %
Annualised Return	Annualised	-	-	_	+9.79 %



INNOPRISE PLANTATIONS BERHAD (6262)





NO (6262.M	Y)				
Period		Dividend Received	Capital Appreciation	Total Shareholder Ret	urn
	5 Days		+0.100	•	+8.40 %
Short Term Return	10 Days		+0.160	-	+14.16 %
	20 Days	0.080	+0.040	•	+9.60 %
Medium Term Return	3 Months	0.080	+0.364		+47.95 %
	6 Months	0.100	+0.263	_	+35.35 %
	1 Year	0.140	+0.301		+44.59 %
	2 Years	0 185	+0 679	le .	+141.41 %
ong Term Return	3 Years	0.195	+0.631		1125.34 %
	5 Years	0.265	+0.636		+137.77 %
Annualised	Annualised		-	_	*18.91 %

Long Companies



ShareInvestor WebPro > Screener > Predefined TA Screens > select market BURSA > Most Long Signals > click Scan Results or mouse over each company > Charts > click Interactive Charts for Price & Volume Distribution

Definition

Top 8 stocks with Technical Analysis plus Pattern Matching by 60 pre-defined indicators by the system showing a higher probability of bullish sentiment on the share price.



IOI CORPORATION BHD (1961)

IOICORP

Price updated at 07 Oct 2021 16:56

Last: 4.050	Change: -0.030	Volume: 54,390
Last: 4.030	Change (%): -0.74	Range: 3.970 - 4.100

TA Scanner Results based on historical data up to 07 Oct 2021

Condition	Signal	Explanation
Bollinger Band: Bullish Long Term Volatility Breakout and Trending	Long	Close price above upper bollinger band(33,1). Volume above average volume(50). Average volume(50) is above 300,000.
Bollinger Band: Bullish Short Term Volatility Breakout and Trending	Long	Close price above upper bollinger band(33,1). Volume above average volume(10). Average volume(10) is above 300,000.
Bollinger Band: High Above Upper Bollinger Band	Neutral	High above upper bollinger band(20,2). Average volume(5) is above 100,000.
DM: Bullish Directional Movement	Long	-DI(14) crossed below +DI(14)
Donchian Channels: High Above Upper Donchian Channels	Long	High crossed above the upper Donchian Channel(14,4)
MA: Short Term Bullish Moving Average Crossover	Long	MA(10) crossed above MA(15) within the last 1 day.
MACD: Bullish MACD Crossover	Long	MACD(12,26) diff line crossed above the MACD(12,26) signal line. MACD Histogram(12,26) is above 0.
RSI: Short Term RSI 50 Bullish Crossover	Long	RSI(20) crossed above 50 within the last 1 day and RSI(20) 1 day ago below 50 for the last 5 days. 2. Volume above average volume(125). Average volume(5) is above 100,000.
Volume: 10 Days large value Buy Up trade	Long	1. 150K value Buy Up greater than Sell Down by 20% for 10 days. 2. 50K-100K value Buy Up greater than Sell Down by 20% for 10 days. 3. Average volume(10) is above 1000000
Volume: 5 Days large value Buy Up trade	Long	1. 150K value Buy Up greater than Sell Down by 20% for 5 days. 2. 50K-100K value Buy Up greater than Sell Down by 20% for 5 days. 3. Average volume(10) is above 1000000
Williams %R: Bearish Williams %R	Short	1. Williams %R(26) between 0 and -20. 2. Average volume(5) is above 100,000



SIME DARBY PLANTATION **BERHAD (5285)**

SIMEPLT

Price updated at 07 Oct 2021 16:59

4 100	Change: -0.010	Volume: 69,564
.ast: 4.190	Change (%): -0.24	Range: 4.110 - 4.240

A Scanner Results based on historical data up to 07 Oct 2021				
Condition	Signal	Explanation		
Bollinger Band: Bullish Long Term Volatility Breakout and Trending	Long	Close price above upper bollinger band(33,1). Volume above average volume(50). 3. Average volume(50) is above 300,000.		
Bollinger Band: Bullish Short Term Volatility Breakout and Trending	Long	Close price above upper bollinger band(33,1). Volume above average volume(10). 3. Average volume(10) is above 300,000.		
Bollinger Band: High Above Upper Bollinger Band	Neutral	1. High above upper bollinger band(20,2). 2. Average volume(5) is above 100,000.		
DM: Bullish Directional Movement	Long	-DI(14) crossed below +DI(14)		
Donchian Channels: High Above Upper Donchian Channels	Long	High crossed above the upper Donchian Channel(14,4)		
MA: Short Term Bullish Moving Average Crossover	Long	MA(10) crossed above MA(15) within the last 1 day.		
MACD: Bullish MACD Crossover	Long	1. MACD(12,26) diff line crossed above the MACD(12,26) signal line. 2. MACD Histogram(12,26) is above 0.		
RSI: Short Term RSI 50 Bullish Crossover	Long	1. RSI(20) crossed above 50 within the last 1 day and RSI(20) 1 day ago below 50 for the last 5 days. 2. Volume above average volume(125). 3. Average volume(5) is above 100,000.		
Volume: 10 Days large value Buy Up trade	Long	1. 150K value Buy Up greater than Sell Down by 20% for 10 days. 2. 50K-100K value Buy Up greater than Sell Down by 20% for 10 days. 3. Average volume(10) is above 1000000		
Volume: 5 Days large value Buy Up trade	Long	1. 150K value Buy Up greater than Sell Down by 20% for 5 days. 2. 50K-100K value Buy Up greater than Sell Down by 20% for 5 days. 3. Average volume(10) is above 1000000		
Williams %R: Bearish Williams %R	Short	1. Williams %R(26) between 0 and -20. 2. Average volume(5) is above 100,000.		

Disclaimer: The information on this page is provided as a service to readers. It does not constitute financial advice and/or any investment recommendations. Past performance is not indicative of future results. We assume no liability for damages resulting from or arising out of the use of such information. It would be best if you did your own research to make your personal investment decisions wisely or consult a licenced investment advisor.

SIN HENG CHAN (MALAYA) BHD (4316)

SHCHAN

Price updated at 07 Oct 2021 16:59

Last: 0.585	Change: -0.030	Volume: 380,638
Last: U.363	Change (%): -4.88	Range: 0.570 - 0.645

TA Scanner Results based on historical data up to 07 Oct 2021

Condition	Signal	Explanation
Bollinger Band: Bullish Long Term Volatility Breakout and Trending	Long	Close price above upper bollinger band(33,1). Volume above average volume(50). Average volume(50) is above 300,000.
Bollinger Band: Bullish Short Term Volatility Breakout and Trending	Long	Close price above upper bollinger band(33,1). Volume above average volume(10). Average volume(10) is above 300,000.
Bollinger Band: High Above Upper Bollinger Band	Neutral	High above upper bollinger band(20,2). Average volume(5) is above 100,000.
DM: Bullish Directional Movement	Long	-DI(14) crossed below +DI(14)
Donchian Channels: High Above Upper Donchian Channels	Long	High crossed above the upper Donchian Channel(14,4)
MA: Short Term Bullish Moving Average Crossover	Long	MA(10) crossed above MA(15) within the last 1 day.
MACD: Bullish MACD Crossover	Long	1. MACD(12,26) diff line crossed above the MACD(12,26) signal line. 2. MACD Histogram(12,26) is above 0.
Volume: Volume Spike	Long	Volume is more than 500% above average volume(10). Volume above 200000. Close price above 0.10
Williams %R: Bearish Williams %R	Short	1. Williams %R(26) between 0 and -20. 2. Average volume(5) is above 100,000



SNTORIA

Price updated at 07 Oct 2021 16:59

. 0 10E	Change: -0.010	Volume: 2,715			
Last: 0.185	Change (%): -5.13	Range: 0.180 - 0.190			
7.6					

TA Scanner Results based on historical data up to 07 Oct 2021

Condition	Signal	Explanation
Bollinger Band: Bullish Lower Bollinger Band Support	Long	Low 1 day ago below lower bollinger band(20,2). Close above close 1 day ago. Average volume(5) is above 100,000.
Bollinger Band: Bullish Short Term Volatility Breakout and Trending	Long	Close price above upper bollinger band(33,1). Volume above average volume(10). Average volume(10) is above 300,000.
Bollinger Band: High Above Upper Bollinger Band	Neutral	High above upper bollinger band(20,2). Average volume(5) is above 100,000.
DM: Bullish Directional Movement	Long	-DI(14) crossed below +DI(14)
Donchian Channels: High Above Upper Donchian Channels	Long	High crossed above the upper Donchian Channel(14,4)
MA: Short Term Bullish Moving Average Crossover	Long	MA(10) crossed above MA(15) within the last 1 day.
MACD: Bullish MACD Crossover	Long	MACD(12,26) diff line crossed above the MACD(12,26) signal line. MACD Histogram(12,26) is above 0.
Parabolic SAR: Bearish Parabolic SAR Reversal	Neutral	Parabolic SAR 1 day ago above close price 1 day ago for the last 5 days. Parabolic SAR below close price
Volume: Volume Spike	Long	Volume is more than 500% above average volume(10). Volume above 200000. Close price above 0.10



SC ESTATE BUILDER

SCBUILD

Price updated at 07 Oct 2021 16:59

0 16E	Change: +0.045	Volume: 2,101,978	
Last: 0.165	Change (%): +37.50S	Range: 0.125 - 0.180	

TA Scanner Results based on historical data up to 07 Oct 2021

Condition	Signal	Explanation
Bollinger Band: Bullish Long Term Volatility Breakout and Trending	Long	Close price above upper bollinger band(33,1). Volume above average volume(50). Average volume(50) is above 300,000.
Bollinger Band: Bullish Short Term Volatility Breakout and Trending	Long	Close price above upper bollinger band(33,1). Volume above average volume(10), Average volume(10) is above 300,000.
Bollinger Band: High Above Upper Bollinger Band	Neutral	1. High above upper bollinger band(20,2). 2. Average volume(5) is above 100,000.
Donchian Channels: High Above Upper Donchian Channels	Long	High crossed above the upper Donchian Channel(14,4)
MA: Long Term Bullish Moving Average Crossover	Long	MA(50) crossed above MA(200) within the last 1 day.
Price: New 52 Week High	Long	1. Stock reach a new 52 week high. 2. Average volume(30) is above 50000.
Volume: Volume Spike	Long	Volume is more than 500% above average volume(10). Volume above 200000. Close price above 0.10



MATANG BERHAD (0189)

MATANG

Price updated at 07 Oct 2021 16:59

Last: 0.095	Change: -0.005	Volume: 65,381	
Last: 0.095	Change (%): -5.00	Range: 0.095 - 0.100	

Condition	Signal	Explanation
Bollinger Band: Bullish Long Term Volatility Breakout and Trending	Long	Close price above upper bollinger band(33,1). Volume above average volume(50). Average volume(50) is above 300,000.
Bollinger Band: Bullish Short Term Volatility Breakout and Trending	Long	Close price above upper bollinger band(33,1). Volume above average volume(10). Average volume(10) is above 300,000.
Bollinger Band: High Above Upper Bollinger Band	Neutral	High above upper bollinger band(20,2). Average volume(5) is above 100,000.
MA: Bullish Price Crossover	Long	Close price crossed above MA(40) within the last 1 day. Previous day close price is below the MA(10) for the last 5 days
MACD: Bullish MACD Crossover	Long	MACD(12,26) diff line crossed above the MACD(12,26) signal line. MACD Histogram(12,26) is above 0.
Parabolic SAR: Bearish Parabolic SAR Reversal	Neutral	Parabolic SAR 1 day ago above close price 1 day ago for the last 5 days. Parabolic SAR below close price.
RSI: Short Term RSI 50 Bullish Crossover	Long	RSI(20) crossed above 50 within the last 1 day and RSI(20) 1 day ago below 50 for the last 5 days. 2. Volume above average volume(125). Average volume(5) is above 100,000.
Stochastic: Fast Stochastic Buy Signal	Long	1. Fast Stochastic(15,5) %K crossed above 20. 2. Fast Stochastic(15,5) %K 1 day ago was below 20 for the last 5 days. 3. Average volume(30) is above 50000



GENTING PLANTATIONS BERHAD (2291)

GENP

Price updated at 07 Oct 2021 16:57

7 660	Change: -0.030	Volume: 10,472	
Last: 7.660	Change (%): -0.39	Range: 7.520 - 7.710	

TA Scanner Results based on historical data up to 07 Oct 2021

Condition	Signal	Explanation
Bollinger Band: Bullish Long Term Volatility Breakout and Trending	Long	Close price above upper bollinger band(33,1). Volume above average volume(50). Average volume(50) is above 300,000.
Bollinger Band: Bullish Short Term Volatility Breakout and Trending	Long	Close price above upper bollinger band(33,1). Volume above average volume(10). Average volume(10) is above 300,000.
Bollinger Band: High Above Upper Bollinger Band	Neutral	1. High above upper bollinger band(20,2). 2. Average volume(5) is above 100,000.
Donchian Channels: High Above Upper Donchian Channels	Long	High crossed above the upper Donchian Channel(14,4)
MA: Short Term Bullish Moving Average Crossover	Long	MA(10) crossed above MA(15) within the last 1 day.
MACD: Bullish MACD Crossover	Long	MACD(12,26) diff line crossed above the MACD(12,26) signal line. MACD Histogram(12,26) is above 0.
RSI: Short Term RSI 50 Bullish Crossover	Long	RSI(20) crossed above 50 within the last 1 day and RSI(20) 1 day ago below 50 for the last 5 days. 2. Volume above average volume(125). Average volume(5) is above 100,000.
Volume: Volume Spike	Long	1. Volume is more than 500% above average volume(10). 2. Volume above 200000. 3. Close price above 0.10
Williams %R: Bearish Williams %R	Short	1. Williams %R(26) between 0 and -20. 2. Average volume(5) is above 100,000.



KUALA LUMPUR KEPONG BHD (2445)

Price updated at 07 Oct 2021 16:55

Last: 22.300	Change: +0.400 Volume:					
Last: 22.300	Change (%): +1.83 Range: 21.920 - 22					
TA Scanner Results based on historical data up to 07 Oct 2021						

Condition	Signal	Explanation
Bollinger Band: Bullish Long Term Volatility Breakout and Trending	Long	Close price above upper bollinger band(33,1). Volume above average volume(50). Average volume(50) is above 300,000.
Bollinger Band: Bullish Short Term Volatility Breakout and Trending	Long	Close price above upper bollinger band(33,1). Volume above average volume(10). Average volume(10) is above 300,000.
Bollinger Band: High Above Upper Bollinger Band	Neutral	High above upper bollinger band(20,2). Average volume(5) is above 100,000.
DM: Bullish Directional Movement	Long	-DI(14) crossed below +DI(14)
Donchian Channels: High Above Upper Donchian Channels	Long	High crossed above the upper Donchian Channel(14,4)
MA: Short Term Bullish Moving Average Crossover	Long	MA(10) crossed above MA(15) within the last 1 day.
MACD: Bullish MACD Crossover	Long	1. MACD(12,26) diff line crossed above the MACD(12,26) signal line. 2. MACD Histogram(12,26) is above 0.
Parabolic SAR: Bearish Parabolic SAR Reversal	Neutral	Parabolic SAR 1 day ago above close price 1 day ago for the last 5 days. Parabolic SAR below close price
RSI: Short Term RSI 50 Bullish Crossover	Long	1. RSI(20) crossed above 50 within the last 1 day and RSI(20) 1 day ago below 50 for the last 5 days. 2. Volume above average volume(125). 3. Average volume(5) is above 100,000.
Williams %R: Bearish Williams %R	Short	1. Williams %R(26) between 0 and -20. 2. Average volume(5) is above 100,000.



Insider Activity

Sign Up for Inve\$t

Definition

24 Sep 2021 - 24 Sep 2021 BAUTO

Insider Activity shows the trades made by substantial shareholders or directors of the company. Purchases by the directors and company share buyback may indicate the share price is undervalued and brings confidence to the price trend of the share price.



ShareInvestor WebPro > Fundamental > Insider Trades > click Search tab > Select Bursa > **click Stock name** > scroll up and leave at <Select Counter> Type Date Range for Announcement Date > click Search

Notice Period is 26 Se		1. 02 October 2021)			
Notice Period is 20 Se	ptember 202	1-02 October 2021)	Bought	No. of Sha	res After
Effective Change Date	Stock Name	Buyer/ Seller Name [Classification]	/ (Sold) ['000]	Trade [
			Total	Total	% Held
27 Sep 2021 - 29 Sep 2021 23 Sep 2021 - 24 Sep 2021	3A 3A	MR TEO KWEE HOCK [SSH] MR TEO KWEE HOCK [SSH]	-420	50,193 50,044	10.239
28 Sep 2021 - 28 Sep 2021	ABMB	EMPLOYEES PROVIDENT FUND BOARD [SSH]	26	213,937	13.819
27 Sep 2021 - 27 Sep 2021	ABMB	EMPLOYEES PROVIDENT FUND BOARD [SSH]	58	213,911	13.818
24 Sep 2021 - 24 Sep 2021	ABMB	EMPLOYEES PROVIDENT FUND BOARD [SSH]	-177	213,853	13.814
24 Sep 2021 - 24 Sep 2021	ADVPKG	MR PETER LING EE KONG [SSH]	7	1,990	10.411
24 Sep 2021 - 24 Sep 2021	ADVPKG	MR PETER LING EE KONG [DIR/CEO]	7	1,990	10.411
28 Sep 2021 - 28 Sep 2021	AEON	EMPLOYEES PROVIDENT FUND BOARD [SSH]	-250	151,886	10.818
27 Sep 2021 - 27 Sep 2021	AEON	EMPLOYEES PROVIDENT FUND BOARD [SSH]	-117	152,136	10.836
24 Sep 2021 - 24 Sep 2021 23 Sep 2021 - 23 Sep 2021	AEON	EMPLOYEES PROVIDENT FUND BOARD [SSH] EMPLOYEES PROVIDENT FUND BOARD [SSH]	681 650	152,253 151,573	10.844
22 Sep 2021 - 22 Sep 2021	AEON	EMPLOYEES PROVIDENT FUND BOARD [SSH]	1,146	150,923	10.749
28 Sep 2021 - 28 Sep 2021	AIRPORT	EMPLOYEES PROVIDENT FUND BOARD [SSH]	573	257,739	15.534
29 Sep 2021 - 29 Sep 2021	AIRPORT	KUMPULAN WANG PERSARAAN (DIPERBADANKAN) [SSH]	40	91,868	5.537
27 Sep 2021 - 27 Sep 2021	AIRPORT	EMPLOYEES PROVIDENT FUND BOARD [SSH]	-406	257,166	15.499
28 Sep 2021 - 28 Sep 2021	AIRPORT	KUMPULAN WANG PERSARAAN (DIPERBADANKAN) [SSH]	21	91,827	5.535
24 Sep 2021 - 24 Sep 2021	AIRPORT	EMPLOYEES PROVIDENT FUND BOARD [SSH]	-88	257,573	15.524
27 Sep 2021 - 27 Sep 2021	AIRPORT	KUMPULAN WANG PERSARAAN (DIPERBADANKAN) [SSH]	-29	91,806	5.533
23 Sep 2021 - 23 Sep 2021	AIRPORT	EMPLOYEES PROVIDENT FUND BOARD [SSH]	-126	257,661	15.529
24 Sep 2021 - 24 Sep 2021	AIRPORT	KUMPULAN WANG PERSARAAN (DIPERBADANKAN) [SSH]	78	91,836	5.535
22 Sep 2021 - 22 Sep 2021	ALLIANZ	EMPLOYEES PROVIDENT FUND BOARD [SSH]	-526	257,787	15.537
28 Sep 2021 - 28 Sep 2021 24 Sep 2021 - 24 Sep 2021	ALLIANZ	EMPLOYEES PROVIDENT FUND BOARD [SSH] EMPLOYEES PROVIDENT FUND BOARD [SSH]	4	11,167	6.291
24 Sep 2021 - 24 Sep 2021 23 Sep 2021 - 23 Sep 2021	ALLIANZ	EMPLOYEES PROVIDENT FUND BOARD [SSH] EMPLOYEES PROVIDENT FUND BOARD [SSH]	0.2	11,164	6.289
28 Sep 2021 - 28 Sep 2021	ALSREIT	JOHOR CORPORATION [SSH]	-64	391,989	0.207
28 Sep 2021 - 28 Sep 2021	ALSREIT	WAQAF AN-NUR CORPORATION BERHAD [SSH]	-64	58,149	
23 Sep 2021 - 23 Sep 2021	AME-WA	MR LIM YOOK KIM [DIR/CEO]	29,785	29,785	20.921
23 Sep 2021 - 23 Sep 2021	AME-WA	MR LEE CHAI [DIR/CEO]	29,407	29,407	20.655
23 Sep 2021 - 23 Sep 2021	AME-WA	MR KANG AH CHEE [DIR/CEO]	29,238	29,238	20.536
23 Sep 2021 - 23 Sep 2021	AME-WA	MR LEE SAI BOON [DIR/CEO]	10,526	10,526	7.394
23 Sep 2021 - 23 Sep 2021	AME-WA	MR KANG KOH WEI [DIR/CEO]	108	108	0.076
23 Sep 2021 - 23 Sep 2021	AME-WA	MISS LIM PEI SHI [DIR/CEO]	97	97	0.068
23 Sep 2021 - 23 Sep 2021	AME-WA	MISS LEE LING SIEN [DIR/CEO]	75	75	0.052
23 Sep 2021 - 23 Sep 2021	AME-WA	MR WEE SOON CHIT [DIR/CEO]	47	47	0.033
23 Sep 2021 - 23 Sep 2021 23 Sep 2021 - 23 Sep 2021	AME-WA	MR CHANG TIAN KWANG [DIR/CEO] YM TENGKU AZRINA BINTI RAJA ABDUL AZIZ [DIR/CEO]	33	33	0.028
23 Sep 2021 - 23 Sep 2021	AME-WA	MISS TAN LAY BENG [DIR/CEO]	10	10	0.023
29 Sep 2021 - 30 Sep 2021	APB	TAN TENG KHUAN [DIR/CEO]	-10	32	0.029
22 Sep 2021 - 27 Sep 2021	APB	TAN TENG KHUAN [DIR/CEO]	-16	42	0.038
24 Sep 2021 - 24 Sep 2021	APM	EMPLOYEES PROVIDENT FUND BOARD [SSH]	5	10,662	5.454
23 Sep 2021 - 23 Sep 2021	APM	DATO TAN HENG CHEW [DIR/CEO]	7	103,875	53.135
23 Sep 2021 - 23 Sep 2021	APM	DATO TAN HENG CHEW [SSH]	7	100,272	51.292
22 Sep 2021 - 22 Sep 2021	APM	EMPLOYEES PROVIDENT FUND BOARD [SSH]	9	10,657	5.451
29 Sep 2021 - 29 Sep 2021	ASDION	MILLION SAINT CREDIT SDN BHD [SSH]	15,210	29,000	16.96
27 Sep 2021 - 27 Sep 2021	ASDION	MILLION SAINT CREDIT SDN BHD [SSH]	13,790	13,790	9.03
28 Sep 2021 - 28 Sep 2021	ASTRO	EMPLOYEES PROVIDENT FUND BOARD ("EPF") [SSH]	1,000	366,845	7.035
27 Sep 2021 - 27 Sep 2021 24 Sep 2021 - 24 Sep 2021	ASTRO ASTRO	EMPLOYEES PROVIDENT FUND BOARD ("EPF") [SSH] EMPLOYEES PROVIDENT FUND BOARD ("EPF") [SSH]	1,000	365,845 365,345	7.016 7.006
23 Sep 2021 - 23 Sep 2021	ASTRO	EMPLOYEES PROVIDENT FUND BOARD ("EPF") [SSH] EMPLOYEES PROVIDENT FUND BOARD ("EPF") [SSH]	1,000	364,345	6.987
22 Sep 2021 - 22 Sep 2021	ASTRO	EMPLOYEES PROVIDENT FUND BOARD ("EPF") [SSH]	1,000	363,345	6.968
28 Sep 2021 - 28 Sep 2021	AXREIT	EMPLOYEES PROVIDENT FUND BOARD [SSH]	210	225,969	15.622
27 Sep 2021 - 27 Sep 2021	AXREIT	EMPLOYEES PROVIDENT FUND BOARD [SSH]	330	225,759	15.607
24 Sep 2021 - 24 Sep 2021	AXREIT	EMPLOYEES PROVIDENT FUND BOARD [SSH]	202	225,429	15.585
30 Sep 2021 - 30 Sep 2021	BAHVEST	DATUK LO FUI MING [DIR/CEO]	100	191,641	15.55
30 Sep 2021 - 30 Sep 2021	BAHVEST	DATUK LO FUI MING [SSH]	100	191,641	15.55
29 Sep 2021 - 29 Sep 2021	BAHVEST	DATUK LO FUI MING [SSH]	150	191,541	15.54
29 Sep 2021 - 29 Sep 2021	BAHVEST	DATUK LO FUI MING [DIR/CEO]	150	191,541	15.54
28 Sep 2021 - 28 Sep 2021	BAHVEST	DATUK LO FUI MING [DIR/CEO]	467	191,391	15.53
28 Sep 2021 - 28 Sep 2021 27 Sep 2021 - 27 Sep 2021	BAHVEST BAHVEST	DATUK LO FUI MING [SSH] DATUK LO FUI MING [DIR/CEO]	467 450	191,391 190,923	15.53 15.49
27 Sep 2021 - 27 Sep 2021 27 Sep 2021 - 27 Sep 2021	BAHVEST	DATUK LO FUI MING [SIR/CEO] DATUK LO FUI MING [SSH]	450	190,923	15.49
24 Sep 2021 - 24 Sep 2021	BAHVEST	DATUK LO FUI MING [DIR/CEO]	266	190,473	15.46
24 Sep 2021 - 24 Sep 2021	BAHVEST	DATUK LO FUI MING [SSH]	266	190,473	15.46
28 Sep 2021 - 28 Sep 2021	BAUTO	EMPLOYEES PROVIDENT FUND BOARD [SSH]	-16	226,469	19.499
28 Sep 2021 - 28 Sep 2021	BAUTO	DATO' AMER HAMZAH BIN AHMAD [SSH]	41	171,185	14.74
28 Sep 2021 - 28 Sep 2021	BAUTO	DATO' SRI YEOH CHOON SAN [DIR/CEO]	41	170,229	14.656
28 Sep 2021 - 28 Sep 2021	BAUTO	DATO' SRI YEOH CHOON SAN [SSH]	41	170,229	14.656
28 Sep 2021 - 28 Sep 2021	BAUTO	DATO' LEE KOK CHUAN [DIR/CEO]	41	168,692	14.525
28 Sep 2021 - 28 Sep 2021	BAUTO	DATO' LEE KOK CHUAN [SSH]	41	168,692	14.525
28 Sep 2021 - 28 Sep 2021	BAUTO	DYNAMIC MILESTONE SDN BHD [SSH]	41	166,741	14.357
27 Sep 2021 - 27 Sep 2021	BAUTO	EMPLOYEES PROVIDENT FUND BOARD [SSH]	-223	226,485	19.501

EMPLOYEES PROVIDENT FUND BOARD [SSH]

Process Proc	Notice Period is 26 Se	ptember 2021	1 - 02 October 2021)			
25.95 22.11 25.95 20.2	Effective Change Date	Stock Name	Buyer/ Seller Name [Classification]	/ (Sold)	No. of Sha Trade	
25-96 (2012-25 be) 2015 MINOR DEPARTMENT REPORTED FRANCES (TRUE DESCRIPTION) 35.2 25.554 25-96 (2012-25 be) 2017 BCORP TASS DED DESCRIPTION CONTROLL 10 25.00 25.00 27-96 (2012-25 be) 2017 BCORP TASS DED DESCRIPTION CONTROLL 20 25.00 27-96 (2012-25 be) 2017 BCORP TASS DED DESCRIPTION CONTROLL 20 25.00 27-96 (2012-25 be) 2017 BCORP TASS DED DESCRIPTION CONTROLL 40 25.00 25-96 (2012-25 be) 2017 BCORP TASS DED DESCRIPTION CONTROLL 40 25.00 25-96 (2012-25 be) 2017 BCORPO TASS DED DESCRIPTION CONTROLL 40 40 25-96 (2012-25 be) 2017 BORNO DATO MUSTAMA BAYA DEL DESCRIPTION CONTROLL 40 40 25-96 (2012-25 be) 2017 BETALD AURILIARIO MARCA WARREST PRODUCTION DEL DESCRIPTION CONTROLL 40 40 25-96 (2012-25 be) 2017 BETALD AURILIARIO MARCA WARREST PRODUCTION DEL DESCRIPTION CONTROLL 40 40 25-96 (2012-25 be) 2017 BETALD AURILIARIO MARCA WARREST PRODUCTION DEL DESCRIPTION CONTROLL 40 40						% Held
25.00 2017-2599-2013 ROPEP						19.568
1989 BERS 120 SER 2000 CORPORT TASSE DUTY SER MINER TRANSPERS DUTY SER MINER TRAN					-	19.601 49.706
259-201-21-259-2010BORGERASSIDATOURS WERRET THAT CHET YOUR STORT230-00250-250-250-250-250-250-250-250-250-250-		-				49.415
1989 p. 1988 p. 1988 p. 1898 p.						49.705
259 SEPA 2011 - 18 SEPA 2011 IR SERIOR DESTOS SERIOR		-				49.414
359 SERVID 19 509-2013 16 0000-10 TAMES DATO SERVINCENT FAR OFEN POLINDERCED 650 1730-20 23 SER 2021 - 23 SER 2021 18 0000 DATO MUSTAMA BIN ARD HAND EDIRECT) 120 4 10 23 SER 2021 - 13 SER 2021 18 0000 DATO MUSTAMA BIN ARD HAND EDIRECT) 20 15 30 23 SER 2021 - 13 SER 2021 BEROLD DATO MUSTAMA BIN ARD HAND EDIRECT) 50 15 30 23 SER 2021 - 13 SER 2021 BEROLD ADMILLAN WANG PERSAMAN DIFERRANKAN EDIRECT 1,00 14,04 24 SER 2021 - 13 SER 2021 BEROLD AUMPLIAN WANG PERSAMAN DIFERRANKAN EDIRECT 1,00 1,00 1,00 24 SER 2021 - 13 SER 2021 BURSA AUMPLIAN WANG PERSAMAN DIFERRANKAN EDIRECT 1,00 <td>23 Sep 2021 - 24 Sep 2021</td> <td>BJCORP</td> <td>TAN SRI DATO' SERI VINCENT TAN CHEE YIOUN [DIR/CEO]</td> <td>4,420</td> <td>2,553,339</td> <td>49.661</td>	23 Sep 2021 - 24 Sep 2021	BJCORP	TAN SRI DATO' SERI VINCENT TAN CHEE YIOUN [DIR/CEO]	4,420	2,553,339	49.661
1999 DECEMBRY MORNEY PATRIES BENDY SERVICE FOR THE CONTRINSIONED 6,000 19,000 218 SERD 2017 - SER POZZELY BORNOLL CATTE MUSTER BENDY BENDY CONTRINSIONED 10 10,000 218 SER 2017 - SER POZZELY BORNOLL CATTE MUSTER BENDY BENDY CONTRINSIONED 20 10,000 218 SER 2017 - SER POZZELY BETROLL CARRELLAN WARD FERSAMAN DIFERRANCH SIGH 20 14,000 218 SER 2017 - SER POZZELY BETROLL CARRELLAN WARD FERSAMAN DIFERRANCH SIGH 20 14,000 218 SER 2017 - SER POZZELY BETROLL CARRELLAN WARD FERSAMAN DIFERRANCH SIGH 20 14,000 218 SER 2017 - SER POZZELY BURSAL CARRELLAN WARD FERSAMAN DIFERRANCH SIGH 20 14,000 218 SER 2017 - SER POZZELY BURSAL CARRELLAN WARD FERSAMAN DIFERRANCH SIGH 20 16,000 14,000 218 SER 2017 - SER POZZELY BURSAL WARD FERSAMAN DIFERRANCH SIGH 20 10 10 14,000 218 SER 2017 - SER POZZELY BURSAL WARD FERSAMAN DIFERRANCH SIGH 20 10 10 14,000 218 SER 2017 - SER POZZELY BURSAL WARD FERSAMAN DIFERRANCH SIGH <	23 Sep 2021 - 24 Sep 2021	BJCORP	TAN SRI DATO' SERI VINCENT TAN CHEE YIOUN [SSH]	4,420	2,538,390	49.37
1969 (1969) 1969 (1960) 1960 (1960) 20 ADM (INSTAMA BAR DAM AND (INSTA	29 Sep 2021 - 30 Sep 2021	BJCORP-LD	TAN SRI DATO' SERI VINCENT TAN CHEE YIOUN [DIR/CEO]	-566	179,802	38.68
925 pp. 2021 - 29 sp. 2021 0 s000001	23 Sep 2021 - 23 Sep 2021	BJCORP-WB	TAN SRI DATO' SERI VINCENT TAN CHEE YIOUN [DIR/CEO]	-6,000	357,003	50.994
25.98.0221.27.52.02201 BORDOLL DATED SIGNED STOOD	23 Sep 2021 - 24 Sep 2021	BJFOOD	DATO' MUSTAPHA BIN ABD HAMID [DIR/CEO]	-120	41	0.011
95.99.2012-305.99.2021 BSTRAD MUNICAN WANG FERSAMAN DIPERBADANAN(SISSI) 4.00 14.364 28 Sep.2012-125.99.2021 BSTAD XUMPULAN WANG FERSAMAN DIPERBADANAN(SISSI) 4.02 14.764 25 Sep.2012-125.99.2021 BSTAD XUMPULAN WANG FERSAMAN DIPERBADANAN(SISSI) 6.02 14.767 25 Sep.2012-125.99.2021 BUSA DIPLOTES REPORDER THIND BOND DISTI 5.00 6.02 25 Sep.2012-125.99.2021 BUSA DIPLOTES REPORDER THIND BOND DISTI 1.00 6.02 25 Sep.2012-125.99.2021 CIG JAMINOSTRADIN SIMITO DISTI 1.00 6.02 25 Sep.2012-125.99.2021 CIG JAMINOSTRADIN SIMITO DISTI 1.00 6.00 25 Sep.2012-125.99.2021 CIG JAMINOSTRADIN SIMITO DISTI 1.00 6.00 25 Sep.2012-125.99.2021 CIG JAMINOSTRATIC CHAMPED SIMITO 1.00 6.00 25 Sep.2012-125.99.2021 CIG JAMINOSTRATIC CHAMPED SIMITO 1.00 6.00 25 Sep.2012-125.99.2021 CIG JAMINOSTRATIC CHAMPED SIMITO 1.00 0.00 25 Sep.2012-125.99.2021 CIG JAMINOSTRATIC CHAMP	29 Sep 2021 - 29 Sep 2021	BORNOIL	DATUK JOSEPH LEE YOK MIN @ AMBROSE [DIR/CEO]	200	150,389	2.082
32 Sep 2012 28 Sep 2011 SETADO A SIRDAD A MUNICAN WANG PERSANAN DIPERBADANNOLISISH 4,70 (m.) 14,70 (m.) 27 Sep 2012 17 Sep 2021 SETADO A MUNICAN WANG PERSANAN DIPERBADANNOLISISH 3,61 (m.) 14,70 (m.) 28 Sep 2012 17 Sep 2021 BURSA A SAMPULAN WANG PERSANAN DIPERBADANNOLISISH 3,01 (m.) 1,01 (m.) 28 Sep 2012 17 Sep 2021 BURSA B MINOVERS PROVIDENT RUND BOARD ESS) 6,00 (m.) 2,02 (m.) 28 Sep 2012 12 Sep 2021 BURSA B MINOVERS PROVIDENT RUND BOARD ESS) 1,00 (m.) 8,00 (m.) 28 Sep 2012 12 Sep 2021 COL JARDINE STATES SERVINGENT RUND BOARD ESS) 1,00 (m.) 8,00 (m.) 28 Sep 2012 12 Sep 2021 COL JARDINE STATES SERVINGENT RUND BOARD ESS) 1,00 (m.) 8,00 (m.) 28 Sep 2012 12 Sep 2021 COL JARDINE STATES SERVINGENT RUND BOARD ESS) 1,00 (m.) 8,00 (m.) 28 Sep 2012 12 Sep 2021 COL JARDINE STATES SERVINGENT SUND ESS SERVINGENT SUND SERVINGENT					-	2.081
27 SEP 2021 1. 27 SEP 2021 1. BISTAD N. MINDULAN WANG PERSANAN IDPERBADANKAN ISSIST 45 CL 14 SEP 2021 1. BISTAD N. MINDULAN WANG PERSANAN IDPERBADANKAN ISSIST 45 CL 14 SEP 2021 1. BISTAD N. MINDULAN WANG PERSANAN IDPERBADANKAN ISSIST 55 CL 14 SEP 2021 1. BISTAD N. MINDULAN WANG PERSANAN IDPERBADANKAN ISSIST 55 CL 14 SEP 2021 1. BISTAD N. MINDULAN WANG PERSANAN IDPERBADANKAN ISSIST 55 CL 14 SEP 2021 1. BISTAD N. MINDULAN WANG PERSANAN IDPERBADANKAN ISSIST 55 CL 14 SEP 2021 1. BISTAD N. MINDULAN WANG PERSANAN IDPERBADANKAN ISSIST 55 CL 14 SEP 2021 1. BISTAD N. MINDULAN WANG PERSANAN IDPERBADANKAN ISSIST 55 CL 14 SEP 2021 1. BISTAD N. MINDULAN WANG PERSANAN IDPERBADANKAN ISSIST 55 CL 14 SEP 2021 1. BISTAD N. MINDULAN WANG PERSANAN IDPERBADANKAN ISSIST 55 CL 14 SEP 2021 1. BISTAD N. MINDULAN WANG PERSANAN ISSIST 55 CL 14 SEP 2021 1. BISTAD N. MINDULAN WANG PERSANAN ISSIST 55 CL 14 SEP 2021 1. BISTAD N. MINDULAN WANG PERSANAN ISSIST 55 CL 14 SEP 2021 1. BISTAD N. MINDULAN WANG PERSANAN ISSIST 55 CL 14 SEP 2021 1. BISTAD N. MINDULAN WANG PERSANAN ISSIST 55 CL 14 SEP 2021 1. BISTAD N. MINDULAN WANG PERSANAN ISSIST 55 CL 14 SEP 2021 1. BISTAD N. MINDULAN WANG PERSANAN ISSIST 55 CL 14 SEP 2021 1. BISTAD N. MINDULAN WANG PERSANAN ISSIST 55 CL 14 SEP 2021 1. BISTAD N. MINDULAN WANG PERSANAN ISSIST 55 CL 14 SEP 2021 1. BISTAD N. MINDULAN WANG PERSANAN ISSIST 55 CL 14 SEP 2021 1. BISTAD N. MINDULAN WANG PERSANAN ISSISTAD N. MIN						7.023
24 Sep 2021 - 24 Sep 2021 BISEAD KUMPULAN WANG PERSABAN IDPERBADINANI (SM) 63 (22) 27 Sep 2021 - 25 Sep 2021 BURSA EMINOVES PROVIDENT FUND BOARD (SM) 50 (4) 62 (22) 28 Sep 2021 - 25 Sep 2021 BURSA EMINOVES ROWDENT FUND BOARD (SM) 70 (4) 62 (22) 28 Sep 2021 - 25 Sep 2021 BURSA EMINOVES ROWDENT FUND BOARD (SM) 70 (4) 62 (4) 27 Sep 2021 - 27 Sep 2021 CIB JARDINE CYCLE & CARRIAGE LIMITED (SM) 1,001 8,003 27 Sep 2021 - 27 Sep 2021 CIB JARDINE CYCLE & CARRIAGE LIMITED (SM) 1,001 8,003 27 Sep 2021 - 27 Sep 2021 CIB JARDINE STRATECC LIMITED (SM) 1,001 8,003 27 Sep 2021 - 27 Sep 2021 CIB JARDINE STRATECC LIMITED (SM) 1,001 8,003 28 Sep 2021 - 28 Sep 2021 CIB JARDINE STRATECC LIMITED (SM) 1,001 8,003 28 Sep 2021 - 28 Sep 2021 CIC MARCHAN STRATECC LIMITED (SM) 1,00 9,000 28 Sep 2021 - 28 Sep 2021 CIC MARCHAN STRATECC LIMITED (SM) 1,00 9,000 28 Sep 2021 - 28 Sep 2021 CIC						7.121
27 Sep 2021 - 27 Sep 2021 BURSA EMPCOYEES PROVIDENT FUND BOARD (SSH) 50 (2) (2) (2) (2) (2) (2) (2) (2) (2) (2)					-	7.292
24 Sep 2021 - 24 Sep 2021 BURSA EMPLOYEES PROVIDENT FUND GOARD (SH) 0.10 0.172 22 Sep 2021 - 23 Sep 2021 BURSA EMPLOYEES PROVIDENT FUND GOARD (SH) 0.10 0.172 22 Sep 2021 - 23 Sep 2021 CCB JAMINE CYCLE & CARRAGE LIMITED (SH) 0.00 0.00 0.00 22 Sep 2021 - 27 Sep 2021 CCB JAMINE STIMETS (SMTC) (SH) 0.00<						7.325
23 Sep 2021 - 23 Sep 2021 BURSA EMPLOYEES PROVIDENT FUND BOARD [SS91] 51 (2) 61 (2) 22 Sep 2021 - 22 Sep 2021 CSB BURSA EMPLOYEES PROVIDENT FUND BOARD [SS91] 1,500 61,741 22 Sep 2021 - 22 Sep 2021 CSB JABOINE CYCLE A CARRACE LIMITED [SS91] 1,001 8,003 22 Sep 2021 - 22 Sep 2021 CSB JABOINE CYCLE A CARRACE LIMITED [SS91] 1,001 8,003 23 Sep 2021 - 22 Sep 2021 CSB JABOINE STRATEGI CLIMITED [SS91] 1,001 8,003 23 Sep 2021 - 22 Sep 2021 CSB JABOINE STRATEGI CLIMITED [SS91] 1,001 8,003 23 Sep 2021 - 22 Sep 2021 CSB JABOINE STRATEGI CLIMITED [SS91] 3,000 3,000 23 Sep 2021 - 23 Sep 2021 CSB JABOINE STRATEGI CLIMITED [SS91] 3,000 3,000 23 Sep 2021 - 23 Sep 2021 CSB JABOINE STRATEGI CLIMITED [SS91] 3,000 3,000 23 Sep 2021 - 23 Sep 2021 CSB CSB JABOINE STRATEGI CLIMITED [SS91] 3,000 3,000 23 Sep 2021 - 23 Sep 2021 CSB CS						7.806
22 Sep 2021 - 22 Sep 2021						7.744
27 Sep 2021 - 27 Sep 2021 CCB JARDINE CYCLE & CARRAGE LIMITED (SSH) 1,001 8,089 27 Sep 2021 - 27 Sep 2021 CCB JARDINE MATHESON HOLDINGS LIMITED (SSH) 1,001 8,089 27 Sep 2021 - 27 Sep 2021 CCB JARDINE MATHESON HOLDINGS LIMITED (SSH) 1,001 8,089 27 Sep 2021 - 27 Sep 2021 CCB JARDINE STRATEGIC MATHESON HOLDINGS LIMITED (SSH) 1,001 8,089 28 Sep 2021 - 28 Sep 2021 CEB JARDINE STRATEGIC SINAPAGE PTE LTD (SSH) 1,001 8,089 28 Sep 2021 - 28 Sep 2021 CERCU MATHESON STRATEGIC SINAPAGE PTE LTD (SSH) 3,00 30 28 Sep 2021 - 28 Sep 2021 CERCU CATIX MAKE FOO WEI (DIRCECI) 300 30 28 Sep 2021 - 28 Sep 2021 CHR CATIX SELE KIM FOON GE LEEK KIM PEUR (SSH) 3 1,00 1,00 28 Sep 2021 - 28 Sep 2021 CHR TAX SELE EKIM TONG GE LEEK MIT YEV (SSH) 7 1,79,56 28 Sep 2021 - 28 Sep 2021 CHR TAX SELE EKIM TONG GE LEEK MIT YEV (SSH) 5 1,79,56 28 Sep 2021 - 28 Sep 2021 CHR TAX SELE EKIM TONG GE LEEK MIT YEV (SSH) 1 1,79,56 </td <td></td> <td></td> <td></td> <td></td> <td></td> <td>7.682 7.596</td>						7.682 7.596
27 Sep 2021 - 27 Sep 2021 CCB						7.596 89.03
27 Sep 2021 - 27 Sep 2021 CB						89.03
27 Sep 2021 - 27 Sep 2021 CCB JSH ASIAN HOLDINGS LIMITED [SSH] 1,001 80,693 27 Sep 2021 - 27 Sep 2021 CCB ARDINE STRATEGIC LIMITED [SSH] 1,001 80,693 28 Sep 2021 - 28 Sep 2021 CERD ARDINE STRATEGIC SINAROPRE PTE LTD [SSH] 1,001 80,603 28 Sep 2021 - 28 Sep 2021 CERD MR CHONG CHIN LOOK [DIRVICEO] 300 300 28 Sep 2021 - 28 Sep 2021 CERD DATUK MAK FOO WEI [DIRVICEO] 300 300 30 Sep 2021 - 30 Sep 2021 CHB TAN SRI LEE KIM TIONG Ø LEE KIM YEW [SSH] 8 179,581 30 Sep 2021 - 30 Sep 2021 CHB TAN SRI LEE KIM TIONG Ø LEE KIM YEW [SSH] 8 179,581 27 Sep 2021 - 27 Sep 2021 CHBB TAN SRI LEE KIM TIONG Ø LEE KIM YEW [SSH] 7 179,573 23 Sep 2021 - 27 Sep 2021 CHBB TAN SRI LEE KIM TIONG Ø LEE KIM YEW [SSH] 7 179,573 24 Sep 2021 - 27 Sep 2021 CHBB TAN SRI LEE KIM TIONG Ø LEE KIM YEW [SSH] 8 179,566 23 Sep 2021 - 28 Sep 2021 CHBB TAN SRI LEE KIM TIONG Ø LEE KIM YEW [SSH] 8 179,556 23 Sep 2021						89.03
27 Sep 2021 - 27 Sep 2021 CCB						89.03
27 Sep 2021 - 27 Sep 2021 CEB						89.03
28 Sep 2021 - 28 Sep 2021 29 Sep 2021 - 28 Sep 2021 20 Sep 2021 - 28 S						89.03
28 Sep 2021 - 28 Sep 2021 CEKD DATUK MAK FOO WEI [DIRVCEO] 300 300 300 3						0.154
30 Sep 2021 - 30 Sep 2021						0.154
30 Sep 2021 - 30 Sep 2021 CHHB	28 Sep 2021 - 28 Sep 2021	CEKD	DATO' ZULKIFLI BIN ADNAN [DIR/CEO]	300	300	0.154
27 Sep 2021 - 27 Sep 2021 CHHB	30 Sep 2021 - 30 Sep 2021	СННВ	TAN SRI LEE KIM TIONG @ LEE KIM YEW [DIR/CEO]	8	179,581	65.647
27 Sep 2021 - 27 Sep 2021 CHHB TAN SRI LEE KIM TIONG @ LEE KIM YEW [SSH] 7 179.573 24 Sep 2021 - 24 Sep 2021 CHHB TAN SRI LEE KIM TIONG @ LEE KIM YEW [SSH] 8 179.566 24 Sep 2021 - 24 Sep 2021 CHHB TAN SRI LEE KIM TIONG @ LEE KIM YEW [SSH] 8 179.566 24 Sep 2021 - 24 Sep 2021 CHHB TAN SRI LEE KIM TIONG @ LEE KIM YEW [SSH] 5 179.558 23 Sep 2021 - 23 Sep 2021 CHHB TAN SRI LEE KIM TIONG @ LEE KIM YEW [SSH] 5 179.558 23 Sep 2021 - 29 Sep 2021 CHHB TAN SRI LEE KIM TIONG @ LEE KIM YEW [SSH] 5 179.558 23 Sep 2021 - 29 Sep 2021 CHHB TAN SRI LEE KIM TIONG @ LEE KIM YEW [SSH] 1 125 6.850 30 Sep 2021 - 30 Sep 2021 CIMB KUMPULAN WANG PERSARAN (DIPERBADANKAN) [SSH] 1 1.293 686.587 30 Sep 2021 - 28 Sep 2021 CIMB KUMPULAN WANG PERSARAN (DIPERBADANKAN) [SSH] 1 1.293 1.521,131 29 Sep 2021 - 29 Sep 2021 CIMB KUMPULAN WANG PERSARAN (DIPERBADANKAN) [SSH] 9 23 1.521,131 29 Sep 2021 - 27 Sep 2021 CIMB KUMPULAN WANG PERSARAN (DIPERBADANKAN) [SSH] 8 68 68 68.294 27 Sep 2021 - 28 Sep 2021 CIMB KUMPULAN WANG PERSARAN (DIPERBADANKAN) [SSH] 8 68 68.294 28 Sep 2021 - 28 Sep 2021 CIMB KUMPULAN WANG PERSARAN (DIPERBADANKAN) [SSH] 6 66 684.26 28 Sep 2021 - 24 Sep 2021 CIMB KUMPULAN WANG PERSARAN (DIPERBADANKAN) [SSH] 1 1.906 1.517,208 27 Sep 2021 - 24 Sep 2021 CIMB KUMPULAN WANG PERSARAN (DIPERBADANKAN) [SSH] 1 1.66 684.36 23 Sep 2021 - 24 Sep 2021 CIMB KUMPULAN WANG PERSARAN (DIPERBADANKAN) [SSH] 1 1.66 684.36 23 Sep 2021 - 24 Sep 2021 CIMB KUMPULAN WANG PERSARAN (DIPERBADANKAN) [SSH] 1 1.66 684.36 23 Sep 2021 - 22 Sep 2021 CIMB KUMPULAN WANG PERSARAN (DIPERBADANKAN) [SSH] 1 1.66 684.36 23 Sep 2021 - 22 Sep 2021 CIMB KUMPULAN WANG PERSARAN (DIPERBADANKAN) [SSH] 1 1.66 684.36 23 Sep 2021 - 22 Sep 2021 CIMB KUMPULAN WANG PERSARAN (DIPERBADANKAN) [SSH] 1 1.517,303 24 Sep 2021 - 22 Sep 2021 CIMB KUMPULAN WANG PERSARAN (DIPERBADANKAN) [SSH] 1 1.517,303 24 Sep 2021 - 22 Sep 2021 CIMB KUMPULAN WANG PERSARAN (DIPERBADANKAN) [SSH] 1 1.517,303 25 Sep 2021 - 22 Sep 2021 CIMB KUMPULAN WANG PERSARAN (DIPERBADANKAN) [SSH] 1 1.517,303 25 Sep 2021 - 22 Sep 20	30 Sep 2021 - 30 Sep 2021	СННВ	LEE KIM TIONG @ LEE KIM YEW [SSH]	8	179,581	65.647
24 Sep 2021 - 24 Sep 2021 CHHB TAN SRI LEE KIM TIONG @ LEE KIM YEW (ISSH) 3 Sep 2021 - 23 Sep 2021 CHHB TAN SRI LEE KIM TIONG @ LEE KIM YEW (DIR/CEO) 8 179,566 23 Sep 2021 - 23 Sep 2021 CHHB TAN SRI LEE KIM TIONG @ LEE KIM YEW (DIR/CEO) 5 179,558 23 Sep 2021 - 28 Sep 2021 CHHB TAN SRI LEE KIM TIONG @ LEE KIM YEW (DIR/CEO) 5 179,558 29 Sep 2021 - 29 Sep 2021 CHHB TAN SRI LEE KIM TIONG @ LEE KIM YEW (DIR/CEO) 5 179,558 29 Sep 2021 - 29 Sep 2021 CHBB KIMPULAN WANG PERSARAAN (DIPERBADANKAN) [SSH] 125 6,850 28 Sep 2021 - 28 Sep 2021 CIMB KIMPULAN WANG PERSARAAN (DIPERBADANKAN) [SSH] 129 Sep 2021 - 28 Sep 2021 CIMB EMPLOYEES PROVIDENT FUND BOARD [SSH] 27 Sep 2021 - 28 Sep 2021 CIMB EMPLOYEES PROVIDENT FUND BOARD [SSH] 3,000 1,520,208 28 Sep 2021 - 24 Sep 2021 CIMB EMPLOYEES PROVIDENT FUND BOARD [SSH] 3,000 1,520,208 28 Sep 2021 - 24 Sep 2021 CIMB EMPLOYEES PROVIDENT FUND BOARD [SSH] 1,906 1,906 1,906 1,906 1,906 1,906 1,906 1,906 1,906 1,906 1,906 1,906 1,906 1,906 1,906 1,907 24 Sep 2021 - 24 Sep 2021 CIMB EMPLOYEES PROVIDENT FUND BOARD [SSH] 1,906 1,906 1,906 1,906 1,907 24 Sep 2021 - 24 Sep 2021 CIMB EMPLOYEES PROVIDENT FUND BOARD [SSH] 1,906 1,906 1,907 24 Sep 2021 - 24 Sep 2021 CIMB EMPLOYEES PROVIDENT FUND BOARD [SSH] 1,906 1,907 24 Sep 2021 - 24 Sep 2021 CIMB EMPLOYEES PROVIDENT FUND BOARD [SSH] 1,906 1,907 24 Sep 2021 - 24 Sep 2021 CIMB EMPLOYEES PROVIDENT FUND BOARD [SSH] 1,148 1,516,3314 23 Sep 2021 - 23 Sep 2021 CIMB EMPLOYEES PROVIDENT FUND BOARD [SSH] 1,148 1,516,334 22 Sep 2021 - 24 Sep 2021 CIMB EMPLOYEES PROVIDENT FUND BOARD [SSH] 1,148 1,516,334 22 Sep 2021 - 25 Sep 2021 CIMB EMPLOYEES PROVIDENT FUND BOARD [SSH] 1,148 1,516,334 23 Sep 2021 - 25 Sep 2021 CIMB EMPLOYEES PROVIDENT FUND BOARD [SSH] 1,148 1,516,334 23 Sep 2021 - 25 Sep 2021 CIMB EMPLOYEES PROVIDENT FUND BOARD [SSH] 1,148 1,516,334 23 Sep 2021 - 25 Sep 2021 CIMB EMPLOYEES PROVIDENT FUND BOARD [SSH] 3,618 29 Sep 2021 - 20 Sep	27 Sep 2021 - 27 Sep 2021	СННВ	TAN SRI LEE KIM TIONG @ LEE KIM YEW [DIR/CEO]	7	179,573	65.644
24 Sep 2021 - 24 Sep 2021 CHHB TAN SRI LEE KIM TIONG @ LEE KIM YEW [DIR/CEO] 8 179,558 23 Sep 2021 - 23 Sep 2021 CHHB TAN SRI LEE KIM TIONG @ LEE KIM YEW [SSH] 5 179,558 23 Sep 2021 - 23 Sep 2021 CHHB TAN SRI LEE KIM TIONG @ LEE KIM YEW [DIR/CEO] 5 179,558 23 Sep 2021 - 29 Sep 2021 CHHB TAN SRI LEE KIM TIONG @ LEE KIM YEW [DIR/CEO] 5 179,558 30 Sep 2021 - 29 Sep 2021 CHHB TAN SRI LEE KIM TIONG @ LEE KIM YEW [DIR/CEO] 5 179,558 30 Sep 2021 - 29 Sep 2021 CHHB KIM KEH HWA [SSH] 125 6,850 30 Sep 2021 - 29 Sep 2021 CHMB KIMPULAN WANG PERSARANAN [DIPERBADANKAN] [SSH] 1,293 686,587 28 Sep 2021 - 28 Sep 2021 CHMB KIMPULAN WANG PERSARANAN [DIPERBADANKAN] [SSH] 923 1,521,131 29 Sep 2021 - 29 Sep 2021 CHMB KIMPULAN WANG PERSARANAN [DIPERBADANKAN] [SSH] 868 668,294 27 Sep 2021 - 27 Sep 2021 CHMB KIMPULAN WANG PERSARANAN [DIPERBADANKAN] [SSH] 9,000 1,520,208 28 Sep 2021 - 28 Sep 2021 CHMB KIMPULAN WANG PERSARANAN [DIPERBADANKAN] [SSH] 66 6684,426 24 Sep 2021 - 24 Sep 2021 CHMB KIMPULAN WANG PERSARANAN [DIPERBADANKAN] [SSH] 1,906 1,517,208 27 Sep 2021 - 23 Sep 2021 CHMB KIMPULAN WANG PERSARANAN [DIPERBADANKAN] [SSH] 1,906 1,517,208 28 Sep 2021 - 23 Sep 2021 CHMB KIMPULAN WANG PERSARANAN [DIPERBADANKAN] [SSH] 1,906 1,517,303 29 Sep 2021 - 24 Sep 2021 CHMB KIMPULAN WANG PERSARANAN [DIPERBADANKAN] [SSH] 42 684,194 22 Sep 2021 - 24 Sep 2021 CHMB KIMPULAN WANG PERSARANAN [DIPERBADANKAN] [SSH] 42 684,194 22 Sep 2021 - 24 Sep 2021 CHMB KIMPULAN WANG PERSARANAN [DIPERBADANKAN] [SSH] 42 684,194 22 Sep 2021 - 24 Sep 2021 CHMB KIMPULAN WANG PERSARANAN [DIPERBADANKAN] [SSH] 1,148 1,516,314 23 Sep 2021 - 24 Sep 2021 CHMB KIMPULAN WANG PERSARANAN [DIPERBADANKAN] [SSH] 1,148 1,516,314 23 Sep 2021 - 24 Sep 2021 CHMB KIMPULAN WANG PERSARANAN [DIPERBADANKAN] [SSH] 1,148 1,516,314 23 Sep 2021 - 25 Sep 2021 CHMB KIMPULAN WANG PERSARANAN [DIPERBADANKAN] [SSH] 1,148 1,516,314 23 Sep 2021 - 25 Sep 2021 CHMB KIMPULAN WANG PERSARANAN [DIPERBADANKAN] [SSH] 1,148 1,516,314 23 Sep 2021 - 25 Sep 2021 CHMB KIMPULAN WANG PERSARANAN [DIPERBADANKAN] [SSH]	27 Sep 2021 - 27 Sep 2021	СННВ	TAN SRI LEE KIM TIONG @ LEE KIM YEW [SSH]	7	179,573	39.095
23 Sep 2021 - 23 Sep 2021 CHHB TAN SRI LEE KIM TIONG ⊕ LEE KIM YEW [SISH] 5 179,558 23 Sep 2021 - 29 Sep 2021 CHHB TAN SRI LEE KIM TIONG ⊕ LEE KIM YEW [DIR/CEO] 5 179,558 23 Sep 2021 - 29 Sep 2021 CHHB TAN SRI LEE KIM TIONG ⊕ LEE KIM YEW [DIR/CEO] 5 179,558 23 Sep 2021 - 20 Sep 2021 CHMB KUMPULAN WANG PERSARAAN (DIPERBADANKAN) [SSH] 1,293 686,587 28 Sep 2021 - 28 Sep 2021 CIMB KUMPULAN WANG PERSARAAN (DIPERBADANKAN) [SSH] 9,23 1,521,131 29 Sep 2021 - 29 Sep 2021 CIMB KUMPULAN WANG PERSARAAN (DIPERBADANKAN) [SSH] 868 685,294 27 Sep 2021 - 27 Sep 2021 CIMB KUMPULAN WANG PERSARAAN (DIPERBADANKAN) [SSH] 868 685,294 28 Sep 2021 - 28 Sep 2021 CIMB KUMPULAN WANG PERSARAAN (DIPERBADANKAN) [SSH] 868 6685,294 28 Sep 2021 - 28 Sep 2021 CIMB KUMPULAN WANG PERSARAAN (DIPERBADANKAN) [SSH] 866 6684,266 24 Sep 2021 - 28 Sep 2021 CIMB KUMPULAN WANG PERSARAAN (DIPERBADANKAN) [SSH] 866 6684,266 24 Sep 2021 - 28 Sep 2021 CIMB KUMPULAN WANG PERSARAAN (DIPERBADANKAN) [SSH] 1,506 666 684,360 23 Sep 2021 - 23 Sep 2021 CIMB KUMPULAN WANG PERSARAAN (DIPERBADANKAN) [SSH] 1,666 684,360 23 Sep 2021 - 24 Sep 2021 CIMB KUMPULAN WANG PERSARAAN (DIPERBADANKAN) [SSH] 1,506 6684,360 24 Sep 2021 - 24 Sep 2021 CIMB KUMPULAN WANG PERSARAAN (DIPERBADANKAN) [SSH] 1,506 6684,360 24 Sep 2021 - 24 Sep 2021 CIMB EMPLOYEES PROVIDENT FUND BOARD [SSH] 1,517,303 21 Sep 2021 - 24 Sep 2021 CIMB EMPLOYEES PROVIDENT FUND BOARD [SSH] 9,99 1,517,303 21 Sep 2021 - 25 Sep 2021 CIMB EMPLOYEES PROVIDENT FUND BOARD [SSH] 9,1148 1,516,314 23 Sep 2021 - 25 Sep 2021 CIMB EMPLOYEES PROVIDENT FUND BOARD [SSH] 1,148 1,516,314 23 Sep 2021 - 25 Sep 2021 CIMB EMPLOYEES PROVIDENT FUND BOARD [SSH] 1,148 1,516,314 23 Sep 2021 - 25 Sep 2021 CIMT EMPLOYEES PROVIDENT FUND BOARD [SSH] 1,148 1,516,314 23 Sep 2021 - 25 Sep 2021 CIMT EMPLOYEES PROVIDENT FUND BOARD [SSH] 1,148 1,516,314 23 Sep 2021 - 25 Sep 2021 CIMT EMPLOYEES PROVIDENT FUND BOARD [SSH] 1,148 1,516,314 23 Sep 2021 - 25 Sep 2021 CIMT MR LIM CHO PIN ANDREW GEOFFREY [DIR/CEO] 1,1932 CMPLOYEES PROVIDENT FUND BOARD [SSH] 1,16	24 Sep 2021 - 24 Sep 2021	СННВ	TAN SRI LEE KIM TIONG @ LEE KIM YEW [SSH]	8	179,566	65.641
23 Sep 2021 - 23 Sep 2021 CHHB TAN SRI LEE KIM TIONG @ LEE KIM YEW [DIR/CEO] 5 179,588 29 Sep 2021 - 29 Sep 2021 CHOOBEE MADAM LIM MEE HWA [SSH] 125 6,850 30 Sep 2021 - 30 Sep 2021 CIMB KUMPULAN WANG PERSARAAN (DIPERBADANKAN) [SSH] 1,293 686,587 28 Sep 2021 - 28 Sep 2021 CIMB KUMPULAN WANG PERSARAAN (DIPERBADANKAN) [SSH] 88 685,294 27 Sep 2021 - 28 Sep 2021 CIMB KUMPULAN WANG PERSARAAN (DIPERBADANKAN) [SSH] 66 684,262 27 Sep 2021 - 27 Sep 2021 CIMB KUMPULAN WANG PERSARAAN (DIPERBADANKAN) [SSH] 66 684,426 24 Sep 2021 - 28 Sep 2021 CIMB KUMPULAN WANG PERSARAAN (DIPERBADANKAN) [SSH] 166 684,426 24 Sep 2021 - 27 Sep 2021 CIMB KUMPULAN WANG PERSARAAN (DIPERBADANKAN) [SSH] 166 684,360 25 Sep 2021 - 28 Sep 2021 CIMB KUMPULAN WANG PERSARAAN (DIPERBADANKAN) [SSH] 166 684,360 24 Sep 2021 - 28 Sep 2021 CIMB KUMPULAN WANG PERSARAAN (DIPERBADANKAN) [SSH] 42 684,194 25 Sep 2021 - 28 Sep 2021 CIMB KUMPULAN WANG PERSARAAN (DIPERBADANKAN) [SSH]	24 Sep 2021 - 24 Sep 2021	СННВ	TAN SRI LEE KIM TIONG @ LEE KIM YEW [DIR/CEO]	8	179,566	65.641
29 Sep 2021 - 29 Sep 2021 CHOOBEE MADAM LIM MEE HWA (SSH) 125 6,850 30 Sep 2021 - 30 Sep 2021 CIMB KUMPULAN WANG PERSARAAN (OIPERBADANKAN) (SSH) 1,293 6,85,71 28 Sep 2021 - 28 Sep 2021 CIMB EMPLOYEES PROVIDENT FUND BOARD (SSH) 923 1,521,131 29 Sep 2021 - 29 Sep 2021 CIMB KUMPULAN WANG PERSARAAN (OIPERBADANKAN) (SSH) 86 685,244 27 Sep 2021 - 27 Sep 2021 CIMB KUMPULAN WANG PERSARAAN (OIPERBADANKAN) (SSH) 66 684,245 24 Sep 2021 - 28 Sep 2021 CIMB KUMPULAN WANG PERSARAAN (OIPERBADANKAN) (SSH) 19,06 1,517,208 24 Sep 2021 - 24 Sep 2021 CIMB KUMPULAN WANG PERSARAAN (OIPERBADANKAN) (SSH) 166 684,360 24 Sep 2021 - 23 Sep 2021 CIMB KUMPULAN WANG PERSARAAN (OIPERBADANKAN) (SSH) 42 684,194 24 Sep 2021 - 24 Sep 2021 CIMB KUMPULAN WANG PERSARAAN (OIPERBADANKAN) (SSH) 42 684,194 24 Sep 2021 - 22 Sep 2021 CIMB KUMPULAN WANG PERSARAAN (OIPERBADANKAN) (SSH) 42 684,194 24 Sep 2021 - 22 Sep 2021 CIMB KUMPULAN WANG PERSARAAN (OIPERBADANKAN) (SSH)	23 Sep 2021 - 23 Sep 2021	СННВ	TAN SRI LEE KIM TIONG @ LEE KIM YEW [SSH]	5	179,558	65.638
30 Sep 2021 - 30 Sep 2021 CIMB KUMPULAN WANG PERSARAAN (DIPERBADANKAN) [SSH] 1,293 66,587 28 Sep 2021 - 28 Sep 2021 CIMB EMPLOYEES PROVIDENT FUND BOARD [SSH] 923 1,521,131 29 Sep 2021 - 29 Sep 2021 CIMB KUMPULAN WANG PERSARAAN (DIPERBADANKAN) [SSH] 868 685,294 27 Sep 2021 - 28 Sep 2021 CIMB KUMPULAN WANG PERSARAAN (DIPERBADANKAN) [SSH] 3,000 1,520,208 28 Sep 2021 - 28 Sep 2021 CIMB EMPLOYEES PROVIDENT FUND BOARD [SSH] 1,906 1,512,208 24 Sep 2021 - 24 Sep 2021 CIMB EMPLOYEES PROVIDENT FUND BOARD [SSH] 1,906 1,517,208 27 Sep 2021 - 27 Sep 2021 CIMB EMPLOYEES PROVIDENT FUND BOARD [SSH] 1,906 1,517,208 23 Sep 2021 - 24 Sep 2021 CIMB EMPLOYEES PROVIDENT FUND BOARD [SSH] 2,000 1,515,303 24 Sep 2021 - 24 Sep 2021 CIMB EMPLOYEES PROVIDENT FUND BOARD [SSH] 42 684,194 22 Sep 2021 - 23 Sep 2021 CIMB EMPLOYEES PROVIDENT FUND BOARD [SSH] 1,148 1,516,314 23 Sep 2021 - 23 Sep 2021 CIMT EMPLOYEES PROVIDENT FUND BOARD [SSH] 1,148	23 Sep 2021 - 23 Sep 2021	СННВ	TAN SRI LEE KIM TIONG @ LEE KIM YEW [DIR/CEO]	5	179,558	65.638
28 Sep 2021 - 28 Sep 2021 CIMB EMPLOYEES PROVIDENT FUND BOARD [SSH] 923 1,521,131 29 Sep 2021 - 29 Sep 2021 CIMB KUMPULAN WANG PERSARAN (DIPERBADANKAN) [SSH] 868 685,294 27 Sep 2021 - 27 Sep 2021 CIMB EMPLOYEES PROVIDENT FUND BOARD [SSH] 3,000 1,520,208 28 Sep 2021 - 28 Sep 2021 CIMB KUMPULAN WANG PERSARAN (DIPERBADANKAN) [SSH] 66 684,426 24 Sep 2021 - 24 Sep 2021 CIMB KUMPULAN WANG PERSARAN (DIPERBADANKAN) [SSH] 166 684,360 23 Sep 2021 - 27 Sep 2021 CIMB KUMPULAN WANG PERSARAN (DIPERBADANKAN) [SSH] 42 684,194 23 Sep 2021 - 23 Sep 2021 CIMB EMPLOYEES PROVIDENT FUND BOARD [SSH] 42 684,194 24 Sep 2021 - 24 Sep 2021 CIMB EMPLOYEES PROVIDENT FUND BOARD [SSH] 42 684,194 25 Sep 2021 - 25 Sep 2021 CIMB EMPLOYEES PROVIDENT FUND BOARD [SSH] 1,148 1,517,303 21 Sep 2021 - 25 Sep 2021 CIMB EMPLOYEES PROVIDENT FUND BOARD [SSH] 3,618 290,447 22 Sep 2021 - 25 Sep 2021 CIMB EMPLOYEES PROVIDENT FUND BOARD [SSH] 1,148 1		CHOOBEE	MADAM LIM MEE HWA [SSH]	125	6,850	5.239
29 Sep 2021 - 29 Sep 2021 CIMB KUMPULAN WANG PERSARAAN (DIPERBADANKAN) [SSH] 868 685,294 27 Sep 2021 - 27 Sep 2021 CIMB EMPLOYEES PROVIDENT FUND BOARD [SSH] 3,000 1,520,208 28 Sep 2021 - 28 Sep 2021 CIMB KUMPULAN WANG PERSARAAN (DIPERBADANKAN) [SSH] 66 684,426 24 Sep 2021 - 24 Sep 2021 CIMB EMPLOYEES PROVIDENT FUND BOARD [SSH] 1,906 1,517,038 27 Sep 2021 - 27 Sep 2021 CIMB EMPLOYEES PROVIDENT FUND BOARD [SSH] -2,000 1,515,030 24 Sep 2021 - 28 Sep 2021 CIMB EMPLOYEES PROVIDENT FUND BOARD [SSH] -2,000 1,515,030 24 Sep 2021 - 28 Sep 2021 CIMB KUMPULAN WANG PERSARAAN (DIPERBADANKAN) [SSH] 42 684,194 22 Sep 2021 - 28 Sep 2021 CIMB EMPLOYEES PROVIDENT FUND BOARD [SSH] 42 684,194 22 Sep 2021 - 28 Sep 2021 CIMB EMPLOYEES PROVIDENT FUND BOARD [SSH] 1,148 1,516,314 23 Sep 2021 - 28 Sep 2021 CIMB EMPLOYEES PROVIDENT FUND BOARD [SSH] 3,618 290,447 22 Sep 2021 - 28 Sep 2021 CILMT EMPLOYEES PROVIDENT FUND BOARD [SSH] 1,148				,	-	6.86
27 Sep 2021 - 27 Sep 2021 CIMB EMPLOYEES PROVIDENT FUND BOARD [SSH] 3,000 1,520,208 28 Sep 2021 - 28 Sep 2021 CIMB KUMPULAN WANG PERSARAAN (DIPERBADANKAN) [SSH] 66 684,426 24 Sep 2021 - 24 Sep 2021 CIMB EMPLOYEES PROVIDENT FUND BOARD [SSH] 1,906 1,517,208 27 Sep 2021 - 27 Sep 2021 CIMB KUMPULAN WANG PERSARAAN (DIPERBADANKAN) [SSH] 166 684,360 23 Sep 2021 - 23 Sep 2021 CIMB EMPLOYEES PROVIDENT FUND BOARD [SSH] -2,000 1,515,303 24 Sep 2021 - 23 Sep 2021 CIMB KUMPULAN WANG PERSARAAN (DIPERBADANKAN) [SSH] 42 684,494 22 Sep 2021 - 22 Sep 2021 CIMB EMPLOYEES PROVIDENT FUND BOARD [SSH] 989 1,517,303 21 Sep 2021 - 21 Sep 2021 CIMB EMPLOYEES PROVIDENT FUND BOARD [SSH] 1,148 1,516,314 23 Sep 2021 - 23 Sep 2021 CIMT EMPLOYEES PROVIDENT FUND BOARD [SSH] 3,618 290,447 22 Sep 2021 - 25 Sep 2021 CLMT EMPLOYEES PROVIDENT FUND BOARD [SSH] 11,282 754,036 22 Sep 2021 - 25 Sep 2021 CLMT EMPLOYEES PROVIDENT FUND BOARD [SSH] 11,282						15.19
28 Sep 2021 - 28 Sep 2021 CIMB KUMPULAN WANG PERSARAAN (DIPERBADANKAN) [SSH] 66 684.426 24 Sep 2021 - 24 Sep 2021 CIMB EMPLOYEES PROVIDENT FUND BOARD [SSH] 1,906 1,517,208 27 Sep 2021 - 27 Sep 2021 CIMB KUMPULAN WANG PERSARAAN (DIPERBADANKAN) [SSH] 166 684,360 23 Sep 2021 - 28 Sep 2021 CIMB EMPLOYEES PROVIDENT FUND BOARD [SSH] -2,000 1,515,303 24 Sep 2021 - 28 Sep 2021 CIMB KUMPULAN WANG PERSARAAN (DIPERBADANKAN) [SSH] 42 684,194 22 Sep 2021 - 28 Sep 2021 CIMB EMPLOYEES PROVIDENT FUND BOARD [SSH] 42 684,194 22 Sep 2021 - 28 Sep 2021 CIMB EMPLOYEES PROVIDENT FUND BOARD [SSH] 1,148 1,516,314 23 Sep 2021 - 28 Sep 2021 CIMB EMPLOYEES PROVIDENT FUND BOARD [SSH] 3,618 290,447 23 Sep 2021 - 28 Sep 2021 CLMT EMPLOYEES PROVIDENT FUND BOARD [SSH] 3,618 290,447 22 Sep 2021 - 22 Sep 2021 CLMT EMILOYEES PROVIDENT FUND BOARD [SSH] 3,618 290,447 22 Sep 2021 - 22 Sep 2021 CLMT EMILOYEES PROVIDENT FUND BOARD [SSH] 3,618 <t< td=""><td></td><td></td><td></td><td></td><td></td><td>6.84</td></t<>						6.84
24 Sep 2021 - 24 Sep 2021 CIMB EMPLOYEES PROVIDENT FUND BOARD [SSH] 1,906 1,517,208 27 Sep 2021 - 27 Sep 2021 CIMB KUMPULAN WANG PERSARAN (DIPERBADANKAN) [SSH] 166 684,360 23 Sep 2021 - 23 Sep 2021 CIMB EMPLOYEES PROVIDENT FUND BOARD [SSH] -2,000 1,515,303 24 Sep 2021 - 24 Sep 2021 CIMB KUMPULAN WANG PERSARAN (DIPERBADANKAN) [SSH] 42 684,194 22 Sep 2021 - 22 Sep 2021 CIMB EMPLOYEES PROVIDENT FUND BOARD [SSH] 989 1,517,303 21 Sep 2021 - 21 Sep 2021 CIMB EMPLOYEES PROVIDENT FUND BOARD [SSH] 1,148 1,516,314 23 Sep 2021 - 22 Sep 2021 CILMT EMPLOYEES PROVIDENT FUND BOARD [SSH] 3,618 290,447 22 Sep 2021 - 22 Sep 2021 CLMT EMPLOYEES PROVIDENT FUND BOARD [SSH] 1,128 754,036 22 Sep 2021 - 22 Sep 2021 CLMT EMPLOYEES PROVIDENT FUND BOARD [SSH] 3,618 290,447 22 Sep 2021 - 22 Sep 2021 CLMT CLMT CMM INVESTMENT LIMITED [SSH] 0,62 0.65 63 22 Sep 2021 - 22 Sep 2021 CLMT MR LIM CHO PIN ANDREW GEOFREY [DIR/CEO]						15.18
27 Sep 2021 - 27 Sep 2021 CIMB KUMPULAN WANG PERSARAAN (DIPERBADANKAN) [SSH] 166 684,360 23 Sep 2021 - 23 Sep 2021 CIMB EMPLOYEES PROVIDENT FUND BOARD [SSH] -2,000 1,515,303 24 Sep 2021 - 24 Sep 2021 CIMB KUMPULAN WANG PERSARAAN (DIPERBADANKAN) [SSH] 42 684,194 22 Sep 2021 - 22 Sep 2021 CIMB EMPLOYEES PROVIDENT FUND BOARD [SSH] 989 1,517,303 21 Sep 2021 - 21 Sep 2021 CIMB EMPLOYEES PROVIDENT FUND BOARD [SSH] 1,148 1,516,314 23 Sep 2021 - 23 Sep 2021 CLMT EMPLOYEES PROVIDENT FUND BOARD [SSH] 3,618 290,447 22 Sep 2021 - 22 Sep 2021 CLMT EMPLOYEES PROVIDENT FUND BOARD [SSH] 11,282 754,036 22 Sep 2021 - 22 Sep 2021 CLMT EMPLOYEES PROVIDENT FUND BOARD [SSH] 3,618 290,447 22 Sep 2021 - 22 Sep 2021 CLMT EMPLOYEES PROVIDENT FUND BOARD [SSH] 3,618 290,447 22 Sep 2021 - 22 Sep 2021 CLMT EMPLOYEES PROVIDENT FUND BOARD [SSH] 3,618 290,447 22 Sep 2021 - 22 Sep 2021 CLMT EMPLOYEES PROVIDENT FUND BOARD [SSH] 3,618 29					-	6.83
23 Sep 2021 - 23 Sep 2021 CIMB EMPLOYEES PROVIDENT FUND BOARD [SSH] -2,000 1,515,303 24 Sep 2021 - 24 Sep 2021 CIMB KUMPULAN WANG PERSARAAN (DIPERBADANKAN) [SSH] 42 684,194 22 Sep 2021 - 22 Sep 2021 CIMB EMPLOYEES PROVIDENT FUND BOARD [SSH] 989 1,517,303 21 Sep 2021 - 21 Sep 2021 CIMB EMPLOYEES PROVIDENT FUND BOARD [SSH] 1,148 1,516,314 23 Sep 2021 - 22 Sep 2021 CLMT EMPLOYEES PROVIDENT FUND BOARD [SSH] 3,618 290,447 22 Sep 2021 - 22 Sep 2021 CLMT CMMT INVESTMENT LIMITED [SSH] 11,282 754,036 22 Sep 2021 - 22 Sep 2021 CLMT ENCIK MOHD YUSOF BIN HUSSIAN [DIR/CEO] 0.855 63 22 Sep 2021 - 22 Sep 2021 CLMT MR LIM CHO PIN ANDREW GEOFFREY [DIR/CEO] 0.67 50 22 Sep 2021 - 22 Sep 2021 CLMT MISS LOW PECK CHEN [DIR/CEO] 0.171 13 27 Sep 2021 - 27 Sep 2021 CUMC DATO' SHEAH KOK FAH [DIR/CEO] 10 801 29 Sep 2021 - 30 Sep 2021 CWG MR OOI CHIN SOON [DIR/CEO] 322 28,850 29 Sep 2021 - 30 Sep 2021 DAGO MR CHEAM DAU PENG [DIR/CEO] 322 <				-		15.15 6.83
24 Sep 2021 - 24 Sep 2021 CIMB KUMPULAN WANG PERSARAAN (DIPERBADANKAN) [SSH] 42 684,194 22 Sep 2021 - 22 Sep 2021 CIMB EMPLOYEES PROVIDENT FUND BOARD [SSH] 989 1,517,303 21 Sep 2021 - 21 Sep 2021 CIMB EMPLOYEES PROVIDENT FUND BOARD [SSH] 1,148 1,516,314 23 Sep 2021 - 23 Sep 2021 CLMT EMPLOYEES PROVIDENT FUND BOARD [SSH] 3,618 290,447 22 Sep 2021 - 22 Sep 2021 CLMT CMMT INVESTMENT LIMITED [SSH] 11,282 754,036 22 Sep 2021 - 22 Sep 2021 CLMT ENCIK MOHD YUSOF BIN HUSSIAN [DIR/CEO] 0.855 63 22 Sep 2021 - 22 Sep 2021 CLMT MR LIM CHO PIN ANDREW GEOFFREY [DIR/CEO] 0.67 50 22 Sep 2021 - 22 Sep 2021 CLMT MISS LOW PECK CHEN [DIR/CEO] 0.171 13 27 Sep 2021 - 27 Sep 2021 CUMF CLIAK AH YING [DIR/CEO] 0.179 11 27 Sep 2021 - 27 Sep 2021 CWG MR OOI CHIN SOON [DIR/CEO] 322 28,850 29 Sep 2021 - 30 Sep 2021 CWG MR CHEAM DAU PENG [DIR/CEO] 322 28,850 24 Sep 2021 - 27 Sep 2021						15.13
22 Sep 2021 - 22 Sep 2021 CIMB EMPLOYEES PROVIDENT FUND BOARD [SSH] 989 1,517,303 21 Sep 2021 - 21 Sep 2021 CIMB EMPLOYEES PROVIDENT FUND BOARD [SSH] 1,148 1,516,314 23 Sep 2021 - 23 Sep 2021 CLMT EMPLOYEES PROVIDENT FUND BOARD [SSH] 3,618 290,447 22 Sep 2021 - 22 Sep 2021 CLMT CMMT INVESTMENT LIMITED [SSH] 11,282 754,036 22 Sep 2021 - 22 Sep 2021 CLMT ENCIK MOHD YUSOF BIN HUSSIAN [DIR/CEO] 0,855 63 22 Sep 2021 - 22 Sep 2021 CLMT MR LIM CHO PIN ANDREW GEOFFREY [DIR/CEO] 0,67 50 22 Sep 2021 - 22 Sep 2021 CLMT MISS LOW PECK CHEN [DIR/CEO] 0,171 13 27 Sep 2021 - 27 Sep 2021 COMPLET CHIA KAH YING [DIR/CEO] 1,932 01 Oct 2021 - 01 Oct 2021 CUSCAPI DATO' SHEAH KOK FAH [DIR/CEO] 101 801 29 Sep 2021 - 30 Sep 2021 CWG MR OOI CHIN SOON [DIR/CEO] 322 28,850 24 Sep 2021 - 27 Sep 2021 D&O MR CHEAM DAU PENG [DIR/CEO] 302 28,889 27 Sep 2021 - 30 Sep 2021 DAIBOCI SAMARANG UCITS - SAMARANG ASIAN PROSPERITY [SSH] 360 17,040						6.83
21 Sep 2021 - 21 Sep 2021 CIMB EMPLOYEES PROVIDENT FUND BOARD [SSH] 1,148 1,516,314 23 Sep 2021 - 23 Sep 2021 CLMT EMPLOYEES PROVIDENT FUND BOARD [SSH] 3,618 290,447 22 Sep 2021 - 22 Sep 2021 CLMT CMMT INVESTMENT LIMITED [SSH] 11,282 754,036 22 Sep 2021 - 22 Sep 2021 CLMT ENCIK MOHD YUSOF BIN HUSSIAN [DIR/CEO] 0.855 63 22 Sep 2021 - 22 Sep 2021 CLMT MR LIM CHO PIN ANDREW GEOFFREY [DIR/CEO] 0.67 50 22 Sep 2021 - 22 Sep 2021 CLMT MISS LOW PECK CHEN [DIR/CEO] 0.171 13 27 Sep 2021 - 27 Sep 2021 CUMT MISS LOW PECK CHEN [DIR/CEO] -1,932 -1 01 Oct 2021 - 01 Oct 2021 CUSCAPI DATO' SHEAR KOK FAH [DIR/CEO] 101 801 29 Sep 2021 - 30 Sep 2021 CWG MR OOI CHIN SOON [DIR/CEO] 322 28,850 24 Sep 2021 - 27 Sep 2021 D&O MR CHEAM DAU PENG [DIR/CEO] -300 8,689 27 Sep 2021 - 29 Sep 2021 DAIBOCI SAMARANG UCITS - SAMARANG ASIAN PROSPERITY [SSH] 360 17,040 27 Sep 2021 - 29 Sep 2021 DAIBOCI SCIENTEX BERHAD [SSH] 1,086 217,546						15.15
23 Sep 2021 - 23 Sep 2021 CLMT EMPLOYEES PROVIDENT FUND BOARD [SSH] 3,618 290,447 22 Sep 2021 - 22 Sep 2021 CLMT CMMT INVESTMENT LIMITED [SSH] 11,282 754,036 22 Sep 2021 - 22 Sep 2021 CLMT ENCIK MOHD YUSOF BIN HUSSIAN [DIR/CEO] 0.855 63 22 Sep 2021 - 22 Sep 2021 CLMT MR LIM CHO PIN ANDREW GEOFFREY [DIR/CEO] 0.67 50 22 Sep 2021 - 22 Sep 2021 CLMT MISS LOW PECK CHEN [DIR/CEO] 0.171 13 27 Sep 2021 - 27 Sep 2021 CUMT MISS LOW PECK CHEN [DIR/CEO] -1,932 -1,932 01 Ord 2021 - 01 Oct 2021 CUSCAPI DATO' SHEAH KOK FAH [DIR/CEO] 101 801 29 Sep 2021 - 30 Sep 2021 CWG MR OOI CHIN SOON [DIR/CEO] 322 28,850 24 Sep 2021 - 27 Sep 2021 D&O MR CHEAM DAU PENG [DIR/CEO] -300 8,689 30 Sep 2021 - 29 Sep 2021 DAIBOCI SAMARANG UCITS - SAMARANG ASIAN PROSPERITY [SSH] 360 17,040 27 Sep 2021 - 29 Sep 2021 DAIBOCI SCIENTEX BERHAD [SSH] 1,086 217,546 27 Sep 2021 - 29 Sep 2021 DAI						15.14
22 Sep 2021 - 22 Sep 2021 CLMT CMMT INVESTMENT LIMITED [SSH] 11,282 754,036 22 Sep 2021 - 22 Sep 2021 CLMT ENCIK MOHD YUSOF BIN HUSSIAN [DIR/CEO] 0.855 63 22 Sep 2021 - 22 Sep 2021 CLMT MR LIM CHO PIN ANDREW GEOFFREY [DIR/CEO] 0.67 50 22 Sep 2021 - 22 Sep 2021 CLMT MISS LOW PECK CHEN [DIR/CEO] 0.171 13 27 Sep 2021 - 27 Sep 2021 COMPLET CHIA KAH YING [DIR/CEO] 1-1,932				-		13.648
22 Sep 2021 - 22 Sep 2021 CLMT ENCIK MOHD YUSOF BIN HUSSIAN (DIR/CEO) 0.855 63 22 Sep 2021 - 22 Sep 2021 CLMT MR LIM CHO PIN ANDREW GEOFFREY [DIR/CEO] 0.67 50 22 Sep 2021 - 22 Sep 2021 CLMT MISS LOW PECK CHEN [DIR/CEO] 0.171 13 27 Sep 2021 - 27 Sep 2021 COMPLET CHIA KAH YING [DIR/CEO] -1,932 -1,932 01 Oct 2021 - 01 Oct 2021 CUSCAPI DATO' SHEAH KOK FAH [DIR/CEO] 101 801 29 Sep 2021 - 30 Sep 2021 CWG MR OOI CHIN SOON [DIR/CEO] 322 28,850 29 Sep 2021 - 30 Sep 2021 CWG MR OOI CHIN SOON [SSH] 322 28,850 24 Sep 2021 - 27 Sep 2021 D&O MR CHEAM DAU PENG [DIR/CEO] -300 8,689 30 Sep 2021 - 30 Sep 2021 DAIBOCI SAMARANG UCITS - SAMARANG ASIAN PROSPERITY [SSH] 360 17,040 27 Sep 2021 - 29 Sep 2021 DAIBOCI SCIENTEX HOLDINGS SDN BERHAD [SSH] 1,086 217,546 27 Sep 2021 - 29 Sep 2021 DAIBOCI SCIENTEX BERHAD [SSH] 1,086 217,546 27 Sep 2021 - 29 Sep 2021 DAIBOCI					-	35.432
22 Sep 2021 - 22 Sep 2021 CLMT MISS LOW PECK CHEN (DIR/CEO) 0.171 13 27 Sep 2021 - 27 Sep 2021 COMPLET CHIA KAH YING [DIR/CEO] -1,932 -1,932 01 Oct 2021 - 01 Oct 2021 CUSCAPI DATO' SHEAH KOK FAH [DIR/CEO] 101 801 29 Sep 2021 - 30 Sep 2021 CWG MR OOI CHIN SOON [DIR/CEO] 322 28,850 29 Sep 2021 - 30 Sep 2021 CWG MR OOI CHIN SOON [SSH] 322 28,850 24 Sep 2021 - 27 Sep 2021 D&O MR CHEAM DAU PENG [DIR/CEO] -300 8,689 30 Sep 2021 - 30 Sep 2021 DAIBOCI SAMARANG UCITS - SAMARANG ASIAN PROSPERITY [SSH] 360 17,040 27 Sep 2021 - 29 Sep 2021 DAIBOCI SCIENTEX HOLDINGS SDN BERHAD [SSH] 1,086 217,546 27 Sep 2021 - 29 Sep 2021 DAIBOCI SCIENTEX BERHAD [SSH] 1,086 217,546 27 Sep 2021 - 29 Sep 2021 DAIBOCI MR LIM PENG CHEONG [SSH] 1,086 217,546 23 Sep 2021 - 24 Sep 2021 DAIBOCI SCIENTEX BERHAD [SSH] 1,086 217,546 23 Sep 2021 - 24 Sep 2021 DAIBOCI MR LIM PENG CHEONG [SSH] 318 216,461 23 Sep 2021						0.003
27 Sep 2021 - 27 Sep 2021 COMPLET CHIA KAH YING [DIR/CEO] -1,932 01 Oct 2021 - 01 Oct 2021 CUSCAPI DATO' SHEAH KOK FAH [DIR/CEO] 101 801 29 Sep 2021 - 30 Sep 2021 CWG MR OOI CHIN SOON [DIR/CEO] 322 28,850 29 Sep 2021 - 30 Sep 2021 CWG MR OOI CHIN SOON [SSH] 322 28,850 24 Sep 2021 - 27 Sep 2021 D&O MR CHEAM DAU PENG [DIR/CEO] -300 8,689 30 Sep 2021 - 30 Sep 2021 DAIBOCI SAMARANG UCITS - SAMARANG ASIAN PROSPERITY [SSH] 360 17,040 27 Sep 2021 - 29 Sep 2021 DAIBOCI SCIENTEX HOLDINGS SDN BERHAD [SSH] 1,086 217,546 27 Sep 2021 - 29 Sep 2021 DAIBOCI SCIENTEX BERHAD [SSH] 1,086 217,546 27 Sep 2021 - 29 Sep 2021 DAIBOCI MR LIM PENG CHEONG [SSH] 1,086 217,546 27 Sep 2021 - 29 Sep 2021 DAIBOCI MR LIM PENG JIN [SSH] 1,086 217,546 23 Sep 2021 - 24 Sep 2021 DAIBOCI SCIENTEX BERHAD [SSH] 318 216,461 23 Sep 2021 - 24 Sep 2021 DAIBOCI MR LIM PENG CHEONG [SSH]	22 Sep 2021 - 22 Sep 2021	CLMT	MR LIM CHO PIN ANDREW GEOFFREY [DIR/CEO]	0.67	50	0.002
01 Oct 2021 - 01 Oct 2021 CUSCAPI DATO' SHEAH KOK FAH [DIR/CEO] 101 801 29 Sep 2021 - 30 Sep 2021 CWG MR OOI CHIN SOON [DIR/CEO] 322 28,850 29 Sep 2021 - 30 Sep 2021 CWG MR OOI CHIN SOON [SSH] 322 28,850 24 Sep 2021 - 27 Sep 2021 D&O MR CHEAM DAU PENG [DIR/CEO] -300 8,689 30 Sep 2021 - 30 Sep 2021 DAIBOCI SAMARANG UCITS - SAMARANG ASIAN PROSPERITY [SSH] 360 17,040 27 Sep 2021 - 29 Sep 2021 DAIBOCI SCIENTEX HOLDINGS SDN BERHAD [SSH] 1,086 217,546 27 Sep 2021 - 29 Sep 2021 DAIBOCI SCIENTEX BERHAD [SSH] 1,086 217,546 27 Sep 2021 - 29 Sep 2021 DAIBOCI MR LIM PENG CHEONG [SSH] 1,086 217,546 27 Sep 2021 - 29 Sep 2021 DAIBOCI MR LIM PENG JIN [SSH] 1,086 217,546 23 Sep 2021 - 24 Sep 2021 DAIBOCI SCIENTEX BERHAD [SSH] 318 216,461 23 Sep 2021 - 24 Sep 2021 DAIBOCI MR LIM PENG CHEONG [SSH] 318 216,461 23 Sep 2021 - 24 Sep 2021 DAIBOCI MR LIM PE	22 Sep 2021 - 22 Sep 2021	CLMT	MISS LOW PECK CHEN [DIR/CEO]	0.171	13	
29 Sep 2021 - 30 Sep 2021 CWG MR OOI CHIN SOON [DIR/CEO] 322 28,850 29 Sep 2021 - 30 Sep 2021 CWG MR OOI CHIN SOON [SSH] 322 28,850 24 Sep 2021 - 27 Sep 2021 D&O MR CHEAM DAU PENG [DIR/CEO] -300 8,689 30 Sep 2021 - 30 Sep 2021 DAIBOCI SAMARANG UCITS - SAMARANG ASIAN PROSPERITY [SSH] 360 17,040 27 Sep 2021 - 29 Sep 2021 DAIBOCI SCIENTEX HOLDINGS SDN BERHAD [SSH] 1,086 217,546 27 Sep 2021 - 29 Sep 2021 DAIBOCI SCIENTEX BERHAD [SSH] 1,086 217,546 27 Sep 2021 - 29 Sep 2021 DAIBOCI MR LIM PENG CHEONG [SSH] 1,086 217,546 27 Sep 2021 - 29 Sep 2021 DAIBOCI MR LIM PENG JIN [SSH] 1,086 217,546 23 Sep 2021 - 24 Sep 2021 DAIBOCI SCIENTEX BERHAD [SSH] 318 216,461 23 Sep 2021 - 24 Sep 2021 DAIBOCI MR LIM PENG CHEONG [SSH] 318 216,461 23 Sep 2021 - 24 Sep 2021 DAIBOCI MR LIM PENG CHEONG [SSH] 318 216,461 23 Sep 2021 - 24 Sep 2021 DAIBOCI MR LIM PEN	27 Sep 2021 - 27 Sep 2021	COMPLET	CHIA KAH YING [DIR/CEO]	-1,932		
29 Sep 2021 - 30 Sep 2021 CWG MR OOI CHIN SOON [SSH] 322 28,850 24 Sep 2021 - 27 Sep 2021 D&O MR CHEAM DAU PENG [DIR/CEO] -300 8,689 30 Sep 2021 - 30 Sep 2021 DAIBOCI SAMARANG UCITS - SAMARANG ASIAN PROSPERITY [SSH] 360 17,040 27 Sep 2021 - 29 Sep 2021 DAIBOCI SCIENTEX HOLDINGS SDN BERHAD [SSH] 1,086 217,546 27 Sep 2021 - 29 Sep 2021 DAIBOCI SCIENTEX BERHAD [SSH] 1,086 217,546 27 Sep 2021 - 29 Sep 2021 DAIBOCI MR LIM PENG CHEONG [SSH] 1,086 217,546 27 Sep 2021 - 29 Sep 2021 DAIBOCI MR LIM PENG JIN [SSH] 1,086 217,546 23 Sep 2021 - 24 Sep 2021 DAIBOCI SCIENTEX BERHAD [SSH] 318 216,461 23 Sep 2021 - 24 Sep 2021 DAIBOCI MR LIM PENG CHEONG [SSH] 318 216,461 23 Sep 2021 - 24 Sep 2021 DAIBOCI MR LIM PENG CHEONG [SSH] 318 216,461 23 Sep 2021 - 24 Sep 2021 DAIBOCI MR LIM PENG JIN [SSH] 318 216,461	01 Oct 2021 - 01 Oct 2021	CUSCAPI	DATO' SHEAH KOK FAH [DIR/CEO]	101	801	0.093
24 Sep 2021 - 27 Sep 2021 D&O MR CHEAM DAU PENG [DIR/CEO] -300 8,689 30 Sep 2021 - 30 Sep 2021 DAIBOCI SAMARANG UCITS - SAMARANG ASIAN PROSPERITY [SSH] 360 17,040 27 Sep 2021 - 29 Sep 2021 DAIBOCI SCIENTEX HOLDINGS SDN BERHAD [SSH] 1,086 217,546 27 Sep 2021 - 29 Sep 2021 DAIBOCI SCIENTEX BERHAD [SSH] 1,086 217,546 27 Sep 2021 - 29 Sep 2021 DAIBOCI MR LIM PENG CHEONG [SSH] 1,086 217,546 27 Sep 2021 - 29 Sep 2021 DAIBOCI MR LIM PENG JIN [SSH] 1,086 217,546 23 Sep 2021 - 24 Sep 2021 DAIBOCI SCIENTEX BERHAD [SSH] 318 216,461 23 Sep 2021 - 24 Sep 2021 DAIBOCI MR LIM PENG CHEONG [SSH] 318 216,461 23 Sep 2021 - 24 Sep 2021 DAIBOCI MR LIM PENG CHEONG [SSH] 318 216,461 23 Sep 2021 - 24 Sep 2021 DAIBOCI MR LIM PENG JIN [SSH] 318 216,461	29 Sep 2021 - 30 Sep 2021	CWG	MR OOI CHIN SOON [DIR/CEO]	322	28,850	22.934
30 Sep 2021 - 30 Sep 2021 DAIBOCI SAMARANG UCITS - SAMARANG ASIAN PROSPERITY [SSH] 360 17,040 27 Sep 2021 - 29 Sep 2021 DAIBOCI SCIENTEX HOLDINGS SDN BERHAD [SSH] 1,086 217,546 27 Sep 2021 - 29 Sep 2021 DAIBOCI SCIENTEX BERHAD [SSH] 1,086 217,546 27 Sep 2021 - 29 Sep 2021 DAIBOCI MR LIM PENG CHEONG [SSH] 1,086 217,546 27 Sep 2021 - 29 Sep 2021 DAIBOCI MR LIM PENG JIN [SSH] 1,086 217,546 23 Sep 2021 - 24 Sep 2021 DAIBOCI SCIENTEX BERHAD [SSH] 318 216,461 23 Sep 2021 - 24 Sep 2021 DAIBOCI MR LIM PENG CHEONG [SSH] 318 216,461 23 Sep 2021 - 24 Sep 2021 DAIBOCI MR LIM PENG JIN [SSH] 318 216,461	29 Sep 2021 - 30 Sep 2021	CWG	MR OOI CHIN SOON [SSH]	322	28,850	22.934
27 Sep 2021 - 29 Sep 2021 DAIBOCI SCIENTEX HOLDINGS SDN BERHAD [SSH] 1,086 217,546 27 Sep 2021 - 29 Sep 2021 DAIBOCI SCIENTEX BERHAD [SSH] 1,086 217,546 27 Sep 2021 - 29 Sep 2021 DAIBOCI MR LIM PENG CHEONG [SSH] 1,086 217,546 27 Sep 2021 - 29 Sep 2021 DAIBOCI MR LIM PENG JIN [SSH] 1,086 217,546 23 Sep 2021 - 24 Sep 2021 DAIBOCI SCIENTEX BERHAD [SSH] 318 216,461 23 Sep 2021 - 24 Sep 2021 DAIBOCI MR LIM PENG CHEONG [SSH] 318 216,461 23 Sep 2021 - 24 Sep 2021 DAIBOCI MR LIM PENG JIN [SSH] 318 216,461	24 Sep 2021 - 27 Sep 2021	D&O	MR CHEAM DAU PENG [DIR/CEO]	-300	8,689	0.725
27 Sep 2021 - 29 Sep 2021 DAIBOCI SCIENTEX BERHAD [SSH] 1,086 217,546 27 Sep 2021 - 29 Sep 2021 DAIBOCI MR LIM PENG CHEONG [SSH] 1,086 217,546 27 Sep 2021 - 29 Sep 2021 DAIBOCI MR LIM PENG JIN [SSH] 1,086 217,546 23 Sep 2021 - 24 Sep 2021 DAIBOCI SCIENTEX BERHAD [SSH] 318 216,461 23 Sep 2021 - 24 Sep 2021 DAIBOCI MR LIM PENG CHEONG [SSH] 318 216,461 23 Sep 2021 - 24 Sep 2021 DAIBOCI MR LIM PENG JIN [SSH] 318 216,461		DAIBOCI	SAMARANG UCITS - SAMARANG ASIAN PROSPERITY [SSH]	360	17,040	5.205
27 Sep 2021 - 29 Sep 2021 DAIBOCI MR LIM PENG CHEONG [SSH] 1,086 217,546 27 Sep 2021 - 29 Sep 2021 DAIBOCI MR LIM PENG JIN [SSH] 1,086 217,546 23 Sep 2021 - 24 Sep 2021 DAIBOCI SCIENTEX BERHAD [SSH] 318 216,461 23 Sep 2021 - 24 Sep 2021 DAIBOCI MR LIM PENG CHEONG [SSH] 318 216,461 23 Sep 2021 - 24 Sep 2021 DAIBOCI MR LIM PENG JIN [SSH] 318 216,461						66.452
27 Sep 2021 - 29 Sep 2021 DAIBOCI MR LIM PENG JIN [SSH] 1,086 217,546 23 Sep 2021 - 24 Sep 2021 DAIBOCI SCIENTEX BERHAD [SSH] 318 216,461 23 Sep 2021 - 24 Sep 2021 DAIBOCI MR LIM PENG CHEONG [SSH] 318 216,461 23 Sep 2021 - 24 Sep 2021 DAIBOCI MR LIM PENG JIN [SSH] 318 216,461						66.452
23 Sep 2021 - 24 Sep 2021 DAIBOCI SCIENTEX BERHAD [SSH] 318 216,461 23 Sep 2021 - 24 Sep 2021 DAIBOCI MR LIM PENG CHEONG [SSH] 318 216,461 23 Sep 2021 - 24 Sep 2021 DAIBOCI MR LIM PENG JIN [SSH] 318 216,461						66.452
23 Sep 2021 - 24 Sep 2021 DAIBOCI MR LIM PENG CHEONG [SSH] 318 216,461 23 Sep 2021 - 24 Sep 2021 DAIBOCI MR LIM PENG JIN [SSH] 318 216,461						66.452
23 Sep 2021 - 24 Sep 2021 DAIBOCI MR LIM PENG JIN [SSH] 318 216,461						66.121
						66.121
23 Sep 2021 - 24 Sep 2021 DAIBOCI SCIENTEX HOLDINGS SDN RERHAD (SSH) 218 216 461						66.121
	23 Sep 2021 - 24 Sep 2021	DAIBOCI	SCIENTEX HOLDINGS SDN BERHAD [SSH]	318	216,461	66.121
27 Sep 2021 - 27 Sep 2021 DIALOG EMPLOYEES PROVIDENT FUND BOARD [SSH] 164 668,655						11.85
24 Sep 2021 - 24 Sep 2021 DIALOG EMPLOYEES PROVIDENT FUND BOARD [SSH] 500 668,491 27 Sep 2021 - 27 Sep 2021 DIALOG KUMPULAN WANG PERSARAAN (DIPERBADANKAN) [SSH] -70 526,494						11.85 9.33

Disclaimer: The Information in Insider Activity is extracted from www.shareinvestor.com/fundamental/insider trades. The information on this page is provided as a service to readers. It does not constitute financial advice and/or any investment recommendations. We assume no liability for damages resulting from or arising out of the use of such information. Whilst every effort is made to ensure accuracy, the information presented is not the official record of shareholder fillings. Readers are advised to read the original fillings on the Bursa Malaysia website at www.bursamalaysia.com





Notice Period is 26 Se	ptember 202	1 - 02 October 2021)			
			Bought / (Sold)	No. of Sha Trade	
Effective Change Date	Stock Name	Buyer/ Seller Name [Classification]	['000] Total	Total	% Held
28 Sep 2021 - 28 Sep 2021	DIGI	EMPLOYEES PROVIDENT FUND BOARD [SSH]	895	1,176,961	15.138
27 Sep 2021 - 27 Sep 2021 24 Sep 2021 - 24 Sep 2021	DIGI	EMPLOYEES PROVIDENT FUND BOARD [SSH] EMPLOYEES PROVIDENT FUND BOARD [SSH]	855 250	1,176,066	15.126 15.115
23 Sep 2021 - 23 Sep 2021	DIGI	EMPLOYEES PROVIDENT FUND BOARD [SSH]	256	1,174,961	15.112
22 Sep 2021 - 22 Sep 2021	DIGI	EMPLOYEES PROVIDENT FUND BOARD [SSH]	390	1,174,705	15.109
22 Sep 2021 - 22 Sep 2021 22 Sep 2021 - 30 Sep 2021	DOLMITE	EMPLOYEES PROVIDENT FUND BOARD [SSH] MR BALDESH SINGH A/L DALBARA SINGH [SSH]	390 -184	1,174,705 58,839	15.109 9.959
22 Sep 2021 - 30 Sep 2021	DOLMITE	EUROWAY CONSTRUCTION SDN BHD [SSH]	-184	58,838	9.959
20 Sep 2021 - 23 Sep 2021 20 Sep 2021 - 23 Sep 2021	DOLMITE	MR BALDESH SINGH A/L DALBARA SINGH [SSH] EUROWAY CONSTRUCTION SDN BHD [SSH]	-2,307 -2,307	59,023 59,022	9.99
28 Sep 2021 - 28 Sep 2021	DRBHCOM	EMPLOYEES PROVIDENT FUND BOARD [SSH]	11	192,958	9.981
27 Sep 2021 - 27 Sep 2021	DRBHCOM	EMPLOYEES PROVIDENT FUND BOARD [SSH]	114	192,947	9.981
24 Sep 2021 - 24 Sep 2021 23 Sep 2021 - 23 Sep 2021	DRBHCOM DRBHCOM	EMPLOYEES PROVIDENT FUND BOARD [SSH] EMPLOYEES PROVIDENT FUND BOARD [SSH]	343 14	192,833 192,490	9.975 9.957
22 Sep 2021 - 22 Sep 2021	DRBHCOM	EMPLOYEES PROVIDENT FUND BOARD [SSH]	29	192,476	9.956
28 Sep 2021 - 28 Sep 2021	DSONIC	URUSHARTA JAMAAH SDN. BHD. [SSH]	-300	242,386	8.434
22 Sep 2021 - 22 Sep 2021 29 Sep 2021 - 29 Sep 2021	DUFU	WONG SER YIAN [SSH] ENCIK ABDUL AZMIN BIN ABDUL HALIM [DIR/CEO]	700	26,754	5.075
24 Sep 2021 - 27 Sep 2021	ECOFIRS	MR TAN YOU TIONG [SSH]	-4,900	223,580	20.791
24 Sep 2021 - 27 Sep 2021 24 Sep 2021 - 24 Sep 2021	ECOFIRS ECOFIRS	MADAM YEOH SIOK CHOO [SSH] DATO' TIONG KWING HEE [SSH]	-4,900 2,040	113,580 137,573	10.562 12.793
24 Sep 2021 - 24 Sep 2021	ECOFIRS	DATO' TIONG KWING HEE [DIR/CEO]	2,040	137,573	12.793
24 Sep 2021 - 24 Sep 2021	ECOFIRS-WD	DATO' TIONG KWING HEE [DIR/CEO]	-150	50,454	11.916
29 Sep 2021 - 29 Sep 2021	ECOWLD ECOWLD	DATO' LEONG KOK WAH [SSH] DATO' LEONG KOK WAH [DIR/CEO]	-210 -210	1,203,394 1,203,394	40.871
29 Sep 2021 - 29 Sep 2021 29 Sep 2021 - 29 Sep 2021	ECOWLD	TAN SRI ABDUL RASHID BIN ABDUL MANAF [SSH]	-210	233,475	7.93
29 Sep 2021 - 29 Sep 2021	ECOWLD	TAN SRI ABDUL RASHID BIN ABDUL MANAF [DIR/CEO]	-210	233,475	7.93
29 Sep 2021 - 29 Sep 2021 24 Sep 2021 - 24 Sep 2021	ECOWLD ECOWLD	ECO WORLD DEVELOPMENT HOLDINGS SDN. BHD. [SSH] DATO' LEONG KOK WAH [SSH]	-210 -390	233,475 1,203,605	7.93 40.878
24 Sep 2021 - 24 Sep 2021	ECOWLD	DATO' LEONG KOK WAH [35H] DATO' LEONG KOK WAH [DIR/CEO]	-390	1,203,605	40.878
24 Sep 2021 - 24 Sep 2021	ECOWLD	TAN SRI ABDUL RASHID BIN ABDUL MANAF [SSH]	-390	233,686	7.937
24 Sep 2021 - 24 Sep 2021 24 Sep 2021 - 24 Sep 2021	ECOWLD ECOWLD	ECO WORLD DEVELOPMENT HOLDINGS SDN. BHD. [SSH] TAN SRI ABDUL RASHID BIN ABDUL MANAF [DIR/CEO]	-390 -390	233,686	7.937 7.937
27 Sep 2021 - 28 Sep 2021	ECOWLD-WA	DATO' LEONG KOK WAH [DIR/CEO]	-119	348,175	66.27
27 Sep 2021 - 28 Sep 2021	ECOWLD-WA	TAN SRI ABDUL RASHID BIN ABDUL MANAF [DIR/CEO]	-119	186,806	35.556
23 Sep 2021 - 23 Sep 2021 23 Sep 2021 - 23 Sep 2021	ECOWLD-WA	DATO' LEONG KOK WAH [DIR/CEO] TAN SRI ABDUL RASHID BIN ABDUL MANAF [DIR/CEO]	-119 -119	348,294 186,925	66.292 35.578
08 Sep 2021 - 08 Sep 2021	EFFICEN	DATO' ABDUL LATIF BIN ABDULLAH [DIR/CEO]	-100		
29 Sep 2021 - 30 Sep 2021	EMETALL	DATO' GOH CHENG HUAT [DIR/CEO]	239	116,076	56.981
29 Sep 2021 - 30 Sep 2021 29 Sep 2021 - 30 Sep 2021	EMETALL	DATIN TAN PAK SAY [SSH] DATO' GOH CHENG HUAT [SSH]	239	116,076 116,076	56.981 56.981
27 Sep 2021 - 28 Sep 2021	EMETALL	DATIN TAN PAK SAY [SSH]	93	115,837	56.864
27 Sep 2021 - 28 Sep 2021	EMETALL	DATO' GOH CHENG HUAT [DIR/CEO]	93	115,837	56.864
27 Sep 2021 - 28 Sep 2021 24 Sep 2021 - 24 Sep 2021	EMETALL	DATO' GOH CHENG HUAT [SSH] DATIN TAN PAK SAY [SSH]	93 175	115,837 115,744	56.864 56.818
24 Sep 2021 - 24 Sep 2021	EMETALL	DATO' GOH CHENG HUAT [SSH]	175	115,744	56.818
24 Sep 2021 - 24 Sep 2021	EMETALL	DATO' GOH CHENG HUAT [SSH]	175	115,744	56.818
23 Sep 2021 - 24 Sep 2021 29 Sep 2021 - 29 Sep 2021	ENRA	MR CHUA MING HUAT [SSH] DATO EWE SWEE KHENG [SSH]	350	11,902 123,452	8.821 40.935
29 Sep 2021 - 29 Sep 2021	EWEIN	DATO EWE SWEE KHENG [DIR/CEO]		123,452	40.935
29 Sep 2021 - 29 Sep 2021	EWEIN	HIJAUWASA SDN BHD [SSH]		120,592	39.986
29 Sep 2021 - 29 Sep 2021 28 Sep 2021 - 28 Sep 2021	F&N	DATO EWE SWEE KHENG [DIR/CEO] EMPLOYEES PROVIDENT FUND BOARD [SSH]	50	10,947 46,504	15.089 12.679
27 Sep 2021 - 27 Sep 2021	F&N	EMPLOYEES PROVIDENT FUND BOARD [SSH]	12	46,454	12.665
23 Sep 2021 - 23 Sep 2021	F&N	EMPLOYEES PROVIDENT FUND BOARD [SSH]	-6	46,460	12.667
22 Sep 2021 - 22 Sep 2021 28 Sep 2021 - 28 Sep 2021	F&N FAJAR	EMPLOYEES PROVIDENT FUND BOARD [SSH] TAN SRI DATUK TA KIN YAN [SSH]	100	46,466 41,100	12.669
24 Sep 2021 - 24 Sep 2021	FAJAR	TAN SRI DATUK TA KIN YAN [SSH]	324	41,000	11.057
27 Sep 2021 - 27 Sep 2021	FPI	MR LEOW ING SENG [DIR/CEO]	-30	100	0.04
24 Sep 2021 - 24 Sep 2021 23 Sep 2021 - 23 Sep 2021	FPI FPI	MR LEOW ING SENG [DIR/CEO] MR LEOW ING SENG [DIR/CEO]	-20	130	0.053
23 Sep 2021 - 23 Sep 2021	GAMUDA	EMPLOYEES PROVIDENT FUND BOARD (EPF BOARD) [SSH]	372	368,021	14.64
24 Sep 2021 - 24 Sep 2021 24 Sep 2021 - 24 Sep 2021	GCAP	MR LEE POH HIN [SSH] MR LEE YEE LONG [SSH]	291 391	28,228	8.805 8.73
23 Sep 2021 - 23 Sep 2021	GCAP	MR LEE POH HIN [SSH]	481	27,937	8.715
23 Sep 2021 - 23 Sep 2021	GCAP	MR LEE YEE LONG [SSH]	481	27,609	8.609
24 Sep 2021 - 24 Sep 2021 27 Sep 2021 - 27 Sep 2021	GREATEC	MISS OOI HOOI KIANG [DIR/CEO] EMPLOYEES PROVIDENT FUND BOARD ("EPF BOARD") [SSH]	-8 -16	1,814 120,906	0.145
29 Sep 2021 - 27 Sep 2021 29 Sep 2021 - 29 Sep 2021	HARBOUR	DATU IR. HAJI MOHIDDEN BIN HAJI ISHAK [DIR/CEO]	-16	.20/300	
22 Sep 2021 - 22 Sep 2021	HARNLEN	PUAN SRI DATIN CHAN PUI LEORN [SSH]	165	123,243	60.87
22 Sep 2021 - 22 Sep 2021 22 Sep 2021 - 22 Sep 2021	HARNLEN HARNLEN-WB	PUAN SRI DATIN CHAN PUI LEORN [DIR/CEO] PUAN SRI DATIN CHAN PUI LEORN [DIR/CEO]	165 165	123,243 17,964	60.87 49.27
28 Sep 2021 - 28 Sep 2021	HARTA	EMPLOYEES PROVIDENT FUND BOARD [SSH]	1,122	284,155	8.29
27 Sep 2021 - 27 Sep 2021	HARTA	EMPLOYEES PROVIDENT FUND BOARD [SSH]	1,879	283,034	8.257
24 Sep 2021 - 24 Sep 2021 23 Sep 2021 - 23 Sep 2021	HARTA HARTA	EMPLOYEES PROVIDENT FUND BOARD [SSH] EMPLOYEES PROVIDENT FUND BOARD [SSH]	-928 573	281,155 282,083	8.203 8.23
22 Sep 2021 - 22 Sep 2021	HARTA	EMPLOYEES PROVIDENT FUND BOARD [SSH]	714	281,510	8.213
28 Sep 2021 - 28 Sep 2021	HEXIND	MR WONG KIN SENG [DIR/CEO]	-1,700	5,117	2.751
28 Sep 2021 - 28 Sep 2021 28 Sep 2021 - 28 Sep 2021	HHGROUP	MR GOH BOON LEONG [SSH] EMPLOYEES PROVIDENT FUND BOARD [SSH]	-4,000 1,038	16,079 213,693	11.517
27 Sep 2021 - 27 Sep 2021	HLBANK	EMPLOYEES PROVIDENT FUND BOARD [SSH]	395	212,655	10.191
24 Sep 2021 - 24 Sep 2021 23 Sep 2021 - 23 Sep 2021	HLBANK HLBANK	EMPLOYEES PROVIDENT FUND BOARD [SSH] EMPLOYEES PROVIDENT FUND BOARD [SSH]	761 512	212,260 211,499	10.172 10.136
22 Sep 2021 - 23 Sep 2021 22 Sep 2021 - 22 Sep 2021	HLBANK	EMPLOYEES PROVIDENT FUND BOARD [SSH] EMPLOYEES PROVIDENT FUND BOARD [SSH]	500	210,987	10.136
27 Sep 2021 - 27 Sep 2021	HONGSENG	DATO SERI TEOH HAI HIN [SSH]	19,000	352,016	13.791
27 Sep 2021 - 27 Sep 2021 27 Sep 2021 - 27 Sep 2021	HONGSENG HONGSENG	DATO SERI TEOH HAI HIN [DIR/CEO] HONG SENG FRONTIER SDN. BHD. (FORMERLY KNOWN AS HS FRONTIER SDN.	19,000 9,500	352,016 163,516	13.791 6.406
		BHD.) [SSH]			
17 Sep 2021 - 24 Sep 2021 27 Sep 2021 - 27 Sep 2021	HSSEB HTPADU	ENCIK IR. SYED MOHAMED ADNAN BIN MANSOR ALHABSHI [DIR/CEO] ASIA INTERNET HOLDINGS SDN BHD [SSH]	-200 -341	9,274	1.87
27 Sep 2021 - 27 Sep 2021	HWATAI	DATUK SOO CHUNG YEE [DIR/CEO]	130	1,030	1.38
27 Sep 2021 - 29 Sep 2021	IBHD	TAN SRI LIM KIM HONG [DIR/CEO] TAN SRI LIM KIM HONG (SSH)	368	772,806 772,806	67.999
27 Sep 2021 - 29 Sep 2021 21 Sep 2021 - 24 Sep 2021	IBHD	TAN SRI LIM KIM HONG [SSH] TAN SRI LIM KIM HONG [SSH]	368 374	772,806 772,438	67.999 67.967
21 Sep 2021 - 24 Sep 2021	IBHD	TAN SRI LIM KIM HONG [DIR/CEO]	374	772,438	67.967
28 Sep 2021 - 28 Sep 2021	IHH	EMPLOYEES PROVIDENT FUND BOARD [SSH]	-834	757,936	8.629
27 Sep 2021 - 27 Sep 2021 24 Sep 2021 - 24 Sep 2021	IHH	EMPLOYEES PROVIDENT FUND BOARD [SSH] EMPLOYEES PROVIDENT FUND BOARD [SSH]	-425 1,215	758,770 759,195	8.639 8.644
23 Sep 2021 - 23 Sep 2021	IHH	EMPLOYEES PROVIDENT FUND BOARD [SSH]	-1,205	757,980	8.63
22 Sep 2021 - 22 Sep 2021 30 Sep 2021 - 30 Sep 2021	IHH	EMPLOYEES PROVIDENT FUND BOARD [SSH]	-1,118	759,185	8.644
28 Sep 2021 - 30 Sep 2021 28 Sep 2021 - 28 Sep 2021	IJМ	KUMPULAN WANG PERSARAAN (DIPERBADANKAN) [SSH] KUMPULAN WANG PERSARAAN (DIPERBADANKAN) [SSH]	-1,000 -1,410	297,619 298,619	8.314 8.34
30 Sep 2021 - 30 Sep 2021	IJMPLNT	MR VELAYUTHAN A/L TAN KIM SONG [DIR/CEO]	-715	2,904	0.33
28 Sep 2021 - 30 Sep 2021 28 Sep 2021 - 30 Sep 2021	IJMPLNT	TAN SRI DATO' SERI LEE OI HIAN [DIR/CEO] CUBIC CRYSTAL CORPORATION [SSH]	15,927 16,068	578,952 578,952	65.747 65.747
20 20 20 20 20 3cp 2021	9 5141		.0,000	-101332	20.141

Stanking Char	Charles	Down College Name (Classical)	Bought / (Sold)	No. of Sha	
ffective Change Date	Stock Name	Buyer/ Seller Name [Classification]	[000]	Trade	
8 Sep 2021 - 30 Sep 2021	IJMPLNT	KUALA LUMPUR KEPONG BERHAD [SSH]	16,068	Total 578,952	% He
8 Sep 2021 - 30 Sep 2021	IJMPLNT	DATO' LEE HAU HIAN [SSH]	16,068	578,952	65.74
8 Sep 2021 - 30 Sep 2021	IJMPLNT	GRATEFUL BLESSINGS INC. [SSH]	16,068	578,952	65.74
8 Sep 2021 - 30 Sep 2021	IJMPLNT	DI-YI SDN BHD [SSH]	16,068	578,952	65.74
8 Sep 2021 - 30 Sep 2021 8 Sep 2021 - 30 Sep 2021	IJMPLNT	WAN HIN INVESTMENTS SDN. BERHAD [SSH] ARUSHA ENTERPRISE SDN BHD [SSH]	16,068	578,952 578,952	65.74 65.74
8 Sep 2021 - 30 Sep 2021	IJMPLNT	HIGH QUEST HOLDINGS SDN BHD [SSH]	16,068	578,952	65.74
8 Sep 2021 - 30 Sep 2021	IJMPLNT	HIGH QUEST ANSTALT [SSH]	16,068	578,952	65.74
8 Sep 2021 - 30 Sep 2021	IJMPLNT	BATU KAWAN BERHAD [SSH]	16,068	578,952	65.74
8 Sep 2021 - 30 Sep 2021	IJMPLNT	GRATEFUL BLESSINGS FOUNDATION [SSH]	16,068	578,952	65.74
8 Sep 2021 - 30 Sep 2021 4 Sep 2021 - 27 Sep 2021	IJMPLNT	TAN SRI DATO: SERI LEE OI HIAN [SSH]	15,927 8,039	578,952 563,025	65.74
4 Sep 2021 - 27 Sep 2021	IJMPLNT	TAN SRI DATO' SERI LEE OI HIAN [SSH] TAN SRI DATO' SERI LEE OI HIAN [DIR/CEO]	8,039	563,025	63.93
4 Sep 2021 - 27 Sep 2021	IJMPLNT	CUBIC CRYSTAL CORPORATION [SSH]	8,039	562,884	63.92
4 Sep 2021 - 27 Sep 2021	IJMPLNT	HIGH QUEST HOLDINGS SDN BHD [SSH]	8,039	562,884	63.92
4 Sep 2021 - 27 Sep 2021	IJMPLNT	HIGH QUEST ANSTALT [SSH]	8,039	562,884	63.92
4 Sep 2021 - 27 Sep 2021	IJMPLNT	KUALA LUMPUR KEPONG BERHAD [SSH] BATU KAWAN BERHAD [SSH]	8,039 8,039	562,884 562,884	63.92
4 Sep 2021 - 27 Sep 2021 4 Sep 2021 - 27 Sep 2021	IJMPLNT	GRATEFUL BLESSINGS INC. [SSH]	8,039	562,884	63.92
4 Sep 2021 - 27 Sep 2021	IJMPLNT	GRATEFUL BLESSINGS FOUNDATION [SSH]	8,039	562,884	63.92
4 Sep 2021 - 27 Sep 2021	IJMPLNT	ARUSHA ENTERPRISE SDN BHD [SSH]	8,039	562,884	63.92
1 Sep 2021 - 27 Sep 2021	IJMPLNT	DATO' LEE HAU HIAN [SSH]	8,039	562,884	63.92
1 Sep 2021 - 27 Sep 2021	IJMPLNT	DI-YI SDN BHD [SSH]	8,039	562,884	63.92
4 Sep 2021 - 27 Sep 2021	IJMPLNT	WAN HIN INVESTMENTS SDN. BERHAD [SSH]	8,039	562,884	63.92
Sep 2021 - 23 Sep 2021 Sep 2021 - 30 Sep 2021	IJMPLNT	TAN SRI DATO' SERI LEE OI HIAN [DIR/CEO] KUMPULAN WANG PERSARAAN (DIPERBADANKAN) [SSH]	19,203	554,986 333,157	9.042
3 Sep 2021 - 30 Sep 2021	INARI	EMPLOYEES PROVIDENT FUND BOARD [SSH]	2,537	263,740	7.157
9 Sep 2021 - 29 Sep 2021	INARI	KUMPULAN WANG PERSARAAN (DIPERBADANKAN) [SSH]	-55	333,021	9.038
7 Sep 2021 - 27 Sep 2021	INARI	EMPLOYEES PROVIDENT FUND BOARD [SSH]	385	261,203	7.089
3 Sep 2021 - 28 Sep 2021	INARI	KUMPULAN WANG PERSARAAN (DIPERBADANKAN) [SSH]	-999	333,076	9.039
Sep 2021 - 24 Sep 2021	INARI	EMPLOYEES PROVIDENT FUND BOARD [SSH]	-3,389	260,818	7.078
7 Sep 2021 - 27 Sep 2021 3 Sep 2021 - 23 Sep 2021	INARI	KUMPULAN WANG PERSARAAN (DIPERBADANKAN) [SSH]	-1,275	334,075	9.067
3 Sep 2021 - 23 Sep 2021 3 Sep 2021 - 24 Sep 2021	INARI	EMPLOYEES PROVIDENT FUND BOARD [SSH] MR MAI MANG LEE [DIR/CEO]	-6,936 -3,706	264,207 11,630	0.316
3 Sep 2021 - 24 Sep 2021 3 Sep 2021 - 24 Sep 2021	INARI	KUMPULAN WANG PERSARAAN (DIPERBADANKAN) [SSH]	-3,706	335,350	9.101
3 Sep 2021 - 24 Sep 2021	INARI	MR FOO KOK SIEW [DIR/CEO]	-200	160	0.004
2 Sep 2021 - 22 Sep 2021	INARI	EMPLOYEES PROVIDENT FUND BOARD [SSH]	-5,564	271,142	7.358
3 Sep 2021 - 28 Sep 2021	IOIPG	EMPLOYEES PROVIDENT FUND BOARD [SSH]	-680	450,336	8.179
7 Sep 2021 - 27 Sep 2021	IPMUDA	DUTARIANG SDN BHD [SSH]	-896	7,515	7.407
7 Sep 2021 - 27 Sep 2021	IPMUDA	MR NUM A/L DIN NIAM [SSH]	-896	7,515	7.407
Sep 2021 - 22 Sep 2021 Sep 2021 - 24 Sep 2021	JHM	MR CHEAH CHAY TIONG [SSH] MR LAI FAH HIN [DIR/CEO]	-2,871 10	18,912	0.018
3 Sep 2021 - 29 Sep 2021	KAB	MR CHOONG GAIK SENG [DIR/CEO]	-843	43,319	2.523
3 Sep 2021 - 28 Sep 2021	KANGER	MR KUAH CHOON CHING [SSH]	794,513	819,513	13.70
3 Sep 2021 - 28 Sep 2021	KANGER	MR SII TUNG NAI [SSH]	559,339	559,339	9.355
3 Sep 2021 - 28 Sep 2021	KANGER	MR KUAH CHOON CHING [DIR/CEO]	769,513	819,513	13.70
3 Sep 2021 - 23 Sep 2021	KANGER	MR KUAH CHOON CHING [DIR/CEO]	25,000	25,000	1.471
3 Sep 2021 - 28 Sep 2021	KAWAN	MADAM KWAN SOK KAY [SSH]	1,000	27,436	7.631
3 Sep 2021 - 28 Sep 2021 O Sep 2021 - 30 Sep 2021	KAWAN	MADAM KWAN SOK KAY [DIR/CEO] DATO' ROSMAN BIN ABDULLAH [DIR/CEO]	1,000	27,436 150	0.053
4 Sep 2021 - 27 Sep 2021	KGB	MR GAN HUNG KENG [DIR/CEO]	1,800	51,206	23.89
1 Sep 2021 - 27 Sep 2021	KGB	MR ONG WENG LEONG [DIR/CEO]	1,800	51,104	23.84
4 Sep 2021 - 27 Sep 2021	KGB	MR SOH TONG HWA [DIR/CEO]	1,800	50,956	23.77
1 Sep 2021 - 27 Sep 2021	KGB	MR CHAM TECK KUANG [DIR/CEO]	1,800	49,641	23.16
\$ Sep 2021 - 27 Sep 2021	KGB	MR HU KEQIN [DIR/CEO]	1,800	49,641	23.16
3 Sep 2021 - 28 Sep 2021	KLCC	EMPLOYEES PROVIDENT FUND BOARD [SSH]	14	178,703	9.899
3 Sep 2021 - 28 Sep 2021 7 Sep 2021 - 27 Sep 2021	KLCC	EMPLOYEES PROVIDENT FUND BOARD [SSH] EMPLOYEES PROVIDENT FUND BOARD [SSH]	39	178,703 178,689	9.899
7 Sep 2021 - 27 Sep 2021	KLCC	EMPLOYEES PROVIDENT FUND BOARD [SSH]	39	178,689	9.898
Sep 2021 - 24 Sep 2021	KLCC	EMPLOYEES PROVIDENT FUND BOARD [SSH]	28	178,650	9.896
Sep 2021 - 24 Sep 2021	KLCC	EMPLOYEES PROVIDENT FUND BOARD [SSH]	28	178,650	9.896
3 Sep 2021 - 23 Sep 2021	KLCC	EMPLOYEES PROVIDENT FUND BOARD [SSH]	248	178,622	9.89
3 Sep 2021 - 23 Sep 2021	KLCC	EMPLOYEES PROVIDENT FUND BOARD [SSH]	248	178,622	9.894
2 Sep 2021 - 22 Sep 2021 2 Sep 2021 - 22 Sep 2021	KLCC	EMPLOYEES PROVIDENT FUND BOARD [SSH] EMPLOYEES PROVIDENT FUND BOARD [SSH]	2	178,374 178,374	9.88
Sep 2021 - 27 Sep 2021	KLK	TAN SRI DATO' SERI LEE OI HIAN [SSH]	316	511,693	47.47
Sep 2021 - 27 Sep 2021	KLK	TAN SRI DATO' SERI LEE OI HIAN [DIR/CEO]	316	511,693	47.47
Sep 2021 - 27 Sep 2021	KLK	DATO' LEE HAU HIAN [DIR/CEO]	316	511,611	47.4
Sep 2021 - 27 Sep 2021	KLK	DATO' LEE HAU HIAN [SSH]	316	511,611	47.46
Sep 2021 - 27 Sep 2021	KLK	DI-YI SDN BHD [SSH]	316	511,526	47.45
Sep 2021 - 27 Sep 2021	KLK	HIGH QUEST HOLDINGS SDN BHD [SSH]	316	511,526	47.45
Sep 2021 - 27 Sep 2021 Sep 2021 - 27 Sep 2021	KLK	GRATEFUL BLESSINGS INC. [SSH] CUBIC CRYSTAL CORPORATION [SSH]	316	511,526 511,526	47.45
Sep 2021 - 27 Sep 2021	KLK	GRATEFUL BLESSINGS FOUNDATION [SSH]	316	511,526	47.45
Sep 2021 - 27 Sep 2021	KLK	HIGH QUEST ANSTALT [SSH]	316	511,526	47.45
Sep 2021 - 27 Sep 2021	KLK	WAN HIN INVESTMENTS SDN BERHAD [SSH]	316	511,504	47.45
Sep 2021 - 27 Sep 2021	KLK	BATU KAWAN BERHAD [SSH]	316	511,049	47.4
Sep 2021 - 27 Sep 2021	KLK	ARUSHA ENTERPRISE SDN. BHD. [SSH]	316	511,049	47.4
3 Sep 2021 - 28 Sep 2021 7 Sep 2021 - 27 Sep 2021	KOMARK	MR ROY HO YEW KEE [DIR/CEO] EMPLOYEES PROVIDENT FUND BOARD [SSH]	150 -248	900 219,126	8.58
3 Sep 2021 - 24 Sep 2021	KOSSAN	EMPLOYEES PROVIDENT FUND BOARD [SSH] EMPLOYEES PROVIDENT FUND BOARD [SSH]	-248	219,126	8.59
Sep 2021 - 22 Sep 2021	KOSSAN	EMPLOYEES PROVIDENT FUND BOARD [SSH]	-1,433	219,538	8.604
Sep 2021 - 30 Sep 2021	КРЈ	KUMPULAN WANG PERSARAAN (DIPERBADANKAN) [SSH]	-424	234,173	
3 Sep 2021 - 28 Sep 2021	КРЈ	EMPLOYEES PROVIDENT FUND BOARD [SSH]	100	559,014	
Sep 2021 - 29 Sep 2021	КРЈ	KUMPULAN WANG PERSARAAN (DIPERBADANKAN) [SSH]	-636	234,597	
Sep 2021 - 27 Sep 2021	KPJ	EMPLOYEES PROVIDENT FUND BOARD [SSH]	100	558,914	
Sep 2021 - 24 Sep 2021	KPJ	EMPLOYEES PROVIDENT FUND BOARD [SSH]	900	558,814	
Sep 2021 - 23 Sep 2021 Sep 2021 - 22 Sep 2021	KPJ KPJ	EMPLOYEES PROVIDENT FUND BOARD [SSH] EMPLOYEES PROVIDENT FUND BOARD [SSH]	570 864	557,914 557,343	
Sep 2021 - 22 Sep 2021 Sep 2021 - 23 Sep 2021	LBICAP	DATO' NG CHIN HENG [DIR/CEO]	30	557,343	1.48
3 Sep 2021 - 23 Sep 2021 3 Sep 2021 - 23 Sep 2021	LBICAP	DATIO NG CHIN HENG [DIR/CEO] DATIN LOW WEE CHIN [DIR/CEO]	30	580	1.48
3 Sep 2021 - 23 Sep 2021	LBICAP	MR RAYMOND NG YEW FOONG [DIR/CEO]	30	580	1.48
3 Sep 2021 - 29 Sep 2021	LBS	TAN SRI DATO' SRI LIM HOCK SAN JP [DIR/CEO]	24	596,279	38.18
Sep 2021 - 29 Sep 2021	LBS	TAN SRI DATO' SRI LIM HOCK SAN JP [SSH]	24	592,208	37.9
Sep 2021 - 29 Sep 2021	LBS	TAN SRI DATO' SRI LIM HOCK SAN [DIR/CEO]	100	596,255	38.18
Sep 2021 - 27 Sep 2021	LBS	TAN SRI DATO' SRI LIM HOCK SAN [SSH]	100	592,184	37.92
Sep 2021 - 29 Sep 2021	MACPIE	KEY ALLIANCE GROUP BERHAD [SSH]	2,985	86,286	9.117
3 Sep 2021 - 28 Sep 2021	MACPIE	KEY ALLIANCE GROUP BERHAD [SSH]	2,000	83,301	8.802
Sep 2021 - 24 Sep 2021	MACPIE MACPIE	KEY ALLIANCE GROUP BERHAD [SSH] KEY ALLIANCE GROUP BERHAD [SSH]	1,199 2,000	81,301 80,102	8.59
	WACCIE				_
Sep 2021 - 23 Sep 2021 Sep 2021 - 24 Sep 2021	MATRIX	EMPLOYEES PROVIDENT FUND BOARD (SSH)	-100	81.609	9.7×
Sep 2021 - 23 Sep 2021 Sep 2021 - 24 Sep 2021 Sep 2021 - 23 Sep 2021	MATRIX MATRIX	EMPLOYEES PROVIDENT FUND BOARD [SSH] EMPLOYEES PROVIDENT FUND BOARD [SSH]	-100 -200	81,609 81,709	9.78



Notice Period is 26 Se	ptember 202	l - 02 October 2021)			
Effective Change Date	Stock Name	Buyer/ Seller Name [Classification]	Bought / (Sold) ['000]	No. of Shar	'000]
28 Sep 2021 - 28 Sep 2021	MAYBANK	EMPLOYEES PROVIDENT FUND BOARD [SSH]	Total 600	Total 1,651,809	% Held 14.126
29 Sep 2021 - 29 Sep 2021	MAYBANK	KUMPULAN WANG PERSARAAN (DIPERBADANKAN) ("KWAP") [SSH]	-1,000	585,143	5.004
28 Sep 2021 - 28 Sep 2021	MAYBANK	AMANAHRAYA TRUSTEES BERHAD - AMANAH SAHAM BUMIPUTERA [SSH]	-282	4,066,316	34.775
27 Sep 2021 - 27 Sep 2021	MAYBANK	EMPLOYEES PROVIDENT FUND BOARD [SSH]	1,808	1,651,209	14.121
28 Sep 2021 - 28 Sep 2021	MAYBANK	KUMPULAN WANG PERSARAAN (DIPERBADANKAN) ("KWAP") [SSH]	-1,000	586,143	5.013
24 Sep 2021 - 24 Sep 2021 23 Sep 2021 - 23 Sep 2021	MAYBANK	EMPLOYEES PROVIDENT FUND BOARD [SSH] EMPLOYEES PROVIDENT FUND BOARD [SSH]	2,053 79	1,649,401	14.105
22 Sep 2021 - 22 Sep 2021	MAYBANK	EMPLOYEES PROVIDENT FUND BOARD [53H]	3,589	1,647,268	14.087
28 Sep 2021 - 28 Sep 2021	MBMR	EMPLOYEES PROVIDENT FUND BOARD [SSH]	17	34,403	8.801
01 Oct 2021 - 01 Oct 2021	MEGASUN	DATO' YOW MOOI SIN [DIR/CEO]	100	62,440	11.425
01 Oct 2021 - 01 Oct 2021	MEGASUN	DATO' YOW MOOI SIN [SSH]	100	62,440	11.425
30 Sep 2021 - 30 Sep 2021	MEGASUN MEGASUN	DATO' SRI LIANG CHEE FONG [DIR/CEO]	100	95,777 95,777	17.525 17.525
30 Sep 2021 - 30 Sep 2021 28 Sep 2021 - 28 Sep 2021	MENANG	DATO' SRI LIANG CHEE FONG [SSH] DATO' LEE CHIN HWA [SSH]	1,026	53,536	11.134
28 Sep 2021 - 28 Sep 2021	MENANG	MR LEE MIN HUAT [SSH]	1,026	30,853	6.417
28 Sep 2021 - 28 Sep 2021	MENANG	MR LEE MIN HUAT [DIR/CEO]	1,026	30,853	6.417
28 Sep 2021 - 28 Sep 2021	MENANG	CHIN LEONG THYE SDN. BHD. [SSH]	1,026	25,379	5.279
24 Sep 2021 - 28 Sep 2021	MICROLN	OMESTI BERHAD [SSH]	1,705	527,219	54.332
24 Sep 2021 - 28 Sep 2021	MICROLN	OMESTI HOLDINGS BERHAD [SSH] MR MONTEIRO GERARD CLAIR [DIR/CEO]	1,705 67	527,219 27,768	54.332 2.861
23 Sep 2021 - 24 Sep 2021 29 Sep 2021 - 29 Sep 2021	MINETEC	MR CHOY SEN @ CHIN KIM SANG [DIR/CEO]	-40,000	175,153	15.031
29 Sep 2021 - 29 Sep 2021	MINETEC	MR CHOY SEN @ CHIN KIM SANG [SSH]	-40,000	175,153	15.031
28 Sep 2021 - 28 Sep 2021	MISC	EMPLOYEES PROVIDENT FUND BOARD [SSH]	270	518,805	11.62
27 Sep 2021 - 27 Sep 2021	MISC	EMPLOYEES PROVIDENT FUND BOARD [SSH]	434	518,535	11.62
28 Sep 2021 - 28 Sep 2021	MISC	KUMPULAN WANG PERSARAAN (DIPERBADANKAN) (KWAP) [SSH]	42	229,842	5.15
24 Sep 2021 - 24 Sep 2021	MISC	EMPLOYEES PROVIDENT FUND BOARD (SSH)	1,000	518,101	11.61
23 Sep 2021 - 23 Sep 2021	MISC	EMPLOYEES PROVIDENT FUND BOARD [SSH] KIMPI II AN WANG PERSAPAAN (DIPERRADANKAN) (KWAP) (SSH)	205	516,930	11.58 5.15
24 Sep 2021 - 24 Sep 2021 22 Sep 2021 - 22 Sep 2021	MISC	KUMPULAN WANG PERSARAAN (DIPERBADANKAN) (KWAP) [SSH] EMPLOYEES PROVIDENT FUND BOARD [SSH]	367	229,800 516,725	5.15 11.58
24 Sep 2021 - 24 Sep 2021	MLAB	NETX HOLDINGS BERHAD [SSH]	20,000	171,791	11.85
24 Sep 2021 - 24 Sep 2021	MLAB	FIRST UNITED TECHNOLOGY LTD [SSH]	20,000	171,791	11.85
28 Sep 2021 - 28 Sep 2021	MMSV	MR TAN HOCK HIN [DIR/CEO]	80	5,180	2.52
29 Sep 2021 - 29 Sep 2021	MSC	MR CHIA CHEE MING TIMOTHY [DIR/CEO]	240	240	0.057
27 Sep 2021 - 27 Sep 2021	MUDA	MISS LIM YEN WEE [DIR/CEO]	-5	118,655	38.897
27 Sep 2021 - 27 Sep 2021	MUDA MYEG	MISS LIM YEN WEE [SSH]	-5	118,655	38.897
27 Sep 2021 - 27 Sep 2021 28 Sep 2021 - 28 Sep 2021	MYEG	EMPLOYEES PROVIDENT FUND BOARD [SSH] KUMPULAN WANG PERSARAAN (DIPERBADANKAN) [SSH]	-2,261 -1,941	464,602 523,268	7.269
24 Sep 2021 - 24 Sep 2021	MYEG	EMPLOYEES PROVIDENT FUND BOARD [SSH]	-1,531	466,863	6.485
27 Sep 2021 - 27 Sep 2021	MYEG	KUMPULAN WANG PERSARAAN (DIPERBADANKAN) [SSH]	-883	525,209	7.296
27 Sep 2021 - 27 Sep 2021	NESTCON	MR ONG YONG CHUAN [SSH]	-200	64,781	10.062
27 Sep 2021 - 27 Sep 2021	NESTCON	MR ONG YONG CHUAN [DIR/CEO]	-200	64,781	10.062
27 Sep 2021 - 27 Sep 2021	NESTCON	MADAM HII PICK HUNG [SSH]	-200	100	10.062
27 Sep 2021 - 27 Sep 2021	NESTLE	EMPLOYEES PROVIDENT FUND BOARD (SSH)	21	21,814	9.302
24 Sep 2021 - 24 Sep 2021 23 Sep 2021 - 23 Sep 2021	NESTLE	EMPLOYEES PROVIDENT FUND BOARD [SSH] EMPLOYEES PROVIDENT FUND BOARD [SSH]	30	21,793	9.294 9.281
22 Sep 2021 - 22 Sep 2021	NESTLE	EMPLOYEES PROVIDENT FUND BOARD [SSH]	91	21,733	9.268
29 Sep 2021 - 29 Sep 2021	NETX	FINTEC GLOBAL LIMITED [SSH]	8,408	96,719	11.57
29 Sep 2021 - 29 Sep 2021	NETX	FINTEC GLOBAL BERHAD [SSH]	8,408	96,719	11.57
28 Sep 2021 - 28 Sep 2021	NETX	FINTEC GLOBAL BERHAD [SSH]	6,190	88,311	10.56
28 Sep 2021 - 28 Sep 2021	NETX	FINTEC GLOBAL LIMITED [SSH]	6,190	88,311	10.56
28 Sep 2021 - 29 Sep 2021	NEXGRAM	OZURA FIRSTLOGIX SDN BHD [SSH]	-371	497,433	11.269 22.905
28 Sep 2021 - 28 Sep 2021 28 Sep 2021 - 28 Sep 2021	NEXGRAM NEXGRAM	TUAN HAJI MAZRU BIN MAT YUSOF [SSH] TUAN HAJI MAZRU BIN MAT YUSOF [DIR/CEO]		1,011,087	22.905
24 Sep 2021 - 27 Sep 2021	NEXGRAM	OZURA FIRSTLOGIX SDN BHD [SSH]	-1,520	497,804	11.277
27 Sep 2021 - 27 Sep 2021	NGGB	DATO' LIM THIAM HUAT [SSH]	500	91,815	12.624
27 Sep 2021 - 27 Sep 2021	NGGB	DATO' LIM THIAM HUAT [DIR/CEO]	500	91,815	12.624
29 Sep 2021 - 30 Sep 2021	NIHSIN	ENCIK SOFIYAN BIN YAHYA [DIR/CEO]	3,000	10,367	2.155
24 Sep 2021 - 24 Sep 2021	NIHSIN	ENCIK SOFIYAN BIN YAHYA [DIR/CEO]	2,000	7,367	1.534
24 Sep 2021 - 24 Sep 2021 23 Sep 2021 - 23 Sep 2021	NWP	DATUK CHANG HUAN SOON [SSH] DATUK CHANG HUAN SOON [SSH]	-300 -500	28,390	5.393 5.45
27 Sep 2021 - 28 Sep 2021	NYLEX	DATO' SIEW KA WEI [SSH]	30	100,496	56.053
27 Sep 2021 - 28 Sep 2021	NYLEX	DATO' SIEW KA WEI [DIR/CEO]	30	100,496	56.053
27 Sep 2021 - 27 Sep 2021	OCNCASH	MR TAN SIEW CHIN [SSH]	40	137,429	52.696
27 Sep 2021 - 27 Sep 2021	OCNCASH	MR TAN SIEW CHIN [DIR/CEO]	40	137,429	52.696
27 Sep 2021 - 27 Sep 2021	OCNCASH	MISS CHEN LEE CHEW [SSH]	40	137,429	52.696
23 Sep 2021 - 23 Sep 2021	OKA	JUPITER SUNRISE SDN. BHD. [SSH] MR. GAN BOON KOO @ GAN BOON KILL (DIR/CEO)	52 -7	258,473 240	55.636 0.098
24 Sep 2021 - 24 Sep 2021 24 Sep 2021 - 24 Sep 2021	OKA OMESTI	MR GAN BOON KOO @ GAN BOON KIU [DIR/CEO] MR MONTEIRO GERARD CLAIR [SSH]	1,120	105,731	19.856
24 Sep 2021 - 24 Sep 2021	OMESTI	MR MONTEIRO GERARD CLAIR [DIR/CEO]	1,120	105,731	19.856
29 Sep 2021 - 01 Oct 2021	ОРСОМ	DATO' ONG CHOO MENG [SSH]	13,050	32,144	13.94
27 Sep 2021 - 27 Sep 2021	PANTECH	DATO' CHEW TING LENG [SSH]	800	153,021	19.862
27 Sep 2021 - 27 Sep 2021	PANTECH	DATIN SHUM KAH LIN [SSH]	800	153,021	19.862
27 Sep 2021 - 27 Sep 2021	PANTECH	DATO' CHEW TING LENG [DIR/CEO]	800	153,021	19.862
27 Sep 2021 - 27 Sep 2021 27 Sep 2021 - 27 Sep 2021	PANTECH-WB	CTL CAPITAL HOLDING SDN BHD [SSH] DATO' CHEW TING LENG [DIR/CEO]	800	142,349 4,352	18.477 8.781
21 Sep 2021 - 21 Sep 2021	PASDEC PASDEC	DATO'SRI TEW KIM THIN [DIR/CEO]	2,802	184,958	46.196
27 Sep 2021 - 27 Sep 2021	PAVREIT	EMPLOYEES PROVIDENT FUND BOARD [SSH]	60	293,979	9.638
23 Sep 2021 - 23 Sep 2021	PAVREIT	EMPLOYEES PROVIDENT FUND BOARD [SSH]	13	293,919	9.637
28 Sep 2021 - 28 Sep 2021	PBBANK	EMPLOYEES PROVIDENT FUND BOARD [SSH]	5,000	2,852,947	14.7
27 Sep 2021 - 27 Sep 2021	PBBANK	EMPLOYEES PROVIDENT FUND BOARD (SSH)	5,000	2,847,947	14.67
24 Sep 2021 - 24 Sep 2021 23 Sep 2021 - 23 Sep 2021	PBBANK PBBANK	EMPLOYEES PROVIDENT FUND BOARD [SSH] EMPLOYEES PROVIDENT FUND BOARD [SSH]	6,000 2,470	2,842,947 2,836,947	14.65 14.62
23 Sep 2021 - 23 Sep 2021 22 Sep 2021 - 22 Sep 2021	PBBANK	EMPLOYEES PROVIDENT FUND BOARD [SSH] EMPLOYEES PROVIDENT FUND BOARD [SSH]	5,703	2,836,947	14.62
29 Sep 2021 - 29 Sep 2021	PCCS	MR CHAN CHOW TEK [DIR/CEO]	140	9,596	4.48
29 Sep 2021 - 29 Sep 2021	PCHEM	AMANAHRAYA TRUSTEES BERHAD - AMANAH SAHAM BUMIPUTERA ("ASB") [SSH]	-1,327	435,163	5.44
28 Sep 2021 - 28 Sep 2021	РСНЕМ	EMPLOYEES PROVIDENT FUND BOARD ("EPF BOARD") [SSH]	-4,356	585,279	7.316
28 Sep 2021 - 28 Sep 2021	PCHEM	AMANAHRAYA TRUSTEES BERHAD - AMANAH SAHAM BUMIPUTERA ("ASB") [SSH]	-823	436,489	5.456
27 Sep 2021 - 27 Sep 2021	PCHEM	EMPLOYEES PROVIDENT FUND BOARD ("EPF BOARD") [SSH]	-10,438	589,635	7.37
24 Sep 2021 - 24 Sep 2021	PCHEM	EMPLOYEES PROVIDENT FUND BOARD ("EPF BOARD") [SSH]	-2,554	600,073	7.501
23 Sep 2021 - 23 Sep 2021 22 Sep 2021 - 22 Sep 2021	PCHEM PCHEM	EMPLOYEES PROVIDENT FUND BOARD ("EPF BOARD") [SSH] EMPLOYEES PROVIDENT FUND BOARD ("EPF BOARD") [SSH]	-2,923 -3,021	602,628	7.533 7.569
22 Sep 2021 - 22 Sep 2021 28 Sep 2021 - 28 Sep 2021	PENTA	EMPLOYEES PROVIDENT FUND BOARD ("EPF BOARD") [SSH] EMPLOYEES PROVIDENT FUND BOARD [SSH]	-3,021 276	41,503	7.569 5.827
27 Sep 2021 - 27 Sep 2021	PENTA	EMPLOYEES PROVIDENT FUND BOARD [5311] EMPLOYEES PROVIDENT FUND BOARD [SSH]	276	41,227	5.788
24 Sep 2021 - 24 Sep 2021	PENTA	EMPLOYEES PROVIDENT FUND BOARD [SSH]	705	40,952	5.749
23 Sep 2021 - 23 Sep 2021	PENTA	EMPLOYEES PROVIDENT FUND BOARD [SSH]	1,049	40,247	5.65
22 Sep 2021 - 22 Sep 2021	PENTA	EMPLOYEES PROVIDENT FUND BOARD [SSH]	66	39,198	5.503

Notice Period is 26 Se	Stock Name	Buyer/ Seller Name [Classification]	Bought /(Sold) ['000]	No. of Sha Trade Total	
24 Sep 2021 - 24 Sep 2021	PERMAJU	MISS CHAI WOON YUN [DIR/CEO]	-200	700	0.075
27 Sep 2021 - 27 Sep 2021	PERSTIM	MITSUI & CO. LTD. [SSH]	-11	9,411	7.29
16 Jul 2021 - 16 Jul 2021 30 Sep 2021 - 30 Sep 2021	PETGAS PETGAS	DATO' AHMAD NAZRI BIN ABDULLAH [SSH] KUMPULAN WANG PERSARAAN (DIPERBADANKAN) (KWAP) [SSH]	10,000 -206	22,320	5.15
28 Sep 2021 - 28 Sep 2021	PETGAS	EMPLOYEES PROVIDENT FUND BOARD ("EPF BOARD") [SSH]	210	262,054	13.24
29 Sep 2021 - 29 Sep 2021	PETGAS	KUMPULAN WANG PERSARAAN (DIPERBADANKAN) (KWAP) [SSH]	-190	209,230	10.57
27 Sep 2021 - 27 Sep 2021 28 Sep 2021 - 28 Sep 2021	PETGAS PETGAS	EMPLOYEES PROVIDENT FUND BOARD ("EPF BOARD") [SSH] KUMPULAN WANG PERSARAAN (DIPERBADANKAN) (KWAP) [SSH]	-196	261,844	13.23
24 Sep 2021 - 24 Sep 2021	PETGAS	EMPLOYEES PROVIDENT FUND BOARD ("EPF BOARD") [SSH]	519	261,728	13.22
27 Sep 2021 - 27 Sep 2021	PETGAS	KUMPULAN WANG PERSARAAN (DIPERBADANKAN) (KWAP) [SSH]	-19	209,616	10.59
23 Sep 2021 - 23 Sep 2021	PETGAS	EMPLOYEES PROVIDENT FUND BOARD ("EPF BOARD") [SSH]	18	261,209	13.20
24 Sep 2021 - 24 Sep 2021	PETGAS	KUMPULAN WANG PERSARAAN (DIPERBADANKAN) (KWAP) [SSH]	-72	209,635	10.59
22 Sep 2021 - 22 Sep 2021 30 Sep 2021 - 30 Sep 2021	PETGAS PMETAL	EMPLOYEES PROVIDENT FUND BOARD ("EPF BOARD") [SSH] MR KOON POH MING [DIR/CEO]	501	261,191 679,655	13.2 8.415
30 Sep 2021 - 30 Sep 2021	PMETAL	MR KOON POH MING [SSH]		679,655	8.415
30 Sep 2021 - 30 Sep 2021	PMETAL	MADAM ONG SOO FAN [SSH]		679,655	8.415
29 Sep 2021 - 30 Sep 2021	POHKONG	DATO CHOON YEE SEIONG [SSH]	270	255,884	62.36
29 Sep 2021 - 30 Sep 2021	POHKONG	DATO CHOON YOKE YING [SSH]	270	254,844	62.1
29 Sep 2021 - 30 Sep 2021 29 Sep 2021 - 30 Sep 2021	POHKONG	MR CHOON YEE BIN [SSH] MADAM CHOON NEE SIEW. [SSH]	270	254,720 254,649	62.05
29 Sep 2021 - 30 Sep 2021	POHKONG	ENCIK MOHD ANNUAR CHOON BIN ABDULLAH [SSH]	270	254,577	62.04
29 Sep 2021 - 30 Sep 2021	POHKONG	MADAM CHOON WAN JOO [SSH]	270	254,549	62.03
29 Sep 2021 - 30 Sep 2021	POHKONG	MADAM CHOON CHING YIH [SSH]	270	254,549	62.03
29 Sep 2021 - 30 Sep 2021	POHKONG	MR CHOON YEE FOOK [SSH]	270	254,549	62.03
24 Sep 2021 - 24 Sep 2021 24 Sep 2021 - 24 Sep 2021	POLY	MR FONG WERN SHENG [DIR/CEO] MR FONG WERN SHENG [SSH]	-65 -65	35,055 35,055	21.91
24 Sep 2021 - 24 Sep 2021	POLY	GREEN CLUSTER SDN. BHD. [SSH]	-65	24,258	15.16
28 Sep 2021 - 28 Sep 2021	PPB	EMPLOYEES PROVIDENT FUND BOARD [SSH]	12	177,802	12.49
27 Sep 2021 - 27 Sep 2021	РРВ	EMPLOYEES PROVIDENT FUND BOARD [SSH]	69	177,790	12.49
24 Sep 2021 - 24 Sep 2021	PPB	EMPLOYEES PROVIDENT FUND BOARD [SSH]	219	177,721	12.49
23 Sep 2021 - 23 Sep 2021 22 Sep 2021 - 22 Sep 2021	PPB PPB	EMPLOYEES PROVIDENT FUND BOARD [SSH] EMPLOYEES PROVIDENT FUND BOARD [SSH]	121	177,501 177,380	12.47
29 Sep 2021 - 29 Sep 2021	PRESTAR	ENCIK MD NAHAR BIN NOORDIN [DIR/CEO]	130	1,522	0.444
27 Sep 2021 - 28 Sep 2021	PRESTAR	DATO' TOH YEW PENG [DIR/CEO]	50	131,960	38.45
27 Sep 2021 - 28 Sep 2021	PRESTAR	DATO' TOH YEW PENG [SSH]	50	131,656	38.36
28 Sep 2021 - 28 Sep 2021	QL	EMPLOYEES PROVIDENT FUND BOARD [SSH]	-183	191,912	7.886
27 Sep 2021 - 27 Sep 2021 24 Sep 2021 - 24 Sep 2021	QL QL	EMPLOYEES PROVIDENT FUND BOARD [SSH] EMPLOYEES PROVIDENT FUND BOARD [SSH]	-86 -109	192,095 192,181	7.893
23 Sep 2021 - 23 Sep 2021	QL	CHIA SONG KUN [DIR/CEO]	100	1,003,619	41.23
23 Sep 2021 - 23 Sep 2021	QL	CHIA SONG KUN [SSH]	100	1,003,619	41.23
23 Sep 2021 - 23 Sep 2021	QL	CHIA SEONG POW [SSH]	100	295,862	12.15
23 Sep 2021 - 23 Sep 2021	QL	CHIA SEONG POW [DIR/CEO]	100	295,862	12.15
23 Sep 2021 - 23 Sep 2021 23 Sep 2021 - 23 Sep 2021	QL QL	CHIA SEONG FATT [SSH] CHIA SEONG FATT [DIR/CEO]	100	289,555 289,555	11.89
22 Sep 2021 - 22 Sep 2021	QL	EMPLOYEES PROVIDENT FUND BOARD [SSH]	-92	192,289	7.901
24 Sep 2021 - 24 Sep 2021	RANHILL	TAN SRI HAMDAN MOHAMAD [SSH]		551,471	42.88
24 Sep 2021 - 24 Sep 2021	RANHILL	TAN SRI HAMDAN MOHAMAD [DIR/CEO]		551,471	42.88
24 Sep 2021 - 24 Sep 2021	RANHILL	HAMDAN (L) FOUNDATION [SSH]		421,736	32.79
28 Sep 2021 - 28 Sep 2021 27 Sep 2021 - 27 Sep 2021	RHBBANK	EMPLOYEES PROVIDENT FUND BOARD [SSH] EMPLOYEES PROVIDENT FUND BOARD [SSH]	1,242	1,679,777	41.28
24 Sep 2021 - 24 Sep 2021	RHBBANK	EMPLOYEES PROVIDENT FUND BOARD [SSH]	1,456	1,677,436	41.23
23 Sep 2021 - 23 Sep 2021	RHBBANK	EMPLOYEES PROVIDENT FUND BOARD [SSH]	1,272	1,675,980	41.19
22 Sep 2021 - 22 Sep 2021	RHBBANK	EMPLOYEES PROVIDENT FUND BOARD [SSH]	864	1,674,708	41.16
28 Sep 2021 - 28 Sep 2021	RHONEMA	DR LIM BAN KEONG [SSH]	27	101,277	50.42
28 Sep 2021 - 28 Sep 2021 27 Sep 2021 - 27 Sep 2021	RHONEMA	DR LIM BAN KEONG [DIR/CEO] DR LIM BAN KEONG [SSH]	74	101,277	50.40
27 Sep 2021 - 27 Sep 2021	RHONEMA	DR LIM BAN KEONG [DIR/CEO]	74	101,250	50.40
24 Sep 2021 - 27 Sep 2021	SAB	LEMBAGA TABUNG HAJI [SSH]	-60	17,584	12.8
23 Sep 2021 - 23 Sep 2021	SAB	LEMBAGA TABUNG HAJI [SSH]	-50	17,644	12.8
29 Sep 2021 - 29 Sep 2021	SAM	MR GOH WEE KENG [DIR/CEO]	-50	903	0.667
28 Sep 2021 - 28 Sep 2021 24 Sep 2021 - 24 Sep 2021	SAM	MR GOH WEE KENG [DIR/CEO] MR KOH KOK HOOI [SSH]	-50 29	953 4,348	5.974
23 Sep 2021 - 23 Sep 2021	SAPIND	MR KOH KOK HOOI [SSH]	11	4,319	5.93
29 Sep 2021 - 30 Sep 2021	SCOMI	ENCIK SHAH HAKIM @ SHAHZANIM BIN ZAIN [SSH]	1,001	112,278	10.2
29 Sep 2021 - 30 Sep 2021	SCOMI	ENCIK SHAH HAKIM @ SHAHZANIM BIN ZAIN [DIR/CEO]	1,001	112,278	10.20
28 Sep 2021 - 29 Sep 2021 28 Sep 2021 - 29 Sep 2021	SCOMI SCOMI	ENCIK SHAH HAKIM @ SHAHZANIM BIN ZAIN [DIR/CEO] ENCIK SHAH HAKIM @ SHAHZANIM BIN ZAIN [SSH]	687 687	111,277	10.1
27 Sep 2021 - 27 Sep 2021	SCOMI	ENCIK SHAH HAKIM @ SHAHZANIM BIN ZAIN [SSH]	1,200	110,591	10.1
27 Sep 2021 - 27 Sep 2021	SCOMI	ENCIK SHAH HAKIM @ SHAHZANIM BIN ZAIN [DIR/CEO]	1,200	110,591	10.1
24 Sep 2021 - 24 Sep 2021	SCOMI	ENCIK SHAH HAKIM @ SHAHZANIM BIN ZAIN [SSH]	1,800	109,391	10.0
24 Sep 2021 - 24 Sep 2021	SCOMI	ENCIK SHAH HAKIM @ SHAHZANIM BIN ZAIN [DIR/CEO]	1,800	109,391	10.0
01 Oct 2021 - 01 Oct 2021 01 Oct 2021 - 01 Oct 2021	SEDANIA SEDANIA	DATUK NOOR AZRIN BIN MOHD NOOR [DIR/CEO] DATUK NOOR AZRIN BIN MOHD NOOR [SSH]	30	123,566 123,566	35.5
27 Sep 2021 - 29 Sep 2021	SEM	TAN SRI DATO' SERI VINCENT TAN CHEE YIOUN [SSH]	54	525,132	46.6
23 Sep 2021 - 24 Sep 2021	SEM	TAN SRI DATO' SERI VINCENT TAN CHEE YIOUN [SSH]	150	525,078	46.6
30 Sep 2021 - 30 Sep 2021	SERBADK	DATO DR IR TS MOHD ABDUL KARIM BIN ABDULLAH [SSH]	5,000	783,876	21.1
30 Sep 2021 - 30 Sep 2021	SERBADK	DATO' DR IR TS MOHD ABDUL KARIM BIN ABDULLAH [DIR/CEO]	5,000	783,876	21.1
28 Sep 2021 - 28 Sep 2021 28 Sep 2021 - 28 Sep 2021	SIME	EMPLOYEES PROVIDENT FUND BOARD [SSH] KUMPULAN WANG PERSARAAN (DIPERBADANKAN) [SSH]	-1,000 1,262	611,963 489,267	7.19
21 Sep 2021 - 22 Sep 2021	SIME	EMPLOYEES PROVIDENT FUND BOARD [SSH]	-1,181	612,963	9.01
27 Sep 2021 - 27 Sep 2021	SIMEPLT	EMPLOYEES PROVIDENT FUND BOARD [SSH]	-2,050	1,154,710	16.6
24 Sep 2021 - 24 Sep 2021	SIMEPLT	EMPLOYEES PROVIDENT FUND BOARD [SSH]	-1,267	1,156,760	16.7
23 Sep 2021 - 23 Sep 2021	SIMEPLT	EMPLOYEES PROVIDENT FUND BOARD [SSH]	-2,445	1,158,027	16.7
22 Sep 2021 - 22 Sep 2021 20 Sep 2021 - 21 Sep 2021	SIMEPLT	EMPLOYEES PROVIDENT FUND BOARD [SSH] EMPLOYEES PROVIDENT FUND BOARD [SSH]	-2,229 -4,093	1,160,472 1,162,701	16.8
20 Sep 2021 - 21 Sep 2021 28 Sep 2021 - 28 Sep 2021	SIMEPLT	EMPLOYEES PROVIDENT FUND BOARD [SSH] EMPLOYEES PROVIDENT FUND BOARD [SSH]	-4,093	1,162,701	9.39
27 Sep 2021 - 27 Sep 2021	SKPRES	EMPLOYEES PROVIDENT FUND BOARD [SSH]	-3,208		
24 Sep 2021 - 24 Sep 2021	SKPRES	EMPLOYEES PROVIDENT FUND BOARD [SSH]	-1,260	81,001	5.18
27 Sep 2021 - 27 Sep 2021	SKPRES	KUMPULAN WANG PERSARAAN (DIPERBADANKAN) [SSH]	-700	146,600	9.38
23 Sep 2021 - 23 Sep 2021	SKPRES	EMPLOYEES PROVIDENT FUND BOARD [SSH]	-1,740	82,261	5.26
24 Sep 2021 - 24 Sep 2021 22 Sep 2021 - 22 Sep 2021	SKPRES SKPRES	KUMPULAN WANG PERSARAAN (DIPERBADANKAN) [SSH] EMPLOYEES PROVIDENT FUND BOARD [SSH]	-150 -223	147,300 84,001	5.37
27 Sep 2021 - 29 Sep 2021	SMILE	DATO DR. WONG RUEN YUAN [SSH]	150	129,971	51.90
	SMILE	DATO DR. WONG RUEN YUAN [DIR/CEO]	150	129,971	51.9
7 Sep 2021 - 29 Sep 2021	SIVILE		130	125,571	-

Notice Period is 26 September 2021 - 02 October 2021)					
Effective Change Date	Stock Name	Buyer/ Seller Name [Classification]	Bought / (Sold)	No. of Sha Trade	
Effective Change Date	Stock Name	buyer/ Selier Name [Classification]	['000] Total	Total	% Held
27 Sep 2021 - 29 Sep 2021	SMILE	SMILE-LINK RESOURCES (M) SDN BHD [SSH]	150	112,669	44.995
29 Sep 2021 - 29 Sep 2021	SMTRACK	MR TAN CHEE KEANG [DIR/CEO]	-842	1,445	0.323
28 Sep 2021 - 30 Sep 2021	SNTORIA	DATO GAN KIM LEONG [SSH]	41	300,120	53.816
28 Sep 2021 - 30 Sep 2021	SNTORIA	DATO GAN KIM LEONG [DIR/CEO]	41	300,120	53.816
24 Sep 2021 - 27 Sep 2021 24 Sep 2021 - 27 Sep 2021	SNTORIA	DATO GAN KIM LEONG [DIR/CEO] DATO GAN KIM LEONG [SSH]	28	300,079	53.808
28 Sep 2021 - 28 Sep 2021	SPSETIA	EMPLOYEES PROVIDENT FUND BOARD [SSH]	-349	243,687	5.99
27 Sep 2021 - 27 Sep 2021	SPSETIA	EMPLOYEES PROVIDENT FUND BOARD [SSH]	-111	244,037	5.999
24 Sep 2021 - 24 Sep 2021	SPSETIA	EMPLOYEES PROVIDENT FUND BOARD [SSH]	41	244,148	6.002
23 Sep 2021 - 23 Sep 2021	SPSETIA	EMPLOYEES PROVIDENT FUND BOARD [SSH]	74	244,107	6.001
22 Sep 2021 - 22 Sep 2021	SPSETIA	EMPLOYEES PROVIDENT FUND BOARD [SSH]	-220	244,032	5.999
30 Sep 2021 - 30 Sep 2021	STRAITS	DATO'SRI HO KAM CHOY [SSH]	1,000	139,107	17.817
30 Sep 2021 - 30 Sep 2021 27 Sep 2021 - 27 Sep 2021	STRAITS	DATO' SRI HO KAM CHOY [DIR/CEO] DATO' SRI HO KAM CHOY [DIR/CEO]	1,000	139,107	17.817
27 Sep 2021 - 27 Sep 2021	STRAITS	DATO'SRI HO KAM CHOY [SSH]	1,000	138,107	17.688
27 Sep 2021 - 28 Sep 2021	SUBUR	TAN SRI DATUK SIR DIONG HIEW KING @ TIONG HIEW KING [SSH]	3	72,421	38.459
28 Sep 2021 - 28 Sep 2021	SUBUR	MR TIONG KIONG KING [DIR/CEO]	-416		
24 Sep 2021 - 24 Sep 2021	SUBUR	TAN SRI DATUK SIR DIONG HIEW KING @ TIONG HIEW KING [SSH]	0.07	72,418	38.457
27 Sep 2021 - 27 Sep 2021	SUNREIT	EMPLOYEES PROVIDENT FUND BOARD [SSH]	210	523,469	15.28
24 Sep 2021 - 24 Sep 2021	SUNREIT	EMPLOYEES PROVIDENT FUND BOARD [SSH]	147	523,259	15.28
23 Sep 2021 - 23 Sep 2021	SUNREIT	EMPLOYEES PROVIDENT FUND BOARD [SSH]	1	523,112	15.27
28 Sep 2021 - 28 Sep 2021	SUNWAY	EMPLOYEES PROVIDENT FUND BOARD (SSH)	36	411,547	8.42
24 Sep 2021 - 24 Sep 2021	SUNWAY	EMPLOYEES PROVIDENT FUND BOARD [SSH]	-571	411,510	8.42
23 Sep 2021 - 23 Sep 2021 22 Sep 2021 - 22 Sep 2021	SUNWAY	EMPLOYEES PROVIDENT FUND BOARD [SSH] EMPLOYEES PROVIDENT FUND BOARD [SSH]	-571 -457	412,081 412,652	8.43
24 Sep 2021 - 24 Sep 2021	SUNWAY-PA	TAN SRI DATO' SERI DR JEFFREY CHEAH FOOK LING AO [DIR/CEO]	13,903	629,745	64.406
24 Sep 2021 - 24 Sep 2021	SUNWAY-PA	MADAM SARENA CHEAH YEAN TIH [DIR/CEO]	13,903	628,916	64.32
29 Sep 2021 - 29 Sep 2021	SYSCORP	MR LING CHIONG SIENG [SSH]	-400	664,678	55.389
28 Sep 2021 - 28 Sep 2021	SYSCORP	MR LING CHIONG SIENG [SSH]	-87	665,078	55.423
28 Sep 2021 - 28 Sep 2021	TAKAFUL	EMPLOYEES PROVIDENT FUND BOARD [SSH]	-293	43,553	5.212
24 Sep 2021 - 24 Sep 2021	TAKAFUL	EMPLOYEES PROVIDENT FUND BOARD [SSH]	-138	43,846	5.247
23 Sep 2021 - 23 Sep 2021	TAKAFUL	EMPLOYEES PROVIDENT FUND BOARD [SSH]	-116	43,985	5.264
22 Sep 2021 - 22 Sep 2021	TAKAFUL	EMPLOYEES PROVIDENT FUND BOARD [SSH]	-140	44,101	5.278
24 Sep 2021 - 24 Sep 2021 27 Sep 2021 - 27 Sep 2021	TANCO	MR CHUNG CHEE YANG [SSH] DATO' (DR) KHOR SWEE WAH @ KOH BEE LENG [DIR/CEO]	7,200	83,741 322,659	5.006 49.475
27 Sep 2021 - 27 Sep 2021	TCHONG	DATO' TAN HENG CHEW [DIR/CEO]	6	322,659	49.476
27 Sep 2021 - 27 Sep 2021	TCHONG	DATO TAN HENG CHEW [SSH]	6	308,098	47.243
22 Sep 2021 - 24 Sep 2021	TCHONG	DATO' (DR) KHOR SWEE WAH @ KOH BEE LENG [DIR/CEO]	12	322,653	49.474
22 Sep 2021 - 24 Sep 2021	TCHONG	DATO' TAN HENG CHEW [DIR/CEO]	12	322,653	49.475
22 Sep 2021 - 24 Sep 2021	TCHONG	DATO'TAN HENG CHEW [SSH]	12	308,092	47.242
29 Sep 2021 - 29 Sep 2021	TECHBND	MR LEE SENG THYE [DIR/CEO]	-50,000	92,823	37.602
29 Sep 2021 - 29 Sep 2021	TECHBND	MR LEE SENG THYE [SSH]	-50,000	92,823	37.602
29 Sep 2021 - 29 Sep 2021	TECHBND	SONICBOND SDN. BHD. [SSH]	-50,000	90,573	36.691
29 Sep 2021 - 29 Sep 2021 28 Sep 2021 - 28 Sep 2021	TECHNAX	DATUK LIM CHIH LI @ LIN ZHILI [DIR/CEO] EMPLOYEES PROVIDENT FUND BOARD [SSH]	-3,000	967,018	16.89
27 Sep 2021 - 27 Sep 2021	TENAGA	EMPLOYEES PROVIDENT FUND BOARD [SSH]	-3,000	970,018	16.94
28 Sep 2021 - 28 Sep 2021	TENAGA	KUMPULAN WANG PERSARAAN (DIPERBADANKAN) [SSH]	1,000	423,514	7.4
24 Sep 2021 - 24 Sep 2021	TENAGA	EMPLOYEES PROVIDENT FUND BOARD [SSH]	-3,000	973,018	16.99
23 Sep 2021 - 23 Sep 2021	TENAGA	EMPLOYEES PROVIDENT FUND BOARD [SSH]	-3,000	976,018	17.05
24 Sep 2021 - 24 Sep 2021	TENAGA	KUMPULAN WANG PERSARAAN (DIPERBADANKAN) [SSH]	1,000	422,514	7.38
22 Sep 2021 - 22 Sep 2021	TENAGA	EMPLOYEES PROVIDENT FUND BOARD [SSH]	-4,576	979,018	17.1
22 Sep 2021 - 24 Sep 2021	TFP	DATUK CHU BOON TIONG [DIR/CEO]	6,900	6,900	1.218
28 Sep 2021 - 28 Sep 2021	TIMECOM	EMPLOYEES PROVIDENT FUND BOARD [SSH]	406	201,989	11.064
29 Sep 2021 - 29 Sep 2021 27 Sep 2021 - 27 Sep 2021	TIMECOM	KUMPULAN WANG PERSARAAN (DIPERBADANKAN) ("KWAP") [SSH] EMPLOYEES PROVIDENT FUND BOARD [SSH]	203	92,435	5.063 11.042
2/ Sep 2021 - 2/ Sep 2021 24 Sep 2021 - 24 Sep 2021	TIMECOM	EMPLOYEES PROVIDENT FUND BOARD [SSH] EMPLOYEES PROVIDENT FUND BOARD [SSH]	-429	201,584	11.042
23 Sep 2021 - 23 Sep 2021	TIMECOM	EMPLOYEES PROVIDENT FUND BOARD [SSH]	602	201,755	11.051
22 Sep 2021 - 22 Sep 2021	TIMECOM	EMPLOYEES PROVIDENT FUND BOARD [SSH]	236	201,153	11.018
27 Sep 2021 - 27 Sep 2021	TITIJYA	DATO' FAIZAL BIN ABDULLAH [DIR/CEO]	3,000	3,000	0.235
30 Sep 2021 - 30 Sep 2021	тм	KUMPULAN WANG PERSARAAN (DIPERBADANKAN) [SSH]	-289	381,112	10.099
28 Sep 2021 - 28 Sep 2021	ТМ	EMPLOYEE PROVIDENT FUND BOARD (EPF BOARD) [SSH]	1,015	669,209	17.733
29 Sep 2021 - 29 Sep 2021	TM	KUMPULAN WANG PERSARAAN (DIPERBADANKAN) [SSH]	371	381,401	10.107
27 Sep 2021 - 27 Sep 2021	TM	EMPLOYEE PROVIDENT FUND BOARD (EPF BOARD) [SSH]	1,000	668,194	17.707
28 Sep 2021 - 28 Sep 2021	TM	KUMPULAN WANG PERSARAAN (DIPERBADANKAN) [SSH]	1,000	381,029	10.097
24 Sep 2021 - 24 Sep 2021 27 Sep 2021 - 27 Sep 2021	тм	EMPLOYEE PROVIDENT FUND BOARD (EPF BOARD) [SSH] KUMPULAN WANG PERSARAAN (DIPERBADANKAN) [SSH]	561	668,134 380,029	17.705
	TM	KUMPULAN WANG PERSARAAN (DIPERBADANKAN) (SSH)	-120	379,461	10.071
24 Sep 2021 - 24 Sep 2021		EMPLOYEE PROVIDENT FUND BOARD (EPF BOARD) [SSH]	300	667,573	17.69
24 Sep 2021 - 24 Sep 2021 22 Sep 2021 - 22 Sep 2021	TM				
	TOCEAN	DIGITAL PLANNERS SDN BHD [SSH]	20,000	20,000	30.723
22 Sep 2021 - 22 Sep 2021		DIGITAL PLANNERS SDN BHD [SSH] DATO SYED BUDRIZ PUTRA JAMALULLAIL [SSH]	20,000	20,000	30.723
22 Sep 2021 - 22 Sep 2021 28 Sep 2021 - 28 Sep 2021	TOCEAN				
22 Sep 2021 - 22 Sep 2021 28 Sep 2021 - 28 Sep 2021 28 Sep 2021 - 28 Sep 2021	TOCEAN	DATO SYED BUDRIZ PUTRA JAMALULLAIL [SSH]	20,000	20,000	30.723
22 Sep 2021 - 22 Sep 2021 28 Sep 2021 - 28 Sep 2021	TOCEAN TOCEAN TOCEAN	DATO SYED BUDRIZ PUTRA JAMALULLAIL [SSH] ENFRASYS CONSULTING SDN BHD [SSH]	20,000	20,000	30.723 30.723

Effective Change Date	Stock Name	ck Name Buyer/ Seller Name [Classification]			res After ['000]
			['000] Total	Total	% Held
23 Sep 2021 - 23 Sep 2021	TOPGLOV	EMPLOYEES PROVIDENT FUND BOARD [SSH]	-319	483,435	6.038
22 Sep 2021 - 22 Sep 2021	TOPGLOV	EMPLOYEES PROVIDENT FUND BOARD [SSH]	-1,019	483,754	6.042
01 Oct 2021 - 01 Oct 2021	TSH	KELVIN TAN AIK PEN [DIR/CEO]	250	239,849	17.378
30 Sep 2021 - 30 Sep 2021	TSH	KELVIN TAN AIK PEN [SSH]	250	239,599	17.36
28 Sep 2021 - 28 Sep 2021	TSH	EMPLOYEES PROVIDENT FUND BOARD [SSH]	-20	95,621	6.928
30 Sep 2021 - 30 Sep 2021	TSH	KELVIN TAN AIK PEN [DIR/CEO]	250	239,599	17.36
29 Sep 2021 - 29 Sep 2021	TSH	KELVIN TAN AIK PEN [SSH]	250	239,349	17.342
29 Sep 2021 - 29 Sep 2021	TSH	KELVIN TAN AIK PEN [DIR/CEO]	250	239,349	17.342
28 Sep 2021 - 28 Sep 2021	TSH	KELVIN TAN AIK PEN [SSH]	250	239,099	17.324
24 Sep 2021 - 24 Sep 2021	TSH	EMPLOYEES PROVIDENT FUND BOARD [SSH]	293	95,641	6.93
28 Sep 2021 - 28 Sep 2021	TSH	KELVIN TAN AIK PEN [DIR/CEO]	250	239,099	17.324
27 Sep 2021 - 27 Sep 2021	TSH	KELVIN TAN AIK PEN [SSH]	250	238,849	17.306
23 Sep 2021 - 23 Sep 2021	TSH	EMPLOYEES PROVIDENT FUND BOARD [SSH]	2,512	95,348	6.908
27 Sep 2021 - 27 Sep 2021	TSH	KELVIN TAN AIK PEN [DIR/CEO]	250	238,849	17.306
24 Sep 2021 - 24 Sep 2021	TSH	KELVIN TAN AIK PEN [SSH]	250	238,599	17.288
22 Sep 2021 - 22 Sep 2021	TSH	EMPLOYEES PROVIDENT FUND BOARD [SSH]	350	92,836	6.726
30 Sep 2021 - 01 Oct 2021	UCREST	MR THONG KOOI PIN [DIR/CEO]	-500	1,500	0.241
29 Sep 2021 - 30 Sep 2021	UMCCA	MR TEE CHENG HUA [DIR/CEO]	4	41,580	19.822
27 Sep 2021 - 28 Sep 2021	UMCCA	MR TEE CHENG HUA [DIR/CEO]	36	41,576	19.82
28 Sep 2021 - 29 Sep 2021	UMCCA	MR TEE CHENG HUA [DIR/CEO]	36	41,576	19.82
28 Sep 2021 - 28 Sep 2021	UMW	EMPLOYEES PROVIDENT FUND BOARD [SSH]	-20	153,359	13.127
27 Sep 2021 - 27 Sep 2021	UMW	EMPLOYEES PROVIDENT FUND BOARD [SSH]	-6	153,380	13.129
24 Sep 2021 - 24 Sep 2021	UMW	KUMPULAN WANG PERSARAAN (DIPERBADANKAN) (KWAP) [SSH]	133	104,146	8.914
27 Sep 2021 - 27 Sep 2021	UOADEV	EMPLOYEES PROVIDENT FUND BOARD ("EPF BOARD") [SSH]	27	240,999	10.359
22 Sep 2021 - 22 Sep 2021	UOADEV	EMPLOYEES PROVIDENT FUND BOARD ("EPF BOARD") [SSH]	99	240,972	10.358
28 Sep 2021 - 28 Sep 2021	UOAREIT	EMPLOYEES PROVIDENT FUND BOARD ("EPF BOARD") [SSH]	3	65,511	9.697
23 Sep 2021 - 23 Sep 2021	UOAREIT	EMPLOYEES PROVIDENT FUND BOARD ("EPF BOARD") [SSH]	21	65,508	9.696
28 Sep 2021 - 28 Sep 2021	UTDPLT	EMPLOYEES PROVIDENT FUND BOARD [SSH]	-45	53,528	12.905
29 Sep 2021 - 29 Sep 2021	UTDPLT	MR R. NADARAJAN [DIR/CEO]	8	169	0.04
27 Sep 2021 - 27 Sep 2021	UTDPLT	EMPLOYEES PROVIDENT FUND BOARD [SSH]	-5	53,574	12.916
24 Sep 2021 - 24 Sep 2021	UTDPLT	EMPLOYEES PROVIDENT FUND BOARD [SSH]	-2	53,579	12.917
23 Sep 2021 - 23 Sep 2021	UTDPLT	EMPLOYEES PROVIDENT FUND BOARD [SSH]	-6	53,581	12.918
22 Sep 2021 - 22 Sep 2021	UTDPLT	EMPLOYEES PROVIDENT FUND BOARD [SSH]	-126	53,587	12.919
29 Sep 2021 - 29 Sep 2021	VS	MR BEH CHERN WEI [DIR/CEO]	-77	132,317	3.467
28 Sep 2021 - 28 Sep 2021	VS	EMPLOYEES PROVIDENT FUND BOARD [SSH]	-6,720	202,034	5.294
29 Sep 2021 - 29 Sep 2021	VS	KUMPULAN WANG PERSARAAN [SSH]	2,000	348,543	9.133
27 Sep 2021 - 27 Sep 2021	VS	EMPLOYEES PROVIDENT FUND BOARD [SSH]	-1,612	208,753	5.47
28 Sep 2021 - 28 Sep 2021	VS	KUMPULAN WANG PERSARAAN [SSH]	-1,706	346,543	9.081
28 Sep 2021 - 28 Sep 2021	VS	DATIN LING SOK MOOI [SSH]		192,923	5.055
28 Sep 2021 - 28 Sep 2021	VS	DATUK GAN SEM YAM [DIR/CEO]		192,923	5.055
28 Sep 2021 - 28 Sep 2021	VS	DATUK GAN SEM YAM [SSH]		192,923	5.055
27 Sep 2021 - 29 Sep 2021	VS	MR BEH CHERN WEI [DIR/CEO]	-2,450	132,394	3.469
24 Sep 2021 - 24 Sep 2021	VS	EMPLOYEES PROVIDENT FUND BOARD [SSH]	9,810	210,365	5.512
23 Sep 2021 - 23 Sep 2021	VS	EMPLOYEES PROVIDENT FUND BOARD [SSH]	1,109	200,555	5.255
24 Sep 2021 - 24 Sep 2021	VS	KUMPULAN WANG PERSARAAN [SSH]	3,652	348,249	9.142
28 Sep 2021 - 28 Sep 2021	VS-WB	MR GAN PEE YONG [DIR/CEO]	-328	3,937	0.517
28 Sep 2021 - 28 Sep 2021	VS-WB	DATO GAN TIONG SIA [DIR/CEO]	320	7,700	1.011
27 Sep 2021 - 27 Sep 2021	VS-WB	MR GAN PEE YONG [DIR/CEO]	-88	4,265	0.56
27 Sep 2021 - 27 Sep 2021	WARISAN	DATO'TAN HENG CHEW [DIR/CEO]	7	35,298	54.221
27 Sep 2021 - 27 Sep 2021	WARISAN	DATO'TAN HENG CHEW [SSH]	7	32,302	49.62
27 Sep 2021 - 27 Sep 2021 27 Sep 2021 - 28 Sep 2021	WIDETEC	MR WONG THEAN SOON [SSH]	,	14,331	32.021
27 Sep 2021 - 28 Sep 2021	WIDETEC	ASIA INTERNET HOLDINGS SDN BHD [SSH]	-330	9,024	20.164
	WIDETEC	DISTINCT RICH SDN BHD (SSH)	-530	7,501	16.76
27 Sep 2021 - 28 Sep 2021	WPRTS		-550		
30 Sep 2021 - 30 Sep 2021		KUMPULAN WANG PERSARAAN (DIPERBADANKAN) [SSH]		197,651	5.796
28 Sep 2021 - 28 Sep 2021	WPRTS	EMPLOYEES PROVIDENT FUND BOARD [SSH]	346	217,155	6.368
29 Sep 2021 - 29 Sep 2021	WPRTS	KUMPULAN WANG PERSARAAN (DIPERBADANKAN) [SSH]	70	197,587	5.794
27 Sep 2021 - 27 Sep 2021	WPRTS	EMPLOYEES PROVIDENT FUND BOARD [SSH]		216,809	6.358
28 Sep 2021 - 28 Sep 2021	WPRTS	KUMPULAN WANG PERSARAAN (DIPERBADANKAN) [SSH]	206	197,517	5.792
24 Sep 2021 - 24 Sep 2021	WPRTS	EMPLOYEES PROVIDENT FUND BOARD [SSH]	123	216,362	6.345
27 Sep 2021 - 27 Sep 2021	WPRTS	KUMPULAN WANG PERSARAAN (DIPERBADANKAN) [SSH]	96	197,311	5.786
23 Sep 2021 - 23 Sep 2021	WPRTS	EMPLOYEES PROVIDENT FUND BOARD [SSH]	397	216,239	6.341
24 Sep 2021 - 24 Sep 2021	WPRTS	KUMPULAN WANG PERSARAAN (DIPERBADANKAN) [SSH]	26	197,215	5.783
22 Sep 2021 - 22 Sep 2021	WPRTS	EMPLOYEES PROVIDENT FUND BOARD [SSH]	-256	215,842	6.33
24 Sep 2021 - 24 Sep 2021	XL	DATO' NG JET HEONG [DIR/CEO]	-2,726	105 ==	0.77
30 Sep 2021 - 30 Sep 2021	YINSON	KUMPULAN WANG PERSARAAN (DIPERBADANKAN) [SSH]	45	103,559	9.725
28 Sep 2021 - 28 Sep 2021	YINSON	EMPLOYEES PROVIDENT FUND BOARD [SSH]	-251	187,460	17.604
28 Sep 2021 - 28 Sep 2021	YINSON	KUMPULAN WANG PERSARAAN (DIPERBADANKAN) [SSH]	165	103,513	9.721
24 Sep 2021 - 24 Sep 2021	YINSON	EMPLOYEES PROVIDENT FUND BOARD [SSH]	689	187,711	17.627
23 Sep 2021 - 23 Sep 2021	YINSON	EMPLOYEES PROVIDENT FUND BOARD [SSH]	1,210	187,022	17.563
24 Sep 2021 - 24 Sep 2021	YINSON	KUMPULAN WANG PERSARAAN (DIPERBADANKAN) [SSH]	133	103,348	9.705
22 Sep 2021 - 22 Sep 2021	YINSON	EMPLOYEES PROVIDENT FUND BOARD [SSH]	278	185,812	17.449
23 Sep 2021 - 23 Sep 2021	YTL	DATO' YEOH SOO MIN [DIR/CEO]	800	58,597	0.535
					_

Disclaimer: The Information in Insider Activity is extracted from www.shareinvestor.com/fundamental/insider trades. The information on this page is provided as a service to readers. It does not constitute financial advice and/or any investment recommendations. We assume no liability for damages resulting from or arising out of the use of such information. Whilst every effort is made to ensure accuracy, the information presented is not the official record of shareholder filings. Readers are advised to read the original filings on the Bursa Malaysia website at www.bursamalaysia.com







Bonia Corporation Berhad

The Board of Directors of Bonia Corporation Berhad (BONIA) wishes to inform that the Company will seek its shareholders' approval for the proposed renewal of shareholders' mandate to enable Bonia Corporation Berhad to purchase up to 10% of its total number of issued shares at the forthcoming Thirtieth Annual General Meeting.





Freight Management Holdings **Berhad**

The Board of Directors of Freight Management Holdings Berhad (FREIGHT) wishes to announce that FM Global Logistics Ventures Sdn Bhd, an indirect wholly-owned subsidiary of the Company has entered into a Stock Purchase Agreement with several independent third parties to acquire the entire issued and outstanding shares of capital stock of Inter-Orient Services, Inter-Orient Corporation and Noble Shipping Corporation collectively referred to as the IOS Companies, for a total cash consideration of USD2,200,000 (equivalent to approximately RM9,196,000 based on the exchange rate of USD1:RM4.18 as at 4 October 2021), subject to the terms and conditions as stipulated in the Stock Purchase Agreement. Upon the completion of the Acquisition, Inter-Orient Services, Inter-Orient Corporation and Noble Shipping Corporation will become wholly-owned subsidiary companies of FM Global Logistics Ventures Sdn. Bhd.



KKB Engineering **Berhad**

KKB Engineering Berhad (KKB) is pleased to announce that its subsidiary, OceanMight Sdn. Bhd. has entered into a Memorandum of Understanding with Samsung Engineering Co., LTD., a

company duly incorporated under the laws of the Republic of Korea, for both parties to cooperate and collaborate with each other in the preparation, submission and negotiation of tenders for projects worldwide which may involve specialized scope of work and supply. The Memorandum Of Understanding shall be valid for 2 years subjected to the terms of the Memorandum Of Understanding.



KPJ Healthcare Berhad

KPJ Healthcare Berhad (KPJ) wish to clarify to the article titled "RM5.4b valuation tag for KPJ Healthcare" that was published in the media platforms, on possible privatisation of KPJ Healthcare. The Company has not received any notification for privatisation proposal from any party todate.



Titijayaland Berhad

The Board of Directors of Titijayaland Berhad (TITIJYA) wishes to announce the financial assistance provided by its wholly-owned moneylending subsidiary, Titijaya Capital Sdn. Bhd., pursuant to its ordinary course of business for the quarter ended 30 September 2021.



Disclaimer: The information in the Investor Relations page is extracted from individual companies' announcements in www.bursamalaysia com. The information on this page is provided as a service to readers. We assume no liability for damages resulting from or arising out of the use of such information. Whilst every effort is made to ensure accuracy, the information presented has been simplified for your reading pleasure. Readers are advised to read the original and complete filings on the Bursa Malaysia website at https://www.bursamalaysia.com/market information/announcements/company announcement



Over 5 trading days







NASDAQ (USD)

Top Gainers				
Name	Last Done	Change Over 5 Days	52 Weeks High	52 Weeks Low
MICROSTRATEGY	692.790	+114.390	1,315.000	149.230
ALPHABET INC (GOOG.NQ)	2,783.710	+54.460	2,936.410	1,436.000
ALPHABET INC (GOOGL.NQ)	2,784.500	+53.640	2,925.075	1,433.230
AMERCO	694.650	+39.320	677.340	345.190
CREDIT ACCEPTANCE CORPORATION	622.040	+36.740	671.120	266.740

Top Losers				
Name	Last Done	Change Over 5 Days	52 Weeks High	52 Weeks Low
MERCADOLIBRE INC	1,554.040	-125.360	2,020.000	1,085.010
MODERNA INC	309.360	-75.500	497.490	65.490
REGENERON PHARMACEUTICALS INC	552.020	-53.160	686.620	441.000
NOVAVAX INC	165.680	-41.630	331.680	76.591
EQUINIX INC	766.490	-23.640	885.260	586.730

NYSE (USD)

Top Gainers

Name	Last Done	Change Over 5 Days	52 Weeks High	52 Weeks Low
BERKSHIRE HATHAWAY INC	425,431.000	+10553.030	445,000.000	297,817.000
NVR INC	4,869.780	+75.700	5,332.080	3,868.009
MARKEL CORP	1,255.050	+59.920	1,288.000	913.040
SHOPIFY INC	1,398.500	+42.720	1,650.000	875.000
SILVERGATE CAPITAL CORPORATION	151.720	+36.220	187.864	15.110

Top Losers

Name	Last Done	Change Over 5 Days	52 Weeks High	52 Weeks Low
CHEMED CORP	420.480	-44.640	560.000	417.410
TEXAS PACIFIC LAND CORPORATION	1,185.880	-23.480	1,773.950	439.050
CARVANA CO	285.310	-17.520	376.830	179.240
RH	652.480	-14.430	744.560	330.640
HOVNANIAN ENTERPRISES INC	83.600	-12.790	146.340	30.050

IDX (Rupiah)

Top Gainers	
Name	Last Don

Name	Last Done	Change Over 5 Days	52 Weeks High	52 Weeks Low
DIAN SWASTATIKA SENTOSA TBK	24,725.000	+7225.000	22,500.000	12,775.000
INDO TAMBANGRAYA MEGAH TBK.	23,875.000	+3075.000	27,000.000	8,000.000
GUDANG GARAM TBK.	34,750.000	+2200.000	49,975.000	29,925.000
SOLUSI TUNAS PRATAMA TBK.	15,225.000	+2025.000	4,850.000	2,800.000
M CASH INTEGRASI TBK.	11,500.000	+1300.000	15,000.000	1,910.000

Top Losers

Name	Last Done	Change Over 5 Days	52 Weeks High	52 Weeks Low
BANK JAGO TBK.	13,125.000	-1,975.000	19,050.000	2,147.961
SILOAM INTERNATIONAL HOSPITALS TBK.	8,700.000	-1,100.000	11,150.000	4,520.000
HARUM ENERGY TBK.	8,250.000	-1,050.000	9,575.000	1,550.000
MULTISTRADA ARAH SARANA TBK.	5,550.000	-925.000	7,300.000	545.000
NFC INDONESIA TBK.	9,175.000	-875.000	2,990.000	1,130.000

SET (Thai Baht)

Top Gainers

Name	Last Done	Change Over 5 Days	52 Weeks High	52 Weeks Low
AEONTS	197.500	+15.500	276.000	118.000
KBANK	141.500	+8.000	153.000	70.000
RAM	154.500	+5.500	170.000	135.500
COM7	72.000	+4.750	78.250	36.250
EGCO	178.500	+4.500	226.000	163.500

Top Losers

Name	Last Done	Change Over 5 Days	52 Weeks High	52 Weeks Low
GYT	185.500	-38.500	260.000	185.500
DELTA	450.000	-20.000	838.000	162.000
MEGA	44.750	-5.250	53.000	30.750
JTS	48.750	-4.000	67.000	1.810
HANA	75.250	-3.750	84.000	33.250

HKEX (HKD)

Top Gainers

· · · · · · · · · · · · · · · · · · ·				
Name	Last Done	Change Over 5 Days	52 Weeks High	52 Weeks Low
BILIBILI-SW	524.500	+17.500	1,052.000	471.000
TRIP.COM-S	248.000	+13.200	326.000	185.700
TENCENT	471.400	+10.000	775.500	412.200
YUM CHINA-S	470.000	+9.400	544.000	404.200
GANFENGLITHIUM	146.400	+8.000	185.000	41.600

Top Losers				
Name	Last Done	Change Over 5 Days	52 Weeks High	52 Weeks Low
CANSINOBIO-B	226.800	-48.200	450.000	141.200
ZAI LAB-SB	810.500	-28.500	1,509.000	624.000
HEARTCARE-B	105.100	-16.900	147.500	95.000
BEIGENE	208.000	-13.000	278.600	130.400
PHARMARON	173,900	-12.400	212.000	92.500

SGX (SGD)

Top Gainers

- P				
Name	Last Done	Change Over 5 Days	52 Weeks High	52 Weeks Low
JARDINE C&C	21.030	+1.650	23.880	17.630
AZEUS	5.910	+0.930	6.400	1.300
UOB	26.210	+0.360	27.010	18.960
FIRST RESOURCES	1.840	+0.210	1.910	1.190
MEMIONTEC	0.725	+0.185	0.750	0.185

Top Losers

. op 2000.0				
Name	Last Done	Change Over 5 Days	52 Weeks High	52 Weeks Low
SGX	9.530	-0.450	12.130	8.520
IFAST	9.070	-0.340	10.100	2.480
NANOFILM	3.880	-0.290	6.670	2.750
VENTURE	17.700	-0.270	21.210	17.370
FRENCKEN	2.140	-0.180	2.520	0.930