

ISSUE 163 FRIDAY 30 JUNE 2023



<section-header>

- 04 LEADERBOARD
- 06 SHARIAH HOT STOCKS
- 07 COMPANY SPOTLIGHT
- 08 SHARIAH MOMENTUM UP STOCKS
- 10 NON SHARIAH HOT STOCKS

- 12 UP TRENDING STOCKS
- 14 VALUE STOCKS
- 16 GROWTH STOCKS
- 18 DIVIDEND STOCKS
- 19 BROKERS' CALL
- 20 LONG COMPANIES

22 MARKET SENTIMENTS

20 556

- 25 REGIONAL MARKETS
- 26 FROM THE OBSERVER
- **30 INSIDER ACTIVITY**
- **33 INVESTOR RELATIONS**
- 39 CAREERS AT SHAREINVESTOR



INVESTOR PLATFORMS

Director Darren Chong darren.chong@shareinvestor.com

Business Development Manager Jay Cheong jay.cheong.@shareinvestor.com

Senior Executive Daniel Wong daniel.wong@shareinvestor.com

Executive Farah Azwani farah.azwani@shareinvestor.com

Executive Tan Yong Sheng yongsheng.tan@shareinvestor.com

ADMIN & OPERATIONS

Senior Executive Watie Nordin watie.nordin@shareinvestor.com

Executive Silas Emmanuel Joseph silas.joseph@shareinvestor.com

INVESTOR RELATIONS

Group Managing Director & Publisher Edward Stanislaus edward@shareinvestor.com

Director Elizabeth Tan elizabeth.tan@shareinvestor.com

Senior Manager Letticia Wong letticia.wong@shareinvestor.com

PROCESS AUTOMATION & DATA ANALYTICS

Data Analyst Nickson Aw

SHAREINVESTOR HOLDINGS BOARD OF DIRECTORS

Chairman Group CEO Group COO Group CFO Group MD

- Patrick DanielChristopher Lee
- | Lim Dau Hee
- | Teo Siew May
 - Shanison Lin

<complex-block>

ShareInvestor Malaysia Sdn. Bhd. (200001023956) (526564-M)

Unit No. DF2-07-03A. Level 7, Persoft Tower, 6B Persiaran Tropicana, 47410 Petaling Jaya, Selangor Darul Ehsan.

Hotline : 603 7803 1791 Mobile : 011 6343 8939 Website : www.ShareInvestor.com.my www.ShareInvestorHoldings.com www.Facebook.com/ShareInvestorMalaysia

ADVERTISEMENT ENQUIRY

XTRA

A true icon lasts. A true icon evolves.

Since 2002, **Okamura Contessa** has set the standard for seating in office spaces around the world.

Contessa unites the flowing, organic lines and charm of the original with new engineering and functionality. With more color options for the mesh, fabric, and frame. All to meet the demands of the modern work style.

Contessa is the evolution of an icon — for the workplace of today, and of tomorrow.

OKAMUIA X



HYBRID SEMINAR

2023/24 FSMOne & Recommended Unit Trusts Seminar



Topic: Navigate the Waves with a Resilient Vessel

Mr Kevin Khaw Khai Sheng FSMOne Research Analyst



Topic: Climbing the Wall of Worry: An Asian Perspective

Mr Woo Mun Thye. Head of Investment Services Principal Asset Management Berhad



Topic: Exploring Asia's Fixed Income Landscape: Navigating Opportunities and Risks

Ms Esther Teo, CFA. Senior Director, Fixed Income AHAM Asset Management Berhad



Topic: Market Outlook for 2H 2023: Investing in Uncertain Times

Mr Marvin Khor Tze-Chao, Portfolio Manager, Investment Kenanga Investors Berhad



Topic: 2023 Bull In A China Shop: A Story of Re-Opening and Recovery

Mr Tan Jee Toon, CFA, Chief Investment Officer, Asia Pacific Equities RHB Asset Management Singapore



Topic: Asia Poised to Drive Global Growth

Mr Yap Chee Ken. Head of Investment Services Eastspring Investments Berhad



Topic: Malaysia Equities: The Future belongs to The Optimists

Mr Tan Gan Leong, Senior Fund Manager KAF Investment Funds Berhad



Topic: Discover Themes in A World of Constant Disruption

Ms Penny Leong, Vice President, Retail Distribution, South East Asia Allianz Global Investors Investment Manager of the Manulife's Target Fund





8 JULY 2023 (SAT) 8.45AM - 5.20PM

One World Hotel, PJ JASMINE JUNIOR BALLROOM, LEVEL C

Visit www.fsmone.com.my for more info.

LEADERBOARD

www.shareinvestor.com - market data at your fingertips



ShareInvestor WebPro (www.shareinvestor.com/my) Prices > Stock Prices > Bursa > click Stocks tab

- mouse over Ranking > select Top Active > all Shariah stocks are denoted with an [S] > mouse over Column Layout > select Edit Customs > select Name > select Volume > select Last Done Price > Mouse Over Column Layout > select Custom
- mouse over Ranking > select Top Turnover > all Shariah stocks are denoted with an [S] > mouse over Column Layout > select Edit Customs > select Name > select Last Done Price > select Value > Mouse Over Column Layout > select Custom

Shariah Top Actives (as at Wednesday)

Name	Price (RM)	Volume
BORNOIL [S]	0.015	4,116,431.000
MYEG [S]	0.755	1,525,439.000
FITTERS [S]	0.040	1,170,207.000
SCIB [S]	0.450	775,075.000
CLASSITA [S]	0.095	706,086.000
BAHVEST [S]	0.215	613,605.000
TWL [S]	0.035	453,144.000
JADEM [S]	0.210	331,566.000
DXN [S]	0.715	318,317.000
WIDAD [S]	0.420	298,205.000

Top Gainers (over 5 Trading days as at Wednesday)

Name	Price (RM)	Change (RM)
UTDPLT	15.360	+0.360
KLK	22.160	+0.340
SLIC	0.685	+0.300
EWEIN	1.100	+0.290
INFOM	1.870	+0.290
GAMUDA	4.480	+0.260
АРВ	2.460	+0.230
HLIND	9.000	+0.200
RAPID	21.380	+0.200
HLBANK	18.900	+0.160

Top Losers (over 5 Trading days as at Wednesday)

Name	Price (RM)	Change (RM)
DLADY	22.520	-1.480
HEIM	26.120	-0.840
PETDAG	21.940	-0.560
HEXTECH	26.220	-0.360
MPI	28.000	-0.300
ORIENT	6.350	-0.260
CARLSBG	20.480	-0.240
D&O	3.680	-0.230
AEONCR	11.140	-0.220
LPI	11.680	-0.200

- mouse over Ranking > select Top Gainers (Over 5 Trading Days) > mouse over Column Layout > select Edit Customs
 select Name > select Last Done Price > select 5 Days Change > select 5 Days % Change > Mouse Over Column Layout > select Custom
- 4. mouse over Ranking > select Top Losers (Over 5 Trading Days)
- 5. mouse over Ranking > select Top % Gainers (Over 5 Trading Days)
- 6. mouse over Ranking > select Top % Losers (Over 5 Trading Days)

Name	Price (RM)	Value (RM)
MYEG [S]	0.755	115,210,779
TENAGA [S]	9.010	80,218,010
SCIB [S]	0.450	34,495,320
GAMUDA [S]	4.480	28,326,066
DXN [S]	0.715	23,194,193
PCHEM [S]	6.090	20,025,852
EDELTEQ [S]	0.725	19,848,028
TOPGLOV [S]	0.815	18,835,252
BAUTO [S]	2.190	17,045,323
PERTAMA [S]	2.790	16,003,341

Shariah Top Turnover (as at Wednesday)

Top % Gainers (over 5 Trading days as at Wednesday)

Name	Price (RM)	Change (%)
SLIC	0.685	+77.92
BCMALL	0.015	+50.00
EWEIN	1.100	+35.80
IDBTECH	0.200	+33.33
SANICHI	0.020	+33.33
ZENTECH	0.020	+33.33
ALAM	0.025	+25.00
SYNERGY	0.450	+20.00
ORGABIO	0.275	+19.57
SBCCORP	0.435	+19.18

Top % Losers (over 5 Trading days as at Wednesday)

	ridding days as c	at wearrestay)
Name	Price (RM)	Change (%)
AT	0.005	-50.00
FINTEC	0.005	-50.00
COMPUGT	0.010	-33.33
JOE	0.010	-33.33
MTRONIC	0.010	-33.33
GIIB	0.090	-30.77
FOCUS	0.015	-25.00
GOCEAN	0.015	-25.00
LAMBO	0.015	-25.00
NETX	0.070	-22.22

Disclaimer: The information on this page is provided as a service to readers. It does not constitute financial advice and/or any investment recommendations. Past performance is not indicative of future results. We assume no liability for damages resulting from or arising out of the use of such information. It would be best if you did your own research to make your personal investment decisions wisely or consult a licenced investment advisor.

Welcome to INVESTFAIR VIRTUAL BOOTHS



Click here for more details















SHARIAH HOT STOCKS

FRIDAY JUNE 30 2023

Price & Volume Distribution Charts (as at Wednesday)

DEFINITION: Shariah compliant stocks with Technical Analysis showing 5-days & 10-days Moving Average Price below Yesterday's Close over past 3 days and with Volume Spike.

CHART GUIDE: Volume Distribution Chart is a statistical interpretation of the current sentiment on each stock in graphical format. The highest bar categorized as >150k is likely to be traded by institutions or super dealers, while the lowest bar categorized as <15k usually represents retail investors. "Buy Up" refers to more buyers snatching up the lots queued at selling price. "Sell Down" refers to sellers selling their shares to the buying queue



A. Criteria > click Add Criteria

TA)>select BURSA>add criteria

• Technical Analysis Conditions tab select (i) Moving Average Below Close (ii) Volume Spike

ShareInvestor WebPro > Screener > Market Screener (FA &

- Fundamental Analysis Conditions tab >select (iii) Revenue
 Prices & Other Conditions tab > select (iv) Is Shariah Compliant
- **B.** Conditions (Criteria Filters) 1. Moving Average Below Close - select (MA) type (5) below close price
- for type (3) days 2. Volume Spike - Volume type (1) greater than type (5) days average
- 3. Revenue ("000) select (more than) type (1) for the past select (1) financial year(s)
- 4. Is Shariah Compliant select Yes 5. Moving Average Below Close - select (MA) type (10) below close
- price for type (3) days
- Last Done Price select (more than) type (0.3) 7. Moving Average Below Close - select (EMA) type (5) below close
- price for type (3) days
- > click Save Template > Create New Template type (Shariah Hot Stocks) > click Create > click Save Template as > select Shariah Hot Stocks >
- > Sort By: Select (Vol) Select (Desc) > Mouse over stock name > Charts > click C² Charts or
- Volume Distribution

Analysis

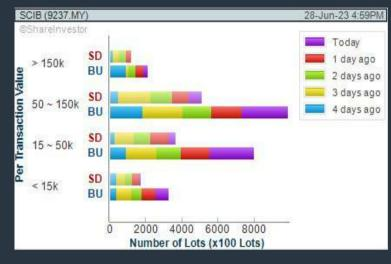
Analysis

Analysis

- Technical Analysis Conditions tab select (v) Moving Average
- Below Close
- Technical Analysis Conditions tab select (vii) Moving Average Below Close

SARAWAK CONSOLIDATED IND BERHAD (9237)





DXN HOLDINGS BERHAD (5318) C² Chart



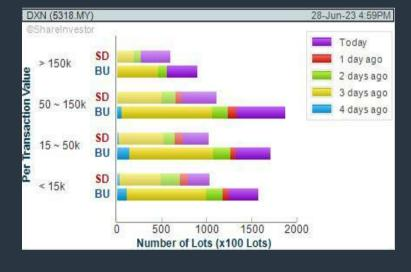
PT RESOURCES HOLDINGS BERHAD (0260)

C² Chart



PTRB (0260.MY) 28-Jun-23 4:57PM ShareInvestor Today SD 📕 1 day ago > 150k BU Per Transaction Value 🛾 2 days ago 3 days ago SD 50~150k 4 days ago BU SD 15~50k BU SD < 15k BU 500 1000 1500 0 Number of Lots (x100 Lots)

Disclaimer: The information on this page is provided as a service to readers. It does not constitute financial advice and/or any investment recommendations. Past performance is not indicative of future







Technical Analysis

COMPANY SPOTLIGHT

COMPANY BACKGROUND

Classic Scenic Berhad is engaged in the manufacture and export of wooden picture frame moulding. The Company operates in Malaysia and primarily exports to North America, Australia, Europe and Japan.



SCENIC CLASSIC SCENIC BHD			Updated at 28 Jun 2023 16
Last (NYR): 0.435 👚	Change: +0.005		Remarks: -
Last (NYR): 0.455	Change (%): +1.16	Low: 0.425	ricinaitas
Dpen	0.430	Yesterday's Clo	e 0.430
Buy Price	0.420	Sell Price	0.435
Buy Volume (100)	4,984	Sell Volume ['00	1,412
Cumulative Volume ('00)	2,949	Cumulative Value	126,069
Revenue Growth Increasing revenue in last 2 consecutive years			
Increasing revenue in last 2 consecutive years Piotroski F Score	oski F-Score of 6-7)		Increasing profit in last 3 consecutive years (with at leasi 4 profitable years)
Revenue Growth Increasing revenue in last 2 consecutive years Piotroski F Score The company has above average financial strength (Piet)	oski F-Score of 6-7)		Dividend Payout Io dividend paid in most recent year but dividends paid in prior years
Revenue Growth Increasing revenue in last 2 consecutive years Piotroski F Score	oski F-Score of 6-7)		



Watch Out

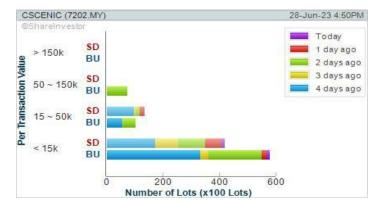
Key Statistics with Total Shareholder Returns

e Excellent









Disclaimer: The information on this page is provided as a service to readers. It does not constitute financial advice and/or any investment recommendations. Past performance is not indicative of future results. We assume no liability for damages resulting from or arising out of the use of such information. It would be best if you did your own research to make your personal investment decisions wisely or consult a licenced investment advisor.

SHARIAH MOMENTUM UP STOCKS

FRIDAY JUNE 30 2023

Price & Volume Distribution Charts (as at Wednesday)

DEFINITION: Shariah compliant stocks with Technical Analysis showing Bullish Momentum and Price Uptrend. The share price closed at the highest price yesterday. The typical price was higher than the previous day's typical price.

CHART GUIDE: Volume Distribution Chart is a statistical interpretation of the current sentiment on each stock in graphical format. The highest bar categorized as >150k is likely to be traded by institutions or super dealers, while the lowest bar categorized as <15k usually represents retail investors. "Buy Up" refers to more buyers snatching up the lots queued at selling price. "Sell Down" refers to sellers selling their shares to the buying queue.



ShareInvestor WebPro > Screener > Market Screener (FA & TA)>select BURSA>add criteria A. Criteria

- > click Add Criteria Fundamental Analysis Conditions tab >select (i) Revenue
- Technical Analysis Conditions tab select (ii) Average Volume Prices & Other Conditions tab > select (iii) Last Done Price
- Prices & Other Conditions tab > select (iv) Is Shariah Compliant Technical Analysis Conditions tab select (v) RSI Overbought
- Technical Analysis Conditions tab select (vi) Moving Average
- **Below Close** Technical Analysis Conditions tab select (vii) CCI Overbought

B. Conditions (Criteria Filters)

- 1. Revenue ("000) select (more than) type (1) for the past select (1) financial vear(s)
- 2. Average Volume type (1) days average volume greater than type (10000) lots
- 3. Last Done Price select (more than) type (0.3)
- 4. Is Shariah Compliant select Yes 5. RSI Overbought select RSI 1 above 99 for 1 days
- 6. Moving Average Below Close select (MA) type (10) below close price for type (1) days
- 7. CCI Overbought select CCI (2) above (0) for (1) days
- > click Save Template > Create New Template type (Shariah Momentum Up Stocks) > click Create
- click Save Template as > select Shariah Momentum

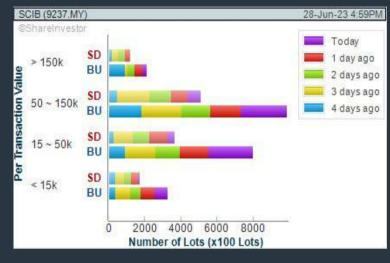
Invest

- Up Stocks > click Save click Screen Now (may take a few minutes)
- Sort By: Select (Vol) Select (Desc) or Volume Distribution

Analysis

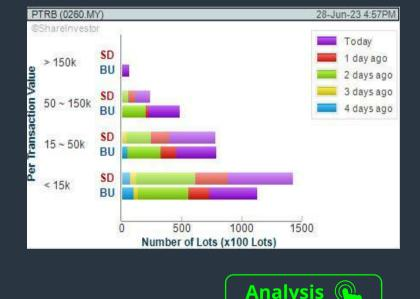
SARAWAK CONSOLIDATED IND BERHAD (9237)





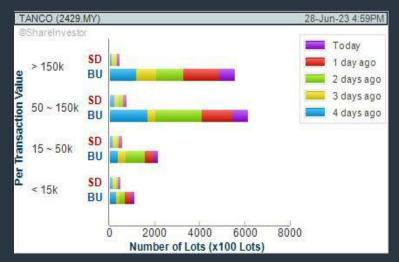
PT RESOURCES HOLDINGS BERHAD (0260) C² Chart





TANCO HOLDINGS BERHAD (2429) C² Chart





Disclaimer: The information on this page is provided as a service to readers. It does not constitute financial advice and/or any investment recommendations. Past performance is not indicative of future results. We assume no liability for damages resulting from or arising out of the use of such information. It would be best if you did your own research to make your personal investment decisions

Analysis

Technical Analysis

8



What's new on WebPro (Stable Release 12.1.0)

In our effort to keep our platform at the forefront of trading technology, we have added on some new features onto our C2 Chart in WebPro

ADDITIONAL NEW FEATURES:

- Anchor selector for AVWAP, PVAT, and PAV indicators
- Volume profile indicator by date range
- Moving Average Cross indicator
- Guppy Multiple Moving Average (GMMA) indicator
- GoNoGo Trend Signal indicators
- SignallQ

So what are you waiting for? Head to our platform today and check out our new trading chart features and indicators. We're confident that you'll love the improvements we've made and that they'll help you become a more successful trader.

Click here to start your 9 days FREE trial (Valued at RM10)



NON SHARIAH HOT STOCK

FRIDAY JUNE 30 2023

Price & Volume Distribution Charts (as at Wednesday)

DEFINITION: Stocks with Technical Analysis showing 5-days & 10-days Moving Average Price below Close over past 1 days and with Volume Spike

CHART GUIDE: Volume Distribution Chart is a statistical interpretation of the current sentiment on each stock in graphical format. The highest bar categorized as >150k is likely to be traded by institutions or super dealers, while the lowest bar categorized as <15k usually represents retail investors. "Buy Up" refers to more buyers snatching up the lots queued at selling price. "Sell Down" refers to sellers selling their shares to the buying queue.



select BURSA > add criteria A. Criteria

> click Add Criteria

 Technical Analysis Conditions tab select (i) Moving Average Below Close (ii) Volume Spike • Fundamental Ánalysis Conditions tab >select (iii) Revenue Prices & Other Conditions tab > select (iv) Is Shariah Compliant Technical Analysis Conditions tab select (v) Moving Average Below Close • Prices & Other Conditions tab > select (vi) Last Done Price

ShareInvestor WebPro > Screener > Market Screener (FA & TA) >

 Technical Analysis Conditions tab select (vii) Moving Average Below Close

B. Conditions (Criteria Filters)

- . Moving Average Below Close select (MA) type (5) below close price for type (3) days 2. Volume Spike - Volume type (1) greater than type (5) days average
- 3. Revenue ("000) select (more than) type (1) for the past select (1) financial year(s)
- 4. Is Shariah Compliant select NO 5. Moving Average Below Close - select (MA) type (10) below close
- price for type (1) days 6. Last Done Price - select (more than) type (0.3)
 7. Moving Average Below Close - select (EMA) type (5) below close
- price for type (1) days

WCEHB (3565.MY)

> 150k

50~150k

15~50k

< 15k

ransaction Value

SD

BU

SD

BU

SD

BU

SD

BU

0

500

1000

Number of Lots (x100 Lots)

1500

2000

Analysis

> click Save Template > Create New Template type (Non-Shariah Hot Stocks) > click Create

Invest |10

Technical Analysis

- click Save Template as > select Non-Shariah Hot Stocks > click Save
- Sort By: Select (Vol) Select (Desc)
- Mouse over stock name > Charts > click C² Charts tab or Volume Distribution

Analysis

YTL CORPORATION BERHAD (4677) C² Chart



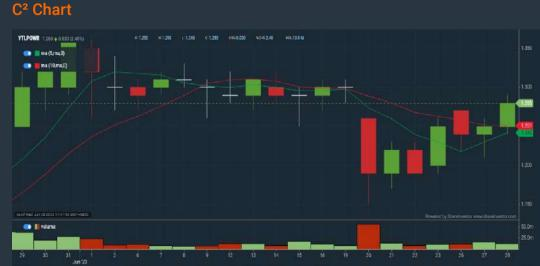
YTL (4677.MY) 28-Jun-23 4:59PM Today SD 1 day ago > 150k BU 2 days ago ransaction Val 3 days ago SD 50~150k 4 days ago BU SD 15~50k BU SD < 15k BU 1000 1500 2000 2500 0 500 Number of Lots (x100 Lots)

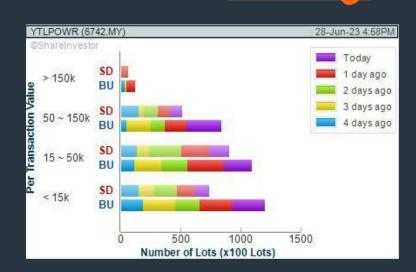
WCE HOLDINGS BERHAD (3565)

C² Chart

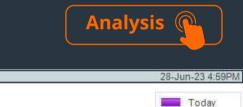


YTL POWER INTERNATIONAL BERHAD (6742)





Disclaimer: The information on this page is provided as a service to readers. It does not constitute financial advice and/or any investment recommendations. Past performance is not indicative of future



1 day ago

2 days ago 3 days ago

4 days ago

Stock Scanning

Technical Analysis

 (TA) Market Scanner
 Fundamental Analysis
 (FA) Market Scanner

Monitoring

→Portfolio
 →Stock Alerts
 →Price Spread
 Calculator

Market Data

Invest |11

FRIDAY JUNE 30 2023

BURSASTATION

→Equities
→Derivatives

Professional

Charts

 →Intraday Charts
 →Interactive Charts
 →Historical Charts
 →Volume Distribution Charts Be The Intelligent Investor

Analyse.

Scan.

Chart.

Fundamentals

→Factsheets
 →Financials
 →Insider Trades



Price Movements

- →Streaming Prices
- →Time & Sales
- →Trade Summary Matrix
- →Quote Movements
- →5 Levels Market Depth
- Historical Price Download

Brought to you as a collaborative effort by ShareInvestor and Bursa Malaysia, **BursaStation Professional** is designed with you, the user, in mind, as a user-friendly yet full of powerful features that will appeal to investors/traders who need instant access to fundamental, technical, and trading data, anytime, anywhere. **BursaStation Professional** is a state-of-the-art Stock Market Tracker with Charting Software that places in your hands the power to make better investment decisions.

CLICK HERE TO START YOUR 14-DAYS FREE TRIAL

UP TRENDING STOCKS

FRIDAY JUNE 30 2023

Price & Volume Distribution Charts (Over 5 trading days as at Wednesday)

DEFINITION: Stocks with Technical Analysis showing Bullish Momentum and Price Uptrend

CHART GUIDE: Volume Distribution Chart is a statistical interpretation of the current sentiment on each stock in graphical format. The highest bar categorized as >150k is likely to be traded by institutions or super dealers, while the lowest bar categorized as <15k usually represents retail investors. "Buy Up" refers to more buyers snatching up the lots queued at selling price. "Sell Down" refers to sellers selling their shares to the buying queue.



ShareInvestor WebPro > Screener > Market Screener (FA & TA) > select BURSA > add criteria A. Criteria > click Add Criteria

 Fundamental Analysis Conditions tab >select (i) Revenue
 Technical Analysis Conditions tab select (ii) Moving Average Below Close
 Technical Analysis Conditions tab select (iii) Average Volume
 Prices & Other Conditions tab > select (iv) Last Done Price
 Technical Analysis Conditions tab select (v) Moving Average Below Close

Technical Analysis Conditions tab select (v) Moving Average
Bullish Crossover

B. Conditions 1. Revenue - select (more than) type (1) for the past select (1) financial year(s) 2. Moving Average Below Close - select (MA) type (20) below close

- price for type (1) days 3. Average Volume - type (5) days average volume type (10000) lots
- Last Done Price select (more than) type (0.3)
 Moving Average Below Close select (MA) type (10) below close price for type (1) days

6. Moving Average Bullish Crossover - select (MA) type (5) crossed above select (MA) type (10)

> click Save Template > Create New Template type (Non-Shariah Up-Trending Stocks) > click Create Click Save Template As > select Non-Shariah Up Trending Stocks > click Save

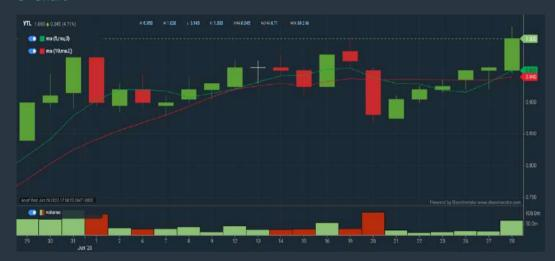
Invest |12

Technical Analysis

> click Screen Now (may take a few minutes) Sort By: Select (Vol) Select (Desc)

Mouse over stock name > Charts > click C² Charts tab or Volume Distribution

YTL CORPORATION BERHAD (4677) C² Chart

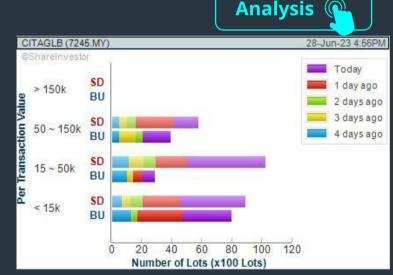




CITAGLOBAL BERHAD (7245)

C² Chart

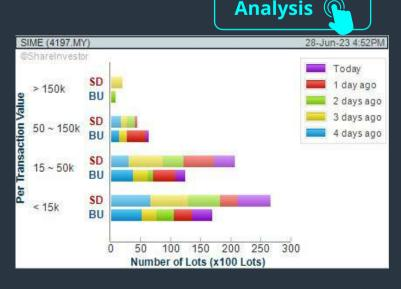




SIME DARBY BERHAD (4197)

C² Chart





Disclaimer: The information on this page is provided as a service to readers. It does not constitute financial advice and/or any investment recommendations. Past performance is not indicative of future results. We assume no liability for damages resulting from or arising out of the use of such information. It would be best if you did your own research to make your personal investment decisions wisely or consult a licenced investment advisor.

MAKE BETTER TRADING STRATEGIES with SHAREINVESTOR STATION

8 Markets Data A

 Get access to data from Bursa, NYSE, Nasdaq, HKEX, SGX, IDX, SET & ASX

 \odot

 \odot

...........

Intraday Data

- Market Depth
- Trade Summary Matrix & Chart

 \odot

COSSERVE SIEG Brow Provide SECCESESERA Ligo

- Times & Sales
- Intraday Market Ticker

Market Screener

- 96 criteria ranging from FA, TA, Consensus Estimate
- Real-time Data

Fundamental Analysis

Financial Analysis Statement

- Profit & Loss
- Balance Sheet
- Cash Flow Statement
- More than 20 Financial Ratios
- Dividend Analysis

Start your 18 days FREE trial now (Valued at RM82)



Dynamic Chart

Candlestick Pattern Recognition

FRIDAY JUNE 30 2023 Invest | 13

111 Indicators

 \odot

0

0

- > 39 Drawing Tools
- Performance Comparison Chart

Power Frame

 Combining few Dynamic Charts together with intraday information in one frame

 \odot

- FactSheet
- Key Stock Information
- Ownership
- Consensus Estimates
- Annual Report
- Historical Price
- Insider Trades

VALUE STOCKS

Price & Total Shareholder Return (as at Wednesday)

DEFINITION: Share price of a company trading at a lower price as compared to its fundamentals (FA) such as financial performance and dividend, allowing it to be attractive to value investors.

CHART GUIDE: Total Shareholder Return (TSR) combines share price appreciation and dividend distributions paid to show the total return to the shareholder expressed as a percentage.



ShareInvestor WebPro > Screener > Market Screener (FA & TA) > select BURSA > add criteria A. Criteria

> click Add Criteria • Fundamental Analysis Conditions tab (i) Price Earnings Ratio

· Fundamental Analysis Conditions tab >select (ii) CAGR of Net Earn-• Fundamental Analysis Conditions tab >select (iii) Net Debt To Equity

• Fundamental Analysis Conditions tab >select (iv) Return On Equity

B. Conditions

- 1. Price Earnings Ratio select (less than) type (15) times now 2. CAGR of Net Earnings - select (more than) type (10) % for the
- past type (3) financial year(s)

- 3. Net Debt To Equity select (less than) type (1) for the past
- select (1) financial year(s) 4. Return On Equity (ROE) – select (more than) type (10) % for the
- past select (1) financial year(s)

> click Save Template > Create New Template type (Value Stock) > click Create > click Save Template as > select Value Companies >

Invest |14

Fundamental Analysis

- click Save > click Screen Now (may take a few minutes)
- Sort by: Select (PE Ratio) Select (Ascending)
- > Mouse over stock name > Factsheet > looking for Total Shareholder Return

Analysis

SUNMOW HOLDING BERHAD (03050)



LINGKARAN TRANS KOTA HOLDINGS (6645)

C² Chart



OMESTI BERHAD (9008)

C² Chart



Period		Dividend Capital Received Appreciation		Total Shareholder Return	
	5 Days	12	+0.065		+6.60 %
Short Term Return	10 Days	•	+0.050		+5.00 %
	20 Days	×	+0.170	-	+19.32 %
	3 Nonths		+0.420		+66.67 %
Medium Term Return	6 Nonths	×	+0.220	-	+26.51 %
Return	1 Year	8	+0.170		+19.32 %
Annualised Return	Annualised	8	* 1		+19.32

Analysis

ITRAK (664	5.MY)				
Period		Dividend Capital Received Appreciation		Total Shareholder Return	
	5 Days		-0.005		-0.98 %
Short Term Return	10 Days				ie.
	20 Days		a.		
	3 Months		+0.020		+4.12 %
Medium Term Return	6 Months	12	8		2
	1 Year	12	+0.066		+15.03 9
	2 Years	0.250	+0.167		+123.37
Long Term Return	3 Years	0.450	+0.121	-	+148.70
	5 Years	0.950	+0.127		+284.92
Annualised Return	Annualised	а.			+30.94 1



Period		Dividend Capital Received Appreciation		Total Shareholder Return	
	5 Days		9		100
Short Term Return	10 Days	8.	+0.005		+1.52 1
	20 Days	×	+0.015		+4.69 9
	3 Months		+0.015		+4.69 9
Medium Term Return	6 Months		-0.085		-20.24
Retarn	1 Year	ø	-0.045	_	-11.84
	2 Years	4	-0.105		-23.86
Long Term Return	3 Years	2	-0.185		-35.58
	5 Years		-0.095		-22.09
Annualised Return	Annualised	8			-4.87 9

Disclaimer: The information on this page is provided as a service to readers. It does not constitute financial advice and/or any investment recommendations. Past performance is not indicative of future

FRIDAY JUNE 30 2023 Invest | 15





by **SHAREINVESTOR**®

General Meeting Suite (GM Suite), an end-to-end technology system to facilitate hybrid, virtual or physical Annual General Meetings.

THE GOLD STANDARD SOLUTION FOR AGM/EGM



GROWTH STOCKS

A.Criteria

> click Add Criteria

holder Returns > click Add Criteria

Price & Total Shareholder Return (as at Wednesday)

DEFINITION: Company revenue is growing and making good quality of earnings with positive Free Cash Flow.

CHART GUIDE: Total Shareholder Return (TSR) combines share price appreciation and distributions paid to show the total return to the shareholder expressed as a percentage.



ShareInvestor WebPro > Screener > Market Screener (FA & TA) > select BURSA > add criteria

2. Fundamental Analysis Conditions tab >select (vi) Total Share-

- 1.Free Cash Flow select (more than) type (1) for the past select (1) financial year(s) 1.Fundamental Analysis Conditions tab >select (i) Free Cash Flow,
- 2.Revenue Growth select (more than) type (1) for the past select (1) (ii) Revenue Growth, (iii) Gross Profit (Earnings) Margin, (iv) financial year(s) Quality of Earnings, (v) Total Shareholder Returns,
 - 3.Gross Profit (Earnings) Margin select (more than) type (30) % for the past select (1) financial year(s) 4. Quality of Earnings - select (more than) type (1) for the past select

B.Conditions (Criteria Filters)

- (1) financial year(s) 5.Total Shareholder Return – select (more than) type (5) % for the
- past select (3) financial year(s) 6.Total Shareholder Return – select (more than) type (5) % for the
- past select (5) financial year(s)

> click Save Template > Create New Template type (Growth Companies) > click Create

- > click Save Template as > select Growth Companies > click Save > click Screen Now (may take a few minutes)
- > Sort By: Select (Revenue Growth) Select (Desc) > Mouse over stock name > Factsheet > looking for **Total Shareholder Return**

Analysis





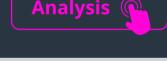
FOCUS POINT HOLDINGS BERHAD (0157)



MEGA FIRST CORPORATION BERHAD (3069)



Period		Dividend Capital Received Appreciatio	Capital Appreciation	Total Shareholder Return	
	5 Days	12	+0.010	1	+2.35 %
Short Term Return	10 Days	82	2		(2)
	20 Days		-0.035		-7.45 %
	3 Months		-0.148	-	-25.39 %
Medium Term	6 Months	272	-0.245		-36.03 %
Return	1 Year	12	+0.002	1	+0.46 %
	2 Years	720	-0.075		-14.71 %
Long Term Return	3 Years	0.030	+0.212		+108.52 %
	5 Years	0.140	-0.042		+20.55 %
Annualiaed Return	Annualised	14	-	(i t)	+3.81 %



Period		Dividend Received	Capital Appreciation	Total Shareholder Return	
	5 Days	(a.	-0.040		-4.88 %
Short Term Return	10 Days	(9)	+0.045		+6.12 %
	20 Days		+0.035	0	+4.70 %
	3 Months	120	-0.113	1	-12.65 %
Medium Term Return	6 Months	25	+0.144		+22.64 %
	1 Year	12	+0.248		+46,62 %
	2 Vears	12	+0.244		+45.52 %
Long Term Return	3 Years	12	+0.582		+293.94 9
	5 Years	0.045	+0.693		+848.28 9
Annualised Return	Annualised		34		+56.81 %



Period		Dividend Capital Received Appreciation		Total Shareholder Return	
	5 Days	2	-0.090		-2.82 %
Short Term Return	10 Days	-	-0.110		-3.43 %
	20 Days	191	-0.160		-4.91 %
	3 Months	8	-0.360	-	-10.40 1
Medium Term Return	6 Months		-0.270		-8.01 %
Return	1 Year	12	-0.400	-	-11.43 9
	2 Years	0.068	-0.410		-9.74 9
Long Term Return	3 Years	0.253	-0.040		+6.78 \$
	5 Years	0.293	+1 285	0	+86.94
Annualised Return	Annualised	2	-	Line -	+13.33

Disclaimer: The information on this page is provided as a service to readers. It does not constitute financial advice and/or any investment recommendations. Past performance is not indicative of future

Invest |16

Fundamental Analysis

Roberto Lazzeroni

Infinitamente







Infinitamente - Finishes

Models. - oval table 220x124 - "∞" shaped table 340x120

Base. Made from black Marquinia marble.

Marble top. Made from glossy White Levigliani marble.

Aesthetic details. A polished stainless steel plate with the serial number of the table and the Poltrona Frau logo is applied to the sloping edge of the supporting panel.

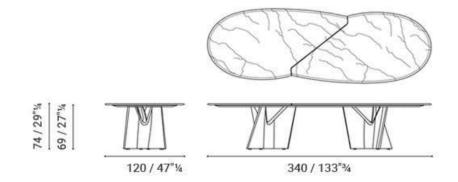
Other details. Limited edition series. Oval tables 220x124: 48pieces. "∞" 340x120 tables: 24pieces.

N.B. Table weight (without packaging). Oval table 220x124: 286.5 kg total (no. 1 base: 126 kg; top: 127 kg; supporting panel: 33.5 kg) " ∞ " 340x120 table: 491 kg total

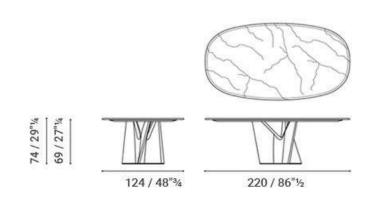


2nd floor, Linkaran Syed Putra, Kuala Lumpur T: +6012 6988 309 E: studio@xtrafurniture.com

Infinitamente - Table 340x120



Infinitamente - Table 220x124



DIVIDEND STOCKS

Price & Total Shareholder Return (as at Wednesday)

DEFINITION: Company is paying out dividend with low or moderate leverage.

CHART GUIDE: Total Shareholder Return (TSR) combines share price appreciation and distributions paid to show the total return to the shareholder expressed as a percentage.



Fundamental Analysis



ShareInvestor WebPro > Screener > Market Screener (FA & TA) > select BURSA > add criteria A. Criteria > click Add Criteria

- Fundamental Analysis Conditions tab >select (i) Dividend Yield Fundamental Analysis Conditions tab >select (ii) Dividend Payout
- (Historical) Fundamental Analysis Conditions tab >select (iii) Total Debt To
- Equity Fundamental Analysis Conditions tab >select (iv) Total Share-
- holder Returns
- Fundamental Analysis Conditions tab >select (v) Total Share holder Returns

UNITED PLANTATIONS BERHAD (2089)

- Fundamental Analysis Conditions tab / >select (vi) CAGR of Dividend Per Share
- Fundamental Analysis Conditions tab >select (vii) CAGR of Dividend Per Share **B. Conditions (Criteria Filters)**
- 1. Dividend Yield select (more than) type (1) % for the past select (1) 2. Dividend Payout (Historical) - select (between) type (0.5) to type (1)
- times for the past select (1) financial year(s) 3. Total Debt to Equity - select (less than) type (1) for the past select (1) financial year(s)
- 4. Total Shareholder Return - select (more than) type (5) % for the
- past select (3) financial year(s) 5. Total Shareholder Return - - select (more than) type (5) % for the past select (5) financial year(s)
- Analysis (\bigcirc)



6. CAGR of Dividend Per Share - - select (less than) type

(30) % for the past select (5) financial year(s) 7. CAGR of Dividend Per Share - – select (more than)

type (1) % for the past select (5) financial year(s)

> click Save Template > Create New Template type

> click Save Template as > select Dividend Companies >

(Dividend Companies) > click Create

Total Shareholder Return

> click Screen Now (may take a few minutes)

> Sort By: Select (Dividend Yield) Select (Desc)

> Mouse over stock name > Factsheet > looking for



FORMOSA PROSONIC INDUSTRIES (9172)

C² Chart



JAYCORP BERHAD (7152)



Disclaimer: The information on this page is provided as a service to readers. It does not constitute financial advice and/or any investment recommendations. Past performance is not indicative of future

Period		Dividend Capital Received Appreciation		Total Shareholder Return	
	5 Days	14	+0.360		+2.40 %
Short Term Return	10 Days	()#	+0.280	1	+1.72.%
	20 Days		-0 120	1	-0.78 %
	3 Months		-0.527		-3.32 %
Medium Term Return	6 Months	32	+0.475		+3.19 %
Return	1 Year	62	+1.417		+10.16 9
	2 Years	1.150	+2.070	-	+24.23 3
Long Term Return	3 Years	2.000	+2 940		+39.77
	5 Years	4.750	+3 698		+72.44 3
Annualised Return	Annualised			-	+11.51

FPI (9172.MY) Capital Total Shareholder Retur Divide Received 5 Days -0.040 -1.66 % Short Term 10 Days -0.070 -2.87 % . 1 Return +0.020 +0.85% 20 Days -0.6Z0 -Z0.74 % 3 Months Mediur -0.880 -27.08 % Term 6 Months Return 1 Year -0.410 -14.75 % 0 200 -0.450 -8.87 % 2 Years Long Term Return 3 Years 0.340 +0.970 +93.57 % 5 Years 0.550 +1.090 +128.12% +17.93 % Return

Period		Dividend Received	Capital Appreciation	Total Shareholder Return	
	5 Days	ж.	(a)		ш.,
Short Term Return	10 Days		-0.010	1	-1.43 5
	20 Days		-0.010	1	-1.43 5
	3 Months		-0.020	1	-2.82 5
Medium Term Return	6 Months	8	-0.025	1	-3.50 %
Return	1 Vear	12 I.	-		21
	2 Years	0.055	-0.140		-10.24
Long Term Return	3 Years	0.205	+0.267		+111.58
	5 Years	0.355	+0.290		+161.25
Annualised Return	Annualised				+21.17



0

Analysis

BROKERS' CALL

FRIDAY JUNE 30 2023 Invest | 19

Week: 23 June 2023 – 29 June	2023		More Bro	okers' Call 🔍
AMINVESTMENT BANK	See More	Call	Target Price	Release Date
AWIINVESTWENT DANK	See More		larget not	
Malaysia Airports Holdings Berhad (50)14)	BUY	RM8.04	27 Jun 2023
Tenaga Nasional Berhad (5347)		BUY	RM11.80	26 Jun 2023
APEX	See More	Call	Target Price	Release Date
Kronologi Asia Berhad (0176)		BUY	RM0.64	28 Jun 2023
BIMB SECURITIES SDN BH		Call	Target Price	Release Date
BIND SECORTIES SUN BH	See More			
Gamuda Berhad (5398)		BUY	RM5.16	23 Jun 2023
Sapura Energy Berhad (5218)		BUY	RM0.08	27 Jun 2023
CGS CIMB	See More	Call	Target Price	Release Date
Bermaz Auto Berhad (5248)		ADD	RM3.50	26 Jun 2023
Tenaga Nasional Berhad (5347)		ADD	RM12.00	24 Jun 2023
KENANGA	See More	Call	Target Price	Release Date
Gamuda Berhad (5398)		OUTPERFORM	RM5.15	23 Jun 2023
Genting Malaysia Berhad (4715)				
		OUTPERFORM	RM3.35	23 Jun 2023
IJM Corporation Berhad (3336)		OUTPERFORM MARKET PERFORM	RM3.35 RM1.67	23 Jun 2023 27 Jun 2023
IJM Corporation Berhad (3336)		MARKET PERFORM	RM1.67	27 Jun 2023
IJM Corporation Berhad (3336)	See More	MARKET PERFORM	RM1.67	27 Jun 2023
IJM Corporation Berhad (3336) Tenaga Nasional Berhad (5347)		MARKET PERFORM OUTPERFORM	RM1.67 RM10.64	27 Jun 2023 26 Jun 2023
IJM Corporation Berhad (3336) Tenaga Nasional Berhad (5347) MIDF		MARKET PERFORM OUTPERFORM Call	RM1.67 RM10.64 Target Price	27 Jun 2023 26 Jun 2023 Release Date
IJM Corporation Berhad (3336) Tenaga Nasional Berhad (5347) MIDF Eco World Development Group Berhad	(8206)	MARKET PERFORM OUTPERFORM Call BUY	RM1.67 RM10.64 Target Price RM0.87	27 Jun 2023 26 Jun 2023 Release Date 23 Jun 2023
IJM Corporation Berhad (3336) Tenaga Nasional Berhad (5347) MIDF Eco World Development Group Berhad Mah Sing Group Berhad (8583)	(8206)	MARKET PERFORM OUTPERFORM Call BUY BUY	RM1.67 RM10.64 Target Price RM0.87 RM0.78	27 Jun 2023 26 Jun 2023 Release Date 23 Jun 2023 28 Jun 2023
IJM Corporation Berhad (3336) Tenaga Nasional Berhad (5347) MIDF Eco World Development Group Berhad Mah Sing Group Berhad (8583)	(8206)	MARKET PERFORM OUTPERFORM Call BUY BUY	RM1.67 RM10.64 Target Price RM0.87 RM0.78	27 Jun 2023 26 Jun 2023 Release Date 23 Jun 2023 28 Jun 2023
IJM Corporation Berhad (3336) Tenaga Nasional Berhad (5347) MIDF Eco World Development Group Berhad Mah Sing Group Berhad (8583) YTL Power International Berhad (6742	(8206)	MARKET PERFORM OUTPERFORM Call BUY BUY BUY	RM1.67 RM10.64 Target Price RM0.87 RM0.78 RM1.54	27 Jun 2023 26 Jun 2023 Release Date 23 Jun 2023 28 Jun 2023 23 Jun 2023
IJM Corporation Berhad (3336) Tenaga Nasional Berhad (5347) MIDF Eco World Development Group Berhad Mah Sing Group Berhad (8583) YTL Power International Berhad (6742 UOB KAYHIAN	(8206)	MARKET PERFORM OUTPERFORM Call BUY BUY BUY Call	RM1.67 RM10.64 Target Price RM0.87 RM0.78 RM1.54 Target Price	27 Jun 2023 26 Jun 2023 Release Date 23 Jun 2023 28 Jun 2023 23 Jun 2023 Release Date
IJM Corporation Berhad (3336) Tenaga Nasional Berhad (5347) MIDF Eco World Development Group Berhad Mah Sing Group Berhad (8583) YTL Power International Berhad (6742 UOB KAYHIAN DS Sigma Holdings Berhad (0269)	(8206)	MARKET PERFORM OUTPERFORM Call BUY BUY BUY Call BUY	RM1.67 RM10.64 Target Price RM0.87 RM0.78 RM1.54 Target Price RM0.61	27 Jun 2023 26 Jun 2023 Release Date 23 Jun 2023 28 Jun 2023 23 Jun 2023 Release Date 27 Jun 2023

Disclaimer: Inve\$t does not accept any liability whatsoever for any direct, indirect or consequential losses (including loss of profit) or damages that may arise from the use of information or opinions in this publication. The information and opinions in Inve\$t are not to be considered as an offer to sell or buy any of the securities discussed. Opinions expressed are subject to change without notice. The Brokers may, from time to time, have interests or positions in the securities mentioned. For the full report on each item listed on this page , please visit https://www.shareinvestor.com/my/brokers_call.

LONG COMPANIES

DEFINITION: Top 10 stocks with Technical Analysis plus Pattern Matching by 60 pre-defined indicators by the system showing a higher probability of bullish sentiment on the share price.

ShareInvestor WebPro > Screener > Predefined TA Screens > select market BURSA > Most Long Signals > click Scan Results or mouse over each company

KEY ASIC BERHAD (0143.MY)

KEYASIC

Price updated at 28 Jun 2023 16:57

Last: 0.075	Change: +0.005		5	Volume: 47,431
Last: 0.075	Change	(%): +7.	14	Range: 0.070 - 0.075
TA Scanner Resu	lts based	on historia	cal data up	to 28 Jun 2023
Condition	1	Signal		Explanation
Bollinger Band: Bullish Long Term Volatility Breakout and Trending		Long	 Close price above upper bollinger band(33,1). Volume above average volume(50). Average volume(50) is above 300,000. 	
Bollinger Band: Bullish Short Term Volatility Breakout and Trending		Long	band(33,1) 2. Volume	rice above upper bollinger). above average volume(10). volume(10) is above 300,000.
	Bollinger Band: High Above Upper Bollinger Band			ove upper bollinger band(14,2). volume(5) is above 100,000.
Candlestick: Indec Doji	Candlestick: Indecision Doji		Indecision	: Doji
Donchian Channels: High Above Upper Donchian Channels		Long	High cross Channel(1	ed above the upper Donchian 4,4)
MACD: Bullish MA Crossover	MACD: Bullish MACD Crossover		the MACD	2,26) diff line crossed above (12,26) signal line. listogram(12,26) is above 0.
Parabolic SAR: Bearish Parabolic SAR Reversal		Neutral	price 1 day	ic SAR 1 day ago above close / ago for the last 5 days. ic SAR below close price
Price: New 52 Wee	Price: New 52 Week High			ach a new 52 week high. volume(30) is above 50000.
Volume: Consecut Of Increasing Aver Volume		Long	increasing	Volume(20) has been over the last 2 weeks. volume(20) is above 100000

KEIN HING INTERNATIONAL BERHAD (7199.MY)

KEINHIN

Price updated at 28 Jun 2023 16:58

Last: 1.290 Change: -0.130 Volume: 24,841 Change (%): -9.15 Range: 1.240 - 1.320

Change (%):-9.15Range:1.240 -1.32TA Scanner Results based on historical data up to 28 Jun 2023

Condition	Signal	Explanation		
Bollinger Band: High Above Upper Bollinger Band	Neutral	 High above upper bollinger band(14,2). Average volume(5) is above 100,000. 		
DM: Bullish Directional Movement	Long	-DI(14) crossed below +DI(14)		
Donchian Channels: High Above Upper Donchian Channels	Long	High crossed above the upper Donchian Channel(14,4)		
MA: Bullish Price Crossover	Long	 Close price crossed above MA(40) within the last 1 day. Previous day close price is below the MA(10) for the last 5 days 		
RSI: Short Term RSI 50 Bullish Crossover	Long	 RSI(20) crossed above 50 within the last 1 day and RSI(20) 1 day ago below 50 for the last 5 days. Volume above average volume(125). Average volume(5) is above 100,000. 		
Volume: Volume Spike	Long	 Volume is more than 500% above average volume(10). Volume above 200000. Close price above 0.10 		
Williams %R: Bearish Williams %R	Short	 Williams %R(26) between 0 and -20. Average volume(5) is above 100,000. 		

Disclaimer: The information on this page is provided as a service to readers. It does not constitute financial advice and/or any investment recommendations. Past performance is not indicative of future results. We assume no liability for damages resulting from or arising out of the use of such information. It would be best if you did your own research to make your personal investment decisions wisely or consult a licenced investment advisor.

CLASSIC SCENIC BERHAI (7202.MY)	D
------------------------------------	---

FRIDAY JUNE 30 2023

CSCENIC

Price updated	at 28 Jun	2023	16:56
---------------	-----------	------	-------

GUIDE

Last: 0.435	Change: +0.005	Volume: 2,949
Last: 0.433	Change (%): +1.16	Range: 0.425 - 0.435

TA Scanner Results based on historical data up to 28 Jun 2023

Condition	Signal	Explanation
Candlestick: Bullish Hammer	Long	Bullish: Hammer
MA: Short Term Bullish Moving Average Crossover	Long	MA(10) crossed above MA(15) within the last 1 day.
MACD: Bullish MACD Divergence	Long	 Close price is decreasing for the last 3 days. MACD(12,26) diff line is increasing for the last 3 days.
Price: New 52 Week Low	Short	 Stock reach a new 52 week low. Average volume(30) is above 50000.
Volume: 10 Days large value Buy Up trade	Long	 1. 150K value Buy Up greater than Sell Down by 20% for 10 days. 2. 50K-100K value Buy Up greater than Sell Down by 20% for 10 days. 3. Average volume(10) is above 1000000
Williams %R: Bullish Williams %R	Long	1. Williams %R(26) between -80 and -100. 2. Average volume(5) is above 100,000.

UCREST BERHAD (0005.MY)

UCREST

ΥM)

Price updated at 28 Jun 2023 16:57

Last: 0.140	Change: -0.005	Volume: 176,879	
Last: U. 14U	Change (%): -3.45	Range: 0.135 - 0.155	

TA Scanner Results based on historical data up to 28 Jun 2023

Condition	Signal	Explanation
Bollinger Band: High Above Upper Bollinger Band	Neutral	 High above upper bollinger band(14,2). Average volume(5) is above 100,000.
DM: Bullish Directional Movement	Long	-DI(14) crossed below +DI(14)
Donchian Channels: High Above Upper Donchian Channels	Long	High crossed above the upper Donchian Channel(14,4)
MACD: Bullish MACD Crossover	Long	 MACD(12,26) diff line crossed above the MACD(12,26) signal line. MACD Histogram(12,26) is above 0.
Price: New 52 Week High	Long	 Stock reach a new 52 week high. Average volume(30) is above 50000.

HAP SENG CONSOLIDATED BERHAD (3034.MY)

HAPSENG

Price updated at 28 Jun 2023 16:58

Last: 3.240	Change: -0.010	Volume: 19,461		
Last: 3.240	Change (%): -0.31	Range: 3.220 - 3.290		
TA Scanner Results based on historical data up to 28 Jun 2023				

TA Scanner Results based on historical data up to 28 Jun 2023							
Condition	Signal	Explanation					
Candlestick: Bullish Engulfing	Long	Bullish: Engulfing					
RSI: Short Term RSI 30 Bullish Crossover	Long	 RSI(20) crossed above 30 within the last 1 day and RSI(20) 1 day ago below 30 for the last 5 days. Volume above average volume(125). Average volume(5) is above 100,000. 					
Stochastic: Fast Stochastic Buy Signal	Long	 Fast Stochastic(15,5) %K crossed above 20. Fast Stochastic(15,5) %K 1 day ago was below 20 for the last 5 days. Average volume(30) is above 50000 					
Williams %R: Bullish Williams %R	Long	 Williams %R(26) between -80 and -100. Average volume(5) is above 100,000. 					





SARAWAK CONSOLIDATED IND BERHAD (9237.MY)

SCIB

Price updated at 28 Jun 2023 16:59

Last: 0.450	Change: +0.005	Volume: 775,075				
Last: 0.430	Change (%): +1.12	Range: 0.440 - 0.450				
TA Scanner Resu	TA Scanner Results based on historical data up to 28 Jun 2023					

Signal Explanation Condition Chaikin Volatility(10,10) has been Neutral Chaikin Volatility: **Decreasing Chaikin** decreasing for 5 days Volatility Price: New 52 Week High 1. Stock reach a new 52 week high. Long 2. Average volume(30) is above 50000. Volume: 10 Days large 1. 150K value Buy Up greater than Sell Long Down by 20% for 10 days. value Buy Up trade 2. 50K-100K value Buy Up greater than Sell Down by 20% for 10 days. 3. Average volume(10) is above 1000000 Volume: 5 Days large value | Long 1. 150K value Buy Up greater than Sell Buy Up trade Down by 20% for 5 days. 2. 50K-100K value Buy Up greater than Sell Down by 20% for 5 days. 3. Average volume(10) is above 1000000 Volume: Consecutive Days Long 1. Average Volume(20) has been Of Increasing Average increasing over the last 2 weeks. Volume 2. Average volume(20) is above 100000 Williams %R: Bearish 1. Williams %R(26) between 0 and -20. Short Williams %R Average volume(5) is above 100,000.

🚮 TURIYA BERHAD (4359.MY)

TURIYA

Price updated at 28 Jun 2023 11:08							
0 1 (0	Change:	-		Volume: 41			
Last: 0.160	Change	(%): -		Range: 0.160 - 0.160			
TA Scanner Resu	lts based	on histori	cal data	up to 28 Jun 2023			
Condition	۱	Signal		Explanation			
Bollinger Band: Bullish Lower Bollinger Band Support		Long	 Low 1 day ago below lower bollinger band(20,2). Close above close 1 day ago. Average volume(5) is above 100,000. 				
Bollinger Band: High Above Upper Bollinger Band		Neutral	 High above upper bollinger band(14,2). Average volume(5) is above 100,000. 				
DM: Bullish Directional Movement		Long	-DI(14) crossed below +DI(14)				
Donchian Channels: High Above Upper Donchian Channels		Long	High crossed above the upper Donchi Channel(14,4)				
MACD: Bullish MA Crossover	CD	Long	 MACD(12,26) diff line crossed abov the MACD(12,26) signal line. MACD Histogram(12,26) is above 0. 				

AHMAD ZAKI RESOURCES BERHAD (7078.MY)

AZRB Price updated at 28 Jun 2023 16:59							
Last: 0.225	Change:	⊦0.035		Volume: 155,683			
Last: 0.225	Change (%	6): +18.	42	Range: 0.185 - 0.225			
TA Scanner Resu	lts based o	n historica	l data up	to 28 Jun 2023			
Conditio	n	Signal	Explanation				
Bollinger Band: Bullish Long Term Volatility Breakout and Trending		Long	band(33) 2. Volum	price above upper bollinger ,1). ne above average volume(50). ge volume(50) is above 300,000.			
Bollinger Band: Bullish Short Term Volatility Breakout and Trending		Long	 Close price above upper bollinger band(33,1). Volume above average volume(10). Average volume(10) is above 300,00 				
Bollinger Band: High Above Upper Bollinger Band		Neutral		bove upper bollinger band(14,2). ge volume(5) is above 100,000.			

HIBISCUS PETROLEUM BERHAD (5199.MY)

HIBISCS

Price updated at	28 Jun 2	023 16:55
------------------	----------	-----------

Price updated at 28 Jun 2023 10.55							
Last: 0.870	Change: -0.005			Volume: 16,865			
	Change	(%): -0.	57	Range: 0.860 - 0.875			
TA Scanner Resul	lts based	on historio	cal data	up to 28 Jun 2023			
Condition	ı	Signal		Explanation			
Bollinger Band: Bullish Lower Bollinger Band Support		Long	 Low 1 day ago below lower bollinge band(20,2). Close above close 1 day ago. Average volume(5) is above 100,000 				
Stochastic: Fast Stochastic Buy Signal		Long	 Fast Stochastic(15,5) %K crossed above 20. Fast Stochastic(15,5) %K 1 day ago was below 20 for the last 5 days. Average volume(30) is above 50000 				
Volume: 5 Days large value Long Buy Up trade		Long	 1. 150K value Buy Up greater than Sell Down by 20% for 5 days. 2. 50K-100K value Buy Up greater than Sell Down by 20% for 5 days. 3. Average volume(10) is above 10000 				
Williams %R: Bullis Williams %R	sh	Long	 Williams %R(26) between -80 and -100. Average volume(5) is above 100,000. 				

EWEIN BERHAD (7249.MY)

EWEIN

Price updated at 28 Jun 2023 16:59

Last: 1.100	Change: +0.010	Volume: 108,566		
Last: I.IUU	Change (%): +0.92	Range: 1.040 - 1.130		
TA Scanner Resu	lts based on historical data	up to 28 Jun 2023		

Condition	Signal	Explanation
Accumulation Distribution: Bullish Accumulation Distribution	Long	Accumulation distribution increasing for the last 7 days
Bollinger Band: High Above Upper Bollinger Band	Neutral	 High above upper bollinger band(14,2). Average volume(5) is above 100,000.
Price: Consecutive Days Gains	Long	 Close price has been increasing over the last 5 days. Average volume(5) above 100,000.
Price: New 52 Week High	Long	 Stock reach a new 52 week high. Average volume(30) is above 50000.
RSI: RSI Overbought	Short	 RSI(20) is above 80. RSI(20) is increasing for the last 3 days. Stock has more than 75 days of historical data.
Volume: 10 Days large value Buy Up trade	Long	 1. 150K value Buy Up greater than Sell Down by 20% for 10 days. 2. 50K-100K value Buy Up greater than Sell Down by 20% for 10 days. 3. Average volume(10) is above 1000000
Williams %R: Bearish Williams %R	Short	1. Williams %R(26) between 0 and -20. 2. Average volume(5) is above 100,000.

Disclaimer: The information on this page is provided as a service to readers. It does not constitute financial advice and/or any investment recommendations. Past performance is not indicative of future results. We assume no liability for damages resulting from or arising out of the use of such information. It would be best if you did your own research to make your personal investment decisions wisely or consult a licenced investment advisor.

Candlestick: Bullish Engulfing	Long	Bullish: Engulfing
MA: Short Term Bearish Moving Average Crossover	Short	MA(10) crossed below MA(15) within the last 1 day.
Volume: Consecutive Days Of Increasing Average Volume	Long	 Average Volume(20) has been increasing over the last 2 weeks. Average volume(20) is above 100000

BNN'S INTERVENTION **IN FOREX MARKET NOT OUT OF THE ORDINARY** -RAFIZI

FRIDAY JUNE 30 2023 Invest | 22

A coording to Economy Minister Rafizi Ramli, intervention in the forex market is a normal and routine matter for Bank Negara Malaysia (BNM), which continuously monitors capital inflows and outflows. There is a need for BNM to monitor the currency rate movements amid certain situations, especially those involving a large amount of Ringgit. An example is when an export firm exports goods and receives the payments in USD, so the currency being retained in Malaysia is not in Ringgit. If the foreign currency amount is large and the situation persists, it will obviously have an impact on the Ringgit.

MARKET SENTIMENTS

That is the context for BNM's intervention for the need for detailed knowledge of factors other than global ones that influence currency values. He was speaking at a press conference on Wednesday (June 28) when commenting on BNM's recent statement on its intervention in the forex market.

FRIDAY JUNE 30 2023 Invest | 23

BNM assistant governor Adnan Zaylani, who is also the Financial Markets Committee (FMC) chairman had said in a statement on Tuesday that BNM would intervene in the forex market to stem currency movements that were deemed excessive. While the value of the Ringgit will continue to remain market-determined, BNM expects that ongoing measures by the government to further strengthen the economy will help ensure that the Ringgit better reflects the country's fundamentals. The FMC said the extent of the recent depreciation of the Ringgit was not reflective of the country's economic fundamentals.

Rafizi said that the moderation of inflation rate to 2.8% in May 2023 was the lowest level since the inflation downtrend that began in September 2022 at 4.v5%. The lower May 2023 inflation signals a broad decline across all spending categories, marking a comprehensive price stabilisation. He was optimistic that the inflation rate downtrend would continue based on forecasts and data as well as the domestic and international macroeconomic situations.

THE LI RECORDED 108.4 POINTS IN APRIL 2023, REFLECTING MALAYSIA'S CHALLENGING ECONOMIC SCENARIO – DOSM

The Leading Index (LI) is a predictive tool used to anticipate economic upturns and downturns in an average of four to six months ahead. According to the Department of Statistics Malaysia, the Leading Index for Malaysia declined further to negative 2.7 per cent, registering 108.4 points in April 2023 as against 111.4 points in the preceding year. Decreases were recorded in all of the LI component, which resulted in a softer performance except the Number of Housing Units Approved showed an uptick. Concurrently, the monthly LI dropped 1.6 per cent in

MARKET SENTIMENTS

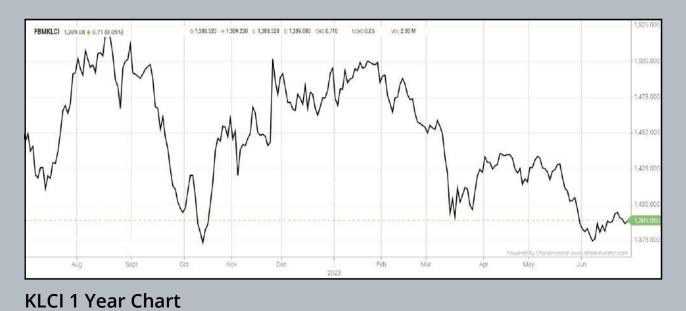
April 2023, as opposed to negative 1.1 per cent in the previous month. Apart from Expected Sales Value in Manufacturing, most components similarly experienced downturns.

The April smoothed LI growth rate remained below the 100.0 points trend for seven consecutive months, reflecting Malaysia's challenging economic outlook in the near term, with global economic conditions adding to the challenges. In terms of the current economic situation, the Coincident Index (CI) registered 121.8 points in April 2023, an increase of 2.2 per cent compared to 119.2 points in the same month of the previous year.

The increase in the Volume Index of Retail Trade (9.5%) contributed significantly to this growth. Meanwhile, the CI decreased by 0.1 per cent month on month, owing to the unfavourable performance of the Industrial Production Index (1.0%).

EYE ON THE MARKETS

On Wednesday (28June), the Ringgit closed at 4.6720 against the USD and 3.4568 to the Sing Dollar. On Monday (26June), the FBM KLCI opened at 1391.55. As at Friday (30June) 9:00am, the FBM KLCI is down 3.03 points for the week at 1388.52. Over in US, the overnight Dow Jones Industrial Average closed up 269.76 points (+0.80%) to 34,122.42 whilst the NASDAQ shed 0.42 points (-0.02%) to 13,591.33.



REGIONAL MARKETS

Over 5 trading days



Price > Stock Prices
 Select Market: NASDAQ / NYSE / IDX / SET / HKEX / SGX (One bourse at a time)
 select Stocks Tab

ShareInvestor WebPro (www.shareinvestor.com/my)

 select Ranking Top Gainers or Top Losers (Over 5 Trading Days)
 Mouse over Column Layout > select Edit Customs > select Name e Price > select 5 Da

Invest |25

Change > select 52 Weeks High	> select 52 Weeks Low > Mouse Over Column Layout > se	elect Custom

NASDAQ (USD)										
Top Gainers							Top Losers			
Name	Last Done	Change Over 5 Days	52 Weeks High	52 Weeks Low		Name	Last Done	Change Over 5 Days	52 Weeks High	52 Weeks Low
FIRST CITIZENS BANCSHARES INC NRTH	1,273.360	+53.830	1,345.435	505.840		REGENERON PHARMACEUTICALS INC	708.420	-71.390	837.550	563.820
OLD DOMINION FREIGHT LINE INC	375.750	+44.840	381.810	240.000		MERCADOLIBRE INC	1,171.450	-70.060	1,365.640	611.460
BROADCOM INC	862.570	+40.420	921.780	415.068		ATRION CORP	557.600	-37.600	705.740	500.000
CHARTER COMMUNICATIONS INC	362.680	+36.770	496.370	297.660		MADRIGAL PHARMACEUTICALS INC	220.210	-23.190	322.670	57.210
BOOKING HOLDINGS INC	2,655.910	+31.980	2,786.850	1,616.850		NVIDIA CORP	408.220	-22.030	439.900	108.130

NYSE (USD)											
	Top Gain	iers			Top Losers						
Name	Last Done	Change Over 5 Days	52 Weeks High	52 Weeks Low							
BERKSHIRE HATHAWAY INC	512,260.000	+2,260.010	522,000.000	393,012.250	BIGLARI HOLDINGS INC	939.000	-14.430	1,058.500	575.260		
NVR INC	6,295.610	+233.040	6,386.620	3,816.555	THERMO FISHER SCIENTIFIC INC	514.390	-13.920	611.060	475.770		
CHIPOTLE MEXICAN GRILL	2,110.600	+66.920	2,139.880	1,233.610	UNIFIRST CORP	156.480	-13.690	205.590	152.840		
GRAINGER W W INC	782.300	+46.370	778.160	441.630	HERSHEY COMPANY	248.680	-11.630	276.880	211.490		
MARKEL GROUP INC	1,372.460	+40.940	1,458.560	1,064.090	ELEVANCE HEALTH INC	440.100	-9.770	549.520	428.870		

	IDX (Rupiah)												
	Top Gaine	ers				Top Los	sers						
Name	Last Done	Change Over 5 Days	52 Weeks High	52 Weeks Low	Name	52 Weeks High	52 Weeks Low						
ADIRA DINAMIKA MULTI FINANCE TBK	11,700.000	+1,500.000	12,400.000	7,900.000	GUDANG GARAM TBK	27,800.000	-925.000	31,950.000	16,500.000				
BAYAN RESOURCES TBK	16,000.000	+800.000	24,800.000	6,300.000	TELEFAST INDONESIA TBK	2,500.000	-660.000	5,900.000	2,310.000				
DIAN SWASTATIKA SENTOSA TBK	38,000.000	+700.000	40,575.000	31,700.000	GOLDEN ENERGY MINES TBK	5,800.000	-650.000	8,250.000	5,700.000				
MANDALA MULTIFINANCE TBK PT	2,680.000	+640.000	3,030.000	1,340.000	NFC INDONESIA TBK	5,000.000	-500.000	13,375.000	4,400.000				
INDOINTERNET TBK	18,750.000	+600.000	25,625.000	17,575.000	NUSANTARA PELABUHAN HANDAL TRK	990.000	-430.000	1,600.000	510.000				

	SET (Thai Baht)											
	Top Gainers					Top Losers						
Name	Last Done	Change Over 5 Days	52 Weeks High	52 Weeks Low		Name		Last Done	Change Over 5 Days	52 Weeks High	52 Weeks Low	
BTNC	45.500	+21.100	61.000	10.000		SFP		252.000	-48.000	327.000	108.000	
ТВМ	21.300	+3.200	45.250	17.200		ВН		222.000	-10.000	256.000	175.000	
ТТІ	25.000	+3.000	53.000	21.000		BBIK		100.500	-8.500	143.500	57.750	
HANA	45.750	+2.250	65.000	32.750		ICC		35.000	-7.750	52.250	29.500	
NKI	33.250	+2.000	44.500	30.000		SCC		320.000	-7.000	380.000	300.000	

HKEX (HKD)													
	Top Gainers					Top Losers							
Name	Last Done	Change Over 5 Days	52 Weeks High	52 Weeks Low	Name	Last Done	Change Over 5 Days	52 Weeks High	52 Weeks Low				
SWIRE PACIFIC	60.400	+7.050	72.600	42.600	BYD COMPANY LIMITED	247.800	-16.800	330.000	161.700				
QIFU TECHNOLOGY INC	66.250	+5.700	98.350	50.000	NOAH HOLDINGS PRIVATE WEALTH AND AS	217.800	-16.200	326.800	200.800				
DPC DASH LTD	51.650	+5.150	65.300	42.000	BYD COMPANY LIMITED	229.200	-14.600	243.800	228.400				
EVEREST MEDICINES LTD	23.300	+4.860	30.000	5.980	CHINA TOURISM GROUP DUTY FREE CORP	107.100	-14.300	280.000	104.800				
NETEASE INC	152.600	+4.100	157.300	84.050	YUM CHINA HOLDINGS INC	437.600	-13.000	514.500	300.000				

SGX (SGD)											
	Top Gainers				Top Losers						
Name	Last Done	Change Over 5 Days	52 Weeks High	52 Weeks Low	Name	Last Done	Change Over 5 Days	52 Weeks High	52 Weeks Low		
JMH USD	51.720	+1.220	57.800	42.600	SHANGRI-LA HKD	5.870	-0.410	8.400	4.300		
GOLDEN ENERGY	0.955	+0.729	1.040	0.420	NIO Inc. USD OV	9.250	-0.310	22.810	7.420		
DBS	31.520	+0.170	35.855	29.009	VENTURE	14.890	-0.310	18.750	14.540		
GREAT EASTERN	17.710	+0.160	19.700	16.850	UOB	27.720	-0.270	31.400	25.910		
SEMBCORP IND	5.540	+0.160	5.820	2.744	OCBC BANK	12.250	-0.260	13.230	11.200		

Disclaimer: The information on this page is provided as a service to readers. It does not constitute financial advice and/or any investment recommendations. Past performance is not indicative of future results. We assume no liability for damages resulting from or arising out of the use of such information. It would be best if you did your own research to make your personal investment decisions wisely or consult a licenced investment advisor.

BEYOND BUFFETT: CRAFTING YOUR UNIQUE INVESTMENT PLAYBOOK



Devanesan Evanson

Chief Executive Officer, Minority Shareholders Watch Group n the vast and dynamic world of investing, it is not uncommon to encounter enthusiasts who can recite the wisdom of renowned investors like Warren Buffett, yet struggle to achieve success. Picture this: two investors, both exposed to the same investing principles and philosophies, and both with an equal reverence for investment legends like Buffett. Despite these similarities, one consistently outperforms the other. What sets them apart? It is not as simple as attributing the difference to mere

FROM THE OBSERVER

FRIDAY JUNE 30 2023 Invest | 27

luck or hard work. Instead, the answer may lie in the often overlooked elements of individuality and adaptability in investing.

TAKING INSPIRATION, NOT IMITATION, FROM THE GREATS

Consider the perspective of Michael Burry, the maverick investor best known for his successful bet against the mid-2000s US housing bubble. While recognizing Buffett's unparalleled acumen, Burry suggests that blindly imitating the strategies of successful investors is far from a guarantee of success. Instead, he emphasizes the necessity of learning from these investing luminaries while also developing a strategy that is suited to one's unique circumstances. "Buffett is unique, and so must any investor be," Burry once said. He noted that Buffett did not mimic his mentor, Benjamin Graham, but instead crafted his own investment approach and philosophy. "If you are going to be a great investor, you have to fit the style to who you are."

Bolstering Burry's viewpoint is none other than the Oracle of Omaha himself. During the 1994 Berkshire Hathaway annual meeting, a shareholder posed a question to Buffett seeking his thoughts on Peter Lynch—a highly successful investor who managed the Magellan Fund at Fidelity Investments from 1977 to 1990 and significantly outperformed the market during that period. Given some overlaps between their investing styles, the shareholder was intrigued as to how Buffett viewed Lynch's investing philosophy in contrast to his own.

Buffett acknowledged the overlaps, but also emphasized a clear distinction: Lynch leaned towards a more diversified investment strategy, holding a broad portfolio of stocks, while Buffett himself favored a more concentrated approach. Buffett remarked that if he tried to adopt Lynch's style, or if Lynch sought to emulate his, they might not have achieved the same level of success.

FROM THE OBSERVER

Importantly, Buffett stressed that there is no single "correct" way to invest, likening it to a journey to "heaven" with no definitive path. His exact words were, "I have said in investing, in the past, that there is more than one way to get to heaven, and there is not a true religion in this, but there are some very useful religions." The takeaway from Buffett's metaphor is the validation of various investment philosophies.

FRIDAY JUNE 30 2023 Invest | 28

LAYING THE FOUNDATION

The importance of creating a personalized investment playbook becomes clearer as you delve deeper into the world of investing. Start by immersing yourself in the wisdom of accomplished investors such as Buffett. Delving into their strategies, principles, and philosophies lays a solid foundation for your investment journey. These guides provide you with the ability to grasp the logic and intuition behind successful investment decisions, from understanding market trends to the critical analysis of company financials.

While the wisdom of successful investors can illuminate the path, theoretical understanding alone is not sufficient. A key component of successful investing lies in your ability to introspect and evaluate your unique circumstances that will serve as a compass, guiding you towards an investment approach that meshes with your unique self.

LEVERAGING YOUR STRENGTHS

Embracing your distinctiveness within the realm of investing is critical, as formulaic approaches often fall short in delivering consistent results. Leverage your strengths, skills, and passions to forge a successful strategy. Do you have a knack for understanding technology companies, or do you feel more comfortable investing in traditional sectors like consumer goods? Identifying your comfort zone and areas of expertise can help you make more informed investment decisions.

Investing is not a static field; it is a dynamic landscape that requires adaptability. Being receptive to market shifts and flexible in your

FROM THE OBSERVER

strategies is essential. The market is an ever-evolving landscape with new sectors and trends emerging frequently. Willingness to learn, staying abreast with the latest market developments, and adapting your approach accordingly is a critical factor in unlocking your investment potential and paving the way for success.

FRIDAY JUNE 30 2023 Invest | 29

So, as you map out your investing journey, remember that the route to financial success is not a mere replication of someone else's path. It is an intricate trail that you chart, guided by the investment philosophy that resonates with you the most. In this constantly evolving investment arena, may you find your unique way to investment heaven. And remember: in this arena, your individuality is not just your identity—it is your competitive edge.

Stay invested. Stay unique. Stay you.

Clint Loh Manager, Corporate Monitoring

This article appeared in the The Observer, a weekly newsletter published by The Minority Shareholders Watch Group (MSWG) and reproduced here with their permission. Do follow MSWG's Twitter account at @MSWGMalaysia and share your thought on their tweets from time to time.



INSIDER ACTIVITY

DEFINITION: Insider Activity shows the trades made by substantial shareholders or directors of the company. Purchases by the directors and company share buyback may indicate the share price is undervalued and brings confidence to the price trend of the share price.



ShareInvestor WebPro > Fundamental > Insider Trades > click Search tab > Select Bursa > click Stock name > scroll up and leave at <Select Counter> Type Date Range for Announcement Date > click Search

Invest |30

Notice Period is 18th Ju	ne _ 24th lu	ne 2023			
Notice Period is Totil ju	ne - 2401 ju		Bought /	No. of S	hares
Effective Change Date	Stock Name	Buyer/ Seller Name [Classification]	(Sold) ['000]	After Tra	
			Total	Total	% Held
16 JUN 2023 - 19 JUN 2023	3A	MR TEO KWEE HOCK [SSH]	146	47,822	9.779
19 JUN 2023 - 19 JUN 2023	ADVPKG	MR PETER LING EE KONG [DIR/CEO]	5	8,455	10.471
19 JUN 2023 - 19 JUN 2023	ADVPKG	MR PETER LING EE KONG [SSH]	5	8,455	10.471
19 JUN 2023 - 19 JUN 2023	ADVPKG	KSL CAPITAL SDN BHD [SSH]	-0.4	7,335	9.099
19 JUN 2023 - 19 JUN 2023	ADVPKG	MR LIEW KIT [SSH]	-0.4	7,339	9.104
15 JUN 2023 - 16 JUN 2023	ADVPKG	KSL CAPITAL SDN BHD [SSH]	-0.2	7,336	9.099
15 JUN 2023 - 16 JUN 2023	ADVPKG	MR LIEW KIT [SSH]	-0.2	7,340	9.104
21 JUN 2023 - 21 JUN 2023	AIRPORT	KUMPULAN WANG PERSARAAN (DIPERBADANKAN) [SSH]	608	112,441	6.739
19 JUN 2023 - 19 JUN 2023	AIRPORT	EMPLOYEES PROVIDENT FUND BOARD [SSH]	-327	221,218	13.258
16 JUN 2023 - 16 JUN 2023	AIRPORT	EMPLOYEES PROVIDENT FUND BOARD [SSH]	-3,000	221545	13.278
15 JUN 2023 - 15 JUN 2023	AIRPORT	EMPLOYEES PROVIDENT FUND BOARD [SSH]	-98	224545	13.457
14 JUN 2023 - 14 JUN 2023	AIRPORT	EMPLOYEES PROVIDENT FUND BOARD [SSH]	-266	224642	13.463
19 JUN 2023 - 19 JUN 2023	ALLIANZ	EMPLOYEES PROVIDENT FUND BOARD [SSH]	-22	12,979	7.293
16 JUN 2023 - 16 JUN 2023	ALLIANZ	EMPLOYEES PROVIDENT FUND BOARD [SSH]	-25	13,000	7.305
15 JUN 2023 - 15 JUN 2023	ALLIANZ	EMPLOYEES PROVIDENT FUND BOARD [SSH]	-17	13,025	7.319
21 JUN 2023 - 21 JUN 2023	AMEREIT	MR LEE SAI BOON [SSH]	130	276,246	52.91
15 JUN 2023 - 15 JUN 2023	ANCOMNY	DATO' SIEW KA WEI [DIR/CEO]	-2,000	21,878	19.699
14 JUN 2023 - 14 JUN 2023	ANCOMNY	DATO' SIEW KA WEI [DIR/CEO]	-5,000	193,543	20.698
14 JUN 2023 - 14 JUN 2023	ANCOMNY	DATO' SIEW KA WEI [SSH]	-5,000	193,543	20.698
19 JUN 2023 - 19 JUN 2023	ASTRA	DATIN WONG MUH RONG [DIR/CEO]	47	45,401	16.682
19 JUN 2023 - 19 JUN 2023	ASTRA	DATIN WONG MUH RONG [SSH]	47	45,401	16.682
19 JUN 2023 - 19 JUN 2023	AXIATA	EMPLOYEES PROVIDENT FUND BOARD [SSH]	3,000	1,577,243	17.183
16 JUN 2023 - 16 JUN 2023	AXIATA	EMPLOYEES PROVIDENT FUND BOARD [SSH]	2,337	1,574,243	17.151
15 JUN 2023 - 15 JUN 2023	AXIATA	EMPLOYEES PROVIDENT FUND BOARD [SSH]	3,000	1,571,906	17.125
14 JUN 2023 - 14 JUN 2023	AXIATA	EMPLOYEES PROVIDENT FUND BOARD [SSH]	3,000	1,568,906	17.092
15 JUN 2023 - 15 JUN 2023	AXREIT	EMPLOYEES PROVIDENT FUND BOARD [SSH]	281	285,018	16.37
14 JUN 2023 - 14 JUN 2023	AXREIT	EMPLOYEES PROVIDENT FUND BOARD [SSH]	540	284,738	16.354
19 JUN 2023 - 19 JUN 2023	AXTERIA	MR WOO WAI ONN @ FOO WAI ONN [DIR/CEO]	13,300	146,169	20.393
19 JUN 2023 - 19 JUN 2023	AXTERIA	MR WOO WAI ONN @ FOO WAI ONN [SSH]	13,300	146,169	20.393
19 JUN 2023 - 19 JUN 2023	AXTERIA	MR YEE WEI MENG [DIR/CEO]	-13,300	54,067	7.544
19 JUN 2023 - 19 JUN 2023	AXTERIA	MR YEE WEI MENG [SSH]	-13,300	54,067	7.544
20 JUN 2023 - 20 JUN 2023	AZRB	TAN SRI DATO' LAU YIN PIN @ LAU YEN BENG [DIR/ CEO]	-100	2,000	0.335
19 JUN 2023 - 19 JUN 2023	BAHVEST	INNOSABAH CAPITAL HOLDINGS SDN BHD [SSH]	3,789	90,683	7.314
21 JUN 2023 - 21 JUN 2023	BARAKAH	DATUK MOHD ZAID BIN IBRAHIM [DIR/CEO]	-1,000	1,200	0.12
19 JUN 2023 - 19 JUN 2023	BAUTO	EMPLOYEES PROVIDENT FUND BOARD [SSH]	-500	122,250	10.47
16 JUN 2023 - 16 JUN 2023	BAUTO	EMPLOYEES PROVIDENT FUND BOARD [SSH]	-264	122,750	10.513
16 JUN 2023 - 16 JUN 2023	BAUTO	DATO' AMER HAMZAH BIN AHMAD [SSH]	100	176,455	15.113
16 JUN 2023 - 16 JUN 2023	BAUTO	DATO' LEE KOK CHUAN [DIR/CEO]	100	175,914	15.066
16 JUN 2023 - 16 JUN 2023	BAUTO	DATO' LEE KOK CHUAN [SSH]	100	175,914	15.066
16 JUN 2023 - 16 JUN 2023	BAUTO	DYNAMIC MILESTONE SDN BHD [SSH]	100	172,011	14.732
16 JUN 2023 - 16 JUN 2023	BAUTO	TAN SRI DATO' SRI YEOH CHOON SAN [DIR/CEO]	100	176,046	15.078
16 JUN 2023 - 16 JUN 2023	BAUTO	TAN SRI DATO' SRI YEOH CHOON SAN [SSH]	100	176,046	15.078
15 JUN 2023 - 15 JUN 2023	BAUTO	EMPLOYEES PROVIDENT FUND BOARD [SSH]	-150	123,014	10.536
14 JUN 2023 - 14 JUN 2023	BAUTO	EMPLOYEES PROVIDENT FUND BOARD [SSH]	-350	123,164	10.549
21 JUN 2023 - 21 JUN 2023	BIG	MISS PRISTINE CHNG SERNH HUI [SSH]	1,989	16,381	25.804
	BINTAI		3,409		7.428
22 JUN 2023 - 22 JUN 2023		DATUK TAY CHOR HAN [DIR/CEO]		66,339	
22 JUN 2023 - 22 JUN 2023	BINTAL	DATUK NG CHOON KOON [DIR/CEO]	3,409	66,339	7.428
21 JUN 2023 - 22 JUN 2023	BINTAI	DATUK NG CHOON KOON [DIR/CEO]	3,180	42,104	4.714
16 JUN 2023 - 20 JUN 2023	BINTAI	DATUK NG CHOON KOON [DIR/CEO]	6,820	38,924	4.358
16 JUN 2023 - 16 JUN 2023	BJLAND	BERJAYA CAPITAL BERHAD [SSH]	2,556	273,856	5.566
16 JUN 2023 - 16 JUN 2023	BJLAND	BERJAYA CORPORATION BERHAD [SSH]	2,556	3,984,338	80.974
16 JUN 2023 - 16 JUN 2023	BJLAND	BERJAYA GROUP BERHAD [SSH]	2,556	3,566,238	72.477
16 JUN 2023 - 16 JUN 2023	BJLAND	BIZURAI BIJAK SDN BHD [SSH]	2,556	880,542	17.896
16 JUN 2023 - 16 JUN 2023	BJLAND	JUARA SEJATI SDN BHD [SSH]	2,556	1,705,217	34.655
16 JUN 2023 - 19 JUN 2023	BSTEAD	LEMBAGA TABUNG ANGKATAN TENTERA [SSH]	2,175	1,624,478	80.142
16 JUN 2023 - 16 JUN 2023	CARIMIN	MR LIM YEW HOE [DIR/CEO]	200	9,390	4.015
19 JUN 2023 - 19 JUN 2023	CDB	EMPLOYEES PROVIDENT FUND BOARD [SSH]	130	1,125,860	9.597
16 JUN 2023 - 16 JUN 2023	CDB	EMPLOYEES PROVIDENT FUND BOARD [SSH]	-2,170	1,125,730	9.596
15 JUN 2023 - 15 JUN 2023	CDB	EMPLOYEES PROVIDENT FUND BOARD [SSH]	-729	1,127,900	9.614
14 JUN 2023 - 14 JUN 2023	CDB	EMPLOYEES PROVIDENT FUND BOARD [SSH]	-1,026	1,128,629	9.62
15 JUN 2023 - 16 JUN 2023	CEPAT	DATIN SERI OOI AH THIN [SSH]	27	119,528	38.69
10 0011 2023 - 10 0011 2023	OLIMI		21	119,528	00.09

Notice Period is 18th Ju	ne – 24th Ju	ne 2023			
Effective Change Date	Stock	Buyer/ Seller Name [Classification]	Bought / (Sold) ['000]	No. of S After Tra	
Encetive enange bate	Name	Suyer, seller Name [elassification]	Total	Total	% Held
15 JUN 2023 - 16 JUN 2023	CEPAT	DATO' MAH POOI SOO REALTY SDN. BHD. [SSH]	27	119,528	38.69
15 JUN 2023 - 16 JUN 2023	CEPAT	DATO' SERI MAH KING SENG [DIR/CEO]	27	119,528	38.69
15 JUN 2023 - 16 JUN 2023	CEPAT	DATO' SERI MAH KING SENG [SSH]	27	119,528	38.69
15 JUN 2023 - 16 JUN 2023	CEPAT	MHC PLANTATIONS BHD. [SSH]	27	119,528	38.69
15 JUN 2023 - 16 JUN 2023	CEPAT	TAN SRI DR MAH KING THIAN @ MAH KING THIAM	27	119,528	38.69
15 JUN 2023 - 16 JUN 2023	CEPAT	[DIR/CEO] TAN SRI DR MAH KING THIAN @ MAH KING THIAM	27	119,528	38.69
		[SSH]			
15 JUN 2023 - 15 JUN 2023	CGB	MR CHEW HIAN TAT [DIR/CEO]	655	42,165	28.199
15 JUN 2023 - 15 JUN 2023	CGB	MR CHEW HIAN TAT [SSH]	655	42,165	28.199
16 JUN 2023 - 16 JUN 2023	CHGP	DATIN LEE TEOH KEE [SSH]	4,154	38,991	7.125
16 JUN 2023 - 16 JUN 2023	CHGP	DATO' GOH BOON KOON [SSH]	13,693	50,671	9.26
13 JUN 2023 - 13 JUN 2023	CIMB	EMPLOYEES PROVIDENT FUND BOARD [SSH]	3,508	1,502,713	14.09
19 JUN 2023 - 19 JUN 2023	CITAGLB	TAN SRI DATO' SRI (DR.) MOHAMAD NORZA BIN ZAKARIA [SSH]	237	164,228	39.334
19 JUN 2023 - 19 JUN 2023	CITAGLB	TAN SRI DATO' SRI MOHAMAD NORZA BIN ZAKARIA [DIR/CEO]	237	164,228	39.334
16 JUN 2023 - 16 JUN 2023	CITAGLB	TAN SRI DATO' SRI (DR.) MOHAMAD NORZA BIN ZAKARIA [DIR/CEO]	116	163,990	39.277
16 JUN 2023 - 16 JUN 2023	CITAGLB	TAN SRI DATO' SRI (DR.) MOHAMAD NORZA BIN ZAKARIA [SSH]	116	163,990	39.277
19 JUN 2023 - 21 JUN 2023	D&O	PUAN SRI NONADIAH BINTI ABDULLAH [SSH]	-2,000	99,138	8.008
19 JUN 2023 - 21 JUN 2023	D&O	TAN SRI MOHAMMED AZLAN BIN HASHIM [DIR/CEO]	-2,000	99,138	8.008
19 JUN 2023 - 21 JUN 2023	D&O	TAN SRI MOHAMMED AZLAN BIN HASHIM [SSH]	-2,000	99,138	8.008
19 JUN 2023 - 19 JUN 2023	DFX	DATUK WIRA LAU CHI CHIANG [DIR/CEO]	1,376	18,050	2.421
19 JUN 2023 - 19 JUN 2023	DLADY	CITIGROUP NOMINEES (TEMPATAN) SDN BHD EM- PLOYEES PROVIDENT FUND BOARD [SSH]	-15	6,542	10.222
15 JUN 2023 - 15 JUN 2023	DLADY	CITIGROUP NOMINEES (TEMPATAN) SDN BHD EM- PLOYEES PROVIDENT FUND BOARD [SSH]	-500	6,557	10.245
14 JUN 2023 - 14 JUN 2023	DLADY	CITIGROUP NOMINEES (TEMPATAN) SDN BHD EM- PLOYEES PROVIDENT FUND BOARD [SSH]	-50	7,057	11.026
19 JUN 2023 - 19 JUN 2023	DSONIC	MR CHEW BEN BEN [SSH]	-450	151,877	5.365
19 JUN 2023 - 20 JUN 2023	DUFU	LEE SU HUI-FEN ALSO KNOWN AS FLORA SU [SSH]	134	51,848	19.516
19 JUN 2023 - 20 JUN 2023	DUFU	LEE WEN-JUNG [SSH]	134	51,933	9.793
19 JUN 2023 - 20 JUN 2023	DUFU	PERFECT COMMERCE SDN. BHD. [SSH]	134	51,648	9.739
20 JUN 2023 - 20 JUN 2023	ECOFIRS	DATO' TIONG KWING HEE [DIR/CEO]	-6,309	81,944	6.788
20 JUN 2023 - 20 JUN 2023	ECOFIRS	DATO' TIONG KWING HEE [SSH]	-6,309	81,944	6.788
19 JUN 2023 - 19 JUN 2023	ECONBHD	EMPLOYEES PROVIDENT FUND BOARD [SSH]	100	122,468	8.64
14 JUN 2023 - 14 JUN 2023	ECONBHD	EMPLOYEES PROVIDENT FUND BOARD [SSH]	1,427	122,368	8.633
21 JUN 2023 - 21 JUN 2023	EG	DATO' KANG PANG KIANG [DIR/CEO]	529	66,458	16.041
21 JUN 2023 - 21 JUN 2023	EG	DATO' KANG PANG KIANG [SIN/CEC]	529	66,458	16.041
16 JUN 2023 - 16 JUN 2023	EITA	MADAM GOH KIN BEE [SSH]	10	40,330	15.505
16 JUN 2023 - 16 JUN 2023	EITA	MR LIM JOO SWEE [DIR/CEO]	10	40,330	15.505
	EITA		10	40,437	
16 JUN 2023 - 16 JUN 2023		MR LIM JOO SWEE [SSH]			15.546
19 JUN 2023 - 20 JUN 2023	EMICO	MADAM LIM POH HOON [SSH]	-7,997	29,791	23.93
19 JUN 2023 - 20 JUN 2023	EMICO	MR LIM TECK CHYE [DIR/CEO]	-7,997	29,791	23.93
19 JUN 2023 - 20 JUN 2023	EMICO	MR LIM TECK CHYE [SSH]	-7,997	29,791	23.93
19 JUN 2023 - 20 JUN 2023	EMICO		-7,997	29,791	23.93
16 JUN 2023 - 16 JUN 2023	F&N	EMPLOYEES PROVIDENT FUND BOARD [SSH]	-131	42,323	11.539
15 JUN 2023 - 15 JUN 2023	F&N	EMPLOYEES PROVIDENT FUND BOARD [SSH]	-4	42,453	11.575
14 JUN 2023 - 14 JUN 2023	F&N	EMPLOYEES PROVIDENT FUND BOARD [SSH]	-251	42,457	11.576
19 JUN 2023 - 19 JUN 2023	FBBHD	MR NG KIAN BOON [DIR/CEO]	-2,140	197,461	91.417
19 JUN 2023 - 19 JUN 2023	FBBHD	MR NG KIAN BOON [SSH]	-2,140	197,461	91.417
14 JUN 2023 - 14 JUN 2023	FFB	EMPLOYEES PROVIDENT FUND BOARD [SSH]	1,091	131,727	7.037
15 JUN 2023 - 16 JUN 2023	FRONTKN	MR OOI KENG THYE [SSH]	-4,300	213,125	13.567
19 JUN 2023 - 19 JUN 2023	GAMUDA	EMPLOYEES PROVIDENT FUND BOARD (EPF BOARD) [SSH]	467	378,564	14.22
16 JUN 2023 - 16 JUN 2023	GAMUDA	EMPLOYEES PROVIDENT FUND BOARD (EPF BOARD) [SSH]	-1,334	378,097	14.21
14 JUN 2023 - 14 JUN 2023	GAMUDA	EMPLOYEES PROVIDENT FUND BOARD (EPF BOARD) [SSH]	-17	379,431	14.26
15 JUN 2023 - 15 JUN 2023	GASMSIA	EMPLOYEES PROVIDENT FUND BOARD [SSH]	254	80,126	6.24
14 JUN 2023 - 14 JUN 2023	GASMSIA	EMPLOYEES PROVIDENT FUND BOARD [SSH]	5	79,872	6.22
14 JUN 2023 - 16 JUN 2023	GREATEC	DATO' SERI WONG SIEW HAI [DIR/CEO]	-6	1,057	0.084
20 JUN 2023 - 20 JUN 2023	GUH	DATUK SERI KENNETH H'NG BAK TEE [DIR/CEO]	300	5,146	1.829
19 JUN 2023 - 19 JUN 2023	GUH	DATUK SERI KENNETH H'NG BAK TEE [DIR/CEO]	200	4,846	1.723

Disclaimer: The Information in Insider Activity is extracted from <u>www.shareinvestor.com/fundamental/insider_trades</u>. The information on this page is provided as a service to readers. It does not constitute financial advice and/or any investment recommendations. We assume no liability for damages resulting from or arising out of the use of such information. Whilst every effort is made to ensure accuracy, the information presented is not the official record of shareholder filings. Readers are advised to read the original filings on the Bursa Malaysia website at www.bursamalaysia.com



www.purnellwatches.com





INSIDER ACTIVITY

FRIDAY JUNE 30 2023 Invest | 31

Notice Period is 18th Jur	ne – 24th lui	ne 2023				Notice Period is 18th Ju	ne – 24th lu	ine 2023			
			Bought /	No. of S	hares				Bought /		Shares
Effective Change Date	Stock Name	Buyer/ Seller Name [Classification]	(Sold) ['000]	After Tra		Effective Change Date	Stock Name	Buyer/ Seller Name [Classification]	(Sold) ['000]		ade ['000]
20 JUN 2023 - 20 JUN 2023	НСК	HIICHIIKOK EQUITIES SDN BHD [SSH]	-2,336	Total 247,923	% Held	19 JUN 2023 - 19 JUN 2023	MPHBCAP	DATO SERI LIM TIONG CHIN [DIR/CEO]	Total	Total 10,614	% Held
20 JUN 2023 - 20 JUN 2023	нск	TAN SRI HII CHII KOK @ HII CHEE KOK [DIR/CEO]	-2,336	249,973	50.914	20 JUN 2023 - 20 JUN 2023	MRDIY	MR TAN YU YEH [DIR/CEO]	442	4,874,321	51.669
20 JUN 2023 - 20 JUN 2023	нск	TAN SRI HII CHII KOK @ HII CHEE KOK [SSH]	-2,336	249,973	50.914	20 JUN 2023 - 20 JUN 2023	MRDIY	MR TAN YU YEH [SSH]	442	4,874,321	51.669
19 JUN 2023 - 19 JUN 2023	HLBANK	EMPLOYEES PROVIDENT FUND BOARD [SSH]	-597	224,375	10.753	21 JUN 2023 - 21 JUN 2023	MYEG	KUMPULAN WANG PERSARAAN (DIPERBADANKAN)	332	550,522	7.434
16 JUN 2023 - 16 JUN 2023	HLBANK	EMPLOYEES PROVIDENT FUND BOARD [SSH]	-64	224,972	10.782	19 JUN 2023 - 19 JUN 2023	NESTLE	[SSH] EMPLOYEES PROVIDENT FUND BOARD [SSH]	23	21,474	9.157
15 JUN 2023 - 15 JUN 2023	HLBANK	EMPLOYEES PROVIDENT FUND BOARD [SSH]	-823	225,036	10.785	16 JUN 2023 - 16 JUN 2023	NESTLE	EMPLOYEES PROVIDENT FUND BOARD [SSH]	-55	21,474	9.137
14 JUN 2023 - 14 JUN 2023	HLBANK	EMPLOYEES PROVIDENT FUND BOARD [SSH]	49	225,858	10.824	15 JUN 2023 - 15 JUN 2023	NESTLE	EMPLOYEES PROVIDENT FUND BOARD [SSH]	6	21,505	9.171
16 JUN 2023 - 20 JUN 2023	HLIND	PROF DATO' DR JIM KHOR MUN WEI [DIR/CEO]	10	396	0.124	14 JUN 2023 - 14 JUN 2023	NESTLE	EMPLOYEES PROVIDENT FUND BOARD [SSH]	-9	21,500	9.168
19 JUN 2023 - 19 JUN 2023	HUBLINE	BILLION POWER SDN. BHD. [SSH]	1,500	345,695	8.058	16 JUN 2023 - 20 JUN 2023	NEXGRAM	MIDLAND SANDS SDN BHD [SSH]	-43,845	55,034	8.482
19 JUN 2023 - 19 JUN 2023	HUBLINE	MADAM LAU SWEE ENG [SSH]	4,500	589,841	13.749	20 JUN 2023 - 20 JUN 2023	NGGB	DATO' LIM THIAM HUAT [DIR/CEO]	2,350	115,162	13.698
19 JUN 2023 - 19 JUN 2023 19 JUN 2023 - 19 JUN 2023	HUBLINE	MISS KATRINA LING SHIEK NGEE [DIR/CEO] MISS KATRINA LING SHIEK NGEE [SSH]	4,500 4,500	589,841 589,841	13.749 13.749	20 JUN 2023 - 20 JUN 2023	NGGB	DATO' LIM THIAM HUAT [SSH]	2,350	115,162	13.698
19 JUN 2023 - 19 JUN 2023	HUBLINE	MR BERNARD LING ING TAH [SSH]	4,500	589,841	13.749	20 JUN 2023 - 20 JUN 2023	NGGB	MISS LIM KAH YEE [DIR/CEO]	2,350	88,130	10.483
19 JUN 2023 - 19 JUN 2023	HUBLINE	MR DENNIS LING LI KUANG [DIR/CEO]	4,500	589,841	13.749	20 JUN 2023 - 20 JUN 2023	NGGB	MISS LIM KAH YEE [SSH]	2,350	88,130	10.483
19 JUN 2023 - 19 JUN 2023	HUBLINE	MR DENNIS LING LI KUANG [SSH]	4,500	589,841	13.749	20 JUN 2023 - 20 JUN 2023	NGGB	MISS LIM KAH YEN [DIR/CEO]	2,350	103,827	12.35
19 JUN 2023 - 19 JUN 2023	HUBLINE	MR ROYSTON LING ING DING [DIR/CEO]	4,500	589,841	13.75	20 JUN 2023 - 20 JUN 2023	NGGB	MISS LIM KAH YEN [SSH]	2,350	103,827	12.35
19 JUN 2023 - 19 JUN 2023	HUBLINE	MR ROYSTON LING ING DING [SSH]	4,500	589,841	13.75	19 JUN 2023 - 21 JUN 2023	OPCOM	DATO' ONG CHOO MENG [SSH]	9,927	108,570	28.272 8.88
15 JUN 2023 - 15 JUN 2023	IGBB	HSBC ASIA HOLDINGS LIMITED (HAHO) [SSH]	36,511	109,532	8.115	16 JUN 2023 - 16 JUN 2023 14 JUN 2023 - 14 JUN 2023	ORIENT	EMPLOYEE PROVIDENT FUND BOARD [SSH]	-18	55,089 55,107	8.883
15 JUN 2023 - 15 JUN 2023	IGBB	HSBC HOLDINGS PLC (HGHQ) [SSH]	36,511	109,532	8.115	07 JUN 2023 - 07 JUN 2023	OVH	MR KENNY RONALD NGALIN [DIR/CEO]	-105	50,781	12.092
15 JUN 2023 - 15 JUN 2023	IGBB	HSBC INTERNATIONAL TRUSTEE (HOLDINGS) PTE. LTD. (HTHL) [SSH]	36,511	109,532	8.115	07 JUN 2023 - 07 JUN 2023	OVH	MR KENNY RONALD NGALIN [SSH]	-105	50,781	12.092
15 JUN 2023 - 15 JUN 2023	IGBB	HSBC INTERNATIONAL TRUSTEE LIMITED (HKIT) [SSH]	36,511	109,532	8.115	15 JUN 2023 - 15 JUN 2023	PCHEM	EMPLOYEES PROVIDENT FUND BOARD ("EPF BOARD")	3,852	889,577	11.12
15 JUN 2023 - 15 JUN 2023	IGBB	THE HONGKONG AND SHANGHAI BANKING CORPO-	36,511	109,532	8.115	14 1111 0000 14 1111 0000	DOUGH		1.000	005 705	11.070
14 JUN 2023 - 14 JUN 2023	IGBB	RATION LIMITED (HBAP) [SSH]	133,208	407,465	30.188	14 JUN 2023 - 14 JUN 2023	PCHEM	EMPLOYEES PROVIDENT FUND BOARD ("EPF BOARD") [SSH]	1,890	885,725	11.072
14 JUN 2023 - 14 JUN 2023	IGBB	DATO' SERI ROBERT TAN CHUNG MENG [DIR/CEO] MISS ELIZABETH TAN HUI NING [DIR/CEO]	15	407,465	0.003	16 JUN 2023 - 19 JUN 2023	PENERGY	OBYU HOLDINGS SDN. BHD. [SSH]	281	96,239	29.986
14 JUN 2023 - 14 JUN 2023	IGBB	MISS TAN LEI CHENG [DIR/CEO]	8,592	25,775	1.91	16 JUN 2023 - 19 JUN 2023	PENERGY	SHOREFIELD RESOURCES SDN. BHD. [SSH]	281	96,239	29.986
14 JUN 2023 - 14 JUN 2023	IGBB	MISS TAN MEI SIAN [DIR/CEO]	457	1,370	0.101	16 JUN 2023 - 19 JUN 2023	PENERGY	SHOREFIELD SDN. BHD. [SSH]	281	96,239	29.986
14 JUN 2023 - 14 JUN 2023	IGBB	MR TAN BOON LEE [DIR/CEO]	7,450	41,980	3.11	16 JUN 2023 - 19 JUN 2023	PENERGY	TAN SRI BUSTARI BIN YUSUF [SSH]	281	96,239	29.986
16 JUN 2023 - 16 JUN 2023	ІНН	EMPLOYEES PROVIDENT FUND BOARD [SSH]	129	895,244	10.165	19 JUN 2023 - 19 JUN 2023	PERTAMA	DATUK AHMAD NAZRI BIN ABDULLAH [DIR/CEO]	31,175	31,175	7.2
15 JUN 2023 - 15 JUN 2023	інн	EMPLOYEES PROVIDENT FUND BOARD [SSH]	144	895,115	10.164	19 JUN 2023 - 19 JUN 2023	PETGAS	EMPLOYEES PROVIDENT FUND BOARD [SSH]	85 445	280,977 280,892	14.2
14 JUN 2023 - 14 JUN 2023	ІНН	EMPLOYEES PROVIDENT FUND BOARD [SSH]	-2,445	894,971	10.162	16 JUN 2023 - 16 JUN 2023 15 JUN 2023 - 15 JUN 2023	PETGAS	EMPLOYEES PROVIDENT FUND BOARD [SSH]	445 59	280,892	14.196
21 JUN 2023 - 21 JUN 2023	INARI	KUMPULAN WANG PERSARAAN (DIPERBADANKAN) [SSH]	41	347,325	9.304	14 JUN 2023 - 14 JUN 2023	PETGAS	EMPLOYEES PROVIDENT FUND BOARD [SSH]	88	280,388	14.173
20 JUN 2023 - 20 JUN 2023	INARI	KUMPULAN WANG PERSARAAN (DIPERBADANKAN)	224	347,284	9.303	19 JUN 2023 - 19 JUN 2023	PMETAL	DATUK YAU AH LAN @ FARA YVONNE ("DATUK	50	100	0.001
		[SSH]						YVONNE CHIA") [DIR/CEO]			
19 JUN 2023 - 19 JUN 2023	INARI	EMPLOYEES PROVIDENT FUND BOARD [SSH]	45	408,958	10.955	19 JUN 2023 - 19 JUN 2023	PPB	EMPLOYEES PROVIDENT FUND BOARD [SSH]	405	143,310	10.074
20 JUN 2023 - 20 JUN 2023	INARI	KUMPULAN WANG PERSARAAN (DIPERBADANKAN) [SSH]	224	347,284	9.303	16 JUN 2023 - 16 JUN 2023	PPB	EMPLOYEES PROVIDENT FUND BOARD [SSH]	-368	142,904	10.045
16 JUN 2023 - 16 JUN 2023	INARI	EMPLOYEES PROVIDENT FUND BOARD [SSH]	510	408,914	10.954	15 JUN 2023 - 15 JUN 2023 14 JUN 2023 - 14 JUN 2023	PPB PPB	EMPLOYEES PROVIDENT FUND BOARD [SSH]	-26	143,273 143,299	10.071
14 JUN 2023 - 14 JUN 2023	INARI	EMPLOYEES PROVIDENT FUND BOARD [SSH]	2,467	408,403	10.941	21 JUN 2023 - 21 JUN 2023	PWORTH	DATUK LIM NYUK SANG @ FREDDY LIM [DIR/CEO]	52,474	328,968	22.004
19 JUN 2023 - 19 JUN 2023	INGENIEU	MMAG HOLDINGS BERHAD [SSH]	-1,500	181,418	13.111	21 JUN 2023 - 21 JUN 2023	PWORTH	DATUK LIM NYUK SANG @ FREDDY LIM [SSH]	52,474	328,968	22.004
20 JUN 2023 - 20 JUN 2023	KAREX	MR GOH MIAH KIAT [DIR/CEO]	105	233,305	22.146	21 JUN 2023 - 21 JUN 2023	PWROOT	MR LOW JUN LEE [DIR/CEO]	2,706	57,425	12.619
20 JUN 2023 - 20 JUN 2023	KAREX	MR GOH MIAH KIAT [SSH]	105	233,305	22.146	21 JUN 2023 - 21 JUN 2023	PWROOT	MR LOW JUN LEE [SSH]	2,706	57,425	12.619
15 JUN 2023 - 15 JUN 2023	KGROUP	MR ROY HO YEW KEE [DIR/CEO]	500	225,900	6.142	20 JUN 2023 - 20 JUN 2023	PWROOT	MR LOW JUN LEE [DIR/CEO]	1,195	54,719	12.097
15 JUN 2023 - 15 JUN 2023 16 JUN 2023 - 16 JUN 2023	KGROUP	MR ROY HO YEW KEE [SSH]	500 300	225,900 52,800	6.142 34.6	20 JUN 2023 - 20 JUN 2023	PWROOT	MR LOW JUN LEE [SSH]	1,195	54,719	12.097
16 JUN 2023 - 16 JUN 2023	КҮМ	MR LIM TZE THEAN [DIR/CEO]	300	25,350	16.612	16 JUN 2023 - 16 JUN 2023	PWROOT	MR WONG TAK KEONG [DIR/CEO]	2,476	50,835	11.271
16 JUN 2023 - 16 JUN 2023	күм	MR LIM TZE THEAN [SSH]	300	25,350	16.612	16 JUN 2023 - 16 JUN 2023	PWROOT	MR WONG TAK KEONG [SSH]	2,476	50,835	11.271
16 JUN 2023 - 16 JUN 2023	КҮМ	WEST RIVER CAPITAL SDN BHD [SSH]	300	13,500	8.847	21 JUN 2023 - 21 JUN 2023	PW- ROOT-WA	MR LOW JUN LEE [DIR/CEO]	2,706	768	8.613
19 JUN 2023 - 20 JUN 2023	MAGNI	MR TAN POAY SENG [DIR/CEO]	39	115,138	26.56	20 JUN 2023 - 20 JUN 2023	PW-	MR LOW JUN LEE [DIR/CEO]	1,195	3,474	29.892
19 JUN 2023 - 19 JUN 2023	MAYBANK	EMPLOYEES PROVIDENT FUND BOARD [SSH]	24	1,610,796	13.363	16 UN 0000 16 UN 0000	ROOT-WA		0.476	000	6.007
16 JUN 2023 - 16 JUN 2023	MAYBANK	EMPLOYEES PROVIDENT FUND BOARD [SSH]	3,000	1,610,771	13.363	16 JUN 2023 - 16 JUN 2023	PW- ROOT-WA	MR WONG TAK KEONG [DIR/CEO]	2,476	896	6.927
16 JUN 2023 - 16 JUN 2023	MAYBANK	AMANAHRAYA TRUSTEES BERHAD - AMANAH SAHAM BUMIPUTERA [SSH]	-2,772	3,819,654	31.688	20 JUN 2023 - 20 JUN 2023	RGB	TAN SRI NORAZMAN BIN HAMIDUN [DIR/CEO]	-1,500	3,049	0.198
15 JUN 2023 - 15 JUN 2023	MAYBANK	EMPLOYEES PROVIDENT FUND BOARD [SSH]	109	1,607,771	13.338	21 JUN 2023 - 21 JUN 2023	RHBBANK	KUMPULAN WANG PERSARAAN (DIPERBADANKAN) [SSH]	699	249,153	5.813
15 JUN 2023 - 15 JUN 2023	MAYBANK	AMANAHRAYA TRUSTEES BERHAD - AMANAH SAHAM	-577	3,822,426	31.711	19 JUN 2023 - 19 JUN 2023	RHBBANK	EMPLOYEES PROVIDENT FUND BOARD [SSH]	-1,700	1,753,061	40.899
15 1111 0000 15 1111 0000	MOMO		200	01.000	0.156	20 JUN 2023 - 20 JUN 2023	RHBBANK	KUMPULAN WANG PERSARAAN (DIPERBADANKAN)	60	248,454	5.796
15 JUN 2023 - 15 JUN 2023 19 JUN 2023 - 19 JUN 2023	MBMR	EMPLOYEES PROVIDENT FUND BOARD [SSH]	-300 11,700	31,880 1,235,796	8.156 52.879	16 JUN 2023 - 16 JUN 2023	RHBBANK	[SSH] EMPLOYEES PROVIDENT FUND BOARD [SSH]	-2,000	1,754,761	40.938
19 JUN 2023 - 19 JUN 2023	MBRIGHT	DATO' LEE WAI MUN DIMP. JP. [DIR/CEO]	11,700	1,235,796	52.879	16 JUN 2023 - 16 JUN 2023 15 JUN 2023 - 15 JUN 2023	RHBBANK	EMPLOYEES PROVIDENT FUND BOARD [SSH]	-2,000	1,756,761	40.938
19 JUN 2023 - 19 JUN 2023	MBRIGHT	LEADING VENTURES SDN. BHD. [SSH]	11,700	1,235,796	52.879	16 JUN 2023 - 16 JUN 2023	RHBBANK	KUMPULAN WANG PERSARAAN (DIPERBADANKAN)	123	248,394	5.795
15 JUN 2023 - 15 JUN 2023	MBRIGHT	DATO' LEE WAI MUN DIMP. JP. [DIR/CEO]	11,700	1,224,096	52.378			[SSH]			
15 JUN 2023 - 15 JUN 2023	MBRIGHT	DATO' LEE WAI MUN DIMP. JP. [SSH]	11,700	1,224,096	52.378	14 JUN 2023 - 14 JUN 2023	RHBBANK	EMPLOYEES PROVIDENT FUND BOARD [SSH]	-770	1,756,789	40.986
15 JUN 2023 - 15 JUN 2023	MBRIGHT	LEADING VENTURES SDN. BHD. [SSH]	11,700	1,224,096	52.378	19 JUN 2023 - 19 JUN 2023	SCOMNET	MADAM WU HUEI-CHUNG [DIR/CEO]	10,986	453,120	57.595
19 JUN 2023 - 19 JUN 2023	MIECO	MR NG WEI PING [DIR/CEO]	500	12,000	1.2	19 JUN 2023 - 19 JUN 2023	SCOMNET	MADAM WU HUEI-CHUNG [SSH] MR HSUEH CHIH-YU [DIR/CEO]	10,986	453,120 453,120	57.595
20 JUN 2023 - 20 JUN 2023	MIKROMB	CARTABAN NOMINEES (TEMPATAN) SDN BHD - RHB TRUSTEE BERHAD FOR KENANGA ISLAMIC ABSOLUTE	97,221	156,140	20.948	19 JUN 2023 - 19 JUN 2023 19 JUN 2023 - 19 JUN 2023	SCOMNET	MR HSUEH CHIH-YU [SSH]	10,986	453,120	57.596
		RETURN FUND [SSH]				19 JUN 2023 - 19 JUN 2023	SCOMNET	MR SHIUE JONG-ZONE A.K.A JAMES SHIUE [SSH]	10,986	453,120	57.596
19 JUN 2023 - 20 JUN 2023	MINDA	SPECIAL FLAGSHIP HOLDINGS SDN BHD [SSH]	26	856,579	51.016	19 JUN 2023 - 19 JUN 2023	SCOMNET	MR SHIUE JONG-ZONE A.K.A. JAMES SHIUE [DIR/CEO]	10,986	453,120	57.596
19 JUN 2023 - 20 JUN 2023	MINDA	TAN SRI DATO' DR PALANIAPPAN A/L RAMANATHAN CHETTIAR [DIR/CEO]	26	856,579	51.016	19 JUN 2023 - 19 JUN 2023	SCOMNET	MR SHIUE JYH-JEH @ JERRY [SSH]	10,986	458,553	58.286
19 JUN 2023 - 20 JUN 2023	MINDA	TAN SRI DATO' DR PALANIAPPAN A/L RAMANATHAN	26	856,579	51.016	19 JUN 2023 - 19 JUN 2023	SCOMNET	MR WU CHUNG-JUNG [DIR/CEO]	10,986	453,120	57.596
16 IUN 2022-16 IUN 2022	MINDA		22	954 550	51.014	19 JUN 2023 - 19 JUN 2023	SCOMNET	MR WU CHUNG-JUNG [SSH]	10,986	453,120	57.596
16 JUN 2023 - 16 JUN 2023	MINDA	SPECIAL FLAGSHIP HOLDINGS SDN BHD [SSH]	33 33	856,553	51.014	14 JUN 2023 - 14 JUN 2023	SENTRAL	EMPLOYEES PROVIDENT FUND BOARD [SSH]	-242	128,626	12
16 JUN 2023 - 16 JUN 2023	WINDA	TAN SRI DATO' DR PALANIAPPAN A/L RAMANATHAN CHETTIAR [DIR/CEO]	30	856,553	51.014	16 JUN 2023 - 16 JUN 2023	SHANG	ABRDN ASIA LIMITED [SSH]	-152	22,383	5.087
16 JUN 2023 - 16 JUN 2023	MINDA	TAN SRI DATO' DR PALANIAPPAN A/L RAMANATHAN CHETTIAR [SSH]	33	856,553	51.014	16 JUN 2023 - 16 JUN 2023	SHANG	ABRDN HOLDINGS LIMITED (FORMERLY KNOWN AS ABERDEEN ASSET MANAGEMENT PLC) [SSH]	-152	28515	6.481
19 JUN 2023 - 19 JUN 2023	MISC	EMPLOYEES PROVIDENT FUND BOARD [SSH]	-148	566,489	12.691	16 JUN 2023 - 16 JUN 2023	SHANG	ABRDN PLC [SSH]	-152	28,515	6.481
16 JUN 2023 - 16 JUN 2023	MISC	EMPLOYEES PROVIDENT FUND BOARD [SSH]	-1,155	566,636	12.694	15 JUN 2023 - 15 JUN 2023	SHANG	ABRDN ASIA LIMITED [SSH]	-137	22,534	5.121
15 JUN 2023 - 15 JUN 2023	MISC	EMPLOYEES PROVIDENT FUND BOARD [SSH]	-1,000	567,792	12.72	15 JUN 2023 - 15 JUN 2023	SHANG	ABRDN HOLDINGS LIMITED (FORMERLY KNOWN AS	-137	28,666	6.515
16 JUN 2023 - 16 JUN 2023	MMAG	MADAM CHAN SWEE YING [DIR/CEO]	2,454	323,625	13.36	15 IUN 2022, 15 IUN 2023	SHANG	ABERDEEN ASSET MANAGEMENT PLC) [SSH]	-127	28 666	6 515
16 JUN 2023 - 16 JUN 2023	MMAG	MADAM CHAN SWEE YING [SSH]	2,454	323,625	13.36	15 JUN 2023 - 15 JUN 2023 16 JUN 2023 - 16 JUN 2023	SHANG	ABRDN PLC [SSH] EMPLOYEES PROVIDENT FUND BOARD [SSH]	-137 3,000	28,666 937,555	6.515 13.756
21 JUN 2023 - 21 JUN 2023	MPHBCAP	DATO SERI LIM TIONG CHIN [DIR/CEO]	90	10,754	1.531	15 JUN 2023 - 15 JUN 2023	SIME	KUMPULAN WANG PERSARAAN (DIPERBADANKAN)	3,000	535,884	7.863
20 JUN 2023 - 20 JUN 2023	MPHBCAP	DATO SERI LIM TIONG CHIN [DIR/CEO]	50	10,664	1.519			[SSH]		230,004	

Disclaimer: The Information in Insider Activity is extracted from <u>www.shareinvestor.com/fundamental/insider_trades</u>. The information on this page is provided as a service to readers. It does not constitute financial advice and/or any investment recommendations. We assume no liability for damages resulting from or arising out of the use of such information. Whilst every effort is made to ensure accuracy, the information presented is not the official record of shareholder filings. Readers are advised to read the original filings on the Bursa Malaysia website at www.bursamalaysia.com

INSIDER ACTIVITY

FRIDAY JUNE 30 2023 Invest | 32

Notice Period is 18th Jun	no <u>- 24th ke</u>	ne 2023									
Notice Period is 18th Ju	ne – 24th Ju		Bought /	No. of	Shares	Notice Period is 18th Ju	ne = 24th Ju		Bought /	No. of S	Shares
Effective Change Date	Stock	Buyer/ Seller Name [Classification]	(Sold) ['000]	After Tra		Effective Change Date	Stock	Buyer/ Seller Name [Classification]	(Sold) ['000]	After Tra	
	Name		Total	Total	% Held		Name		Total	Total	% Held
16 JUN 2023 - 16 JUN 2023	SIMEPLT	EMPLOYEES PROVIDENT FUND BOARD [SSH]	174	1,010,020	14.605	19 JUN 2023 - 19 JUN 2023	TIMECOM	EMPLOYEES PROVIDENT FUND BOARD [SSH]	-1,576	132,874	7.227
19 JUN 2023 - 19 JUN 2023	SIMEPROP	EMPLOYEES PROVIDENT FUND BOARD [SSH]	755	586,484	8.624	20 JUN 2023 - 20 JUN 2023	TIMECOM	KUMPULAN WANG PERSARAAN (DIPERBADANKAN)	-125	103,384	5.623
16 JUN 2023 - 16 JUN 2023	SIMEPROP	EMPLOYEES PROVIDENT FUND BOARD [SSH]	1,000	585,729	8.613			("KWAP") [SSH]			
15 JUN 2023 - 15 JUN 2023	SIMEPROP	EMPLOYEES PROVIDENT FUND BOARD [SSH]	250	584,729	8.598	16 JUN 2023 - 16 JUN 2023	TIMECOM	EMPLOYEES PROVIDENT FUND BOARD [SSH]	2,320	134,450	7.313
19 JUN 2023 - 19 JUN 2023	SKPRES	EMPLOYEES PROVIDENT FUND BOARD [SSH]	903	122,396	7.834	19 JUN 2023 - 19 JUN 2023	TIMECOM	KUMPULAN WANG PERSARAAN (DIPERBADANKAN) ("KWAP") [SSH]	-323	103,508	5.63
16 JUN 2023 - 16 JUN 2023	SKPRES	EMPLOYEES PROVIDENT FUND BOARD [SSH]	500	121,493	7.776	15 JUN 2023 - 15 JUN 2023	TIMECOM	EMPLOYEES PROVIDENT FUND BOARD [SSH]	876	132,131	7.187
15 JUN 2023 - 15 JUN 2023	SKPRES	EMPLOYEES PROVIDENT FUND BOARD [SSH]	360	120,993	7.744	16 JUN 2023 - 16 JUN 2023	TIMECOM	KUMPULAN WANG PERSARAAN (DIPERBADANKAN)	-157	103,831	5.647
14 JUN 2023 - 14 JUN 2023	SKPRES	EMPLOYEES PROVIDENT FUND BOARD [SSH]	181	120,633	7.721			("KWAP") [SSH]			
15 JUN 2023 - 15 JUN 2023	SLVEST	DATIN SERI WONG MEE LENG [SSH]	-10,800	118,300	17.721	14 JUN 2023 - 14 JUN 2023	TIMECOM	EMPLOYEES PROVIDENT FUND BOARD [SSH]	1,664	131,254	7.139
15 JUN 2023 - 15 JUN 2023	SLVEST	DATUK SERI CHIAU BENG TEIK JP [SSH]	-10,800	118,300	17.721	19 JUN 2023 - 19 JUN 2023	тм	EMPLOYEE PROVIDENT FUND BOARD (EPF BOARD) [SSH]	-218	603,568	15.792
15 JUN 2023 - 15 JUN 2023	SLVEST	DIVINE INVENTIONS SDN. BHD. [SSH]	-10,800	118,300	17.721	16 JUN 2023 - 16 JUN 2023	тм	EMPLOYEE PROVIDENT FUND BOARD (EPF BOARD)	-1,792	603,787	15.798
15 JUN 2023 - 15 JUN 2023	SLVEST	MR CHIAU HAW CHOON [SSH]	-10,800	118,300	17.721			[SSH]			
15 JUN 2023 - 15 JUN 2023	SLVEST	MR CHONG CHUN SHIONG [DIR/CEO]	1,030	20,625	6.856	15 JUN 2023 - 15 JUN 2023	тм	EMPLOYEE PROVIDENT FUND BOARD (EPF BOARD) [SSH]	-4	605,579	15.845
15 JUN 2023 - 15 JUN 2023	SLVEST	MR LIM CHIN SIU [DIR/CEO]	5,100	208,417	31.221	16 JUN 2023 - 16 JUN 2023	тм	KUMPULAN WANG PERSARAAN (DIPERBADANKAN)	-1,000	415,238	10.864
15 JUN 2023 - 15 JUN 2023	SLVEST	MR LIM CHIN SIU [SSH]	5,100	198,417	31.221			[SSH]	.,	,	
15 JUN 2023 - 15 JUN 2023	SLVEST	MR TAN CHYI BOON [DIR/CEO]	4,100	204,602	30.649	14 JUN 2023 - 14 JUN 2023	тм	EMPLOYEE PROVIDENT FUND BOARD (EPF BOARD) [SSH]	-733	605,582	15.845
15 JUN 2023 - 15 JUN 2023	SLVEST	MR TAN CHYI BOON [SSH]	4,100	194,602	30.649	09 JUN 2023 - 15 JUN 2023	TRC	DATO RICHARD KHOO TENG SAN [DIR/CEO]	200	12,211	2.59
15 JUN 2023 - 15 JUN 2023	SLVEST	PP CHIN HIN REALTY SDN. BHD. [SSH]	-10,800	118,300	17.721	19 JUN 2023 - 19 JUN 2023	UMW	EMPLOYEES PROVIDENT FUND BOARD [SSH]	457	107,756	9.223
16 JUN 2023 - 16 JUN 2023	SMRT	MR MAHA RAMANATHAN PALAN [DIR/CEO]	100	100	0.022	16 JUN 2023 - 16 JUN 2023	UMW	••••	40	107,299	9.184
20 JUN 2023 - 20 JUN 2023	SSB8	MR GAN YEE HIN [DIR/CEO]	3,500	1,488,500	65.498	15 JUN 2023 - 16 JUN 2023	UMW	EMPLOYEES PROVIDENT FUND BOARD [SSH] EMPLOYEES PROVIDENT FUND BOARD [SSH]	40	107,299	9.184
20 JUN 2023 - 20 JUN 2023	SSB8	MR GAN YEE HIN [SSH]	3,500	1,488,500	65.498	14 JUN 2023 - 14 JUN 2023	UMW	EMPLOYEES PROVIDENT FUND BOARD [SSH]	16	107,239	9.18
16 JUN 2023 - 16 JUN 2023	SUBUR	DATO' TIONG ING [DIR/CEO]	20	2,511	1.333	19 JUN 2023 - 19 JUN 2023	UTDPLT	EMPLOYEES PROVIDENT FUND BOARD [SSH]	-372	31,659	7.633
16 JUN 2023 - 16 JUN 2023	SUNREIT	EMPLOYEES PROVIDENT FUND BOARD [SSH]	354	522,594	15.259	16 JUN 2023 - 16 JUN 2023	UTDPLT		-372	32,032	7.723
15 JUN 2023 - 15 JUN 2023	SUNREIT	EMPLOYEES PROVIDENT FUND BOARD [SSH]	300	522,241	15.249	15 JUN 2023 - 15 JUN 2023	UTDPLT	EMPLOYEES PROVIDENT FUND BOARD [SSH] EMPLOYEES PROVIDENT FUND BOARD [SSH]	-285	32,032	7.912
15 JUN 2023 - 16 JUN 2023	SUNVIEW	MR NG CHEE YEE [DIR/CEO]	-2,000	13,751	2.938	14 JUN 2023 - 14 JUN 2023	UTDPLT	EMPLOYEES PROVIDENT FUND BOARD [SSH]	-70	32,955	7.945
16 JUN 2023 - 19 JUN 2023	SUNWAY	MADAM SARENA CHEAH YEAN TIH [DIR/CEO]	1,007	3,215,667	64.9	24 FEB 2023 - 19 JUN 2023	UZMA	DATUK FARISHA BINTI PAWAN TEH [DIR/CEO]	365	365	0.104
16 JUN 2023 - 19 JUN 2023	SUNWAY	MADAM SARENA CHEAH YEAN TIH [SSH]	1,007	3,215,667	64.9	19 JUN 2023 - 19 JUN 2023	VOLCANO	MR YEAP GUAN SENG [DIR/CEO]	10	10,600	6.424
16 JUN 2023 - 19 JUN 2023	SUNWAY	MR ADRIAN CHEAH YEAN SUN [SSH]	1,007	3,210,340	64.79	19 JUN 2023 - 19 JUN 2023	VOLCANO	MR YEAP GUAN SENG [SIN/CEO]	10	10,600	6.424
16 JUN 2023 - 19 JUN 2023	SUNWAY	MR EVAN CHEAH YEAN SHIN [SSH]	1,007	3,214,596	64.88	16 JUN 2023 - 16 JUN 2023	VOLCANO	MR YEAP GUAN SENG [JIR/CEO]	90	10,590	6.418
16 JUN 2023 - 19 JUN 2023	SUNWAY	PUAN SRI DATIN SERI (DR) SUSAN CHEAH SEOK	1,007	3,219,921	64.99	16 JUN 2023 - 16 JUN 2023	VOLCANO	MR YEAP GUAN SENG [SSH]	90	10,590	6.418
16 1111 0000 10 1111 0000	0111111111		1.007	0.010.001	64.00	21 JUN 2023 - 21 JUN 2023	VS	KUMPULAN WANG PERSARAAAN [SSH]	600	347,624	9.069
16 JUN 2023 - 19 JUN 2023	SUNWAY	TAN SRI DATO' SERI DR JEFFREY CHEAH FOOK LING AO [DIR/CEO]	1,007	3,219,921	64.99	21 JUN 2023 - 22 JUN 2023	VS	MR BEH CHERN WEI [DIR/CEO]	75	123,431	3.22
16 JUN 2023 - 19 JUN 2023	SUNWAY	TAN SRI DATO' SERI DR JEFFREY CHEAH FOOK LING	1,007	3,219,921	64.99	20 JUN 2023 - 21 JUN 2023	VS	DATUK BEH KIM LING [DIR/CEO]	125	577,372	15.062
		AO [SSH]				20 JUN 2023 - 21 JUN 2023	VS	DATUK BEH KIM LING [SSH]	125	577,372	15.062
21 JUN 2023 - 21 JUN 2023	T7GLOBAL	MR TAN KAY VIN [DIR/CEO]	-3,256	17,027	2.302	16 JUN 2023 - 16 JUN 2023	VS	EMPLOYEES PROVIDENT FUND BOARD [SSH]	475	251,471	6.56
21 JUN 2023 - 21 JUN 2023	T7GLOBAL	TAN SRI DATUK SERI TAN KEAN SOON [DIR/CEO]	-6,513	143,718	19.429	20 JUN 2023 - 20 JUN 2023	VS	DATUK BEH KIM LING [DIR/CEO]	50	577,247	15.059
21 JUN 2023 - 21 JUN 2023	T7GLOBAL	TAN SRI DATUK SERI TAN KEAN SOON [SSH]	-65,126,676,513	143,718	19.429	20 JUN 2023 - 20 JUN 2023	VS	DATUK BEH KIM LING [SSH]	50	577,247	15.059
19 JUN 2023 - 19 JUN 2023	TAFI	ARMANI SYNERGY SDN. BHD. [SSH]	120	201,656	53.147	16 JUN 2023 - 16 JUN 2023	VS	KUMPULAN WANG PERSARAAAN [SSH]	2,150	347,024	9.053
19 JUN 2023 - 19 JUN 2023	TAFI	DATO' SRI ANDREW LIM ENG GUAN [DIR/CEO]	120	210,704	55.532	14 JUN 2023 - 14 JUN 2023	VS	EMPLOYEES PROVIDENT FUND BOARD [SSH]	454	250,997	6.548
19 JUN 2023 - 19 JUN 2023	TAFI	DATO' SRI ANDREW LIM ENG GUAN [SSH]	120	210,704	55.532	22 JUN 2023 - 22 JUN 2023	VS-WB	DATUK BEH KIM LING [DIR/CEO]	-1,000	87417	11.488
19 JUN 2023 - 19 JUN 2023	TAFI	DATO' SRI AZLAN BIN AZMI [DIR/CEO]	120	201,821	53.19	21 JUN 2023 - 22 JUN 2023	VS-WB	MR BEH CHERN WEI [DIR/CEO]	-9,621	200	0.026
19 JUN 2023 - 19 JUN 2023	TAFI	DATO' SRI AZLAN BIN AZMI [SSH]	120	201,821	53.19	20 JUN 2023 - 21 JUN 2023	VS-WB	DATUK BEH KIM LING [DIR/CEO]	-6,712	88,417	11.62
19 JUN 2023 - 19 JUN 2023	TAFI	DATO' SRI WONG SZE CHIEN [DIR/CEO]	120	210,074	55.366	20 JUN 2023 - 20 JUN 2023	VS-WB	DATUK BEH KIM LING [DIR/CEO]	-4,000	95,129	12.502
19 JUN 2023 - 19 JUN 2023	TAFI	DATO' SRI WONG SZE CHIEN [SSH]	120	210,074	55.366	19 JUN 2023 - 20 JUN 2023	VSTECS	VSTECS HOLDINGS (SINGAPORE) LIMITED [SSH]	127	156,473	43.885
16 JUN 2023 - 16 JUN 2023	TAFI	ARMANI SYNERGY SDN. BHD. [SSH]	229	201,536	53.116	19 JUN 2023 - 20 JUN 2023	VSTECS	VSTECS HOLDINGS LIMITED [SSH]	127	156,473	43.885
16 JUN 2023 - 16 JUN 2023	TAFI	DATO' SRI ANDREW LIM ENG GUAN [DIR/CEO]	229	210,584	55.501	15 JUN 2023 - 16 JUN 2023	VSTECS	VSTECS HOLDINGS (SINGAPORE) LIMITED [SSH]	302	156,346	43.849
16 JUN 2023 - 16 JUN 2023	TAFI	DATO' SRI ANDREW LIM ENG GUAN [SSH]	229	210,584	55.501	15 JUN 2023 - 16 JUN 2023	VSTECS	VSTECS HOLDINGS LIMITED [SSH]	302	156,346	43.849
16 JUN 2023 - 16 JUN 2023	TAFI	DATO' SRI AZLAN BIN AZMI [DIR/CEO]	229	201,701	53.159	19 JUN 2023 - 20 JUN 2023	WIDAD	TAN SRI MUHAMMAD IKMAL OPAT BIN ABDULLAH	2,200	1,244,361	42.619
16 JUN 2023 - 16 JUN 2023	TAFI	DATO' SRI AZLAN BIN AZMI [SSH]	229	201,701	53.159			[SSH]			
16 JUN 2023 - 16 JUN 2023	TAFI	DATO' SRI WONG SZE CHIEN [DIR/CEO]	229	209,954	55.335	16 JUN 2023 - 16 JUN 2023	WIDAD	TAN SRI MUHAMMAD IKMAL OPAT BIN ABDULLAH [SSH]	9,690	1,242,161	42.544
16 JUN 2023 - 16 JUN 2023	TAFI	DATO' SRI WONG SZE CHIEN [SSH]	229	209,954	55.335	21 JUN 2023 - 21 JUN 2023	WPRTS	KUMPULAN WANG PERSARAAN (DIPERBADANKAN)	76	229,367	6.727
15 JUN 2023 - 15 JUN 2023	TAFI	ARMANI SYNERGY SDN. BHD. [SSH]	181	201,306	53.055	21 0011 2020 21 0011 2020		[SSH]		223,007	L/
15 JUN 2023 - 15 JUN 2023	TAFI	DATO' SRI ANDREW LIM ENG GUAN [DIR/CEO]	181	210,355	55.44	20 JUN 2023 - 20 JUN 2023	WPRTS	KUMPULAN WANG PERSARAAN (DIPERBADANKAN)	11	229292	6.724
15 JUN 2023 - 15 JUN 2023	TAFI	DATO' SRI ANDREW LIM ENG GUAN [SSH]	181	210,355	55.44	15 IUN 2022 - 15 IUN 2022	WDDTC	[SSH]	200	210721	0.112
15 JUN 2023 - 15 JUN 2023	TAFI	DATO' SRI AZLAN BIN AZMI [DIR/CEO]	181	201,471	53.098	15 JUN 2023 - 15 JUN 2023	WPRTS	EMPLOYEES PROVIDENT FUND BOARD [SSH]	200	310731	9.112
15 JUN 2023 - 15 JUN 2023	TAFI	DATO' SRI AZLAN BIN AZMI [SSH]	181	201,471	53.098	21 JUN 2023 - 21 JUN 2023	WTHORSE	MR CHENG SOON MONG [DIR/CEO]	-1,013	6071	2.753
15 JUN 2023 - 15 JUN 2023	TAFI	DATO' SRI WONG SZE CHIEN [DIR/CEO]	181	209,725	55.274	20 JUN 2023 - 20 JUN 2023	YENHER	MR CHENG MOOH KHENG [DIR/CEO]	100	145,600	48.533
15 JUN 2023 - 15 JUN 2023	TAFI	DATO' SRI WONG SZE CHIEN [SSH]	181	209,725	55.274	21 JUN 2023 - 21 JUN 2023	YINSON	KUMPULAN WANG PERSARAAN (DIPERBADANKAN) [SSH]	95	190,825	6.565
22 JUN 2023 - 22 JUN 2023	TANCO	DATO' SRI ANDREW TAN JUN SUAN [DIR/CEO]	1,175	959,134	50.095	20 JUN 2023 - 20 JUN 2023	YINSON	KUMPULAN WANG PERSARAAN (DIPERBADANKAN)	159	190,730	6.562
22 JUN 2023 - 22 JUN 2023	TANCO	DATO' SRI ANDREW TAN JUN SUAN [DIR/CEO]	-70,000	158,902	19.291			[SSH]			
22 JUN 2023 - 22 JUN 2023	TANCO	DATO' SRI ANDREW TAN JUN SUAN [SSH]	1,175	959,134	50.095	16 JUN 2023 - 16 JUN 2023	YINSON	EMPLOYEES PROVIDENT FUND BOARD [SSH]	-301	478,941	16.478
19 JUN 2023 - 19 JUN 2023	TENAGA	EMPLOYEES PROVIDENT FUND BOARD [SSH]	4	929,771	16.07	15 JUN 2023 - 15 JUN 2023	YTL	UBS GROUP AG [SSH]	5,867	603,344	5.503
16 JUN 2023 - 16 JUN 2023	TENAGA	EMPLOYEES PROVIDENT FUND BOARD [SSH]	171	929,767	16.07						
21 JUN 2023 - 21 JUN 2023	TIMECOM	KUMPULAN WANG PERSARAAN (DIPERBADANKAN) ("KWAP") [SSH]	-644	102,740	5.588						

The Information in Insider Activity is extracted from www.shareinvestor.com/fundamental/insider_trades. The information on this page is provided as a service to readers. It does not constitute financial advice and/or any investment recommendations. We assume no liability for damages resulting from or arising out of the use of such information. Whilst every effort is made to ensure accuracy, the information presented is not the official record of shareholder filings. Readers are advised to read the original filings on the Bursa Malaysia website at www.bursamalaysia.com



FRIDAY JUNE 30 2023 Invest | 33



The Board of Directors of **Advance Synergy Berhad** (**ASB**) wishes to announce that the shareholders had at the 99th AGM held on Tuesday, 27 June 2023 approved all the resolutions as set out in the Notice of the 99th AGM dated 28 April 2023 by way of poll. The results of the poll were duly validated by

Coopers Professional Scrutineers Sdn Bhd, the Independent Scrutineers appointed by ASB.



Affin Bank Berhad (AFFIN) is pleased to announce that the Bank, had on 23 June 2023 issued RM500,000,000 second series AT1CS under the AT1CS Programme in anticipation of the redemption of the existing AT1CS of RM500,000,000 in nominal value on the first callable date on 31 July 2023. The issuance had attracted overwhelming interest from investors where ABB had received bids in excess of RM500,000,000, representing an oversubscription



of 1.31 times. The tenure of the AT1CS issued is perpetual on a noncallable 5 years. The coupon rate for the AT1CS is 5.70% per annum fixed throughout the tenure. The proceeds from the AT1CS shall be utilized for the general banking working capital requirements and business purposes of the Bank. AT1CS issued from the AT1CS Programme will qualify as Basel III-compliant Additional Tier 1 Capital of ABB in accordance with the Capital Adequacy Framework (Capital Components) issued on 2 February 2018 by Bank Negara Malaysia. Affin Hwang Investment Bank Berhad, Maybank Investment Bank Berhad and CIMB Investment Bank Berhad are the Joint Lead Managers for the second issuance of RM500,000,000 AT1CS.



On behalf of the Board of **Bintai Kinden Corporation Berhad (BINTAI)**, M&A Securities is pleased to announce that the Proposed Private Placement of up to 10%

of the issued shared in Bintai has been completed following the listing of 85,314,000 Placement Shares on the Main Market of Bursa Malaysia Securities Berhad.



The Board of **Bonia Corporation Berhad (BONIA)** wishes to provide the following additional information on the Disposal:

BONIA CORPORATION BERHAD on the Disposal:

Detailed Basis and Justification for the Disposal Consideration

The Disposal Consideration of RM17,597,330.00 was determined at a willing buyer-willing seller basis after arm's length negotiations by reference to the unaudited net assets (NA) of SBG Group as at 30 April 2023 amounting to RM58,657,764.08. The Board also compared the price-to-earnings multiple (PE multiple) of SBG Group with that of the Company and other selected comparable companies which are currently listed on Bursa Securities under 'Consumer Products and Services' sector and are principally engaged in the marketing and distribution of fashionable products such as bags, footwear and accessories. The other selected Comparable Companies are Padini Holdings Berhad, MESB Berhad and Carlo Rino Group Berhad. The following was noted by the Board:

- the PE Multiple of SBG Group is 9.52 times (computed based on SBG Group's net profit attributable to owners of the Company (PATAMI) for the trailing 12-month period ended 31 March 2023);
- (ii) the PE Multiple of Bonia is 6.88 times and the range of PE Multiple of Comparable Companies is 6.06 times to 15.66 times (computed based on PATAMI of respective companies for the trailing 12-month period ended 31 March 2023 or 31 December 2022, where applicable); and

FRIDAY JUNE 30 2023 Invest | 35

(iii) the median PE Multiple of Comparable Companies is 8.79 times.

Hence, the Disposal Consideration which is equivalent to 30% of the unaudited NA of SBG Group as at 30 April 2023 was concluded at premium of PE Multiple of Bonia and median of range of PE Multiple of Comparable Companies, respectively.

Intended application of the Sale Proceeds

The sale proceeds of RM17,597,330.00 from the Disposal will be utilised in the following manner:

Purpose	Estimated time frame for utilisation from completion date of the SSA	Amount (RM'000)
Renovation cost of new boutiques	Within 6 months	1,800
General corporate and working capital	Within 24 months	15,797
Total		17,597

The renovation cost relates to the opening of new BONIA and Braun Buffel boutiques at selected prime location. The general corporate and working capital requirements of the Group includes, but not limited to, day-



to-day operating expenses, advertisement and marketing expenses and purchase of inventories in relation to the Group's business. The breakdown given above is in line with the growth strategy of the Group. The actual amount to be utilised by each component may differ subject to the operating requirements at the time of utilisation. Pending utilisation, the proceeds received will be placed in interest-bearing deposits with financial institutions to earn interest income.

The Board of **Kinergy Advancement Berhad** (**KAB**) wishes to announce that KABEH and FNSB, had mutually agreed to extend the CP Long Stop Date as stipulated in the Agreement in relation to the Proposed Acquisition to 24

FRIDAY JUNE 30 2023 Invest | 36

July 2023.



On behalf of the Board of Directors of **KPJ Healthcare**

Berhad (KPJ), Affin Hwang Investment Bank Berhad wishes to announce that the subsidiaries of KPJ propose to enter into 4 separate lease agreements with AmanahRaya Trustees Berhad (ART or Lessor), being the trustee for and on behalf of Al`Aqar Healthcare REIT (Al-`Aqar), and Damansara REIT Managers Sdn. Bhd. (DRMSB or Manager), being the manager of Al-`Aqar



(Lease Agreements), to renew the lease of the Properties (as defined in Section 2 of this announcement) (Proposed Lease Renewal). The Proposed Lease Renewal is a related party transaction pursuant to the Main Market Listing Requirements of Bursa Malaysia Securities Berhad by virtue of the interests of the Interested Directors and Interested Major Shareholder as detailed in Section 7 of this announcement.

FRIDAY JUNE 30 2023 Invest | 37



The Board of Directors of **Leform Berhad (Leform)** wishes to announce that all the resolutions as set out in the Notice of the Twenty-Eighth Annual General Meeting of the Company held at Sheraton Hotel, Petaling Jaya Lorong Utara C, PJS 52, 46200 Petaling Jaya, Selangor on Tuesday, 27 June 2023 were duly passed by the shareholders of the Company by way of poll.The results of the poll were validated by Quantegic Services Sdn Bhd, the Independent Scrutineer appointed by the Company.



The Board of Directors of **LGMS Berhad** (**LGMS**) wishes to announce that the shareholders of the Company had at the 2nd Annual General Meeting (AGM) of the Company held on 26 June 2023

approved the appointment of Messrs Crowe Malaysia PLT as Auditors of the Company in place of the retiring auditors, Messrs Baker Tilly Monteiro Heng PLT.

FRIDAY JUNE 30 2023 Invest | 38



On behalf of the Board of **Malaysia Building Society Berhad (MBSB)**, AmInvestment Bank wishes to announce that Bursa Securities had vide its letter dated 22 June 2023, approved the listing of and quotation for 1,050,828,629 new MBSB Shares to be issued pursuant to the Proposed Acquisition subject to

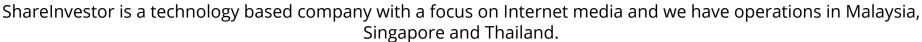
the, amongst others, following conditions:-

- (i) MBSB and AmInvestment Bank must fully comply with the relevant provisions under the Listing Requirements pertaining to the implementation of the Proposed Acquisition;
- (ii) AmInvestment Bank to inform Bursa Securities upon the completion of the Proposed Acquisition;
- (iii) MBSB / AmInvestment Bank to furnish a certified true copy of the resolution passed by the shareholders approving the Proposed Acquisition;
- (iv) MBSB / AmInvestment Bank must observe and ensure full compliance with the 25% public shareholding spread requirement pursuant to Paragraph 8.02(1) of the Listing Requirements prior to the listing and quotation of the Final Consideration Shares pursuant to the Proposed Acquisition; and
- (v) AmInvestment Bank to furnish Bursa Securities with a written confirmation of its compliance with the terms and conditions of Bursa Securities' approval once the Proposed Acquisition is completed.



NAME OF COMPANY	OFFER	PERIOD	ISSUE PRICE	LISTING	DATE OF
	OPENING CLOSIN		(Per Ordinary Share)	SOUGHT	LISTING
DAYTHREE DIGITAL BERHAD	21 Jun 2023	11 Jul 2023	RM0.30	ACE MARKET	26 Jul 2023
MST GOLF GROUP BERHAD	28 Jun 2023	07 Jul 2023	RM0.81	MAIN MARKET	20 Jul 2023
DC HEALTHCARE HOLDINGS BERHAD	27 Jun 2023	05 Jul 2023	RM0.25	ACE MARKET	17 Jul 2023
SKYWORLD DEVELOPMENT BERHAD	20 Jun 2023	27 Jun 2023	RM0.80	MAIN MARKET	10 Jul 2023

CAREER WITH US



We are the market leader in providing a combination of market data, analysis and news on various platforms to traders and investors.

Our websites include <u>www.shareinvestor.com</u> and <u>www.bursastation.com</u>. More information about our products and services can be found at <u>www.shareinvestorholdings.com</u>

We're looking for Drupal Developers who will be in charge of front-end development and backend/module development. This role requires expertise in PHP, HTML, CSS, JS, and an eye for design aesthetics. The candidates should be familiar and have a passion working with content management systems.

Interested candidates are encouraged to apply with full resume, present and expected salary and a recent photograph. Please send these to <u>hr.my@shareinvestor.com</u> for processing. ShareInvestor regrets that only shortlisted candidates shall be notified.

Drupal Developers (2 vacancies)

Job Responsibilities:

- Active participation in all UI / UX decisions
- Contribute actively to the continuous development and maintenance of development projects
- Enhance Drupal development quality
- Provide solutions to issues and suggestions for improvements.
- Designing and implementing new features to the system
- Ensuring optimal performance

Required Skills:

- At least 3 years of Drupal Theming and Front-End Development experience
- Proficient in PHP, HTML5/XHTML, CSS, Javascript, jQuery, AJAX, XML, Json
- Good Diploma/Degree in Computer Science/Computer Engineering.
- Experience working with Drupal's main modules, such as CTools, Views, Rules, Webform, and so on
- Ability to create custom Drupal modules
- Strong troubleshooting skills to fix bugs

Benefits:

- Career & growth opportunities
- Interesting projects
- Medical Insurance
- Incentives

Ruby on Rails Developer (1 vacancy)

Job Responsibilities:

- Develop quality web-based software modules on schedule with a focus on Ruby and Ruby on Rails applications.
- Explore and utilize the latest web-based technologies.
- Document design specifications, logic concepts and module description.
- Maintain and enhance existing web-based applications.

Required Skills:

- Experience in web-based programming/scripting is essential. Candidate must be able to explain clearly technical aspects of his/her past experiences and projects.
- Passion for programming and desire to learn new languages like Go.
- Good Diploma/Degree in Computer Science/Computer Engineering.
- Able to work well in a team and be able to follow documentation and coding standards.
- Knowledge in any of the following would be an added advantage
 - Ruby and Ruby on Rails Framework
 - Javascript and jQuery library
 - Go
 - Perl

CAREER WITH US

FRIDAY JUNE 30 2023 Invest | 40

Application Developer (C++/STL) (1vacancy)

Job Responsibilities

- Deliver quality software modules on schedule.
- Document design specifications, conceptions, module description.
- Maintain and enhance existing applications.

Required Skills:

- Passion for programming and desire to learn.
- Good Diploma/Degree in Computer Science/Computer Engineering.
- Skills in C++ is essential.
- Experience with Visual Studio, networking stack and Golang would be an advantage.
- Proactive, resourceful and self-motivated with strong analytical skills.
- Good interpersonal, written and communication skills.
- Able to work with little supervision.

Junior Market Data Support Specialist

As a Junior Market Data Support Specialist, you will be involved in reviewing, analysing and collecting accurate and timely financial information on listed companies for our market data information services.

Job Responsibilities

- Collect, compute and analyse relevant financial data of listed companies, organise and present them on the company portal, in timely manner, for the consumption by our subscribers and our corporate clients
- Capture corporate events / actions and translate them to adjustments of impacted financial data
- Research, evaluate, propose new solutions or recommendations for adhoc project requirements that are related to the financial data or the financial fundamentals of listed companies
- Provide support to users' queries related to financial information displayed on our platforms
- Perform any other duties assigned from time to time, including rare occasions of working during weekends

Required Skills

- Minimum academic qualification: Diploma in any finance-related discipline
- Knowledge of basic accounting and financial terms is required
- Flair for data precision / accuracy / quality / thoroughness plus strict adherence to structured data process and timeline is a must
- Proficient in Microsoft Excel
- Team player with pleasant personality
- Proficient in English, oral and written.

Fresh graduates are welcome to apply.

Interested candidates are encouraged to apply with full resume, present and expected salary and a recent photograph. Please send these to <u>hr.my@shareinvestor.com</u> for processing. ShareInvestor regrets that only shortlisted candidates shall be notified.